ConnecticutSun.co

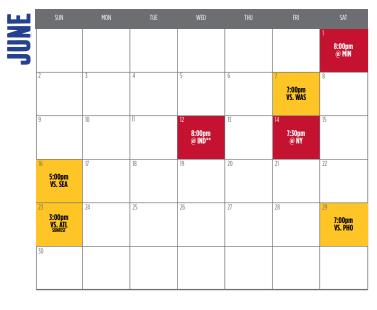
UNBa

TOGETHER OF WE WILL

2013 SCHEDULE


TABLE OF CONTENTS Image: Margin and Margin

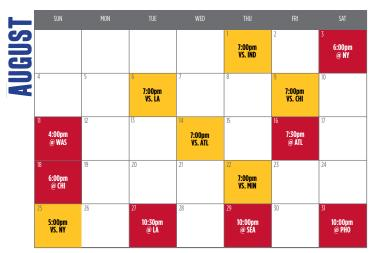






All times listed are eastern **Game on ESPN2







| 2013 Season Schedule | |
|-----------------------------------|-----|
| Connecticut Sun Roster | |
| Media Information | |
| Front Office | |
| Staff Directory | |
| Mitchell Etess. | |
| Raymond Pineault | |
| Chris Sienko | |
| Jennifer Gillom. | |
| Catherine Proto. | |
| Jeremy Norman | |
| Lisa White | |
| Nykesha Sales | |
| Wes Bohn | 17 |
| Sun Business Operations Staff | |
| | |
| Sun Players | 19 |
| | |
| Sun History. | |
| Notable Dates | |
| All-Time Rosters | |
| All-Time College/ Country Roster. | |
| Sun By The Numbers | |
| All-Time Awards and Recognitions | |
| All-Time Draft Picks | |
| All-Time Trades | |
| 2012 Results | |
| 2011 Results | |
| 2010 Results | 72 |
| 2009 Results | 76 |
| 2008 Results | 80 |
| 2007 Results | 84 |
| 2006 Results | 88 |
| 2005 Results | |
| 2004 Results | |
| 2003 Results | |
| 2002 Results | |
| 2001 Results | |
| 2000 Results | |
| Records | |
| Netorus | 120 |
| Regular Season Records | 22 |
| Career Leaders | |
| Sun Records | 126 |
| Opponent Records | 134 |
| Miscellaneous Records | 41 |
| High Scorers vs. Opponents | 43 |
| All-Time Preseason Results1 | 43 |
| | |



ConnecticutSun.com

ConnecticutSun.com

| Playoff Records. Career Leaders. Sun Records. Opponent Records. All-Time Playoff Results. Year-by-Year Playoff Statistics. | .146 .148 .153 .160 |
|---|------------------------------|
| Opponents. | 196 |
| Atlanta Dream | 197 |
| Chicago Sky | |
| Indiana Fever. | |
| Los Angeles Sparks | |
| Minnesota Lynx | |
| Phoenix Mercury | |
| San Antonio Silver Stars. | |
| Seattle Storm | |
| Tulsa Shock | |
| Washington Mystics | 204 |
| WNBA History | 205 |
| Community Relations | 217 |
| Information | 221 |
| Mohegan Sun | .222 |
| Arena Seating Chart | |
| Dance Team | |
| Mascot | |
| WNBA Court Diagram | 224 |

CONTACT INFORMATION

1 Mohegan Sun Boulevard Uncasville, CT 06382 Phone: (860) 862-4000 Fax: (860) 862- 4010 www.connecticutsun.com

Publicist, Jen Hildebrand Office (860) 862-4087 Cell (860) 961-2245 jhildebrand@connecticutsun.com

Ticket Information: 1.877.SUN.TIXX Media Relations Manager, Bill Taveras Office (860) 862-4073 Cell (860) 961-0240 btavares@connecticutsun.com



2013 ROSTER

2013 CONNECTICUT SUN ROSTER

| No. 8 | Player Mistie Bass | Pos. F | Ht. 6-3 | Wt. 183 | Birthday 12/2/1983 | School/Country Duke | WNBA 6 |
|-----------------|------------------------------|------------------|-------------------|-------------------|------------------------------|-------------------------------|------------------|
| 31 | Tina Charles | C | 6-4 | 198 | 12/5/1988 | Connecticut | 3 |
| 34 | Kelly Faris | G | 5-11 | N/A | 1/16/1991 | Connecticut | 1 |
| 32 | Kalana Greene | G | 5-10 | 150 | 7/13/1987 | Connecticut | 3 |
| 5 | Kelsey Griffin | F | 6-2 | 179 | 7/2/1987 | Nebraska | 3 |
| 10 | Chatilla Van Grisven | F | 6-3 | N/A | 2/23/1991 | San Josephs | 1 |
| 23 | Allison Hightower | G | 5-10 | 139 | 4/6/1988 | Louisiana State | 3 |
| 11 | Natasha Lacy | G | 5-10 | 165 | 7/8/1983 | Texas El-Paso | 1 |
| 20 | Kara Lawson | G | 5-9 | 150 | 2/14/1981 | Tennessee | 10 |
| 21 | Renee Montgomery | G | 5-7 | 139 | 12/2/1986 | Connecticut | 4 |
| 55 | Anna Prins | C | 6-7 | N/A | 1/27/1991 | lowa | 1 |
| 12 | Andrea Smith | G | 5-8 | N/A | 7/19/1990 | South Florida | 1 |
| 44 | Ashley Walker | F | 6-1 | 200 | 2/24/1987 | California | 1 |
| 14 | Tan White | G | 5-7 | 154 | 6/25/1987 | Mississippi | 8 |
| 22 | Latoya Williams | C | 6-4 | N/A | 7/18/1987 | Chipola | 1 |


| Head Coach | . Anne Donavan (Old Dominion) | | | | | |
|--|---------------------------------|--|--|--|--|--|
| Assistant Coaches. | | | | | | |
| •••••• | . Catherine Proto (Springfield) | | | | | |
| Athletic Trainer. | | | | | | |
| Strength & Conditioning Coach | . Lisa White | | | | | |
| Community Liason & Assistant to the Coaching Staff | Nykesha Sales | | | | | |
| Video Coordinator | Wes Bohn | | | | | |

Pronunciation Guide

Kalana Greene. Ka-Lay-Na



ConnecticutSun.com





MEDIA RELATIONS STAFF

MEDIA

BILL TAVARES Office: (860) 862-4073 Email: btavares@connecticutsun.com

Media Relations Manager Cell: (860) 961-0240

JEN HILDEBRAND Publicist Office: (860) 862-4087 Cell: (860) 961-2245 Email: jhildebrand@connecticutsun.com

DIRECTIONS TO MOHEGAN SUN ARENA

FROM NEW YORK

From I-95 North to Exit 76/I-395 North. Take Exit 79A (Route 2A) East and follow to Mohegan Sun Boulevard

FROM BOSTON Take I-90 (Mass. Pike) West to I-395 South. Take Exit 79A (Route 2A) East and follow to Mohegan Sun Boulevard.

FROM HARTFORD

Take I-84 East to Route 2 East to I-395 South. Take Exit 79A (Route 2A) East and follow to Mohegan Sun Boulevard.

FROM PROVIDENCE

From I-95 South to Exit 84N (Route 32 North). Take Route 32 North to I-395 North. Take Exit 79A (Route 2A) East and follow to Mohegan Sun Boulevard.

NOT ALL PRACTICES WILL BE HELD AT MOHEGAN SUN ARENA. PLEASE CALL THE SUN MEDIA RELATIONS DEPARTMENT TO CONFIRM PRACTICE LOCATIONS.

PRACTICE INFORMATION

The last 30 minutes of each practice will be open to the media, unless otherwise posted by the Sun Media Relations Department. Media planning to attend a practice should call that morning to check that practice times have not been changed, or that practice has not been canceled.

All interviews will be conducted after practice sessions. The only exceptions will be after prior clearance has been received from the Sun Media Relations Department. Players and coach are both available after the morning session, while only the coach will be available after the evening session.

MEDIA INFORMATION

WNBA MEDIA ACCESS POLICIES

DAY OF GAME

Shootarounds: All shootarounds will be closed to the media, but all players and the head coach will be available for a 15-minute interview session in a designated interview area. For home games, the Sun usually shoot at 10:00 a.m. at Mohegan Sun Arena. There will be a 15-minute media access period following shootaround. As with all home games, interviews will take place in the gym area. For road games, media should contact the Sun Media Relations Department to verify shootaround times and media access periods. Should the team not have a shootaround, it is not required to have a media "shootaround" interview session.

Pre-Game: The league will retain the policy of a 30-minute open locker room beginning 90 minutes before the game. All head coaches must make themselves available for a minimum of 15 minutes beginning anywhere from 15 minutes prior to the open locker room period through the end of the open locker room period.

Post-Game: No later than 10 minutes following the game, all coaches must make themselves available to the media. Following a five-minute window for coaches, all locker rooms will be open to the media.

OFF DAY ACCESS

Practice: The Sun will follow WNBA guidelines regarding coach and player availability. Please check with the media relations department regarding open practice times for that day. No interviews will take place prior to practice without advance arrangements being made through the media relations department. All interviews will take place on the court at the Sun's practice facility (No Locker Room Access).

CREDENTIALS

PLAYOFFS/REGULAR SEASON GAMES

Media credentials are issued to working media only. For the first two rounds of the playoffs credentials will be issued by Sun media relations staff and the WNBA communications office will take care of WNBA Finals credentials. Media will-call is located at Window #1 at the Mohegan Sun Arena Box Office. Media will-call opens two hours prior to game time. All credentials are non-transferable and any unauthorized use will subject barer to ejection from Mohegan Sun Arena and confiscation of the pass. NOTE: All personal items are subject to search upon entering Mohegan Sun Arena.

SUNDAY AND MONDAY CONTESTS.

Single game credentials will be issued on a space available basis. Members of the media that have a WNBA pass, please check in at the will-call window to pick up a single game credential. WNBA-issued passes will not be accepted at security checkpoints. Credentials are good for admittance to the arena, press working area, media seating and both locker rooms. Media access to the locker rooms will follow the guidelines stated above.

ABSOLUTELY NO AUTOGRAPHS DURING THE MEDIA ACCESS PERIOD.

Interviews that need advance preparation or special accommodation should be arranged by contacting the Sun's Media Relations Department. This includes all live television interviews for pre- and post-game. Photo credentials will be issued in the same manner as other passes. Newspapers and magazines on assignment may obtain passes by having the photo editor request a single game credential. No freelance photographer credentials are issued without an assignment sheet from an accredited publication.

PLEASE CONTACT THE SUN MEDIA RELATIONS DEPARTMENT TO VERIFY PRACTICE TIMES. AS SESSIONS ARE ALWAYS SUBJECT TO CHANGE!





INDIVIDUAL GAME CREDENTIALS SHOULD BE REQUESTED THROUGH THE SUN MEDIA RELATIONS DEPARTMENT A MINIMUM OF 24 HOURS PRIOR TO GAME TIME OR BY 3:00 P.M. FRIDAY FOR ALL SATURDAY,



MEDIA INFORMATION MEDIA

MEDIA INFORMATION

MEDIA PERSONNEL PHOTOS







MARC ALLARD, NORWICH BULLETIN



MIKE DIMAURO, NEW LONDON DAY



RICH ZALUSKY, WILLIMANTIC CHRONICLE



PAT EATON-ROBB ASSOCIATED PRESS



JIM FULLER, NEW HAVEN REGISTER



HOLLY TANNEYHILL. SWISH APPEAL



TERESE KARMEL SPORTS PAGE MAGAZINE



ROGER CLEAVELAND. WATERBURY **REPUBLICAN - AMERICAN**



JEFF JACOBS. HARTFORD COURANT



JOE SMITH. TRIBAL PUBLICATIONS



CARL ADAMEC, MANCHESTER JOURNAL - INQUIRER





Bob Heussler returns for his 10th season handling play-by-play broadcasts for Connecticut Sun games.

- tournaments.
- A graduate of the University of Bridgeport, Heussler lives in Hamden.



ConnecticutSun.com

ConnecticutSun.com

An anchor for the country's first all-sports radio station – New York City's WFAN – Heussler has over 25 years of experience as a basketball play-by-play announcer. He is the radio voice of Fairfield University basketball, a play-by-play announcer of MAAC basketball for ESPN3, a backup play-by-play announcer for the New Jersev Nets, and is a former radio play-by-play announcer for UConn basketball and football.

Heussler has also anchored the Connecticut Radio Network's coverage of the Buick Open golf tournament, and the Volvo International and Pilot Pen Tennis

A former sports director at WICC in Bridgeport, and sports anchor at WELI in New Haven, Heussler joined WFAN in New York as an update anchor in 1993. He has worked as a network anchor for ESPN Radio, and currently serves as an instructor of student broadcasts at both Yale and Fairfield University.







BUSINESS OFFICE

1 Mohegan Sun Blvd. Uncasville, CT 06382 Tel: (860) 862-4000 Fax: (860) 862-4010

| Owner |
|--|
| Chief Executive Officer/Governor |
| Alternate Governor |
| Vice President and General Manager |
| Head Coach |
| Assistant Coach |
| Assistant Coach |
| Head Athletic Trainer |
| Strength and Conditioning Coach |
| Community Liason & Assistant to the Coaching Staff |
| Video Coordinator and Advance Scout |
| Vice President of Customer Relationship Management |
| Sales Manager |
| Media and Community Relations Manager |
| Game Operations Manager |
| Account Executive |
| Account Executive |
| Account Executive |
| Account Executive |
| Publicist |
| Administrative Assistant |
| Equipment Manager |
| Team Orthopedist |
| Director of Box Office Operations |
| Event Production Supervisor |
| Team Physician |
| TV Play-by-Play |
| TV Color Analyst |
| |

QUICK FACTS

Mohegan Sun Arena (9,518) Radio: Webcast TV: CPTV Sports www.connecticutsun.com

ConnecticutSun.com

FRONT OFFICE

| The Mohegan Tribe |
|-----------------------------|
| Mitchell Etess |
| Raymond Pineault |
| Chris Sienko |
| Anne Donovan |
| Jennifer Gillom |
| Catherine Proto |
| Jeremy Norman |
| Lisa White |
| Nykesha Sales |
| Wes Bohn |
| Dave Martinelli |
| Annmarie Gengo |
| Bill Tavares |
| Brennan Galloway |
| |
| Lauren Plante |
| |
| Mike Ashby |
| Jen Hildebrand |
| |
| Robert Hoey |
| Ammar Anbari, MD |
| April Paris |
| Frank Pavlich |
| Asylum Hill Family Medicine |
| TBD |
| |



MITCHELL ETESS

CHIEF EXECUTIVE OFFICER



In his 11th year as CEO of the Connecticut Sun, Mitchell Grossinger Etess oversees team operations on behalf of the Mohegan Tribe, representing the ownership in all matters pertaining to the day-to-day functioning of the franchise on both the administrative and basketball sides of the organization.

Born into a family of hoteliers, Etess brings literally a lifetime of experience in the hospitality industry to his role as Chief Executive Officer of the Mohegan Tribal Gaming Authority (MTGA). Etess joined Mohegan Sun as a member of the pre-opening team in 1996 as Senior Vice President of Marketing, and was responsible for marketing, food and beverage, sports and entertainment and hotel operations.

As Chief Executive Officer for the Mohegan Tribal Gaming Authority, Etess is responsible for the overall management and operation of MTGA's two main properties, Mohegan Sun in Connecticut and Mohegan Sun at Pocono Downs in Plains Township, Pennsylvania. Additionally, he evaluates the short and long-term business planning and growth for Mohegan Tribal Gaming Authority and the Mohegan Tribe as well as business development efforts within the gaming and hospitality industries.

In 2004, Etess was promoted to President and CEO of Mohegan Sun, overseeing the overall management and operation of the Northeast's premier entertainment destination. In 2006, Etess was appointed CEO of the MTGA, assuming responsibility of the overall management and operation of Mohegan Sun and its sister entities, including Mohegan Sun at Pocono Downs – Pennsylvania's first slots casino and harness race track in Wilkes-Barre – and four off-track wagering facilities in Pennsylvania. Etess also is responsible for overseeing the Mohegan Gaming Advisors, the management arm of MTGA, which currently operates Resorts Casino Hotel in Atlantic City in which the MTGA is a partner.

Before 1985, Etess worked in virtually every capacity at his family-owned Grossinger's Hotel in Grossinger, N.Y. It was here that Etess, raised at the hotel, received his early training in the hospitality industry.

A graduate of Columbia University, Etess resides in Lyme with his wife Karen. They have two daughters, Piper and Maxie.

RAYMOND PINEAULT

ALTERNATE GOVERNOR



In his fourth season as the Alternate Governor for the Connecticut Sun, Pineault is a Mohegan Tribal member who also serves as the Executive Vice President and Chief Operating Officer of Mohegan Sun, managing and overseeing all Mohegan Sun operating departments, including table games, slots, security and resort operations, among others.

Pineault has been with the Mohegan Tribe and Mohegan Sun since March 2001. Prior to his current position, Pineault served as Senior Vice President of Casino Operations, where he was responsible for managing and overseeing gaming and retail operations. Prior to that, Pineault served for two years as Senior Vice President of Administration, where his responsibilities included managing all human resources and legal functions of Mohegan Sun. While working for the Mohegan Tribe, Pineault was responsible for managing the legal issues associated with all commercial transactions of the Tribe, as well as negotiating and drafting agreements related to business opportunities and consulting with the Mohegan Tribal Gaming Authority (MTGA) on security issues, including financial reporting and debt financing.

In addition, Pineault has provided legal services to several of the Mohegan Tribe's departments and entities, including the housing authority, utility authority, planning, development,

information systems and finance departments as well as Little People, LLC., and Crow Hill Properties. Pineault currently serves as a member of the Anthem Connecticut Advisory Board, Mitchell College Hospitality of Tourism Board and as an adjunct professor at Mitchell College, teaching a class on Business and Hospitality Law.

Pineault holds a Bachelor of Arts in psychology from the University of Connecticut as well as a law degree from Quinnipiac College School of Law. He resides in Glastonbury with his wife and three children.

CHRIS SIENKO

VICE PRESIDENT AND GENERAL MANAGER



Now in his 11th season with the Connecticut Sun, Chris Sienko is the Vice President and General Manager, directing the business and basketball operations for one of the most successful franchises in the WNBA. As part of his day-to-day responsibilities, Sienko also oversees Sponsorship and Regional Marketing on behalf of Mohegan Sun.

Throughout his tenure, Sienko has been extremely aggressive during each offseason, using trades and free agent signings to build a team that has been a perennial contender, qualifying for the playoffs in eight of its 10 seasons since relocating from Orlando.

Not one to shy away from a difficult decision, Sienko made another bold move following the 2012 campaign, choosing not to bring back longtime head coach Mike Thibault after the Sun fell short of a trip to the WNBA Finals following a 25-9 regular season. The search for Thibault's replacement ended when Sienko convinced Hall of Famer Anne Donovan to return to the WNBA, where she had enjoyed remarkable success highlighted by a championship with the Seattle Storm in 2004.

Donovan will inherit a youthful Connecticut Sun team that has won 46 games in the last two seasons. Those results are directly attributable to a rebuilding effort that began three years ago.

Following a subpar 2009 campaign, Sienko worked to re-tool the Sun roster, using a series of trades and signings to change the makeup of the team. The centerpiece of this reconstruction project was a blockbuster trade in January that brought Renee Montgomery and the No. 1 pick in the 2010 WNBA Draft to Connecticut in exchange for Lindsay Whalen and the No. 2 pick. The Sun used the No. 1 pick to select UConn star Tina Charles, who set new WNBA records for total rebounds and double-doubles on the way to Rookie of the Year honors. Unrestricted free agent Kara Lawson was also added during that off-season to help solidify the backcourt.

Thirteen of the 15 trades in franchise history have happened while Sienko has been the GM of the Sun. Previous trades have netted Margo Dydek, Asjha Jones and Whalen.

Sienko was charged with overseeing a hectic transition period that began when the Mohegan Tribe purchased the Orlando Miracle on Jan. 28, 2003. In the days between that announcement and the Sun's first preseason game against the New York Liberty, Sienko traded for Connecticut icon Rebecca Lobo, hired coach Mike Thibault and the rest of the Sun front office staff, helped negotiate the team's radio and television contracts and managed all of the other day-to-day business functions of the franchise, including player contracts and personnel moves for the team. In addition to his role as GM for the Sun at that time, Sienko was concurrently directing all sporting events for the property, including boxing, wrestling, college and professional basketball, bowling, billiards and more.

Sienko was the impetus behind the creation of the Connecticut Sun Foundation, a not-for-profit founded in 2007. The Foundation has awarded Bright Horizons Scholarships to deserving Connecticut high school seniors, and it helps high-risk individuals in our community. He has served on the board of the Foundation since its inception.

Sienko sits on several different committees for the WNBA including the Competition Committee, Rules and Regulations, Marketing, Advertising and Sponsorship committees. He is also on an advisory committee, made up of all the COO's in the league.

Sienko has been chosen to serve on the 2013-16 USA Basketball Women's National Team Player Selection Committee. Sienko will help pick the 2014 USA World Championship and 2016 U.S. Olympic teams during this four-year commitment. Other members of the committee include Women's National Team Director Carol Callan, San Antonio Silver Stars General Manager and Head Coach Dan Hughes, WNBA star and three-time Olympic gold medalist Katie Smith and Renee Brown, who is the WNBA Chief of Basketball Operations and Player Relations.

Prior to joining Mohegan Sun, Sienko was an integral part in the start up of another professional sports team, the ABL's New England Blizzard, where he served as vice president of marketing, then general manager. He also was president of the Arthur Robert Group, a small advertising agency in Connecticut for eight years, as well as vice president of marketing for thePit.com, which was successfully sold to Topps, Inc. in 2000.

Sienko is a graduate of the University of Connecticut.



ConnecticutSun.com

ConnecticutSun.com

FRONT OFFICE



ANNE DONOVAN



Olympic Gold Medalist and Naismith Basketball Hall of Fame member Anne Donovan was introduced as the second head coach in Connecticut Sun history on January 3, 2013.

Donovan joins the Sun after spending three seasons as the head women's basketball coach at Seton Hall University.

The first female coach to win a WNBA championship. Donovan is tied for fourth place on the list of all-time winners with former Los Angeles Sparks coach Michael Cooper. Both have 167 regular season victories. Donovan is also one of just three people who have coached at least 300 regular season WNBA games.

She began her WNBA coaching career as the interim head coach with the expansion Indiana Fever in 2000, then spent two seasons (2001 and 2002) with the Charlotte Sting. In Charlotte, Donovan compiled a 36-28 record while leading the Sting to consecutive playoff appearances. In 2001, the team began 1-10 before executing one of the great turnarounds in league history, a 17-4 run and a trip to the WNBA Finals.

In 2003, Donovan began her first of five seasons with the Seattle Storm. During her tenure in Seattle, the Storm became on the most consistent winners in the league, racking up a 93-77 overall record four playoff appearances. In 2004, the Storm captured went all the way, defeating the Connecticut Sun 2-1 in the WNBA Finals as Donovan became the first female coach to win a league championship.

Donovan departed Seattle following the 2007 season but returned to the WNBA in 2009 as an assistant coach for the New York Liberty. Halfway through that season she became the interim head coach and spent the 2010 season on the sidelines as the head coach with the Liberty. Donovan wrapped up her tenure in New York with a record of 29-22 and a trip to the Eastern Conference Finals in 2010.

As a head coach, Donovan's teams have consistently out-paced the rest of the WNBA on the offensive end of the court. In 10 seasons, her teams have bested the league average in points per game seven times, including six consecutive seasons (2002-2007).

Just one of 10 athletes in USA Olympic history to be named to three or more U.S. Olympic Women's Basketball Teams (1980, 1984 and 1988), Donovan won two gold medals (1984 and 1988). As a member of the U.S. National Team. Donovan was 52-7 and won seven gold medals and two silver medals in international competitions.

On January 12, 2006. Donovan was named head coach of the USA Basketball Women's Senior National Team. During her time on the sidelines with USA Basketball as both a head coach and an assistant, she compiled a record of 132-10, including 57-6 at the helm from 2006-08. As a coach, Donovan accumulated five gold medals, including the 2008 Olympics in Beijing, three silver medals, one bronze medal and two tournament titles with USA Basketball, Following the team's performance in Beijing, she was named the co-recipient, along with Mike Krzyzewski, of the 2008 USA Basketball National Coach of the Year award. Donovan is just the second woman to both coach and compete in an Olympic Games, joining Pat Summitt in that category.

Donovan's coaching career began in the collegiate ranks, where she spent six seasons (1989-1995) as an assistant at Old Dominion University, her alma mater, before taking the head coaching position at East Carolina University in 1995. After the 1997-98 season, she departed East Carolina to guide the Philadelphia Rage of the American Basketball League.

As a student-athlete at Old Dominion, Donovan enjoyed a remarkable career. A three-time Kodak All-American (1981, 1982 and 1983) and two-time Academic All-American (1982 and 1983), she was the recipient of the Naismith Trophy as the national Player of the Year in 1983 and received a NCAA post-graduate scholarship that same year for her academic achievements. After helping the Monarchs win the 1980 AIAW National Championship. Donovan departed the Monarchs as the all-time leader in points (2,710) and rebounds (1,976) as well as blocks (801). Her blocks total stands as the most in a career in combined AIAW/NCAA history.

On May 15, 1995, Donovan was inducted into the Naismith Basketball Hall of Fame and in 1999 was one of 26 members of the inaugural class of inductees to the Women's Basketball Hall of Fame. In addition to those honors, she is a member of the Virginia Sports Hall of Fame, the New Jersey Sports Hall of Fame, the CoSIDA Academic All-American Hall of Fame and the Hampton Roads Sports Hall of Fame. In 2004, Donovan was named the Sun Belt Conference's All-Time Women's Basketball Player and in 2008 she received both the NCAA 25-year Award and an honorary Doctorate from Old Dominion.

A native of Ridgewood, N.J., Donovan graduated from Paramus Catholic High School.

JENNIFER GILLOM

ASSISTANT COACH



Beginning her first season as an assistant coach with the Connecticut Sun, Jennifer Gillom brings extensive WNBA experience, both as a player and a coach, to the position. Hired on February 4th, Gillom joins the Sun after spending the 2012 season as an assistant coach with the Washington Mystics.

A 2009 inductee into the Women's Basketball Hall of Fame, Gillom began her coaching career in 2004 at Xavier College Preparatory in Phoenix, leading the girls' basketball team at the private high school to a 130-25 record in six seasons. A four-time regional coach of the year. Gillom led the Gators to the state tournament every vear and earned one regional title.

Gillom began her WNBA coaching career in 2008 as an assistant coach with the Minnesota Lynx before being elevated to interim head coach with the Lynx three days before the start of the 2009 season. In Minnesota, she compiled a record of 14-20 while coaching All-Rookie Team member Renee Montgomery and All-Defensive Team member Nicky Anosike. She spent the 2010 and 2011 seasons as the head coach of the Los Angeles Sparks, finishing her tenure with a mark of 28-40. One of the first players signed by the WNBA, Gillom played seven seasons in the league from 1997 to 2003. She spent six seasons with the Phoenix Mercury before completing her career with the Los Angeles Sparks in 2003. She led the Mercury to the playoffs three times, including a trip to the WNBA Finals in 1998, and averaged career-highs of 20.8 points and 7.3 rebounds per game during that season. The winner of the 2002 Kim Perrot Sportsmanship Award, Gillom averaged 13.4 points and 4.5 rebounds in her career. She participated in the inaugural WNBA All-Star Game in 1999 and was named to the 1997 All-WNBA first team and 1998 All-WNBA second team.

Gillom also has extensive experience with USA Basketball. Most recently, she served as an assistant coach on the staff of the USA Basketball Team that won a Gold Medal at the 2012 Summer Olympics in London and the 2010 World Championships in the Czech Republic. A player on six different USA Basketball teams, Gillom won five gold medals, including at the 1988 Olympics in Seoul, South Korea. In total, USA teams on which she played posted a record of 39-1.

Prior to joining the Mercury, Gillom enjoyed a lengthy professional career overseas, playing for teams in Italy, Greece, Spain and Turkey.

Collegiately, she played for Van Chancellor at Mississippi, where she was the 1986 SEC Female Athlete of the Year. A Kodak All-American that same year, Gillom was a four-time All-SEC first team selection who helped her teams to a 103-23 record, four NCAA appearances, two Sweet Sixteens (1983 and 1984) and two Elite Eight finishes (1985 and 1986)

CATHERINE PROTO

ASSISTANT COACH

Catherine Proto begins her first season as an assistant coach with the Sun, joining the staff after spending three seasons on Anne Donovan's staff at Seton Hall.

Prior to Seton Hall, Proto spent seven seasons as the manager of scouting and video operations for the New York Liberty. There, she assisted in the preparation of practice, team strategies and opponent scouting. An extension of the coaching staff, Proto also oversaw the development of the team's playbook, coordination of all live advanced scouting, travel and budget as well as the taping and breaking down of practice, games and opponent's film, film exchange, development of team and opponent tape breakdown and creation of individual player film.

Proto spent two seasons (2000 and 2001) as an intern in the Liberty's video operations department before joining the team full-time as the assistant video coordinator and advanced scout coordinator for the 2002 season.

Before joining the Liberty, Proto served as the director of basketball operations for the women's basketball team at the University of Rhode Island. She also worked as an intern at the Women's Sports Foundation in the awards and grants department.

A 2001 graduate of Springfield College with a Bachelor's degree in sport management, Proto spent two seasons as a member of the women's basketball team that won back-to-back NEWMAC Championships (2001 and 2002) and made two NCAA Tournament appearances. She received her Master's degree in physical education.

A member of the Women's Basketball Coaching Association and the Women's Sports Foundation, Proto lives in with her family in Connecticut.



ConnecticutSun.com

ConnecticutSun.com

FRONT OFFICE

FRONT OFFICI



JEREMY NORMAN

HEAD ATHLETIC TRAINER, L, AT, CES, HFI



Jeremy Norman is beginning his eighth season as Head Athletic Trainer of the Connecticut Sun. His duties include evaluation and treatment of injuries, and formulating rehabilitation programs specific to each athlete. He manages the Connecticut Sun Medical Staff.

Prior to joining the Sun, Norman worked at Procare Physical Therapy while also serving as the Head Athletic Trainer at Mitchell College. In 2004, he served as the volunteer assistant athletic trainer with the Connecticut Sun. From 1999-2003, Norman was a Shift Manager at the Mohegan Sun Employee Center where he supervised and trained

members of the employee Fitness Center and developed strength and conditioning programs for its members.

During Sun offseasons, Norman assists the Mohegan Sun Arena medical staff and the Department of Athletic Regulations at various sporting events, including the MAAC Tip Off Tournament, Connecticut Interscholastic Athletic Conference basketball championships and World Wrestling Entertainment (WWE) events.

Norman is a certified member of the National Athletic Trainers' Association, the National Academy of Sports Medicine and the American College of Sports Medicine.

A 1988 Ledyard High School graduate, Norman completed a bachelor's degree in sports medicine from Keene State College in 1992. He resides in New London with his wife Julie and sons Brodie and Chase.

LISA WHITE

STRENGTH & CONDITIONING COACH



Lisa White begins her first season with the Sun after spending 15 seasons with the New York Liberty from 1997-2011. She will implement strength and conditioning regimens specifically designed for each player.

A Certified Athletic Trainer who joined the Liberty for the inaugural 1997 season, White's responsibilities were expanded in 1999 to include all related basketball operations duties.

White's career began at Adelphi University in 1989 as an assistant athletic trainer. She was promoted to head athletic trainer in 1991 and continued in that role until joining the Liberty. She also served as the head athletic trainer for the Eastern Conference at the 1999, 2000, 2002 and 2006 WNBA All-Star Games as well as The Game at Radio City Music Hall in 2004.

A four-year basketball letter winner at SUNY Stony Brook, White tallied 1,283 career points and was inducted into the school's Athletic Hall of Fame in 1998. She earned a Bachelor's Degree in Liberal Arts with a concentration in Athletic Training from Stony Brook in 1987 and received a Master's Degree in Sports Management from Adelphi in 1991.

White, a native of Queens, N.Y., is a certified member of the National Athletic Trainers Association, the New York State Athletic Trainers Association and the National Academy of Sports Medicine.

NYKESHA SALES

COMMUNITY LIASON & ASSISTANT TO THE COACHING STAFF



The all-time leading scorer in Connecticut Sun history, Nykesha Sales returns to the team this season, where she will serve as a community liaison and an assistant to the coaching staff.

Sales was the first member of the Connecticut Sun franchise, which began as the Orlando Miracle prior to the 1999 season. She played with the team from 1999-2007, helping the Sun reach two WNBA Finals and four straight Eastern Conference Finals between 2003 and 2006.

A seven-time WNBA All-Star, Sales was the second player in league history to amass 3,000 points, 500 assists and 400 steals during her career – joining Sheryl Swoopes. She finished her career with 3,955 points, 683 assists and 490 steals.

Sales was among the most durable players in WNBA history, compiling a string of 248 straight starts – second longest in league history at the time – from June 10, 1999-July 6, 2006. She appeared in a total of 278 regular season games for Connecticut, the most in franchise history. Sales is also the all-time Sun leader in points, minutes (8,762), field goals (1,481), field goal attempts (3,359), made threes (352), three-point attempts (990) and steals. Her assist total is third all-time and she is in the top five in all three total rebound categories.

A native of Bloomfield, Conn., Sales was the USA Today High School National Player of the Year as a senior in 1994. She went on to enjoy a storied career at UConn, where she helped the team in the 1995 NCAA National Title.

WES BOHN

VIDEO COORDINATOR

Wes Bohn begins his first season with the Connecticut Sun as the video coordinator after spending the 2012-13 season as the video coordinator and assistant coach with the Fort Wayne Mad Ants in the NBA Development League.

With the Mad Ants, Bohn was responsible for pre and post game video edits, leading team walkthroughs in preparation for upcoming games as well as scouting opponents. Prior to his tenure with the Mad Ants, Bohn served as the video coordinator with the Erie Bayhawks during the 2011-12 NBADL season, logging all games in addition to creating team scouting reports and pregame video sessions.

From April 2010 to July 2011, Bohn interned in the video department of the New York Liberty and the basketball operations/video department of the New York Knicks. With the Liberty, he live logged all games, assisted in practice drills and created edits of upcoming opponents. During his tenure with the Knicks, Bohn post logged all games, created pre and post game edits and updated the team's DVD library.

Bohn spent the summer of 2009 as a basketball operations/video intern with the Minnesota Lynx and Timberwolves. Experienced in a number of video editing systems, Bohn has logged games for Synergy Sports Technology since 2006.

Bohn graduated from Ohio University in 2009 with a degree in sports management and a minor in business.



FRONT OFFICE

FRONT OFFICE

.....

.....



STAFF PHOTOS



DAVID MARTINELLI, VICE PRESIDENT OF CUSTOMER RELATIONSHIP MANAGEMENT





MEDIA AND COMMUNITY

RELATIONS MANAGER

MIKE ASHBY,

ACCOUNT EXECUTIVE

AMMAR ANBARI.

MD TEAM ORTHOPEDIST

BRENNAN GALLOWAY, GAME OPERATIONS MANAGER



KATIE BERUBE, ACCOUNT EXECUTIVE



LAUREN PLANTE, ACCOUNT EXECUTIVE



CHELSEA DUTTON, ACCOUNT EXECUTIVE





MEREDITH WARD, ACCOUNT EXECUTIVE



JEN HILDEBRAND, PUBLICIST



BILL TINNEL, ADMINISTRATIVE ASSISTANT



ROBERT HOEY, EQUIPMENT MANAGER



APRIL PARIS, DIRECTOR OF BOX OFFICE OPERATIONS



FRANK PAVLICH, EVENT PRODUCTION SUPERVISOR







ConnecticutSun.com



TINA CHARLES

1

MISTIE BASS #8



POSITION: FORWARD HEIGHT: 6-3 WEIGHT: 183 DATE OF BIRTH: DECEMBER 2, 1983 COLLEGE: DUKE '06 HIGH SCHOOL: PARKER HIGH (JANESVILLE, WISC.) CONTRACT STATUS: SIGNED THROUGH 2013

2012 SEASON/ CAREER HIGHS

MINUTES SEASON: 35, @ CHICAGO 7/13 CAREER: 35, @ CHICAGO 7/13

SEASON: 6, FOUR TIMES

CAREER: 8, 9/7/08 @ PHOENIX

FIELD GOALS

OFFENSIVE REBOUNDS SEASON: 6, VS. TULSA 8/21 (OT) CAREER: 7, 7/16/06 @ INDIANA

DEFENSIVE REBOUNDS SEASON: 6, TWO TIMES CAREER: 7, 7/20/06 VS. MINNESOTA

TOTAL REBOUNDS

ASSISTS

STEALS

BIOCKS

SEASON: 11. TWO TIMES

CAREER: 12, 7/16/06 @ INDIANA

SEASON: 4, @ WASHINGTON 9/4

CAREER: 5, 7/1/10 VS. CONNECTICUT

SEASON: 5, VS. ATLANTA 9/23

CAREER: 5, VS. ATLANTA 9/23/12

SEASON: 2. THREE TIMES

CAREER: 2, EIGHT TIMES

FIELD GOAL ATTEMPTS SEASON: 15, @ PHOENIX 9/12 CAREER: 15, @ PHOENIX 9/12/12

3-POINT FIELD GOALS SEASON: ---CAREER: ---

3-POINT FIELD GOAL ATTEMPTS SEASON: 1, VS. NEW YORK 5/20 CAREER: 1, SEVEN TIMES

FREE THROWS SEASON: 7, @ CHICAGO 7/13

CAREER: 7, @ CHICAGO 7/13 FREE THROW ATTEMPTS SEASON: 8, @ SEATTLE 9/16

POINTS SEASON: 19, @ CHICAGO 7/13 Career: 19, @ Chicago 7/13

PLAYOFF CAREER HIGHS

CAREER: 8, @ SEATTLE 9/16/12

| CATEGORY | NUMBER | DATE/ OPPONENT |
|-----------|--------|----------------------|
| MINUTES | 18 | 9/27/12 VS. NEW YORK |
| FGM | 3 | 9/29/12 @ NEW YORK |
| FGA | 6 | 10/8/12 @ INDIANA |
| 3FGM | - | - |
| 3FGA | - | - |
| FTM | 2 | THREE TIMES |
| FTA | 4 | 9/29/12 @ NEW YORK |
| OFF. REB. | 5 | 10/8/12 @ INDIANA |
| DEF. REB. | 6 | 9/27/12 VS. NEW YORK |
| REBOUNDS | 7 | 9/27/12 VS. NEW YORK |
| ASSISTS | 1 | 10/11/12 VS. INDIANA |
| STEALS | 1 | 9/29/12 @ NEW YORK |
| BLOCKS | 1 | 10/8/12 @ INDIANA |
| POINTS | 8 | 9/29/12 @ NEW YORK |

BASS' CAREER STATISTICS

| SEASON | GAMES | MINS | FG-FGA | 3P-3PA | FT-FTA | OR-DR | TOT | Α | PF | ST | TO | BS | PTS | AVG. |
|--------|-------|------|---------|--------|---------|---------|-------|-----|-----|----|-----|----|-----|------|
| 2006 | 27 | 273 | 34-64 | 0-0 | 11-34 | 29/35 | 64 | 16 | 32 | 11 | 10 | 3 | 79 | 2.9 |
| 2007 | 19 | 101 | 9-32 | 0-1 | 4-16 | 14/14 | 28 | 5 | 16 | 5 | 11 | 6 | 22 | 1.2 |
| 2008 | 32 | 365 | 47-93 | 0-1 | 28-51 | 36/41 | 77 | 18 | 32 | 13 | 27 | 9 | 122 | 3.8 |
| 2009 | 8 | 126 | 20-39 | 0-2 | 9-16 | 12/15 | 27 | 3 | 12 | 5 | 4 | 3 | 49 | 6.1 |
| 2010 | 34 | 642 | 68-129 | 0-2 | 30-48 | 54/77 | 131 | 36 | 49 | 19 | 39 | 15 | 166 | 4.9 |
| 2012 | 32 | 598 | 99-187 | 0-1 | 57-80 | 59/84 | 143 | 33 | 59 | 24 | 40 | 13 | 255 | 8.0 |
| Totals | 152 | 2105 | 277-544 | 0-7 | 139-245 | 204/266 | i 470 | 111 | 200 | 77 | 131 | 49 | 693 | 4.6 |

TRANSACTIONS:

Selected by the Phoenix Mercury in the second round (21st overall) of the 2006 WNBA Draft...Traded to the Houston Comets for 15th overall pick (Ann Strother) in the 2006 Draft...Selected by the Chicago Sky with the No. 3 pick in the Houston Comets Dispersal Draft on Dec. 8, 2008...Signed to a free agent contract with the Connecticut Sun on Feb. 6, 2012.

CAREER:

Versatile post who can play power forward or center...Runs the floor well. Good defender...Very effective offensive rebounder...Good chemistry player with a knack for complementing the other post players on the floor...Physical player...Strong finisher...Has 693 career points and 470 career rebounds...Played her 2,000th career minute during the 2012 WNBA season.

2012 WNBA SEASON:

Appeared in 32 games with 10 starts...Candidate for WNBA Most Improved Player Award...Averaged eight points and 4.5 rebounds per game...Registered career highs in 11 categories, including made field goals (99), field goal attempts (187), free throws (57), free throw attempts (80), rebounds (143) and points (255)...Had first doubledouble of her career at Chicago (7/13)...Finished with three double-doubles on the year...Scored in double figures 12 times...Had a career high 19 points at Chicago (7/13)...Had a career-high 11 rebounds twice...Had a career-high five steals against Atlanta (9/23)...Was 6 of 6 from the field at Indiana (6/8), falling one made field goal short of tying the franchise record for made shots without a miss...Missed two games with a strained quadricep muscle. **IN THE PLAYOFFS:** Appeared in all five playoff games...Made 8 of 19 shots from the field for 22 points...Had 19 rebounds.

2011 WNBA SEASON:

Did not play in the WNBA.

2010 WNBA SEASON:

Appeared in 34 games with 20 starts...Averaged 4.9 points and 3.9 rebounds per game...Was second on the team in defensive, offensive and total rebounds behind Sylvia Fowles...Had a season-high 13 points against Connecticut (7/1)...Had a team-high six offensive rebounds against Los Angeles (7/16)...Had a season-high nine rebounds twice...Had a season-high five made field goals three times.

2009 WNBA SEASON:

Signed by the Sky on August 20th...Appeared in eight games with five starts...Averaged 6.1 points and 3.4 rebounds per game..Had a season-high 15 points against Indiana (9/10)...Shot .513 from the field.

2008 WNBA SEASON:

Appeared in 32 games with no starts for Houston...Had a career-high 17 points against Phoenix (9/7)...Also set new career highs for field goals (8) and field goal attempts (12) in the same game...Averaged over 11 minutes per game...Had a season-high nine rebounds against Chicago (9/14)...Collected 12 offensive rebounds in a three-game stretch (9/7-9/14)...Made 14 of 27 shots from the field in that same span, averaging 12.3 points per game.

2007 WNBA SEASON:

Appeared in 19 games with no starts...Averaged just over five minutes per game...Had a season-high six rebounds against San Antonio (6/26)...Had a season-high four offensive rebounds in nine minutes against Minnesota (7/8).



| SEASON | GAMES | MINS | FG-FGA | 3P-3PA | FT-FTA | OR-DR | TOT | Α | PF | ST | T0 | BS | PTS | AVG. |
|--------|-------|------|--------|--------|--------|-------|-----|---|----|----|----|----|-----|------|
| 2006 | 2 | 8 | 1-2 | 0-0 | 0-0 | 0/1 | 1 | 0 | 0 | 0 | 0 | 0 | 2 | 1.0 |
| 2012 | 5 | 70 | 8-19 | 0-0 | 6-8 | 8/11 | 19 | 1 | 6 | 1 | 4 | 1 | 22 | 4.4 |
| Totals | 7 | 79 | 9-21 | 0-0 | 6-8 | 8/12 | 20 | 1 | 6 | 1 | 4 | 1 | 24 | 3.4 |





ConnecticutSun.com

ConnecticutSun.com

MISTIE BASS #8

2006 WNBA SEASON:

Appeared in 27 games with six starts...Had a career-high 12 points against Detroit (7/9)...Had a career-high 12 rebounds against Indiana (7/16)...Averaged 2.9 points per game...Finished with 64 rebounds. In **The Playoffs:** Appeared in two games, playing eight minutes.

OTHER PROFESSIONAL EXPERIENCE:

Played for Union Lyon in France in 2012-13...Played for Villeneuve D'Asco ESB Lille Metropole in France in 2011-12, averaging 13.4 points and 5.4 rebounds...Competed for Gorzow in Poland, averaging 11.5 points per game in the Polish League in 2010-11 offseason...Played in Slovakia for Mazima Broker in 2009-10, averaging 13.8 points and 4.8 rebounds per game.

COLLEGE:

Averaged 9.9 points, 5.6 rebounds and 1.2 assists at Duke...Appeared in 142 games with 120 starts...Started her final 105 games at Duke...Was a part of 127 wins at Duke, the most in program history...Finished her career at Duke ranked eighth in points (1.409), eighth in made field goals (557), fifth in field goal percentage (.567), fifth in rebounds (800) and fifth in blocks (131)...Was just the fifth player in Duke history to register over 1,400 points and 800 rebounds... Wooden Award nominee in 2005-06...Led Duke to ACC Championships in 2003 and 2004...Averaged 11.2 points and 6.3 rebounds as a senior.

PERSONAL:

Born Mistie McCray Bass...Daughter of Pam Bass and Ernest Evans (music legend Chubby Checker)...Has a sister, Sheena...Was a First Team USA Today All America and Second Team Parade All America as a senior at Parker High... Finished with 1,906 points, 1,173 rebounds and 377 blocks in high school...Averaged 19.1 points and 11.7 rebounds per game...Three-time USA Today Wisconsin Player of the Year...Two-time Gatorade and Associated Press Wisconsin Player of the Year...AAU 17-under MVP in 2001.





PLAYERS

POSITION: CENTER HEIGHT: 6-4 **WEIGHT:** 198

DATE OF BIRTH: DECEMBER 5, 1988 **COLLEGE:** CONNECTICUT '10 HIGH SCHOOL: CHRIST THE KING (QUEENS, N.Y.) **CONTRACT STATUS: SIGNED THROUGH 2013**

2012 SEASON/ CAREER HIGHS

FIELD GOALS

CAREER: 13, THREE TIMES

MINIITES SEASON: 41. VS TULSA 8/21 (OT) CAREER: 46, @ CHICAGO 6/23/11 (20T)

OFFENSIVE REBOUNDS SEASON: 8. TWO TIMES CAREER: 9, @ MINNESOTA (OT) 8/3,10

DEFENSIVE REBOUNDS SEASON: 16, @ ATLANTA 6/17 SEASON: 13, VS. WASHINGTON 6/3 CAREER: 17, @ ATLANTA (OT) 7/7/10

TOTAL REBOUNDS

ASSISTS

STEALS

BLOCKS

POINTS

SEASON: 22. @ ATLANTA 6/17

SEASON: 4, VS. WASHINGTON 6/3

CAREER: 10. VS. INDIANA 9/2/11

SEASON: 3, @ SEATTLE 9/16

SEASON: 4, FOUR TIMES

CAREER: 4, VS. ATLANTA 7/17/10

CAREER: 8, VS. WASHINGTON 8/8/10

SEASON: 30, VS. WASHINGTON 6/3

CARFER: 31 VS CHICAGO 6/19/11

CAREER: 23, TWO TIMES

FIELD GOAL ATTEMPTS SEASON: 26. VS LOS ANGELES 6/13 CAREER: 26, VS LOS ANGELES 6/13/12

3-POINT FIELD GOALS SEASON: 1, VS PHOENIX 9/7 CAREER: 1. VS PHOENIX 9/7

3-POINT FIELD GOAL ATTEMPTS SEASON: 1, FIVE TIMES CAREER: 1. NINE TIMES

FREE THROWS SEASON: 7, VS PHOENIX 9/7 CARFER: 9. TWO TIMES

FREE THROW ATTEMPTS SEASON: 8, VS MINNESOTA 6/1 CAREER: 11, THREE TIMES

PLAYOFF CAREER HIGHS

| CATEGORY | NUMBER | DATE/ OPPONENT |
|-----------|--------|---------------------|
| MINUTES | 39 | 9/29/12 @ NEW YORK |
| FGM | 10 | 9/29/12 @ NEW YORK |
| FGA | 19 | 9/29/12 @ NEW YORK |
| 3FGM | 1 | 10/8/12 @ INDIANA |
| 3FGA | 1 | TWO TIMES |
| FTM | 6 | 10/5/12 VS. INDIANA |
| FTA | 19 | 9/29/12 @ NEW YORK |
| OFF. REB. | 7 | 10/5/12 VS. INDIANA |
| DEF. REB. | 10 | 9/29/12 @ NEW YORK |
| REBOUNDS | 15 | 10/5/12 VS. INDIANA |
| ASSISTS | 3 | 9/16/11 @ ATLANTA |
| STEALS | 2 | TWO TIMES |
| BLOCKS | 4 | TWO TIMES |
| POINTS | 25 | 9/29/12 @ NEW YORK |

CHARLES' CAREER STATISTICS

| | SEASON | GAMES | MINS | FG-FGA | 3P-3PA | FT-FTA | OR-DR | TOT | A | PF | ST | TO | BS | PTS | AVG. |
|------------------------------------|--------|--------|-------|----------|--------|---------|---------|------|-----|-----|----|-----|-----|-------|------|
| | 2010 | 34 | 1054 | 206-423 | 0-1 | 116-152 | 129/269 | 398 | 51 | 72 | 25 | 71 | 57 | 528 | 15.5 |
| | 2011 | 34 | 1136 | 254-543 | 0-3 | 92-134 | 126/248 | 374 | 63 | 89 | 26 | 75 | 60 | 600 | 17.6 |
| | 2012 | 33 | 1096 | 250-501 | 1-5 | 93-116 | 123/222 | 345 | 57 | 64 | 17 | 74 | 47 | 594 | 18.0 |
| | Totals | 101 | 3286 | 710-1467 | 1-9 | 301-402 | 378/739 | 1117 | 171 | 225 | 68 | 220 | 164 | 11722 | 17.0 |
| CHARLES' PLAYOFF CAREER STATISTICS | | | | | | | | | | | | | | | |
| | SFASON | GAMES | MINS | FG-FGA | 3P-3PA | FT-FTA | OR-DR | TOT | ۸ | PF | ст | TO | BS | PTS | AVG. |
| | JENJUN | UnilLJ | THING | IN TUR | JI JFA | TT TIA | UN DR | 101 | -11 | | 51 | 10 | 00 | 115 | ATV. |

2013 MEDIA GUIDE | 22

TRANSACTIONS

Selected by the Sun in the No. 1 pick in the 2010 WNBA Draft.

CAREER

The 2012 WNBA MVP and 2010 WNBA Rookie of the Year, Charles is the fastest player in the history of the league to reach 400, 500, 600, 700, 800, 900, 1,000 and 1,100 career rebounds...She is also the only player in league history to record three 20-point, 20-rebound games...Her 63 career double-doubles ranks No. 1 in franchise history, ninth in WNBA history...She ranks No. 1 all-time in WNBA career rebounding average (11.1), ahead of Cheryl Ford (9.7), Candace Parker (9.5), Sylvia Fowles (9.4) and Lisa Leslie (9.1)...After just 101 games, she already stands fourth all-time in Sun history in total re bounds (1,117), and defensive rebounds (739), and is third in offensive rebounds (378)...Has the two highest single-season rebounding totals (398 in 2010, 374 in 2011) in WNBA history...She has led the league in rebounding three straight seasons...She set a single-season WNBA record with 23 double-doubles in 2011, breaking her own record of 22, set in 2010...She was honored with the 2012 Dawn Staley Leadership Award for her philanthropic endeavors...She has been named WNBA Player of the Week nine times in her career.

2012 WNBA SEASON:

Appeared in 33 games with 33 starts...Set a new franchise scoring record, averaging 18 points per game...Became the first player in WNBA history to record a third 20-20 game, collecting 23 points and 22 rebounds in a win at Atlanta (6/17)... Won her third straight rebounding title, averaging 10.5 rebounds per game...Her 345 rebounds (in 33 games) rank No. 1 in the WNBA and third in franchise history behind her totals in 2010 and 2011...Led the Sun in scoring, rebounding, made field goals, field goal attempts and minutes...Finished tied for first in the league with 18 double-doubles...Fell one rebound short of a double-double on three occasions, two rebounds short of a double-double on six other occasions. Led the WNBA with 250 made field goals...Ranked No. 1 in offensive rebounds (123)...Ranked second in defensive rebounds (222)...Ranked second in blocks (47)...Ranked third in total minutes (1,096) despite sitting out the first game of her career at Phoenix (9/12)...Streak of 97 straight starts ended with DND at Phoenix...Led the Sun in rebounding 22 times, outright. shared for the lead on five other occasions...Led the Sun in scoring 16 times...Scored in double figures 31 times...Set franchise record for consecutive games scoring in double figures with 23 straight, spanning the last 12 games of 2011 and the first 11 games of 2012...Closed the season with 13 straight double-figure scoring games...Had four straight doubledoubles during crucial 3-1 road trip through Chicago, San Antonio, Atlanta and Washington from 8/28-9/4 that helped clinch first place in the Eastern Conference...Recorded the second 30-point game of her career against Washington (6/3).. Broke the franchise record for double-doubles in a career with her 51st, against Los Angeles (6/13). IN THE PLAYOFFS: Averaged 18.6 points and 10 rebounds in five games...Had two double-doubles, including 25 points and 14 rebounds in Game 2 at New York, when the Sun clinched the first-round sweep...Led the Sun in scoring in four of five playoff games


2011 WNBA SEASON:

Finished second to Tamika Catchings league MVP voting...Broke her own WNBA record for double-doubles, finishing with 23...Recorded six double-doubles in a single half...Led the league in total rebounds (374) and rebound average (11.0)... Rebound total was the second highest in WNBA history, behind the 398 she collected in 2010...Set new franchise records for made field goals (254), field goal attempts (543), points (600) and scoring average (17.6)...Set a franchise record with eight games of 10 or more made field goals...Led the Sun in scoring and rebounding for the second straight year...Named WNBA Player of the Week four times...Earned second WNBA All-Star selection...Had 12 games with at least 20 points... Became the fastest player in WNBA history to record 400, 500, 600 and 700 career rebounds...Scored a career-high 31 points against Chicago (6/19)...Tied her career high with 13 made field goals against Chicago (6/19)...Became just the second player in league history to record more than one 20-20 game, finishing with 23 rebounds and 22 points against Los Angeles (6/28)...The 23 rebounds tied her single-game franchise record...Also tied a WNBA record with 16 second-half rebounds against LA (6/28)...Led the Sun in rebounding 25 times, including 18 of 19 games in one stretch...Shared the team-high for rebounds once...Led the Sun in scoring 19 times including six of the last seven games of the season... Started all 34 games...Played 1,136 minutes, second most in franchise history.

IN THE PLAYOFFS: Recorded a double-double with 13 points and a post-season franchise-record 17 rebounds in Game 2 at Atlanta (9/18)...Averaged 12.5 points and 12 rebounds in the two-game series with Atlanta...Averaged a team-high 36 minutes



ConnecticutSun.com



ConnecticutSun.com

PLAYERS

TINA CHARLES #31

OTHER PROFESSIONAL EXPERIENCE:

Won multiple FIBA Euroleague MVP of the Week awards playing for TS Wisla Can-Pack of Krakow, Poland during the 2012-13 offseason...Played for Galatasarray of Turkey in FIBA Euroleague in 2011-12...Spent the 2010-11 offseason with Nadezhda Orenburg in Russia...Named a EuroLeague "Rest of the World" All-Star...Averaged 19.1 points and 9.5 rebounds in 16 Russian League games and 19.0 points and 12.3 rebounds in 12 EuroLeague games.

IISA RASKETRALI •

Member of the undefeated 2012 USA team that won a Gold Medal at the Summer Olympic Games in London... Averaged 10.5 points and 7.4 rebounds per game...Member of the 2010 World Championship team that won Gold while posting a 9-0 record.

COLLEGE

All-time leading scorer (2,346 points) and rebounder (1,367) in UConn history...Ranks third all-time with 304 career blocks...Scored in double figures 120 times, including 36 times in 39 games as a senior...Had 59 double-figure rebounding games, 15 as a senior...Scored 20 or more points 33 times in her career...Averaged 18.1 points and 9.5 rebounds per game in 2009-10...Recorded 52 career double-doubles, including 14 as a senior...Fourth fastest player to reach 1,000 points at UConn...Anchored back-to-back undefeated National Championship teams...Received almost universal recognition as the dominant women's college basketball player in 2009-10...Received the John R. Wooden Award and the 2010 Naismith Trophy...Also honored as the Associated Press Player of the Year and the USBWA Player of the Year...Named 2010 BIG EAST Player of the Year...Posted top freshman totals ever at UConn with 81 blocks and 296 rebounds...Also had a UConn freshman record 11 double-doubles...Named USBWA National Freshman of the Year...Also the BIG EAST Freshman of the Year.

PERSONAL

Full name is Tina Charles...Daughter of Angella Holgate and Rawiston Charles...Majored in psychology...Consensus High School Player of the Year in 2006...Racked up 1,750 points, 1,224 rebounds, 440 assists and 432 blocks in three seasons at Christ The King...Awards in 2006 included Parade Magazine Player of the Year, Gatorade National Player of the Year, WBCA National Player of the Year, McDonald's Player of the Year, USA Today National Player of the Year and EA Sports National Player of the Year... Averaged 26.5 points, 14.8 rebounds, 5.5 assists, 5.2 blocks and 3.5 assists per game while leading Christ The King to a 30-0 record, a second straight state title, and a second straight No. 1 ranking in USA Today...As a junior in 2004–05, averaged 21.2 points, 13.8 rebounds and 6.2 blocks as Christ The King went 27-0, winning the state title while finishing No. 1 in the final USA Today poll...Charles led her junior varsity team to a 22-0 mark as a freshman...Off the court. Charles has earned great praise for her philanthropic endeavors...She paid \$32,000 to underwrite the construction of a school in Mali that opened in May of 2012, purchased a shipment of athletic shoes from Nike for girls and boys who attend Saint Jago High School in Spanish Town, St. Catherine, Jamaica. and donated \$7.275 to the Wes Leonard Heart Foundation, an organization that raises money to buy Automatic External Defibrillators (AEDs) for schools in Michigan...Charles also donated for the purchase of five AEDs to schools in New York and recently committed to funding five four-year full secondary-school scholarships for girls in Africa through ConnectTo Learn, a global initiative dedicated to helping educate children in impoverished areas.





KALANA GREENE #32



POSITION: GUARD

HEIGHT: 5-10 **WEIGHT: 150** DATE OF BIRTH: JULY 13, 1987 **COLLEGE:** CONNECTICUT '10 **HIGH SCHOOL:** TIMBERLAND HIGH (SAINT STEPHEN, S.C.) CONTRACT STATUS: SIGNED THROUGH 2013

2012 SEASON/ CAREER HIGHS

MINIITES SEASON: 28. VS. SEATTLE 7/1 (OT) CAREER: 35, @ PHOENIX 8/7/11 (OT)

CAREER: 7, VS. SAN ANTONIO 7/27/10

FIELD GOALS

SEASON: 5, TWO TIMES

SEASON: 3. @ PHOENIX 9/12 CAREER: 3, THREE TIMES **DEFENSIVE REBOUNDS**

27212224

STEALS

BIOCKS

SEASON: 5, @ ATLANTA 9/2 CAREER: 8, @ ATLANTA 8/19/11 (OT)

SEASON: 5, VS. NEW YORK 6/15

CAREER: 6. @ PHOENIX 8/7/11 (OT)

CAREER: 4, @ NEW YORK 7/15/11

SEASON: 2, @ LOS ANGELES 9/14

OFFENSIVE REBOLINDS

FIELD GOAL ATTEMPTS **TOTAL REBOUNDS** SEASON: 7. THREE TIMES SEASON: 5. TWO TIMES CAREER: 9, @ ATLANTA 8/19/11 (OT) CAREER: 11, THREE TIMES

3-POINT FIELD GOALS SEASON: 1 FIVE TIMES CAREER: 2. FIVE TIMES

3-POINT FIELD GOAL ATTEMPTS SEASON: 3, @ NEW YORK 8/16

CAREER: 4, VS, NEW YORK 7/19/11 FREE THROWS

SEASON: 4, @ PHOENIX 9/12 CAREER: 4, THREE TIMES

FREE THROW ATTEMPTS

SEASON: 5, @ PHOENIX 9/12

CAREER: 6, VS. WASHINGTON 8/13/11

CAREER: 3, VS. LOS ANGELES 6/28/11 POINTS

SEASON: 3, FIVE TIMES

SEASON: 14, @ PHOENIX 9/12 CAREER: 28, VS. SAN ANTONIO 7/27/10

PLAYOFF CAREER HIGHS

| CATEGORY | NUMBER | DATE/ OPPONENT |
|-----------|--------|---------------------|
| MINUTES | 24 | 9/18/11 @ ATLANTA |
| FGM | 4 | 9/16/11 VS. ATLANTA |
| FGA | 13 | 9/16/11 VS. ATLANTA |
| 3FGM | 2 | 9/16/11 VS. ATLANTA |
| 3FGA | 2 | 9/16/11 VS. ATLANTA |
| FTM | 2 | 9/18/11 @ ATLANTA |
| FTA | 2 | TWO TIMES |
| OFF. REB. | | |
| DEF. REB. | 3 | THREE TIMES |
| REBOUNDS | 3 | THREE TIMES |
| ASSISTS | 1 | THREE TIMES |
| STEALS | 2 | 9/16/11 VS. ATLANTA |
| BLOCKS | 2 | 9/16/11 VS. ATLANTA |
| POINTS | 10 | 9/16/11 VS. ATLANTA |

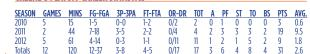
GREENE'S CAREER STATISTICS

SEASON GAMES MINS FG-FGA 3P-3PA FT-FTA OR-DR TOT A PF ST TO BS PTS AVG.
 15-24
 14/40
 54
 31
 50
 13
 36

 27-45
 26/99
 125
 49
 55
 30
 29

 32-46
 18/45
 63
 57
 45
 39
 27
 64-138 7-21 70-166 18-46 2011 781 185 56 605 53-121 5-22 100 1905 187-425 30-89 74-115 58/184 Totals 242 137 93 82 92 478 4.8

GREENE'S PLAYOFF CAREER STATISTICS





2013 MEDIA GUIDE | 24

TRANSACTIONS

Drafted by the New York Liberty with the 13th overall pick in the 2010 WNBA Draft...Traded to the Sun during the 2011 WNBA Draft on April 11th in exchange for rookie guard Sydney Colson of Texas A&M, who Connecticut drafted with the 16th overall pick

CAREER:

Athletic swing player who thrives on the wing...Explosive first step allows her to create her own shot or penetrate...Tenacious rebounder...Good perimeter defender...Excellent finisher...Has played in exactly 100 WNBA games...Has 64 starts in the last two seasons...Needs 22 points to reach 500... Has a 1.89 assist-to-turnover ratio over the past two seasons.

2012 WNBA SEASON:

Appeared in 34 games with 31 starts...Finished with a single-season career-high 57 assists...Ranked second on the team with a single-season career-high 39 steals...Scored in double figures three times...Had a season-high 14 points at Phoenix (9/12)...Finished the season with 12 points on 5-of-7 shooting against Atlanta (9/23)...Had six steals in her last two games of the regular season... Made 10 of last 11 free throws over six-game span...Matched a career high with four made free throws at Phoenix (9/12)...Ranked third in the WNBA in steals-per-turnover ratio (1.44), seventh in assist-per-turnover ratio (2.11).

IN THE PLAYOFFS: Started all five playoff games for the Sun...Collected 11 rebounds and nine points in 61 minutes

2011 WNBA SEASON:

Enjoyed a break-out season, establishing new career highs in virtually every statistical category... Started all 33 games she played...Finished third on the team in total rebounds (125) and defensive rebounds (99)...Had 11 games with at least five rebounds...Made 18 of 46 (.391) three-pointers... Was 70 of 166 (.422) from the field...Had a season-high 14 points against Phoenix (8/26)...Had career-highs with nine rebounds -- eight defensive -- at Atlanta (8/19)...Had a career-high six assists at Phoenix (8/8)...Had a career-best four steals at New York (7/15). IN THE PLAYOFFS: Started both games of Atlanta series...Made 7 of 18 shots from the field, scoring 19 points in two games...Played 44 total minutes.

2010 WNBA SEASON:

Appeared in 33 games with no starts...Limited to 15.7 minutes per game...Scored a career-high 17 points against San Antonio on July 27th...Also registered career highs for field goal attempts (7), made threes (2) and minutes (28) in that game...Had a career-high five rebounds against the Sun

IN THE PLAYOFFS: Played just 15 minutes in five playoff games...Scored three points in the postseason

OTHER PROFESSIONAL EXPERIENCE:

Played in Italy for Pallacanestro Pozzuoli in 2012-13...Played for Bnot Hasharon of Israel in 2011-12... Spent the 2010-11 offseason playing in Poland, competing for both KSSSE AZS PWSZ Gorzow WIkp and CCC Polkowice...She averaged 7.1 points per game for each team.

COLLEGE:

Played in 157 games, with 125 starts...Averaged 9.2 points, 4.8 rebounds and 1.4 assists at UConn... Played eight games during 2007-08 season before suffering a season-ending anterior cruciate ligament tear in her right knee...Ranked 18th in scoring at UConn when she graduated with 1,444 points...Scored in double figures 72 times in her career, 24 as a senior...Registered eight 20-plus point scoring efforts and 13 double-digit rebounding efforts for nine career double-doubles...As a senior became 33rd UConn player in program history to record 1,000 career points...Earned 2010 Associated Press All-America Honorable Mention, 2010 NCAA Dayton Regional All-Tournament Team. 2010 BIG EAST Tournament Most Outstanding Player. 2010 All-BIG EAST First Team. 2009 WBCA Classic All-Tournament Team, 2009-10 Preseason All-BIG EAST, 2009 BIG EAST All-Tournament Team, 2007 All-BIG EAST Second Team, 2007 BIG EAST All-Tournament Team and 2007 NCAA All-Fresno Regional Team honors...Named BIG EAST Player of the Week once.

PERSONAL

Full name is Kalana Lanette Greene...Daughter of Addison and Cynthia Greene...Urban Studies major at UConn...Earned varsity letters in volleyball and track during high school career...Named 2005 Gatorade High School Player of the Year at Timberland High School in South Carolina...Averaged 28 points, 18 rebounds, nine steals and eight assists while leading the Wolves to the Class AAA title with a 58-44 win over Clover...Averaged 22 points per game in last three high school seasons... Averaged double-double during all four seasons...2005 WBCA All American. Had a 3.5 GPA.



ConnecticutSun.com



POSITION: FORWARD **HEIGHT:** 6-7 **WEIGHT:** 179 DATE OF BIRTH: JULY 2, 1987 **COLLEGE: NEBRASKA '10 HIGH SCHOOL:** CHUGIAK HIGH (EAGLE RIVER, ALASKA) **CONTRACT STATUS:** SIGNED THROUGH 2013

2012 SEASON/ CAREER HIGHS

MINIITES SEASON: 34. @ SAN ANTONIO 8/30 CAREER: 35, @ MINNESOTA 8/3/10 (OT) FIELD GOALS SEASON: 5, @ SAN ANTONIO 8/30

CAREER: 5, @ATLANTA 8/19/11 (OT) **DEFENSIVE REBOUNDS**

CAREER: 5, @ SAN ANTONIO 8/30

FIELD GOAL ATTEMPTS SEASON: 12, TWO TIMES CAREER: 12, TWO TIMES

3-POINT FIELD GOALS SEASON: 1. THREE TIMES CAREER: 2, FIVE TIMES

3-POINT FIELD GOAL ATTEMPTS SEASON: 3. @ SAN ANTONIO 8/30 CAREER: 4, THREE TIMES

FREE THROWS SEASON: 4, TWO TIMES CAREER: 8. VS. MINNESOTA 8/16/11

FREE THROW ATTEMPTS SEASON: 6, @CHICAGO 8/28

POINTS

PLAYOFF CAREER HIGHS

| CATEGORY | NUMBER | DATE/ OPPONENT |
|-----------|--------|----------------------|
| MINUTES | 10 | 9/16/11 VS. ATLANTA |
| FGM | 1 | 9/16/11 VS. ATLANTA |
| FGA | 4 | 9/16/11 VS. ATLANTA |
| 3FGM | - | - |
| 3FGA | 2 | 9/16/11 VS. ATLANTA |
| FTM | 1 | 9/16/11 VS. ATLANTA |
| FTA | 2 | 9/16/11 VS. ATLANTA |
| OFF. REB. | 1 | 10/11/12 VS. INDIANA |
| DEF. REB. | - | - |
| REBOUNDS | 1 | 10/11/12 VS. INDIANA |
| ASSISTS | 1 | 10/11/12 VS. INDIANA |
| STEALS | - | - |
| BLOCKS | 1 | 9/16/11 VS. ATLANTA |
| POINTS | 3 | 9/16/11 VS. ATLANTA |
| | | |

GRIFFIN'S CAREER STATISTICS

| SEASON | GAMES | мімс | FG-FGA | ZD_ZDA | ET_ETA | | TOT | ٨ | DE | ςτ | то | RC | DTC | AVG. |
|--------|-------|------|------------------|--------|---------|---------|-----|----|-----|----|----|----|------|-----------|
| 2010 | 34 | 679 | 48-137 | 13-48 | 41-53 | 43/117 | | | 64 | | | | | 44 |
| 2010 | 34 | 441 | 40-15/ 41-115 | 4-74 | 38-52 | 45/59 | | | 47 | | | 10 | 150 | 3.6 |
| | 54 | | | | | | | | | | | | 12-1 | 5.0 71 |
| 2012 | 51 | 375 | 34-99 | 3-15 | 24-34 | 29/61 | 90 | | | 18 | | 10 | 95 | 5.1 |
| Totals | 99 | 1495 | 123-351 | 20-87 | 103-139 | 117/237 | 354 | 69 | 143 | 66 | 83 | 51 | 369 | 5.7 |

GRIFFIN'S PLAYOFF CAREER STATISTICS

| SEASON | GAMES | MINS | FG-FGA | 3P-3PA | FT-FTA | OR-DR | TOT | A | PF | ST | TO | BS | PTS | AVG. |
|--------|-------|------|--------|--------|--------|-------|-----|---|----|----|----|----|-----|------|
| 2011 | 2 | 16 | 1-5 | 0-2 | 1-2 | 0/0 | 0 | 0 | 2 | 0 | 1 | 1 | 3 | 1.5 |
| 2012 | 1 | 4 | 0-3 | 0-0 | 0-0 | 1/0 | 1 | 1 | 1 | 0 | 0 | 0 | 0 | 0.0 |
| Totals | 3 | 20 | 1-8 | 0-2 | 1-2 | 1/0 | 1 | 1 | 3 | 0 | 1 | 1 | 3 | 1.0 |

ConnecticutSun.com

OFFENSIVE REBOUINDS SEASON: 4. THREE TIMES

SEASON: 6, @ SAN ANTONIO 8/30

CAREER: 9, @CHICAGO 8/20/10 TOTAL REBOUNDS SEASON: 10. @ SAN ANTONIO 8/30

CAREER: 11, THREE TIMES Δςςιςτς

SEASON: 3, VS. TULSA 8/21 (OT) CAREER: 4. VS. SEATTLE 8/13/10

STEALS SEASON: 2, @ SAN ANTONIO 8/30 CAREER: 3, TWO TIMES

BIOCKS

SEASON: 4, @ WASHINGTON 9/4 CARFER: 4 VS WASHINGTON 9/4/12

SEASON: 13, @ SAN ANTONIO 8/30 CAREER: 14, VS. MINNESOTA 8/16/11

CAREER: 9, VS. MINNESOTA 8/16/11

| CATEGORY | NUMBER | DATE/ OPPONENT |
|-----------|--------|----------------------|
| MINUTES | 10 | 9/16/11 VS. ATLANTA |
| FGM | 1 | 9/16/11 VS. ATLANTA |
| FGA | 4 | 9/16/11 VS. ATLANTA |
| 3FGM | - | - |
| 3FGA | 2 | 9/16/11 VS. ATLANTA |
| FTM | 1 | 9/16/11 VS. ATLANTA |
| FTA | 2 | 9/16/11 VS. ATLANTA |
| OFF. REB. | 1 | 10/11/12 VS. INDIANA |
| DEF. REB. | - | - |
| REBOUNDS | 1 | 10/11/12 VS. INDIANA |
| ASSISTS | 1 | 10/11/12 VS. INDIANA |
| STEALS | - | - |
| BLOCKS | 1 | 9/16/11 VS. ATLANTA |
| POINTS | 3 | 9/16/11 VS. ATLANTA |



KELSEY GRIFFIN #5

TRANSACTIONS:

Selected by the Minnesota Lynx in the first round (3rd overall) of the 2010 WNBA Draft, then traded the same day to the Sun in exchange for Connecticut's first and second round picks in the 2011 WNBA Draft.

CAREER:

High energy player with a range of skills...Good rebounder who often out-hustles the opposition to loose balls...Solid shooter with deceptive three-point range...Physical player with a knack for drawing charges... Has appeared in 99 games for the Sun with 27 starts.

2012 WNBA SEASON.

Appeared in 31 games with six starts...Finished fifth on the team in total rebounds (90)...Stepped up when injuries sidelined Asjha Jones and Mistie Mims...Had her first double-double of the season at San Antonio (8/30), finishing with 13 points and 10 rebounds...Had nine points and nine rebounds at Chicago (8/28)... Scored 10 points in another key win over the Sky (9/9)...Was 4 of 6 from the field for nine points with six rebounds off the bench in the season finale against Atlanta (9/23).

IN THE PLAYOFFS: Appeared in one game, playing a total of four minutes.

2011 WNBA SEASON: Appeared in 34 games with two starts...Finished fourth on the team with 104 total rebounds...Had a career-high 14 points against Minnesota (8/16)...Had single-season career-highs of 25 assists and 45 offensive rebounds...Tied a career-high with 11 rebounds in 12 minutes at Atlanta (8/19)...Had nine games with at least five rebounds...Ranked No. 1 in the WNBA in steals per turnover (1.9), eighth in offensive rebounds per 40 minutes (4.1) and 18th in rebounds per 40 minutes (9.5). IN THE PLAYOFFS: Played 16 minutes off the bench in the Atlanta series...Had three points and a blocked shot during Game 1 (9/16)

2010 WNBA SEASON.

Appeared in 34 games with 19 starts...Voted to the WNBA All-Rookie team after finishing second among rookies and second on the Sun in rebounds (160)...Had a career-high 11 rebounds twice. Had 10 or more rebounds three times...Scored a career-high 11 points against Washington (5/23)...Made 13 threes...Ranked second among rookies and third on the team with 17 blocks. Led or shared the lead in rebounding four times

OTHER PROFESSIONAL EXPERIENCE:

Played in Australia for the Bendigo Spirit in 2012-13...Appeared in 20 Hungarian League and 12 EuroLeague games for Pecs 2010 during the 2010-11 offseason...Averaged 14.6 points and 5.8 rebounds in Hungarian League play and 10.2 points and 6.3 rebounds in EuroLeague action.

COLLEGE

Big 12 Player of the Year as a senior...A finalist for the Naismith Trophy, Wade Trophy and Wooden Award in 2009-10. Recognized as the most outstanding student-athlete with the 2010 Lowe's Senior CLASS Award... Led the Cornhuskers in scoring (20.1 points per game) and rebounds (10.4 per game) in her senior season.. Led the Big 12 with 18 double-doubles as a senior...Led Nebraska to the first perfect season in Big 12 history in 2009-10...Three-time First Team All Big 12...Named to the 2009-10 Big 12 All-Defensive Team after collecting 60 steals, 26 blocks and 29 charges drawn...Second all-time on the Nebraska career double-doubles list (38)...Third in career scoring (2,000 points) and rebounding (993)...Seventh at Nebraska in career scoring average (16 ppg.)...Seventh in career blocks (90)...Named Big 12 Player of the Week six times as a senior... Posted 101 career double-figure scoring games...Holds the Nebraska record for career starts (124)...Big 12 Freshman of the Year...Big 12 All-Rookie Team...Redshirted in 2008-09 season because of a foot injury that required surgery...Played the entire 2007-08 season wearing a protective vest after cracking a rib in Nebraska's final exhibition game.

PFRSONAL[®]

Daughter of Jim and Jan Griffin...Has one older brother, Geoff, and a younger sister, Jayme. Biological science major had a 3.41 GPA...Was a two-time first-team academic All Big 12 selection...An eight-time member of the Big 12 Commissioner's Honor Roll...Selected to the 2006-07 Big 12 Winter Good Works Team for her community relations service...Alaska Gatorade Player of the Year as a senior at Chugiak High in 2004-05...Averaged 19.4 points. 11.2 rebounds. 4.4 assists. 4.3 steals and 2.1 blocks per game...Had 10 points and 13 rebounds in the Class 4A state title game as a sophomore, leading Chugiak over Wasilla...Also played varsity volleyball, and was an honor roll student...Nickname is Mo (short for Eskimo).





2013 MEDIA GUIDE | 25

PLAYERS ALLISON HIGHTOWER #23

KARA LAWSON #20



POSITION: GUARD HEIGHT: 5-10 **WEIGHT:** 139 DATE OF BIRTH: APRIL 6, 1988 COLLEGE: ISU '10 **HIGH SCHOOL:** JUAN SEGUIN HIGH (ARLINGTON, TEX.) CONTRACT STATUS: SIGNED THROUGH 2013

2012 SEASON/ CAREER HIGHS

MINIITES SEASON: 38. VS TULSA 8/21 (OT) CAREER: 38, VS TULSA 8/21/12 (OT)

FIELD GOALS SEASON: 7, VS. CHICAGO 8/26 CAREER: 7, VS. CHICAGO 8/26/12

FIELD GOAL ATTEMPTS SEASON: 15. TWO TIMES CAREER: 15, TWO TIMES

3-POINT FIELD GOALS SEASON: 2 FIVE TIMES CAREER: 2. FIVE TIMES

3-POINT FIELD GOAL ATTEMPTS SEASON: 7, VS INDIANA 6/19 (OT)

CAREER: 7. VS INDIANA 6/19/12 (0T) FREE THROWS

SEASON: 7, VS. NEW YORK 6/15 CAREER: 7, VS. NEW YORK 6/15

FREE THROW ATTEMPTS SEASON: 7, VS. NEW YORK 6/15

CAREER: 7, VS. NEW YORK 6/15

| PLAYO | FF CA | REER | HIGHS |
|-------|-------|------|-------|
| PLAIV | FF CA | REEK | niun: |

| CATEGORY | NUMBER | DATE/ OPPONENT | |
|-----------|--------|----------------------|--|
| MINUTES | 31 | 10/11/12 VS. INDIANA | |
| FGM | 4 | TWO TIMES | |
| FGA | 11 | 10/8/12 @ INDIANA | |
| 3FGM | 1 | THREE TIMES | |
| 3FGA | 3 | 10/8/12 @ INDIANA | |
| FTM | 2 | THREE TIMES | |
| FTA | 2 | FOUR TIMES | |
| OFF. REB. | 2 | 10/11/12 VS. INDIANA | |
| DEF. REB. | 4 | TWO TIMES | |
| REBOUNDS | 5 | TWO TIMES | |
| ASSISTS | 5 | THREE TIMES | |
| STEALS | 1 | FOUR TIMES | |
| BLOCKS | - | - | |
| POINTS | 10 | 10/11/12 VS. INDIANA | |

HIGHTOWER'S CAREER STATISTICS

| SEASON | GAMES | MINS | FG-FGA | 3P-3PA | FT-FTA | OR-DR | TOT | Α | PF | ST | TO | BS | PTS | AVG |
|--------|-------|------|---------|--------|--------|-------|-----|-----|-----|----|----|----|-----|-----|
| 2010 | 20 | 207 | 19-60 | 3-18 | 13-16 | 10/15 | 25 | 9 | 23 | 14 | 10 | 2 | 54 | 2.7 |
| 2011 | 25 | 231 | 19-56 | 4-18 | 9-12 | 4/12 | 16 | 13 | 22 | 11 | 7 | 1 | 51 | 2.0 |
| 2012 | 34 | 827 | 90-256 | 18-76 | 32-35 | 21/58 | 79 | 84 | 79 | 43 | 47 | 5 | 230 | 6.8 |
| Totals | 79 | 1265 | 128-372 | 25-112 | 54-63 | 35/85 | 120 | 106 | 124 | 68 | 64 | 8 | 335 | 4.2 |

HIGHTOWER'S PLAYOFF CAREER STATISTICS

2013 MEDIA GUIDE | 26

| SEASON | GAMES | MINS | FG-FGA | 3P-3PA | FT-FTA | OR-DR | TOT | A | PF | ST | TO | BS | PTS | AVG. |
|--------|-------|------|--------|--------|--------|-------|-----|----|----|----|----|----|-----|------|
| 2011 | 2 | 29 | 4-7 | 2-3 | 2-2 | 0/4 | 4 | 1 | 5 | 2 | 1 | 0 | 12 | 6.0 |
| 2012 | 5 | 133 | 15-40 | 3-10 | 6-7 | 6/13 | 19 | 19 | 7 | 2 | 8 | 0 | 39 | 7.8 |
| Totals | 7 | 162 | 19-47 | 5-13 | 8-9 | 6/17 | 23 | 20 | 12 | 4 | 9 | 0 | 51 | 7.3 |

OFFENSIVE REBOLINDS SEASON: 2. FOUR TIMES

CAREER: 2, SEVEN TIMES **DEFENSIVE REBOUNDS** SEASON: 5, TWO TIMES CAREER: 5, TWO TIMES

TOTAL REBOUNDS

SEASON: 6. TWO TIMES CAREER: 6, TWO TIMES

27212224 SEASON: 8, @ SAN ANTONIO 8/30 CAREER: 8. @ SAN ANTONIO 8/30/12

STEALS SEASON: 4, @ TULSA 7/6 CAREER: 4, @ TULSA 7/6/12

BIOCKS SEASON: 2, @ SAN ANTONIO 8/30 CAREER: 2, @ SAN ANTONIO 8/30/12

POINTS SEASON: 20, VS NEW YORK 8/18 CAREER: 20, VS NEW YORK 8/18/12

TRANSACTIONS-Selected by the Sun in the second round (15th overall) of the 2010 WNBA Draft.

CAREER:

Quick-footed and athletic guard who can penetrate to the basket...One of the top defenders in the WNBA.. Dependable ball-handler and decision-maker with a 1.80 assist-per-turnover ratio over the past two seasons... Career 85.7-percent free throw shooter.

2012 WNBA SEASON:

Enjoyed a breakout season...Established new career highs in virtually every statistical category while also emerging as the team's best man-to-man defender...Appeared in 33 games with 28 starts...Averaged 6.8 points, 2.5 assists, 2.4 rebounds and 1.24 steals per game...Scored in double figures nine times...Had a career-high 20 points against New York (8/18)...Averaged 15.2 points over a four-game stretch from 8/16-8/26. Played 827 minutes, compared to 438 in her first two seasons...Had single-season career-highs for made field goals (90), made threes (18), made free throws (32), rebounds (79), assists (84), steals (43) and total points (230).

IN THE PLAYOFFS: Started all five games...Had 10 assists and 10 rebounds in the two-game sweep of New York in the first round of the playoffs...Had 10 points in Game 3 of the Eastern Conference Finals against Indiana...Tied for the team-high with 19 assists in the playoffs...Ranked fourth in scoring (7.8 ppg).

2011 WNBA SEASON:

Appeared in 25 games with two starts...Scored a career-high nine points against Atlanta (7/31)...Had a single-season career-high four threes...Averaged 9.2 minutes off the bench...Tied a career-high with three made field goals in a game on three different occasions...Played a season-high 24 minutes at Washington (9/4)...Emerged as a defensive specialist as the season progressed

IN THE PLAYOFFS: Made both shots and also had two rebounds and an assist in 15 minutes off the bench of Game 1 against Atlanta (9/16)...Finished the Atlanta series with 12 points on 4-of-7 shooting, making 2 of 3 threes while collecting four rebounds in 29 minutes.

2010 WNBA SEASON:

Appeared in 20 games with one start...Played limited minutes...Missed the last five games because of illness... Scored a career-high eight points in consecutive games at Atlanta (7/7) and Indiana (7/14)...Played a career-high 28 minutes at Atlanta (7/7), where she made her one start.

OTHER PROFESSIONAL EXPERIENCE:

Spent the 2012-13 offseason in Israel with Elitzur Ramala...Averaged 1.5 points and 2.1 assists per game with Landes in France during the 2011-12 offseason...Spent the 2010-11 offseason in France with Reze Nantes Basket 44... Averaged 5.5 points, 3.3 rebounds and 1.8 assists in four EuroCup games for Nantes...In 23 French League games, averaged 10.0 points, 2.5 rebounds and 1.7 assists.

COLLEGE

Finished with 1,509 career points, 13th best in LSU program history...Ranked sixth all-time with 89 career blocks... Seventh all-time in made threes (108)...First LSU player since Sylvia Fowles to reach 1,500 career points...Played in the NCAA Tournament all four years, with two appearances in the NCAA Final Four...Played a total of 13 NCAA Tournament games...Reached double figures 70 times...Scored 20 or more points 18 times...Named LSU's MVP two years in a row...Led LSU in scoring as a junior and senior...Averaged 18.2 ppg. as a senior...Led the Tigers in threepoint field goals (45) and made field goals (215)...Reached double figures in 29 of 31 games as a senior, with 11 games of 20 or more points...2010 John Wooden Award finalist...Two-time All-SEC First Team selection...Two-time SEC All-Defensive Team selection...State Farm Coaches' Honorable Mention All American...Lowe's Senior CLASS Second Team All American...LSWA Louisiana Player of the Year.

PERSONAL:

Full name is Allison Kina Hightower...Daughter of David and Regina Hightower...Has one older brother, Tony... Majored in general studies with concentrations in communications studies, sports studies and African-American studies...Averaged 21.6 points, 8.9 rebounds, six steals and five assists per game at Juan Seguin...Led Cougars to a 28-0 District 7-4A record in her last two season, with one trip to the state regional finals...Earned WBCA and McDonald's All American honors as a senior... Finished as Juan Sequin's all-time leading scorer with 2.182 points



ConnecticutSun.com



POSITION: GUARD HEIGHT: 5-9 WEIGHT: 150 DATE OF BIRTH: FEBRUARY 14, 1981 **COLLEGE:** TENNESSEE '03 **HIGH SCHOOL:** WEST SPRINGFIELD (SPRINGFIELD, VA.) **CONTRACT STATUS:** SIGNED THROUGH 2015

2012 SEASON/ CAREER HIGHS

MINIITES SEASON: 37. TWO TIMES CAREER: 40, @ CHICAGO 6/23/11 (20T)

OFFENSIVE REBOLINDS SEASON: 4. @ NEW YORK 5/19 CAREER: 9. FIVE TIMES

SEASON: 9, @ MINNESOTA 7/7

CAREER: 9, @ MINNESOTA 7/7/12

SEASON: 10. @ MINNESOTA 7/7

CAREER: 11, @ HOUSTON 8/5/03

SEASON: 9, VS. CHICAGO 9/9

CAREER: 9. TWO TIMES

DEFENSIVE REBOUNDS

TOTAL REBOUNDS

FIELD GOALS SEASON: 9, TWO TIMES CAREER: 9, FIVE TIMES

FIELD GOAL ATTEMPTS SEASON: 17. @ PHOENIX 9/12 CAREER: 17, FOUR TIMES

3-POINT FIELD GOAL ATTEMPTS

SEASON: 13, @ PHOENIX 9/12

CAREER: 13, @ PHOENIX 9/12/12

3-POINT FIELD GOALS SEASON: 6, @ PHOENIX 9/12 CAREER: 6. THREE TIMES

> STEALS SEASON: 3, VS. WASHINGTON 7/11 CAREER: 3. TEN TIMES

> > BLOCKS

ASSISTS

FREE THROWS SEASON: 8, TWO TIMES CAREER: 9, VS. MINNESOTA 9/19/04

> POINTS SEASON: 30, @ PHOENIX 9/12 CAREER: 30, @ PHOENIX 9/12/12

SEASON: 1, FIVE TIMES

CAREER: 2, FOUR TIMES

PLAYOFF CAREER HIGHS

FREE THROW ATTEMPTS

SEASON: 8, THREE TIMES

CAREER: 9, TWO TIMES

| ATEGORY | NUMBER | DATE/ OPPONENT |
|----------------|--------|-----------------------|
| IINUTES | 37 | TWO TIMES |
| GM | 7 | TWO TIMES |
| GA | 15 | 10/11/12 VS. INDIANA |
| FGM | 6 | 8/30/06 @ DETROIT |
| FGA | 9 | 9/29/12 @ NEW YORK |
| TM | 6 | 10/5/12 VS. INDIANA |
| TA | 6 | 10/5/12 VS. INDIANA |
|)FF. REB. | 5 | 8/26/06@ LOS ANGELES |
|)EF. REB. | 8 | 8/29/03 VS. HOUSTON |
| REBOUNDS | 10 | 8/26/06@ LOS ANGELES |
| STRISTS | 7 | 9/22/08 @ SAN ANTONIO |
| TEALS | 3 | 9/28/04 @ LOS ANGELES |
| BLOCKS | 2 | 8/23/07 @ SAN ANTONIO |
| POINTS | 22 | 8/30/06 @ DETROIT |
| | | |

LAWSON'S CAREER STATISTICS

| SEASON | GAMES | MINS | FG-FGA | 3P-3PA | FT-FTA | OR-DR | TOT | A | PF | ST | TO | BS | PTS | AVG. |
|--------|-------|------|-----------|----------|---------|---------|-----|-----|-----|-----|-----|----|------|------|
| 2003 | 34 | 769 | 89-227 | 54-135 | 31-40 | 30/77 | 107 | 56 | 45 | 15 | 42 | 5 | 263 | 7.7 |
| 2004 | 34 | 827 | 103-245 | 51-134 | 37-44 | 12/65 | 77 | 68 | 41 | 21 | 53 | 8 | 294 | 8.6 |
| 2005 | 24 | 508 | 65-148 | 36-81 | 26-31 | 7/26 | 33 | 37 | 28 | 13 | 22 | 3 | 192 | 8.0 |
| 2006 | 34 | 757 | 96-242 | 49-123 | 36-39 | 11/54 | 65 | 56 | 37 | 20 | 43 | 4 | 277 | 8.1 |
| 2007 | 34 | 774 | 128-340 | 45-133 | 74-88 | 24/56 | 80 | 67 | 49 | 29 | 49 | 8 | 375 | 11.0 |
| 2008 | 32 | 829 | 139-343 | 60-139 | 53-58 | 16/66 | 82 | 67 | 41 | 28 | 48 | 2 | 391 | 12.2 |
| 2009 | 25 | 604 | 76-200 | 37-110 | 31-33 | 11/42 | 53 | 63 | 24 | 16 | 35 | 1 | 220 | 8.8 |
| 2010 | 34 | 854 | 101-247 | 46-128 | 34-38 | 8/79 | 87 | 118 | 49 | 14 | 48 | 0 | 282 | 8.3 |
| 2011 | 33 | 832 | 111-247 | 55-128 | 65-73 | 12/75 | 87 | 96 | 36 | 23 | 46 | 1 | 342 | 10.4 |
| 2012 | 34 | 1066 | 169-343 | 74-172 | 100-107 | 17/114 | 131 | 136 | 40 | 27 | 60 | 5 | 512 | 15.1 |
| Totals | 318 | 7820 | 1077-2582 | 507-1283 | 487-551 | 148/654 | 802 | 764 | 390 | 206 | 446 | 37 | 3148 | 9.9 |
| | | | | | | | | | | | | | | |

ConnecticutSun.com

TRANSACTIONS

Signed as a free agent with the Sun on February 2, 2010...Traded by Detroit to Sacramento for Kedra Holland-Corn and a 2004 second round draft pick on April 29, 2003...Selected by Detroit in the first round (fifth overall) of the 2003 WNRA Draft

CARFFR-

Begins the 2013 season ranked eighth in made threes (507), moving up nine spots from 17th at the start of the 2010 season...Ranks No. 1 in three-point shooting percentage (.395) among the WNBA's Top 20...Posted two of the top six single-season totals for made threes the last two seasons, including team record 74 in 2012...Ranks 11th all-time in free throw shooting percentage (.884)...Has made. 916 percent of her free throws (165 of 180) the last two seasons... Has surpassed 3,000 career points, 800 career rebounds and 700 career assists...Has extensive experience in pressure games at every level, winning an Olympic Gold Medal, a WNBA title and two high school state championships while also competing in the NCAA Final Four.

2012 WNBA SEASON:

Started 34 games...Experienced the best season of her career...Established new career highs for scoring average (15.1 ppg.), total points (512), assists (136), rebounds (131), made free throws (100), made three-pointers (74), made field goals (169), field goal shooting percentage (.493) and minutes (1,066)...The 74 threes were a new franchise record, breaking the previous mark of 73 by Katie Douglas (2006)...Led the WNBA with a new single-season franchise record for free throw percentage (.935)...Led the Sun in scoring 10 times...Led or shared for the lead in assists 20 times...Had six threes and a career-high 30 points at Phoenix (9/12)...Chased a triple-double in that same game. finishing with 7 assists and 8 rebounds...Scored in double figures 26 times...Had eight games of 20 or more points...Ranked fourth in the league with a 2.27 assist-to-turnover ratio...Hit a three-pointer with 51 seconds left to cut a four-point deficit to one point in a comeback win at Seattle (9/16)...Hit a three-pointer with 11.8 seconds left in overtime to lift the Sun to a win over Tulsa...Scored nine of 23 points in the last four minutes of a win over Indiana (9/19).

IN THE PLAYOFFS: Averaged 14.6 points in five playoff games...Made all 14 free throw attempts...Was 13 of 30 (.433) from three-point range, 23 of 52 (.442) from the field...Had 15 points, nine rebounds and six assists in Game 2 at New York to help clinch sweep...Averaged 16.6 points per game in Eastern Conference Finals against Indiana.

2011 WNRA SEASON.

Leading candidate for Sixth Woman Award...Lawson came off the bench in 25 of 33 games she played...Had a career-high nine assists against Atlanta (7/31)...Made 55 threes, second most on the team and the fifth highest single-season total in team history...Was 55 of 128 (.430) from three-point range, the fifth best percentage in the league...Shot a career-best .449 from the field...Reached double figures in 22 of 33 games, including eight straight from 8/9-8/26...Had a season-high 17 points against Tulsa (6/12). Scored her 2,500th career point against Chicago (8/9)...Recorded her 600th career assist against Washington (8/13)...Collected her 600th career rebound against Chicago (6/19)...Will participate in the playoffs for the seventh time in nine seasons...Made at least two threes in 21 games, and at least one three in 28 games...Moved up to ninth all-time with 433 threes.

IN THE PLAYOFFS: Came off the bench to score a total of 15 points in the Atlanta series...Was 4 of 7 from three-point range...Had seven total assists.

2010 WNBA SEASON:

Appeared in all 34 games, tying a career high with 32 starts...Racked up a career-high 118 assists...Also had a career-highs in defensive rebounds (79) and minutes played (854)...Finished the season ranked fifth in the WNBA in assist-to-turnover ratio (2.46)...Ranked second on the team in assists, third in made threes (46) and sixth in scoring average (8.3 ppg)...Reached 500 career assists at New York (8/1)...Played in her 250th WNBA game at Chicago (8/20). Scored a season-high 18 points against Atlanta (7/17), hitting all four three-point attempts.

2009 WNBA SEASON:

Appeared in 25 games for the Monarchs, averaging 8.8 points 2.5 assists and 2.1 rebounds per game...Had a season-high 17 points against Seattle on June 7...Tied a career-best with eight assists at Phoenix on June 13...Missed the final nine games of the season with a right knee injury...Received the 2009 Kim Perrot Sportsmanship Award.

2008 WNBA SEASON:

Averaged a career-best 12.2 points, 2.6 rebounds and 2.1 assists in 32 games played with 31 starts...Scored in double figures in 24 games...Led Sacramento in free throw percentage (.914)

IN THE PLAYOFFS: Averaged 9.7 points, 5.0 rebounds and 4.3 assists per game through three playoff games.

LAWSON'S PLAYOFF CAREER STATISTICS

| SEASON | GAMES | MINS | FG-FGA | 3P-3PA | FT-FTA | OR-DR | TOT | A | PF | ST | TO | BS | PTS | AVG. |
|--------|-------|------|---------|--------|--------|--------|-----|-----|----|----|----|----|-----|------|
| 2003 | 6 | 154 | 9-42 | 7-23 | 7-8 | 2/21 | 23 | 16 | 8 | 1 | 4 | 2 | 32 | 5.3 |
| 2004 | 6 | 153 | 20-54 | 10-24 | 8-9 | 3/12 | 15 | 11 | 10 | 8 | 5 | 1 | 58 | 9.7 |
| 2005 | 8 | 208 | 29-67 | 15-29 | 17-18 | 2/27 | 29 | 18 | 9 | 8 | 11 | 1 | 90 | 11.2 |
| 2006 | 9 | 289 | 39-87 | 21-48 | 11-14 | 14/17 | 31 | 14 | 14 | 9 | 12 | 1 | 110 | 12.2 |
| 2007 | 3 | 75 | 13-26 | 5-13 | 6-7 | 1/6 | 7 | 9 | 3 | 2 | 2 | 5 | 37 | 12.3 |
| 2008 | 3 | 81 | 11-23 | 3-8 | 4-5 | 1/14 | 15 | 13 | 5 | 2 | 7 | 0 | 29 | 9.7 |
| 2011 | 2 | 37 | 4-10 | 4-7 | 3-4 | 0/1 | 1 | 7 | 4 | 0 | 3 | 0 | 15 | 7.5 |
| 2012 | 5 | 175 | 23-52 | 13-30 | 14-14 | 3/21 | 24 | 19 | 10 | 6 | 9 | 1 | 73 | 14.6 |
| Totals | 42 | 1172 | 148-361 | 78-182 | 70-79 | 26/119 | 145 | 107 | 65 | 37 | 53 | 8 | 444 | 10.6 |



PLAYERS KARA LAWSON #20





2007 WNBA SEASON

Averaged 11.0 points, 2.4 rebounds and 2.0 assists per game in 34 games played...Named as a replacement player for the 2007 All-Star Game...Scored in double figures in 17 games...Tied a career-high 24 points at Houston (6/11)...Grabbed a season-high eight rebounds at Los Angeles (6/22)...Dished out a season-high six assists at Los Angeles (6/27). IN THE PLAYOFFS: Averaged 12.3 points on 50.0% shooting, 2.3 rebounds and 3.0 assists in three playoff games.

2006 WNRA SEASON

Averaged 8.1 points, 1.9 rebounds and 1.6 assists per game in 34 games played...Had six starts...Finished seventh in the WNBA in three-point field goal percentage...Scored a season-high 19 points at Phoenix (8/13)...Pulled down a season-high six rebounds at San Antonio (8/3)

IN THE PLAYOFFS: Averaged 12.2 points and 3.4 rebounds in nine playoff games, all starts...Recorded a post-season career-high 22 points at Detroit (8/30), 10 rebounds at Los Angeles (8/26) and a WNBA Finals record six three-pointers at Detroit (8/30)

2005 WNBA SEASON: Averaged 8.0 points and 1.5 assists per game in 24 games played with one start...Sat out seven games at the beginning of season (5/27-6/11) due to an ankle sprain and also sat out the final two games of the regular season (8/25-8/27) due to a left shoulder subluxation...Finished third in the WNBA in three-point field goal percentage...Scored a season-high 18 points vs. Seattle (8/20)...Pulled down a season-high six rebounds at Los Angeles (8/16). IN THE PLAYOFFS: Averaged 11.3 points, 3.6 rebounds and 2.3 assists per game in eight playoff games...Recorded a then post-season-high 18 points and then post-season-high nine rebounds and seven assists vs. Houston (9/10).

2004 WNRA SEASON

Averaged 8.6 points, 2.3 rebounds and 2.0 assists per game in 34 games played with 10 starts...Tied a franchise-high and a career-high twice, most recently when she netted six, three-pointers (6-of-9) in the double overtime loss to Los Angeles (7/29)...Had a perfect game at Connecticut (7/9) as she shot 8-of-8 from the floor and 5-of-5 from behind the arc, scoring a season-high 21 points...Grabbed a season-high seven rebounds vs. New York (7/1)...Dished out a career-high eight assists vs. Minnesota (9/19)

IN THE PLAYOFFS: Averaged 9.7 points, 2.5 rebounds and 1.8 assists per game in six playoff contests...Scored a then postseason-high 17 points at Los Angeles (9/28) and dished out a post-season-high five assists at Seattle (10/3).

2003 WNBA SEASON

Averaged 7.7 points in 34 games...Tied a franchise-high and set a career-high when she scored six three-pointers (6-of-8) in the win over Los Angeles (7/31) and also scored a career-high 24 points...Grabbed a career-high 11 rebounds at Houston (8/5). IN THE PLAYOFFS: Averaged 5.3 points per game in six playoff games...Scored a post-season-high 12 points and grabbed a post-season-high eight boards vs. Houston (8/29).

COLLEGE.

Ranks second all-time at Tennessee in career three-pointers made (256) and three-point field goal percentage (.415) and also ranks third all-time in career free throw percentage (.847)... Averaged 13.6 and 4.3 rebounds per game during her four-year college career, appearing in all 143 games and making 137 starts...Led the SEC in three-point field-goal percentage (43.6%) her freshman year...Scored a career-high 32 points vs. Mississippi State (3/8/03)...Pulled down a career-high 12 rebounds versus DePaul (12/19/01)...Recorded a career-high nine assists against ODU...Snagged a career-high five steals against LSU. Led the Lady Vols from the charity stripe for three seasons (2000-2002) and was among the team's top three scorers all four years...2003 Kodak All-American Associated Press, All-America Second Team and Arthur Ashe Jr. Female Student-Athlete of the Year...Four-time All-SEC first team honoree (2000-2003)...Two-time Naismith Player of the Year finalist (2002-03)... Two-time U.S. Basketball Writers of America All-America honoree (2002-03)...2003 CoSIDA/Verizon first team Academic All-American selection (Tennessee's first representative since 1984)...2002 AP All-America third team, Kodak All-America nominee and District Finalist...2001 AP Honorable Mention All-America and CoSIDA/Verizon Academic All-District honoree...2000 Women's Basketball Journal Freshman All-America selection and SEC All-Freshman Team.

PERSONAL:

Full name is Kara Marie Lawson...Married Damien Barling on April 12, 2008...Daughter of William and Kathleen Lawson, and is the middle child; her two sisters are Susan and Mary Catherine...A member of the Sacramento Kings broadcasting team for three seasons working as an analyst for the Kings House Party Live warm-up show, as well as the Kings half-time and wrap-up shows...In late 2006, expanded her role with ESPN as a sideline reporter for the NBA while continuing her role with ESPN as a studio analyst for the NCAA Women's Basketball Championship as well as the regular season...Worked for ESPN as a color analyst during the 2004 and 2005 NCAA Division I women's basketball tournament and also was a member of the broadcast team for the 2004 and 2005 WNBA Draft...In 2003, one of seven recipients of the prestigious Torchbearer Award given by the University of Tennessee...Is very active in community service and has received numerous awards for her efforts. Also active in Race for the Cure and various activities of the American Cancer Society...Plays piano...Named the 1999 Naismith High School Player of the Year as a senior...Also in 1999, was an All-America selection with USA TODAY, Parade and the WBCA.. Earned MVP honors at the Virginia and WBCA All-Star games...Was named the 1998 and 1999 Gatorade Player of the Year for Virginia...Entered kindergarten reading at the fourth grade level...Was a standout youth football player as a running back and a linebacker for the Fairfax County Football League, leading her team in three categories: rushing, scoring and interceptions... Named to the 2008 U.S. Women's Olympic Basketball Team...Led the team with 15 points (5-of-5 shooting from the field; 4-of-4 shooting from the free throw line) off the bench as the U.S. beat Australia, 92-65, in the gold medal game in Beijing. China...Helped the team to an unbeaten 8-0 record in the 2008 Olympics by finishing with 56 points (7.0 ppg), a team-high 24 assists (3.0 apg), 16 rebounds (2.0 rpg), eight steals (1.0 spg) and one block (0.1 spg)...Participated with the 2007-08 USA Basketball Women's National Team and was a member of the 2007 FIBA Americas Championship Team...Invited to play with the 2006 USA Basketball Women's National Team during their Spring Training...Played five games with the 2003 WNBA Select Team that participated in the FIBA Women's World Cup where they finished second...Captain of the gold-medal winning U.S.. World University Games Team in 2001...Member of bronze-medal winning U.S. Women's World Youth Games Team (1998



POSITION: GUARD HEIGHT: 5-7 **WEIGHT: 139** DATE OF BIRTH: DEC. 2, 1986 **COLLEGE:** CONNECTICUT '09 HIGH SCHOOL: SOUTH CHARLESTON (CHARLESTON, W.VA.) **CONTRACT STATUS:** SIGNED THROUGH 2014

2012 SEASON/ CAREER HIGHS

MINIITES SEASON: 31. @ CHICAGO 7/13 CAREER: 43, @ CHICAGO 6/23/11 (20T)

OFFENSIVE REBOUNDS SEASON: 1. EIGHT TIMES CAREER: 3, VS SAN ANTONIO 6/6/10

FIELD GOALS SEASON: 8, TWO TIMES CAREER: 13, @ MINNESOTA (OT) 8/3/10

SEASON: 5, VS. ATLANTA 6/10 CAREER: 7, @ NEW YORK 6/27/10 **TOTAL REBOUNDS**

SEASON: 6. VS. ATLANTA 6/10

SEASON: 7, VS. ATLANTA 9/23

CAREER: 10. TWO TIMES

SEASON: 5, @ INDIANA 6/8

CAREER: 5. THREE TIMES

SEASON: 1, THREE TIMES

CAREER: 1. SIXTEEN TIMES

ASSISTS

STEALS

BLOCKS

CAREER: 7, @ NEW YORK 6/27/10

DEFENSIVE REBOUNDS

FIELD GOAL ATTEMPTS SEASON: 16, VS SAN ANTONIO 5/25 CAREER: 29, @ MINNESOTA (OT) 8/3/10

3-POINT FIELD GOALS SEASON: 4, VS TULSA 8/21 (OT)

3-POINT FIELD GOAL ATTEMPTS SEASON: 8, @ CHICAGO 7/13

CAREER: 12, TWO TIMES

CAREER: 6. TWO TIMES

PLAYOFF CAREER HIGHS

FREE THROWS SEASON: 7, THREE TIMES CAREER: 11, @ WASHINGTON 6/16/11

FREE THROW ATTEMPTS POINTS SEASON: 8, VS. MINNESOTA 6/1 SEASON: 25, VS. PHOENIX 9/7 CAREER: 12, @ WASHINGTON 6/16/11 CAREER: 33, TWO TIMES

| CATEGORY | NUMBER | DATE/ OPPONENT |
|-----------|--------|---------------------|
| MINUTES | 31 | 9/18/11 @ ATLANTA |
| FGM | 4 | THREE TIMES |
| FGA | 9 | 9/18/11 @ ATLANTA |
| 3FGM | 2 | THREE TIMES |
| 3FGA | 6 | 10/8/12 @ INDIANA |
| FTM | 6 | 9/16/11 VS. ATLANT/ |
| FTA | 6 | 9/16/11 VS. ATLANT/ |
| OFF. REB. | 1 | 9/16/11 VS. ATLANT/ |
| DEF. REB. | 2 | THREE TIMES |
| REBOUNDS | 2 | THREE TIMES |
| ASSISTS | 7 | 10/5/12 VS. INDIAN |
| STEALS | 1 | THREE TIMES |
| BLOCKS | 1 | 9/18/11 @ ATLANTA |
| POINTS | 16 | 9/18/11 VS ATLANT |

MONTGOMERY'S CAREER STATISTICS

| SEASON | GAMES | MINS | FG-FGA | 3P-3PA | FT-FTA | OR-DR | TOT | A P | PF | ST | T0 | BS | PTS | AVG. |
|--------|-------|------|----------|---------|---------|--------|-----|-------|----|-----|-----|----|------|------|
| 2009 | 34 | 764 | 102-250 | 42-121 | | 15/51 | 66 | 72 3 | 7 | 25 | 66 | 9 | 306 | 9.0 |
| 2010 | 34 | 940 | 158-394 | 66-189 | 71-83 | 14/60 | 74 | 138 6 | 57 | 47 | 78 | 3 | 453 | 13.3 |
| 2011 | 34 | 991 | 154-385 | 61-159 | 126-152 | 12/61 | 73 | 167 1 | 02 | 49 | 89 | 3 | 495 | 14.6 |
| 2012 | 34 | 816 | 116-333 | 47-129 | 117-138 | 8/55 | 63 | 89 5 | 2 | 35 | 76 | 3 | 396 | 11.6 |
| Totals | 136 | 3512 | 530-1362 | 216-598 | 314-445 | 34/176 | 210 | 466 2 | 21 | 131 | 243 | 9 | 1344 | 13.1 |

MONTGOMERY'S PLAYOFF CAREER STATISTICS

| SEASON | GAMES | MINS | FG-FGA | 3P-3PA | FT-FTA | OR-DR | TOT | A | PF | ST | TO | BS | PTS | AVG. |
|--------|-------|------|--------|--------|--------|-------|-----|----|----|----|----|----|-----|------|
| 2011 | 2 | 57 | 8-17 | 3-9 | 7-8 | 1/2 | 3 | 9 | 6 | 1 | 7 | 1 | 26 | 13.0 |
| 2012 | 5 | 120 | 11-28 | 7-17 | 5-6 | 0/6 | 6 | 17 | 3 | 2 | 7 | 0 | 34 | 6.8 |
| Totals | 7 | 177 | 19-45 | 10-26 | 12-14 | 1/8 | 9 | 26 | 9 | 3 | 14 | 1 | 60 | 8.6 |

2013 media Guide | 28

ConnecticutSun.com

ConnecticutSun.com

RENEE MONTGOMERY #21

TRANSACTIONS

Acquired by the Sun on January 12, 2010 via trade from the Minnesota Lynx...Drafted fourth overall in the 2009 WNBA Draft by the Minnesota Lynx.

CADEED

Quick point guard with ability to push tempo...Versatile offensive threat who can penetrate or spot up from three-point range...Has 53 games with multiple threes as a member of the Sun, including 18 games with three made threes, five games with four made threes, three games with five made threes and two games with six made threes...One of just two players in Sun history to record two seasons with 60 three-pointers...After just three seasons, already stands third all-time in Sun history with 174 threes...Slick passer needs 34 assists to reach 500... Adept at getting to the free throw line...Has led the Sun in free throws made and attempted the last two seasons.

2012 WNBA SEASON:

WNBA Sixth Woman Of The Year Award winner...Came off the bench in all 34 games...Ranked fourth in scoring, averaging 11.8 ppg...Ranked second on the team with 47 made threes...Led the Sun with 117 made free throws. Ranked second with 89 assists...Had a season-high 25 points against Phoenix (9/7)...Scored in double figures 23 times...Had a season-high seven assists against Atlanta (9/23)...Recorded her 400th career assist against Los Angeles (6/13)...Made 27 of 48 three-point attempts (56.2 percent) during a 10-game span from 8/21-9/14...Made a season-high four three-pointers against Tulsa (8/21)...Made two free throws in the final 14 seconds to clinch a win at Seattle (9/16)...Scored 10 points in the fourth guarter as the Sun rallied from 13 down to win at Chicago (7/13). Hit two three-pointers in the fourth quarter to help seal a 77-70 win at Washington (9/4)...Made all seven free throws and scored nine points in the fourth guarter of another win at Chicago (8/28).

IN THE PLAYOFFS: Played in all five postseason games for the Sun...Averaged 6.8 points and 3.4 rebounds...Had 13 points against Indiana on October 11th...Dished out a playoff career-best seven assists in win over Indiana on October 5th.

2011 WNBA SEASON:

Continued to emerge as one of the top young point guards in the WNBA...Started all 34 games for the first time in her career...Earned her first WNBA All-Star selection...Led the team with a career-high 167 assists...Was second on the team in scoring average with a career-best 14.6 points per game...Led the team in three-pointers for the second straight season with 61, the fourth-highest total in franchise history...Led the Sun in assists 24 times...Led the team in scoring 10 times...Set new career highs for free throws, leading the Sun in makes (126) and attempts (152)...Tied a WNBA record by making six threes without a miss at Chicago (6/23)...Tied her own career-highs for made threes and points (33) in the same game...Also had five made threes and 28 points at Phoenix (8/7)... Had a career-high 10 assists against New York (7/19)...Had single-game career-highs for made free throws (11) and free throw attempts (12)...Tied her career-high with five steals at Indiana (6/25)...Recorded her second career double-double with 13 points and 10 assists at New York (7/19)...Ranked third in the WNBA in assist average (4.9).. Scored in double figures 28 times in 34 games with five games of at least 20 points...Had 27 games with at least one three, four with at least four threes.

IN THE PLAYOFFS: Had 16 points and three assists in Game 1 against Atlanta (9/16)...Had 10 points and six assists in Game 2...Shot 8 of 17 from the field combined in the series.

2010 WNRA SEASON.

Appeared in 34 games with 23 starts...Led the team with a career-high 138 assists...Second on the team with career-best 13.3 scoring average...Made a team-high 66 threes, third most in franchise history...Had career-best 33 points at Minnesota (8/3)...Tied a franchise record with 13 made field goals at Minnesota (8/3)...Established new single-game high for assists with 10 at Seattle (8/5)...Set new single-game highs in 11 different statistical categories...Reached double figures in 21 games...Averaged 16.8 points over the last six games of the season...Hit three-pointers in the closing seconds to force overtime twice, against New York (7/20) and at Minnesota (8/3). Had six threes against New York (7/20), four in the last 3:58 of regulation.

2009 WNBA SEASON:

Named to All-Rookie Team...Averaged nine points, 2.1 assists and 1.9 rebounds per game as a rookie with Minnesota...Ranked fifth among all WNBA rookies in scoring average, fourth in assists per game and fifth in steals per game...Scored a then career-high 24 points against Connecticut (8/7)...Also had a career-best nine made field goals in that game.

OTHER PROFESSIONAL EXPERIENCE: Played in Russia for Nadezhda Orenburg in 2012-13...Played for Tarsis Belediyesi of Turkey in 2011-12...Spent the 2010-11 offseason with Maccabi Ashdod in Israel, averaging 17.8 points, 3.8 rebounds and 3.7 assists in 24 games...Played in Lithuania for TEO Vilnius during the 2009-10 offseason, averaging 17.6 points, 3.9 assists and 3.1 rebounds in eight EuroLeague games.





2013 MEDIA GUIDE | 29

PLAYERS RENEE MONTGOMERY #21



COLLEGE:

Led Connecticut to a 138-11 record in her four-year career that included two trips to the NCAA Women's Final Four, four NCAA Regionals, four BIG EAST regular season titles and three BIG EAST Tournament crowns...Registered 147 career starts, 139 of which were consecutive, the most by any player in UConn program history and the most nationally...Left Connecticut as the only player in program history to rank in the top-10 in points (1,977), assists (626), steals (266) and three-pointers (251)...Finished her four-year career at Connecticut third all-time in assists (626), fourth all-time in three-pointers made (251) and sixth on the all-time scoring list (1,977 points)...2009 Nancy Lieberman Award winner...Established career-highs her senior year in scoring (16.5 ppg), assists (5.1 apg), field-goal accuracy (.448 percent) and three-point accuracy (.381 percent)...Led Connecticut to a perfect 39-0 record, just the fifth perfect season in NCAA history...Senior year culminated in a National Championship...Inducted into the "Huskies of Honor' on Feb. 15, 2009, becoming the first "active" player and the 11th player overall to receive the honor...Selected as an All-BIG EAST First Team choice for the third consecutive year...2008 State Farm First Team All-America...2008 Associated Press Third Team All-America choice...Recorded 400th career assist vs. St. John's on Feb. 23, 2008... Dropped a career-best 27 points while hitting seven 3-point field goals (tied for second-best single game effort in UConn history), while shooting 10-of-17 overall from the field in win over Cincinnati on January 19, 2008... Appeared and started in all 36 games as the Huskies' point guard as a sophomore...Tallied double-figure points in 29 games, including four 20-point plus scoring efforts that year...Led the team with a 13.3 scoring average and 163 assists and tied for the team lead with 70 steals in her second year as a Husky...Named first team All-BIG EAST...Was a honorable mention Associated Press All-America...Her team-leading 479 points in 2006-07 ranks as the eighth-highest scoring total ever by a UConn sophomore...Her team-best 163 assists ranked as the second-best total posted by a UConn sophomore...Named 2006 BIG EAST Freshman of the Year...Tied the UConn freshman assist record with 123...Averaged 8.9 points, 3.3 assists and 1.7 steals during freshman season...Started 35 of the Huskies 37 games at point guard. Named to BIG EAST All- Freshman Team.

PERSONAL:

Born Renee Danielle Montgomery on December 2, 1986...Parents are Ron and Bertlela Montgomery...Communications major...Spent part of the 2009-10 offseason working for ESPN as a color commentator during NCAA Women's Basketball games...Led the USA U-20 National Team to a gold medal during the summer prior to the start of the season at the FIBA U-20 Championship for Women in Mexico City...Averaged 22.5 points, six assists, five rebounds and five steals while leading South Charleston High School to the West Virginia Class AAA Final as a senior...Guided South Charleston H.S. to three consecutive state championships from 2002-04. 2005 McDonald's All-America...2005 Gatorade West Virginia High School Player of the Year...2005 Street & Smith Third Team All-America...Associated Press West Virginia Player of the Year as a senior...2005 WBCA Honorable Mention All-America...Three-time firstteam all-state selection (2003-05)...Three-time all-conference choice (2003-05)...Averaged 20.7 points, eight assists, seven rebounds and five steals as a junior...Posted double-figure points in all four years of prep career...Member of four straight 20-plus win teams...Three-time selection to the West Virginia State All-Tournament Team...Broke the West Virginia State Tournament single-game steals record with nine thefts in 2003...2004 Street & Smith Third Team All-America...2003 Street & Smith Honorable Mention All-America...Was a captain each year of her high school career and also lettered in soccer.





POSITION: GUARD HEIGHT: 5-7 **WEIGHT: 154** DATE OF BIRTH: JUNE 25, 1987 **COLLEGE:** MISSISSIPPI STATE '05 HIGH SCHOOL: TUPELO (TUPELO, MISS.) CONTRACT STATUS: SIGNED THROUGH THE 2013 SEASON

2012 SEASON/ CAREER HIGHS

MINIITES SEASON: 25. VS. ATLANTA 9/23 CAREER: 46, VS, LOS ANGELES 5/29/08

OFFENSIVE REBOLINDS SEASON: 1. SEVEN TIMES CAREER: 4, @ CHICAGO 5/26/06

CAREER: 9, VS. WASHINGTON 8/13/11

DEFENSIVE REBOUNDS

TOTAL REBOUNDS

ASSISTS

STEALS

BLOCKS

SEASON: 4, @ ATLANTA 6/17

SEASON: 4. @ ATLANTA 6/17

CAREER: 10, TWO TIMES

SEASON: 3, SIX TIMES

CAREER: 7. THREE TIMES

CARFER: 5 THREE TIMES

SEASON: 1, FOUR TIMES

CARFER: 3 TWO TIMES

SEASON: 4, @ SAN ANTONIO 8/30

FIELD GOALS SEASON: 4, FIVE TIMES CAREER: 10, TWO TIMES

FIELD GOAL ATTEMPTS SEASON: 8 TWO TIMES CAREER: 19, FOUR TIMES

3-POINT FIELD GOALS SEASON: 3. THREE TIMES CAREER: 5. FOUR TIMES

3-POINT FIELD GOAL ATTEMPTS

SEASON: 6, VS. LOS ANGELES 6/13 CAREER: 11. @ PHOENIX 7/29/07

FREE THROWS SEASON: 4, @ INDIANA 6/21 CAREER: 11, VS. DETROIT 6/15/05

FREE THROW ATTEMPTS SEASON: 4, @ INDIANA 6/21 CAREER: 13, VS. DETROIT 6/15/05

POINTS SEASON: 12, @ PHOENIX 9/12 CAREER: 26, @ SEATTLE 6/4/05

PLAYOFF CAREER HIGHS

| NUMBER | DATE/ OPPONENT |
|--------|---|
| 24 | TWO TIMES |
| 4 | TWO TIMES |
| 12 | 9/19/08 VS. DETROIT |
| 3 | 10/5/12 VS. INDIANA |
| 4 | THREE TIMES |
| 4 | 10/5/12 VS. INDIANA |
| 4 | 10/5/12 VS. INDIANA |
| 2 | THREE TIMES |
| 3 | TWO TIMES |
| 4 | 9/27/12 VS. ATLANTA |
| 3 | TWO TIMES |
| 2 | THREE TIMES |
| | |
| 13 | 10/5/12 VS INDIANA |
| | 24 4 12 3 4 4 2 3 4 3 2 |

| WHITE' | 'S CARE | ER STA | TISTICS | | | | | | | | | | |
|--------|---------|--------|----------|---------|---------|---------|-----|--------|-----|-----|----|------|------|
| SEASON | GAMES | MINS | FG-FGA | 3P-3PA | FT-FTA | OR-DR | TOT | A PF | ST | TO | BS | PTS | AVG |
| 2005 | 34 | 693 | 85-254 | 25-81 | 47-58 | 21/32 | 53 | 53 62 | 30 | 70 | 7 | 242 | 7.1 |
| 2006 | 34 | 735 | 113-304 | 19-88 | 57-76 | 32/50 | 82 | 52 66 | 27 | 51 | 9 | 302 | 8.9 |
| 2007 | 34 | 841 | 136-352 | 43-127 | 53-63 | 25/65 | 90 | 65 76 | 36 | 100 | 10 | 368 | 10.8 |
| 2008 | 33 | 894 | 119-325 | 39-120 | 51-60 | 27/74 | 101 | 80 88 | 43 | 85 | 14 | 328 | 9.9 |
| 2009 | 30 | 659 | 97-247 | 49-130 | 42-50 | 21/61 | 82 | 66 73 | 35 | 37 | 9 | 285 | 9.5 |
| 2010 | 34 | 857 | 121-288 | 49-134 | 52-65 | 8/83 | 91 | 79 92 | 54 | 53 | 4 | 343 | 10.1 |
| 2011 | 34 | 747 | 68-192 | 23-82 | 42-50 | 17/80 | 97 | 66 65 | 40 | 42 | 6 | 201 | 5.9 |
| 2012 | 31 | 496 | 57-143 | 27-67 | 15-18 | 9/41 | 50 | 35 49 | 31 | 36 | 6 | 156 | 5.0 |
| Totals | 264 | 5921 | 796-2105 | 274-829 | 359-440 | 160/486 | 646 | 496 57 | 296 | 474 | 65 | 2225 | 8.4 |

ConnecticutSun.com

2013 MEDIA GUIDE | 30

TAN WHITE #14

TRANSACTIONS:

Drafted by Indiana with the No. 2 overall pick in the 2005 WNBA Draft...Waived by the Fever in June of 2009... Signed to a free agent contract on June 19, 2009

Quick and athletic guard...Tenacious defender who has a knack for timely steals...Shooter with deep range who can string together threes...Good free throw shooter...Thrives in transition...Fan favorite was voted to the Connecticut Sun All Decade team in 2012...Needs four assists to reach 500, four steals to reach 300...Needs 26 three-pointers to reach 300...Stands 275 points shy of 2,500.

2012 WNBA SEASON:

Appeared in 31 games without a start...Missed first three games of the regular season with a concussion suffered in the preseason...Was third on the team with 27 made threes...Scored in double figures six times...Had a season-high 12 points at Phoenix (9/12)...Had three three-pointers in three consecutive games, from 9/9-9/14.. Had multiple threes in eight games, including three 3-pointers in four games...Had at least one three in 15 games... Was fourth on the team with 31 steals

IN THE PLAYOFFS: Appeared in all five playoff games...Had 13 points with three made threes during Game 1 of the Eastern Conference Finals...Made all six free throw attempts...Averaged 18.2 minutes per game.

2011 WNBA SEASON:

Across-the-board contributor who appeared in 34 games off the bench...Had 23 three-pointers, the fourth most on the team. Had 97 rebounds, the second highest single-season total of her career, and the most among Sun guards...Tied a career-high with 10 rebounds against Washington (8/13)...Had seven games with at least five rebounds...Was 5 of 5 from three-point range at Indiana (7/13), scoring a season-high 17 points...Played in her 200th WNBA game against Washington (6/4)...Tied a career-high with five steals against Chicago (8/9)...Finished second on the team with 40 steals...Tied a career-high with three blocks at New York (8/18)...Scored her 2,000th point against Washington (8/13)...Collected her 500th career rebound against Washington (6/4)...Recorded her 400th career assist at Chicago (6/10)

IN THE PLAYOFFS: Had eight points, six assists and five rebounds during the series against Atlanta...Played 43 minutes off the bench

2010 WNRA SEASON.

Appeared in 34 games with 10 starts...Averaged over 10 points per game (10.1) for the second time in her career.. Led the Sun with a career-high 54 steals...Ranked fifth in the league in steals-per-turnover ratio (1.02)...Tied her single-season career high, making 49 threes for the second straight season...Shot a team-high. 366 from threepoint range...Reached double figures in 17 games...Played 857 minutes, her second highest single-season total... Made multiple threes in 13 games.

2009 WNRA SEASON.

Appeared in 30 games with 15 starts...Led the Sun with 49 made threes. a career-best...Tied for second on the team with 66 assists...Fourth on the team in scoring (9.5 ppg)...Reached double figures in 13 games...Ranked 18th in the league with a 1.78 assist-to-turnover ratio...Had a single-game career high eight defensive rebounds against New York (8/19).

2008 WNBA SEASON

Appeared in 33 of 34 games with 22 starts...Averaged 9.9 points per game...Reached double figures in 15 games... She scored 20 or more points four times...She had a season-high 24 at Atlanta (9/8)...Posted her first career double-double against Los Angeles (5/29), collecting 20 points and 10 rebounds...Second on the team with 39 made threes...Once of five Indiana players with at least 40 steals (43). IN THE PLAYOFFS: Averaged 5.3 points during three playoff games.

2007 WNBA SEASON:

Appeared in all 34 games with nine starts...Averaged a career-high 10.8 points per game, fourth best on the team....Had 17 double-figure scoring games...Scored 20 or more points four times...Scored 16 points in one quarter against Washington (6/3)...Led the team in scoring 10 times...Tied a career high with five assists against Detroit (8/19)...Ranked third on the team with a single-season career high 65 assists...Led the team in assists three times... Ranked 17th in free throw percentage (84.1)...Tied for the team lead with 43 made threes. IN THE PLAYOFFS: Appeared in five of six playoff games and earned her first postseason start against Connecticut (8/23)...Averaged 1.8 points and 1.8 rebounds...Missed last playoff game with a thumb injury.

2006 WNRA SEASON.

Appeared in all 34 games with no starts...Averaged 8.9 points and 2.4 rebounds per game...She had the third highest scoring average among players who started less than half the games their team played...Scored a sea son-high 25 points against New York (5/30)...Had 27 steals, the most by any Fever player coming off the bench.

| SEASON | GAMES | MINS | FG-FGA | 3P-3PA | FT-FTA | OR-DR | TOT | A | PF | ST | TO | BS | PTS | AVG |
|--------|-------|------|--------|--------|--------|-------|-----|----|----|----|----|----|-----|-----|
| 2005 | 4 | 16 | 0-8 | 0-1 | 0-0 | 2/0 | 2 | 1 | 1 | 0 | 0 | 0 | 0 | 0.0 |
| 2006 | 2 | 35 | 4-10 | 1-4 | 0-1 | 0/3 | 3 | 2 | 6 | 0 | 4 | 0 | 9 | 4.5 |
| 2007 | 5 | 82 | 4-15 | 1-6 | 0-0 | 2/7 | 9 | 10 | 10 | 5 | 9 | 2 | 9 | 1.8 |
| 2008 | 3 | 42 | 6-16 | 1-4 | 3-3 | 2/1 | 3 | 2 | 5 | 2 | 6 | 0 | 16 | 5.3 |
| 2011 | 2 | 43 | 2-2 | 2-2 | 2-2 | 0/5 | 5 | 6 | 7 | 3 | 4 | 0 | 8 | 4.0 |
| 2012 | 5 | 91 | 8-24 | 3-12 | 6-6 | 3/7 | 10 | 3 | 8 | 4 | 5 | 0 | 25 | 5.0 |
| Totals | 21 | 308 | 24-75 | 8-29 | 11-12 | 9/23 | 32 | 24 | 37 | 14 | 28 | 2 | 67 | 3.2 |

WHITE'S PLAYOFF CAREER STATISTICS



PLAYERS





2005 WNBA SEASON:

Played in all 34 games during rookie season for Indiana...Averaged 7.1 points per game...Scored a career-best 26 points at Seattle (6/4)...Only rookie to 20 or more points in a game...Her 25 made threes were second best among rookies...Started three games in place of an injured Tully Bevilaqua from 6/4-6/10...Finished fifth on the team with 30 steals...Had a season-high six rebounds against Los Angeles (6/28)...Only rookie to make more than 80 percent of her free throws

IN THE PLAYOFFS: Played just 16 minutes in four playoff games...Finished with two rebounds and one assist.

OTHER PROFESSIONAL EXPERIENCE:

Returned to Turkey for the 2010-11 offseason and averaged 13.5 points, 4.7 rebounds and 3.1 assists in 12 games for Burhaniye Bld...Competed for TTT Riga of Latvia beginning in January of 2010, averaging 16.3 points, 6.1 rebounds and 4.1 assists...Collected a triple double with 20 points, 15 rebounds and 11 assists in a game on Feb. 27th...Played for TTT Riga from January to April of 2008...During the 2006/07 season, averaged 14.6 points per game for Lotos Gydnia of the FIBA EuroLeague Women...Her team reached the final of the Polish League...In 2005-/06, she played for Fenerbahce in Istanbul, Turkey, averaging 9.8 points, 4.4 rebounds and 3.1 assists in Turkish League play.

COLLEGE

The top scorer in NCAA Division I, averaging 23.5 points per game as a senior at Mississippi State...Second player in program history to reach 2,000 career points...Ranked among the top 50 in scoring and steals in each of her four seasons...Had 114 double-figure scoring games and 23 double-doubles...Finished her career as the SEC's all-time career steals leader (372)...Scored a career-high 47 points against Vanderbilt, the most points scored by any player in Division L in 2004-05

PERSONAL

Daughter of Ronnie and Kathy White...Full name is LaTanya Chantella White...Purchased a home in Indianapolis in December of 2007...A Parade Magazine All-American as a senior at Tupelo High School in Mississippi, where she averaged 24.4 points, 7.8 rebounds and 5.6 assists her senior year...Was the 2001 Mississippi Gatorade Player of the Year after leading Tupelo to the 5A state title...Also played softball for two years...Played in the Mississippi-Alabama All Star game.



KELLY FARIS #34



POSITION: GUARD HEIGHT: 5-11 WEIGHT: N/A DATE OF BIRTH: JAN. 16, 1991 **COLLEGE:** CONNECTICUT '13 HIGH SCHOOL: HERITAGE CHRISTIAN (INDIANAPOLIS, IND.) **CONTRACT STATUS:** SIGNED TO A ROOKIE CONTRACT.

GP MIN FG-FGA PCT 3FG-3FGA PCT FT-FTA PCT RBS A BLK STL PTS/AVG TOTAL 154 4258 390-857 .455 119-351 -339 210-274 .766 821 545 75 294 109/7.2

ANNA PRINS #55



POSITION: CENTER HEIGHT: 6-7 WEIGHT: N/A DATE OF BIRTH: JAN. 27, 1991 **COLLEGE:** IOWA STATE '13 HIGH SCHOOL: BROOMFIELD (BROOMFIELD, COLO.) **CONTRACT STATUS:** SIGNED TO A ROOKIE CONTRACT.

PRINS' COLLEGE STATISTICS GP MIN FG-FGA PCT 3FG-3FGA PCT FT-FTA PCT RBS A BLK STL PTS/AVG TOTAL 117 2585 449-1034 .434 100-292 .342 188-247 .761 572 87 86 20 1186/10.1

ANDREA SMITH #12



POSITION: GUARD HEIGHT: 5-8 WEIGHT: N/A DATE OF BIRTH: JULY 19, 1990 **COLLEGE:** SOUTH FLORIDA '13 **HIGH SCHOOL:** LAKE GIBSON (LAKELAND, FLA.) **CONTRACT STATUS:** SIGNED TO A ROOKIE CONTRACT.

SMITH'S COLLEGE STATISTICS

 MIN
 FG-FGA
 PCT
 3FG-3FGA
 PCT
 FT-FTA
 PCT
 RBS
 A
 BLK
 STL
 PYS/AVG

 1923
 360-1035
 .348
 114-344
 .331
 214-286
 .748
 303
 97
 17
 98
 1048/16.

ConnecticutSun.com



ConnecticutSun.com

2013 DRAFT PICKS

TRANSACTIONS

Selected by the Connecticut Sun in the first round (11th overall) of the 2013 WNBA Draft.

Wrapped up her Connecticut career with 1,107 points, 821 rebounds and 545 assists... Finished fifth on UConn's all-time steals list with 294 thefts... Reached four Final Fours and won two National Championships with the Huskies... As a senior in 2012-13, was named the BIG EAST Defensive Player of the Year, the BIG EAST Most Improved Player and All-BIG EAST Second Team... Earned Honorable Mention AP All America and USBWA All America Team honors as a senior... Was a finalist for the WBCA Division I Defensive Player of the Year in 2012-13... A member of both the 2013 All-NCAA Tournament Team and 2013 NCAA Tournament All-Bridgeport Regional Team... Was BIG EAST Honorable Mention as a sophomore after earning a spot on the BIG EAST All-Rookie team following her first season in Storrs... Started the last 115 games of her Connecticut career.

PERSONAL:

Born Kelly Elizabeth Faris on January 16, 1991... Parents are Connie and Bob Faris... A sport promotion and individual development major... Helped lead Heritage Christian to four straight state titles... Had 13 points, eight rebounds and five assists as a senior in the Indiana Class 2A state championship game, a 60-58 victory over Oak Hill at Lucas Oil Stadium... Finished her career as Heritage's all-time leader in rebounds (902), assists (526) and steals (442)... Ranks second among the school's all-time scoring leaders (1,426 points)... Averaged roughly 14 points, 9 rebounds, 5 assists and 4 steals and 2 blocks during her senior season at Heritage Christian... Was team captain as a junior and senior... Competed for the East team in the McDonald's All-America game as a senior... Also lettered in volleyball and track... Earned two gold medals with USA Basketball, one in 2098 with the U18 National Team and again in 2009 with the U19 National Team.

TRANSACTIONS

Selected by the Connecticut Sun in the second round (23rd overall) of the 2013 WNBA Draft.

Averaged 12.3 points and 5.3 rebounds per game as a senior... A member of the 2013 Big 12 All-Tournament Team... Scored in double-figures 59 times, including 20 games during her senior season... Posted six career double-doubles... Finished her career 17th in Iowa State history with 1,186 points... Seventh in the Cyclone record books with 86 rebounds... Played in 117 games with 79 starts... Had a career-high 32 points against Oklahoma in the Big 12 semifinals as a senior... A member of the Big 12 All-Freshman Team in 2010... Earned Academic All-Big 12 First Team honors in 2011. 2012 and 2013... The Iowa State Scholar-Athlete in 2011 and 2012... Earned Big 12 Commissioner's Honor Roll honors five times.

PERSONAL:

Majoring in elementary education... Full name is Adrianna Louise Prins... Born Jan. 27, 1991, in Mesa, Arizona... Parents are Nancy and Ardell Prins... Has a sister, Meagan, and a brother, Alex... Her father, a native of Sibley, Iowa, played basketball at Colorado State and is 7-feet tall... Named the 2009 Colorado Gatorade Player of the Year... 2009 Miss Basketball for all classifications by the Denver Post... Sporting News All-America honorable-mention as a junior and senior... 2009 WBCA High School All-America honorable mention... All-conference pick all four prep seasons... All-area first-team honoree as a sophomore, junior and senior...Led Broomfield to a 106-4 overall record and three consecutive state championships... Scored 1.261 career points and collected 928 career rebounds... Averaged 14 points. 10 rebounds and three blocked shots per game as a senior... Named all-conference in volleyball in 2005 and 2007... Member of the CHSAA All-Academic team four straight years... Won the citizenship award as a freshman and the Chris Winans Humanitarian Award as a junior and senior

TRANSACTIONS:

Selected by the Connecticut Sun in the third round (35th overall) of the 2013 WNBA Draft

COLLEGE

A unanimous All-BIG EAST First Team selection as a senior... Averaged 16.3 points per game as a senior in 33 games... Was an All-Region honoree... Missed the 2011-12 season after tearing the anterior cruciate ligament in her left knee in the final game of the 2010-11 season... In her junior season, her first at South Florida, she earned All-BIG EAST Second Team honors... Led the Bulls and was third in the BIG EAST in scoring at 16.5 points per game as a junior... Started her collegiate career at Gulf Coast Community College in Panama City, Fla... Spent two seasons at Gulf Coast, where she teamed with her twin sister Andrell to help the Commodores to a 59-4 overall record and a 21-3 ledger in the Panhandle Conference... During the 2009-10 season, helped guide the Commodores to a 32-1 record and an 11-1 slate in the Panhandle Conference, en route to the National Junior College Athletic Association National Championship... Was named the State Farm/ Women's Basketball Coaches Association (WBCA) Junior College/ Community College (JC/CC) Player of the Year in addition to the Panhandle Conference and Florida Community College Athletic Association Player of the Year at the conclusion of her sophomore year at Gulf Coast Community College.

Full name is Andrea Sheri Smith... Born on July, 19, 1990... .. Daughter of Victor and Barbara Smith... Is majoring in Communications at USF... Has two brothers, Karlos and Victor, Jr. and two sisters, Euneshia and Andrell... Karlos played football at Florida A&M University while Euneshia played basketball at Bethune Cookman... Averaged 20.7 points per game as a senior at Lake Gibson High School... Named to the Florida Sportswriters Association All-Class 5A third team as a senior.



2013 CAMP INVITEES

NATASHA LACY #11



POSITION: GUARD HEIGHT: 5-10 **WEIGHT: 165** DATE OF BIRTH: JULY 8, 1985 **COLLEGE:** TEXAS EL-PASO '10 HIGH SCHOOL: MONTWOOD (EL-PASO, TEX.) **CONTRACT STATUS: SIGNED TRAINING CAMP** CONTRACT.

LACY'S WNBA STATISTICS

GP MIN FG-FGA PCT 3FG-3FGA PCT FT-FTA PCT RBS A BLK STL PTS/AVG TOTAL 65 946 124-294 .422 12-45 .267 63-105 .600 143 129 17 64 323/5.0

TRANSACTIONS

Selected in the second round (28th overall) of the 2010 WNBA Draft...Waived by the Shock on July 6, 2010. Signed free agent contract with the Los Angeles Sparks on Feb. 2, 2011. Traded to Washington Mystics on Feb. 23, 2012. Waived by the Mystics on August 26, 2012, Signed by Connecticut on Feb. 21, 2013.

2012 WNBA SEASON:

Appeared in 20 games with one start for Washington...Averaged 3.9 points, 2.1 rebounds and 1.3 assists per game. Had a season-high 12 points at Los Angeles (6/18)...Had a season-high five made field goals against Seattle (6/26). Had a season-high six rebounds at Tulsa (7/8). Surpassed 300 career points.

2011 WNBA SEASON:

Appeared in 29 games with no starts for Los Angeles. Averaged five points, 2.2 rebounds and 1.7 assists per game. Ranked fourth in the WNBA in steals per 40 minutes. Reached double-figures in three consecutive games, averaging 12 points in that stretch. Scored a season-high 14 points against San Antonio (7/17). Had a season-high seven assists twice.

2010 WNBA SEASON

Appeared in 16 games with three starts for Tulsa. Averaged 6.3 points, 3.5 assists and 2.3 rebounds per game. Had a career-high 15 points against Indiana (5/29). Averaged a career-high 18.3 minutes per game.

OTHER PROFESSIONAL EXPERIENCE:

Played for Elitzur Ramla of Israel in FIBA EuroCup during the 2012-13 season. Played for Ceyhan Belediyespor of Turkey in 2012

COLLEGE:

Played three seasons at Texas Christian before completing her career at Texas El-Paso. Named 2008 AP Honorable Mention All-American. Set a single-season program record with 108 steals as a senior at LITEP. Was second on the team in assists (156), and she averaged 13 points per game. Was a key to UTEP's 28-4 record. TCU compiled a 67-29 (.698) rousing the orelation of the orelation o Was a Third-team All-Conference USA honoree as a sophomore. As a freshman, she was a Conference USA All-Freshman honoree and C-USA All-Tournament Team selection

PERSONAL

Daughter of Austin and Pauline Lacy. Has three older siblings, Keota Maryuen, Marcus and Austin, Averaged a triple double (25 points, 10 rebounds, 10 assists) during her senior year. Also excelled in track.

TRANSACTIONS: SIGNED TO A TRAINING CAMP CONTRACT BY THE SUN ON APRIL 19.

FIRST TEAM SELECTION PHILADELPHIA BIG 5 PLAYER OF THE YEAR IN 2012-13 RECORDED 16 DOUBLE-DOUBLES AT SAINT JOSEPH'S WHILE LEADING THE TEAM IN SCORING 19 TIMES AND REBOUNDING 26 TIMES...TRANSFERRED FROM COLORADO STATE FOLLOWING HER JUNIOR SEASON ... AT COLORADO STATE. PLAYED IN 69 GAMES WITH 41 STARTS ... AVERAGED 8.9 POINTS AND 5 2 REBOLINDS IN THREE SEASONS

PERSONAL: PLAYED FOR THE NETHERLANDS AT THE 2011 FIBA U-20 EUROPEAN CHAMPIONSHIPS...LED ALL PLAYERS WITH FIVE DOUBLE-DOUBLES AND RANKED SECOND IN FIELD GOALS ATTEMPTED PER GAME (12.5), THIRD IN REBOUNDING (11.6 RPG), AND FIFTH IN BLOCKED SHOTS (1.4 BPG)...MEMBER OF THE DUTCH NATIONAL TEAM SINCE 2006... SELECTED TO THE SENIOR DUTCH NATIONAL TEAM IN 2010 THE DALIGHTER OF LAMBERDINA VAN GRINSVEN AND RAHAL FRIKH SISTER SAMIRA ALSO PLAYED AT SAINT IOSEPH'S BORN ON FEBRUARY 23 1991 MAJORED IN INTERNATIONAL BUSINESS

LATOYA WILLIAMS #22

ASHLEY WALKER #44

POSITION: FORWARD

DATE OF BIRTH: FEB. 24, 1987

HIGH SCHOOL: GRACE DAVIS (MODESTO, CALIF.)

CONTRACT STATUS: SIGNED TRAINING CAMP

 FG-FGA
 PCT
 3FG-3FGA
 PCT
 FT-FTA
 PCT
 RBS
 A
 BLK
 STL
 PTS/AVG

 7-31
 .226
 1-7
 .143
 8-10
 .800
 23
 4
 2
 4
 23/1.5

COLLEGE: CALIFORNIA '09

HEIGHT: 6-1

WEIGHT: 200

CONTRACT.



WALKER'S WNBA STATISTICS

POSITION: CENTER HEIGHT: 6-4 WEIGHT: N/A DATE OF BIRTH: JULY 18, 1987 **COLLEGE:** CHIPOLA JUNIOR COLLEGE **HIGH SCHOOL:** EASTSIDE HIGH (GAINESVILLE, FLA.) CONTRACT STATUS: SIGNED TRAINING CAMP CON-TRACT.

WALKER'S WNBA STATISTICS <u>GP MIN FG-FGA PCT 3FG-3FGA PCT FT-FTA PCT RBS A BLK STL PTS/AVG</u> TOTAL 46 1322 366-623 587 8-35 229 172-228 754 455 82 59 100 912/19.8

2013 media guide | 34

ConnecticutSun.com

ConnecticutSun.com

PLAYERS

CHATILLA VAN GRISVEN #10



POSITION: FORWARD **HEIGHT:** 6-3

WEIGHT: N/A DATE OF BIRTH: FEBRUARY 23, 1991 **COLLEGE:** SAINT JOSEPH'S HIGH SCHOOL: DR. KNIPPENBERG COLLEGE (HELMOND. NETHERLANDS) **CONTRACT STATUS:** SIGNED TRAINING CAMP CONTRACT.

LACY'S WNBA STATISTICS

| | GP | MIN | FG-FGA | PCT | 3FG-3FGA | PCT | FT-FTA | PCT | RBS | Α | BLK | STL | PTS/AVG |
|-------|----|------|----------|------|----------|------|---------|------|-----|-----|-----|-----|-----------|
| TOTAL | 00 | 2305 | 406-1008 | .403 | 13-56 | .232 | 254-353 | .720 | 681 | 110 | 84 | 83 | 1079/10.8 |

COLLEGE: AVERAGED 14.9 POINTS AND 10.4 REBOUNDS PER GAME AS A SENIOR AT SAINT JOSEPH'S...AN A-10 ALL-CONFERENCE

2013 CAMP INVITEES

TRANSACTIONS-

Selected by the Seattle Storm with the 12th overall pick in the 2009 WNBA Draft... Waived by the Storm on May 14, 2010.. Signed by the Tulsa Shock on June 2, 2010... Waived by Tulsa on June 8, 2010. Signed by San Antonio Silver Stars Feb. 3, 2011... Waived by San Antonio on June 2, 2011... Signed by the Washington Mystics on March 5, 2012... Waived by the Mystics on May 14, 2012... Signed by Connecticut on Feb. 21, 2013.

2010 WNRA SEASON

Appeared in two games for Tulsa.. Scored three points with two steals in nine minutes.

2009 WNBA SEASON:

Appeared in 13 games with no starts for Seattle... Scored 23 points with 23 rebounds in 90 total minutes... Played one minute in the playoffs.

OTHER PROFESSIONAL EXPERIENCE:

Played in Turkey for Ceyhan BLD during the 2012-13 season, averaging 17.7 points and 8.5 rebounds per game... Played for Dynamo NPU in the Ukraine in 2011-12... Played in Israel for Maccabi Ramat Hen in 2010-11... Was the MVP of the Israeli league as a member of Maccabi Ashdod in 2009-10

COLLEGE:

Only player in Cal history with at least 1,000 points, 800 rebounds, 200 assists and 100 blocks... Finished with 47 career double-doubles... Ranked first in Cal history in rebounds (1,117), made free throws (506) and free throw attempts (675)... Finished second all-time in career points (2,142), blocked shots (174) and made field goals (810)... Third in career scoring average (16.5 ppg.)... First Cal player drafted into the WNBA.

PERSONAL ·

Full name is Ashley Janeen Walker... Daughter of Tiran and Jackie Walker. Has older brother. Tiran, Jr., who is a professional basketball player in England... Her relative, James Hardy, played for the Utah Jazz... Was an American studies major at Cal., Named to the Cal-Hi Sports all-state team and league MVP as a senior after averaging 21 points. 20 rebounds, five assists and six blocks per game at Grace Davis High School... Was named Ms. Gracie Davis. Ranked No. 48 nationally among the 2005-06 newcomers, according to Mike White's All-Star Girls Scouting Report... Slotted No. 4 on the NorCal Scouting Report, which ranks players in Northern California... As a junior, contributed 21 points and 16 rebounds per game, garnering her second Street & Smith's honorable mention All-America selection... Named to the all-state junior team, received her second straight Metro Player of the Year award and was chosen first-team All-Centra California Conference... Three-time Modesto Bee Player of the Year... Once listed her favorite sports moment as being part of a freshman team that rallied from a 24-4 deficit to beat a previously-undefeated rival... Played varsity volleyball for four years... Participated in track and field team for one year... Won the 2004 conference high jump title and was picked to the all-conference volleyball team three times.

TRANSACTIONS: SIGNED BY THE SAN ANTONIO SILVER STARS ON FEB. 16, 2012...WAIVED BY SAN ANTONIO MAY 7, 2012.

OTHER PROFESSIONAL EXPERIENCE: PLAYED IN CROATIA FOR NOVI ZAGREB IN 2012-13. AVERAGED 16.4 POINTS AND 5.1 REBOUNDS PER GAME...PLAYED IN GREECE WITH ESPERIDES. AVERAGING 23.3 POINTS AND 14.2 REBOUNDS IN 2011-12...IN 2010-11 PLAYED FOR HAPOFLITELAVIV IN ISRAFL AVERAGING 12 3 POINTS AND 9 3 REPORT FINISHING OVERSEAS WITH PARTIZAN BELGRADE, WHERE SHE WON THE LEAGUE CHAMPIONSHIP AND THE SERBIAN CUP...IN 2009-10. PLAYED IN POLAND FOR MUKES POZNAN

COLLEGE: LED CHIPOLA COLLEGE TO THE NATIONAL JUNIOR COLLEGE ATHLETIC ASSOCIATION FINAL FOUR AND AN EVENTUAL THIRD PLACE FINISH IN THE TOURNAMENT IN 2009...... EARNED NICAA ALL AMERICAN HONORS IN 2008 AND 2009 AND WBCA ALL AMERICAN HONORS IN 2009... AVERAGED 19.5 POINTS IN THE NICAA FINAL FOUR IN 2009

PERSONAL TWO-TIME GAINESVILLE SLIN PLAYER OF THE YEAR IN HIGH SCHOOL ONLY PLAYER IN EASTSIDE HISTORY TO RECORD 1,000 POINTS AND 1,000 REBOUNDS...MEMBER OF THE 2005 FHSAA CLASS 4A STATE CROSS COUNTRY CHAMPIONSHIP...TWO-TIME GAINESVILLE SUN CROSS COUNTRY RUNNER OF THE YEAR...GAINESVILLE SUN TRACK DISTANCE RUNNER OF THE YEAR IN 2005...FAMILY RELOCATED FROM MIAMI AT AGE 5 FOLLOWING HURRICANE ANDREW.







2013

FEBRUARY 5, 2013 The Connecticut sun announce that Renee Montgomery has been signed to a three-year contract extension.

FEBRUARY 4, 2013 Connecticut Sun head coach Anne Donovan announced that Jennifer Gillom will join her staff as an assistant coach.

JANUARY 3, 2013 Anne Donovan is introduced as the new head coach of the Connecticut Sun.

2012

NOVEMBER 20, 2012 The Connecticut Sun announced it will not be retaining head coach Mike Thibault or his assistant coaches for the 2013 season. It is the first coaching change since the franchise relocated to Connecticut at the start of the 2003 season.

SEPTEMBER 27, 2012 Connecticut Sun center Tina Charles is named the 2012 WNBA Most Valuable Player, presented by Boost Mobile. She is the first Sun player to receive the honor.

SEPTEMBER 27, 2012 Connecticut Sun guard Renee Montgomery receives the 2012 WNBA Sixth Woman of the Year Award, presented by Boost Mobile.

SEPTEMBER 27, 2012 Connecticut Sun guard Kara Lawson is named the recipient of the 2012 Kim Perrot Sportsmanship Award.

SEPTEMBER 27. 2012 WNBA President Laurel Richie announced that Boost Mobile WNBA All-Star 2013 will take place at Mohegan Sun Arena.

AUGUST 30, 2012 A 84-73 win in San Antonio marks the 200th victory in franchise history for the Connecticut Sun.

APRIL 16, 2012 The Connecticut Sun selects Astan Dabo of Mali in the first round (9th overall) in the 2012 WNBA Draft. In the second round (21st overall), the Connecticut Sun selects North Carolina's Chay Shegog.

FEBRUARY 28, 2012 The Connecticut Sun signs Sidney Spencer to a two-year contract.

FEBRUARY 6, 2012 The Connecticut Sun signs Mistie Mims to a two-year contract.

2011

OCTOBER 4. 2011 Connecticut Sun center Tina Charles is named to the All-WNBA First Team.

SEPTEMBER 29, 2011 Connecticut Sun center Tina Charles is named to the WNBA All-Defensive Second Team.

SEPTEMBER 18, 2011 The Connecticut Sun is eliminated from the WNBA Playoffs after being swept by the Atlanta Dream in the Eastern Conference semi-finals. It is the first time the Connecticut Sun has been in the playoffs since the 2008 season.

JULY 18, 2011 Connecticut Sun guard Renee Montgomery is named an Eastern Conference reserve at the 2011 WNBA All-Star Game.

JULY 14, 2011 Connecticut Sun center Tina Charles is named the starting center for the Eastern Conference at the 2011 WNBA All-Star Game to be played on July 23 in San Antonio, TX.

ConnecticutSun.com

JUNE 4, 2011 The Connecticut Sun opens its ninth season of play with a 89-73 victory over the Washington Mystics at Mohegan Sun Arena.

APRIL 11, 2011 The Connecticut Sun selects Sydney Colson from Texas A&M in the second round (16th overall) in the 2011 WNBA Draft, then trades her to the New York Liberty for Kalana Greene. Connecticut also selects Louisiana Tech's Adrienne Johnson in the second round (28th overall). The Connecticut Sun also trades its third round pick in the 2012 WNBA Draft to Phoenix for Tahnee Robinson.

2010

SEPTEMBER 13, 2010 Connecticut Sun forward Tina Charles is named to the All-WNBA Second Team.

AUGUST 31, 2010 Connecticut Sun forward Tina Charles is selected as the 2010 WNBA Rookie of the Year unanimously by a national panel of 39 sportswriters and broadcasters. Charles is also named to the 2010 All-Rookie Team that day, along with Connecticut Sun forward Kelsey Griffin.

AUGUST 22, 2010 The Connecticut Sun finishes the season with a 17-17 record following a 88-87 overtime loss at New York. It is the second consecutive season in which the Connecticut Sun has failed to make the playoffs.

JULY 10, 2010 The Connecticut Sun hosts WNBA vs. USA Basketball: The Stars at the Connecticut Sun exhibition game at Mohegan Sun Arena between WNBA All-Stars and the USA National Team. Connecticut Sun center Tina Charles and guard Renee Montgomery represents the United States in the game.

APRIL 8, 2010 With the No. 1 pick in the 2010 WNBA Draft, the Connecticut Sun selects Tina Charles from Connecticut. The Connecticut Sun also selects Danielle McCray of Kansas in the first round (7th overall), Allison Hightower of LSU in the second round (15th overall) and Johannah Leedham from Franklin Pierce in the third round (27th overall). The Connecticut Sun also trades its first round pick in the 2011 WNBA Draft and Tulsa's second round pick in 2011, received in a trade the previous day, to the Minnesota Lynx for Kelsey Griffin. Griffin was selected by the Lynx with the No. 3 pick in the 2010 WNBA Draft.

APRIL 7, 2010 The Connecticut Sun trades guard/forward Amber Holt and center Chante Black to the Tulsa Shock for the Shock's first round selection (7th overall) in the 2010 WNBA Draft and Tulsa's second round selection in the 2011 WNBA Draft.

FEBRUARY 2, 2010 The Connecticut Sun signs former Sacramento Monarchs guard Kara Lawson to a three-year contract.

JANUARY 27, 2010 WNBA President Donna Orender announces that Connecticut Sun will host the 2010 WNBA All-Star Game against the USA Women's National Team on July 10th. It is the second consecutive year that the Connecticut Sun will host the All-Star Game and the third overall.

JANUARY 12, 2010 The Connecticut Sun completes one of the biggest trades in WNBA history, sending All-Star point guard Lindsay Whalen and the second overall pick in the 2010 WNBA Draft to the Minnesota Lvnx in exchange for Renee Montgomery and the No. 1 pick in 2010.



2009

DECEMBER 14. 2009 The Connecticut Sun picks veteran Monarchs forward DeMva Walker with the third overall pick in the 2009 Dispersal Draft.

SEPTEMBER 11, 2009 The Connecticut Sun is eliminated from the playoffs with a loss at Atlanta. It's the first time the franchise fails to earn a postseason berth since relocation.

SEPTEMBER 1, 2009 The Connecticut Sun loses its 17th game of the season at Sacramento, meaning that for the first time since the team relocated to Connecticut prior to the 2003 season, it will not have a winning season.

JULY 25, 2009 The Connecticut Sun hosts the WNBA All-Star Game for the second time in its history. Asiha Jones represents the Connecticut Sun on the Eastern Conference team.

JUNE 6, 2009 The Connecticut Sun opens its seventh season at home against Washington, falling 82-70 to the Mystics.

APRIL 9, 2009 The Connecticut Sun selects Chante Black of Duke with its first round pick (10th overall) in the 2009 WNBA Draft. In the second round (17th overall) Connecticut Sun selects Virginia's Lyndra Littles. Also selected is Alba Torrens of Spain in the third round (36th overall).

FEBRUARY 3, 2009 WNBA President Donna Orender announces that Connecticut Sun will host the 2009 WNBA All-Star Game on July 25th

2008

OCTOBER 3, 2008 Lindsay Whalen is named to the All-WNBA First Team, finishing second in the MVP voting. She is joined by Asjha Jones, who earned All-WNBA Second Team honors and Amber Holt, who earned a spot on the All-Rookie Team.

AUGUST 31, 2008 The Connecticut Sun registers its third sellout of the season in an 80-76 victory over Seattle, marking the first time that the team has filled Mohegan Sun Arena more than twice in one season. It was the 12th sellout since moving to Connecticut in 2003.

AUGUST 29, 2008 Connecticut Sun clinches its sixth consecutive trip to the WNBA Playoffs with a 98-72 victory in Atlanta.

JULY 1, 2008 Lindsay Whalen becomes Connecticut Sun's all-time assist leader during a 78-68 victory over the Houston Comets.

MAY 17, 2008 Connecticut Sun opens its sixth season of play with a 100-67 victory over the expansion Atlanta Dream in Mohegan Sun Arena.

APRIL 9, 2008 With two picks in the first round of the 2008 WNBA Draft, the Connecticut Sun chooses Amber Holt from Middle Tennessee State (9th overall) and UCONN guard Ketia Swanier (12th). Also selected is Jolene Anderson of the University of Wisconsin in the second round (23rd overall) and Lauren Ervin of the University of Arkansas in the third round (37th overall).

MARCH 14, 2008 The Connecticut Sun trades forward Kristen Rasmussen to the Minnesota Lynx for forward Tamika Raymond, as well as the option to trade second round picks in the 2009 WNBA Draft.

MARCH 12, 2008 The Connecticut Sun announces a multi-year partnership to broadcast games throughout Connecticut on WCTX/MyTV9.

MARCH 11, 2008 Veteran guard/forward Nykesha Sales announces she will take a one-year hiatus from WNBA play.

2013 MEDIA GUIDE | 38

MARCH 7, 2008 The Connecticut Sun hosts the CIAC Girls Basketball Tournament Luncheon for the third consecutive year at the Agua Turf Club in Plantsville, CT.

MARCH 6, 2008 The Connecticut Sun trades guard Megan Mahoney to the Houston Comets for guard/forward Barbara Turner.

FEBRUARY 19, 2008 The Connecticut Sun trades veteran guard Katie Douglas to the Indiana Fever for forward Tamika Whitmore, the rights to guard Jessica Foley and the Fever's first round selection (12th overall) in the 2008 WNBA Draft.

FEBRUARY 6, 2008 The Connecticut Sun loses forward Erika de Souza to the Atlanta Dream in the Expansion Draft.

2007

SEPTEMBER 5, 2007 Katie Douglas is named to the All-WNBA Second Team.

AUGUST 24, 2007 Katie Douglas is named to the WNBA All-Defensive First Team for the third consecutive year. She was joined by Margo Dydek, who earned a spot on the All-Defensive Second Team for the second straight year.

AUGUST 23, 2007 The Connecticut Sun makes its fifth consecutive trip to the playoffs with a 93-88 triple overtime victory over the Indiana Fever in Mohegan Sun Arena.

AUGUST 19, 2007 The Connecticut Sun closes out the 2007 regular season in front of a sellout crowd in Mohegan Sun Arena. It is the 10th sellout in team history.

JULY 26, 2007 Rebecca Wilcox receives the first Bright Horizons scholarship awarded through the Connecticut Sun Foundation.

JULY 22, 2007 With an 81-79 victory over Houston, Head Coach Mike Thibault becomes the third-fastest coach in WNBA history to reach 100 career regular season wins. He achieved the milestone in just 159 games.

JULY 15, 2007 Katie Douglas and Asjha Jones are Eastern Conference reserves at the 2007 WNBA All-Star Game.

MAY 19, 2007 The Connecticut Sun opens its fifth season of play with an 89-80 victory at Washington.

APRIL 4, 2007 With consecutive picks in the first round of the 2007 WNBA Draft, the Connecticut Sun chooses Temple forward Kamesha Hairston (12th overall) and French center Sandrine Gruda (13th). The Connecticut Sun completes its day by taking Georgia guard Cori Chambers in the second round (26th overall) and Nebraska guard Kiera Hardy in the third round with the 39th overall pick.

FEBRUARY 21, 2007 The Connecticut Sun trades veteran Taj McWilliams-Franklin to the Los Angeles Sparks for center Erika de Souza and the Sparks' first selection (12th overall) in the 2007 WNBA Draft.

FEBRUARY 8, 2007 USA Basketball announces that Mike Thibault will remain assistant coach for the Women's Senior National Team program through the 2008 Olympics.

2006

AUGUST 30, 2006 Connecticut Sun guard Katie Douglas is named to the All-WNBA First Team. It is the first time in franchise history that a player has received the honor. Connecticut Sun forward Taj McWilliams-Franklin is named to the Second Team.

AUGUST 27, 2006 The Connecticut Sun loses to the Detroit Shock, 79-55, in Game 3 of the Eastern Conference Finals and fails to reach the WNBA Finals for the first time in three years.

AUGUST 20, 2006 Connecticut Sun Head Coach Mike Thibault is named the WNBA Coach of the Year prior to Game 2 of the Eastern Conference Semi-finals. The Connecticut Sun goes on to defeat the Washington Mystics, 68-65, at Mohegan Sun Arena and advances to the Eastern Conference Finals for the fourth straight year.

AUGUST 17, 2006 Katie Douglas is named to the WNBA's All-Defensive First Team for the second straight year. Margo Dydek is also named to the Second Team.

AUGUST 13, 2006 The Connecticut Sun sets a league record for defensive rebounds in a season with 926. The previous record was 851, set by the Detroit Shock in 2003.

AUGUST 11, 2006 The Connecticut Sun closes out the 2006 home schedule in front of a sellout crowd at Mohegan Sun Arena. It is the eighth sellout in franchise history.

AUGUST 9, 2006 The Connecticut Sun establishes a team record with their 12th consecutive victory, a 71-63 win at Indiana. The 12-game winning streak is the third longest in WNBA history.

JULY 22, 2006 With a win at San Antonio, the Connecticut Sun clinches the Eastern Conference regular season title for a third consecutive season.

JULY 12, 2006 The Connecticut Sun has a WNBA-record five players named to the All-Star Team. Nykesha Sales, Lindsay Whalen, Katie Douglas, Taj McWilliams-Franklin and Margo Dydek are selected to represent the Eastern Conference in the seventh annual All-Star Game, held this year at Madison Square Garden. The East, coached by Head Coach Mike Thibault, wins for the first time ever, 98-82. Katie Douglas takes home the MVP award.

JULY 8, 2006 In front of a sellout crowd at Mohegan Sun Arena, the Connecticut Sun bounces back from a 17-point first half deficit to defeat the Phoenix Mercury 82-77. The sellout crowd is the seventh in Connecticut Sun history.

MAY 20, 2006 The Connecticut Sun tips-off its fourth season with a win against the New York Liberty at Mohegan Sun Arena. It marks the first time in franchise history that the team has won its season opener.

FEBRUARY 16, 2006 Head Coach Mike Thibault is named to the coaching staff of the 2006 USA Women's World Championship team that will compete for a gold medal at the FIBA Women's World Championship in September 2006 in Sao Paulo, Brazil. The team will be led under the direction of Head Coach Anne Donovan.

2005

NOVEMBER 16, 2005 The Connecticut Sun loses veteran forward Brooke Wyckoff to the Chicago Sky in the Expansion Draft.

SEPTEMBER 20, 2005 The Connecticut Sun falls to Sacramento, 62-59, in Game 4 of the WNBA Finals.

ConnecticutSun.com

ConnecticutSun.com

SEPTEMBER 14, 2005 The Connecticut Sun plays in the WNBA Finals for the second consecutive year, competing in the league's first-ever best-of-five postseason series.

SEPTEMBER 10, 2005 The Connecticut Sun wins the Eastern Conference Championship for the second consecutive year with a sweep of the Indiana Fever.

SEPTEMBER 2, 2005 Taj McWilliams-Franklin is awarded with the Kim Perrot Sportsmanship Award for her commitment to the community and her sportsmanship on the basketball court.

AUGUST 27, 2005 The Connecticut Sun completes the regular season with a record of 26-8, the best mark ever by an Eastern Conference team.

JULY 19, 2005 Connecticut Sun forward Nykesha Sales becomes the second player in league history to amass more than 3,000 points, 500 assists, and 400 steals.

JULY 9, 2005 The Connecticut Sun hosts the 2005 WNBA All-Star game at Mohegan Sun Arena. Mike Thibault is the coach for the Eastern Conference team that includes Nykesha Sales and Taj McWilliams-Franklin.

MAY 21, 2005 The 2004 Eastern Conference Champion Connecticut Sun holds a banner-raising ceremony prior to the home opener against the Phoenix Mercury. A sellout crowd watches the Connecticut Sun defeat the Mercury, 85-68.

APRIL 16, 2005 In a Draft Day trade, the Connecticut Sun acquires Margo Dydek from the San Antonio Silver Stars in exchange for Katie Feenstra and the Connecticut Sun's first pick in the 2006 WNBA Draft.

2004

OCTOBER 12. 2004 The Connecticut Sun falls to the Seattle Storm. 74-60. in Game 3 of the WNRA Finals

OCTOBER 8, 2004 The Connecticut Sun makes its first appearance in the WNBA Finals, defeating the Seattle Storm, 68-64, before a sellout crowd at Mohegan Sun Arena.

OCTOBER 3, 2004 The Connecticut Sun wins the first Eastern Conference Championship in franchise history with a sweep of the New York Liberty.

SEPTEMBER 29, 2004 The Connecticut Sun rallies from a game down against the Washington Mystics in the opening round of the Eastern Conference playoffs, earning its second straight trip to the conference championship series with a 76-56 win in Game 3 at Mohegan Sun Arena.

SEPTEMBER 19, 2004 The Connecticut Sun clinches its first ever regular season Eastern Conference title with a win at home versus the Indiana Fever.

SEPTEMBER 12, 2004 The Connecticut Sun announces that the 2005 WNBA All-Star game will be played at 4:00 PM on July 9th at the Mohegan Sun Arena and broadcast nationally on ABC.

AUGUST 5, 2004 Taj McWilliams-Franklin, Nykesha Sales and rookie Lindsay Whalen are selected to play on the WNBA All-Star team that faced the U.S. Olympic Team in a tune-up game at Radio City Music Hall in New York.

MAY 22, 2004 For the second straight season, the Connecticut Sun opens at home with a sellout crowd of 9,341, hosting Phoenix in a nationally televised game at Mohegan Sun Arena.

APRIL 17, 2004 The Connecticut Sun uses its first pick in the 2004 WNBA Draft, fourth overall, to select Minnesota guard Lindsay Whalen.



MARCH 25, 2004 The Connecticut Sun acquires former UCONN star Asiha Jones for the eighth pick in the 2004 WNBA Draft from the Phoenix Mercury in a three-team deal that also involves the Washington Mystics.

JANUARY 28, 2004 The Connecticut Sun trades four-time WNBA All-Star point guard Shannon Johnson along with their second and third round picks (21 and 34, respectively) in the 2004 WNBA Draft to San Antonio for the Silver Stars' 4th, 16th and 29th picks.

JANUARY 6, 2004 The Connecticut Sun trades its eighth pick in the WNBA Dispersal Draft to the Houston Comets in exchange for Houston's second round pick (24th overall) in the collegiate draft.

2003

SEPTEMBER 7, 2003 The Connecticut Sun is eliminated from the Eastern Conference Finals by the eventual WNBA champion Detroit Shock.

AUGUST 30, 2003 The Connecticut Sun wins its first postseason series, defeating the Sting 68-62 at the Charlotte Coliseum to complete a two-game sweep.

AUGUST 25, 2003 The Connecticut Sun clinches a playoff berth with a win over the Indiana Fever in the final game of the regular season.

JULY 12, 2003 Nykesha Sales and Shannon Johnson represent the Connecticut Sun at the WNBA All-Star Game in New York City.

JUNE 7, 2003 The Connecticut Sun wins its first regular season home game, defeating Houston 65-58 at Mohegan Sun Arena.

JUNE 1, 2003 The Connecticut Sun wins the first game in team history, defeating the Houston Comets, 91-83, on the road.

MAY 24, 2003 The Connecticut Sun hosts its first regular season game at Mohegan Sun Arena, falling 82-71 to the two-time defending champion Los Angeles Sparks before a sellout crowd of 9,341.

MAY 13, 2003 The Connecticut Sun wins its first-ever preseason game, pulling out a 65-64 victory over the Charlotte Sting on a last-second shot by Taj McWilliams-Franklin.

MARCH 27, 2003 The Connecticut Sun reveals new logo and colors featuring a fiery orange sunburst, a WNBA basketball and a blue ribbon with four white semicircular domes, which is a modern interpretation of an ancient Mohegan symbol and represents the four corners of the earth under the sky dome. Assistant coaches Bernadette Mattox and Scott Hawk are hired.

MARCH 7, 2003 General Manager Chris Sienko names Mike Thibault, a 34-year coaching veteran with two NBA titles as an assistant coach/director of scouting (1980 and '82) for the Los Angeles Lakers, as the first head coach for the franchise. Thibault has coached the 1995 silver medal Pan American Games team, served as head coach for the Omaha Racers, spent four years as an assistant coach under George Karl in Milwaukee, and was a scout for the Atlanta Hawks and the New York Knicks.

FEBRUARY 14, 2003 Connecticut Sun acquires former UCONN star Rebecca Lobo from the Houston Comets in exchange for its second round (23rd overall) draft pick.

JANUARY 30, 2003 The Connecticut Sun announces its 2003 regular season schedule, which includes a nationally broadcast season opener on ABC against two-time defending WNBA champion Los Angeles Sparks.

JANUARY 28, 2003 Mohegan Sun hosts a fan festival to announce Connecticut as the new destination for the former Orlando Miracle franchise. The team will be named the Connecticut Sun, a reference to the team's new owners – Mohegan Sun. This is the first franchise in league history to be owned independently.

2002

OCTOBER 21, 2002 Orlando Miracle announces that the team will relocate to a city to be announced for the 2003 season.

JULY 15, 2002 Shannon Johnson and Nykesha Sales are named reserves for the Eastern Conference at the 2002 WNBA All-Star game in Washington, D.C.

JULY 8, 2002 The Orlando Miracle trades Elaine Powell and its first round pick in the 2003 WNBA Draft to the Detroit Shock in exchange for Wendy Palmer and the Shock's second round pick in the 2003 Draft.

JUNE 8, 2002 The Orlando Miracle and the Cleveland Rockers square off for the longest game in WNBA history. The Miracle wins, 103-99, in triple overtime in a game that lasted 2 hours, 57 minutes.

APRIL 19, 2002 The Orlando Miracle selects Davalyn Cunningham from Rutgers in the second round (23rd overall) with its first pick in the 2002 WNBA Draft. The Miracle hires two assistant coaches, Vonn Read and Valerie Still.

APRIL 18, 2002 Dee Brown makes the first trade in franchise history, sending the Miracle's first round selection in the 2002 Draft to the Charlotte Sting in exchange for Clarisse Machanguana.

APRIL 5, 2002 Former Orlando Magic guard Dee Brown is named as the Miracle's new head coach/director of player personnel. Brown retired after 12 NBA seasons and served as Special Assistant to Orlando Magic Operations. The NBA veteran. who has played for Boston, Toronto and Orlando, averaged 11.2 ppg and 2.6 rpg throughout his career. In addition, he led the NBA in three-point field goals made (135) and attempted (349) in 1998-99. Brown also won the Slam Dunk Championship at the 1991 NBA All-Star Weekend in Charlotte.

APRIL 3, 2002 Miracle GM/Head Coach Carolyn Peck resigns and accepts the women's basketball head coaching position at the University of Florida. Peck served as the Miracle's GM/Head Coach since April 1, 1999, and compiled a 44-52 record over three seasons, including a trip to the 2000 WNBA Playoffs.

MARCH 6, 2002 Shannon Johnson is one of six athletes chosen to train with the 2002 USA Basketball Women's World Championship Team in hopes of securing one of the remaining six roster spots.

2001

JULY 16, 2001 The Orlando Miracle hosts the third annual WNBA All-Star Game. Nykesha Sales and Tai McWilliams-Franklin are selected as reserves for the Eastern Conference Team.

JUNE 23, 2001 The Miracle Makers, the team charity of the Orlando Miracle, makes the largest donation in franchise history by awarding more than \$70,000 to local non-profit agencies. Recipients include Harbor House. Good Shepard Services of Orlando, Inc., Center for Independence, Technology and Education and Mustard Seed of Central Florida, Inc.

JUNE 20, 2001 Adrienne Johnson is named the WNBA's first-ever Hometown Hero for her outstanding efforts in the Orlando community during the off-season. The award recognizes a WNBA player who demonstrates excellent community service.

ConnecticutSun.com

JUNE 17, 2001 Miracle veterans Nykesha Sales and Taj McWilliams-Franklin both JUNE 15, 1999 The Miracle wins the first regular season game in franchise history, eclipse the 1,000 point mark in the June 16 game versus Phoenix. defeating the Los Angeles Sparks, 88-86, at home.

MAY 7, 2001 Miracle guard Adrienne Johnson suffers a season-ending Achilles tendon tear in her right leg.

APRIL 20, 2001 The Orlando Miracle selects Katie Douglas in the first round (10th overall), Brooke Wyckoff in the second round (26th overall), Jaclyn Johnson in the third round (42nd overall) and Anne Thorius in the fourth round (58th overall) of the 2001 WNBA Draft.

MARCH 28, 2001 Michael Peck, younger brother of Carolyn Peck, is named as the Miracle's newest assistant coach. Prior to joining the Miracle, Peck served as the assistant women's basketball coach at Penn State University for three seasons.

JANUARY 31, 2001 Nykesha Sales and Tracy McGrady are selected to compete in the 2ball competition at the 2001 NBA All-Star Game in Washington, D.C. on February 9. This marks the first time Orlando has been selected to participate in the event.

2000

OCTOBER 17, 2000 The WNBA announces that the 2001 All-Star Game will be hosted by the Orlando Miracle. AUGUST 24, 2000 The WNBA announces that it will conduct a postseason tour

in four U.S. cities – Des Moines, Iowa: St. Louis, Missouri: Little Rock, Arkansas: and New Orleans, Louisiana. Miracle GM/Head Coach Carolyn Peck will coach the Eastern team while Minnesota's Brian Agler will coach the Western team. Nykesha Sales and Shannon Johnson will be among the players to compete in the postseason tour.

AUGUST 15, 2000 The Cleveland Rockers defeats the Miracle, 72-43, in Game 3 of the Eastern Conference Semi-finals.

AUGUST 11, 2000 The Orlando Miracle wins the first postseason game in franchise history, defeating the Cleveland Rockers, 62-55, at home in Game 1 of the Eastern Conference Semi-finals.

JULY 17, 2000 Taj McWilliams, Shannon Johnson, and Nykesha Sales are selected to represent the East in the 2000 WNBA All-Star Team in Phoenix.

JULY 12, 2000 Shannon Johnson, Tai McWilliams, and Nykesha Sales are named to the 2000 Eastern Conference All-Star Team for the second consecutive year. McWilliams is voted in as a starter by the fans, while Johnson and Sales are named as reserves.

APRIL 25, 2000 The Miracle selects Brazil's Cintia dos Santos with its first selection (4th overall) in the 2000 WNBA Draft.

1999

DECEMBER 15. 1999 The Miracle loses center Tari Phillips to the Portland Fire and forward/center Yolanda Moore to the Miami Sol in the Expansion Draft.

SEPTEMBER 2, 1999 Shannon Johnson is named to the All-WNBA Second Team.

JULY 14, 1999 The inaugural WNBA All-Star Game is played at Madison Square Garden in front of a sellout crowd of 18,649. Three Miracle players, Shannon Johnson, Nykesha Sales, and Taj McWilliams represent the Eastern Conference.

ConnecticutSun.com

2013 MEDIA GUIDE | 40

1998

JUNE 10, 1999 The Miracle tips-off its first-ever regular season game versus the two-time defending WNBA Champion Houston Comets.

MAY 11, 1999 Charlene Thomas-Swinson is named as an assistant coach for the Miracle. Prior to joining the Miracle, Thomas-Swinson served as the head coach at St. John's University for three years.

MAY 4, 1999 – The Orlando Miracle selects Tari Phillips from the University of Central Florida with its first pick (8th overall) in the 1999 WNBA Draft.

MAY 3, 1999 – Shannon Johnson, a 5'6" guard, is allocated to the Orlando Miracle. Johnson was a member of the two-time defending American Basketball League (ABL) champion Columbus Quest. She averaged 11.0 ppg and 4.9 apg during the 1997-98 ABL season. The South Carolina graduate is a three-time All-SEC First Team selection and is ranked second in school history in points scored (2,230).

APRIL 12, 1999 – The Miracle unveils its new uniforms at the Magic FanAttic. On hand to help present the uniforms are Carolyn Peck, GM/Head Coach, Nykesha Sales, Mary Lou Johnston, Seminole County Player of the Year and 10 youth from Eccleston Elementary. The front of the jersey features the stylized "Miracle" name and player number while the back has player name and number. The uniform consists of micromesh and the dazzle material.

APRIL 6, 1999 – In the 1999 WNBA Expansion Draft the Miracle adds four more players to its roster. In the first round, the Miracle selects Andrea Congreaves, a 6'2" forward, from the Charlotte Sting. New York Liberty's Kisha Ford, a 5'10" guard, is picked up in the second round. Yolanda Moore, a 6'0" forward, from the two-time defending WNBA Champion Houston Comets is chosen in the third round. In the fourth and final round, the Miracle selects Adrienne Johnson, a 5'10" guard, from the Cleveland Rockers.

MARCH 25, 1999 – A coin toss is held by the league to determine who would receive the option of having the first choice of an allocated player or selecting first in the WNBA Expansion Draft. The Miracle wins the coin toss and elects to take the first choice of an allocated player.

DECEMBER 15. 1998 – The league announces that Orlando's nickname is the Miracle and its colors will be Miracle Blue, Quick Silver, and WNBA Orange.

DECEMBER 7, 1998 – Orlando WNBA General Manager/Head Coach Carolyn Peck announces that college coaching veteran Rick Stukes has been named as assistant coach with the team. Stukes last served as an assistant coach at Auburn (1994-1996).

SEPTEMBER 22-25, 1998 – A WNBA team featuring several of the league's leading players, including Lisa Leslie (Los Angeles Sparks), Nikki McCray (Washington Mystics), Rebecca Lobo (New York Liberty), and Cynthia Cooper (Houston Comets) begins three days of training at the RDV Sportsplex in Orlando in preparation for the WNBA's upcoming Brazil Tour. Orlando's inaugural player Nykesha Sales also participates. While in Orlando, the players visit local schools, hospitals and community centers, while also taking part in autograph sessions open to season ticket holders and the general public. The autograph session at the RDV Sportsplex draws nearly 4.000 fans.

SEPTEMBER 15, 1998 – University of Connecticut All-American and all-time leading scorer Nykesha Sales is named Orlando's inaugural player.



CONNECTICUT SUN ALL - TIME ROSTER

| #25 SVETLANA ABROSIMOVA UCONN '01 | | | | | | FOR | WARD | | | HEI | GHT: 6 | j-2 | | | BIRTHDATE: 7/9/80 | |
|--|--|--|--|--|--|--|--|---|---|---|---|---|---|---|--|---|
| SIGNED A | FREE | AGENT | CONTRACT | WITH THE | CONNECTICUT | SUN ON A | UGUST 29, 2 | 800 | | | | | | | | |
| SEASON 2008 Totals PLAYOFFS 2008 Totals | G 6 G 3 3 | M 107 107 M 63 63 | FGM-A 11-36 11-36 FGM-A 11-24 11-24 | PCT .306 .306 PCT .458 .458 | 3FGM-A 2-12 2-12 3FGM-A 0-5 0-5 | PCT .167 .167 PCT | FTM-A 10-12 10-12 FTM-A 2-4 2-4 | PCT .833 .833 PCT .500 .500 | OR/DR 3/17 3/17 OR/ DR 3/8 3/8 | TOT 20 TOT 11 11 | AST 12 12 AST 4 4 | PF 13 13 PF 8 8 | ST 8 8 ST 4 4 | TO 11 11 TO 3 3 | BLK 0 0 BLK 0 0 | PTS/AVG 34/5.7 34/5.7 PTS/AVG 24/8.0 24/8.0 |
| #44 TAW | ONA | ALHAL | EEM | DEPA | JL '96 | | GU/ | ARD/FOR | WARD | | HEI | GHT: (| 6-0 | | | BIRTHDATE: 10/17/ |
| ADDED TO |) THE (| ORLANI | DO MIRACL | E TRAINING | G CAMP ROSTE | R ON APRI | L 27, 2001. | | | | | | | | | |
| SEASON 2001 | G 26 | M 252 | FGM-A 19-58 | PCT .328 | 3FGM-A 4-11 | PCT .364 | FTM-A 7-14 | PCT .500 | OR/DR 15/23 | tot 38 | AST 14 | PF 20 | ST 11 | TO 28 | BLK 0 | PTS/AVG 49/1.9 |
| Totals | 26 | 252 | 19-58 | .328 | 4-11 | .364 | 7-14 | .500 | 15/23 | 38 | 14 | 20 | 11 | 28 | 0 | 49/1.9 |
| #33 AMB | ROSI/ | A AND | ERSON | BYU ' | 06 | | FOI | RWARD | | | HE | IGHT: | 6-1 | | | BIRTHDATE: 3/14/8 |
| CLAIMED (| OFF W | AIVERS | S FROM TH | e minneso ⁻ | TA LYNX ON M | AY 11, 2006 | | | | | | | | | | |
| SEASON 2006 Totals | G 1 1 | M 1 1 | FGM-A 0-0 0-0 | PCT | 3FGM-A 0-0 0-0 | PCT | FTM-A 0-0 0-0 | PCT | OR/DR 0/2 0/2 | tot 2 2 | AST O O | PF 0 0 | ST 0 0 | to 0 0 | BLK 0 0 | PTS/AVG 0/0.0 0/0.0 |
| #33 JOLE | 33 JOLENE ANDERSON WISCONSIN | | | | | | GU/ | ARD | | | HEI | GHT: 5 | j-9 | | | BIRTHDATE: 7/22/8 |
| SELECTED | BY TH | E CONI | NECTICUT S | SUN WITH T | HE S ECOND P | ICK (23RD | OVERALL) O | F THE 200 | 8 DRAFT. | | | | | | | |
| SEASON 2008 Totals | G 24 24 | M 367 367 | FGM-A 35-126 35-126 | PCT .278 .278 | 3FGM-A 16-69 16-69 | PCT .232 .232 | FTM-A 11-15 11-15 | PCT .733 .733 | or/dr 11/47 11/47 | tot 58 58 | AST 26 26 | PF 17 17 | ST 7 7 | TO 16 16 | BLK 1 1 | PTS/AVG 97/4.0 97/4.0 |
| | | | 55 120 | | | .LJL | | | 11/4/ | 00 | | | | 10 | 1 | |
| #8 MISTI | | | | | | | | WARD | | | HE | IGHT: | 6-3 | | | BIRTHDATE: 12/2/8 |
| SIGNED A SEASON 2012 Totals PLAYOFFS 2012 Totals | G 32 32 | AGENT 598 598 M 70 70 | FGM-A 99-187 99-187 FGM-A 8-19 8-19 | PCT .529 .529 PCT .421 .421 | CONNECTICUT 3FGM-A 0-1 0-1 3FGM-A 0-0 0-0 0-0 | PCT .000 .000 PCT | FTM-A 57-80 57-80 FTM-A 6-8 6-8 | 2012. PCT .713 .713 PCT .750 .750 | OR/DR 59/84 59/84 OR/ DR 8/11 8/11 | TOT 143 143 TOT 19 19 | AST 33 33 AST 1 | PF 59 59 PF 6 | ST 24 24 ST 1 | TO 40 40 TO 4 4 | BLK 13 13 BLK 1 | PTS/AVG 255/8.0 255/8.0 PTS/AVG 22/4.4 22/4.4 |
| #24 DEBI | BIE BI | .ACK | | ST. JO | SEPH'S '88 | | GU/ | ARD | | | HEI | GHT: ! | 5-3 | | | BIRTHDATE: 7/29/6 |
| SELECTED | BY TH | E CONI | NECTICUT S | SUN WITH T | HE SIXTH PICK | IN THE 20 | 03 DISPERS | AL DRAFT. | | | | | | | | |
| SEASON 2003 2004 Totals PLAYOFFS 2003 2004 Totals | G 34 31 65 G 4 8 12 | M 373 347 720 M 29 73 102 | FGM-A 24-68 26-56 50-124 FGM-A 4-10 4-14 8-24 | PCT .353 .464 .403 PCT .400 .286 .333 | 3FGM-A 1-3 0-1 1-4 3FGM-A 0-0 1-1 1-1 | PCT .333 .000 .250 PCT 1.000 1.000 | FTM-A 6-9 3-4 9-13 FTM-A 0-0 0-0 0-0 0-0 | PCT .667 .750 .692 PCT | OR/ DR 16/35 13/23 29/58 OR/ DR 1/1 2/9 3/10 | TOT 51 36 87 TOT 2 11 13 | AST 46 47 93 AST 2 7 9 | PF 33 35 69 PF 2 12 14 | ST 20 19 39 ST 2 4 6 | TO 18 15 33 TO 0 6 6 | BLK 2 2 BLK 0 0 | PTS/AVG 55/1.6 55/1.8 110/1.7 PTS/AVG 8/2.0 9/1.1 17/1.4 |
| | | | 0-74 | | | 1.000 | | | טו וכ | נו | | | | U | U | |
| | 33 CHANTE BLACK DUKE '09 Elected by the connecticut sun with the first pic | | | | (10111-01/ | | TER | DAFT | | HEI | GHT: 6 | ל-ו | | | BIRTHDATE: 11/12/8 | |
| SELECTED SEASON | G BAIH | IE CONI M | FGM-A | PCT | HE FIRST PICK 3FGM-A | (101H 0VE PCT | FTM-A | IE 2009 D PCT | RAFT. OR/DR | TOT | AST | PF | ST | TO | BLK | PTS/AVG |
| 2009 Totals | 33 33 | 428 428 | 35-92 35-92 | .380 .380 | 0-1 0-1 | .000 .000 | 27-43 27-43 | .628 .628 | 41/66 41/66 | 107 107 | 6 6 | 54 54 | 13 13 | 25 25 | 27 27 | 97/2.9 97/2.9 |

| #51 JESSI | CA BR | ELAN | D | NORT | H CAROLINA ' | 11 | FOF | WARD | | | HEIO | GHT: 6 | i-3 | | | BIRTHDATE: 2/23/88 |
|--|---|--|--|--|---|--|---|---|---|--|--|---|---|--|---|---|
| SIGNED TO | A FRE | E AGEI | NT CONTRA | ICT BY THE | SUN ON JULY | 31, 2011. | | | | | | | | | | |
| SEASON 2011 Totals | G 4 4 | M 6 6 | FGM-A 1-2 1-2 | PCT .500 .500 | 3FGM-A 0-0 0-0 | PCT | FTM-A 0-0 0-0 | PCT | OR/DR 0/0 0/0 | tot 0 0 | AST 0 0 | PF 0 0 | ST 0 0 | TO 0 0 | BLK 1 1 | PTS/AVG 2/0.5 2/0.5 |
| #4 KIESH | A BR(| OWN | | GEOF | RGIA '00 | | GU/ | ARD | | | HEIO | GHT: 5 | -10 | | | BIRTHDATE: 1/13/79 |
| CLAIMED C | FF W | AIVERS | FROM WAS | SHINGTON | ON JUNE 3, 20 | 09. | | | | | | | | | | |
| SEASON 2009 Totals | G 34 34 | M 393 393 | FGM-A 47-123 47-123 | PCT .382 .382 | 3FGM-A 18-54 18-54 | PCT .333 .333 | FTM-A 18-22 18-22 | PCT .818 .818 | OR/DR 9/46 9/46 | tot 55 55 | AST 38 38 | PF 35 35 | ST 13 13 | TO 29 29 | BLK 3 3 | PTS/AVG 130/3.8 130/3.8 |
| #22 JESSI | CA BF | RUNGC |) | PEN | I STATE '04 | | FOR | WARD | | | HEI | GHT: (| 6-1 | | | BIRTHDATE: 4/16/82 |
| SELECTED | BY TH | E CONN | IECTICUT SI | JN IN THE | SECOND ROUN | D (16TH 0 | VERALL) OF | THE 2004 | DRAFT. | | | | | | | |
| SEASON 2004 2005 2006 Totals PLAYOFFS 2004 Totals | G 33 12 4 49 G 8 8 | M 314 47 8 369 M 101 101 | FGM-A 18-59 1-9 0-0 19-68 FGM-A 3-15 3-15 | PCT .305 .111 .279 PCT .200 .200 | 3FGM-A 10-38 0-4 0-0 10-42 3FGM-A 2-10 2-10 | PCT .263 .000 .238 PCT .200 .200 | FTM-A 4-5 0-0 0-0 4-5 FTM-A 0-0 0-0 | PCT .800 .800 PCT | OR/DR 10/27 1/5 0/0 11/32 OR/ DR 5/8 5/8 | TOT 37 6 0 43 TOT 13 13 | AST 27 2 0 29 AST 5 5 | PF 21 4 0 25 PF 5 5 | ST 4 0 4 ST 1 1 | TO 12 2 1 15 TO 2 2 | BLK 4 0 0 4 BLK 0 0 | PTS/AVG 50/1.5 2/0.2 0/0.0 52/1.1 PTS/AVG 8/1.0 8/1.0 |
| #10 JAMII | E CAR | EY | | TEXA | S '05 | | GU/ | ARD | | | HEI | GHT: 5 | -6 | | | BIRTHDATE: 3/12/81 |
| | | | | | CAMP ROSTER | | | | | | | | | | | |
| SEASON 2005 2006 2007 2008 Totals PLAYOFFS 2005 2006 2007 2008 Totals | G 15 24 33 105 G 6 5 3 1 15 | M 86 289 419 499 1,288 M 71 29 48 2 150 | FGM-A 7-19 22-58 37-101 47-111 113-289 FGM-A 2-9 2-6 2-7 0-0 6-22 | PCT .368 .386 .366 .423 .391 PCT .222 .333 .286 .273 | 3FGM-A 4-13 14-40 32-71 34-83 84-207 3FGM-A 1-6 1-5 2-6 0-0 4-17 | PCT .308 .350 .451 .410 .406 PCT .167 .200 .166 .235 | FTM-A 0-0 5-5 6-8 9-10 20-23 FTM-A 0-0 0-0 2-3 0-0 2-3 | PCT 1.000 .750 .900 .870 PCT .667 .667 | OR/DR 2/4 1/15 1/29 4/36 8/84 OR/ DR 0/2 0/1 0/2 0/1 0/2 0/0 0/5 | TOT 6 16 30 40 92 TOT 2 1 2 0 5 | AST 7 32 30 47 116 AST 7 2 9 0 18 | PF 9 24 30 24 87 PF 5 4 1 0 10 | ST 2 7 4 8 21 ST 1 0 1 0 2 | TO 4 17 16 22 59 TO 4 0 1 0 5 | BLK 0 1 1 BLK 0 0 0 0 | PTS/AVG 18/1.2 63/2.6 112/3.4 137/4.2 330/3.1 PTS/AVG 5/0.8 5/1.0 8/2.6 0 18/1.3 |
| #23 CORI | CHAM | IBERS | | GEOF | RGIA '07 | | GUA | RD | | | HEIO | GHT: 5 | -9 | | | BIRTHDATE: 7/6/85 |
| SELECTED | BY TH | E CONN | IECTICUT SI | JN IN SEC | OND ROUND (2 | 6TH OVER | ALL) OF THE | 2007 DRA | FT. | | | | | | | |
| SEASON 2007 Totals | G 1 1 | M 1 1 | FGM-A 0-0 0-0 | PCT | 3FGM-A 0-0 0-0 | PCT | FTM-A 0-0 0-0 | PCT | OR/DR 0/0 0/0 | tot 0 0 | AST 0 0 | PF 0 0 | ST 0 0 | TO 2 2 | BLK 0 0 | PTS/AVG 0/0.0 0/0.0 |
| #31 TINA | CHAR | LES | | CONI | NECTICUT '10 | | CEN | TER | | | HEI | GHT: 6 | j-4 | | | BIRTHDATE: 12/5/88 |
| SELECTED | BY THI | E CONN | IECTICUT SI | JN WITH 1 | HE NO. 1 OVER | ALL PICK (|)F THE 2010 | DRAFT. | | | | | | | | |
| SEASON 2010 2011 Totals PLAYOFFS 2011 Totals | G 34 34 68 G 2 2 | 1,136 | FGM-A 206-423 254-543 460-966 FGM-A 10-32 10-32 | PCT .487 .468 .476 PCT .313 .313 | 3FGM-A 0-1 0-3 0-4 3FGM-A 0-0 0-0 | PCT .000 .000 .000 PCT | FTM-A 116-152 92-134 208-286 FTM-A 5-8 5-8 5-8 | PCT .763 .687 .727 PCT .625 .625 | OR/DR 129/269 126/248 255/517 OR/ DR 7/17 7/17 | TOT 398 374 772 TOT 24 24 24 | AST 51 63 114 AST 4 4 | PF 72 89 161 PF 4 4 | ST 25 26 51 ST 2 2 2 | TO 71 75 146 TO 4 4 | BLK 57 60 117 BLK 5 5 | PTS/AVG 528/15.5 600/17.6 1,128/16.6 PTS/AVG 25/12.5 25/12.5 |



ConnecticutSun.com

ConnecticutSun.com

SUN HISTORY



CONNECTICUT SUN ALL - TIME ROSTER

| #25 KRI | | | | |)IS STATE '0 | | | ARD | | | HEI | GHT: 5 | 5-8 | | | BIRTHDATE: 5/19/87 |
|--|---|---|--|--|--|--|--|--|--|--|---|--|---|---|---|--|
| SIGNED A | TRAIN | IING CA | | RACT WITH T | HE CONNECT | CUT SUN (|)N APRIL 13, | 2009. | | | | | | | | |
| SEASON 2009 Totals | G 4 4 | M 23 23 | FGM-A 2-5 2-5 | PCT .400 .400 | 3FGM-A 1-3 1-3 | PCT .333 .333 | FTM-A 2-3 2-3 | PCT .667 .667 | OR/DR 0/5 0/5 | TOT 5 5 | AST 4 4 | PF 3 3 | ST 2 2 | TO 0 0 | BLK O O | PTS/AVG 7/1.8 7/1.8 |
| #15 COU | RTNE | COLE | MAN | OHIO | STATE '03 | | CEN | ITER | | | HEI | GHT: 6 | 5-0 | | | BIRTHDATE: 4/13/81 |
| SELECTED |) BY TH | IE CONI | NECTICUT S | SUN IN SECO | ND ROUND (1 | 3TH OVER | ALL) OF THE | 2003 DRAI | FT. | | | | | | | |
| SEASON 2003 Totals | G 20 20 | M 141 141 | FGM-A 11-20 11-20 | PCT .550 .550 | 3FGM-A 0-0 0-0 | PCT | FTM-A 14-30 14-30 | PCT .467 .467 | OR/DR 8/14 8/14 | tot 22 22 | AST 1 1 | PF 18 18 | ST 8 8 | TO 13 13 | BLK 2 2 | PTS/AVG 36/1.8 36/1.8 |
| #3 ANDI | REA CO |)NGRE | AVES | MERC | ER '93 | | FOR | WARD | | | HEI | GHT: 6 | 5-2 | | | BIRTHDATE: 6/3/70 |
| SELECTED |) BY TH | IE ORL/ | ANDO MIR | ACLE WITH T | HE SECOND P | ICK OF THE | E 1999 EXPAI | NSION DRA | FT FROM TH | IE CHARL | OTTE ST | ING. | | | | |
| SEASON 1999 Totals | G 32 32 | M 812 812 | FGM-A 75-150 75-150 | PCT .500 .500 | 3FGM-A 15-41 15-41 | PCT .366 .366 | FTM-A 44-53 44-53 | PCT .830 .830 | OR/DR 40/61 40/61 | tot 101 101 | AST 34 34 | PF 84 84 | ST 24 24 | TO 49 49 | BLK 7 7 | PTS/AVG 209/6.5 209/6.5 |
| #50 DA\ | ALYN | CUNN | INGHAM | RUTG | ERS '02 | | FOR | RWARD | | | HEI | GHT: 6 | 5-0 | | | BIRTHDATE: 1/27/80 |
| SELECTED |) BY TH | IE ORL/ | ANDO MIR | ACLE IN THE | SECOND ROU | ND (23RD | OVERALL) OI | F THE 2002 | DRAFT. | | | | | | | |
| SEASON 2002 Totals | G 6 6 | M 21 21 | FGM-A 0-5 0-5 | PCT .000 .000 | 3FGM-A 0-0 0-0 | PCT | FTM-A 0-0 0-0 | PCT | or/dr 1/1 1/1 | tot 2 2 | AST 0 0 | PF 5 5 | ST 2 2 | to 1 1 | BLK 0 0 | PTS/AVG 0/0.0 0/0.0 |
| #34 JEN | DERE | VJANII | (| GEOR | GE MASON ' | 04 | GU | ARD | | | HEI | GHT: 5 | 5-10 | | | BIRTHDATE: 3/29/82 |
| ADDED T | O THE | CONNE | TICUT SUI | N TRAINING | CAMP ROSTE | R IN APRIL | 2004. | | | | | | | | | |
| SEASON 2004 2005 Totals PLAYOFFS 2004 2005 Totals | G 23 34 57 G 1 8 9 | M 140 359 499 M 1 82 83 | FGM-A 7-26 8-22 15-48 FGM-A 0-0 2-5 2-5 | PCT .269 .364 .313 PCT .400 .400 | 3FGM-A 3-12 1-7 4-19 3FGM-A 0-0 0-1 0-1 | PCT .250 .143 .211 PCT .000 .000 | FTM-A 2-2 7-16 9-18 FTM-A 0-0 2-4 2-4 | PCT 1.000 .438 .500 PCT .500 .500 | OR/DR 1/8 10/20 11/28 OR/DR 0/0 1/3 1/3 | TOT 9 30 39 TOT 0 4 4 | AST 14 40 54 AST 0 14 14 | PF 20 47 67 PF 0 4 4 | ST 8 11 19 ST 0 5 5 5 | TO 10 26 36 TO 0 6 6 | BLK 0 2 BLK 0 0 0 | PTS/AVG 19/0.8 24/0.7 43/0.8 PTS/AVG 0/0.0 6/0.8 6/0.7 |
| #41 ERI | (A DE | SOUZ/ | | BRAZ | L | | CEN | ITER | | | HEI | GHT: 6 | 5-5 | | | BIRTHDATE: 7/6/85 |
| ACQUIRE | D FROM | 1 THE L | OS ANGEL | ES SPARKS I | N EXCHANGE | FOR TAJ M | CWILLIAMS- | FRANKLIN | | | | | | | | |
| SEASON 2007 Totals PLAYOFFS 2007 Totals | 32 32 | M 391 391 M 7 7 7 | FGM-A 63-118 63-118 FGM-A 0-1 0-1 | PCT .534 .534 PCT .000 .000 | 3FGM-A 0-0 0-0 3FGM-A 0-0 0-0 | PCT PCT | FTM-A 10-21 10-21 FTM-A 0-0 0-0 | PCT .476 .476 PCT | OR/DR 37/60 37/60 OR/ DR 0/0 0/0 | TOT 97 97 TOT 0 0 | AST 14 14 AST 1 1 | PF 55 55 PF 0 0 | ST 7 7 ST 0 | TO 35 35 TO 0 0 | BLK 29 29 BLK 0 0 | PTS/AVG 136/4.3 136/4.3 PTS/AVG 0/0 0/0 |
| #28 CIN | FIA DC | S SAN | TOS | BRAZ | L | | FOF | RWARD/CI | ENTER | | HEI | GHT: (| 6-4 | | | BIRTHDATE: 1/31/75 |
| SELECTED |) BY TH | IE ORL/ | ANDO MIR | ACLE IN THE | FIRST ROUND | (4TH OVE | RALL) OF TH | E 2000 DR | AFT. | | | | | | | |
| SEASON 2000 2001 2002 Totals PLAYOFFS 2000 Totals | G 32 11 26 68 G 3 3 | M 820 65 260 1,145 M 82 82 | FGM-A 94-222 7-19 26-53 127-294 FGM-A 8-16 8-16 | PCT .423 .368 .491 .432 PCT .500 .500 | 3FGM-A 0-1 0-0 0-1 0-2 3FGM-A 0-0 0-0 | PCT .000 .000 .000 PCT | FTM-A 40-57 5-6 36-46 81-109 FTM-A 2-2 2-2 2-2 | PCT .702 .833 .783 .743 PCT 1.000 1.000 | OR/DR 35/89 1/5 15/20 51/114 OR/DR 3/5 3/5 | TOT 124 6 35 165 TOT 8 8 8 | AST 38 2 10 50 AST 3 3 | PF 112 18 48 178 PF 9 9 | ST 16 3 4 23 ST 2 2 | TO 54 7 20 81 TO 5 5 | BLK 63 5 13 81 BLK 7 7 | PTS/AVG 228/7.1 19/1.9 88/3.4 335/4.9 PTS/AVG 18/6.0 18/6.0 |

| #32 KATII | E DOL | JGLAS | | PURE |)UE '01 | | GU | ARD/FOR | WARD | | HEI | GHT: 6 | i-0 | | | BIRTHDATE: 5/7/79 |
|--|--|---|--|--|---|--|---|--|---|--|--|--|---|---|---|--|
| SELECTED | BY TH | IE ORLA | NDO MIRA | CLE IN THE | FIRST ROUND | (10TH OV | ERALL) OF TH | HE 2001 DI | RAFT. | | | | | | | |
| SEASON 2001 2002 2003 2004 2005 2006 2007 Totals 2004 2003 2004 2005 2006 2005 2006 2007 Totals | G 22 32 34 32 34 214 G 4 8 8 4 3 27 | 1,135 | FGM-A 51-141 92-205 120-247 125-321 119-288 179-404 207-484 893-2,117 FGM-A 10-30 23-66 31-67 18-45 18-52 100-260 | PCT .362 .449 .438 .389 .413 .443 .428 .422 PCT .333 .348 .463 .400 .346 .385 | 3FGM-A 18-57 29-79 47-123 53-153 31-110 73-173 68-201 319-869 3FGM-A 3-12 11-37 15-38 8-27 8-28 45-142 | PCT .316 .367 .382 .346 .282 .422 .338 .367 PCT .250 .297 .296 .286 .317 | FTM-A 34-47 58-67 49-68 61-77 82-106 94-112 95-122 473-599 FTM-A 6-7 25-27 19-29 4-5 8-9 62-77 | PCT .723 .866 .721 .792 .774 .839 .779 .790 PCT .857 .926 .655 .800 .889 .889 .805 | OR/DR 16/35 41/94 33/73 33/99 45/85 38/83 49/109 255/518 OR/DR 2/8 9/23 12/25 6/9 6/10 35/75 | TOT 51 135 106 132 130 121 158 833 TOT 10 32 37 15 16 110 | AST 39 53 56 90 94 79 125 536 AST 12 22 18 10 10 72 | PF 34 66 38 73 57 48 67 383 PF 9 19 17 1 7 53 | ST 37 49 31 50 48 62 65 342 ST 3 10 11 4 10 38 | T0 44 42 28 52 54 73 95 388 T0 1 16 8 11 15 51 | BLK 7 13 11 13 4 4 10 62 BLK 1 0 1 1 0 3 | PTS/AVG 154/7.0 271/8.5 336/12.0 364/10.7 351/11.0 525/16.4 577/17.0 2,578/12.0 PTS/AVG 29/7.3 82/10.3 96/12.0 48/12.0 52/17.3 307/11.4 |
| #12 MAR(| GO DY | /DEK | | POLA | ND | | CE | NTER | | | HE | GHT: 7 | 1-2 | | | BIRTHDATE: 4/28/74 |
| ACQUIRED | ON A | PRIL 16 | , 2005 FR | OM THE SA | N ANTONIO SI | LVER STAR | S IN EXCHAN | IGE FOR K | ATIE FEENSTR | A AND 1 | THE SUN | I'S FIR | ST-ROI | JND DF | RAFT PI | CK IN THE 2006 DRAFT. |
| SEASON 2005 2006 2007 Totals PLAYOFFS 2005 2006 2007 Totals | G 31 34 32 97 G 8 5 3 16 | M 671 747 643 2,061 M 146 133 80 359 | FGM-A 87-162 125-253 91-187 303-602 FGM-A 14-38 22-48 10-25 46-111 | PCT .537 .494 .487 .503 PCT .368 .458 .400 .414 | 3FGM-A 1-2 1-4 2-5 4-11 3FGM-A 1-1 0-1 1-2 2-4 | PCT .500 .250 .400 .363 PCT 1.000 .000 .500 .500 | FTM-A 50-65 69-84 30-38 149-187 FTM-A 7-11 11-13 0-2 18-26 | PCT .769 .821 .789 .797 PCT .636 .846 .846 | OR/DR 27/168 35/171 37/172 99/511 OR/DR 8/34 12/24 3/16 23/74 | TOT 195 206 209 610 TOT 42 36 19 97 | AST 38 40 31 109 AST 4 4 2 10 | PF 62 73 75 210 PF 19 17 4 40 | ST 8 21 14 43 ST 3 4 0 7 | TO 47 50 56 153 TO 16 8 3 27 | BLK 71 85 63 219 BLK 13 14 8 35 | PTS/AVG 225/7.3 320/9.4 214/6.7 759/7/8 PTS/AVG 36/4.5 55/11.0 21/7.0 112/7.0 |
| #44 LAUI | REN E | RVIN | | ARK/ | ANSAS '08 | | FOI | RWARD | | | HE | GHT: (| 5-4 | | | BIRTHDATE: 3/24/85 |
| SELECTED | BY TH | IE CONN | IECTICUT S | UN IN THE | THIRD ROUND | (37TH OV | ERALL) OF TH | HE 2008 V | /NBA DRAFT. | | | | | | | |
| SEASON 2009 Fotals | G 8 8 | M 56 56 | FGM-A 8-17 8-17 | PCT .471 .471 | 3FGM-A 0-0 0-0 | PCT FTN .000 .000 | 1-A PCT 0-2 0-2 | OR/DR .000 .000 | TOT 4/9 4/9 | AST 13 13 | PF 0 0 | ST 5 5 | TO 1 1 | BLK 2 2 | PTS/A 0 0 | VG 16/2.0 16/2.0 |
| #5 KISHA | FOR | D | | GEOR | RGIA TECH '9 | 1 | GU | ARD | | | HE | GHT: ! | 5-10 | | | BIRTHDATE: 4/4/75 |
| SELECTED | BY TH | IE ORLA | NDO MIRA | CLE WITH | THE FOURTH P | ICK IN THE | 1999 EXPAN | ISION DRA | FT FROM THE | NEW Y | ORK LIB | ERTY. | | | | |
| SEASON 1999 Fotals | G 8 8 | M 45 45 | FGM-A 1-5 1-5 | PCT .200 .200 | 3FGM-A 0-1 0-1 | PCT .000 .000 | FTM-A 2-2 2-2 | PCT 1.000 1.000 | OR/DR 4/2 4/2 | tot 6 6 | AST 0 0 | PF 10 10 | ST 2 2 | TO 1 1 | BLK 2 2 | PTS/AVG 4/0.5 4/0.5 |
| #12 CAND | 12 CANDACE FUTRELL | | | DUQ | JESNE '04 | | GU | ARD | | | HE | GHT: ! | 5-10 | | | BIRTHDATE: 7/10/82 |
| SELECTED | BY TH | IE CONN | IECTICUT S | UN IN THE | THIRD ROUND | (29TH OV | ERALL) OF TI | HE 2004 D | RAFT. | | | | | | | |
| SEASON 2004 Totals PLAYOFFS 2004 Totals | G 20 20 G 2 2 2 | M 144 144 M 3 3 | FGM-A 11-38 11-38 FGM-A 1-1 1-1 | PCT .289 .289 PCT 1.000 1.000 | 3FGM-A 7-17 7-17 3FGM-A 0-0 0-0 | PCT .412 .412 PCT | FTM-A 13-16 13-16 FTM-A 0-0 0-0 | PCT .813 .813 PCT | OR/DR 7/12 7/12 OR/ DR 0/0 0/0 | TOT 19 19 TOT 0 0 | AST 10 10 AST 0 0 | PF 20 20 PF 0 0 | ST 5 5 ST 0 0 | TO 7 7 TO 0 | BLK 1 1 BLK 0 0 | PTS/AVG 42/2.1 42/2.1 PTS/AVG 2/1.0 2/1.0 |

2013 MEDIA GUIDE | 44

ConnecticutSun.com

ConnecticutSun.com

SUN HISTORY



CONNECTICUT SUN ALL - TIME ROSTER

| 2008 34 540 47-133 .353 21-56 .375 22-41 .537 38/73 111 41 56 29 45 7 1 2009 33 596 58-159 .365 10-39 .256 54-89 .607 54/89 143 39 57 25 38 24 1 2010 25 206 10-37 .270 1-11 .091 8-12 .667 11/18 29 16 16 9 9 3 2 Totals 92 1341 115-329 .350 32-106 .302 84-142 .592 103/180 283 96 129 63 92 34 34 PLAYOFFS G M FGM-A PCT FTM-A PCT OR/ DR TOT AST PF ST TO BLK F 2008 3 58 4-10 .400 1-3 .333 2-4 .500 4/3 7 3 6 5 1 1 1 1 | BIRTHDATE: 8/16/84 PTS/AVG 137/4.0 |
|---|--|
| SEASON G M FGM-A PCT 3FGM-A PCT FTM-A PCT OR/DR TOT AST PF ST TO BLK I 2008 34 540 47-133 .353 21-56 .375 22-41 .537 38/73 111 41 56 29 45 7 1 2009 33 596 58-159 .365 10-39 .256 54-89 .607 54/89 143 39 57 25 38 24 1 2010 25 206 10-37 .270 1-11 .091 8-12 .667 11/18 29 16 16 9 9 3 2 Totals 92 1341 115-329 .350 32-106 .302 84-142 .592 103/180 283 96 129 63 92 34 34 2008 3 58 4-10 .400 1-3 | PTS/AVG 137/4 0 |
| 2008 34 540 47-133 .353 21-56 .375 22-41 .537 38/73 111 41 56 29 45 7 1 2009 33 596 58-159 .365 10-39 .256 54-89 .607 54/89 143 39 57 25 38 24 1 2010 25 206 10-37 .270 1-11 .091 8-12 .667 11/18 29 16 16 9 9 3 2 Totals 92 1341 115-329 .350 32-106 .302 84-142 .592 103/180 283 96 129 63 92 34 3 PLAYOFFS G M FGM-A PCT 376M-A PCT FTM-A PCT OR/ DR TOT AST PF ST TO BLK F 2008 3 58 4-10 .400 1-3 .333 2-4 .500 4/3 7 3 6 5 1 <td< td=""><td>PTS/AVG 137/4.0</td></td<> | PTS/AVG 137/4.0 |
| #32 KALANA GREENE CONNECTICUT '10 GUARD HEIGHT: 5-10 | 13/14/0 180/5.5 29/1.2 346/3.8 PTS/AVG 11/3.7 11/3.7 |
| | BIRTHDATE: 7/13/87 |
| ACQUIRED ON APRIL 11, 2011 FROM NEW YORK IN EXCHANGE FOR SYDNEY COLSTON. | |
| 2011 33 781 70-166 .422 18-46 .391 27-45 .600 26/99 125 49 55 30 29 12 1 2012 34 605 53-121 .438 5-22 .227 32-46 .696 18/45 63 57 45 39 27 7 1 Totals 67 1386 123-287 .429 23-68 .338 59-91 .648 44/144 188 106 100 69 56 19 33 PLAYOFFS G M FGM-A PCT FTM-A PCT OR/ DR TOT AST PF ST TO BLK I 2011 2 44 7-18 .389 3-5 .600 2-2 1.000 0/4 4 2 3 3 2 1 2012 5 61 4-14 .286 0-3 .000 1-1 1.000 0/11 11 1 2 1 5 2 9 9 <td>PTS/AVG 185/5.6 143/4.2 328/4.9 PTS/AVG 19/9.5 9/1.8 28/4.0</td> | PTS/AVG 185/5.6 143/4.2 328/4.9 PTS/AVG 19/9.5 9/1.8 28/4.0 |
| #5 KELSEY GRIFFIN NEBRASKA '10 FORWARD HEIGHT: 6-2 | BIRTHDATE: 7/2/87 |
| SELECTED BY THE MINNESOTA LYXN IN THE FIRST ROUND (3RD OVERALL) OF THE 2010 DRAFT. WAS TRADED TO THE SUN THAT SAME DAY. | |
| 2010 34 679 48-137 .350 13-48 .271 41-53 .774 43/117 160 36 64 23 43 17 1 2011 34 441 41-115 .357 4-24 .167 38-52 .731 45/59 104 18 42 25 13 10 1 2012 31 375 34-99 .343 3-15 .200 24-34 .706 29/61 90 15 37 18 27 10 9 Totals 99 1495 123-351 .350 20-87 .230 103-139 .714 117/237 354 69 143 66 83 37 35 PLAYOFFS G M FGM-A PCT FTM-A PCT OR/DR TOT AST PF ST TO BLK 1 2011 2 16 1-5 .200 0-2 .000 1-2 .500 0/0 0 2 0 1 1 3 0 0 <td>PTS/AVG 150/4.4 124/3.6 95/3.1 369/3.7 PTS/AVG 3/1.5 0/0.0 3/1.0</td> | PTS/AVG 150/4.4 124/3.6 95/3.1 369/3.7 PTS/AVG 3/1.5 0/0.0 3/1.0 |
| #7 SANDRINE GRUDA FORWARD/CENTER HEIGHT: 6-4 | BIRTHDATE: 6/25/87 |
| SELECTED BY THE CONNECTICUT SUN IN THE FIRST ROUND (13TH OVERALL) OF THE 2007 WNBA DRAFT. | |
| 2008 31 476 81-178 .455 31-57 .544 44/66 110 28 56 19 41 26 1 2009 26 810 151-323 .467 48-86 .558 66/99 165 35 86 23 68 41 33 2010 28 636 111-226 .491 2-11 .182 98-129 .760 52/73 125 33 51 19 45 21 33 Totals 85 1922 343-727 .472 2-11 .182 177-272 .651 162/238 400 96 193 61 154 88 88 PLAYOFFS G M FGM-A PCT FTM-A PCT OR/ DR TOT AST PF ST TO BLK F 2008 3 27 4-7 .571 0-0 0-0 0/4 4 1 2 1 4 0 88 <td>PTS/AVG 193/6.2 350/13.5 322/11.5 865/10.2 PTS/AVG 8/2.7 8/2.7</td> | PTS/AVG 193/6.2 350/13.5 322/11.5 865/10.2 PTS/AVG 8/2.7 8/2.7 |
| #24 CORNELIA GAYDEN LSU '95 GUARD HEIGHT: 5-9 | BIRTHDATE: 5/11/71 |
| ADDED TO THE ORLANDO MIRACLE TRAINING CAMP ROSTER ON MAY 3, 2000. | |
| 2000 3 7 1-2 .500 0-0 0-0 0 0 1 0 0 0 2 | PTS/AVG 2/0.7 2/0.7 |
| #21 KAMESHA HAIRSTON TEMPLE '07 GUARD/FORWARD HEIGHT: 6-0 | BIRTHDATE: 8/18/85 |
| SELECTED BY THE CONNECTICUT SUN IN THE FIRST ROUND (12TH OVERALL) OF THE 2007 WNBA DRAFT. | |
| 2007 17 146 10-41 .244 3-12 .250 9-12 .750 14/16 30 6 25 7 9 0 3 | PTS/AVG 32/1.9 32/1.9 |

| #15 ROM/ | ANA H | AMZO | VA | CZECH R | EPUBLIC | | GUA | RD | | | HEIG | HT: 5 [.] | -9 | | | BIRTHDATE: 8/17/70 |
|--|---|---|--|--|--|--|---|---|---|--|---|---|---|---|--|---|
| | | | | |)URTH ROUN | D (52ND O\ | | | ORAFT | | | | | | | |
| SEASON 2000 Totals | G 15 15 | M 43 43 | FGM-A 2-11 2-11 | PCT .182 .182 | 3FGM-A 0-3 0-3 | PCT .000 .000 | FTM-A 3-6 3-6 | PCT .500 .500 | OR/DR 1/2 1/2 | TOT 3 3 | AST 5 5 | PF 4 4 | ST 5 5 | TO 4 4 | BLK 0 0 | PTS/AVG 7/0.5 7/0.5 |
| #22 & #7 | JESSI | E HICK | S | MARYL | AND '93 | | FOR | NARD/CEN | ITER | | HEIG | iHT: 6 | -4 | | | BIRTHDATE: 12/2/71 |
| ADDED TO | THE O | RLAND | 0 MIRACLI | E TRAINING C | AMP ROSTER | ON MAY 2, | 2000. | | | | | | | | | |
| SEASON 2000 2001 2002 2003 Totals PLAYOFFS 2003 Totals | G 26 32 31 27 116 G 4 4 | 253 | FGM-A 10-23 63-162 73-153 37-80 183-418 FGM-A 5-8 5-8 | PCT .435 .389 .477 .463 .437 PCT .625 .625 | 3FGM-A 0-0 0-0 0-0 0-0 0-0 3FGM-A 0-0 0-0 | PCT PCT | FTM-A 18-29 43-66 44-63 24-25 129-183 FTM-A 0-0 0-0 | PCT .621 .652 .698 .960 .705 PCT | OR/DR 13/13 38/54 60/42 23/25 134/134 OR/DR 3/3 3/3 | TOT 26 92 102 48 268 TOT 6 6 | AST 4 22 23 6 55 AST 1 1 | PF 33 85 77 47 242 PF 5 5 | ST 2 23 19 11 55 ST 0 0 | TO 17 53 51 26 147 TO 2 2 | BLK 7 17 25 9 58 BLK 1 1 | PTS/AVG 38/1.5 169/5.3 190/6.1 98/3.6 495/4.1 PTS/AVG 10/2.5 10/2.5 |
| #23 ALLIS | SON H | IGHT0 | WER | LOUISI | ANA STATE " | 10 | GUA | RD | | | HEIG | HT: 5 | -10 | | | BIRTHDATE: 4/6/88 |
| SELECTED | BY TH | E CONN | ECTICUT SI | | COND ROUND | | RALL) OF T | | | | | | | | | |
| SEASON 2010 2011 2012 Totals PLAYOFFS 2011 2012 Totals | G 20 25 34 79 G 2 5 7 | M 207 231 827 1265 M 29 133 162 | FGM-A 19-60 19-56 90-256 128-372 FGM-A 4-7 15-40 19-47 | PCT 317 339 352 344 PCT .571 .375 .404 | 3FGM-A 3-18 4-18 18-76 25-112 3FGM-A 2-3 3-10 5-13 | PCT .167 .222 .237 .223 PCT .667 .300 .385 | FTM-A 13-16 9-12 32-35 54-63 FTM-A 2-2 6-7 8-9 | PCT .813 .750 .914 .857 PCT 1.000 .857 .889 | OR/DR 10/15 4/12 21/58 35/85 OR/DR 0/4 6/13 6/17 | TOT 25 16 79 120 TOT 4 19 23 | AST 9 13 84 106 AST 1 19 20 | PF 23 22 79 124 PF 5 7 12 | ST 14 11 43 68 ST 2 2 4 | TO 10 7 47 64 TO 1 8 9 | BLK 2 1 5 8 BLK 0 0 0 | PTS/AVG 54/2.7 51/2.0 230/6.8 335/4.2 PTS/AVG 12/6.0 39/7.8 51/7.3 |
| #1 AMBEF | R HOL | ſ | | MIDDLE | TENNESSEE | '08 | FORV | VARD | | | HEIG | HT: 6 | -0 | | | BIRTHDATE: 6/7/85 |
| SELECTED | BY TH | E CONN | ECTICUT SI | UN IN THE FIF | RST ROUND (S | OTH OVERA | LL) OF THE | 2008 DRAF | T. | | | | | | | |
| SEASON 2008 2009 Totals PLAYOFFS 2008 Totals | G 34 23 57 G 3 3 | M 714 380 1094 M 55 55 | FGM-A 81-199 40-123 121-322 FGM-A 3-16 3-16 | PCT .407 .325 .376 PCT .188 .188 | 3FGM-A 25-76 13-50 38-126 3FGM-A 1-6 1-6 | PCT .329 .260 .302 PCT .167 .167 | FTM-A 35-45 44-53 79-98 FTM-A 4-4 4-4 | PCT .778 .830 .806 PCT .1000 .1000 | OR/DR 37/68 13/61 50/129 OR/DR 4/8 4/8 | TOT 105 74 179 TOT 12 12 | AST 65 44 109 AST 4 4 | PF 67 39 106 PF 2 2 | ST 15 9 24 ST 1 1 | TO 31 14 45 TO 2 2 | BLK 5 7 BLK 0 0 | PTS/AVG 222/6.5 137/6.0 359/6.3 PTS/AVG 11/3.7 11/3.7 |
| #10 ANET | 'E JEK | ABSOI | NE-ZOGOT | A LATVIA | | | GUA | RD | | | HEIG | HT: 5 | -9 | | | BIRTHDATE: 8/12/83 |
| | A TRA | AINING | | | E CONNECTIO | | | | | | | | | | | |
| SEASON 2009 2010 Totals | G 24 19 46 | M 644 352 996 | FGM-A 97-234 51-131 148-365 | PCT .415 .389 .405 | 3FGM-A 39-99 27-77 66-176 | PCT .394 .351 .375 | FTM-A 22-28 15-15 37-43 | PCT .786 1.000 .860 | OR/DR 12/66 4/36 16/102 | TOT 78 40 118 | AST 59 33 92 | PF 61 42 103 | ST 9 9 18 | TO 48 23 71 | BLK 0 5 5 | PTS/AVG 255/9.4 144/7.6 399/8.7 |
| #31 ADRII | ENNE | JOHNS | SON | OHIO ST | ATE '96 | | GUA | RD | | | HEIG | HT: 5 | -10 | | | BIRTHDATE: 2/5/74 |
| | BY TH | | | | E EIGHTH PICI | | | | | | | | | | | |
| SEASON 1999 2000 2001 | G 29 32 IR | M 224 1,100 | FGM-A 25-62 175-393 | PCT .403 .445 | 3FGM-A 1-8 52-148 | PCT .125 .351 | FTM-A 6-9 34-38 | PCT .667 .895 | OR/DR 12/16 30/60 | tot 28 90 | AST 14 54 | PF 21 59 | ST 5 24 | TO 14 56 | BLK 2 3 | PTS/AVG 57/2.0 436/13.6 |
| 2002 2003 Totals PLAYOFFS 2000 2003 Totals | 32 34 127 G 3 3 6 | 602 584 2,510 M 111 43 154 | 68-181 69-195 337-831 FGM-A 14-42 6-9 20-51 | .376 .354 .405 PCT .333 .667 .392 | 18-61 17-49 88-266 3FGM-A 3-10 0-1 3-11 | .295 .347 .330 PCT .300 .000 .273 | 12-17 18-24 70-88 FTM-A 3-4 0-0 3-4 | .706 .750 .795 PCT .750 | 14/32 23/35 79/143 OR/ DR 3/1 0/4 3/5 | 46 58 222 TOT 4 4 8 | 22 18 108 AST 8 4 12 | 40 36 156 PF 7 2 9 | 15 17 61 ST 1 1 2 | 26 21 117 TO 7 0 7 | 2 1 8 BLK 1 0 1 | 166/5.2 173/5.1 832/6.6 PTS/AVG 34/11.3 12/4.0 46/7.7 |



ConnecticutSun.com

ConnecticutSun.com

SUN HISTORY

2013 MEDIA GUIDE

CONNECTICUT SUN ALL - TIME ROSTER

| # 33 JAC | | | | KANSA | | Forward OUND (42ND OVERALL) OF THE 2001 DRAFT. | | HEIGHT: 6-1 Raft. | | | | | BIRTHDATE: 3/16/79 | | | |
|--|--|---|---|---|---|--|--|--|---|--|---|--|--|---|--|--|
| | | | | | | | | | | | | | | | | |
| SEASON 2001 Totals | G 17 17 | M 139 139 | FGM-A 14-25 14-25 | PCT .560 .560 | 3FGM-A 3-7 3-7 | PCT .429 .429 | FTM-A 4-5 4-5 | PCT .800 .800 | OR/DR 10/13 10/13 | TOT 23 23 | AST 9 9 | PF 21 21 | ST 4 4 | TO 17 17 | BLK 3 3 | PTS/AVG 35/2.1 35/2.1 |
| #14 SHAI | NON | JOHNS | SON | SOUTH | CAROLINA ' | 96 | GUARD | | | | HEIGHT | l: 5-7 | | | | BIRTHDATE: 8/18/74 |
| ALLOCATE | D TO T | HE ORL | ANDO MIR | ACLE ON MA | Y 3,1999. | | | | | | | | | | | |
| SEASON 1999 2000 2001 2002 2003 Totals PLAYOFFS 2000 2003 Totals | G 32 26 31 34 155 G 3 4 7 | M 1,147 1,126 785 1,110 1,107 5,275 M 119 131 250 | FGM-A 151-338 122-309 90-245 157-389 138-319 658-1,600 FGM-A 6-27 13-29 19-56 | PCT .447 .395 .367 .404 .433 .411 PCT .222 .448 .339 | 3FGM-A 40-110 30-90 38-104 21-77 19-73 148-454 3FGM-A 2-13 5-10 7-23 | PCT .364 .333 .365 .273 .260 .326 PCT .154 .500 .304 | FTM-A 105-153 107-144 84-111 164-214 125-793 FTM-A 4-8 14-18 18-26 | PCT .686 .743 .757 .766 .731 .738 PCT .500 .778 .692 | OR/DR 44/106 53/102 15/62 49/80 39/95 200/445 OR/DR 4/17 3/9 7/26 | TOT 150 155 77 29 134 645 TOT 21 12 33 | AST 141 169 68 163 196 737 AST 14 19 33 | PF 79 83 66 78 77 383 PF 9 11 20 | ST 54 58 34 51 44 241 ST 5 7 12 | TO 121 102 54 98 107 482 TO 7 11 18 | BLK 12 7 6 7 3 3 5 BLK 2 1 3 | PTS/AVG 447/14.0 381/11.9 302/11.6 499/16.1 420/12.4 2,049/13.2 PTS/AVG 18/6.0 45/11.3 63/9.0 |
| #15 ASJH | IOL AI | NES | | UCONN | '02 | | FORWA | RD/CENTE | ER | | HEIGH | [: 6-2 | | | | BIRTHDATE: 8/1/80 |
| ACQUIRED |) ON 3/ | /25/04 | FROM THE | WASHINGTO | N MYSTICS FO | OR THE SUN | I'S FIRST RO | OUND PICK | IN THE 2004 | I DRAFT | IN A TH | REE-W | /AY TF | RADE TH | HAT INCI | UDED THE PHOENIX MERCURY. |
| SEASON 2004 2005 2006 2007 2008 2009 2010 2011 2012 Totals PLAYOFFS 2004 2005 2006 2007 2008 2011 2012 Totals | G 34 33 30 33 23 30 34 20 271 G 8 8 5 3 3 2 5 34 | M 699 705 772 942 963 727 774 971 558 7711 178 171 178 113 116 98 64 43 8833 | FGM-A 96-239 133-275 155-334 193-430 223-461 159-339 139-310 198-446 102-229 1398-3063 FGM-A 26-53 29-60 14-51 22-44 17-47 15-41 30-57 153-353 | PCT .402 .484 .449 .484 .449 .448 .449 .448 .444 .445 .445 .445 .445 .445 .445 | 3FGM-A 2-6 2-5 5-19 1-12 5-23 5-16 6-20 3-10 4-12 33-123 3FGM-A 0-0 0-2 0-2 0-2 1-1 0-2 0-0 1-2 2-9 | PCT .333 .400 .263 .083 .217 .313 .300 .300 .300 .333 .268 PCT .000 .000 1.000 .000 1.000 .000 | FTM-A 41-48 33-56 62-79 72-94 110-139 61-80 39-46 54-76 35-39 507-657 FTM-A 7-11 13-23 7-16 2-3 11-12 1-2 7-9 48-76 | PCT .854 .589 .785 .766 .791 .763 .848 .711 .897 .772 PCT .636 .565 .438 .667 .916 .500 .778 .632 | OR/DR 51/67 54/67 59/124 65/118 73/128 43/93 48/99 64/153 49/92 506/941 OR/DR 8/13 8/20 10/12 7/17 9/13 6/7 13/19 61/101 | TOT 118 121 183 183 201 136 147 217 21 28 22 24 22 24 22 24 22 24 22 24 22 24 22 24 22 24 22 24 22 13 20 13 20 1447 21 20 20 20 20 20 20 20 20 20 20 | AST 39 40 46 75 81 56 66 64 39 5066 AST 11 7 10 10 4 5 13 60 | PF 82 70 74 90 85 79 66 102 61 709 PF 10 23 13 11 9 5 13 84 | ST 20 10 23 25 20 20 13 21 19 1711 ST 5 2 3 3 2 2 3 3 2 1 | TO 53 51 60 91 74 49 54 64 51 547 TO 18 11 8 5 7 5 10 64 | BLK 18 7 20 23 26 13 13 16 11 147 BLK 1 3 2 1 3 1 14 | PTS/AVG 235/6.9 301/9.1 377/11.1 459/15.3 561/17.0 384/16.7 323/10.8 453/13.3 243/12.2 3336/12.3 PTS/AVG 59/7.4 71/8.9 35/7.0 47/15.7 45/15 31/15.5 68/13.6 3356/10.5 |
| #20 KAR | | | | | SSEE '03 | 0 | GUARD | | | | HEIGH | T: 5-6 | | | | BIRTHDATE: 2/14/81 |
| | | | | | RUARY 2, 201 | | ETM A | DCT | ממ/ מח | TOT | АСТ | DE | ст | то | | DTS /AVC |
| SEASON 2010 2011 2012 Totals PLAYOFFS 2011 2012 Totals | G 34 33 4101 G 2 5 7 | M 854 832 1066 2752 M 37 175 212 | FGM-A 101-247 111-247 169-343 381-837 FGM-A 4-10 23-52 27-62 | PCT .409 .449 .455 PCT .400 .442 .435 | 3FGM-A 46-128 55-128 74-172 175-428 3FGM-A 4-7 13-30 17-37 | PCT .359 .430 .430 .409 PCT .571 .433 .459 | FTM-A 34-38 65-73 100-107 199-218 FTM-A 3-4 14-14 17-18 | PCT .895 .890 .935 .913 PCT .750 1.000 .944 | OR/DR 8/79 12/75 17/114 37/268 OR/DR 0/1 3/21 3/22 | TOT 87 87 131 305 TOT 1 24 25 | AST 118 96 136 350 AST 7 19 26 | PF 49 36 40 125 PF 4 10 14 | ST 14 23 27 64 ST 0 6 6 | TO 48 46 60 154 TO 3 9 12 | BLK 0 1 5 6 BLK 0 1 1 | PTS/AVG 282/8.3 342/10.4 512/15.1 1136/11.2 PTS/AVG 15/7.5 73/14.6 88/12.6 |

| #00 CLAI | RISSE | MACH | ANGUANA | OLD D | 9' NOINIMC | 7 | CENTER | | I | HEIGHT: | 6-5 | | | BIR | THDATE | : 10/4/73 |
|--|---|--|---|--|---|--|--|---|---|--|---|---|---|--|---|--|
| ACQUIRED |) ON 4 | /18/02 | FROM THE | CHARLOTTE | STING FOR T | HE MIRAC | LE'S FIRST R | OUND PICK | (7TH OVER | ALL) IN T | HE 200 | 2 DRAI | FT. | | | |
| SEASON 2002 Totals | G 29 29 | M 428 428 | FGM-A 61-114 61-114 | PCT .535 .535 | 3FGM-A 0-0 0-0 | PCT | FTM-A 16-25 16-25 | PCT .640 .640 | OR/DR 26/38 26/38 | TOT 64 64 | AST 17 17 | PF 61 61 | ST 12 12 | TO 33 33 | BLK 4 4 | PTS/AVG 138/4.8 138/4.8 |
| #24 MEG | AN M | AHONI | Y | KANSA | S STATE '0 | i | GUARD/F | ORWARD | H | HEIGHT: | 6-0 | | | BIR | THDATE | :2/13/83 |
| SELECTED | BY TH | E CONI | NECTICUT S | UN IN THE T | HIRD ROUND | (34TH OV | 'ERALL) OF TI | HE 2005 WI | NBA DRAFT. | | | | | | | |
| SEASON 2006 2007 Totals PLAYOFFS 2006 2007 Totals | G 31 18 49 G 4 2 6 | M 351 121 472 M 13 11 24 | FGM-A 26-85 7-28 33-113 FGM-A 0-4 3-4 3-8 | PCT .306 .250 .292 PCT .000 .750 .375 | 3FGM-A 7-29 1-6 8-35 3FGM-A 0-3 0-1 0-4 | PCT .241 .167 .228 PCT .000 .000 .000 | FTM-A 17-19 16-22 33-41 FTM-A 0-0 1-2 1-2 | PCT .895 .727 .804 PCT .500 .500 | OR/DR 15/51 7/71 22/58 OR/DR 0/2 2/1 2/3 | TOT 66 4 80 TOT 2 3 5 | AST 24 8 32 AST 0 0 0 | PF 38 18 56 PF 2 3 5 | ST 7 4 11 ST 0 1 1 | TO 25 11 36 TO 2 0 2 | BLK 1 2 BLK 0 0 0 | PTS/AVG 76/2.5 31/1.7 107/2.2 PTS/AVG 0/0.0 7/3.5 7/1.2 |
| #9 EVAN | THIA | MALTS | I | GREEC | E | | GUARD/F | ORWARD | ł | HEIGHT: | 5-11 | | | BIR | THDATE | : 12/30/78 |
| | | | NT ON JUN | | | | | | | | | | | | | |
| SEASON 2007 Totals PLAYOFFS 2007 Totals | G 26 26 G 3 3 | M 482 482 M 33 33 | FGM-A 53-140 53-140 FGM-A 0-6 0-6 | PCT .379 .379 PCT .000 .000 | 3FGM-A 32-77 32-77 3FGM-A 0-6 0-6 | PCT .416 .416 PCT .000 .000 | FTM-A 9-12 9-12 FTM-A 0-0 0-0 | PCT .750 .750 PCT | OR/DR 16/50 16/50 OR/ DR 0/4 0/4 | TOT 66 66 TOT 4 4 | AST 39 39 AST 1 | PF 39 39 PF 3 3 | ST 20 20 ST 1 1 | TO 26 26 TO 3 3 | BLK 2 2 BLK 3 3 | PTS/AVG 147/5.7 147/5.7 PTS/AVG 0/0.0 0/0.0 |
| #12 TIFFA | NY (I | NAIT) | MCCAIN | KENTU | CKY '00 | | GUARD | | H | HEIGHT: | 5-10 | | | BIR | THDATE | : 10/6/76 |
| ADDED TO |) THE (| ORLANI | DO MIRACL | E TRAINING | CAMP ROSTE | R ON MAY | 3,2000. | | | | | | | | | |
| SEASON 2000 2001 2002 Totals PLAYOFFS 2000 Totals | G 25 32 16 73 G 2 2 | M 214 442 51 707 M 11 11 | FGM-A 15-49 35-109 2-10 52-168 FGM-A 2-3 2-3 | PCT .306 .321 .200 .310 PCT .666 .666 | 3FGM-A 5-22 21-67 0-4 26-93 3FGM-A 2-3 2-3 | PCT .227 .313 .000 .280 PCT .666 .666 | FTM-A 16-18 6-9 3-4 25-31 FTM-A 0-0 0-0 | PCT .889 .667 .750 .806 PCT | OR/DR 2/9 7/31 1/2 10/42 OR/DR 0/1 0/1 | TOT 11 38 3 52 TOT 1 1 | AST 5 36 2 43 AST 1 1 | PF 18 52 9 79 PF 4 4 | ST 3 10 3 16 ST 0 0 | TO 9 34 3 46 TO 1 1 | BLK 1 8 0 9 BLK 0 0 | PTS/AVG 51/2.0 97/3.0 7/0.4 155/2.1 PTS/AVG 6/3.0 6/3.0 |
| #4 DANI | ELLE N | ICCRA | Y | KANSA | ls '10 | | GUARD/F | ORWARD | H | HEIGHT: | 5-11 | | | BIR | THDATE | : 10/8/87 |
| SELECTED | BY TH | E CONI | NECTICUT S | UN IN THE F | RST ROUND | (7TH OVE | RALL) OF THE | 2010 WNB | A DRAFT. | | | | | | | |
| SEASON 2011 2012 Totals PLAYOFFS 2011 2012 Totals | G 34 28 62 G 2 4 6 | M 513 389 902 M 30 19 49 | FGM-A 69-173 39-124 108-297 FGM-A 1-4 0-4 1-8 | PCT .399 .315 .364 PCT .250 .000 .125 | 3FGM-A 34-87 20-60 54-147 3FGM-A 0-0 0-3 0-3 | PCT .391 .333 .367 PCT .000 .000 | FTM-A 27-35 37-41 64-76 FTM-A 3-3 0-0 3-3 | PCT .771 .902 .842 PCT 1.000 | OR/DR 14/63 14/42 28/105 OR/DR 1/10 1/3 2/13 | TOT 77 56 133 TOT 11 4 15 | AST 42 33 75 AST 1 0 1 | PF 45 41 86 PF 4 6 10 | ST 16 17 33 ST 0 0 0 | TO 34 28 62 TO 2 4 6 | BLK 4 0 4 BLK 0 1 1 | PTS/AVG 199/5.9 135/4.8 334/5.4 PTS/AVG 5/2.5 0/0.0 5/0.8 |
| #10 CARI | L <mark>a mc</mark> | GHEE | | TENNE | SSEE '90 | | FORWAR | D | H | HEIGHT: | 6-2 | | | BIR | THDATE | : 3/6/68 |
| SELECTED | BY TH | E ORLA | NDO MIRA | CLE IN THE F | OURTH ROU | ND (44TH | OVERALL) OF | THE 1999 I | DRAFT. | | | | | | | |
| SEASON 1999 2000 2001 2002 Totals PLAYOFFS 2000 Totals | G 30 32 17 2 81 G 3 3 | M 234 408 71 4 717 M 37 37 | FGM-A 15-47 30-83 6-24 2-4 53-158 FGM-A 1-7 1-7 | PCT .319 .361 .250 .335 PCT .143 .143 | 3FGM-A 0-0 0-3 0-0 0-0 0-3 3FGM-A 0-0 0-0 | PCT .000 .000 PCT | FTM-A 15-18 27-39 2-4 1-1 45-62 FTM-A 3-3 3-3 | PCT .833 .692 .500 1.000 .726 PCT 1.000 1.000 | OR/DR 22/24 27/37 3/7 1/0 54/68 OR/DR 4/1 4/1 | TOT 46 64 10 1 121 TOT 5 5 | AST 8 23 0 0 31 AST 1 1 | PF 38 58 9 0 105 PF 3 3 | ST 8 21 1 0 30 ST 4 4 | TO 22 31 6 0 59 TO 3 3 | BLK 3 5 1 0 9 BLK 0 0 | PTS/AVG 45/1.5 87/2.7 14/0.8 5/2.5 151/1.9 PTS/AVG 5/1.7 5/1.7 |



ConnecticutSun.com

ConnecticutSun.com

SUN HISTORY



CONNECTICUT SUN ALL - TIME ROSTER

| #11 TAJ M | ICWIL | LIAMS | -FRANKLI | N | ST. EDWARD |)'S '93 | | FORW | ARD/CENTER | 2 | | HEI | GHT: (| 6-2 | | | BIRTHDATE: 10/20/70 |
|--|--|---|--|---|---|--|---|--|---|---|---|---|---|--|---|---|----------------------------|
| SELECTED | BY TH | E ORLA | NDO MIRA | CLE IN TH | E THIRD ROUND | (32ND 0) | VERALL) OF T | THE 1999 [| ORAFT. | | | | | | | | |
| SEASON 1999 2000 2001 2002 2003 2004 2005 2006 Totals PLAYOFFS 2000 2003 2004 2005 2006 Totals | G 32 32 13 34 34 34 34 34 32 243 G 3 4 8 8 5 28 | 1,098 1,059 383 983 1,133 1,083 992 | FGM-A 153-319 173-330 157-331 41-82 133-301 168-352 180-352 180-352 164-329 1,169-2,400 FGM-A 18-38 24-47 35-87 48-94 27-63 152-329 | PCT .480 .524 .474 .500 .442 .477 .495 .498 3.485 PCT .474 .511 .402 .511 .429 .462 | 3FGM-A 20-45 5-17 2-10 1-3 12-43 0-12 4-18 1-8 45-156 3FGM-A 0-2 1-5 1-2 1-3 0-3 3-15 | PCT .444 .294 .200 .333 .279 .000 .222 .125 .288 PCT .000 .200 .500 .333 .000 .200 | FTM-A 94-141 87-122 87-117 27-31 76-102 77-128 107-136 81-110 636-887 FTM-A 7-9 16-17 12-18 30-38 10-15 75-97 | PCT .667 .713 .744 .871 .745 .602 .787 .736 .717 PCT .778 .941 .667 .789 .667 .773 | OR/DR 81/158 90/154 114/129 21/42 78/149 83/161 78/170 104/202 649/1,165 OR/DR 6/17 9/21 19/40 22/53 16/31 72/162 | TOT 239 244 243 63 227 244 248 306 1,814 TOT 23 30 59 75 47 234 | AST 51 54 69 13 49 63 65 80 444 AST 5 5 15 13 11 49 | PF 96 86 74 40 103 96 80 76 651 PF 8 10 22 23 17 80 | ST 57 59 52 19 43 48 37 35 350 ST 2 6 12 9 2 31 | TO 80 83 80 22 54 73 59 78 529 TO 5 6 13 16 9 49 | BLK 38 31 50 14 33 45 25 31 267 BLK 3 2 6 11 4 26 | PTS/AVG 420/13.1 438/13.7 403/12.6 110/8.5 354/10.4 413/12.1 471/13.9 410/12.8 3,019/12.4 PTS/AVG 43/14.3 65/16.3 83/10.4 127/15.9 64/12.8 382/13.6 | |
| #21 RENE | | | | | CONNECTICU | | | GUAR | | TUE 110 | | | GHT: ! | | | | BIRTHDATE: 12/2/86 |
| SEASON 2010 2011 2012 Totals PLAYOFFS 2011 2012 Totals | G 34 34 34 102 | M 940 991 816 | FGM-A 158-394 154-385 116-333 428-1112 FGM-A 8-17 11-28 19-45 | PCT .401 .400 .348 .385 PCT .471 .393 .422 | MINNESOTA LYI 3FGM-A 66-189 61-159 47-129 174-477 3FGM-A 3-9 7-17 10-26 | PCT .349 .384 .364 .365 PCT .333 .412 .385 | FTM-A 71-83 126-152 117-138 314-373 FTM-A 7-8 5-6 12-14 | PCT .855 .829 .848 .842 PCT .875 .833 .857 | OR/DR 14/60 12/61 8/55 34/176 OR/DR 1/2 0/6 1/8 | TOT 74 73 63 210 TOT 3 6 9 | AST 138 64 89 291 AST 9 17 26 | PF 67 102 52 221 PF 6 3 9 | ST 47 49 35 131 ST 1 2 3 | TO 78 89 76 243 TO 7 7 14 | BLK 3 3 9 BLK 1 0 1 | PTS/AVG 453/13.3 495/14.6 396/11.6 1344/13.2 PTS/AVG 26/13.0 34/6.8 60/8.6 | |
| #30 JESS | ICA M | OORE | | | CONNECTICU | IT '05 | | FORW | ARD | | | HEIO | GHT: (| 5-3 | | | BIRTHDATE: 7/9/82 |
| | OFF OF | WAIVE | | 'HE INDIA | NA FEVER ON J | UNE 3, 20 | 11. | | | | | | | | | | |
| SEASON 2011 2012 Totals PLAYOFFS 2011 2012 Totals | G 29 8 37 G 2 1 3 | M 198 65 263 M 8 2 10 | FGM-A 17-40 3-11 20-51 FGM-A 1-11 0-0 1-11 | PCT .425 .273 .392 PCT .000 | 3FGM-A 0-0 0-0 3FGM-A 0-0 0-0 0-0 | PCT PCT | FTM-A 14-18 6-8 20-26 FTM-A 2-2 0-0 2-2 | PCT .778 .750 .769 PCT 1.000 | OR/DR 10/13 3/4 13/17 OR/DR 0/1 0/0 0/1 | TOT 23 7 30 TOT 1 0 1 | AST 5 2 7 AST 0 0 0 | PF 19 10 29 PF 1 1 2 | ST 5 5 ST 0 0 0 | TO 14 0 14 TO 1 0 1 | BLK 2 12 14 BLK 0 0 0 | PTS/AVG 48/1.7 12/1.5 60/1.6 PTS/AVG 4/2.0 0/0.0 4/1.3 | |
| #33 YOLA | NDA | MOOR | E | | MISSISSIPPI | '96 | | FORW | ARD/CENTER | 2 | | HEI | GHT: (| 6-0 | | | BIRTHDATE: 7/1/74 |
| SELECTED | BY TH | E ORLA | NDO MIRA | CLE WITH | THE SIXTH PICK | (IN THE 19 | 999 EXPANSI | ON DRAF | FROM THE H | OUSTON | I COMET | S. | | | | | |
| SEASON 1999 Totals | G 23 23 | M 114 114 | FGM-A 10-21 10-21 | PCT .476 .476 | 3FGM-A 0-1 0-1 | PCT .000 .000 | FTM-A 6-12 6-12 | PCT .500 .500 | or/dr 4/9 4/9 | tot 13 13 | AST 1 1 | PF 21 21 | ST 4 4 | TO 13 13 | BLK 0 0 | PTS/AVG 26/1.1 26/1.1 | |

| #52 DANIELLE PAGE | VIRGINIA TECH '06 | FORWARD | HEIGHT: 6-1 | BIRTHDATE: 8/16/84 |
|--|--|---|--|--|
| SIGNED A FREE AGENT CONTRA | ACT WITH THE CONNECTICUT SUN ON | MARCH 3, 2008. | | |
| SEASON G M FGM-1 2008 3 12 3-5 Totals 3 12 3-5 | PCT 3FGM-A PCT .600 .600 | FTM-A PCT OR/DR T 2/4 6 2/4 6 | j 3 2 | BLK PTS/AVG 6/2.0 6/2.0 |
| #3 WENDY PALMER | VIRGINIA '96 | FORWARD | HEIGHT: 6-2 | BIRTHDATE: 8/12/74 |
| ACQUIRED ON JULY 8, 2002 FR | OM THE DETROIT SHOCK IN EXCHAN | E FOR ELAINE POWELL. | | |
| SEASON G M FGM 2002 16 501 65-144 2003 32 433 58-144 2004 33 786 108-25 Totals 81 1,720 231-54 PLAYOFFS G M FGM 2003 4 64 13-22 2004 8 156 18-49 Totals 12 220 31-71 | .439 23-60 .383 .395 10-46 .217 3 .427 13-41 .317 8 .422 46-147 .313 | 27-39 .692 20/73 9 23-28 .821 29/77 10 68-85 .800 47/135 18 118-152 .776 96/285 3 | 13 21 46 22 23 06 16 62 11 35 82 30 77 23 40 181 67 185 56 98 10T AST PF ST TO 2 3 9 0 7 15 1 11 3 8 | BLK PTS/AVG 6 180/11.3 3 149/4.7 5 297/9.0 14 626/7.7 BLK PTS/AVG 0 29/7.3 3 44/5.5 3 73/6.1 |
| #31 ERIN PHILLIPS | AUSTRALIA | GUARD | HEIGHT: 5-7 | BIRTHDATE: 5/19/85 |
| SELECTED BY THE CONNECTICU | T SUN IN THE SECOND ROUND (21ST | OVERALL) OF THE 2005 WNBA DRAFT. | | |
| SEASON G M FGM-/ 2006 34 613 57-145 2007 Suspended Injury | .393 24-70 .343 | FTM-A PCT OR/DR T 44-50 .880 20/53 7 | | BLK PTS/AVG 2 182/5.4 |
| 2007 3uspended mjan 2008 8 66 13-28 2009 32 740 86-22 Totals 74 1439 156-33 PLAYOFFS G M FGM-1 2006 5 98 10-22 2008 3 36 3-11 Totals 8 134 13-33 | .464 6-12 .500 5 .382 34-116 .293 8 .392 64-198 .323 | 105-125 .840 59/134 19 | 03 66 52 43 43 93 149 97 76 87 10 T AST PF ST TO 7 10 4 6 5 0 0 1 | 1 41/5.1 3 258/8.1 6 481/7.1 BLK PTS/AVG 1 33/6.6 1 9/3.0 2 42/5.3 |
| #24 TARI PHILLIPS | CENTRAL FLORIDA '91 | FORWARD | HEIGHT: 6-1 | BIRTHDATE: 3/6/70 |
| SELECTED BY THE ORLANDO M | RACLE IN THE FIRST ROUND (8TH O | 'ERALL) OF THE 1999 DRAFT. | | |
| SEASON G M FGM-/ 1999 32 335 52-128 Totals 32 335 52-128 | .406 0-3 .000 | 26-54 .481 26/40 6 | 6 9 54 19 48 | BLK PTS/AVG 8 130/4.1 8 130/4.1 |
| #5 & #50 ELAINE POWELL | LSU '97 | GUARD | HEIGHT: 5-9 | BIRTHDATE: 8/9/75 |
| SELECTED BY THE ORLANDO M | RACLE IN THE FOURTH ROUND (50T | HOVERALL) OF THE 1999 DRAFT. | | |
| SEASON G M FGM-1 1999 18 256 17-33 2000 20 347 26-66 2001 32 1,055 119-29 2002 15 308 35-98 Totals 85 1,966 197-49 | .515 1-9 .111 .394 3-9 .333 6 .402 39-102 .382 .357 2-11 .181 | 12-22 .545 9/14 2 17-22 .773 17/33 5 80-106 .755 32/66 9 16-26 .615 7/25 3. | 33 32 22 9 19 10 42 21 12 30 18 98 64 49 79 2 30 31 20 30 | BLK PTS/AVG 4 47/2.6 1 72/3.6 7 357/11.2 4 88/5.9 16 564/6.6 |
| #2 BROOKE QUEENAN | BOSTON COLLEGE '06 | FORWARD | HEIGHT: 6-2 | BIRTHDATE: 4/10/84 |
| SIGNED BY THE SUN ON JULY 1 | 4, 2006. | | | |
| SEASON G M FGM-7 2006 4 10 0-1 Totals 4 10 0-1 | PCT 3FGM-A PCT .000 0-0 .000 0-0 | FTM-A PCT OR/DR T 2-2 1.000 0/0 0 2-2 1.000 0/0 0 | 0 0 0 1 | BLK PTS/AVG 0 2/0.5 0 2/0.5 |



ConnecticutSun.com

ConnecticutSun.com

SUN HISTORY

UFICUT. C 1

DIDTUDATE- 0/1C/04



CONNECTICUT SUN ALL - TIME ROSTER

| #52 KRIS | | | | | AN STATE '(| | | WARD | | | HEI | GHT: (| 5-4 | | | BIRTHDATE: 11/1/ | 78 |
|--|---|--|---|---|--|--|---|--|---|---|--|---|---|---|---|--|-----|
| | | | | | ONNECTICUT S | | | | 00/00 | | | | | - | DI V | | |
| SEASON 2007 Totals PLAYOFFS 2007 Totals | G 33 33 G 2 2 | M 522 522 M 38 38 | FGM-A 41-99 41-99 FGM-A 6-10 6-10 | PCT .414 .414 PCT .600 .600 | 3FGM-A 15-27 15-27 3FGM-A 0-2 0-2 | PCT .555 .555 PCT .000 .000 | FTM-A 17-21 17-21 FTM-A 0-0 0-0 | PCT .809 .809 PCT | OR/DR 35/56 35/56 OR/ DR 0/4 0/4 | TOT 91 91 TOT 4 4 | AST 29 29 AST 2 2 | PF 54 54 PF 5 5 | ST 11 11 ST 1 | TO 35 35 TO 0 0 | BLK 5 5 BLK 1 1 | PTS/AVG 114/3.5 114/3.5 PTS/AVG 12/6.0 12/6.0 | |
| #34 TAMI | KA R/ | AYMON | ID | UCONN | 1 '02 | | FOR | WARD | | | HEI | GHT: (| 5-2 | | | BIRTHDATE: 4/12, | /80 |
| SIGNED A | FREE A | GENT (| CONTRACT | WITH THE CO | ONNECTICUT | SUN ON MA | RCH 3, 200 | 8. | | | | | | | | | |
| SEASON 2008 Totals PLAYOFFS 2008 Totals | G 34 34 G 3 3 | M 374 374 M 28 28 | FGM-A 30-72 30-72 FGM-A 2-4 2-4 2-4 | PCT .417 .417 PCT .500 .500 | 3FGM-A 0-2 0-2 3FGM-A 0-0 0-0 | PCT .000 .000 PCT | FTM-A 24-41 24-41 FTM-A 0-0 0-0 | PCT .585 .585 PCT | OR/DR 48/51 48/51 OR/ DR 3/4 3/4 | TOT 99 99 TOT 7 7 | AST 13 13 AST 1 1 | PF 40 40 PF 2 2 | ST 10 10 ST 1 1 | TO 26 26 TO 1 1 | BLK 1 1 BLK 1 1 | PTS/AVG 84/2.5 84/2.5 PTS/AVG 4/1.3 4/1.3 | |
| #6 JANN(| | | | PURDL | | | | RD/FORW | | | HEI | GHT: 6 | j-1 | | | BIRTHDATE: 2/3/ | 75 |
| | | | | | ECOND ROUN | | | | | | | | | | | | |
| SEASON 2000 Totals PLAYOFFS 2000 Totals | G 21 21 G 3 3 | M 173 173 M 26 26 | FGM-A 13-37 13-37 FGM-A 0-5 0-5 | PCT3FGM-A .3513-10 .3513-10 PCT3FGM-A .000 .000 | .300 .300 | FTM-A 4-8 4-8 FTM-A .000 .000 | PCT .500 .500 PCT 2-2 2-2 | OR/DR 7/10 7/10 OR/ DR 1.000 1.000 | TOT 17 TOT 1/34 1/34 | AST 8 8 AST 1 1 | PF 16 16 PF 0 0 | ST 6 6 ST 1 1 | TO 19 19 TO 0 0 | BLK 0 0 BLK 1 1 | PTS/A 33/1.6 33/1.6 PTS/A 2/0.7 2/0.7 | | |
| #42 NYKI | ESHA | SALES | | UCONN | '9 8 | | GUA | RD/FORW | VARD | | HEI | GHT: 6 | 5-0 | | | BIRTHDATE: 5/10, | /76 |
| | | | | | PTEMBER 15, 1 | | | | | | | | | | | | |
| SEASON 1999 2000 2001 2002 2003 2004 2005 2006 2007 Totals PLAYOFFS 2000 2003 2004 2005 2006 2007 Totals | G 32 32 32 32 34 34 34 22 26 278 G 3 4 8 8 5 3 31 | 995 1,039 1,042 1,106 1,076 1,074 611 762 8,762 M 106 131 260 270 153 104 | FGM-A 153-397 170-383 166-379 155-376 194-468 210-482 109-254 123-314 1481-3539 FGM-A 15-31 17-40 44-102 37-101 6-38 13-31 132-343 | PCT .385 .444 .438 .412 .415 .432 .417 .429 .392 .418 PCT .484 .425 .4311 .366 .158 .419 .385 | 3FGM-A 36-109 47-119 43-137 37-115 44-114 41-129 49-116 32-80 23-71 352-990 3FGM-A 3-10 0-6 5-29 16-38 2-15 4-9 40-107 | PCT .330 .395 .314 .322 .386 .318 .422 .400 .324 .355 PCT .300 .000 .517 .421 .133 .444 .374 | FTM-A 95-118 43-62 58-74 84-106 116-144 56-77 81-108 36-50 72-82 641-821 FTM-A 0-2 13-18 15-22 25-31 11-14 7-10 71-97 | PCT .805 .694 .784 .792 .806 .727 .750 .720 .878 .780 PCT .000 .722 .682 .806 .786 .786 .780 .780 .780 .782 | OR/DR 44/91 43/96 57/115 36/84 27/118 33/102 36/88 21/61 33/72 330-827 OR/DR 1/8 1/12 12/31 10/22 10/20 1/14 35/107 | TOT 135 139 172 120 145 135 124 82 105 1,157 TOT 9 13 43 32 30 15 142 | AST 91 69 58 60 92 97 74 60 82 683 AST 4 9 11 19 17 6 66 | PF 97 91 109 97 107 98 96 43 59 798 PF 9 12 22 20 9 10 82 | ST 69 47 70 60 46 75 61 26 36 490 ST 3 5 25 16 7 1 57 | T0 69 67 72 71 73 76 64 29 57 8 7 20 16 5 7 63 | BLK 8 12 6 7 13 8 10 6 11 81 81 81 81 81 81 81 81 8 3 0 20 | PTS/AVG 437/13.7 430/13.4 433/13.5 431/13.5 548/16.1 517/15.2 532/15.6 286/13.0 341/13.1 3,955/14.3 PTS/AVG 33/11.0 47/11.8 115/14.4 25/5.0 37/12.3 375/12.1 | |
| #55 SHER | I SAM | | | VANDE | RBILT '96 | | GUA | RD/FORW | VARD | | HEI | GHT: 6 | j-1 | | | BIRTHDATE: 5/5/ | 74 |
| | | | | | ECOND ROUN | | | | | | | | - | | | | |
| SEASON 1999 Totals | G 32 32 | | FGM-A 134-345 134-345 | PCT .388 .388 | 3FGM-A 41-125 41-125 | PCT .328 .328 | FTM-A 55-80 55-80 | PCT .688 .688 | OR/DR 39/107 39/107 | tot 146 146 | AST 77 77 | PF 112 112 | ST 41 41 | TO 64 64 | BLK 9 9 | PTS/AVG 364/11.4 364/11.4 | |
| #34 CHAY | (SHE(| 60G | | NORTH | I CAROLINA | '12 | CEN | TER | | | HEI | GHT: (| 5-5 | | | BIRTHDATE: 2/22 | /90 |
| SELECTED | BY THI | E CONN | IECTICUT SI | JN IN THE SE | COND ROUNI | D (21ST OVE | RALL) OF T | HE 2012 W | NBA DRAFT. | | | | | | | | |
| SEASON 2012 Totals | G 3 3 | M 9 9 | FGM-A 1-3 1-3 | PCT .333 .333 | 3FGM-A 0-0 0-0 | PCT | FTM-A 1-2 1-2 | PCT .500 .500 | or/dr 1/1 1/1 | tot 2 2 | AST 0 0 | PF 3 3 | st 1 1 | TO 1 1 | BLK 0 0 | PTS/AVG 3/1.0 3/1.0 | |
| | | | | | | | | | | | | | | | | | |

| | JULY 24, 2000. | | | |
|---|---|--|---|---|
| SEASON G M FGM 2000 3 12 2-3 Totals 3 12 2-3 PLAYOFFS G M FGM 2000 1 1 0-0 Totals 1 1 0-0 | .667 0-1 .0 .667 0-1 .0 •A PCT 3FGM-A P4 0-0 | FTM-A PCT OR/DR 000 1-1 1.000 1/1 000 1-1 1.000 1/1 000 1-1 1.000 1/1 CT FTM-A PCT OR/DR 0-0 0/0 0-0 0/0 | TOT AST PF ST TO 2 1 2 2 2 2 1 2 2 2 TOT AST PF ST TO 0 0 0 0 0 0 0 0 0 0 | BLK PTS/AVG 0 5/1.7 0 5/1.7 BLK PTS/AVG 0 0/0 0 0/0 |
| #7 TORA SUBER | VIRGINIA '97 | GUARD | HEIGHT: 5-7 | BIRTHDATE: 11/23/74 |
| ADDED TO THE ORLANDO MI | RACLE ROSTER ON JUNE 1, 1999. | | | |
| SEASON G M FGM 1999 25 114 7-24 Totals 25 114 7-24 | | CT FTM-A PCT OR/DR 11 5-10 .500 4/9 11 5-10 .500 4/9 | TOTASTPFSTTO1391451013914510 | BLK PTS/AVG 0 20/0.8 0 20/0.8 |
| #14 LAURA SUMMERTON | AUSTRALIA | FORWARD/CENTER | HEIGHT: 6-2 | BIRTHDATE: 12/13/83 |
| ADDED TO THE CONNECTICUT | SUN ROSTER ON MARCH 24, 2005 | 5 | | |
| SEASON G M FGM 2005 11 43 3-9 2006 33 361 32-7 Totals 44 404 35-8 PLAYOFFS G M FGM 2005 2 2 0-0 2006 2 8 1-2 Totals 4 10 1-2 | .333 0-0 4 .432 3-15 .2 3 .422 3-15 .2 | 0-0 - 0/1 | TOT AST PF ST TO 10 3 11 2 4 36 19 38 3 20 46 22 49 5 24 TOT AST PF ST TO 0 0 0 0 1 11 0 0 0 0 11 0 0 0 0 | BLK PTS/AVG 0 10/0.9 2 83/2.5 2 93/2.1 BLK PTS/AVG 0 0/0.0 0 2/1.0 0 2/0.5 |
| #11 KETIA SWANIER | UCONN '08 | GUARD | HEIGHT: 5-7 | BIRTHDATE: 8/10/86 |
| SELECTED BY THE CONNECTION | UT SUN WITH THE SECOND PICK II | N THE FIRST ROUND (23RD OVERALL) OF T | HE 2008 DRAFT. | |
| SEASON G M FGM 2008 25 231 13-4' Totals 25 231 13-4' | .277 7-30 .2 | CT FTM-A PCT OR/DR 233 8-10 .800 5/24 277 9.10 .900 5/24 | TOT AST PF ST TO 29 26 17 14 20 | BLK PTS/AVG 1 41/1.6 |
| | .211 1-50 .2 | 233 8-10 .800 5/24 | 29 26 17 14 20 29 26 17 14 20 | 1 41/1.6 |
| #22 BARBARA TURNER | UCONN '06 | FORWARD | | |
| #22 BARBARA TURNER | | FORWARD | 29 26 17 14 20 | 1 41/1.6 |
| #22 BARBARA TURNER | UCONN '06 N EXCHANGE FOR MEGAN MAHONE 4 PCT 3FGM-A P4 32 .417 44-118 .3 .205 4-25 .11 31 .381 48-143 .3 -A PCT 3FGM-A P4 .227 4-14 .2 | FORWARD | 29 26 17 14 20 | 1 41/1.6 |
| #22 BARBARA TURNER ACQUIRED FROM HOUSTON II SEASON G M FGM 2008 34 663 80-1 2009 7 144 8-39 Totals 41 807 88-2 PLAYOFFS G M FGM 2008 3 57 5-22 | UCONN '06 N EXCHANGE FOR MEGAN MAHONE 4 PCT 3FGM-A P4 32 .417 44-118 .3 .205 4-25 .11 31 .381 48-143 .3 -A PCT 3FGM-A P4 .227 4-14 .2 | FORWARD EY ON MARCH 6, 2008. CT FTM-A PCT OR/DR 373 69-89 .775 23/85 60 8-10 .800 4/11 336 77-99 .778 27/96 CT FTM-A PCT OR/DR 286 2-2 1.000 3/7 | 29 26 17 14 20 HEIGHT: 6-0 TOT AST PF ST TO 108 52 62 12 40 15 14 12 5 4 123 66 74 17 40 TOT AST PF ST TO 10 1 6 0 3 | 1 41/1.6 BIRTHDATE: 6/8/84 BLK PTS/AVG 14 273/8.0 0 28/4.0 18 301/7.6 BLK PTS/AVG 1 16/5.3 |
| #22 BARBARA TURNER ACQUIRED FROM HOUSTON II SEASON G M FGM 2008 34 663 80-1 2009 7 144 8-39 Totals 41 807 88-2 PLAYOFFS G M FGM 2008 3 57 5-22 Totals 3 57 5-22 | UCONN '06 N EXCHANGE FOR MEGAN MAHONE -A PCT 3FGM-A P4 32 .417 44-118 .3 .205 4-25 .11 31 .381 48-143 .3 -A PCT 3FGM-A P4 .227 4-14 .2 .227 4-14 .2 | FORWARD EY ON MARCH 6, 2008. CT FTM-A PCT OR/DR 573 69-89 .775 23/85 60 8-10 .800 4/11 336 77-99 .778 27/96 CT FTM-A PCT OR/DR 286 2-2 1.000 3/7 286 2-2 1.000 3/7 FORWARD FORWARD FORWARD | 29 26 17 14 20 HEIGHT: 6-0 TOT AST PF ST TO 108 52 62 12 40 15 14 12 5 4 123 66 74 17 40 TOT AST PF ST TO 10 1 6 0 3 10 1 6 0 3 | 1 41/1.6 BIRTHDATE: 6/8/84 BLK PTS/AVG 14 273/8.0 0 28/4.0 18 301/7.6 BLK PTS/AVG 1 16/5.3 1 16/5.3 |

GUARD

MISSISSIPPI STATE '96

2013 MEDIA GUIDE | 52

ConnecticutSun.com

ConnecticutSun.com

#5 LACHARLOTTE SMITH

SUN HISTORY

HEIGHT: 5-7

BIRTHDATE: 2/6/74



CONNECTICUT SUN ALL - TIME ROSTER

FORWARD

FTM-A

20-28

5-7

26-36

13-20

64-91

FTM-A

3-4

4-6

7-10

FLORIDA STATE '01

3FGM-A PCT

.162

.280

.286

423

.297

.167

.400

.313

6-37

14-50

20-70

22-52

62-209

vPCT 3FGM-A PCT

5-16

.438 1-6

.417 4-10

SELECTED BY THE Orlando Miracle in the second round (26th overall) of the 2001 Draft.

PCT

.328

.326

.387

.398

.429

FGM-A

41-125

31-95

55-142

35-88

132 2,513 162-450 .360

7-16

12-28

FGM-A

21 BROOKE WYCKOFF

G M

32 648

32 514

34 755

G M

8 109 5-12

4 89

IR

12 198

IR 34 596

SEASON

2001

2002

2003

2004

2005

Totals

2003

2004

2005

TOTALS

PLAYOFFS

| #13 LIND | SAY V | VHALE | N | MINNE | SOTA '04 | | GUA | RD | | | HEIO | GHT: 5 | -8 | | | BIRTH | IDATE: 5/9/82 |
|--|--|---|--|--|---|--|---|--|--|--|--|---|---|--|---|--|---------------|
| SELECTED | BY TH | E CONN | IECTICUT SI | JN IN THE FI | RST ROUND (| 4TH OVERA | ILL) OF THE | 2004 DRA | FT. | | | | | | | | |
| SEASON 2004 2005 2006 2007 2008 2009 Totals PLAYOFFS 2004 2005 2006 2007 2008 Totals | G 31 34 33 34 197 G 8 7 5 3 3 26 | 857 | FGM-A 83-183 135-290 88-226 156-333 141-306 141-328 744-1666 FGM-A 19-57 19-56 14-43 12-30 94-251 | PCT .454 .466 .389 .468 .461 .430 .447 PCT .462 .333 .339 .326 .400 .375 | 3FGM-A 20-57 16-46 8-62 18-86 27-80 22-83 111-414 3FGM-A 4-11 3-15 7-21 3-13 3-12 20-72 | PCT .351 .348 .129 .209 .338 .265 .268 PCT .364 .200 .333 .231 .250 .278 | FTM-A 89-122 125-156 112-124 124-158 126-157 115-129 691-846 FTM-A 43-53 37-48 18-25 9-10 13-15 120-151 | PCT .730 .801 .903 .785 .803 .891 .817 PCT .811 .771 .720 .900 .867 .795 | OR/DR 21/69 29/99 17/105 33/129 33/141 40/116 173/659 OR/DR 5/13 6/18 3/16 2/19 3/11 19/77 | TOT 90 128 122 162 174 156 832 TOT 18 24 19 21 14 96 | AST 148 172 153 169 166 156 964 AST 41 23 11 15 12 102 | PF 72 90 56 85 87 477 PF 23 11 11 8 7 60 | ST 39 42 34 73 45 43 276 ST 11 6 4 1 4 26 | TO 94 89 79 75 58 63 458 TO 17 20 18 11 7 73 | BLK 0 2 7 1 5 13 BLK 3 1 1 0 0 5 | PTS/AVG 275/8.9 411/12.1 296/9.0 454/13.4 435/14.0 419/12.3 2290/11.6 PTS/AVG 107/13.4 78/9.8 63/12.6 40/13.3 40/13.3 328/12.6 | |
| #20 TAN | WHIT | E | | MISSIS | SIPPI STATE | | GUA | RD | | | HEIO | GHT: 5 | -7 | | | BIRTH | DATE: 9/27/82 |
| | Y THE | | | ENT ON JUN | | | | | | | | | | | | | |
| SEASON 2009 2010 2011 2012 Totals PLAYOFFS 2011 2012 Totals | G 30 34 34 31 129 G 2 5 7 | M 659 857 467 496 2758 M 43 91 134 | FGM-A 97-247 121-288 68-192 57-143 343-870 FGM-A 2-2 8-24 10-26 | PCT .393 .420 .354 .399 .394 PCT 1.000 .333 .385 | 3FGM-A 49-130 49-134 23-82 27-67 148-413 3FGM-A 2-2 3-12 5-14 | PCT .377 .366 .280 .403 .358 PCT 1.000 .250 .357 | FTM-A 42-50 52-65 42-50 15-18 151-183 FTM-A 2-2 6-6 8-8 | PCT .840 .800 .840 .833 .825 PCT 1.000 1.000 1.000 | OR/DR 21/61 8/83 17/80 9/41 55/279 OR/DR 0/5 3/7 3/12 | TOT 82 91 97 50 320 TOT 5 10 15 | AST 66 79 66 35 246 AST 6 3 9 | PF 73 92 65 49 279 PF 7 8 15 | ST 35 54 40 31 160 ST 3 4 7 | TO 37 53 42 36 168 TO 4 5 9 | BLK 9 4 6 6 25 BLK 0 0 0 | PTS/AVG 285/9.5 343/10.1 201/5.9 156/5.0 985/6.6 PTS/AVG 8/4.0 25/5.0 33/4.5 | |
| #00 TAM | IKA V | VHITMO | ORE | MEMPH | IIS STATE '9 | 9 | FOR | WARD | | | HEIG | iHT: 6 | -2 | | | BIRTH | DATE: 6/5/77 |
| SIGNED A | FREE | AGENT | CONTRACT | WITH THE CO | ONNECTICUT S | SUN ON MA | RCH 3, 200 | 8. | | | | | | | | | |
| SEASON 2008 2009 Totals PLAYOFFS 2008 Totals | G 34 24 58 G 3 3 | M 911 376 1287 M 87 87 | FGM-A 160-392 37-127 197-519 FGM-A 12-32 12-32 | PCT .408 .291 .378 PCT .375 .375 | 3FGM-A 34-108 7-23 41-131 3FGM-A 0-7 0-7 | PCT .315 .304 .313 PCT .000 .000 | FTM-A 75-96 24-33 99-129 FTM-A 6-9 6-9 6-9 | PCT .781 .727 .767 PCT .667 .667 | OR/DR 40/121 21/31 61/152 OR/DR 6/8 6/8 | TOT 161 52 313 TOT 14 14 | AST 47 25 72 AST 6 6 | PF 95 34 129 PF 5 5 | ST 20 9 29 ST 4 4 | TO 68 20 88 TO 8 8 8 | BLK 13 3 16 BLK 0 0 | PTS/AVG 429/12.6 105/4.4 534/9.2 PTS/AVG 30/10.0 30/10.0 | |
| #43 LE'C | OE WI | LLING | HAM | AUBUR | N '04 | | FOR | WARD/CE | NTER | | HEIG | iHT: 6 | -0 | | | BIRTH | DATE: 2/10/81 |
| | | | | | APRIL 25, 20 | | | | | | | | | | | | |
| SEASON 2004 2005 2006 2007 Totals PLAYOFFS 2004 2005 2006 2007 Totals | G 23 18 29 28 98 G 8 3 3 3 17 | M 175 91 211 320 797 M 60 10 11 41 122 | FGM-A 24-38 7-17 25-53 20-52 76-160 FGM-A 7-18 0-2 2-5 6-8 15-29 | PCT .632 .412 .472 .385 .475 PCT .389 .000 .400 .750 .517 | 3FGM-A 0-1 0-0 6-10 0-4 6-15 3FGM-A 0-0 0-0 1-1 1-1 2-2 | PCT .000 .000 .400 PCT 1.000 1.000 1.000 | FTM-A 20-26 10-20 7-13 18-25 55-84 FTM-A 3-4 2-2 0-0 3-3 8-9 | PCT .769 .500 .538 .720 .654 PCT .750 1.000 - .888 | OR/DR 22/21 10/7 20/35 27-50 79/113 OR/ DR 8/11 0/1 3/1 5/5 16/18 | TOT 43 17 55 77 192 TOT 19 1 4 10 34 | AST 7 3 17 11 38 AST 1 0 0 2 3 | PF 16 23 44 99 PF 4 0 0 5 9 | ST 8 2 5 8 23 57 0 0 0 0 0 0 | TO 12 14 15 19 60 TO 3 1 1 3 8 | BLK 2 0 6 8 BLK 1 1 1 1 4 | PTS/AVG 68/3.0 24/1.3 63/2.2 58/2/1 213/2.2 PTS/AVG 17/2.1 2/0.7 5/1.7 16/5.3 40/2.3 | |

2013 MEDIA GUIDE | 54

ConnecticutSun.com

ConnecticutSun.com

SUN HISTORY

BIRTHDATE: 3/30/80

HEIGHT: 6-1

| PCT | OR/DR | TOT | AST | PF | ST | TO | BLK | PTS/AVG |
|------------|---------------|------------|------------|-----------|-----------|-----------|------------|----------------|
| .714 | 48/74 | 122 | 37 | 91 | 26 | 50 | 15 | 108/3.4 |
| .714 | 28/62 | 90 | 32 | 71 | 19 | 30 | 18 | 81/2.5 |
| .722 | 48/98 | 146 | 35 | 109 | 33 | 39 | 19 | 156/4.6 |
| .650 | 25/70 | 95 | 35 | 82 | 13 | 28 | 9 | 105/3.1 |
| .703 | 149/304 | 453 | 139 | 353 | 91 | 147 | 61 | 450/3.4 |
| PCT | OR/ DR | TOT | AST | PF | ST | TO | BLK | PTS/AVG |
| .750 | 3/9 | 12 | 5 | 11 | 2 | 2 | 1 | 18/4.5 |
| .667 | 3/12 | 15 | 3 | 13 | 1 | 5 | 2 | 18/2.3 |
| .700 | 6/21 | 27 | 8 | 24 | 3 | 7 | 3 | 36/3.0 |



ALL-TIME COLLEGE/COUNTRY ROSTER

ALL PLAYERS WHO HAVE PLAYED IN A REGULAR SEASON GAME FOR THE CONNECTICUT SUN/MIRACLE.

GEORGIA (2)

Kiesha Brown

Cori Chambers

GEORGIA TECH

Evanthia Maltsi

ILLINOIS STATE

Kristi Cirone

KANSAS (2)

Jaclyn Johnson

Danielle McCray

Megan Mahoney

KANSAS STATE

Kisha Ford

GREECE

ARKANSAS Lauren Ervin AUBURN Le'Coe Willingham AUSTRALIA (2) Erin Phillips Laura Summerton **BOSTON COLLEGE** Brooke Queenan

BRAZIL (2)

Cintia dos Santos Erika de Souza **BRIGHAM YOUNG**

Ambrosia Anderson **CENTRAL FLORIDA**

Tari Phillips

CONNECTICUT (11) Svetlana Abrosimova Tina Charles Kalana Greene Asjha Jones Rebecca Lobo Renee Montgomery Jessica Moore Tamika Raymond Nykesha Sales Ketia Swanier Barbara Turner **CZECH REPUBLIC**

Romana Hamzova

DEPAUL Tawona Alhaleem DUKE

Chante Black Mistie Mims

DUQUESNE

Candace Futrell FLORIDA STATE

Brooke Wyckoff

GEORGE MASON Jennifer Derevjanik

KENTUCKY Tiffany (Wait) McCain

LATVIA Anete Jekabsone-Zogota

LSU (3) Cornelia Gayden Allison Hightower

Elaine Powell MARTINIQUE Sandrine Gruda

MARYLAND Jessie Hicks

MEMPHIS Tamika Whitmore

MERCER Andrea Congreaves

MICHIGAN STATE

Kristen Rasmussen MIDDLE TENNESSEE

Amber Holt MINNESOTA

Lindsay Whalen

MISSISSIPPI Yolanda Moore

MISSISSIPPI STATE (2) LaCharlotte Smith

Tan White

Courtney Coleman Adrienne Johnson OLD DOMINION Clarisse Machanguana PENN STATE Jessica Brungo POLAND Margo Dydek PURDUE (2) Katie Douglas Jannon Roland

NEBRASKA (2)

Kelsey Griffin

Danielle Page

NORTH CAROLINA

Jessica Breland

Chay Shegog

OHIO STATE (2)

RUTGERS Davalyn Cunningham

ST. EDWARD'S Taj McWilliams-Franklin

ST. JOSEPH'S Debbie Black

SOUTH CAROLINA Shannon Johnson

TEMPLE

Kara Lawson Carla McGhee

TEXAS

Jamie Carey

VANDERBILT Sheri Sam

VIRGINIA (3)

Wendy Palmer-Daniel Tora Suber

DeMya Walker

VIRGINIA TECH Kerri Gardin

WISCONSIN

Jolene Anderson

Clarisse Machanguana. ...00... .2002 Tamika Whitmore ...00..... ...2008-2009 ...2008-2009 Amber Holt. ...1....2..... ..2006 Brooke Queenan. ...1999 Andrea Congreaves ...2002-2004 Wendy Palmer-Daniel Kiesha Brown ..2009 4 ..2011-Present Danielle McCrav 4 5 ..1999 Kisha Ford. 5 ..2010-Present Kelsey Griffin ..2001-2002 Elaine Powell. ..2000 LaCharlotte Smith Jannon Roland ..2000 6 ..2008-2010 Sandrine Gruda Jessie Hicks. ...2003 7 Tora Suber 7 ...1999 Mistie Mims. 8 ..2012-Present Evanthia Maltsi Q ..2007 ..2005-2008 Jamie Carey. ...10... ...2009-2010 Anete Jekabsone-Zogota. ..10.. ...1999-2002 Carla McGhee. ...10... ...11.... ...1999-2006 Taj McWilliams-Franklin ..2008 Ketia Swanier ...12.... ..2005-2007 Margo Dydek. ...12..... ..2004 Candace Futrell ...12... ..2000-2002 Tiffany (Wait) McCain Lindsay Whalen ...13..... ...2004-2009 ...1999-2003 Shannon Johnson ..14..... ...2005-2006 Laura Summerton. ...14.... ...2010-Present Tan White Courtney Coleman ...15.... ..2003 Romana Hamzova ..15.. .2000 ..2004-Present Asjha Jones ...15.... .20... ...2010-Present Kara Lawson ...2009 Tan White. ...20.... ..2007-2008 Kamesha Hairston ...21....

Number Years

..2010-Present

..2001-2005

...21....

...21.....

Player



ConnecticutSun.com

ConnecticutSun.com

Renee Montgomery

Brooke Wyckoff.

Kamesha Hairston TENNESSEE (2)

SUN BY THE NUMBERS

| KS | |
|----|--|
| | |
| | |

SUN HISTORY

| Player | Number | Years |
|---------------------|--------|--------------|
| Jessica Brungo | | 2004-2006 |
| Jessie Hicks | | 2000-2002 |
| Barbara Turner | 22 | 2008-2009 |
| DeMya Walker | | 2010-Present |
| Cori Chambers | 23 | 2007 |
| Allison Hightower | 23 | 2010-Present |
| Debbie Black | 24 | 2003-2004 |
| Cornelia Gayden | 24 | 2000 |
| Megan Mahoney | 24 | 2006 |
| Tari Phillips | 24 | 1999 |
| Svetlana Abrosimova | 25 | 2008 |
| Kristi Cirone | 25 | 2009 |
| Cintia dos Santos | | 2000-2002 |
| Jessica Moore | | 2011-2012 |
| Tina Charles | | 2010-Present |
| Adrienne Johnson | | 1999-2003 |
| Erin Phillips | | 2006-2009 |
| Katie Douglas | | 2001-2007 |
| Kalana Greene | | 2011-Present |
| Ambrosia Anderson | | 2006 |
| Jolene Anderson | 33 | 2008 |
| Chante Black | | 2009 |
| Jaclyn Johnson | | 2001 |
| Yolanda Moore | | 1999 |
| Jen Derevjanik | | |
| Megan Mahoney | | 2007 |
| Chay Shegog | | 2012 |
| Tamika Raymond | | 2008 |
| Erika de Souza | | |
| Kerri Gardin | 41 | 2008-2010 |
| Nykesha Sales | | 1999-2007 |
| Le'Coe Willingham | | |
| Tawona Alhaleem | | 2001 |
| Lauren Ervin | | 2009 |
| Davalyn Cunningham | | |
| Rebecca Lobo | 50 | 2003 |
| Elaine Powell | | 1999-2000 |
| Jessica Breland | 51 | 2011 |
| Danielle Page | 52 | 2008 |
| Kristen Rasmussen | | |
| Sheri Sam | | |
| | | |



ALL-TIME COACHING RECORDS



IKE THIBAULT (2003-2012) 206-134 .606 20-18* .526 *Playoff Record DEE BROWN (2002) 16-16 .500 CAROLYN PECK (1999-2001) 44-52 .458 1-2 .333



ALL-TIME ASSISTANT COACHES

SCOTT HAWK (2003-Present) BERNADETTE MATTOX (2003-Present) VALERIE STILL (2002)

VONN READ (2002) MICHAEL PECK (2001) **CHARLENE THOMAS-SWINSON (1999-01) RICK STUKES (1999-00)**

Coach Mike Thibault

CONNECTICUT SUN ALL-TIME AWARDS AND RECOGNITIONS

WNBA MVP Tina Charles ALL-WNBA FIRST TEAM Tina Charles ALL-WNBA DEFENSIVE SECOND TEAM TIna Charles WNBA SIXTH WOMAN Renee Montgomery KIM PERROT SPORTSMANSHIP AWARD Kara Lawson DAWN STALEY COMMUNITY LEADERSHIP AWARD TIna Charles PFAK PFRFORMER Tina Charles PLAYER OF THE WEEK

Tina Charles – June 18tt Tina Charles – July 9th Tina Charles – July 16th Tina Charles – September 17th PLAYER OF THE Tina Charles – June Tina Charles – July

EASTERN CONFERENCE ALL-STARS Tina Charles Renee Montgomery ALL-WNBA FIRST TEAM Tina Charles WNBA ALL DEFENSIVE SECOND TEAM Tina Charles PEAK PERFORMER Tina Charles PLAYER OF THE WEEK Tina Charles – June 20th Tina Charles – July 5th Tina Charles – August 8th Tina Charles – September 6th

- 201

USA BASKETBALL ALL-STARS Tina Charles Renee Montgomery **ROOKIE OF THE MONTH** Tina Charles - May Tina Charles - June Tina Charles - July Tina Charles - August **ROOKIE OF THE YEAR** Tina Charles ALL-WNBA SECOND TEAM ina Charles ALL-ROOKIE TEAM ina Charles, Kelsey Griffin PLAYER OF THE WEEK Tina Charles – June 21st

2009 EASTERN CONFERENCE ALL-STARS Asiha Jones PLAYER OF THE WEEK Asjha Jones – July 27th Sandrine Gruda – August 24th

2008 ALL-WNBA FIRST TEAM Lindsay Whalen

ALL-WNBA SECOND TEAM Asiha Jones **ALL-ROOKIE TEAM** Amber Holt PEAK PERFORMER Lindsay Whalen **COACH OF THE YEAR**

Mike Thibault

PLAYER OF THE WEEK Lindsav Whalen – May 26th Asjha Jones – June 30th Lindsav Whalen – July 14th Asjha Jones – July 28th

EASTERN CONFERENCE ALL-STARS Katie Douglas, Asiha Jones PLAYER OF THE WEEK Asjha Jones – June 6th Lindsay Whalen – July 23rd Katie Douglas – July 30th ALL-WNBA SECOND TEAM Katie Douglas ALL-DEFENSIVE FIRST TEAM Katie Douglas ALL-DEFENSIVE SECOND TEAM Margo Dydek

EASTERN CONFERENCE ALL-STARS Katie Douglas Nykesha Sales Margo Dydek Lindsay Whalen Taj McWilliams-Franklin ALL-STAR GAME MVP Katie Douglas PLAYER OF THE WEEK Taj McWilliams-Franklin – July 24th Tai McWilliams-Franklin – August 7th OACH OF THE YEAR Mike Thibault ALL-WNBA FIRST TEAM Katie Douglas ALL-WNBA SECOND TEAM Taj McWilliams-Franklin **ALL-DEFENSIVE FIRST TEAM** Katie Douglas ALL-DEFENSIVE SECOND TEAM Margo Dydek

2005

EASTERN CONFERENCE ALL-STARS Taj McWilliams-Franklin Nykesha Sales I AYFR OF THF WFF Taj McWilliams-Franklin – June 13th Lindsay Whalen – June 27th Katie Douglas – August 15th Taj McWilliams-Franklin **ALL-DEFENSIVE FIRST TEAM** Katie Douglas ALL-DEFENSIVE SECOND TEAM Taj McWilliams-Franklin KIM PERROT SPORTSMANSHIP AWARD Tai McWilliams-Franklin FF-SEASON COMMUNITY ASSIST AWARD Lindsay Whalen



ConnecticutSun.com

ConnecticutSun.com

ALL-TIME COACHING RECORDS

SUN HISTORY

VNRA ALL-STAR Tai McWilliams-Franklin Nykesha Sales Lindsay Whalen PLAYER OF THE WEEK Nykesha Sales – June 27th ALL-WNBA SECOND TEAM Nykesha Sales MOST IMPROVED PLAYER Wendy Palmer-Daniel OFF-SEASON COMMUNITY ASSIST AWARD Nykesha Sales

2003

EASTERN CONFERENCE ALL-STARS Shannon Johnson Nykesha Sales OFF-SEASON COMMUNITY ASSIST AWARD Nykesha Sales

EASTERN CONFERENCE ALL-STARS Shannon Johnson Nykesha Sales PLAYER OF THE WEEK Shannon Johnson – June 9th Nykesha Sales – June 23rd ALL-WNBA SECOND TEAM Shannon Johnson

2001

EASTERN CONFERENCE ALL-STARS Tai McWilliams-Franklin Nykesha Sales OMETOWN HERO AWARD Adrienne Johnson

2000

ERN CONFERENCE ALL-STARS Taj McWilliams-Franklin Shannon Johnson Nykesha Sales ALL-WNBA SECOND TEAM Shannon Johnson

EASTERN CONFERENCE ALL-STARS Tai McWilliams-Franklin Shannon Johnson Nykesha Sales ALL-WNBA SECOND TEAM Shannon Johnson



ALL-TIME DRAFT PICKS

ALL-TIME DRAFT PICKS

| | | 1999 EX | (PANSION DRAFT |
|-------|-------------------|-------------------------|----------------------------|
| ROUND | PICK | PLAYER | COUNTRY/TEAM/SCHOOL |
| 1 | 2 | Andrea Congreaves | Charlotte Sting |
| 2 | 4 | Kisha Ford | New York Liberty |
| 3 | 6 | Yolanda Moore | Houston Comets |
| 4 | 8 | Adrienne Johnson | Cleveland Rockers |
| | | 1999 | WNBA DRAFT |
| ROUND | PICK | PLAYER | COUNTRY/TEAM/SCHOOL |
| 1 | 8 | Tari Phillips | Colorado Xplosion (ABL) |
| 2 | 20 | Sheri Sam | San Jose Lasers (ABL) |
| 3 | 32 | Taj McWilliams-Franklin | Philadelphia Rage (ABL) |
| 4 | 44 | Carla McGhee | Atlanta Glory (ABL) |
| 4 | 50 | Elaine Powell | Portland Power (ABL) |
| | | 2000 |) WNBA DRAFT |
| ROUND | PICK | PLAYER | COUNTRY/TEAM/SCHOOL |
| 1 | 4 | Cintia dos Santos | Brazil |
| 2 | 20 | Jannon Roland | New England Blizzard (ABL) |
| 3 | 36 | Shawnetta Stewart | Rutgers |
| 4 | 52 | Romana Hamzova | Czech Republic |
| | | 2001 | WNBA DRAFT |
| ROUND | PICK | PLAYER | COUNTRY/TEAM/SCHOOL |
| 1 | 10 | Katie Douglas | Purdue |
| 2 | 26 | Brooke Wyckoff | Florida State |
| 3 | 42 | Jaclyn Johnson | Kansas |
| 4 | 58 | Anne Thorius | Denmark |
| | | 2002 | WNBA DRAFT |
| ROUND | PICK | PLAYER | COUNTRY/TEAM/SCHOOL |
| 2 | 23 | Davalyn Cunningham | Rutgers |
| 3 | 39 | Saundra Jackson | Mississippi |
| 4 | 55 | Tomeka Brown | Ohio State |
| | | 2003 D | ISPERSAL DRAFT |
| ROUND | PICK | PLAYER | COUNTRY/TEAM/SCHOOL |
| 1 | 6 | Debbie Black | Miami Sol |
| | | 2003 | WNBA DRAFT |
| ROUND | <mark>РІСК</mark> | PLAYER | COUNTRY/TEAM/SCHOOL |
| 2 | 13 | Courtney Coleman | Ohio State |
| 3 | 34 | Lindsey Wilson | Iowa State |
| | | 2004 | WNBA DRAFT |
| ROUND | PICK | PLAYER | COUNTRY/TEAM/SCHOOL |
| 1 | 4 | Lindsay Whalen | Minnesota |
| 2 | 16 | Jessica Brungo | Penn State |
| 2 | 24 | Ugo Oha | George Washington |
| 3 | 29 | Candace Futrell | Duquesne |

| | | | 2005 WNBA DRAFT |
|------------|------------|--------------------------------------|--------------------------------------|
| ROUND 1 | PICK 8 | PLAYER Katie Feenstra | COUNTRY/TEAM/ Liberty |
| 2 | 21 | Erin Phillips | Australia |
| 3 | 34 | Megan Mahoney | Kansas State |
| | | | 2006 WNBA DRAFT |
| ROUND | PICK | PLAYER | COUNTRY/TEAM/ |
| 23 | 28 42 | Debbie Merrill | Ohio State Auburn |
| 2 | 42 | Marita Payne | |
| | | | 2007 WNBA DRAFT |
| ROUND 1 | PICK 12 | PLAYER Kamesha Hairston | COUNTRY/TEAM/ Temple |
| 1 | 13 | Sandrine Gruda | France |
| 23 | 26 | Cori Chambers | Georgia |
| 3 | 39 | Kiera Hardy | Nebraska |
| | | | 2008 WNBA DRAFT |
| ROUND | PICK | PLAYER | COUNTRY/TEAM/ |
| 1 | 9 12 | Amber Holt Ketia Swanier | Middle Tennesse University of Cor |
| 23 | 23 | Jolene Anderson | University of Wi |
| 3 | 37 | Lauren Ervin | University of Arl |
| | | | 2009 WNBA DRAFT |
| ROUND | PICK | PLAYER | COUNTRY/TEAM/ |
| 1 | 10 17 | Chante Black Lyndra Littles | Duke Virginia |
| 2 3 | 36 | Alba Torrens | Spain |
| | | | 2010 WNBA DRAFT |
| ROUND | PICK | PLAYER | COUNTRY/TEAM/ |
| 1 | 1 | Tina Charles | University of Cor |
| 1 | 7 15 | Danielle McCray Allison Hightower | University of Kar Louisiana State |
| 2 3 | 27 | Johannah Leedham | Franklin Pierce C |
| | | | 2011 WNBA DRAFT |
| ROUND | PICK | PLAYER | COUNTRY/TEAM/ |
| 23 | 16 | Sydney Colson | Texas A&M |
| 3 | 28 | Adrienne Johnson | Louisiana Tech |
| | | | 2012 WNBA DRAFT |
| ROUND | PICK | PLAYER | COUNTRY/TEAM/ |
| 1 2 | 9 21 | Astan Dabo Chay Shegog | Mali North Carolina |
| L | 21 | chay shegog | |
| DOUND | DICK | | 2013 WNBA DRAFT |
| ROUND 1 | PICK 11 | PLAYER Kelly Faris | COUNTRY/TEAM/ University of Cor |
| 23 | 23 | Anna Prins | Iowa State |
| 3 | 35 | Andrea Smith | South Florida |



ConnecticutSun.com

AM/SCHOOL

AM/SCHOOL

AM/SCHOOL

AM/SCHOOL essee State University f Connecticut Wisconsin Arkansas

AM/SCHOOL

M/SCHOOL f Connecticut Kansas ate University ce College

AM/SCHOOL

AM/SCHOOL

M/SCHOOL Connecticut



ALL-TIME TRADES







Kelsev Griffin



APRIL 8, 2010: Connecticut Sun acquires Kelsey Griffin from the Minnesota Lynx in exchange for its first round pick in the 2011 WNBA Draft and Tulsa's second round pick in 2011, received in a trade the previous day.

APRIL 7. 2010: The Connecticut Sun trades guard/forward Amber Holt and center Chante Black to the Tulsa Shock for the Shock's first round selection (7th overall) in the 2010 WNBA Draft and Tulsa's second round selection in the 2011 WNBA Draft. Danielle McCrav is selected with the Shock's first round selection.

Danielle McCrav JANUARY 12, 2010: The Connecticut Sun trades All-Star point guard Lindsay Whalen and the second overall pick in the 2010 WNBA Draft to the Minnesota Lynx in exchange for Renee

Montgomery and the No. 1 pick in 2010.

MARCH 14, 2008: The Connecticut Sun trades forward Kristen Rasmussen to the Minnesota Lynx for forward Tamika Raymond, as well as the option to trade second round picks in the 2009 WNBA Draft.

MARCH 6, 2008: Connecticut Sun trades guard Megan Mahoney to the Houston Comets for guard/forward Barbara Turner.

FEBRUARY 19, 2008: The Connecticut Sun trades veteran guard Katie Douglas to the Indiana Fever for forward Tamika Whitmore, the rights to guard Jessica Foley and the Fever's first round selection (12th overall) in the 2008 WNBA Draft.







Tamika Whitmore







Erika de Souza

Margo Dydek

FEBRUARY 21, 2007: The Connecticut Sun trades five-time All-Star Taj McWilliams-Franklin to the Los Angeles Sparks in exchange for Erika de Souza and the Sparks' first pick (12th overall) in the 2007 WNBA Draft.

APRIL 16, 2005: The Connecticut Sun acquires Margo Dydek from the San Antonio Silver Stars in exchange for Katie Feenstra and the Connecticut Sun's first round pick in round pick in the 2003 WNBA Draft. the 2006 Draft.

MARCH 25, 2004: The Connecticut Sun acquires former UCONN star Asiha Jones from the Washington Mystics for the eighth pick in the 2004 Draft in a three-way trade that also involves the Phoenix Mercury.

JANUARY 28, 2004: The Connecticut Sun trades four-time WNBA All-Star point guard Shannon Johnson along with their second and third round picks (21 and 34, respectively) in the 2004 WNBA Draft to San Antonio for the Silver Stars' 4th, 16th and 29th picks. The Connecticut Sun uses the 4th pick to select point guard Lindsay Whalen.







ConnecticutSun.com

ConnecticutSun.com

FEBRUARY 14, 2003: The Connecticut Sun acquires Rebecca Lobo from the Houston Comets for the Connecticut Sun's second

JULY 8, 2002: The Orlando Miracle acquires Wendy Palmer from the Detroit Shock for Elaine Powell.

ALL-TIME TRADES

SUN HISTORY





Lindsay Whalen

JANUARY 6, 2004: The Connecticut Sun trades the eighth pick in the WNBA Dispersal Draft to the Houston Comets for the second round pick (24th overall) in the collegiate draft.

APRIL 18, 2002: The Orlando Miracle acquires Clarisse Machanguana from the Charlotte Sting for the Miracle's first round pick (7th overall) in the 2002 WNBA Draft.





CONNECTICUT SUN 2012

CONNECTICUT SUN 2012

2012 TEAM PHOTO



2012 REGULAR SEASON STATISTICS

| | | | - FIELD GO | ALS – | -3-POIN | T FG – | - FREE THR | ows – | - REBO |)UNDS – | | | | | | | |
|-------------|-------|------|------------|-------|---------|--------|------------|-------|--------|---------|------|-----|-------|-----|-----|-----|-----------|
| PLAYER | GP-S | MIN | FGM-A | FG% | FGM-A | FG% | FTM-A | FT% | OFF | DEF | TOT | AST | PF-DQ | STL | TO | BLK | PTS/AVG |
| Charles | 33-33 | 1096 | 250-501 | .499 | 1-5 | .200 | 93-116 | .802 | 123 | 222 | 345 | 57 | 64-0 | 17 | 74 | 47 | 594/18.0 |
| Lawson | 34-34 | 1066 | 169-343 | .493 | 74-172 | .430 | 100-107 | .935 | 17 | 114 | 131 | 136 | 40-0 | 27 | 60 | 5 | 512/15.1 |
| Jones | 20-19 | 558 | 102-229 | .445 | 4-12 | .333 | 35-39 | .897 | 49 | 92 | 141 | 39 | 61-1 | 19 | 51 | 11 | 243/12.2 |
| Montgomery | 34-0 | 816 | 116-333 | .348 | 47-129 | .364 | 117-138 | .848 | 8 | 55 | 63 | 89 | 52-0 | 35 | 76 | 3 | 396/11.6 |
| Mims | 32-10 | 598 | 99-187 | .529 | 0-1 | .000 | 57-80 | .713 | 59 | 84 | 143 | 33 | 59-0 | 24 | 40 | 13 | 255/8.0 |
| Hightower | 34-29 | 827 | 90-256 | .352 | 18-76 | .237 | 32-35 | .914 | 21 | 58 | 79 | 84 | 79-0 | 43 | 47 | 5 | 230/6.8 |
| White | 31-0 | 496 | 57-143 | .399 | 27-67 | .403 | 15-18 | .833 | 9 | 41 | 50 | 35 | 49-0 | 31 | 36 | 6 | 156/5.0 |
| McCray | 28-8 | 389 | 39-124 | .315 | 20-60 | .333 | 37-41 | .902 | 14 | 42 | 56 | 33 | 41-0 | 17 | 28 | 0 | 135/4.8 |
| Greene | 34-31 | 605 | 53-121 | .438 | 5-22 | .227 | 32-46 | .696 | 18 | 45 | 63 | 57 | 45-0 | 39 | 27 | 7 | 143/4.2 |
| Griffin | 316 | 375 | 34-99 | .343 | 3-15 | .200 | 24-34 | .706 | 29 | 61 | 90 | 15 | 37-0 | 18 | 27 | 10 | 95/3.1 |
| Moore (TOT) | 16 0 | 108 | 9-20 | .450 | 0-0 | | 9-12 | .750 | 8 | 9 | 17 | 2 | 18-0 | 0 | 9 | 0 | 27/1.7 |
| Moore (CT) | 80 | 65 | 3-11 | .273 | 0-0 | | 6-8 | .750 | 3 | 4 | 7 | 2 | 10-0 | 0 | 3 | 0 | 12/1.5 |
| Shegog | 30 | 9 | 1-3 | .333 | 0-0 | | 1-2 | .500 | 1 | 1 | 2 | 0 | 3 -0 | 1 | 1 | 0 | 3/1.0 |
| SUN | 34 - | 6900 | 1013-2350 | .431 | 199-559 | | 549-664 | .827 | 351 | 819 | 1170 | 580 | 540-1 | 271 | 493 | 107 | 2774/81.6 |
| OPPONENTS | 34 - | 6900 | 1008-2344 | .430 | 211-617 | .342 | 404-542 | .745 | 348 | 853 | 1201 | 593 | 635-2 | 283 | 545 | 110 | 2631/77.4 |

| | | | | | | | | | | | | | | | | - 0 | AREER | HIGHS- | | |
|------------------|-----|--------|--------|-----|---------|---|-----|-------|----------------|--------|--------|------|------|-----|-----|--------|--------|--------|--------|-----|
| | | - SING | GLE GA | MEI | IIGHS - | | | | - AVE | RAGE P | ER GAM | E- | | | (| C=SET, | T=TIED | THIS S | EASON) | |
| PLAYER | MIN | REB | AST | ST | TO | В | PTS | MIN | REB AST | STL | TO | BLK | PTS | FG | FGA | FIF | AT | REB | AST | PTS |
| Charles | 41 | 22 | 4 | 3 | 8 | 4 | 30 | 33.2 | 10.5 1.7 | 0.52 | 2.2 | 1.42 | 18.0 | 13T | 26C | 9 | 11 | 23 | 7 | 31 |
| Lawson | 37 | 10 | 9 | 3 | 6 | 1 | 30 | 31.4 | 3.9 4.0 | 0.79 | 1.8 | 0.15 | 15.1 | 9T | 17T | 9 | 9 | 11 | 9T | 30C |
| Jones | 36 | 12 | 5 | 2 | 6 | 2 | 22 | 27.9 | 7.1 2.0 | 0.95 | 2.6 | 0.55 | 12.2 | 13 | 24 | 9 | 13 | 12T | 7 | 31 |
| Montgomery | 31 | 6 | 7 | 5 | 5 | 1 | 25 | 24.0 | 1.9 2.6 | 1.03 | 2.2 | 0.09 | 11.6 | 13 | 29 | 11 | 12 | 7 | 10 | 33 |
| Mims | 35 | 11 | 4 | 5 | 3 | 2 | 19 | 18.7 | 4.5 1.0 | 0.75 | 1.3 | 0.41 | 8.0 | 8 | 15C | 7C | 8C | 12 | 5 | 19C |
| Hightower | 38 | 6 | 8 | 4 | 4 | 2 | 20 | 24.3 | 2.3 2.5 | 1.26 | 1.4 | 0.15 | 6.8 | 7C | 15C | 7C | 7C | 6C | 8C | 20C |
| White | 25 | 4 | 3 | 4 | 5 | 2 | 12 | 16.0 | 1.6 1.1 | 1.00 | 1.2 | 0.19 | 5.0 | 10 | 19 | 11 | 13 | 10 | 7 | 26 |
| McCray | 28 | 6 | 3 | 3 | 4 | 0 | 15 | 13.9 | 2.0 1.2 | 0.61 | 1.0 | 0.00 | 4.8 | 7 | 11C | 6C | 7C | 7 | 4 | 22 |
| Greene | 28 | 5 | 5 | 3 | 3 | 2 | 14 | 17.8 | 1.9 1.7 | 1.15 | 0.8 | 0.21 | 4.2 | 7 | 11 | 4T | 6 | 9 | 6 | 17 |
| Griffin | 34 | 10 | 3 | 2 | 4 | 4 | 13 | 12.1 | 2.9 0.5 | 0.58 | 0.9 | 0.32 | 3.1 | 5C | 12C | 8 | 9 | 11 | 4 | 14 |
| Moore (TOT) | 16 | 3 | 1 | 0 | 2 | 0 | 7 | 6.8 | 1.1 0.1 | 0.00 | 0.6 | 0.00 | 1.7 | 6 | 11 | 7 | 8 | 9 | 3 | 19 |
| Moore (CT) | 14 | 2 | 1 | 0 | 1 | 0 | 4 | 8.1 | 0.9 0.3 | 0.00 | 0.4 | 0.00 | 1.5 | | | | | | | |
| Shegog | 5 | 1 | 0 | 1 | 1 | 0 | 3 | 3.0 | 0.7 0.0 | 0.33 | 0.3 | 0.00 | 1.0 | 1C | 3C | 10 | 20 | 1C | 00 | 3C |
| SUN | 225 | 48 | 25 | 14 | 25 | 8 | 100 | 202.9 | 34.4 17.1 | 7.97 | 14.5 | 3.15 | 81.6 | 39 | 96 | 35 | 47 | 53 | 30 | 110 |
| OPPONENTS | 225 | 47 | 23 | 16 | 26 | 7 | 95 | 202.9 | 35.3 17.4 | 8.32 | 16.0 | 3.24 | 77.4 | 43 | 96 | 33 | 44 | 51 | 30 | 111 |

| DATE | OPPONENT | TEAM/OPP | HOME | ROAD |
|--------|--------------|--------------|------|------|
| May 19 | @New York | W 78- 73 | 0-0 | 1-0 |
| May 25 | SAN ANTONIO | W 83- 79 | 2-0 | 1-0 |
| Jun 1 | MINNESOTA | L 72- 85 | 2-1 | 1-0 |
| Jun 3 | Washington | W 94- 86 | 3-1 | 1-0 |
| Jun 8 | @Indiana | W 89- 81 | 3-1 | 2-0 |
| Jun 10 | ATLANTA | W 92- 73 | 4-1 | 2-0 |
| Jun 13 | Los Angeles | L 81- 87 | 4-2 | 2-0 |
| Jun 15 | New York | W 97- 55 | 5-2 | 2-0 |
| Jun 17 | @Atlanta | W 75- 73 | 5-2 | 3-0 |
| Jun 19 | INDIANA | W 88- 85(OT) | 6-2 | 3-0 |
| Jun 21 | @Indiana | L 61- 95 | 6-2 | 3-1 |
| Jun 29 | @Washington | W 77- 64 | 6-2 | 4-1 |
| Jul 1 | SEATTLE | L 83- 89(0T) | 6-3 | 4-1 |
| Jul 6 | @Tulsa | W 86- 75 | 6-3 | 5-1 |
| Jul 7 | @Minnesota | W 86- 80 | 6-3 | 6-1 |
| Jul 10 | @Washington | W 77- 70 | 6-3 | 7-1 |
| Jul 11 | WASHINGTON | W 85- 73 | 7-3 | 7-1 |
| Jul 13 | @Chicago | W 80- 78(OT) | 7-3 | 8-1 |
| Aug 16 | @New York | L 66- 79 | 7-3 | 8-2 |
| Aug 18 | NEW YORK | W 85- 74 | 8-3 | 8-2 |
| Aug 21 | TULSA | W 82- 80(0T) | 9-3 | 8-2 |
| Aug 26 | CHICAGO | L 70- 82 | 9-4 | 8-2 |
| Aug 28 | @Chicago | W 83- 72 | 9-4 | 9-2 |
| Aug 30 | @San Antonio | W 84- 73 | 9-4 | 10-2 |

1 80- 87

W 77- 70

L 82- 91

W 82- 77

W100-78

W 60-58

W 73- 67

W 92-72

L 82- 93

9-4 9-4

9-5

10-5

10-5

10-5

10-5

11-5 12-5

@Atlanta

PHOFNIX

CHICAGO

@Phoenix

@Seattle

INDIANA

ATLANTA

@Los Angeles

@Washington

10-3

11-3

11-3

11-3

12-3

12-4

13-4

13-4

13-4

TEAM NOTES:

Sep 2

Sep 4

Sep 7

Sep 9

Sep 12

Sep 14

Sep 16 Sep 19 Sep 23

• Tina Charles become the first player in franchise history to be named WNBA MVP.

• Tina Charles became the fastest player in WNBA history to 1,100 rebounds.

• Kara Lawson set a franchise record with 74 made three-pointers.



ConnecticutSun.com

CONNECTICUT SUN 2012 GAME-BY-GAME STATISTICS

| | HIGH | HIGH | HIGH | OPPONENT | |
|--------------|-------------------------|-------------------------|--------------------------|------------------------|-----------------|
| TOTAL | SCORING | REBOUNDS | ASSISTS | SCORING | ATT. |
| 2-0 | Charles-25 | Charles-11 | Montgomery-6 | Pondexter-18 | 7.118 |
| 3-0 | Montgomery-23 | Charles-8 | Jones-5 | Adams-21 | 6,115 |
| | | | Hightower-5 | | |
| 3-1 | Charles-20 | Charles-12 | Lawson-4 | Augustus-23 | 7,249 |
| 4-1 | Charles-30 | Charles-9 | Greene-4 | Langhorne-25 | 7,065 |
| | | Charles-4 Lawson-4 | | | |
| 5-1 | Lawson-18 | Charles-14 | Charles-3 | Catchings-31 | 6.041 |
| 51 | Lawson io | McCray-3 | chunes 5 | cutchings 51 | 0,041 |
| | | Montgomery-3 | | | |
| 6-1 | Charles-22 | Charles-11 | Hightower-5 | McCoughtry-23 | 6,526 |
| 6-2 | Charles-19 | Charles-13 | Lawson-4 | Parker-33 | 6,058 |
| 7-2 | Charles-20 | Charles-8 | Greene-5 | Carson-14 | 6,522 |
| 8-2 | Jones-8 Charles-23 | Charles-22 | Lawson-4 | Price-20 | 4.323 |
| 8-2 9-2 | Lawson-22 | Charles-22 Charles-8 | Greene-3 | Douglas-23 | 4,525 6.503 |
| 5-2 | LdwSUII-22 | Jones-8 | Lawson-3 | Douglas-20 | 0,505 |
| 9-3 | Mims-11 | Charles-8 | Lawson-2 | January-20 | 6.326 |
| 10-3 | Jones-20 | Jones-11 | Hightower-4 | Currie-21 | 6,975 |
| 10-4 | Lawson-22 | Charles-14 | Hightower-4 | Little-27 | 9,201 |
| 11-4 | Charles-24 | Charles-10 | Lawson-6 | Latta-24 | 4,318 |
| 12-4 | Jones-10 Lawson-22 | Charles-15 | Hightower-5 | Moore-19 | 10.882 |
| 12-4 | Lawson-17 | Charles-8 | Greene-4 | Langhorne-15 | 12,569 |
| P CI | Lawson | Charles-4 | dicelle 4 | Lunghome is | 12,505 |
| 14-4 | Jones-22 | Jones-9 | Montgomery-6 | Langhorne-19 | 7,804 |
| 15-4 | Charles-25 | Charles-13 | Montgomery-4 | Vandersloot-22 | 5,988 |
| 15-5 | Montgomery-16 | Charles-12 | Lawson-4 | Pondexter-24 | 5,865 |
| 16-5 | Charles-23 | Charles-9 | Lawson-5 Pondexter-17 | Carson-17 | 8,232 |
| 17-5 | Lawson-19 | Mims-11 | Lawson-4 | T. Johnson-14 | 6,745 |
| 11 5 | Lawson is | Montgomery-4 | Lacy-14 | 1. 301113011 14 | 0,145 |
| 17-6 | Hightower-17 | Charles-8 | Lawson-6 | Prince-15 | 8,390 |
| 18-6 | Charles-24 | Charles-14 | Lawson-6 | Vandersloot-17 | 2,884 |
| 19-6 | Charles-20 | Charles-10 | Hightower-8 | Adams-22 | 5,023 |
| 19-7 | Griffin-10 Lawson-16 | Charles-11 | Lawson-5 | McCoughtry-24 | 5.020 |
| 20-7 | Charles-20 | Charles-13 | Lawson-4 | Langhorne-23 | 5,980 |
| 207 | chuncs 20 | Mims-4 | Lanson | Lunghome 25 | 5,500 |
| 20-8 | Montgomery-25 | Mims-9 | Lawson-4 | Bonner-35 | 8,379 |
| 21-8 | Charles-24 | Charles-6 | Lawson-9 | Cash-21 | 6,658 |
| 22.0 | Lawson-6 | Minus 0 | 1 | D | 5 421 |
| 22-8 22-9 | Lawson-30 Charles-21 | Mims-9 Charles-13 | Lawson-7 Lawson-4 | Bonner-24 Parker-23 | 5,421 10,503 |
| 22-9 | CIIdH62-21 | Montgomerv-4 | LaW5011-4 | raikei-25 | 10,505 |
| 23-9 | Lawson-13 | Mims-11 | Tied with-2 | Stricklen-12 | 7.748 |
| 24-9 | Lawson-23 | Charles-12 | Lawson-6 | Douglas-19 | 5,811 |
| 25-9 | Lawson-21 | Charles-9 | Montgomery-7 | Harding-16 | 9,143 |
| | | | | | |
| | | | | | |



CONNECTICUT SUN 2012

CONNECTICUT SUN 2012

2012 CONNECTICUT SUN STARTING LINEUPS

| GUARD | GUARD | FORWARD | FORWARD | CENTER | RECORD |
|--------|-----------|-----------|---------|---------|--------|
| Lawson | McCray | Greene | Jones | Charles | 4-1 |
| Lawson | McCray | Hightower | Jones | Charles | 2-1 |
| Lawson | Hightower | Greene | Jones | Charles | 9-2 |
| Lawson | Hightower | Greene | Mims | Charles | 6-3 |
| Lawson | Hightower | Greene | Griffin | Charles | 3-2 |
| Lawson | Hightower | Greene | Griffin | Mims | 1-0 |

CONNECTICUT SUN MISCELLANEOUS STATISTICS

| | RECORD | HOME | ROAD | OT | |
|---------|--------|------|------|-----|--|
| OVERALL | 25-9 | 12-5 | 13-4 | 3-1 | |
| EASTERN | 18-4 | 10-1 | 8-3 | 2-0 | |
| WESTERN | 7-5 | 2-4 | 5-1 | 1-1 | |

TEAM WINNING & LOSING STREAKS

| | OVERALL | HOME | ROAD |
|-------|-------------------------|-------------------------|------------------------|
| | Win - 3 | Win - 3 | Loss- 1 |
| Long: | Win - 5 | Win - 3 | Win - 5 |
| - | Loss- 1 | Loss- 2 | Loss- 1 |
| Last: | Win -09/23 vs ATL 92-72 | Win -09/23 vs ATL 92-72 | Win -09/16 @ SET 60-58 |
| | Loss-09/14 @ LA 82-93 | Loss-09/07 vs PH0 82-91 | Loss-09/14 @ LA 82-93 |

| | WON | | LOS | T | | OFFEN | E | | | VS OF | P | | | | HOM | IE ATTE | NDA | NCE | | | | | |
|----------|--------------------------------------|----|------|------------|----|------------|----|----|------------|---------------|--------------------------|----------------|----|-----|----------|---------|-----|------------|----|----|----------|----|-----|
| May | 3 | | 0 | | | 70+24 | -7 | | | .500+ | 8-5 | | | | 17 G | ames | | | | | | | |
| June | 7 | | 3 | | | 70< 1- | 2 | | | .500< | 500< 16- 4 123,519 Total | | | | | | | | | | | | |
| July | 5 | | 1 | | | DEFENS | Ε | | | 7,266 Average | | | | | | | | | | | | | |
| Aug. | 4 | | 2 | | | 70+ 21- | .9 | | | 9,201 High | | | | | | | | | | | | | |
| Sep. | 6 | | 3 | | | 70< 4-1 | 0 | | | | | | | | | | | | | | | | |
| | 1 | | 3 | | 5 | | - | | 9 | | 11 | | 13 | | 15 | | 17 | | 19 | | ~ | | |
| MARGINS | | 2 | | 4 | | 6 | 7 | 8 | 9 | 10 | | 12 | 13 | 14 | 15 | 16 | 1/ | 18 | 19 | 20 | 21 | 22 | 23 |
| Won By: | | 4 | 1 | 1 | 2 | 2 | 2 | 2 | | 4 | 1 | 1 | | | | | | 1 | 1 | | 1 | | |
| Lost By: | | | | | 2 | 1 | | 1 | | | 1 | 2 | | | | | | | | | | | 1 |
| | 24 | 25 | 26 | 27 | 28 | 29 | 30 | 31 | 32 | 33 | 34 | 35 | 36 | 37 | 38 | 39 | 40 | 41 | 42 | 43 | 44 | 45 | 46+ |
| Won By: | | | | | | | | | | | | | | | | | 1 | | | | | | |
| Lost By | | | | | | | | | | 1 | | | | | | | | | | | | | |
| AT STAR | T 0E- | | 0.00 | RALL | | HOM | | | ROAD | | | FG% | | OVE | RALL | | | HOME | | | RO | AD | |
| AI SIAK | | | | | | | | | | | | | | | | | | | | | | | |
| | 2 nd - Ahead: -Behind: | | | 6-3 D C | | 9-2 3-3 | | | 7-1 5-3 | | | -44% | | | -9 | | | 3-5 5-0 | | | 9- 3- | | |
| | -Benna: - Tied: | | | 3-6 I-0 | | o-0 | | | o-o 1-0 | | | 5-49% 0-54% | | | -0 -0 | | | | | |)- - | | |
| | - Tieu. 3 rd - Ahead: | | | 1-0 8-3 | | 10-3 | | | 1-U 8-0 | | | 0-54% 5-59% | | | -0 -0 | | | 3-0 0-0 | | | -1 0- | | |
| | -Behind: | | | o-s 7-5 | | 2-2 | | | 0-0 5-3 | | | +60% | | | -0 -0 | | | 1-0 | | | 0- | | |
| | - Tied: | | | 0-1 | | 0-0 | | | 0-1 | | | TUU /0 | | 1. | -0 | | | 1-0 | | | 0- | 0 | |
| | 4 th - Ahead: | | | 21-1 | | 11-1 | | | 10-0 | | | | | | | | | | | | | | |
| | -Behind: | | | 1-6 | | 1-3 | | | 3-3 | | | | | | | | | | | | | | |
| | - Tied: | | |)-2 | | 0-1 | | | 0-1 | | | | | | | | | | | | | | |
| | iicu. | | | | | 01 | | | | | | | | | | | | | | | | | |

| 2012 | ~ | | | | |
|------|----|----|---|----|----|
| 2012 | GA | MĿ | Н | GH | 12 |

| ZUIZ GAI | | 115 | | | |
|----------------------------|-------------------------------------|--|---|--|--|
| PLAYER Tina Charles | minutes 41 Aug. 21 | FIELD GOALS 13T JUN. 3 | FREE THROWS 7 SEP. 7 | OFFENSIVE REBOUNDS 8 (2) JUL. 1 | DEFENSIVE Rebounds 16 Jun. 17 |
| KALANA Greene | vs Tulsa 28 JUL. 1 vs Sea. | vs Wash 5 (3) SEP. 23 vs Atl. | 4T SEP. 12 at Phoe. | vs Sea. 3T SEP. 12 at Phoe. | at Atl. 5 SEP. 2 at Atl. |
| KELSEY Griffin | 34 AUG. 30 at S.A. | 5C AUG. 30 at S.A. | 4 (2) SEP. 9 vs Chi. | 4 (3) SEP. 9 vs Chi. | 6 AUG. 30 at S.A. |
| ALLISON Hightower | 38C AUG. 21 vs Tulsa | 7C AUG. 26 vs Chi. | 7C jUN. 15 vs N.Y. | 2T(6) SEP. 19 vs Ind. | 5C(2) AUG. 28 at Chi. |
| ASJHA Jones | 36 JUN. 29 at Wash. | 10 JUL. 11 vs Wash | 4 (4) JUL. 7 . at Minn. | 7C JUL. 1 vs Sea. | 9T(2) JUL. 7 at Minn. |
| KARA Lawson | 37 (3) SEP. 16 at Sea. | 9T(2) SEP. 12 at Phoe. | 8 (2) JUN. 19 vs Ind. | 4T MAY. 19 at N.Y. | 9C JUL. 7 at Minn. |
| DANIELLE MCCRAY | 28C SEP. 7 vs Phoe. | 5 SEP. 2 at Atl. | 6C MAY. 19 at N.Y. | 4C SEP. 4 at Wash. | 5 (2) SEP. 9 vs Chi. |
| MISTIE MIMS | 35C JUL. 13 at Chi. | 6 (4) SEP. 12 at Phoe. | 7C JUL. 13 at Chi. | 6 AUG. 21 vs Tulsa | 6 (2) SEP. 16 at Sea. |
| RENEE Montgomery | 31 JUL. 13 at Chi. | 8 (2) SEP. 7 vs Phoe. | 7 (3) AUG. 28 at Chi. | 1 (8) AUG. 30 at S.A. | 5 JUN. 10 vs Atl. |
| JESSICA Moore AtiCt. | 16 JUL. 8 at L.A. | 2 (3) AUG. 28 at Chi. | 3 (2) AUG. 30 at S.A. | 2 (2) JUL. 8 at L.A. | 2 JUN. 15 vs L.A. |
| JESSICA Moore Ct. | 14 SEP. 12 at Phoe. | 2 AUG. 28 at Chi. | 3 AUG. 30 at S.A. | 1 (3) SEP. 12 at Phoe. | 1 (4) SEP. 12 at Phoe. |
| CHAY Shegog | 5C JUN. 15 vs N.Y. | 1C JUN. 15 vs N.Y. | 1C JUN. 15 vs N.Y. | 1C JUN. 15 vs N.Y. | 1C MAY. 20 vs N.Y. |
| TAN White | 25 SEP. 23 vs Atl. | 4 (6) SEP. 14 at L.A. | 4 JUN. 21 at Ind. | 1 (9) SEP. 19 vs Ind. | 4 JUN. 17 at Atl. |
| SUN High Games | 225 (4) AUG. 21 vs Tulsa | 37 JUN. 10 vs Atl. | 26 (2) JUN. 3 vs Wash. | 19 JUN. 1 vs Minn. | 36 JUL. 7 at Minn. |
| SUN Low Games | 200 (30) SEP. 23 vs Atl. | 20 JUN. 21 at Ind. | 4 AUG. 16 at N.Y. | 3 JUL. 10 at Wash. | 15 JUN. 1 vs Minn. |
| OPPONENTS High Games | 225 (4) AUG. 21 vs Tulsa | 36 JUN. 21 at Ind. | 21 SEP. 12 at Phoe. | 18 JUN. 10 vs Atl. | 36 JUN. 13 vs L.A. |
| OPPONENTS Low Games | 200 (30) SEP. 23 vs Atl. | 23 JUN. 15 vs N.Y. | 4 (2) SEP. 16 at Sea. | 4 JUN. 17 at Atl. | 16 SEP. 19 vs Ind. |

"C" indicates a new career-high, "T" a tied career-high. Numbers in parenthese indicate the number of games in which a player or team has reached a given total (if more than once).



ConnecticutSun.com

ConnecticutSun.com

| TOTAL REBOUNDS 22 JUN. 17 at Atl. | ASSISTS 4 (2) JUL. 10 at Wash. | STEALS 3 SEP. 16 at Sea. | TO 8T JUN. 17 at Atl. | BLOCKED SHOTS 4 (4) AUG. 30 at S.A. | POINTS 30 JUN. 3 vs Wash. |
|---|--|--|---------------------------------------|---|---|
| 5 (2) | 5 | 3 (6) | 3 (2) | 2 | 14 |
| SEP. 2 | JUN. 15 | SEP. 23 | SEP. 19 | SEP. 14 | SEP. 12 |
| at Atl. | vs N.Y. | vs Atl. | vs Ind. | at L.A. | at Phoe. |
| 10 | 3 | 2 (2) | 4 | 4C | 13 |
| AUG. 30 | AUG. 21 | SEP. 7 | AUG. 28 | SEP. 4 | AUG. 30 |
| at S.A. | vs Tulsa | vs Phoe. | at Chi. | at Wash. | at S.A. |
| 6C(2) | 8C | 4C | 4C(2) | 2C | 20C |
| AUG. 28 | AUG. 30 | JUL. 6 | JUL. 11 | AUG. 30 | AUG. 18 |
| at Chi. | at S.A. | at Tulsa | vs Wash. | at S.A. | vs N.Y. |
| 12T | 5 | 2 (6) | 6 | 2 (3) | 22 |
| JUN. 8 | MAY. 25 | JUL. 11 | JUN. 1 | JUN. 19 | JUL. 11 |
| at Ind. | vs S.A. | vs Wash. | vs Minn. | vs Ind. | vs Wash. |
| 10 | 9T | 3T | 6C | 1 (5) | 30C |
| JUL. 7 | SEP. 9 | JUL. 11 | AUG. 28 | SEP. 12 | SEP. 12 |
| at Minn. | vs Chi. | vs Wash. | at Chi. | at Phoe. | at Phoe. |
| 6 (3) SEP. 4 at Wash. | 3 (2) JUN. 8 at Ind. | 3C SEP. 14 at L.A. | 4T(2) SEP. 12 at Phoe. | 0 | 15 SEP. 2 at Atl. |
| 11 (2) | 4 | 5C | 3 (6) | 2T(3) | 19C |
| SEP. 16 | SEP. 4 | SEP. 23 | SEP. 19 | SEP. 4 | JUL. 13 |
| at Sea. | at Wash. | vs Atl. | vs Ind. | at Wash. | at Chi. |
| 6 | 7 | 5T | 5 (2) | 1T(3) | 25 |
| JUN. 10 | SEP. 23 | JUN. 8 | JUN. 10 | SEP. 16 | SEP. 7 |
| vs Atl. | vs Atl. | at Ind. | vs Atl. | at Sea. | vs Phoe. |
| 3 (3) JUL. 8 at L.A. | 1 (2) SEP. 12 at Phoe. | 0 JUL. 8 at L.A. | 2 | 0 JUL. 8 at L.A. | 7 |
| 2 (3) SEP. 12 at Phoe. | 1 (2) SEP. 12 at Phoe. | 0 SEP. 12 at Phoe. | 1(3) | 0 AUG. 28 at Chi. | 4 |
| 1C(2) JUN. 15 vs N.Y. | 0C | 1C JUN. 15 vs N.Y. | 1C JUN. 15 vs N.Y. | 0C | 3C JUN. 15 vs N.Y. |
| 4 (3) | 3 (6) | 4 | 5 | 2 | 12 |
| SEP. 19 | SEP. 23 | AUG. 30 | JUL. 13 | AUG. 28 | SEP. 12 |
| vs Ind. | vs Atl. | at S.A. | at Chi. | at Chi. | at Phoe. |
| 48 | 25 | 14 | 25 | 8 | 100 |
| JUL. 7 | JUL. 6 | SEP. 23 | JUN. 17 | SEP. 4 | SEP. 12 |
| at Minn. | at Tulsa | vs Atl. | at Atl. | at Wash. | at Phoe. |
| 21 | 6 | 3 (3) | 8 | 0 (3) | 60 |
| SEP. 7 | JUN. 21 | SEP. 2 | AUG. 30 | SEP. 23 | SEP. 16 |
| vs Phoe. | at Ind. | at Atl. | at S.A. | vs Atl. | at Sea. |
| 47 | 23 (3) | 16 | 26 | 7 | 95 |
| JUN. 13 | JUL. 13 | JUN. 17 | AUG. 18 | JUN. 13 | JUN. 21 |
| vs L.A. | at Chi. | at Atl. | vs N.Y. | vs L.A. | at Ind. |
| 26 | 11 (2) | 3 (2) | 8 (2) | 0 | 55 |
| JUN. 17 | SEP. 19 | AUG. 30 | AUG. 16 | SEP. 19 | JUN. 15 |
| at Atl. | vs Ind. | at S.A. | at N.Y. | vs Ind. | vs N.Y. |
| | | | | | |



CONNECTICUT SUN 2011

CONNECTICUT SUN 2011

2011 TEAM PHOTO



2011 REGULAR SEASON STATISTICS

| | | | - FIELD GO | ALS - | -3-POIN1 | FG - | - FREE TH | ROWS - | – REBO | UNDS – | | | | | | | |
|---------------|-------|-------|-------------|-------|----------|------|-----------|--------|--------|--------|-------|-----|-------|-------|---------|-----|------------|
| PLAYER | GP-S | MIN | FGM-A | FG% | FGM-A | FG% | FTM-A | FT% | OFF | DEF | TOT | AST | PF-DQ | STL | TO | BLK | PTS/AVG |
| Charles | 34-34 | 1,136 | 254-543 | .468 | 0-3 | .000 | 92-134 | .687 | 126 | 248 | 374 | 63 | 89-0 | 26 | 75 | 60 | 600/17.6 |
| Montgomery | 34-34 | 991 | 154-385 | .400 | 61-159 | .384 | 126-152 | .829 | 12 | 61 | 73 | 167 | 46-0 | 49 | 89 | 3 | 495/14.6 |
| Jones | 34-34 | 971 | 198-446 | .444 | 3-10 | .300 | 54-76 | .711 | 64 | 153 | 217 | 64 | 102-2 | 21 | 64 | 16 | 453/13.3 |
| Lawson | 33-8 | 832 | 111-247 | .449 | 55-128 | .430 | 65-73 | .890 | 12 | 75 | 87 | 96 | 36-0 | 23 | 46 | 1 | 342/10.4 |
| White | 34-0 | 747 | 68-192 | .354 | 23-82 | .280 | 42-50 | .840 | 17 | 80 | 97 | 66 | 65-0 | 40 | 42 | 6 | 201/5.9 |
| McCray | 34-23 | 513 | 69-173 | .399 | 34-87 | .391 | 27-35 | .771 | 14 | 63 | 77 | 42 | 45-0 | 16 | 34 | 4 | 199/5.9 |
| Greene | 33-33 | 781 | 70-166 | .422 | 18-46 | .391 | 27-45 | .600 | 26 | 99 | 125 | 49 | 55-0 | 30 | 29 | 12 | 185/5.6 |
| Griffin | 34-2 | 441 | 41-115 | .357 | 4-24 | .167 | 38-52 | .731 | 45 | 59 | 104 | 18 | 42-0 | 25 | 13 | 10 | 124/3.6 |
| Walker | 10-0 | 80 | 8-19 | .421 | 0-0 | | 8-11 | .727 | 10 | 6 | 16 | 0 | 12-0 | 2 | 11 | 0 | 24/2.4 |
| Hightower | 25-2 | 231 | 19-56 | .339 | 4-18 | .222 | 9-12 | .750 | 4 | 12 | 16 | 13 | 22-0 | 11 | 7 | 1 | 51/2.0 |
| Moore | 29-0 | 199 | 17-40 | .425 | 0-0 | | 14-18 | .778 | 10 | 13 | 23 | 5 | 19-0 | 5 | 14 | 2 | 48/1.7 |
| Breland (TOT) | 13-0 | 76 | 9-23 | .391 | 0-0 | | 2-2 | 1.000 | 3 | 11 | 14 | 4 | 9-0 | 2 | 3 | 7 | 20/1.5 |
| Breland (CT) | 4-0 | 6 | 1-2 | .500 | 0-0 | | 0-0 | | 0 | 0 | 0 | 0 | 0-0 | 0 | 0 | 1 | 2/0.5 |
| SUN | 34 | 6,925 | 1,010-2,384 | .424 | 202-557 | .363 | 502-658 | .763 | 340 | 869 | 1,209 | 583 | 533-2 | 248 | 446 | 116 | 2,724/80.1 |
| OPPONENTS | 34 | 6,925 | 1,003-2,340 | .429 | 197-568 | .347 | 409-549 | .745 | 345 | 895 | 1,240 | 617 | 652-5 | 262 5 | 526 109 | | 2,612/76.8 |

| | | | | | | | | | | | | | | | — CAREER HIGHS — | | | | | | | |
|---------------|-----------------------|-----|-----|----|----|----|-----|----------------------|------|------|------|------|------|------|-----------------------------|----|-----|-----|--------|-----|-----|-----|
| | — SINGLE-GAME HIGHS — | | | | | | | — AVERAGE PER GAME — | | | | | | | (C=SET, T=TIED THIS SEASON) | | | | | | | |
| PLAYER | MIN | REB | AST | ST | TO | BL | PTS | MIN | REB | AST | STL | TO | BLK | PTS | F | G | FGA | FT | FTA | REB | AST | PTS |
| Charles | 46 | 23 | 7 | 3 | 8 | 5 | 31 | 33.4 | 11.0 | 1.9 | 0.76 | 2.2 | 1.76 | 17.6 | 1 | ST | 24C | 9T | 11T | 23T | 70 | 31C |
| Montgomery | 43 | 6 | 10 | 5 | 6 | 1 | 33 | 29.1 | 2.1 | 4.9 | 1.44 | 2.6 | 0.09 | 14.6 | 1 | 3 | 29 | 11C | 12C | 7 | 10T | 33T |
| Jones | 35 | 11 | 5 | 2 | 4 | 2 | 27 | 28.6 | 6.4 | 1.9 | 0.62 | 1.9 | 0.47 | 13.3 | 1 | ST | 24C | 9 | 13 | 12 | 7 | 31 |
| Lawson | 40 | 7 | 9 | 2 | 4 | 1 | 17 | 25.2 | 2.6 | 2.9 | 0.70 | 1.4 | 0.03 | 10.4 | | 9 | 17 | 9 | 9 | 11 | 90 | 24 |
| White | 37 | 10 | 6 | 5 | 4 | 3 | 17 | 22.0 | 2.9 | 1.9 | 1.18 | 1.2 | 0.18 | 5.9 | 1 | 0 | 19 | 11 | 13 10T | 7 | 26 | |
| McCray | 27 | 7 | 4 | 2 | 4 | 1 | 22 | 15.1 | 2.3 | 1.2 | 0.47 | 1.0 | 0.12 | 5.9 | ī | C | 100 | 4C | 5C | 70 | 40 | 22C |
| Greene | 35 | 9 | 6 | 4 | 3 | 3 | 14 | 23.7 | 3.8 | 1.5 | 0.91 | 0.9 | 0.36 | 5.6 | | 7 | 11T | 4C | 6C | 90 | 60 | 17 |
| Griffin | 29 | 11 | 3 | 2 | 2 | 2 | 14 | 13.0 | 3.1 | 0.5 | 0.74 | 0.4 | 0.29 | 3.6 | 4 | IT | 80 | 80 | 9C | 11T | 4 | 14C |
| Walker | 12 | 5 | 0 | 1 | 3 | 0 | 8 | 8.0 | 1.6 | 0.0 | 0.20 | 1.1 | 0.00 | 2.4 | | 1 | 18 | 8 | 12 | 14 | 7 | 24 |
| Hightower | 24 | 3 | 2 | 1 | 2 | 1 | 9 | 9.2 | 0.6 | 0.5 | 0.44 | 0.3 | 0.04 | 2.0 | 3 | T | 10 | 3T | 4T | 4 | 2T | 9C |
| Moore | 18 | 3 | 2 | 1 | 2 | 1 | 6 | 6.9 | 0.8 | 0.2 | 0.17 | 0.5 | 0.07 | 1.7 | | 6 | 11 | 7 | 8 | 9 | 3 | 19 |
| Breland (TOT) | 13 | 4 | 1 | 1 | 2 | 2 | 6 | 5.8 | 1.1 | 0.3 | 0.15 | 0.2 | 0.54 | 1.5 | 3 | C | 5C | 20 | 20 | 40 | 10 | 6C |
| Breland (CT) | 3 | 0 | 0 | 0 | 0 | 1 | 2 | 1.5 | 0.0 | 0.0 | 0.00 | 0.0 | 0.25 | 0.5 | | | | | | | | |
| SUN | 250 | 52 | 26 | 13 | 21 | 9 | 108 | 203.7 | 35.6 | 17.1 | 7.29 | 13.1 | 3.41 | 80.1 | 3 | 9 | 96 | 35 | 47 | 53 | 30 | 110 |
| OPPONENTS | 250 | 49 | 28 | 12 | 23 | g | 107 | 203.7 | 365 | 181 | 771 | 15.5 | 3 21 | 76.8 | 4 | 3T | 96 | 33 | 44 | 51 | 30 | 111 |

| CONNECTICUT SUN 2011 G | GAME-BY-GAME STATISTICS |
|-------------------------------|--------------------------------|
|-------------------------------|--------------------------------|

| DATE | OPPONENT | TEAM/OPP | HOME | ROAD | TOTAL | HIGH SCORING | HIGH Rebounds | HIGH Assists | OPPONENT SCORING | ATT |
|--|---|---|--|---|---|---|---|--|---|--|
| Jun 4 | WASHINGTON | W, 89- 73 | 1-0 | 0-0 | 1-0 | Charles-18 Langhorne-16 | Jones-7 | Lawson-4 | Anosike-16 | 6,666 |
| Jun 10 | @Chicago | L, 75- 78 | 1-0 | 0-1 | 14 | Montgomery-22 | Greene-6 | Lawson-4 Montgomery-4 White-4 | Fowles-23 | 6,609 |
| Jun 12 Jun 16 Jun 19 Jun 23 Jun 25 Jun 25 Jun 28 Jul 1 Jul 9 | TULSA @Washington CHICAGO @Indiana LOS ANGELES SEATTLE @Minnesota | W, 90- 79 W, 79- 71 W, 83- 68 L, 101-107(20T) L, 70- 75 W, 79- 76 W, 75- 70 L, 67- 90 | 2-0 2-0 3-0 3-0 4-0 5-0 5-0 | 0-1 1-1 1-2 1-3 1-3 1-3 1-3 | 2-1 3-1 4-1 4-2 4-3 5-3 6-3 6-4 | Charles-19 Charles-26 Charles-31 Montgomery-33 Montgomery-19 Charles-22 Charles-20 Montgomery-14 | Charles-8 Charles-10 Charles-13 Charles-13 Charles-11 Charles-23 Charles-10 Charles-8 | Montgomery-7 Montgomery-5 Jones-4 Montgomery-6 Montgomery-6 Montgomery-8 Jones-3 Lawson-3 | Latta-26 Miller-19 Fowles-23 Prince-25 Catchings-13 Toliver-19 Cash-25 Moore-26 | 6,520 7,028 6,875 3,319 7,100 6,515 7,748 8,205 |
| Jul 13 Jul 15 Jul 15 Jul 19 Jul 26 Jul 28 Jul 31 Aug 3 Aug 5 Aug 7 Aug 9 | @Indiana @New York INDIANA NEW YORK @Chicago INDIANA ATLANTA @Los Angeles @Seattle @Phoenix CHICAGO | L, 78- 90 W, 68- 59 W, 76- 71 W, 85- 79 W, 77- 66 L, 58- 69 W, 99- 92 W, 79- 70 L, 79- 81 W, 96- 95(0T) W, 69- 58 | 5-0 5-0 7-0 7-1 8-1 8-1 8-1 8-1 8-1 9-1 | 1-5 2-5 2-5 3-5 3-5 3-5 3-5 4-5 4-6 5-6 5-6 | 6-5 7-5 8-5 10-5 10-6 11-6 12-6 12-7 13-7 14-7 | White-17 Charles-15 McCray-22 Charles-24 Jones-22 Charles-23 Montgomery-19 Montgomery-19 Montgomery-19 Montgomery-28 Charles-16 | Charles-11 Jones-7 Charles-14 Charles-7 Charles-7 Charles-15 Charles-10 Charles-10 Charles-10 Charles-17 Charles-11 | Montgomery-4 Montgomery-4 Montgomery-7 Montgomery-6 Montgomery-6 Montgomery-6 White-4 Greene-6 Lawson-4 White-4 | Douglas-20 Vaughn-15 Catchings-18 Pierson-18 Prince-16 Catchings-16 Mitton-Jones-14 Bird-20 Taurasi-29 Fowles-19 | 9,045 7,722 7,075 6,096 6,329 6,355 4,266 7,289 8,514 6,049 |
| Aug 11 Aug 13 | SAN ANTONIO WASHINGTON | L, 59- 72 W, 82- 75 | 9-2 10-2 | 5-6 5-6 | 14-8 15-8 | Jones-16 Charles-16 Montgomery-16 | Jones-10 White-10 | McCray-2 Lawson-5 Jones-5 | Hammon-18 Langhorne-17 | 5,334 6,717 |
| Aug 16 Aug 18 Aug 19 | MINNESOTA @New York @Atlanta | W, 108- 79 L, 81- 84(0T) L, 88- 94(0T) | 11-2 11-2 11-2 | 5-6 5-7 5-8 | 16-8 16-9 16-10 | Montgomery-17 Charles-29 Jones-21 Griffin-11 | Charles-18 Charles-14 Charles-11 | Montgomery-7 Montgomery-5 Montgomery-7 | Whalen-20 Pondexter-27 McCoughtry-26 | 9,323 7,245 7,225 |
| Aug 21 Aug 26 | ATLANTA Phoenix | W, 96- 87 W, 95- 92 | 12-2 13-2 | 5-8 5-8 | 17-10 18-10 | Montgomery-21 Charles-17 | Jones-10 Jones-11 | Montgomery-8 Montgomery-6 | McCoughtry-22 Taylor-26 Taurasi-26 | 6,636 9,007 |
| Aug 28 | @Tulsa | L, 72- 83 | 13-2 | 5-9 | 18-11 | Charles-21 | Charles-10 | Charles-3 Jones-3 Montremony 7 | Swoopes-22 | 4,813 |
| Aug 30 | @San Antonio | L, 66- 78 | 13-2 | 5-10 | 18-12 | Charles-16 | Jones-10 | Montgomery-3 Charles-4 Montgomery-4 | Hammon-16 | 6,934 |
| Sep 2 Sep 4 Sep 6 Sep 11 | INDIANA @Washington @Atlanta NEW YORK | W, 83- 55 W, 79- 48 L, 74- 85 W, 69- 63 | 14-2 14-2 14-2 15-2 | 5-10 6-10 6-11 6-11 | 19-12 20-12 20-13 21-13 | McCray-14 Charles-24 Charles-17 Charles-18 Jones-11 | Charles-16 Charles-15 Charles-12 Charles-11 | Charles-7 Montgomery-7 Montgomery-7 Montgomery-4 | Douglas-12 Currie-13 McCoughtry-35 Powell-14 | 6,991 13,403 6,558 9,115 |

TEAM NOTES:

Tina Charles and guard Renee Montgomery represent the Eastern Conference at the 2011 WNBA All-Star Game in San Antonio, TX.
Tina Charles records a WNBA record 23 double-doubles. She also leads the league with 374 total rebounds and a rebound average of 11.0 per game.
Tina Charles establishes new frachise highs for made field goals (254), field goal attempts (543), points (600), and scoring average (17.6).
Tina Charles becomes the second player in league history to record more than one 20-20 game with a 23 rebound, 22 point performance against Los Angeles on 6/28.



ConnecticutSun.com

| \sim |
|--------------|
| |
| ~~ |
| |
| |
| 5 |
| |
| \mathbf{O} |
| 77 |
| |
| |



CONNECTICUT SUN 2011

2011 CONNECTICUT SUN STARTING LINEUPS

| GUARD | GUARD | FORWARD | FORWARD | CENTER | RECORD |
|------------|------------|---------|---------|---------|--------|
| Montgomery | Lawson | Greene | Jones | Charles | 4-4 |
| Hightower | Montgomery | Greene | Jones | Charles | 1-0 |
| Montgomery | Greene | Griffin | Jones | Charles | 1-1 |
| Montgomery | Greene | McCray | Jones | Charles | 14-8 |
| Montgomery | Hightower | McCray | Jones | Charles | 1-0 |

GAMES MISSED TO INJURIES (4):

Jessica Breland (illness): 2 games, 8/30-9/2; Allison Hightower (illness): 1 game, 7/1; Kara Lawson (ankle): 1 game, 6/16

CONNECTICUT SUN MISCELLANEOUS STATISTICS

| | RECORD | HOME | ROAD | OT |
|---------|--------|------|------|-----|
| OVERALL | 21-13 | 15-2 | 6-11 | 1-3 |
| EASTERN | 14-8 | 10-1 | 4-7 | 0-3 |
| WESTERN | 7-5 | 5-1 | 2-4 | 1-0 |

TEAM WINNING & LOSING STREAKS

| | OVERALL | HOME | ROAD |
|-------|------------------------|------------------------|------------------------|
| | Win - 1 | Win - 6 | Loss- 1 |
| Long: | Win - 4 | Win - 7 | Win - 3 |
| | Loss- 2 | Loss- 1 | Loss- 4 |
| Last: | Win -09/11 vs NY 69-63 | Win -09/11 vs NY 69-63 | Win -09/04 @ WAS 79-48 |
| | Loss-09/06 @ ATL 74-85 | Loss-08/11 vs SA 59-72 | Loss-09/06 @ ATL 74-85 |

| | WON | LOST | OFFENSE | VS OPP | HOME ATTENDANCE |
|------|-----|------|-----------|-------------|-----------------|
| May | 0 | 0 | 70+ 18-9 | .500+ 12-10 | 17 Games |
| June | 5 | 3 | 70< 3-4 | .500< 8-3 | 119,951 Total |
| July | 6 | 3 | DEFENSE | | 7,056 Average |
| Aug. | 7 | 6 | 70+ 14-12 | | 9,323 High |
| Sep. | 3 | 1 | 70< 7-1 | | |

| MARGINS | 1 | 2 | 3 | 4 | 5 | 6 | 7 | 8 | 9 | 10 | 11 | 12 | 13 | 14 | 15 | 16 | 17 | 18 | 19 | 20 | 21 | 22 | 23 |
|--------------------------------|--|----|------------------|-------------------|----|--------------------|----|----|-------------------|----|----|----------------|----|-----|----------|----|----|------------|----|----|----|----|-----|
| Won By: | 1 | | 2 | | 2 | 2 | 2 | 1 | 3 | | 3 | | | | 1 | 1 | | | | | | | |
| Lost By: | | 1 | 2 | | 1 | 2 | | | | | 3 | 2 | 1 | | | | | | | | | | 1 |
| | 24 | 25 | 26 | 27 | 28 | 29 | 30 | 31 | 32 | 33 | 34 | 35 | 36 | 37 | 38 | 39 | 40 | 41 | 42 | 43 | 44 | 45 | 46+ |
| Won By: | | | | 1 | 1 | | 1 | | | | | | | | | | | | | | | | |
| Lost By | | | | | | | | | 1 | | | | | | | | | | | | | | |
| | | | | | | | | | | | | | | | | | | | | | | | |
| AT START OF: | | | OVE | RALL | | HOME | | | ROAD | | | FG% | | OVE | RALL | | | HOME | | | RO | AD | |
| 2 nd - / | Ahead: | | 1 | 2-2 | | 9-0 | | | 3-2 | | | -44% | | 13 | -2 | | | 8-2 | | | 5- | 10 | |
| -B | ehind: | | 9 | -10 | | 6-2 | | | 3-8 | | 4 | 5-49% | | 5 | -1 | | | 4-0 | | | 1 | -1 | |
| - | · Tied: | | | | | 0.0 | | | | | | 0 5 40/ | | | ~ | | | | | | | 0 | |
| | | | (|)-1 | | 0-0 | | | 0-1 | | 5 | 0-54% | | L. | -0 | | | 2-0 | | | 0 | -0 | |
| 3 rd - / | Ahead: | | |)-1 6-3 | | 0-0 12-0 | | | 0-1 4-3 | | | J-54% 5-59% | | | -0 -0 | | | 2-0 1-0 | | | | -0 | |
| | | | 1 | | | | | | | | 5 | | | ŀ | | | | | | | 0 | | |
| -В | Ahead: | | 1 5 | 6-3 | | 12-0 | | | 4-3 | | 5 | 5-59% | | ŀ | 0 | | | 1-0 | | | 0 | -0 | |
| -B - 4 th - J | Ahead: Sehind: - Tied: Ahead: | | 1 5 (| 6-3 -10 | | 12-0 3-2 | | | 4-3 2-8 | | 5 | 5-59% | | ŀ | 0 | | | 1-0 | | | 0 | -0 | |
| -B - 4 th - J | Ahead: Jehind: - Tied: | | 1 5 (1 | 6-3 -10)-0 | | 12-0 3-2 0-0 | | | 4-3 2-8 0-0 | | 5 | 5-59% | | ŀ | 0 | | | 1-0 | | | 0 | -0 | |

| PLAYER Jessica Breland N.YCT. | Minutes 13C Jun. 10 At Ind. | FIELD GOALS 3C JUN. 17 AT CHI. | FREE THROWS 2C JUN. 10 AT IND. | OFFENSIVE 1C(3) JUN. 23 AT TULSA | REBOUNDS DEFENSIVE 4C JUN. 5 At Atl. | Total 4C JUN. 5 At Atl. | ASSISTS 1C(4) JUL. 1 VS S.A. | STEALS 1C(2) JUN. 14 VS ATL. | TO 2C Jun. 23 At Tulsa | BLOCKED SHOTS 2C JUN. 5 AT ATL. | Points 6C(2) JUN. 17 At Chi. |
|--|---|--|--|--|--|---|--|--|--|---|--|
| JESSICA Breland Ct. | 3 AUG. 16 VS MINN. | 1 AUG. 16 VS MINN. | 0 | 0 | 0 | 0 | 0 | 0 | O AUG. 11 VS S.A. | 1 Aug. 16 Vs minn. | 2 |
| TINA Charles | 46C JUN. 23 At CHI. | 13T Jun. 19 Vs Chi. | 9T AUG. 18 At N.Y. | 7 (3) AUG. 28 At Tulsa | 16 JUN. 28 VS L.A. | 23T JUN. 28 VS L.A. | 7C SEP. 2 VS IND. | 3 AUG. 18 AT N.Y. | 8C AUG. 19 AT ATL. | 5 (2) AUG. 19 AT ATL. | 31C JUN. 19 VS CHI. |
| KALANA Greene | 35C Aug. 7 At Phoe. | 6 AUG. 26 VS Phoe. | 4C(2) SEP. 6 At Atl. | 2 (6) SEP. 2 VS IND. | 8C AUG. 19 AT ATL. | 9C AUG. 19 At Atl. | 6C AUG. 7 At phoe. | 4C Jul. 15 At n.y. | 3 (2) AUG. 30 AT S.A. | 3C JUN. 28 VS L.A. | 14 AUG. 26 VS Phoe. |
| KELSEY Griffin | 29 JUN. 19 VS CHI. | 4T(2) AUG. 5 AT SEA. | 8C AUG. 16 VS MINN. | | 6 AUG. 19 At Atl. | 11T AUG. 19 AT ATL. | 3 AUG. 16 VS MINN. | 2 (6) SEP. 4 At Wash. | 2 SEP. 2 VS IND. | 2T Jun. 16 At Wash. | 14C AUG. 16 VS MINN. |
| ALLISON Hightower | 24 SEP. 4 At Wash. | 3T(3) AUG. 28 At Tulsa | 3T JUL. 31 VS ATL. | 1 (4) SEP. 11 VS N.Y. | 2T(3) SEP. 11 VS N.Y. | 3 (2) SEP. 11 VS N.Y. | 2T(4) SEP. 11 VS N.Y. | 1 (11) SEP. 11 VS N.Y. | 2T(3) SEP. 11 VS N.Y. | 1T Jul. 9 At Minn. | 9C JUL. 31 VS ATL. |
| ASJHA Jones | 35 (2) AUG. 18 AT N.Y. | 13T AUG. 7 At phoe. | 7 Jul. 26 At Chi. | 6T AUG. 18 AT N.Y. | 9T(2) AUG. 21 VS ATL. | 11 (3) SEP. 11 VS N.Y. | 5 AUG. 13 VS WASH. | 2 (3) AUG. 13 VS WASH. | 4 (4) AUG. 21 VS ATL. | 2 (4) AUG. 21 VS ATL. | 27 AUG. 7 At phoe. |
| KARA Lawson | 40C JUN. 23 At CHI. | 6 JUN. 28 VS L.A. | 6 (2) AUG. 26 VS PHOE. | 2 (3) AUG. 26 VS PHOE. | 6 JUN. 19 VS CHI. | 7 AUG. 26 VS Phoe. | 9C JUL. 31 VS ATL. | 2 (5) AUG. 30 AT S.A. | 4 (3) Jul. 13 At IND. | 1 Jun. 12 Vs Tulsa | 17 Jun. 12 Vs Tulsa |
| DANIELLE MCCRAY | 27C(2) SEP. 4 At Wash. | 7C Jul. 17 VS IND. | | 3C JUN. 12 VS TULSA | 7C AUG. 3 AT L.A. | 7C(3) AUG. 3 AT L.A. | 4C(2) AUG. 26 VS PHOE. | 2C(3) AUG. 28 At Tulsa | 4C SEP. 2 VS IND. | 1C(4) SEP. 6 AT ATL. | 22C Jul. 17 VS IND. |
| RENEE Montgomery | 43C JUN. 23 At CHI. | 10 Jun. 23 At Chi. | 11C Jun. 16 At Wash. | 2 (2) AUG. 26 VS PHOE. | 5 (2) JUL. 15 At N.Y. | 6 (2) AUG. 26 VS PHOE. | 10T Jul. 19 VS N.Y. | 5T Jun. 25 At Ind. | 6C SEP. 6 AT ATL. | 1T(3) SEP. 11 VS N.Y. | 33T JUN. 23 At Chi. |
| IESSICA Moore | 18 SEP. 4 At Wash. | 3 AUG. 21 VS ATL. | 2 (5) SEP. 11 VS N.Y. | 3 AUG. 18 AT N.Y. | 3 SEP. 2 VS IND. | 3 (2) SEP. 2 VS IND. | 2 SEP. 2 VS IND. | 1 (5) SEP. 4 At Wash. | 2 (2) AUG. 26 VS PHOE. | 1 (2) AUG. 19 At Atl. | 6 AUG. 21 VS ATL. |
| DEMYA Walker | 12 JUN. 4 VS WASH. | 3 JUN. 4 VS WASH. | 3 Jun. 16 At Wash. | 4 Jun. 16 At Wash. | 3 JUN. 4 VS WASH. | 5 (2) Jun. 16 At Wash. | 0 | 1 (2) Jul. 9 At Minn. | 3 (3) JUN. 19 VS CHI. | 0 | 8 JUN. 4 VS WASH. |
| TAN White | 37 JUN. 23 At Chi. | 6 AUG. 19 AT ATL. | 4 (4) AUG. 26 VS PHOE. | | 9C AUG. 13 VS WASH. | 10T AUG. 13 VS WASH. | 6 AUG. 21 VS ATL. | 5T AUG. 9 VS CHI. | 4 AUG. 13 VS WASH. | 3T AUG. 18 At n.y. | 17 Jul. 13 At Ind. |
| SUN High games | 250 JUN. 23 At Chi. | 38 (3) AUG. 21 VS ATL. | 24 AUG. 13 VS WASH. | AUG. 18 | 37 AUG. 19 At Atl. | 52 AUG. 19 At Atl. | 26 AUG. 26 VS PHOE. | 13 AUG. 9 VS CHI. | 21 AUG. 19 AT ATL. | 9 AUG. 19 At Atl. | 108 AUG. 16 VS MINN. |
| SUN Low games | 200 (30) SEP. 11 VS N.Y. | 22 (2) AUG. 11 VS S.A. | 7 (2) AUG. 28 At Tulsa | | 13 AUG. 5 AT SEA. | 25 AUG. 5 AT SEA. | 8 AUG. 11 VS S.A. | 2 JUN. 28 VS L.A. | 6 AUG. 28 At Tulsa | 0 (3) AUG. 26 VS PHOE. | 58 JUL. 28 VS IND. |
| OPPONENTS High games | 250 Jun. 23 At Chi. | 43 Jun. 23 At Chi. | 20 AUG. 21 VS ATL. | 19 (2) SEP. 6 AT ATL. | 37 JUL. 28 VS IND. | 49 AUG. 7 At Phoe. | 28 Jun. 23 At Chi. | 12 (3) AUG. 11 VS S.A. | 23 AUG. 13 VS WASH. | 9 AUG. 19 At Atl. | 107 Jun. 23 At Chi. |
| OPPONENTS Low games | 200 (30) SEP. 11 VS N.Y. | 18 SEP. 4 At Wash. | 5 (3) AUG. 11 VS S.A. | 4 JUL. 26 At Chi. | 16 Jun. 4 Vs Wash. | 23 JUN. 4 VS WASH. | 8 SEP. 4 At Wash. | 1 Jul. 19 VS N.Y. | 7 JUN. 28 VS L.A. | 0 Jul. 17 Vs IND. | 48 SEP. 4 At Wash. |

"C" indicates a new career-high, "T" a tied career-high. Numbers in parentheses indicate the number of games in which a player or team has reached a given total (if more than once).




ConnecticutSun.com

ConnecticutSun.com



CONNECTICUT SUN 2010

2010 TEAM PHOTO



2010 REGULAR SEASON STATISTICS

| | | | – FIELD GO | ALS - | -3-POI | IT FG - | - FREE TH | IROWS – | - REB | OUNDS - | - | | | | | | |
|------------|-------|-------|-------------|-------|---------|---------|-----------|---------|-------|---------|-------|-----|-------|-----|-----|-----|------------|
| PLAYER | GP-S | MIN | FGM-A | FG% | FGM-A | FG% | FTM-A | FT% | OFF | DEF | TOT | AST | PF-DQ | STL | TO | BLK | PTS/AVG |
| Charles | 34-34 | 1,054 | 206-423 | .487 | 0-1 | .000 | 116-152 | .763 | 129 | 269 | 398 | 51 | 72-1 | 25 | 71 | 57 | 528/15.5 |
| Montgomery | 34-23 | 940 | 158-394 | .401 | 66-189 | .349 | 71-83 | .855 | 14 | 60 | 74 | 138 | 67-0 | 47 | 78 | 3 | 453/13.3 |
| Gruda | 28-6 | 636 | 111-226 | .491 | 2-11 | .182 | 98-129 | .760 | 52 | 73 | 125 | 33 | 51-0 | 19 | 45 | 21 | 322/11.5 |
| Jones | 30-29 | 774 | 139-310 | .448 | 6-20 | .300 | 39-46 | .848 | 48 | 99 | 147 | 66 | 66-1 | 13 | 54 | 13 | 323/10.8 |
| White | 34-10 | 857 | 121-288 | .420 | 49-134 | .366 | 52-65 | .800 | 8 | 83 | 91 | 79 | 92-1 | 54 | 53 | 4 | 343/10.1 |
| Lawson | 34-32 | 854 | 101-247 | .409 | 46-128 | .359 | 34-38 | .895 | 8 | 79 | 87 | 118 | 49-0 | 14 | 48 | 0 | 282/8.3 |
| Jekabsone- | 19-14 | 352 | 51-131 | .389 | 27-77 | .351 | 15-15 | 1.000 | 4 | 36 | 40 | 33 | 42-0 | 9 | 23 | 5 | 144/7.6 |
| Zogota | | | | | | | | | | | | | | | | | |
| Griffin | 34-19 | 679 | 48-137 | .350 | 13-48 | .271 | 41-53 | .774 | 43 | 117 | 160 | 36 | 64-1 | 23 | 43 | 17 | 150/4.4 |
| Walker | 31-2 | 341 | 44-105 | .419 | 0-3 | .000 | 38-46 | .826 | 30 | 34 | 64 | 25 | 64-0 | 14 | 40 | 5 | 126/4.1 |
| Hightower | 20-1 | 207 | 19-60 | .317 | 3-18 | .167 | 13-16 | .813 | 10 | 15 | 25 | 9 | 23-0 | 14 | 10 | 2 | 54/2.7 |
| Gardin | 25-0 | 206 | 10-37 | .270 | 1-11 | .091 | 8-12 | .667 | 11 | 18 | 29 | 16 | 16-0 | 9 | 9 | 3 | 29/1.2 |
| SUN | 34- | 6,900 | 1,008-2,358 | .427 | 213-640 | .333 | 525-655 | .802 | 357 | 883 | 1,240 | 604 | 606-4 | 241 | 499 | 130 | 2,754/81.0 |
| OPPONENTS | 34- | 6,900 | 1,017-2,350 | .433 | 193-587 | .329 | 488-633 | .771 | 344 | 866 | 1,210 | 625 | 667-5 | 279 | 497 | 105 | 2,715/79.9 |

| | | | | | | | | | | | | | | | | | - | - CAR | EER HI | GHS – | - | |
|------------|-----|-------|-------|------|------|-----|-----|-------|------|-------|--------|------|------|------|-----|----|-------|-------|---------|--------|------|------|
| | | — SII | IGLE- | GAME | HIGH | s — | | | - 1 | AVERA | GE PER | GAME | - | | | (| C=SE1 | I, T= | TIED TH | IS SE/ | (NOA | 1 |
| PLAYER | MIN | REB | AST | ST | T0 | BL | PTS | MIN | REB | AST | STL | T0 | BLK | PTS | - F | G | FGA | FT | FTA | REB | AST | PTS |
| Charles | 43 | 23 | 5 | 4 | 5 | 8 | 27 | 31.0 | 11.7 | 1.5 | 0.74 | 2.1 | 1.68 | 15.5 | 1 | 30 | 18C | 90 | 11C | 23C | 5C | 27C |
| Montgomery | 41 | 7 | 10 | 5 | 5 | 1 | 33 | 27.6 | 2.2 | 4.1 | 1.38 | 2.3 | 0.09 | 13.3 | 1 | 30 | 290 | 9 | 11 | 70 | 100 | 33C |
| Gruda | 32 | 9 | 3 | 2 | 4 | 4 | 21 | 22.7 | 4.5 | 1.2 | 0.68 | 1.6 | 0.75 | 11.5 | 1 | 2 | 21 | 90 | 12C | 12 | 4 | 24 |
| Jones | 36 | 9 | 5 | 2 | 4 | 2 | 23 | 25.8 | 4.9 | 2.2 | 0.43 | 1.8 | 0.43 | 10.8 | 1 | 3 | 22 | 9 | 13 | 12 | 7 | 31 |
| White | 38 | 6 | 7 | 4 | 5 | 1 | 22 | 25.2 | 2.7 | 2.3 | 1.59 | 1.6 | 0.12 | 10.1 | 1 | 0 | 19 | 11 | 13 | 10 | 7T | 26 |
| Lawson | 34 | 7 | 8 | 3 | 4 | 0 | 18 | 25.1 | 2.6 | 3.5 | 0.41 | 1.4 | 0.00 | 8.3 | | 9 | 17 | 9 | 9 | 11 | 8T | 24 |
| Jekabsone- | 29 | 8 | 5 | 2 | 4 | 1 | 18 | 18.5 | 2.1 | 1.7 | 0.47 | 1.2 | 0.26 | 7.6 | | 9 | 17 | 80 | 8C | 80 | 7 | 23 |
| Zogota | | | | | | | | | | | | | | | | | | | | | | |
| Griffin | 35 | 11 | 4 | 3 | 6 | 2 | 11 | 20.0 | 4.7 | 1.1 | 0.68 | 1.3 | 0.50 | 4.4 | 4 | C | 70 | 60 | 7C | 11C | 4C | 11C |
| Walker | 26 | 6 | 3 | 3 | 4 | 1 | 13 | 11.0 | 2.1 | 0.8 | 0.45 | 1.3 | 0.16 | 4.1 | | 1 | 18 | 8 | 12 | 14 | 7 | 24 |
| Hightower | 28 | 4 | 2 | 2 | 2 | 1 | 8 | 10.4 | 1.3 | 0.5 | 0.70 | 0.5 | 0.10 | 2.7 | 3 | С | 100 | 30 | 4C | 4C | 20 | 80 |
| Gardin | 21 | 5 | 4 | 2 | 2 | 1 | 5 | 8.2 | 1.2 | 0.6 | 0.36 | 0.4 | 0.12 | 1.2 | | 9 | 13 | 6 | 10 | 14 | 7 | 23 |
| SUN | 225 | 51 | 27 | 14 | 23 | 8 | 105 | 202.9 | 36.5 | 17.8 | 7.09 | 14.7 | 3.82 | 81.0 | 3 | 9 | 96C | 35 | 47 | 53 | 30 | 110 |
| OPPONENTS | 225 | 51 | 28 | 13 | 23 | 6 | 111 | 202.9 | 35.6 | 18.4 | 8 71 | 14.6 | 3 09 | 79.9 | 4 | 13 | 96 | 33 | 44 | 51T | 30 | 111T |

CONNECTICUT SUN 2010 GAME-BY-GAME STATISTICS

| DATE | OPPONENT | TEAM/OPP | HOME | ROAD | TOTAL | HIGH Scoring | HIGH Rebounds | HIGH Assists | OPPONENT SCORING | ATT. |
|--------------------------------------|--|---|------------------------------|------------------------------|----------------------------------|---|--|--|--|-----------------------------------|
| May 15 | CHICAGO | W 74- 61 | 1-0 | 0-0 | 1-0 | Jekabsone- | Charles-10 Griffin-10 | Griffin-3 Lawson-3 | Fowles-16 | 8,072 |
| May 21 May 23 May 27 | @Atlanta WASHINGTON MINNESOTA | L 82- 97 W 80- 65 W105- 79 | 1-0 2-0 3-0 | 0-1 1-1 0-1 0-1 | 2-1 3-1 | Zogota-18 Charles-22 White-15 Montgomery-23 | Charles-11 Charles-8 Charles-10 | Lawson-S Montgomery-S Gardin-4 Lawson-6 Montgomery-6 | McCoughtry-32 Langhorne-16 Houston-16 McCants-16 | 4,092 7,614 6,401 |
| May 30 Jun 4 | @Washington NEW YORK | L 65- 69 W 75- 68 | 3-0 4-0 | 0-2 0-2 | 3-2 4-2 | Charles-13 White-18 | Charles-9 Charles-15 | Montgomery-4 Lawson-6 | Currie-18 McCarville-14 McWilliams-Frank-14 | 8,602 6,493 |
| Jun 6 | SAN ANTONIO | W 81- 68 | 5-0 | 0-2 | 5-2 | Charles-19 | Charles-11 | Lawson-6 White-6 | Young-21 | 6,292 |
| Jun 11 | INDIANA | W 86- 77 | 6-0 | 0-2 | 6-2 | Montgomery-29 | Ch arles-12 | Jekabsone- Zogota-5 | Davenport-18 | 7,603 |
| Jun 13 | @Indiana | L 67- 77 | 6-0 | 0-3 | 6-3 | Montgomery-17 | Gruda-5 | Jekabsone- Zogota-3 | Douglas-20 | 7,302 |
| Jun 18 | @Los Angeles | W 78- 75 | 6-0 | 1-3 | 7-3 | Charles-26 | Charles-19 | Jones-3 Jekabsone- Zogota-3 White-3 | Thompson-24 | 8,852 |
| Jun 20 Jun 22 Jun 25 Jun 27 | @Phoenix CHICAGO PHOENIX @New York | W 96- 94 L 77- 86 W 82- 79 L 68- 77 | 6-0 6-1 7-1 7-1 | 2-3 2-3 2-3 2-4 | 8-3 8-4 9-4 9-5 | Charles-24 Charles-14 Charles-19 Lawson-13 Montgomery-13 | Charles-12 Charles-16 Charles-23 Charles-16 | Lawson-5 Montgomery-6 Montgomery-6 Montgomery-5 | Taurasi-24 Prince-19 Taurasi-26 Pondexter-19 | 6,068 6,981 9,518 15,293 |
| Jun 29 | @Tulsa | W101- 89 | 7-1 | 3-4 | 10-5 | Gruda-17 Lawson-17 | Charles-12 | Montgomery-5 | Robinson-19 | 3,649 |
| Jul 1 Jul 6 Jul 7 | @Chicago @San Antonio @Atlanta | L 80- 92 L 66- 79 L103-108(0T) | 7-1 7-1 7-1 | 3-5 3-6 3-7 | 10-6 10-7 10-8 | Gruda-17 White-17 Charles-27 | Gruda-7 Charles-13 Charles-20 | Montgomery-5 Lawson-4 Lawson-8 | Fowles-26 Young-19 Castro Marques-32 | 3,061 7,264 5,305 |
| Jul 14 Jul 17 Jul 20 Jul 24 | @Indiana ATLANTA NEW YORK LOS ANGELES | W 77- 68 W 96- 80 L 74- 82(0T) L 80- 89 | 7-1 8-1 8-2 8-3 | 4-7 4-7 4-7 4-7 | 11-8 12-8 12-9 12-10 | McCoughtry-32 Gruda-21 Charles-22 Montgomery-23 Montgomery-14 | Griffin-8 Charles-14 Griffin-9 Charles-9 Jones-9 | Lawson-5 White-7 White-4 Lawson-4 | Catchings-22 McCoughtry-27 Pondexter-24 Milton-Jones-20 | 10,076 7,378 6,478 8,097 |
| Jul 27 Jul 30 Aug 1 Aug 3 | WASHINGTON ATLANTA @New York @Minnesota | W 88- 78 L 62- 94 L 67- 71 L 103-111(0T) | 9-3 9-4 9-4 9-4 | 4-7 4-7 4-8 4-9 | 13-10 13-11 13-12 13-13 | Jones-23 Jones-16 Jones-18 Montgomery-33 | Charles-9 Charles-12 Charles-10 Charles-21 | Lawson-7 Lawson-5 Montgomery-5 Charles-4 Montgomery-4 | Langhorne-23 McCoughtry-20 Pondexter-24 Whalen-27 | 6,322 7,003 9,341 5,954 |
| Aug 5 Aug 8 | @Seattle WASHINGTON | L 82- 83 W 76- 67 | 9-4 10-4 | 4-10 4-10 | 13-14 14-14 | Charles-23 Charles-17 Jones-17 | Jones-9 Charles-14 | Montgomery-10 Montgomery-7 | Jackson-31 Langhorne-14 | 7,539 7,076 |
| Aug 10 | @Washington | L 74- 84 | 10-4 | 4-11 | 14-15 | Montgomery-17 | Charles-15 | Lawson-4 White-4 | Langhorne-23 | 8,180 |
| Aug 13 | SEATTLE | W 88- 68 | 11-4 | 4-11 | 15-15 | Jones-19 | Gruda-9 | Montgomery-4 Charles-5 Lawson-5 Montgomery-5 | Abrosimova-19 | 9,197 |
| Aug 15 Aug 17 Aug 20 Aug 22 | INDIANA TULSA @Chicago @New York | L 66- 79 W 90- 62 W 78- 71 L 87- 88(OT) | 11-5 12-5 12-5 12-5 | 4-11 4-11 5-11 5-12 | 15-16 16-16 17-16 17-17 | Charles-18 Montgomery-22 Montgomery-20 Charles-21 | Charles-13 Charles-10 Griffin-11 Charles-13 | Montgomery-8 Montgomery-8 Charles-4 Lawson-6 Jones-4 Montgomery-4 | Catchings-26 Robinson-18 Prince-19 Pondexter-31 | 7,915 8,828 5,598 15,989 |

TEAM NOTES:

Tina Charles and guard Renee Montgomery represent the United States at WNBA vs. USA Basketball: The Stars at the Connecticut Sun exhibition, held at Mohegan Sun Arena.
 Tina Charles records a WNBA record 22 double-doubles. She also establishes a new league mark for rebounds with

Tina Charles establishes new franchise highs with 269 defensive and 129 offensive rebounds.
Tina Charles sets a new franchise and WNBA rookie mark with 23 rebounds against Phoenix on June 25th.



ConnecticutSun.com



2010 CONNECTICUT SUN STARTING LINEUPS

| GUARD | GUARD | FORWARD | FORWARD | CENTER | RECORD |
|------------|------------------|------------------|---------|---------|--------|
| Montgomery | Lawson | Jekabsone-Zogota | Walker | Charles | 1-1 |
| Montgomery | Lawson | Jekabsone-Zogota | Griffin | Charles | 2-1 |
| Montgomery | Lawson | Jekabsone-Zogota | Jones | Charles | 4-2 |
| Lawson | Jekabsone-Zogota | Jones | Gruda | Charles | 1-1 |
| Montgomery | Jekabsone-Zogota | Jones | Gruda | Charles | 1-0 |
| Montgomery | Lawson | Jones | Gruda | Charles | 1-1 |
| Montgomery | White | Jones | Gruda | Charles | 0-1 |
| Lawson | White | Hightower | Jones | Charles | 0-1 |
| Lawson | White | Griffin | Jones | Charles | 3-5 |
| Montgomery | Lawson | Griffin | Jones | Charles | 4-4 |

GAMES MISSED TO INJURIES (25):

Kerri Gardin (concussion): 1 game, 5/30; Allison Hightower (illness): 5 games, 8/13-8/22; Anete Jekabsone-Zogota (right knee injury): 15 games, 6/29-8/10; Asjha Jones (left achilles injury): 4 games, 5/15-/5/27

CONNECTICUT SUN MISCELLANEOUS STATISTICS

| | RECORD | HOME | ROAD | OT |
|---------|--------|------|------|-----|
| OVERALL | 17-17 | 12-5 | 5-12 | 0-4 |
| EASTERN | 9-13 | 7-4 | 2-9 | 0-3 |
| WESTERN | 8-4 | 5-1 | 3-3 | 0-1 |

TEAM WINNING & LOSING STREAKS

| | OVERALL | HOME | ROAD |
|-------|-------------------------|---------------------------|-------------------------|
| | Win - 1 | Win - 1 | Loss-1 |
| Long: | Win - 3 | Win - 6 | Win - 2 |
| | Loss- 4 | Loss- 2 | Loss- 4 |
| Last: | Win - 08/20 @ CHI 78-71 | Win - 08/17 vs TUL 90-62 | Win - 08/20 @ CHI 78-71 |
| | Loss - 08/22 @ NY 87-88 | Loss - 08/15 vs IND 66-79 | Loss - 08/22 @ NY 87-88 |

| | WON | | LOS | т | (| OFFEN | SE | | | VS OF | р | | | HON | 1E AT | TEND | ANCE | | | | | |
|--------------------------------|-------------|---------|-----|---------|-----|------------------|--------|-------------|---------|---------|--------------|---------|---------|---------|---------|------|-------|----|---------|----|----|----|
| May | 3 | | 2 | | , i | 70+ 17- | 10 | | .50 | 0+ 8-1 | 0 | | | 17 | | Gi | ames | | | | | |
| June | 7 | | 3 | | | 70< 0 | -7 | | .50 | 0< 8-1 | 1 | | | 127,26 | 8 | To | tal | | | | | |
| July | 3 | | 6 | | | DEFENS | δE | | | | | | | 7,486 | | A | verag | е | | | | |
| August | 4 | | 6 | | 1 | 70+ 9- 70< 8- | | | | | | | | 9,518 | | Hi | igh | | | | | |
| MARGINS Won By: Lost By: | 1 1 2 | 2 2 | 3 | 4 1 | 5 | 6 2 2 | 7 3 | 8 3 2 | 9 1 | 10 1 | 11 1 2 | 12 2 | 13 1 | 14 1 | 15 1 | 16 | 17 | 18 | 19 1 | 20 | 21 | 22 |
| Won By: Lost By: | 24 | 25 1 | 26 | 27 1 | 28 | 29 | 30 | 31 | 32 1 | 33 | 34 | 35 | 36 | 37 | 38 | 39 | 40 | 41 | 42 | 43 | 44 | 45 |

| AT START | OF: | OVERALL | HOME | ROAD | FG% | OVERALL | HOME | ROAD |
|----------------------|---------|---------|------|------|--------|---------|------|------|
| 2 nd Qtr. | Ahead: | 8-2 | 6-1 | 2-1 | -44% | 8-16 | 6-5 | 2-11 |
| | Behind: | 8-14 | 6-4 | 2-10 | 45-49% | 5-0 | 3-0 | 2-0 |
| | Tied: | 1-1 | 0-0 | 1-1 | 50-54% | 3-1 | 2-0 | 1-1 |
| 3rd Qtr. | Ahead: | 12-2 | 10-1 | 2-1 | 55-59% | 1-0 | 1-0 | 0-0 |
| | Behind: | 5-15 | 2-4 | 3-11 | +60% | 0-0 | 0-0 | 0-0 |
| | Tied: | 0-0 | 0-0 | 0-0 | | | | |
| 4 th Qtr. | Ahead: | 15-3 | 11-1 | 4-2 | | | | |
| | Behind: | 2-14 | 1-4 | 1-10 | | | | |
| | Tied: | 0-0 | 0-0 | 0-0 | | | | |

| 201 | | 111/ | 110 |
|------|--|------|-----|
| /111 | | HIG | ıн۸ |
| | | | |

| PLAYER Tina Charles | MINUTES 43C AUG. 3 AT MINN | FIELD Goals 13C Jun. 18 At l.a. | FREE THROWS 9C JUL. 7 At Atl | OFFENSIVE 9C AUG. 3 AT MINN | REBOUNDS DEFENSIVE 17C JUL. 7 AT ATL | TOTAL 3C JUN. 25 VS PHOE | Assists 5C Aug. 13 VS Sea | STEALS 4C JUL. 17 VS ATL | to 5C(4) AUG. 1 AT N.Y. | BLOCKED Shots 8C Aug. 8 VS Wash | Points 27C Jul. 7 At Atl |
|-------------------------------|--|---|--|---|--|--|---|--|---|---|--|
| KERRI Gardin | 21 AUG. 13 VS SEA | 2 JUL. 27 VS WASH | 2 (4) JUL. 17 VS ATL | 3 May. 23 VS Wash | 4 Jul. 27 VS Wash | 5 Jul. 27 VS Wash | 4 May. 23 VS Wash | 2 JUL. 6 At S.A. | 2 AUG. 3 At minn | 1 (3) AUG. 1 AT N.Y. | 5 Jul. 27 VS Wasi |
| KELSEY Griffin | 35C AUG. 3 At Minn | 4C(2) May. 30 At Wash | 6C May. 15 Vs chi | 3C(6) AUG. 13 VS SEA | 9C AUG. 20 At Chi | 11C(2) AUG. 20 At Chi | 4C AUG. 13 VS SEA | 3C(2) AUG. 10 AT WASH | 6C AUG. 17 VS TULSA | 2C(3) AUG. 20 At Chi | 11C May. 23 VS Wasi |
| SANDRINE Gruda | 32 Jun. 20 At Phoe | 9 Jun. 20 At Phoe | 9C Jul. 14 At Ind | 6T(2) AUG. 3 At minn | 8 AUG. 13 VS SEA | 9 (3) AUG. 13 VS SEA | 3 (4) AUG. 22 AT N.Y. | 2 (3) AUG. 13 VS SEA | 4 (3) AUG. 17 VS TULSA | 4T AUG. 17 VS TULSA | 21 (2) JUL. 14 At IND |
| ALLISON Hightower | 28C Jul. 7 At Atl | 3C(2) JUL. 14 At IND | 3C MAY. 23 VS WASH | 2C(3) Jul. 14 At IND | 2C(5) AUG. 1 AT N.Y. | 4C Jul. 14 At Ind | 2C(2) JUL. 24 VS L.A. | 2C(4) JUL. 14 At IND | 2C Jul. 14 At Ind | 1C(2) JUL. 24 VS L.A. | 8C(2) JUL. 14 At IND |
| ANETE Jekabsone- Zogota | 29 Jun. 11 VS IND | 6 May. 15 Vs chi | 8C May. 23 VS Wash | 1 (4) AUG. 13 VS SEA | 7T(2) JUN. 18 AT L.A. | 8C JUN. 11 VS IND | 5 Jun. 11 Vs Ind | 2C Jun. 13 At Ind | 4 (2) May. 30 At Wash | 1C(5) AUG. 22 AT N.Y. | 18 May. 15 VS Chi |
| ASJHA Jones | 36 AUG. 5 AT SEA | 9 (2) AUG. 13 VS SEA | 4 (4) AUG. 10 AT WASH | 5 JUL. 1 At chi | 8 JUL. 24 VS L.A. | 9 (2) AUG. 5 At sea | 5 (2) AUG. 20 At chi | 2 JUN. 25 VS PHOE | 4 (3) AUG. 22 AT N.Y. | 2 (3) Jul. 27 VS Wash | 23 JUL. 27 VS WASH |
| KARA Lawson | 34 (2) AUG. 22 AT N.Y. | 7 Jun. 29 At Tulsa | | 1 (8) AUG. 20 At chi | 6 (3) AUG. 17 VS TULSA | 7 Jul. 14 At Ind | 8T JUL. 7 AT ATL | 3T(2) Jun. 13 At Ind | 4 (2) AUG. 3 At minn | 0 | 18 JUL. 17 VS ATL |
| RENEE Montgomery | 41T AUG. 22 AT N.Y. | 13C AUG. 3 At minn | 8 (2) AUG. 17 VS TULSA | 3C JUN. 6 VS S.A. | 7C JUN. 27 AT N.Y. | 7C JUN. 27 At N.Y. | 10C AUG. 5 At sea | 5C AUG. 15 VS IND | 5T(3) AUG. 15 VS IND | 1T(3) AUG. 22 AT N.Y. | 33C Aug. 3 At minn |
| DEMYA Walker | 26 May. 21 At Atl | 5 (2) JUL. 30 VS ATL | 6 (2) May. 27 Vs minn | 3 (3) AUG. 3 At minn | 4 JUN. 4 VS N.Y . | 6 JUN. 4 VS N.Y. | 3 May. 21 At Atl | 3 JUN. 4 VS N.Y. | 4 (2) JUL. 1 At Chi | 1 (5) AUG. 13 VS SEA | 13 Jul. 30 VS Atl |
| TAN White | 38 Jul. 20 VS N.Y. | 8 JUL. 6 At S.A. | 7 May. 27 Vs minn | 2 JUL. 24 VS L.A. | 5 (3) JUN. 4 VS N.Y. | 6 (3) JUL. 24 VS L.A. | 7T(2) JUL. 17 VS ATL | 4 JUN. 6 VS S.A. | 5 (3) JUL. 20 VS N.Y. | 1 (4) Jul. 20 VS N.Y. | 22 May. 27 VS Minn |
| SUN HIGH GAMES | 225 (4) AUG. 22 AT N.Y. | 38 (2) AUG. 3 At minn | 28 May. 27 Vs minn | 24 Aug. 3 At minn | 37 Jul. 7 At Atl | 51 AUG. 3 At Minn | 27 (2) AUG. 13 VS SEA | 14 Jun. 13 At Ind | 23 JUL. 30 VS ATL | 8 (2) AUG. 8 VS WASH | 105 May. 27 VS Minn |
| SUN Low Games | 200 (30) AUG. 20 At Chi | 20 AUG. 15 VS IND | 5 (2) JUL. 30 VS ATL | 5 JUN. 11 VS IND | 13 Jul. 1Jun. 13 At Chi | 24 Jun. 13 At Ind | 8 AUG. 3 At IND | 2 JUN. 20 At minn | 9 JUN. 20 At Phoe | 1 (3) Jul. 30 At Phoe | 62 VS ATL |
| OPPONENTS High games | 225 (4) AUG. 22 AT N.Y. | 41 Jul. 7 At atl | 24 (5) AUG. 5 AT SEA | 18 (2) JUL. 17 VS ATL | 40 Jul. 7 At Atl | 51 Jul. 7 At Atl | 28 JUL. 7 AT ATL | 13 (3) JUL. 30 VS ATL | 23 Jun. 13 At Ind | 6 (6) AUG. 10 At WASH | 111 AUG. 3 At minn |
| OPPONENTS Low games | 200 (30) Aug. 20 At chi | 22 (2) AUG. 17 Vs Tulsa | 4 AUG. 20 At chi | 2 Aug. 15 VS IND | 16 Jul. 14 At Indvs sea | 24 AUG. 13 VS TULS | 9 (2) AUG. 17 A VS WAS | 3 (4) Jul. 27 Sh at n.y. | 7 JUN. 27 Vs Tulsa | 0 (6) AUG. 17 VS CHI | 61 May. 15 |

"C" indicates a new career-high, "T" a tied career-high. Numbers in parentheses indicate the number of games in which a player or team has reached a given total (if more than once).



23

ConnecticutSun.com



CONNECTICUT SUN 2009

2009 TEAM PHOTO



2009 REGULAR SEASON STATISTICS

| | | | - FIELD G | ioals – | -3-POIN | r FG - | - FREE TH | ROWS – | – REBO | UNDS – | | | | | | | | |
|------------------|-------|-------|-----------|---------|---------|--------|-----------|--------|--------|--------|-------|-----|-------|-----|-----|-----|------------|--|
| PLAYER | GP-S | MIN | FGM-A | FG% | FGM-A | FG% | FTM-A | FT% | OFF | DEF | TOT | AST | PF-DQ | STL | TO | BLK | PTS/AVG | |
| Jones | 23-23 | 727 | 159-339 | .469 | 5-1 | .313 | 61-80 | .763 | 43 | 93 | 136 | 56 | 79-1 | 20 | 49 | 13 | 384/16.7 | |
| Gruda | 26-25 | 810 | 151-323 | .467 | 0-0 | - | 48-86 | .558 | 66 | 99 | 165 | 35 | 86-2 | 23 | 68 | 41 | 350/13.5 | |
| Whalen | 34-34 | 1000 | 141-328 | .430 | 22-83 | .265 | 115-129 | .891 | 40 | 116 | 156 | 156 | 87-0 | 43 | 63 | 5 | 419/12.3 | |
| White | 30-15 | 659 | 97-247 | .393 | 49-130 | .377 | 42-50 | .840 | 21 | 61 | 82 | 66 | 73-1 | 35 | 37 | 9 | 285/9.5 | |
| Jekabsone- | 27-16 | 644 | 97-234 | .415 | 39-99 | .394 | 22-28 | .786 | 12 | 66 | 78 | 59 | 61-1 | 9 | 48 | 0 | 255/9.4 | |
| Zogota | | | | | | | | | | | | | | | | | | |
| Phillips | 32-18 | 740 | 86-225 | .382 | 34-116 | .293 | 52-64 | .813 | 30 | 73 | 103 | 66 | 52-0 | 43 | 43 | 3 | 258/8.1 | |
| Holt | 23-7 | 380 | 40-123 | .325 | 13-50 | .260 | 44-53 | .830 | 13 | 61 | 74 | 44 | 39-0 | 9 | 14 | 2 | 137/6.0 | |
| Gardin | 33-23 | 596 | 58-159 | .365 | 10-39 | .256 | 54-89 | .607 | 54 | 89 | 143 | 39 | 57-0 | 25 | 38 | 24 | 180/5.5 | |
| Whitmore | 24-1 | 376 | 37-127 | .291 | 7-23 | .304 | 24-33 | .727 | 21 | 31 | 52 | 25 | 34-0 | 9 | 20 | 3 | 105/4.4 | |
| Turner | 7-0 | 144 | 8-39 | .205 | 4-25 | .160 | 8-10 | .800 | 4 | 11 | 15 | 14 | 12-0 | 5 | 4 | 0 | 28/4.0 | |
| Brow | 34-0 | 393 | 47-123 | .382 | 18-54 | .333 | 18-22 | .818 | 9 | 46 | 55 | 38 | 35-0 | 13 | 29 | 3 | 130/3.8 | |
| Black | 33-8 | 428 | 35-92 | .380 | 0-1 | .000 | 27-43 | .628 | 41 | 66 | 107 | 6 | 54-1 | 13 | 25 | 27 | 97/2.9 | |
| Ervin | 8-0 | 56 | 8-17 | .471 | 0-0 | | 0-2 | .000 | 4 | 9 | 13 | 0 | 5-0 | 1 | 2 | 0 | 16/2.0 | |
| Cirone | 4-0 | 23 | 2-5 | .400 | 1-3 | .333 | 2-3 | .667 | 0 | 5 | 5 | 4 | 3-0 | 2 | 0 | 0 | 7/1.8 | |
| SUN | 34- | 6,975 | 966-2,381 | .406 | 202-639 | .316 | 517-692 | .747 | 358 | 826 | 1,184 | 608 | 677-6 | 250 | 453 | 130 | 2,651/78.0 | |
| OPPONENTS | 34- | 6,975 | 953-2,236 | .426 | 157-488 | .322 | 591-746 | .792 | 329 | 945 | 1,274 | 525 | 684-7 | 248 | 549 | 125 | 2,654/78.1 | |

| | | | | | | | | | | | | | | | | | | | EER HI | | | |
|------------|-----|-------|-------|------|------|-------|-----|-----|------|------|-------|--------|------|------|------|-----|-------|-------|--------|--------|-------|-----|
| | | — SII | IGLE- | GAME | HIGH | 12 (1 | | | | - 1 | AVERA | GE PER | GAME | - | | (| (=2FI | , 1=1 | IED TH | IIS SF | ASUN) |) |
| PLAYER | MIN | REB | AST | ST | T0 | BLK | PTS | M | N R | REB | AST | STL | T0 | BLK | PTS | FG | FGA | FT | FTA | REB | AST | PTS |
| Jones | 39 | 12 | 5 | 3 | 6 | 2 | 28 | 31. | 65 | 5.9 | 2.4 | 0.87 | 2.1 | 0.57 | 16.7 | 13T | 220 | 9 | 13 | 12T | 7 | 31 |
| Gruda | 41 | 12 | 4 | 3 | 7 | 4 | 24 | 31. | 26 | 6.3 | 1.3 | 0.88 | 2.6 | 1.58 | 13.5 | 120 | 210 | 80 | 9C | 120 | 4T | 24C |
| Whalen | 41 | 12 | 9 | 5 | 5 | 1 | 22 | 29. | 4 4 | 4.6 | 4.6 | 1.26 | 1.9 | 0.15 | 12.3 | 13 | 18 | 13 | 16 | 12C | 13 | 33 |
| White | 33 | 8 | 6 | 5 | 4 | 1 | 20 | 22. | 0 2 | 2.7 | 2.2 | 1.17 | 1.2 | 0.30 | 9.5 | 10 | 19 | 11 | 13 | 10 | 7 | 26 |
| Jekabsone- | 37 | 7 | 7 | 1 | 6 | 0 | 23 | 23. | 92 | 2.9 | 2.2 | 0.33 | 1.8 | 0.00 | 9.4 | 90 | 17C | 30 | 7C | 70 | 70 | 23C |
| Zogota | | | | | | | | | | | | | | | | | | | | | | |
| Phillips | 32 | 6 | 7 | 5 | 4 | 1 | 19 | 23 | 1 3 | 3.2 | 2.1 | 1.34 | 1.3 | 0.09 | 8.1 | 6T | 120 | 5 | 7 | 8 | 70 | 19T |
| Holt | 25 | 8 | 5 | 2 | 3 | 1 | 18 | 16. | 5 3 | 3.2 | 1.9 | 0.39 | 0.6 | 0.09 | 6.0 | 7 | 14 | 60 | 60 | 8T | 8 | 19 |
| Gardin | 29 | 13 | 7 | 2 | 4 | 4 | 23 | 18. | 1 4 | 4.3 | 1.2 | 0.76 | 1.2 | 0.73 | 5.5 | 90 | 130 | 60 | 10C | 14 | 70 | 23C |
| Whitmore | 34 | 8 | 2 | 4 | 5 | 1 | 16 | 15. | 7 2 | 2.2 | 1.0 | 0.38 | 0.8 | 0.13 | 4.4 | 11 | 23 | 12 | 13 | 15 | 5 | 29 |
| Turner | 24 | 5 | 5 | 2 | 2 | 0 | 7 | 20. | 6 | 2.1 | 2.0 | 0.71 | 0.6 | 0.00 | 4.0 | 6 | 13 | 8 | 9 | 9 | 7 | 18 |
| Brown | 22 | 5 | 5 | 2 | 3 | 1 | 11 | 11. | 51 | 1.6 | 1.1 | 0.38 | 0.9 | 0.09 | 3.8 | 6 | 10 | 8 | 8 | 9 | 11 | 18 |
| Black | 26 | 9 | 1 | 2 | 3 | 3 | 11 | 13. | 0 3 | 3.2 | 0.2 | 0.39 | 0.8 | 0.82 | 2.9 | 50 | 80 | 4C | 4C | 90 | 10 | 11C |
| Ervin | 12 | 3 | 0 | 1 | 1 | 0 | 8 | 7.0 |) 1 | 1.6 | 0.0 | 0.13 | 0.3 | 0.00 | 2.0 | 4C | 60 | 00 | 20 | 30 | 00 | 8C |
| Cirone | 8 | 3 | 2 | 2 | 0 | 0 | 3 | 5.8 | 3 1 | 1.3 | 1.0 | 0.50 | 0.0 | 0.00 | 1.8 | 10 | 30 | 20 | 20 | 3C | 20 | 30 |
| SUN | 250 | 48 | 30 | 12 | 26 | 8 | 98 | 205 | .1 3 | 4.8 | 17.9 | 7.35 | 13.3 | 3.82 | 78.0 | 39 | 88C | 35 | 47 | 53 | 30C | 110 |
| OPPONENTS | 250 | 49 | 26 | 14 | 22 | 9 | 95 | 205 | .1 3 | 37.5 | 15.4 | 7.29 | 16.1 | 3.68 | 78.1 | 43 | 96 | 33T | 44 | 51 | 30 | 111 |

| CONNECTICUT SUN 2009 GAME-BY-GAME STATISTICS | | | | | | | | | | | | | | |
|---|--|---|----------------------------------|--|--|---|--|---|--|--|--|--|--|--|
| DATE | OPPONENT | TEAM/OPP | HOME | ROAD | TOTAL | HIGH SCORING | HIGH REBOUNDS | HIGH ASSISTS | OPPONENT SCORING | ATT. | | | | |
| Jun 6 Jun 7 | WASHINGTON @New York | L 70-82 W 66-57 | 0-1 0-1 | 0-0 1-0 | 0-1 1-1 | Jones-22 Whalen-14 | Whalen-6 Whalen-12 | Whalen-4 Whalen-2 Whitmore-2 Brown-2 Cirone-2 | Coleman-16 Christon-13 | 7,191 13,397 | | | | |
| Jun 14 Jun 16 | ATLANTA @Chicago | L 62-67 L 75-78 | 0-2 0-2 | 1-0 1-1 | 1-2 1-3 | Whalen-16 Jones-16 Whitmore-16 | Black-9 Jones-5 | Whalen-5 Whalen-8 | Lyttle-20 Perkins-25 | 6,429 2,396 | | | | |
| Jun 19 Jun 21 | CHICAGO SAN ANTONIO | W 91-61 W 71-58 | 1-2 2-2 | 1-1 1-1 | 2-3 3-3 | Jones-17 Jones-19 | Gardin-11 Black-8 Turner-3 Whalen-3 | Gardin-7 Jones-3 | Toliver-14 Young-22 | 5,892 6,928 | | | | |
| Jun 27 Jul 2 | ATLANTA @Indiana | W 82-68 L 53-67 | 3-2 3-2 | 1-1 1-2 | 4-3 4-4 | Jones-24 Whalen-11 | Jones-12 Black-8 White-3 Whalen-3 | Whalen-5 Brown-3 Sutton-Brown-14 | Castro Marques-16 Douglas-14 | 6,264 6,468 | | | | |
| Jul 5 | @Detroit | W 95-92(OT) | 3-2 | 2-2 | 5-4 | Gruda-23 Gruda-6 | Gardin-6 | Jones-5 | Smith-28 | 6,981 | | | | |
| Jul 7 | @Atlanta | L 67-72 | 3-2 | 2-3 | 5-5 | Jones-14 White-14 | Gruda-6 Jones-6 White-6 | Brown-4 | Holdsclaw-19 | 6,225 | | | | |
| Jul 11 Jul 14 | DETROIT LOS ANGELES | L 77-79(OT) W 82-71 | 3-3 4-3 | 2-3 2-3 | 5-6 6-6 | Jones-23 Jones-24 | Jones-10 Gruda-6 Whalen-5 | Whalen-3 Jones-5 | Smith-25 Milton-Jones-19 | 6,342 6,612 | | | | |
| Jul 17 | @San Antonio | W 72-64 | 4-3 | 3-3 | 7-6 | Jones-17 | Gruda-7 Whalen-7 | Jones-5 Whalen-5 | Hammon-24 | 9,524 | | | | |
| Jul 19 | INDIANA | W 67-61 | 5-3 | 3-3 | 8-6 | Whalen-15 | Gruda-9 | Whalen-6 Hoffman-15 | Douglas-15 | 6,517 | | | | |
| Jul 22 Jul 28 | SACRAMENTO PHOENIX | W 83-75 L 80-95 | 6-3 6-4 | 3-3 3-3 | 9-6 9-7 | Jones-28 Jekabsone-15 | Jones-10 Whalen-8 | Phillips-7 Holt-4 Whalen-4 | Powell-18 Pondexter-29 | 5,675 7,739 | | | | |
| Jul 30 | @Indiana | L 85-94(OT) | 6-4 | 3-4 | 9-8 | Jones-21 | Gruda-10 | Holt-3 Jones-3 Gruda-3 Whalen-3 Jekabsone-3 | Douglas-32 | 6,538 | | | | |
| Aug 1 Aug 2 Aug 7 | @Chicago @Detroit @Minnesota | L 72-84 W 83-65 L 88-95 | 6-4 6-4 6-4 | 3-5 4-5 4-6 | 9-9 10-9 10-10 | White-16 Whalen-22 Gruda-21 Jones-6 | White-6 Gruda-8 Gruda-6 | Jekabsone-6 Wha len-4 Jekabsone-7 | Dupree-23 Nolan-20 Montgomery-24 | 3,071 7,814 8,134 | | | | |
| Aug 9 Aug 13 Aug 14 Aug 19 Aug 21 Aug 22 | WASHINGTON SEATTLE @Washington NEW YORK @New York MINNESOTA | W 96-67 W 64-53 L 89-91(20T) W 74-69 L 83-85(0T) W 98-94 | 7-4 8-4 9-4 9-4 10-4 | 4-6 4-6 4-7 4-7 4-8 4-8 | 11-10 12-10 12-11 13-11 13-12 14-12 | Whalen-16 Gruda-14 Jones-23 Whalen-20 Gruda-24 Gruda-21 Whalen-21 | Holt-8 Jones-10 Gruda-10 Whalen-10 Gruda-12 Gruda-9 | Whalen-5 Whalen-7 Whalen-5 White-6 Whalen-7 Whalen-8 Wiggins-21 | Beard-18 Wright-13 Beard-26 Kraayeveld-13 Christon-23 Humphrey-21 | 6,528 6,983 9,738 6,050 9,355 7,803 | | | | |
| Aug 25 Aug 27 Aug 29 | DETROIT @Seattle @Phoenix | L 70-90 L 74-86 L 84-95 | 10-5 10-5 10-5 | 4-8 4-9 4-10 | 14-13 14-14 14-15 | Gruda-19 Whalen-18 Jekabsone-23 | Gardin-7 Gardin-8 Gardin-13 Gardin-3 Whalen-3 | Whalen-8 Whalen-5 Brown-3 | Smith-19 Bird-21 Taurasi-21 | 6,811 6,588 9,977 | | | | |
| Aug 30 Sep 1 | @Los Angeles @Sacramento | L 81-91 L 70-90 | 10-5 10-5 | 4-11 4-12 | 14-16 14-17 | Jekabsone-21 Gruda-13 White-13 | Gruda-7 Gruda-5 Phillips-3 | Whalen-9 Brown-3 Jekabsone-3 | Thompson-21 Brunson-32 | 11,072 6,015 | | | | |
| Sep 4 Sep 11 | NEW YORK @Atlanta | W 88-85(OT) L 64-88 | 11-5 11-5 | 4-12 4-13 | 15-17 15-18 | Jekabsone-23 Gruda-16 | Jekabsone-7 Gruda-6 | Whalen-7 Jekabsone-2 White-2 Whalen-2 Phillips-2 | Christon-22 McCoughtry-18 | 6,685 8,644 | | | | |
| Sep 13 | INDIANA | W 95-85 | 12-5 | 4-13 | 16-18 | Gardin-23 | Gardin-8 | Phillips-7 Murphy-13 Dixon-13 Davenport-13 | Catchings-13 | 9,047 | | | | |



ConnecticutSun.com

SUN HISTORY

TEAM NOTES:
Asjha Jones represents the Eastern Conference at the 2009 WNBA All-Star Game, held at the Mohegan Sun Arena.
Lindsay Whalen becomes the 12th player in league history to reach 900 career assists during a victory over Seattle (8/13).
Asjha Jones sets a record with 18 consecutive games scoring in double-figures. The streak began on June 16th and ended on August 13th.
The Connecticut Sun endures its first losing season and fails to make the playoffs for the first time since relocating to Connecticut in 2003.



CONNECTICUT SUN 2009

2009 CONNECTICUT SUN STARTING LINEUPS

| GUARD | GUARD | FORWARD | FORWARD | CENTER | RECORD |
|--------|----------|------------------|---------|----------|--------|
| Whalen | Phillips | Gardin | Jones | Black | 4-4 |
| Whalen | Phillips | Gardin | Jones | Whitmore | 1-0 |
| Whalen | Phillips | Gardin | Jones | Gruda | 0-3 |
| Whalen | Phillips | Holt | Jones | Gruda | 4-2 |
| Whalen | White | Jekabsone-Zogota | Jones | Gruda | 3-2 |
| Whalen | White | Jekabsone-Zogota | Gardin | Gruda | 3-7 |
| Whalen | White | Jekabsone-Zogota | Holt | Gruda | 1-0 |
| Whalen | Holt | Jekabsone-Zogota | Gardin | Gruda | 1-0 |

GAMES MISSED TO INJURIES (33):

Amber Holt (right hand fracture), 11 games, 6/6-7/11; Tamika Whitmore (right knee injury), 10 games, 7/11-8/7; Chante Black (left elbow sprain), 1 game, 6/27; Asjha Jones (left Achilles strain), 11 games, 8/19-9/13

CONNECTICUT SUN MISCELLANEOUS STATISTICS

| | RECORD | HOME | ROAD | OT |
|---------|--------|------|------|-----|
| OVERALL | 16-18 | 12-5 | 4-13 | 2-4 |
| EASTERN | 10-12 | 7-4 | 3-8 | 2-4 |
| WESTERN | 6-6 | 5-1 | 1-5 | |

TEAM WINNING & LOSING STREAKS

| | OVERALL | HOME | ROAD |
|-------|--------------------------|---------------------------|--------------------------|
| | Win - 1 | Win - 2 | Loss - 8 |
| Long: | Win - 4 | Win - 4 | Win - 1 |
| | Loss - 5 | Loss - 2 | Loss - 8 |
| Last: | Win - 09/13 vs IND 95-85 | Win - 09/13 vs IND 95-85 | Win - 08/02 @ DET 83-65 |
| | Loss - 09/11 @ ATL 64-88 | Loss - 08/25 vs DET 70-90 | Loss - 09/11 @ ATL 64-88 |

| | WON | LOST | OFFENSE | VS OPP | HOME ATT | ENDANCE |
|--------|-----|------|----------|------------|----------|---------|
| May | 0 | 0 | 70+13-14 | .500+ 7-10 | 17 | Games |
| June | 4 | 3 | 70< 3-4 | .500< 8-7 | 115,496 | Total |
| July | 5 | 5 | DEFENSE | | 6,794 | Average |
| August | 5 | 8 | 70+ 6-16 | | 9,047 | High |
| | | | 70< 10-2 | | | |

| MARGINS | 1 | 2 | 3 | 4 | 5 | 6 | 7 | 8 | 9 | 10 | 11 | 12 | 13 | 14 | 15 | 16 | 17 | 18 | 19 | 20 | 21 | 22 | 23 |
|----------|----|----|----|----|----|----|----|----|----|----|----|----|----|----|----|----|----|----|----|----|----|----|-----|
| Won By: | | | 2 | 1 | 1 | 1 | | 2 | 1 | 1 | 2 | | 1 | 1 | | | | 1 | | | | | |
| Lost By: | | 3 | 1 | | 2 | | 1 | 1 | 1 | 1 | 3 | | 1 | 1 | | | | | 2 | | | | |
| | 24 | 25 | 26 | 27 | 28 | 29 | 30 | 31 | 32 | 33 | 34 | 35 | 36 | 37 | 38 | 39 | 40 | 41 | 42 | 43 | 44 | 45 | 46+ |
| Won By: | | | | | | 1 | 1 | | | | | | | | | | | | | | | | |
| Lost By: | 1 | | | | | | | | | | | | | | | | | | | | | | |

| AT START | OF: | OVERALL | HOME | ROAD | FG% | OVERALL | HOME | ROAD |
|----------------------|---------|---------|------|------|--------|---------|------|------|
| 2 nd Qtr. | Ahead: | 7-2 | 5-1 | 2-1 | -44% | 11-16 | 7-5 | 4-11 |
| | Behind: | 7-16 | 5-4 | 2-12 | 45-49% | 4-2 | 4-0 | 0-2 |
| | Tied: | 2-0 | 2-0 | 0-0 | 50-54% | 0-0 | 0-0 | 0-0 |
| 3rd Qtr. | Ahead: | 9-2 | 8-1 | 1-1 | 55-59% | 1-0 | 1-0 | 0-0 |
| | Behind: | 6-15 | 4-3 | 2-12 | +60% | 0-0 | 0-0 | 0-0 |
| | Tied: | 1-1 | 0-1 | 1-0 | | | | |
| 4 th Qtr. | Ahead: | 12-3 | 9-1 | 3-2 | | | | |
| | Behind: | 4-13 | 3-4 | 1-9 | | | | |
| | Tied* | 0-7 | 0-0 | 0-7 | | | | |

| PLAYER Chante Black | Minutes 26C Jul. 11 VS Det | FIELD GOALS 5C JUN. 21 VS S.A. | FREE Throws 4C Aug. 22 VS Min | offensive 5C JUN. 21 VS S.A. | REBOUNDS DEFENSIVE 6C JUN. 14 VS ATL | total 9C JUN. 14 VS Atl | ASSISTS 1C(6) SEP. 4 VS N.Y. | STEALS 2C(2) AUG. 1 @ Chi | TO 3C(2) SEP. 1 @ SAC | BLOCKED Shots 3C(2) AUG. 22 VS MIN | Points 11C Jun. 21 VS S.A. |
|-------------------------------|--|--|---|--|--|---|--|------------------------------------|---------------------------------------|--|--|
| KIESHA Brown | 22 SEP. 13 VS IND | 4 (4) SEP. 1 @ SAC | 3 JUN. 16 @ Chi | 2T Jul. 28 VS Phoe | 4 (3) AUG. 1 @ CHI | 5 AUG. 1 @ Chi | 5 SEP. 13 VS IND | 2 (2) JUL. 7 @ ATL | 3 (2) SEP. 13 VS IND | 1T(3) AUG. 30 @ L.A. | 11 (2) SEP. 1 @ SAC |
| KRISTI Cirone | 8C(2) JUN. 16 @ Chi | 1C(2) JUN. 14 VS ATL | 2C JUN. 16 @ Chi | OC | 3C JUN. 6 VS WASH | 3C JUN. 6 VS WASH | 2C JUN. 7 @ N.Y. | 2C JUN. 6 VS WASH | 0C | 0C | 3C JUN. 6 VS WASH |
| LAUREN Ervin | 12C JUN. 19 VS CHI | 4C JUN. 19 VS CHI | oc Jun. 27 Vs Atl | 1C(4) JUN. 21 VS S.A. | 2C(3) JUN. 7 @ N.Y. | 3C JUN. 7 @ N.Y. | 0C | 1C JUN. 27 VS ATL | 1C(2) | OC | 8C Jun. 19 VS Chi |
| KERRI Gardin | 29C(2) SEP. 13 VS IND | 9C SEP. 13 VS IND | 6C AUG. 29 @ Phoe | 6 AUG. 29 @ PHOE | 9C JUN. 19 VS CHI | 13 AUG. 29 @ Phoe | 7C JUN. 19 VS CHI | 2 (7) SEP. 11 @ ATL | 4T(2) AUG. 25 VS DET | 4C AUG. 19 VS N.Y. | 23C SEP. 13 VS IND |
| SANDRINE Gruda | 41C AUG. 14 @ WASH | 12C AUG. 21 @ N.Y. | 8C SEP. 11 @ ATL | 5 (2) JUL. 30 @ IND | 9C AUG. 29 @ Phoe | 12C AUG. 21 @ N.Y. | 4T(2) AUG. 22 VS MIN | 3 JUL. 30 @ IND | 7C AUG. 22 VS MIN | 4C AUG. 19 VS N.Y. | 24C AUG. 21 @ N.Y. |
| AMBER Holt | 25 (3) JUL. 22 VS SAC | 5 (2) SEP. 4 VS N.Y. | 6C SEP. 4 VS N.Y. | 2 (5) SEP. 4 VS N.Y. | 8C AUG. 9 VS WASH | 8T AUG. 9 VS WASH | 5 SEP. 4 VS N.Y. | 2T Jul. 19 VS IND | 3T AUG. 19 VS N.Y. | 1 (2) SEP. 13 VS IND | 18 SEP. 4 VS N.Y. |
| ANETE Jekabsone- Zogota | 37C SEP. 4 VS N.Y. | 9C AUG. 29 @ PHOE | 3C(2) SEP. 4 VS N.Y. | 3C JUL. 30 @ IND | 7C SEP. 4 VS N.Y. | 7C SEP. 4 VS N.Y. | 7C AUG. 7 @ MIN | 1C(9) SEP. 13 VS IND | 6C AUG. 9 VS WASH | 0C | 23C(2) SEP. 4 VS N.Y. |
| ASJHA Jones | 39 Jul. 11 VS Det | 13T JUL. 22 VS SAC | 8 JUN. 6 VS WASH | 5 JUL. 22 VS SAC | 9C JUN. 27 VS ATL | 12T JUN. 27 VS ATL | 5 (3) JUL. 17 @ S.A. | 3T Jul. 2 @ IND | 6 JUN. 16 @ Chi | 2 (2) AUG. 13 VS SEA | 28 Jul. 22 VS SAC |
| ERIN Phillips | 32C AUG. 14 @ WASH | 6T(2) JUL. 5 @ DET | 4 (4) AUG. 25 VS DET | 4C JUN. 14 VS ATL | 6C AUG. 21 @ N.Y. | 6 (5) SEP. 4 VS N.Y. | 7C(2) SEP. 13 VS IND | 5C JUL. 14 VS L.A. | 4T(2) AUG. 14 @ WASH | 1T(3) SEP. 13 VS IND | 19T JUL. 5 @ Det |
| BARBARA Turner | 24 JUN. 16 @ Chi | 2 (2) JUN. 19 VS CHI | 3 JUN. 7 @ N.Y. | 2 JUN. 16 @ Chi | 4 JUN. 21 VS S.A. | 5 JUN. 21 VS S.A. | 5 JUN. 16 @ Chi | 2 JUN. 19 VS CHI | 2 JUN. 14 VS ATL | 0 | 7 (2) JUN. 19 VS CHI |
| LINDSAY Whalen | 41C AUG. 14 @ WASH | 9 AUG. 2 @ Det | 10 (2) AUG. 19 VS N.Y. | 5T JUN. 7 @ N.Y. | 9 AUG. 19 VS N.Y. | 12C JUN. 7 @ N.Y. | 9 AUG. 30 @ L.A. | 5T JUN. 16 @ Chi | 5 Jul. 11 VS Det | 1 (5) SEP. 11 @ ATL | 22 AUG. 2 @ DET |
| TAN White | 33 (2) AUG. 30 @ L.A. | 8 AUG. 30 @ L.A. | 6 JUL. 5 @ DET | 3 AUG. 30 @ L.A. | 8C Aug. 19 VS N.Y. | 8 AUG. 19 VS N.Y. | 6 AUG. 19 VS N.Y. | 5T AUG. 22 VS MIN | 4 (2) SEP. 1 @ SAC | 1 (9) SEP. 11 @ ATL | 20 AUG. 30 @ L.A. |
| TAMIK A Whitmore | 34 JUN. 27 VS ATL | 5 JUN. 16 @ Chi | 4 (2) JUN. 16 @ Chi | 2 (4) AUG. 14 @ WASH | 6 JUN. 7 @ N.Y. | 8 JUN. 7 @ N.Y. | 2 (7) AUG. 29 @ Phoe | 4 JUN. 27 VS ATL | 5 JUN. 6 VS WASH | 1 (3) SEP. 1 @ SAC | 16 JUN. 16 @ Chi |
| SUN High games | 250 AUG. 14 @ WASH | 36 (3) SEP. 13 VS IND | 29 AUG. 22 VS MIN | 19 Jul. 28 VS Phoe | 35 AUG. 21 @ N.Y. | 48 AUG. 21 @ N.Y. | 30 Jun. 19 Vs chi | 12 JUN. 27 VS ATL | 26 Jul. 19 VS IND | 8 AUG. 19 VS N.Y. | 98 Aug. 22 VS Min |
| SUN Low games | 200 (28) SEP. 13 VS IND | 19 Jul. 2 @ IND | 5 JUN. 21 VS S.A. | 5 (2) AUG. 19 VS N.Y. | 17 (2) Aug. 7 @ Min | 24 JUN. 16 @ Chi | 10 (2) JUL. 11 VS DET | 3 JUL. 17 @ S.A. | 5 AUG. 2 @ DET | 1 (3) AUG. 7 @ MIN | 53 JUL. 2 @ IND |
| OPPONENTS High games | 250 AUG. 14 @ WASH | 37 JUL. 5 @ Det | 33 AUG. 29 @ Phoe | 18 AUG. 2 @ Det | 37 Jul. 11 VS Det | 49 JUL. 11 VS DET | 26 AUG. 30 @ L.A. | 14 JUL. 7 @ ATL | 22 (3) AUG. 25 VS DET | 9 AUG. 30 @ L.A. | 95 (3) AUG. 29 @ Phoe |
| OPPONENTS Low games | 200 (28) SEP. 13 VS IND | 17 AUG. 13 VS SEA | 7 AUG. 19 VS N.Y. | 5 (3) JUN. 27 VS ATL | 13 SEP. 13 VS IND | 24 SEP. 13 VS IND | 7 JUN. 21 VS S.A. | 1 AUG. 2 @ Det | 8 AUG. 1 @ Chi | 1 (6) SEP. 13 VS IND | 53 AUG. 13 VS SEA |

"C" indicates a new career-high, "T" a tied career-high.

2009 GAME HIGHS



ConnecticutSun.com

ConnecticutSun.com

Numbers in parentheses indicate the number of games in which a player or team has reached a given total (if more than once).



SUN HISTORY

2013 MEDIA GUIDE

CONNECTICUT SUN 2008

2008 TEAM PHOTO



2008 REGULAR SEASON STATISTICS

| | | | | - FIE | LD GO | ALS – | -3- | POINT | FG - | - FRE | E THE | OWS - | – RE | BOU | NDS – | | | | | | | | |
|------------------|----|----|-------|-------|-------|-------|-----|-------|------|-------|-------|-------|------|-----|-------|-----|-----|----|-----|-----|-----|-------|------|
| PLAYER | G | GS | MIN | FG | FGA | PCT | FG | FGA | PCT | F | FTA | PCT | OFF | DEF | TOT | AST | PF | DQ | STL | TO | BLK | PTS | AVG |
| Jones | 33 | 33 | 963 | 223 | 461 | .484 | 5 | 23 | .217 | 110 | 139 | .791 | 73 | 128 | 201 | 81 | 85 | 2 | 20 | 74 | 26 | 561 | 17.0 |
| Whalen | 31 | 31 | 908 | 141 | 306 | .461 | 27 | 80 | .338 | 126 | 157 | .803 | 33 | 141 | 174 | 166 | 87 | 0 | 45 | 58 | 1 | 435 | 14.0 |
| Whitmore | 34 | 33 | 911 | 160 | 392 | .408 | 34 | 108 | .315 | 75 | 96 | .781 | 40 | 121 | 161 | 47 | 95 | 1 | 20 | 68 | 13 | 429 | 12.6 |
| Turner | 34 | 6 | 663 | 80 | 192 | .417 | 44 | 118 | .373 | 69 | 89 | .775 | 23 | 85 | 108 | 52 | 62 | 0 | 12 | 40 | 14 | 273 | 8.0 |
| Holt | 34 | 34 | 714 | 81 | 199 | .407 | 25 | 76 | .329 | 35 | 45 | .778 | 37 | 68 | 105 | 65 | 67 | 0 | 15 | 31 | 5 | 222 | 6.5 |
| Gruda | 31 | 1 | 476 | 81 | 178 | .455 | 0 | 0 | | 31 | 57 | .544 | 44 | 66 | 110 | 28 | 56 | 0 | 19 | 41 | 26 | 193 | 6.2 |
| Abrosimova | 6 | 0 | 107 | 11 | 36 | .306 | 2 | 12 | .167 | 10 | 12 | .833 | 3 | 17 | 20 | 12 | 13 | 0 | 8 | 11 | 0 | 34 | 5.7 |
| Phillips | 8 | 0 | 86 | 13 | 28 | .464 | 6 | 12 | .500 | 9 | 11 | .818 | 9 | 8 | 17 | 3 | 7 | 0 | 4 | 6 | 1 | 41 | 5.1 |
| Carey | 33 | 3 | 499 | 47 | 111 | .423 | 34 | 83 | .410 | 9 | 10 | .900 | 4 | 36 | 40 | 47 | 24 | 0 | 8 | 22 | 1 | 137 | 4.2 |
| Anderson | 24 | 1 | 367 | 35 | 126 | .278 | 16 | 69 | .232 | 11 | 15 | .733 | 11 | 47 | 58 | 26 | 17 | 0 | 7 | 16 | 1 | 97 | 4.0 |
| Gardin | 34 | 15 | 540 | 47 | 133 | .353 | 21 | 56 | .375 | 22 | 41 | .537 | 38 | 73 | 111 | 41 | 56 | 0 | 29 | 45 | 7 | 137 | 4.0 |
| Raymond | 34 | 1 | 374 | 30 | 72 | .417 | 0 | 2 | .000 | 24 | 41 | .585 | 48 | 51 | 99 | 13 | 40 | 0 | 10 | 26 | 1 | 84 | 25 |
| Page | 3 | 0 | 12 | 3 | 5 | .600 | 0 | 0 | | 0 | 0 | | 2 | 4 | 6 | 0 | 3 | 0 | 0 | 2 | 0 | 6 | 2.0 |
| Swanier | 25 | 6 | 231 | 13 | 47 | .277 | 7 | 30 | .233 | 8 | 10 | .800 | 5 | 24 | 29 | 26 | 17 | 0 | 14 | 20 | 1 | 41 | 1.6 |
| SUN | 34 | - | 6,850 | 965 | 2,286 | .422 | 221 | 669 | .330 | 539 | 723 | .746 | 370 | 869 | 1239 | 607 | 629 | 3 | 211 | 487 | 97 | 2,690 | 79.1 |
| OPPONENTS | 34 | - | 6,850 | 955 | 2,284 | .418 | 159 | 496 | .321 | 472 | 638 | .740 | 360 | 840 | 1200 | 554 | 703 | 9 | 252 | 499 | 104 | 2,541 | 74.7 |

| | | | | | | | | — CAREER HIGHS — | | | | | | | | | | | | | | |
|------------|-----|-------|-------|------|------|-----|-----|------------------|----------------------|------|------|------|------|-----------------------------|--|-----|-----|-----|-----|-----|-----|------|
| | | — SIN | IGLE- | GAME | HIGH | s — | | | — AVERAGE PER GAME — | | | | | (C=SET, T=TIED THIS SEASON) | | | | | | 1 | | |
| PLAYER | MIN | REB | AST | ST | T0 | BLK | PTS | MIN | REB | AST | STL | TO | BLK | PTS | | FG | FGA | FT | FTA | REB | AST | PTS |
| Jones | 37 | 10 | 5 | 3 | 6 | 4 | 30 | 29.2 | 6.1 | 2.5 | 0.61 | 2.2 | 0.79 | 17.0 | | 130 | 21T | 9 | 13 | 12 | 7 | 31 |
| Whalen | 36 | 10 | 9 | 4 | 6 | 1 | 33 | 29.3 | 5.6 | 5.4 | 1.45 | 1.9 | 0.03 | 14.0 | | 13 | 18 | 130 | 160 | 10T | 13 | 33T |
| Whitmore | 37 | 12 | 5 | 2 | 7 | 2 | 28 | 26.8 | 4.7 | 1.4 | 0.59 | 2.0 | 0.38 | 12.6 | | 11T | 23 | 12 | 13T | 15 | 5T | 29 |
| Turner | 33 | 9 | 4 | 2 | 3 | 2 | 18 | 19.5 | 3.2 | 1.5 | 0.35 | 1.2 | 0.41 | 8.0 | | 60 | 130 | 8 | 9T | 9T | 7 | 18C |
| Holt | 32 | 8 | 8 | 2 | 3 | 2 | 19 | 21.0 | 3.1 | 1.9 | 0.44 | 0.9 | 0.15 | 6.5 | | 70 | 14C | 5C | 5C | 80 | 80 | 19C |
| Gruda | 26 | 11 | 4 | 4 | 4 | 2 | 16 | 15.4 | 3.5 | 0.9 | 0.61 | 1.3 | 0.84 | 6.2 | | 60 | 11C | 60 | 70 | 11C | 4C | 16C |
| Abrosimova | 22 | 6 | 6 | 4 | 3 | 0 | 9 | 17.8 | 3.3 | 2.0 | 1.33 | 1.8 | 0.00 | 5.7 | | 10 | 23 | 12 | 18 | 15 | 9 | 27 |
| Phillips | 20 | 8 | 2 | 2 | 2 | 1 | 18 | 10.8 | 2.1 | 0.4 | 0.50 | 0.8 | 0.13 | 5.1 | | 6 | 9 | 5T | 7C | 80 | 6 | 19 |
| Carey | 32 | 3 | 7 | 2 | 3 | 1 | 18 | 15.1 | 1.2 | 1.4 | 0.24 | 0.7 | 0.03 | 4.2 | | 60 | 10C | 2T | 2T | 5 | 70 | 18C |
| Anderson | 29 | 7 | 5 | 2 | 4 | 1 | 13 | 15.3 | 2.4 | 1.1 | 0.29 | 0.7 | 0.04 | 4.0 | | 4C | 11C | 30 | 30 | 70 | 50 | 13C |
| Gardin | 28 | 14 | 5 | 3 | 4 | 3 | 14 | 15.9 | 3.3 | 1.2 | 0.85 | 1.3 | 0.21 | 4.0 | | 50 | 90 | 5C | 70 | 14C | 50 | 14C |
| Raymond | 27 | 9 | 2 | 2 | 4 | 1 | 11 | 11.0 | 2.9 | 0.4 | 0.29 | 0.8 | 0.03 | 2.5 | | 9 | 15 | 8 | 11 | 14 | 5 | 22 |
| Page | 6 | 4 | 0 | 0 | 1 | 0 | 4 | 4.0 | 2.0 | 0.0 | 0.00 | 0.7 | 0.00 | 2.0 | | 20 | 30 | 00 | 00 | 4C | 00 | 4C |
| Swanier | 25 | 4 | 4 | 2 | 4 | 1 | 1 | 9.2 | 1.2 | 1.0 | 0.56 | 0.8 | 0.04 | 1.6 | | 30 | 90 | 40 | 4C | 4C | 4C | 7C |
| SUN | 225 | 53 | 27 | 12 | 24 | 8 | 109 | 201.5 | 36.4 | 17.9 | 6.21 | 14.3 | 2.85 | 79.1 | | 39 | 87 | 35T | 47 | 53C | 270 | 110 |
| OPPONENTS | 225 | 48 | 26 | 15 | 22 | 8 | 102 | 201.5 | 35.3 | 16.3 | 7.41 | 14.7 | 3.06 | 74.7 | | 43 | 96 | 33 | 44 | 51 | 30 | s111 |

| DATE | OPPONENT | TEAM/OPP | HOME | ROAD |
|-----------------|--------------|--------------|------|------|
| May 17 | ATLANTA | W100-67 | 1-0 | 0-0 |
| May 18 | @New York | W 77-63 | 1-0 | 1-0 |
| May 24 | SACRAMENTO | W 87-64 | 2-0 | 1-0 |
| | | | | |
| May 27 | INDIANA | L 46-75 | 2-1 | 1-0 |
| May 30 | NEW YORK | W 89-84 | 3-1 | 1-0 |
| Jun 1 | @Chicago | W 75-73 | 3-1 | 2-0 |
| | | | | |
| Jun 6 | MINNESOTA | W 78-77 | 4-1 | 2-0 |
| hun 0 | WACHINGTON | W 07 70 | F 1 | 2.0 |
| Jun 8 | WASHINGTON | W 87-79 | 5-1 | 2-0 |
| Jun 10 | @Minnesota | W 75-66 | 5-1 | 3-0 |
| Jun 13 | @Los Angeles | L 93-98(OT) | 5-1 | 3-1 |
| Jun 16 | @Seattle | W 74-67 | 5-1 | 4-1 |
| Jun 18 | @Phoenix | L 81-102 | 5-1 | 4-2 |
| Jun 20 | @Sacramento | W 72-56 | 5-1 | 5-2 |
| Jun 24 | DETROIT | W 85-68 | 6-1 | 5-2 |
| Jun 24 | @Detroit | L 61-70 | 6-1 | 5-3 |
| Jun 27 | ATLANTA | W109-101(OT) | 7-1 | 5-3 |
| 5011 27 | | 1005 101(01) | / 1 | 55 |
| Jun 29 | PHOENIX | L 80-87 | 7-2 | 5-3 |
| Jul 1 | HOUSTON | W 78-68 | 8-2 | 5-3 |
| Jul 5 | @Indiana | L 74-81 | 8-2 | 5-4 |
| | - | | | |
| Jul 8 | @Detroit | L 82-88 | 8-2 | 5-5 |
| Jul 13 | @Washington | L 64-69 | 8-2 | 5-6 |
| Jul 15 | NEW YORK | L 71-77 | 8-3 | 5-6 |
| Jul 18 | @Chicago | L 65-73 | 8-3 | 5-7 |
| L-1 - 0 | CHICAGO | W 74 (7 | 0.7 | |
| Jul 20 | CHICAGO | W 74-67 | 9-3 | 5-7 |
| Jul 24 | LOS ANGELES | W 87-61 | 10-3 | 5-7 |
| Jul 27 | @Washington | W 82-60 | 10-3 | 6-7 |
| Aug 28 | @Indiana | W 84-58 | 10-3 | 7-7 |
| Aug 29 | @Atlanta | W 98-72 | 10-3 | 8-7 |
| Aug 31 | SEATTLE | W 80-76 | 11-3 | 8-7 |
| Sep 5 | CHICAGO | W 80-75 | 12-3 | 8-7 |
| Sep 7 | SAN ANTONIO | L 73-85 | 12-4 | 8-7 |
| Sep 9 | @Houston | L 68-75 | 12-4 | 8-8 |
| Sep 11 | @San Antonio | L 74-78 | 12-4 | 8-9 |
| Sep 13 | WASHINGTON | W 87-81 | 13-4 | 8-9 |
| - 40 10 | | | | |
| | | | | |
| PLAYOFFS | | | | |
| | | | HIGH | HIGH |

2008 REGULAR SEASON RESULTS

| DATE Sep 18 | OPPONENT @New York | SCORE L 72-63 | HIGH SCORER Whitmore-16 | HIGH REBOUNDER Jones-6 |
|------------------|------------------------------|-------------------------|--------------------------------------|--------------------------------------|
| Sep 20 Sep 22 | NEW YORK NEW YORK | W 73-70 L 66-62 | Jones-16 Whalen-19 | Whitmore-6 Whitmore-6 Jones-11 |

TEAM NOTES:

· Connecticut Sun wins more than 20 games for the third time since relocating from Orlando prior to the 2003 season

• Connecticut Sun qualifies for the playoffs for the sixth straight year.

· Lindsay Whalen finishes second to Candace Parker in the closest WNBA MVP race in league history. Whalen is named to All-WNBA First Team.

 Asjha Jones is selected to the All-WNBA Second Team. Connecticut Sun guard Amber Holt is named to the All-Rookie Team



2013 MEDIA GUIDE | 80

ConnecticutSun.com

ConnecticutSun.com

| TOTAL SCORING REBOUNDS ASSISTS SCORING ATT. 1-0 Whitmore-22 Whitmore-10 Gardin-7 Whalen-8 Lennox-17 7,420 2-0 Whitmore-17 Gardin-7 Whalen-8 Christon-14 10,460 3-0 Whalen-21 Holt -7 Whitmore-5 Brunson-19 6,402 3-1 Whalen-11 Jones-7 Whalen-5 Douglas-23 5,245 4-1 Whitmore-18 Jones-8 Whalen-7 Gardin-7 Kassistis 7,052 5-1 Whitmore-19 Whalen-7 Whalen-7 Perkins-21 2,276 Whalen-19 Whalen-7 Whalen-7 Augustus-22 6,327 7-1 Jones-20 Whalen-7 Whalen-7 Currie-28 7,174 8-1 Jones-20 Whitmore-12 Whalen-7 Leslie-22 8,702 9-2 Jones-15 Raymon-9 Whitmore-4 Jackson-26 6,872 9-3 Jones-18 Turrer-5 Whalen-5 Turasi-32 |
|---|
| 2-0 Whitmore-17 Gardin-7 Whalen-8 Christon-14 10,460 3-0 Whalen-21 Holt -7 Whitmore-5 Brunson-19 6,402 3-1 Whalen-11 Jones-7 Whalen-5 Douglas-23 5,245 4-1 Whitmore-18 Jones-8 Whalen-7 Carson-15 7,052 5-1 Whitmore-19 Whalen-7 Whalen-7 Perkins-21 2,276 Whalen-19 Whalen-7 Malen-8 Augustus-22 6,327 6-1 Jones-25 Whalen-7 Whalen-7 Currie-28 7,174 8-1 Jones-16 Whalen-7 Whalen-7 Currie-28 7,174 8-1 Jones-20 Whitmore-12 Whalen-6 Wiggins-22 7,186 8-2 Whalen-20 Whalen-7 Jones-3 Leslie-22 8,702 9-3 Jones-15 Raymond-9 Whitmore-4 Jackson-26 6,872 9-3 Jones-18 Turrer5 Whalen-5 Turasi-32 4,478 10- |
| 2-0 Whitmore-17 Gardin-7 Whalen-8 Christon-14 I0,460 3-0 Whalen-21 Holt -7 Whitmore-5 Brunson-19 6,402 3-1 Whalen-11 Jones-7 Whalen-5 Douglas-23 5,245 4-1 Whitmore-18 Jones-8 Whalen-7 Carson-15 7,052 5-1 Whitmore-19 Whalen-7 Whalen-7 Perkins-21 2,276 Whalen-19 Whalen-7 Whalen-7 Perkins-21 2,276 Whalen-19 Whalen-7 Mugustus-22 6,327 Malen-19 Whalen-7 Whalen-7 Currie-28 7,174 Anderson-5 Wittmore-12 Whalen-7 Currie-28 7,174 8-1 Jones-20 Whitmore-12 Whalen-6 Wiggins-22 7,186 8-2 Whalen-20 Whalen-7 Jones-3 Leslie-22 8,702 9-3 Jones-16 Rugund-9 Whitmore-4 Jackson-266 6,872 9-4 Jones-18 Turre-5 Whalen-5 |
| 3-0 Whalen-ZI Holt -7 Whitmore-5 Brunson-19 6,402 3-1 Whalen-11 Jones-7 Whalen-5 Douglas-23 5,245 4-1 Whitmore-18 Jones-8 Whalen-7 Carson-15 7,052 5-1 Whitmore-19 Whalen-7 Whalen-7 Perkins-21 2,276 Whalen-19 Whalen-7 Whalen-7 Perkins-21 2,276 6-1 Jones-25 Whalen-7 Whalen-7 Augustus-22 6,327 7-1 Jones-16 Whalen-7 Whalen-7 Currie-28 7,114 8-1 Jones-20 Whitmore-12 Whalen-6 Wiggins-22 7,186 8-2 Whalen-20 Whalen-7 Jones-3 Leslie-22 8,702 9-2 Jones-15 Raymond-9 Whitmore-4 Jackson-26 6,872 9-3 Jones-18 Turrer5 Whalen-5 Taurasi-32 4,478 10-3 Jones-20 Holt -8 Whalen-5 Taurasi-32 4,561 1-4 </th |
| 3-1 Whalen-11 Jones-7 Whalen-5 Douglas-23 5,245 4-1 Whitmore-18 Jones-8 Whalen-7 Garson-15 7,052 5-1 Whitmore-19 Whalen-7 Whalen-7 Perkins-21 2,276 6-1 Jones-25 Whalen-7 Whalen-7 Perkins-21 2,276 7-1 Jones-16 Whalen-7 Whalen-7 Qurstus-22 6,327 8-1 Jones-20 Whitmore-12 Whalen-7 Qurstus-22 7,146 8-2 Whalen-20 Whalen-7 Jones-3 Leslie-22 8,702 9-2 Jones-15 Raymond-9 Whitmore-44 Jackson-26 6,872 9-3 Jones-18 Turrer-5 Whalen-5 Eursi-22 8,702 9-3 Jones-14 Anderson-6 Jones-5 Brunson-19 5,895 11-3 Jones-20 Holt-8 Whalen-6 Nolan-17 7,501 11-4 Jones-16 Jones-7 Whalen-6 Nolan-17 7,501 |
| 4-1 Whitmore-18 Jones-8 Whalen-7 Garon-15 7,052 5-1 Whitmore-19 Whalen-7 Whalen-7 Perkins-21 2,276 6-1 Jones-25 Whalen-9 Gardin-5 Augustus-22 6,327 7-1 Jones-16 Whalen-7 Whalen-7 Currie-28 7,174 8-1 Jones-20 Whitmore-12 Whalen-6 Wiggins-22 7,186 8-2 Whalen-20 Whalen-7 Jones-3 Leslie-22 8,702 9-2 Jones-15 Raymond-9 Whitmore-44 Jackson-26 6,872 9-3 Jones-18 Turner-5 Whalen-5 Taurasi-32 4,478 10-3 Jones-14 Anderson-6 Jones-5 Brunson-19 5,895 11-3 Jones-20 Holt-8 Whalen-6 Nolan-17 7,501 11-4 Jones-16 Jones-7 Whalen-6 Nolan-17 7,501 11-4 Jones-16 Jones-7 Whalen-6 Nolan-17 7,501 |
| 4-1 Whitmore-18 Jones-8 Whalen-7 Garon-15 7,052 5-1 Whitmore-19 Whalen-7 Whalen-7 Perkins-21 2,276 6-1 Jones-25 Whalen-9 Gardin-5 Augustus-22 6,327 7-1 Jones-16 Whalen-7 Whalen-7 Currie-28 7,174 8-1 Jones-20 Whitmore-12 Whalen-6 Wiggins-22 7,186 8-2 Whalen-20 Whalen-7 Jones-3 Leslie-22 8,702 9-2 Jones-15 Raymond-9 Whitmore-44 Jackson-26 6,872 9-3 Jones-18 Turner-5 Whalen-5 Taurasi-32 4,478 10-3 Jones-14 Anderson-6 Jones-5 Brunson-19 5,895 11-3 Jones-20 Holt-8 Whalen-6 Nolan-17 7,501 11-4 Jones-16 Jones-7 Whalen-6 Nolan-17 7,501 11-4 Jones-16 Jones-7 Whalen-6 Nolan-17 7,501 |
| 5-1 Whitmore-19 Whalen-19 Whalen-7 Whalen-7 Perkins-21 2,276 6-1 Jones-25 Whalen-9 Gardin-5 Augustus-22 6,327 7-1 Jones-16 Whalen-7 Whalen-7 Whalen-7 Currie-28 7,174 8-1 Jones-20 Whitmore-12 Whalen-6 Wiggins-22 7,186 8-2 Whalen-20 Whalen-7 Jones-3 Leslie-22 8,702 9-2 Jones-15 Raymond-9 Whitmore-4 Jackson-26 6,872 9-3 Jones-18 Turrer-5 Whalen-5 Taurasi-32 4,478 10-3 Jones-18 Turrer-5 Whalen-5 Brunson-19 5,895 11-3 Jones-20 Holt-8 Whalen-6 Nolan-17 7,501 11-4 Jones-14 Jones-7 Whalen-6 Nolan-17 7,501 11-4 Jones-16 Jones-7 Whalen-6 Nolan-17 7,501 12-4 Jones-30 Jones-7 Whalen-6 Nolan-17 8 |
| Whalen-19 Whalen-19 Gardin-5 Augustus-22 6,327 7-1 Jones-16 Whalen-7 Whalen-7 Whalen-7 Currie-28 7,14 8-1 Jones-20 Whitmore-12 Whalen-6 Wiggins-22 7,186 8-2 Whalen-20 Whalen-7 Jones-3 Leslie-22 8,702 9-2 Jones-15 Raymond-9 Whitmore-4 Jackson-26 6,872 9-3 Jones-18 Turner-5 Whalen-5 Tatrasi-52 4,478 10-3 Jones-14 Anderson-66 Jones-5 Brunson-19 5,895 11-3 Jones-20 Holt-8 Whalen-6 Nolan-17 7,501 11-4 Jones-14 Jones-7 Whalen-6 Nolan-17 7,501 11-4 Jones-16 Jones-7 Whalen-6 Nolan-17 7,501 11-4 Jones-16 Jones-7 Whalen-6 Nolan-17 7,501 12-4 Jones-3 Jones-16 Jones-7 Whalen-6 Nolan-17 5,518 |
| T-1 Jones-16 Whalen-7 Whalen-7 Currie-28 7,174 8-1 Jones-20 Whitmore-12 Whalen-6 Wiggins-22 7,186 8-2 Whalen-20 Whalen-7 Jones-3 Leslie-22 8,702 9-2 Jones-15 Raymond-9 Whitmore-4 Jackson-26 6,872 9-3 Jones-18 Turner-5 Whalen-5 Taurasi-32 4,478 10-3 Jones-18 Turner-5 Whalen-5 Brunson-19 5,895 Whalen-6 Whalen-6 Nolan-17 7,501 11-4 Jones-70 Holt-8 Whalen-6 Nolan-17 7,501 11-4 Jones-70 Holt-8 Whalen-4 Nolan-13 8,636 12-4 Jones-70 Jones-7 Whalen-4 Nolan-13 8,636 12-4 Jones-70 Jones-7 Whalen-8 Taurasi-25 9,518 12-5 Jones-16 Jones-9 Whalen-8 Taurasi-25 9,518 13-5 Jones-15 <td< th=""></td<> |
| Anderson-5 Anderson-5 7-1 Jones-16 Whalen-7 Whalen-7 Currie-28 7,174 8-1 Jones-20 Whitmore-12 Whalen-6 Wiggins-22 7,186 8-2 Whalen-20 Whalen-7 Jones-3 Leslie-22 8,702 9-2 Jones-15 Raymond-9 Whitmore-4 Jackson-26 6,872 9-3 Jones-18 Turner-5 Whalen-5 Taurasi-32 4,478 10-3 Jones-18 Turner-5 Whalen-5 Brunson-19 5,895 Whalen-6 Whalen-6 Nolan-17 7,501 11-3 Jones-20 Holt-8 Whalen-6 Nolan-17 7,501 11-4 Jones-14 Jones-7 Whalen-4 Nolan-13 8,636 12-4 Jones-30 Jones-70 Holt-8 Lew 4,012 Whalen-10 Whalen-10 U U 1012 1012 1012 1012 1012 1012 1012 1012 1012 1012 101 |
| 8-1 Jones-20 Whitmore-12 Whalen-6 Wiggins-22 7,186 8-2 Whalen-20 Whalen-7 Jones-3 Leslie-22 8,702 9-2 Jones-15 Raymond-9 Whitmore-4 Jackson-26 6,872 9-3 Jones-18 Turner-5 Whalen-5 Taurasi-32 4,478 10-3 Jones-14 Anderson-6 Jones-5 Brunson-19 5,895 11-3 Jones-20 Holt-8 Whalen-6 Whalen-5 1 11-4 Jones-14 Jones-7 Whalen-6 Nolan-17 7,501 11-4 Jones-20 Holt-8 Whalen-6 Nolan-17 7,612 11-4 Jones-14 Jones-7 Whalen-6 Nolan-13 8,636 12-4 Jones-30 Jones-10 Holt-8 Lennox-44 7,612 Whalen-10 ''' '''' ''''' Yillow Ajavon-14 6,357 13-5 Jones-15 Turner-9 Whalen-9 Ajavon-14 6,357 |
| 8-1 Jones-20 Whitmore-12 Whalen-6 Wiggins-22 7,186 8-2 Whalen-20 Whalen-7 Jones-3 Leslie-22 8,702 9-2 Jones-15 Raymond-9 Whitmore-4 Jackson-26 6,872 9-3 Jones-18 Turner-5 Whalen-5 Taurasi-32 4,478 10-3 Jones-14 Anderson-6 Jones-5 Brunson-19 5,895 Whalen-6 Whalen-6 Whalen-5 Turner-5 Whalen-6 Nolan-17 7,501 11-3 Jones-20 Holt-8 Whalen-6 Nolan-17 7,501 11-4 Jones-14 Jones-7 Whalen-4 Nolan-17 7,501 11-4 Jones-30 Jones-70 Whalen-4 Nolan-13 8,636 12-4 Jones-30 Jones-70 Whalen-8 Taurasi-25 9,518 12-5 Jones-15 Jones-9 Whalen-8 Taurasi-25 9,518 13-5 Jones-20 Gardin-9 Jones-3 Douglas-18 6,329< |
| 8-2 Whalen-20 Whalen-7 Jones-3 Leslie-22 8,702 9-2 Jones-15 Raymond-9 Whitmore-4 Jackson-26 6,872 9-3 Jones-18 Turner-5 Whalen-5 Taurasi-32 4,478 10-3 Jones-14 Anderson-6 Jones-5 Brunson-19 5,895 Whalen-6 Whalen-5 Whalen-6 Whalen-6 Nolar-17 7,501 11-3 Jones-20 Holt-8 Whalen-6 Nolar-13 8,636 12-4 Jones-30 Jones-70 Holt-8 Lennox-44 7,612 Whalen-10 Whalen-10 Whalen-10 Whalen-10 Whalen-10 1000000000000000000000000000000000000 |
| 9-2 Jones-15 Raymond-9 Whitmore-4 Jackson-26 6,872 9-3 Jones-18 Turner-5 Whalen-5 Taurasi-32 4,478 10-3 Jones-14 Anderson-6 Jones-5 Brunson-19 5,895 11-3 Jones-20 Holt-8 Whalen-6 Whalen-6 Nolan-17 7,501 11-4 Jones-73 Jones-70 Whalen-6 Nolan-13 8,636 12-4 Jones-30 Jones-10 Holt-8 Lennox-44 7,612 Whalen-10 Whalen-6 Whalen-6 Nolan-13 8,636 12-4 Jones-30 Jones-10 Holt-8 Lennox-44 7,612 Whalen-10 Whalen-6 Whalen-8 Taurasi-25 9,518 13-5 Jones-15 Turner-9 Whalen-9 Ajavon-14 6,357 13-6 Jones-20 Gardin-9 Jones-3 Douglas-18 6,329 Whalen-7 Jones-7 Whalen-3 Sutton-Brown-18 5029 13-7 Jones-21 </th |
| 10-3 Jones-14 Anderson-6 Whalen-6 Jones-5 Whalen-6 Brunson-19 5,895 11-3 Jones-20 Holt-8 Whalen-6 Nolan-17 7,501 11-4 Jones-14 Jones-7 Whalen-4 Nolan-13 8,636 12-4 Jones-30 Jones-10 Holt-8 Lennox-44 7,612 Whalen-10 |
| Whalen-6 Whalen-5 Whalen-5 11-3 Jones-20 Holt-8 Whalen-6 Nolan-17 7,501 11-4 Jones-14 Jones-7 Whalen-4 Nolan-13 8,636 12-4 Jones-30 Jones-10 Holt-8 Lennox-44 7,612 12-5 Jones-16 Jones-9 Whalen-8 Taurasi-25 9,518 13-5 Jones-15 Turner-9 Whalen-9 Ajavon-14 6,357 13-6 Jones-20 Gardin-9 Jones-3 Douglas-18 6,329 Whalen-7 Jones-21 Whalen-7 Whalen-8 Sutton-Brown-14 6,329 13-7 Jones-21 Whalen-7 Whalen-8 Pierson-23 7,623 |
| 11-3 Jones-20 Holt-8 Whalen-6 Nolan-17 7,501 11-4 Jones-14 Jones-7 Whalen-4 Nolan-13 8,636 12-4 Jones-30 Jones-10 Holt-8 Lennox-44 7,612 12-5 Jones-16 Jones-9 Whalen-8 Taurasi-25 9,518 13-5 Jones-15 Turner-9 Whalen-9 Ajavon-14 6,357 13-6 Jones-20 Gardin-9 Jones-3 Douglas-18 6,329 Whalen-7 Jones-21 Whalen-7 Whalen-8 Sutton-Brown-14 5,231 |
| 11-4 Jones-14 Jones-70 Whalen-40 Nolan-13 & 636 12-4 Jones-30 Jones-10 Holt-8 Lennox-44 7,612 12-5 Jones-16 Jones-9 Whalen-8 Taurasi-25 9,518 13-5 Jones-15 Turner-9 Whalen-9 Ajavon-14 6,357 13-6 Jones-20 Gardin-9 Jones-3 Douglas-18 6,329 Whalen-7 Jones-21 Whalen-7 Whalen-8 Pierson-23 7,623 |
| 12-4 Jones-30 Whalen-10 Jones-10 Holt-8 Lennox-44 7.612 12-5 Jones-16 Jones-9 Whalen-8 Taurasi-25 9,518 13-5 Jones-15 Turner-9 Whalen-9 Ajavon-14 6,357 13-6 Jones-20 Gardin-9 Jones-3 Douglas-18 6,329 Whalen-7 Whalen-7 Whalen-8 Pierson-23 7,623 |
| Whalen-10 Whalen-10 Taurasi-25 9,518 12-5 Jones-16 Jones-9 Whalen-8 Taurasi-25 9,518 13-5 Jones-15 Turner-9 Whalen-9 Ajavon-14 6,357 13-6 Jones-20 Gardin-9 Jones-3 Douglas-18 6,329 Whalen-3 Sutton-Brown-18 Sutton-Brown-18 13-7 Whalen-7 Whalen-8 Pierson-23 7,623 |
| 12-5 Jones-16 Jones-9 Whalen-8 Taurasi-25 9,518 13-5 Jones-15 Turner-9 Whalen-9 Ajavon-14 6,357 13-6 Jones-20 Gardin-9 Jones-3 Douglas-18 6,329 Whalen-3 Sutton-Brown-18 Sutton-Brown-18 7,233 7,233 7,233 |
| 13-5 Jones-15 Turner-9 Whalen-9 Ajavon-14 6,357 13-6 Jones-20 Gardin-9 Jones-3 Douglas-18 6,329 Whalen-3 Sutton-Brown-14 Whalen-3 Sutton-Brown-14 6,329 13-7 Jones-21 Whalen-7 Whalen-8 Pierson-23 7,623 |
| 13-6 Jones-20 Gardin-9 Jones-3 Douglas-18 6,329 Whalen-3 Sutton-Brown-18 Whalen-3 Sutton-Brown-18 7623 |
| 13-7 Jones-21 Whalen-7 Whalen-8 Sutton-Brown-18 Pierson-23 7,623 |
| 13-7 Jones-21 Whalen-7 Whalen-8 Pierson-23 7,623 |
| |
| |
| 13-8 Whalen-33 Whalen-8 Whalen-6 Blue-13 9,610 |
| 13-9 Whalen-19 Jones-9 Jones-5 Willis-18 8,244 |
| 13-10 Jones-18 Gruda-11 Jones-3 Perkins-15 3,379 |
| Swanier-3 |
| 14-10 Jones-23 Jones-10 Whalen-6 Price-15 7,367 |
| 15-10 Whalen-22 Jones-8 Whalen-4 Johnson-11 9,518 |
| 16-10 Jones-27 Whalen-8 Whalen-7 McW-Frank-1 9,357 |
| 17-10 Whitmore-15 Raymond-5 Gruda-4 Bevilaqua-9 6,435 |
| Turner-5 Jones-4 Sutton-Brown-9 |
| 18-10 Whitmore-27 Whitmore-6 Whalen-8 Lennox-19 11,442 |
| 19-10 Jones-20 Holt-5 Gardin-4 Bird-24 9,518 |
| 20-10Whitmore-17Jones-6Whalen-6Perkins-188,088 |
| 20-11Jones-22Jones-9Abrosimova-6Hammon-247,956 |
| 20-12Jones-22Whalen-8Whalen-5Thompson-215,769 |
| 20-13 Jones-18 Gardin-14 Carey-7 Young-24 6,791 |
| 21-13Phillips-18Phillips-8Gruda-4Currie-238,652 |
| Swanier-4 |

| HIGH | OPPONENT |
|-------------|-----------------|
| ASSISTS | HIGH SCORER |
| Whalen-6 | Christon-19 |
| Whalen-4 | Moore-16 |
| Whitmore-4 | Carson-15 |



2008 CONNECTICUT SUN STARTING LINEUPS

| Asjha Jones | Kerri Gardin | Tamika Whitmore | Amber Holt | Lindsay Whalen | (6-5) |
|----------------|-----------------|-----------------|------------|----------------|-------|
| Asjha Jones | Jolene Anderson | Tamika Whitmore | Amber Holt | Lindsay Whalen | (6-1) |
| Asjha Jones | Ketia Swanier | Tamika Whitmore | Amber Holt | Lindsay Whalen | (3-3) |
| Asjha Jones | Barbara Turner | Tamika Whitmore | Amber Holt | Lindsay Whalen | (4-2) |
| Asjha Jones | Kerri Gardin | Sandrine Gruda | Amber Holt | Lindsay Whalen | (0-1) |
| Asjha Jones | Kerri Gardin | Tamika Whitmore | Amber Holt | Jamie Carey | (1-1) |
| Tamika Raymond | Kerri Gardin | Tamika Whitmore | Amber Holt | Jamie Carey | (1-0) |

GAMES MISSED TO INJURIES (16): Lindsay Whalen (ankle), 1 game, 8/31 Kamesha Hairston (torn meniscus), 15 games, 5/17-6/26

CONNECTICUT SUN MISCELLANEOUS STATISTICS

| | RECORD | HOME | ROAD | OT |
|---------|--------|------|------|-----|
| Overall | 21-13 | 13-4 | 8-9 | 1-1 |
| EASTERN | 13-7 | 8-2 | 5-5 | 1-0 |
| WESTERN | 8-6 | 5-2 | 3-4 | 0-1 |

TEAM WINNING & LOSING STREAKS

| | OVERALL | HOME | ROAD |
|-------|---------------------------|----------------------------|---------------------------|
| | Win - 1 | Win - 1 | Loss - 2 |
| Long: | Win - 7 | Win - 5 | Win - 3 |
| | Loss - 5 | Loss - 1 | Loss - 5 |
| Last: | Win - 09/13 vs WAS 87-81 | Win - 09/13 vs WAS 87-81 | Win - 08/29 @ ATL 98-72 |
| | Loss - 09/11 @ S.A. 74-78 | Loss - 09/07 vs S.A. 73-85 | Loss - 09/11 @ S.A. 74-78 |

| | WON | LOST | OFFENSE | VS OPP | HOME ATTE | NDANCE |
|--------|-----|------|----------|------------|-----------|---------|
| May | 4 | 1 | 70+ 21-8 | .500+ 7-8 | 17 | Games |
| June | 8 | 4 | 70< 0-5 | .500< 12-5 | 129,951 | Total |
| July | 4 | 5 | DEFENSE | | 7,644 | Average |
| August | 3 | 0 | 70+ 9-12 | | 9,518 | High |
| | | | 70< 12-1 | | | |

| MARGINS Won By: Lost By: Won By: | 1 1 24 | 2 1 25 3 | 3 26 | 4 1 1 27 | 5 2 2 28 | 6 1 2 29 | 7 2 3 30 | 8 2 1 31 | 9 1 1 32 | 10 1 33 1 | 11 34 | 12 1 35 | 13 36 | 14 1 37 | 15 38 | 16 1 39 | 17 1 40 | 18 41 | 19 42 | 20 43 | 21 1 44 | 22 1 45 | 23 1 46+ | |
|---|--------------|-------------------|---------|-------------------|-------------------|-------------------|-------------------|-------------------|-------------------|--------------------|----------|---------------|----------|---------------|----------|---------------|---------------|----------|----------|----------|---------------|---------------|----------------|--|
| Won By: Lost By: | | 3 | | | | | | | | 1 | | | | | | | | | | | | | | |

| At Start Of: | | OVERALL | HOME | ROAD | FG% | OVERALL | HOME | ROAD |
|----------------------|---------|---------|------|------|--------|---------|------|------|
| 2 nd Qtr. | Ahead: | 16-1 | 10-0 | 6-1 | -44% | 10-12 | 6-4 | 4-8 |
| | Behind: | 4-11 | 3-3 | 1-8 | 45-49% | 9-1 | 7-0 | 2-1 |
| | Tied: | 1-1 | 0-1 | 1-0 | 50-54% | 1-0 | 0-0 | 1-0 |
| 3 rd Qtr. | Ahead: | 18-2 | 11-1 | 7-1 | 55-59% | 1-0 | 0-0 | 1-0 |
| | Behind: | 3-11 | 2-3 | 1-8 | +60% | 0-0 | 0-0 | 1-0 |
| | Tied: | 0-0 | 0-0 | 0-0 | | | | |
| 4 th Qtr. | Ahead: | 18-2 | 11-1 | 7-1 | | | | |
| | Behind: | 2-10 | 1-3 | 1-7 | | | | |
| | Tied: | 1-1 | 1-0 | 0-1 | | | | |

| | MINUTER | FIELD | FREE | OFFENSIVE | REBOUNDS DEFENSIVE | 10111 | ACCIETE | aure | 70 | BLOCKED | DOWER |
|----------------------------------|--|--|----------------------------|-----------------------------|-----------------------------------|--|--|--|--|-----------------------------|----------------------------------|
| PLAYER Svetlana Abrosimova | MINUTES 22 (2) SEP. 11 @ S.A. | GOALS 3 (2) SEP. 11 @ S.A. | 4 SEP. 13 | 1 (3) SEP. 13 VS WASH | 5 | TOTAL 6 SEP. 11 @ S.A. | ASSISTS 6 SEP. 7 VS S.A. | STEALS 4 SEP. 13 VS WASH | TO 3 (2) SEP. 9 @ HOU. | SHOTS O | POINTS 9 SEP. 7 VS S.A. |
| JOLENE Anderson | 29C May 30 VS N.Y. | 4C(3) JUN. 13 @ L.A. | 3C JUN. 18 @ Phoe | 4C May 17 VS Atl | 6C JUN. 20 @ SAC | 7C May 17 Vs Atl | 5C JUN. 6 VS MIN | 2C(2) JUL. 13 @ WASH | 4C JUN. 6 VS MIN | 1C JUN. 13 @ L.A. | 13C May 18 @ N.Y. |
| JAMIE Carey | 32C AUG. 31 VS SEA | 6C JUL. 15 VS N.Y. | 2T(3) AUG. 31 VS SEA | 2C AUG. 31 VS SEA | 3 (5) AUG. 28 @ IND | 3 (6) AUG. 31 VS SEA | 7C SEP. 11 @ S.A. | 2C JUN. 8 VS WASH | 3T May 24 VS Sac | 1C JUL. 5 @ IND | 18C JUL. 15 VS N.Y. |
| KERRI Gardin | 28C SEP. 11 @ S.A. | 5C JUN. 24 VS DET | 5C SEP. 13 VS WASH | 7C SEP. 11 @ S.A. | 7C(2) SEP. 11SEP. 11 @ S.A. | 14C JUN. 6 @ S.A. | 5C AUG. 29 VS MIN | 3C(3) JUL. 5 @ ATL | 4C(4) May 17 @ IND | 3C JUN. 24 VS ATL | 14C VS Det |
| SANDRINE Gruda | 26C JUL. 1 VS HOU. | 6C Jul. 1 Vs hou. | 6C JUL. 24 VS L.A. | 6C JUL. 18 @ Chi | 5C(4) JUL. 18 @ Chi | 11C Jul. 18 @ Chi | 4C(2) SEP. 13 VS WASH | 4C Jul. 1 VS Hou. | 4C JUL. 24 VS L.A. | 2C(6) SEP. 9 @ HOU. | 16C JUL. 24 VS L.A |
| AMBER Holt | 32C SEP. 7 VS S.A. | 7C May 24 VS Sac | | 4C Jul. 27 @ Wash | 5C JUN. 24 VS DET | 8C Jun. 24 VS Det | 8C JUN. 27 VS ATL | 2C(3) SEP. 5 VS CHI | 3C(2) JUL. 27 @ WASH | 2C AUG. 28 @ IND | 19C Jun. 24 VS det |
| ASJHA Jones | 37 SEP. 7 VS S.A. | 13C JUN. 27 VS ATL | 8 (3) AUG. 29 @ ATL | 6T JUL. 20 VS CHI | 7 JUL. 24 VS L.A. | 10 (2) Jul. 20 VS CHI | 5 (4) SEP. 5 VS CHI | 3T May 17 VS Atl | 6 MAY 30 VS N.Y. | 4C JUN. 20 @ SAC | 30 Jun. 2 Vs ati |
| DANIELLE Page | 6C SEP. 13 VS WASH | 2C SEP. 13 VS WASH | 0C | 2C May 17 VS Atl | 2C May 17 VS Atl | 4C May 17 VS Atl | 0C | 0C | 1C(2) SEP. 13 VS WASH | 0C | 4C SEP. 13 VS WA |
| ERIN Phillips | 20 SEP. 13 VS WASH | 5 SEP. 13 VS WASH | 5T SEP. 13 IVS WASH | 3C SEP. 13 VS WASH | 5C SEP. 13 SEP. 13 VS WASH | 8C AUG. 31 VS WASH | 2 SEP. 9 VS SEA | 2 AUG. 29 @ HOU. | 2 (2) SEP. 11 @ ATL | 1T SEP. 13 @ S.A. | 18 VS WA |
| TAMIKA Raymond | 27 SEP. 13 VS WASH | 5 SEP. 13 VS WASH | 3 (3) Jul. 27 @ Wash | 6 JUN. 16 @ SEA | 4 (3) AUG. 28 @ IND | 9 JUN. 16 @ SEA | 2 (2) JUL. 24 VS L.A. | 2 SEP. 5 VS CHI | 4 May 17 Vs Atl | 1 AUG. 31 VS SEA | 11 SEP. 13 VS WA |
| KETIA Swanier | 25C Jun. 29 Vs Phoe | 3C JUN. 29 VS Phoe | 4C Jun. 27 Vs Atl | 1C(5) JUL. 27 @ WASH | 3C Jun. 29 Vs Phoe | 4C Jun. 29 Vs Phoe | 4C SEP. 13 VS WASH | 2C(3) JUL. 18 @ CHI | 4C JUN. 18 @ Phoe | 1C JUN. 26 @ Det | 7C JUN. 2 VS PHC |
| BARBARA Turner | 33C JUN. 27 VS ATL | 6C May 24 VS Sac | 7 JUN. 8 VS WASH | 3 (2) JUL. 1 VS HOU. | 6C Jul. 1 Vs hou. | 9T Jul. 1 Vs hou. | 4 (2) JUN. 27 VS ATL | 2 JUN. 1 @ CHI | 3 (5) AUG. 29 @ ATL | 2C(2) JUL. 20 VS CHI | 18C Jun. 1 @ Min |
| LINDSAY Whalen | 36 Jun. 10 @ Min | 9 (2) JUL. 15 VS N.Y. | 13C JUL. 13 @ WASH | 4 JUN. 27 VS ATL | 8 (2) JUL. 2 @ WASH | 10t Jun. 27 Vs Atl | 9 JUL. 1 VS HOU. | 4 (2) JUL. 8 @ DET | 6T May 18 @N.y. | 1 Jun. 27 VS Atl | 33T Jul. 1 @ Wa |
| TAMIKA Whitmore | 37 May 24 VS Sac | 11T AUG. 29 @ ATL | | 4 (3) JUN. 29 VS PHOE | 9 May 17 Vs Atl | 12 Jun. 10 @ Min | 5T May 24 VS Sac | 2 (5) SEP. 9 @ HOU. | 7T JUN. 24 VS DET | 2 (3) SEP. 11 @ S.A. | 28 Jun. 2 Vs at |
| SUN High games | 225 (2) JUN. 27 VS ATL | 37 May 17 VS Atl | 35 JUN. 27 VS ATL | 19 May 17 VS Atl | 37 JUN. 10 @ MIN | 53 May 17 VS Atl | 27 AUG. 29 @ ATL | 12 Jul. 27 @ Wash | 24 May 18 @ N.Y. | 8 (2) JUN. 27 VS ATL | 109 JUN. 2 VS AT |
| SUN Low games | 200 (32) SEP. 13 VS WASH | | 7 Jul. 15 VS N.Y. | 4 AUG. 28 @ IND | 16 JUN. 8 VS WASH | 25 (2) JUL. 8 @ DET | 10 (2) JUN. 26 @ DET | 3 (2) JUN. 24 VS DET | 6 JUN. 29 VS PHOE | 0 (2) JUN. 29 VS PHOE | 46 May 2 Vs ini |
| OPPONENTS High games | 225 (2) JUN. 27 VS ATL | 38 (2) JUN. 27 VS ATL | | 17 Jul. 1 Vs hou. | 35 SEP. 7MAY 27 VS S.A. | 48 Jun. 13 Vs Ind | 26 May 30 @ L.A. | 15 SEP. 5 VS N.Y. | 22 JUL. 15 VS CHI | 8 (2) JUN. 18 VS N.Y. | 102 @ Ph(|
| OPPONENTS Low games | 200 (32) SEP. 13 VS WASH | 20 May 24 VS Sac | | 2 JUL. 15 VS N.Y. | 15 May 18 @ N.Y. | 22 May 18 @ N.y. | 7 SEP. 13 VS WASH | 1 Jun. 29 Vs phoe | 8 Jun. 24 VS Det | 0 (4) SEP. 13 VS WASH | 56 JUN. 2 @ SAC |

"C" indicates a new career-high, "T" a tied career-high.

2008 GAME HIGHS

Numbers in parentheses indicate the number of games in which a player or team has reached a given total (if more than once).



SUN HISTORY

ConnecticutSun.com

ConnecticutSun.com

| | NDS |
|--|-----|
| | |
| | ORY |
| | |



2013 MEDIA GUIDE | 83

CONNECTICUT SUN 2007

2007 TEAM PHOTO



2007 REGULAR SEASON STATISTICS

| | | | | - FIE | LD GO | ALS – | -3- | POINI | FG - | - FRE | E THF | ows – | – RE | BOUI | NDS – | | | | | | | | |
|------------|----|----|-------|-------|-------|-------|-----|-------|------|-------|-------|-------|------|------|-------|-----|-----|----|-----|-----|-----|-------|------|
| PLAYER | G | 65 | MIN | FG | FGA | PCT | FG | FGA | PCT | FT | FTA | PCT | OFF | DEF | TOT | AST | PF | DQ | STL | TO | BLK | PTS | AVG |
| Douglas | 34 | 34 | 1133 | 207 | 484 | .428 | 68 | 201 | .338 | 95 | 122 | .779 | 49 | 109 | 158 | 125 | 67 | 0 | 65 | 95 | 10 | 577 | 17.0 |
| Jones | 30 | 30 | 942 | 193 | 430 | .449 | 1 | 12 | .083 | 72 | 94 | .766 | 65 | 118 | 183 | 75 | 90 | 1 | 25 | 91 | 23 | 459 | 15.3 |
| Whalen | 34 | 34 | 1040 | 156 | 333 | .468 | 18 | 86 | .209 | 124 | 158 | .785 | 33 | 129 | 162 | 169 | 85 | 0 | 73 | 75 | 3 | 454 | 13.4 |
| Sales | 26 | 25 | 762 | 123 | 314 | .392 | 23 | 71 | .324 | 72 | 82 | .878 | 33 | 72 | 105 | 82 | 59 | 1 | 36 | 57 | 11 | 341 | 13.1 |
| Dydek | 32 | 30 | 643 | 91 | 187 | .487 | 2 | 5 | .400 | 30 | 38 | .789 | 37 | 172 | 209 | 31 | 75 | 1 | 12 | 51 | 66 | 214 | 6.7 |
| Maltsi | 26 | 7 | 482 | 53 | 140 | .379 | 32 | 77 | .416 | 9 | 2 | .750 | 16 | 50 | 66 | 39 | 39 | 0 | 20 | 26 | 2 | 147 | 5.7 |
| Desouza | 32 | 2 | 391 | 63 | 118 | .534 | 0 | 0 | | 10 | 21 | .476 | 37 | 60 | 97 | 14 | 55 | 0 | 7 | 35 | 29 | 136 | 4.3 |
| Rasmussen | 33 | 3 | 522 | 41 | 99 | .414 | 15 | 27 | .556 | 17 | 21 | .810 | 35 | 56 | 91 | 29 | 54 | 1 | 11 | 35 | 5 | 114 | 3.5 |
| Carey | 33 | 0 | 419 | 37 | 101 | .366 | 32 | 71 | .451 | 6 | 8 | .750 | 1 | 29 | 30 | 30 | 30 | 0 | 4 | 16 | 0 | 112 | 3.4 |
| Willingham | 28 | 5 | 320 | 20 | 52 | .385 | 0 | 4 | .000 | 18 | 25 | .720 | 27 | 50 | 11 | 11 | 44 | 0 | 8 | 19 | 6 | 58 | 2.1 |
| Hairston | 17 | 0 | 148 | 10 | 41 | .244 | 3 | 12 | .250 | 9 | 12 | .750 | 14 | 16 | 30 | 6 | 25 | 0 | 7 | 9 | 0 | 32 | 1.9 |
| Mahoney | 18 | 0 | 121 | 7 | 28 | .250 | 1 | 6 | .167 | 16 | 22 | .727 | 1 | 7 | 14 | 8 | 18 | 0 | 4 | 11 | 1 | 31 | 1.7 |
| Chambers | 1 | 0 | 1 | 0 | 0 | | 0 | 0 | | 0 | 0 | | 0 | 0 | 0 | 0 | 0 | 0 | 0 | 2 | 0 | 0 | 0.0 |
| SUN | 34 | - | 6,925 | 1,001 | 2,327 | .430 | 195 | 572 | .341 | 478 | 615 | .777 | 354 | 868 | 1,222 | 619 | 641 | 4 | 272 | 540 | 156 | 2,675 | 78.7 |
| OPPONENTS | 34 | - | 6,925 | 976 | 2,317 | .421 | 166 | 485 | .342 | 475 | 626 | .759 | 337 | 842 | 1,179 | 581 | 633 | 3 | 246 | 524 | 85 | 2,593 | 76.3 |

| | | | | | | | | | | | | | | | | | _ | CAR | EER HI | GHS — | - | |
|------------|-----|-------|-------|------|------|-----|-----|-------|------|-------|--------|------|------|------|---|----|-------|-------|---------|--------|------|------|
| | | — SIN | IGLE- | GAME | HIGH | s — | | | | AVERA | GE PER | GAME | - | | | (| C=SET | , T=1 | 'IED TH | IS SE/ | (NOA | Į. |
| PLAYER | MIN | REB | AST | ST | TO | BLK | PTS | MIN | REB | AST | STL | TO | BLK | PTS | | G | FGA | FT | FTA | REB | AST | PTS |
| Douglas | 42 | 9 | 8 | 4 | 5 | 2 | 30 | 33.3 | 4.6 | 3.7 | 1.91 | 2.8 | 0.29 | 17.0 | | 1T | 210 | 12 | 14 | 12 | 80 | 30C |
| Jones | 43 | 12 | 6 | 3 | 7 | 3 | 31 | 31.4 | 6.1 | 2.5 | 0.83 | 3.0 | 0.77 | 15.3 | | 10 | 210 | 90 | 13C | 12T | 7 | 31C |
| Whalen | 40 | 10 | 10 | 5 | 6 | 2 | 33 | 30.6 | 4.8 | 5.0 | 2.15 | 2.2 | 0.09 | 13.4 | 1 | 30 | 18C | 12 | 13 | 10T | 13 | 33C |
| Sales | 40 | 8 | 6 | 4 | 6 | 2 | 32 | 29.3 | 4.0 | 3.2 | 1.38 | 22 | 0.42 | 13.1 | 1 | 30 | 220 | ß | 16 | 10 | 8 | 32C |
| Dydek | 33 | ß | 4 | 2 | 5 | 6 | 18 | 20.1 | 6.5 | 1.0 | 0.38 | 1.6 | 2.06 | 6.7 | | 13 | 25 | 10 | 11 | 16 | 7 | 27 |
| Maltsi | 38 | 8 | 5 | 3 | 3 | 1 | 23 | 18.5 | 2.5 | 1.5 | 0.77 | 1.0 | 0.08 | 5.7 | | 90 | 130 | 30 | 40 | 80 | 50 | 230 |
| Desouza | 28 | 9 | 3 | 2 | 4 | 5 | 16 | 12.2 | 3.0 | 0.4 | 0.22 | 1.1 | 0.91 | 4.3 | | BC | 130 | 60 | 60 | 90 | 30 | 16C |
| Rasmussen | 38 | 13 | 4 | 1 | 4 | 2 | 17 | 15.8 | 2.8 | 0.9 | 0.33 | 1.1 | 0.15 | 3.5 | | 8 | 12C | 11 | 12 | 14 | 6 | 19 |
| Carey | 28 | 5 | 5 | 1 | 3 | 0 | 13 | 12.7 | 0.9 | 0.9 | 0.12 | 0.5 | 0.00 | 3.4 | | 5 | 70 | 2T | 2T | 50 | 50 | 13T |
| Willingham | 29 | 8 | 3 | 2 | 3 | 2 | 10 | 11.4 | 2.8 | 0.4 | 0.29 | 0.7 | 0.21 | 2.1 | | 6 | 9 | 6 | 8 | 80 | 31 | 12 |
| Hairston | 29 | 7 | 1 | 1 | 2 | 0 | 9 | 8.7 | 1.8 | 0.4 | 0.41 | 0.5 | 0.00 | 1.9 | | 30 | 70 | 30 | 40 | 70 | 10 | 90 |
| Mahoney | 14 | 2 | 2 | 2 | 2 | 1 | 7 | 6.7 | 0.8 | 0.4 | 0.22 | 0.6 | 0.06 | 1.7 | | 4 | 7 | 5C | 5C | 6 | 3 | 9 |
| Chambers | 1 | 0 | 0 | 0 | 2 | 0 | 0 | 1.0 | 0.0 | 0.0 | 0.00 | 2.0 | 0.00 | 0.0 | |)(| 00 | 00 | 00 | 00 | 00 | 0C |
| SUN | 250 | 52 | 26 | 14 | 25 | 9 | 110 | 203.7 | 35.9 | 18.2 | 8.00 | 15.9 | 4.59 | 78.7 | 3 | 90 | 87C | 35 | 47 | 520 | 26T | 110C |
| OPPONENTS | 250 | 46 | 25 | 14 | 21 | 6 | 111 | 203.7 | 34.7 | 17.1 | 7.24 | 15.4 | 2.50 | 76.3 | 4 | 30 | 96C | 33 | 44 | 51 | 30 | 111C |

| 2007 REGULAR SEASON RESULTS | | | | | | | | | |
|-----------------------------|-----------------|--------------|------------|--|--|--|--|--|--|
| DATE | OPPONENT | SCORE | W-L | | | | | | |
| May 19 | @Washington | W 89-80 | 1-0 | | | | | | |

| DATE Aug 23 Aug 25 Aug 27 | OPPONENT INDIANA @Indiana @Indiana | SCORE W 93-88(30T) L 59-78 L 88-93(0T) | HIGH SCORER Sales-25 Douglas-11 Douglas-27 |
|---|--|--|---|
| PLAYOFFS | | | |
| Aug 19 | WASHINGTON | L 74-76 | 18-16 |
| Aug 11 | @Chicago | W 88-66 | 17-13 |
| Aug 14 | @Washington | L 64-65 | 17-14 |
| Aug 15 | @Indiana | W 77-74 | 18-14 |
| Aug 17 | @New York | L 66-74 | 18-15 |
| Jul 29 | @New York | W 67-61 | 14-12 |
| Jul 31 | Chicago | W 74-56 | 15-12 |
| Aug 4 | Indiana | W 84-59 | 16-12 |
| Aug 7 | Sacramento | L 79-81 | 16-13 |
| Jul 24 | detroit | L 88-92 | 12-12 |
| Jul 26 | New York | W 79-75 | 13-12 |
| Jul 20 | SEATTLE | W 76-58 | 11-11 |
| Jul 22 | Houston | W 81-79 | 12-11 |
| Jul 17 | MINNESOTA | W 84-79 | 10-11 |
| Jul 12 | @Sacramento | W 82-78(OT) | 9-11 |
| Jul 7 | @Los Angeles | W110-89 | 7-11 |
| Jul 11 | @Seattle | W 76-63 | 8-11 |
| Jun 26 | WASHINGTON | L 75-91 | 5-9 |
| Jun 27 | @Detroit | L 74-77 | 5-10 |
| Jun 29 | INDIANA | W 72-67 | 6-10 |
| Jul 6 | @Phoenix | L109-111(201) | 6-11 |
| Jun 23 | SAN ANTONIO | L 58-71 | 5-8 |
| Jun 22 | @Indiana | W 78-74 | 5-7 |
| May 31 | @Chicago | W102-97(0T) | 2-2 |
| Jun 2 | PHOENIX | W 76-67 | 3-2 |
| Jun 8 | @Houston | W 88-77 | 4-2 |
| Jun 10 | DETROIT | L 74-79 | 4-3 |
| Jun 13 | @Minnesota | L 73-77(0T) | 4-4 |
| Jun 15 | @Detroit | L 72-75 | 4-5 |
| Jun 17 | CHICAGO | L 74-87 | 4-6 |
| Jun 20 | NEW YORK | L 73-76 | 4-7 |
| May 23 | @San Antonio | L 71-74 | 1-1 |
| May 26 | LOS ANGELES | L 68-88 | 1-2 |
| May 19 | @Washington | W 89-80 | |

TEAM NOTES:

• The Connecticut Sun qualifies for the playoffs for the fifth straight season. • Mike Thibault becomes the third-fastest coach in WNBA history to reach 100 career wins. • Katie Douglas averages a franchise record 17 points per game. • Four different Connecticut Sun players – Lindsay Whalen, Asjha Jones, Katie Douglas, and Nykesha Sales – score 30 or more points in a game. Douglas and Jones are selected to the All Star Game.



ConnecticutSun.com

ConnecticutSun.com

SUN HISTORY

| HIGH SCORING | HIGH REBOUNDS | HIGH Assists | OPPONENT SCORING |
|--|--|--|--|
| Sales-20 | Jones-6 | Douglas-4 | Melvin-22 |
| Douglas-21 Sales-17 | Dydek-6 Jones-9 Desouza-9 | Jones-4 Douglas-8 Whalen-5 | Hammon-17 Fernandez-19 Mabika-19 |
| Jones-31 Jones-24 Sales-26 Jones-20 Jones-22 Sales-18 Jones-22 Douglas-17 Sales-17 | Jones-9 Douglas-9 Dydek-11 Dydek-9 Jones-10 Dydek-8 Jones-12 Whalen-8 | Douglas-7 Whalen-6 Douglas-6 Jones-5 Douglas-6 Whalen-5 Douglas-5 Whalen-10 | Tais and the second sec |
| Douglas-30 | Dydek-10 Dydek 8 | Whalen-7 | Whitmore-15 White-15 Hammon-20 |
| Douglas-15 Whalen-15 Douglas-19 Jones-16 Douglas-22 Jones-22 Sales-22 | Dydek-8 Dydek-10 Jones-9 Dydek-13 Rasmussen-13 | Douglas-3 Whalen-6 Douglas-7 Whalen-7 Jones-6 | Beard-20 Cash-18 Whitmore-13 Taylor-30 |
| Sales-22 Douglas-28 Douglas-17 | Dydek-7 Jones-9 | Whalen-8 Douglas-4 | Spencer-15 Jackson-24 |
| Sales-23 | Whalen-4 Dydek-9 | Whalen-8 | Powell-15 Williams-15 |
| Douglas-22 | Dydek-5 Willingham-5 | Whalen-4 Sales-4 | Augustus-24 |
| Whalen-19 Douglas-25 Dydek-6 Whalen-6 | Sales-5 Jones-10 Douglas-6 | Douglas-6 Whalen-6 | Jackson-19 Dixon-18 Thompson-18 |
| Whalen-33 Whalen-20 | Desouza-9 Desouza-9 Whaten 0 | Whalen-7 Whalen-8 | Nolan-36 McCarville-24 |
| Douglas-26 Douglas-18 Douglas-19 Jones-17 Whalen-17 | Whalen-9 Maltsi-8 Jones-9 Dydek-9 Jones-6 | Jones-4 Sales-5 Douglas-5 Whalen-7 | McCarville-18 Perkins-17 Sharp-14 Lawson-21 |
| Dydek-18 Dydek-17 Sales-32 Douglas-22 Willingham-5 | Sales-7 Dydek-11 Desouza-6 Rasmussen-5 | Whalen-7 Whalen-5 Maltsi-5 Whalen-4 | Dupree-18 Beard-28 DeForge-29 Kraayeveld-18 |
| Whalen-5 Douglas-21 | Douglas-9 | Whalen-7 | Beard-21 |
| HIGH REBOUNDER Dydek-11 Sales-6 Whalen-10 | HIGH ASSISTS Whalen-10 Carey-4 Douglas-5 | OPPONENT HIGH SCORER DeForge-31 DeForge-26 Catchings-30 | |

Jones-5



CONNECTICUT SUN 2007

2007 CONNECTICUT SUN STARTING LINEUPS

| Nykesha Sales | Asjha Jones | Margo Dydek | Katie Douglas | Lindsay Whalen | 11-11 |
|---------------------------------------|----------------|-------------------|---------------|----------------|-------|
| Nykesha Sales | Asjha Jones | Le'Coe Willingham | Katie Douglas | Lindsay Whalen | 1-1 |
| Asjha Jones | Margo Dydek | Le'Coe Willingham | Katie Douglas | Lindsay Whalen | 0-2 |
| Asjha Jones | Margo Dydek | Evanthia Maltsi | Katie Douglas | Lindsay Whalen | 4-2 |
| Nykesha Sales | Margo Dydek | Le'Coe Willingham | Katie Douglas | Lindsay Whalen | 1-0 |
| Asjha Jones | Erika de Souza | Evanthia Maltsi | Katie Douglas | Lindsay Whalen | 1-0 |
| Nykesha Sales | Margo Dydek | Kristen Rasmussen | Katie Douglas | Lindsay Whalen | 1-1 |
| Nykesha Sales *Includes postseason | Erika de Souza | Kristen Rasmussen | Katie Douglas | Lindsay Whalen | 0-1 |

GAMES MISSED TO INJURIES (8): Nykesha Sales (sore achilles tendon), 5 games, 6/23-29, 7/7 Nykesha Sales (concussion), 3 games, 7/22-26

CONNECTICUT SUN MISCELLANEOUS STATISTICS

| | RECORD | HOME | ROAD | OT |
|---------|--------|------|------|-----|
| Overall | 18-16 | 8-9 | 10-7 | 2-2 |
| EASTERN | 10-10 | 4-6 | 6-4 | 1-0 |
| WESTERN | 8-6 | 4-3 | 4-3 | 1-2 |

TEAM WINNING & LOSING STREAKS

| | OVERALL | HOME | ROAD |
|-------|---------------------------|---------------------------|---------------------------|
| | Loss - 2 | Loss - 2 | Loss - 1 |
| Long: | Win - 6 | Win - 4 | Win - 5 |
| | Loss - 5 | Loss - 5 | Loss - 2 |
| Last: | Win - 08/15 @ IND 77-74 | Win - 08/04 vs IND 84-59 | Win - 08/15 @ IND 77-74 |
| | Loss - 08/19 vs WAS 74-76 | Loss - 08/19 vs WAS 74-76 | Loss - 08/17 @ N.Y. 66-74 |

| May June July August | WO 2 4 9 3 | N | | DST 2 8 2 4 | | OFFEN 70+ 1 70< 1 DEFE 70+ 1 70< 8 | 7-12 -4 NSE 0-15 | | | VS OP .500+ .500< | 8-10 | | | HOM 17 135,4 7,97(9,51) | 490 D | TEND | Gam Gam Tota Ave High | nes I rage | | | | | |
|--------------------------------|-------------------------------|-------------|-------------|----------------------------------|-------------|--|---------------------------|----|----------------------------------|--------------------------------|---------|---------------------------------|--------------|---|----------------------------------|---------|-----------------------------------|-------------------|----|---------|--------------|---------|-----|
| MARGINS Won By: Lost By: | 1 | 2 1 3 | 3 1 4 | 4 3 2 | 5 3 1 | 6 1 | 7 | 8 | 9 2 | 10 | 11 1 | 12 | 13 1 2 | 14 | 15 | 16 1 | 17 | 18 2 | 19 | 20 1 | 21 1 | 22 1 | 23 |
| Won By: Lost By: | 24 | 25 1 | 26 | 27 | 28 | 29 | 30 | 31 | 32 | 33 | 34 | 35 | 36 | 37 | 38 | 39 | 40 | 41 | 42 | 43 | 44 | 45 | 46+ |
| AT START OI 2 nd | Ahead: Behind: Tied: | | 10- 6 | RALL -10 5-5 2-1 | | HOME 5-5 3-3 0-1 | | | ROAD 5-5 3-2 2-0 | | L | FG% -44% 15-49% 50-54% | | 10 | RAL)-12 2-4 5-0 | | | 6-5 1-4 1-0 | | | 4 1- 4 | 0 | |
| | Ahead: Behind: Tied: | | 7 1 |)-7 /-8 -1 | | 4-3 3-5 1-1 | | | 6-4 4-3 0-0 | | | 55-59% +60% | | | 0-0 1-0 | | | 0-0 0-0 | | | 0. 1- | | |
| 4 th | Ahead: Behind: Tied: | | 5 | 2-5 -11 -0 | | 6-3 1-6 1-0 | | | 6-2 4-5 0-0 | | | | | | | | | | | | | | |

| PLAYER Jamie Carey | minutes 28c May 31 @ Chi | FIELD GOALS 4 (2) AUG. 11 @ CHI | FREE Throws 2T(2 AUG. 11 @ Chi | OFFENSIVE 1T May 26 VS L.A. | REBOUNDS DEFENSIVE 5C AUG. 15 @ IND | Total 5C Aug. 15 @ IND | ASSISTS 5C May 31 @ Chi | STEALS 1T(4) AUG. 17 @ N.Y. | TO 3t Jul. 26 VS N.Y. | BLOCKED Shots Ot | Point 13t Aug. 1 @ C |
|--------------------------|--|---|--|---|---|--|----------------------------------|---|---------------------------------------|-------------------------------|--------------------------------------|
| CORI Chambers | 1C May 26 VS L.A. | 0C | OC | 0C | OC | 0C | 0C | 0C | 2C May 26 VS L.A. | 0C | OC |
| ERIKA De souza | 28C MAY 23 @ S.A. | 8C(2) JUL. 26 VS N.Y. | 6C MAY 23 @S.A. | 5C May 26 VS L.A. | 7C JUL. 24 VS DET | 9C(3) JUL. 26 VS N.Y. | 3C(2) JUL. 6 @ Phoe | 2C(2) JUL. 29 @ N.Y. | 4C(2) May 31 @ Chi | 5C Jul. 24 VS Det | 16C(3) JUL. 2 VS N.\ |
| KATIE Douglas | 42 May 31 @ Chi | 11T(2) JUL. 24 VS DET | 11 Jun. 29 Vs Ind | 4 (2) AUG. 19 VS WASH | 6 JUN. 22 @ IND | 9 (2) AUG. 19 VS WASH | 8C MAY 23 @ S.A. | 4 (7) AUG. 19 VS WASH | 5 (2) JUL. 6 @ Phoe | 2 (2) JUN. 26 VS WASH | 30C Jun. 2 @ Ini |
| MARGO Dydek | 33 (2) JUL. 12 @ SAC | 8 AUG. 11 @ Chi | 6 JUL. 7 @ L.A. | 3 (3) JUN. 29 VS IND | 10 (2) AUG. 14 @ WASH | 13 Jun. 29 VS IND | 4 (2) JUL. 22 VS HOU. | 2 (2) JUL 11 @ SEA | 5 (2) AUG. 19 VS WASH | 6 JUL. 12 @ SAC | 18 AUG. 1 @ CH |
| KAMESHA Hairston | 29C May 31 @ Chi | 3C May 31 @ Chi | 3C(2) JUN. 26 VS WASH | 4C JUN. 27 @ Det | 5C May 31 @ Chi | 7C May 31 @ Chi | 1C(6) JUN. 29 VS IND | 1C(7) Jul. 31 VS CHI | 2C May 23 @ S.A. | OC | 9C May 3 @ Ch |
| ASJHA Jones | 43C JUL. 6 @ PHOE | 11C(3) JUL. 22 VS HOU. | 9C(2) JUL. 7 @ L.A. | 6T JUN. 17 VS CHI | 8T(2) JUL. 6 @ PHOE | 12T Jun. 17 Vs Chi | 6 JUL. 6 @ Phoe | 3T AUG. 11 @ Chi | 7C(3) JUL 6 @ Phoe | 3T(2) JUL. 20 VS SEA | 31C May 3 @ Ch |
| MEGAN Mahoney | 14 May 26 VS L.A. | 2 May 26 VS L.A. | 5C May 19 @ Wash | 2T(2) JUN. 22 @ IND | 2 May 26 VS L.A. | 2 (4) JUN. 26 VS WASH | 2 (2) JUL. 7 @ L.A. | 2T AUG. 11 @ CHI | 2 (2) JUN. 29 VS IND | 1T JUN. 13 @ MIN | 7 May 1 VS L./ |
| EVANTHIA Maltsi | 38C Jul. 22 VS Hou. | 9C JUL. 7 @ L.A. | 3C JUL. 26 VS N.Y. | 3C JUN. 27 @ DET | 7C JUL. 29 @ N.Y. | 8C JUL. 29 @ N.Y. | 5C AUG. 15 @ IND | 3C(3) AUG. 11 @ Chi | 3C(3) AUG. 19 VS WASH | 1C(2) JUL. 29 @ N.Y. | 23C JUL. @ L.# |
| KRISTEN Rasmussen | 38 JUL. 6 @ Phoe | 6 JUL. 6 @ Phoe | 7 Jun. 10 VS det | 6 JUL. 31 VS CHI | 11C JUL. 6 @ Phoe | 13 JUL. 6 @ Phoe | 4 AUG. 19 VS WASH | 1 (11) AUG. 19 VS WASH | 4 (2) JUL. 6 @ Phoe | 2 Jul. 31 VS Chi | 17 JUL. @ PH |
| NYKESHA Sales | 40 JUL. 6 @ Phoe | 13C AUG. 15 @ IND | 9 JUL. 12 @ SAC | 5 JUL. 6 @ Phoe | 7 Jun. 10 VS Det | 8 Jun. 10 VS Det | 6 JUN. 20 VS N.Y. | 4 AUG. 17 @ N.Y. | 6T May 23 @ S.A. | 2 (3) AUG. 15 @ IND | 32C AUG. @ IN |
| LINDSAY Whalen | 40C JUL. 12 @ SAC | 13C JUL. 24 VS DET | 10 Jul. 26 VS N.Y. | 5C JUN. 13 @ MIN | 10C Jun. 17 Vs Chi | 10T Jun. 17 Vs chi | 10 Jun. 20 VS n.y. | 5T(2) AUG. 14 @ WASH | 6T AUG. 14 @ WASH | 2C JUL. 22 VS HOU. | 33C Jul. 2 Vs de |
| LE'COE Willingham | 29C JUL. 12 @ SAC | 3 (2) JUL. 31 VS CHI | 4 (2) Jun. 26 Vs Wash | 4T JUL. 26 VS N.Y. | 6C JUN. 2 VS PHOE | 8C JUN. 2 VS Phoe | 3T AUG. 7 VS SAC | 2T AUG. 15 @ IND | 3 AUG. 17 @ N.Y. | 2C AUG. 4 VS IND | 10 JUN. 1 VS S./ |
| SUNM High games | 250 Jul. 6 @ Phoe | 39 JUL. 7 @ L.A. | 31 May 19 @ Wash | 19 Jul. 31 VS CHI | 34 Jul. 6 @ Phoe | 5 JUL. 6 @ Phoe | 26 May 31 @ Chi | 14 AUG. 11 @ CHI | 25 JUL. 6 @ Phoe | 9 (3) AUG. 4 VS IND | 110 Jul. @ L.# |
| SUN Low Games | 200 (30) AUG. 19 VS WASH | 19 JUN. 23 VS S.A. | 2 (2) AUG. 17 @ N.Y. | 5 (3) AUG. 11 @ CHI | 17 AUG. 7 VS SAC | 24 (2) AUG. 7 VS SAC | 10 (2) AUG. 17 @ N.Y. | 3 (3) JUN. 17 VS CHI | 8 JUN. 1 VS DET | 1 (2) AUG. 7 VS SAC | 58 JUN. 1 VS S./ |
| OPPONENTS High games | 250 JUL. 6 @ Phoe | 43 JUL. 6 @ Phoe | 25 Jun. 17 Vs chi | 17 May 31 @ Chi | 37 Jun. 10 VS Det | 46 JUN. 15 @ Det | 25 (2) JUN. 8 @ HOU. | 14 (2) JUL. 29 @ N.Y. | 21 (3) AUG. 11 @ CHI | 6 May 19 @ Wash | 111 Jul. @ Ph |
| OPPONENTS Low games | 200 (30) AUG. 19 VS WASH | 22 Jul. 31 Vs chi | 7 (3) AUG. 11 @ Chi | 4 (2) Jul. 31 VS CHI | 14 May 31 @ Chi | 22 JUL. 7 @ L.A. | 11 AUG. 14 @ WASH | 1 AUG. 4 VS IND | 8 Jun. 17 Vs chi | 0 (3) Jun. 29 Vs IND | 56 Jul. 3 Vs ch |

"C" indicates a new career-high, "T" a tied career-high.

2013 MEDIA GUIDE | 86

ConnecticutSun.com

ConnecticutSun.com

Numbers in parentheses indicate the number of games in which a player or team has reached a given total (if more than once).



CONNECTICUT SUN 2006

2006 TEAM PHOTO



2006 REGULAR SEASON STATISTICS

| | | | | - FII | ELD G | DALS - | -3-P | OINT F | G – | – FRE | E THF | OWS - | – REE | BOUN | DS – | | | | | | | | |
|----------------|----|----|-------|-------|-------|--------|------|--------|------|-------|-------|-------|-------|------|-------|-----|-----|----|-----|-----|-----|-------|------|
| PLAYER | G | GS | MIN | FG | FGA | PCT | FG | FGA F | T | FI | FTA | PCT | OFF | DEF | TOT | AST | PF | DQ | STL | TO | BLK | PTS | AVG |
| K. Douglas | 32 | 32 | 1002 | 179 | 404 | 0.443 | 73 | 173 0. | .422 | 94 | 112 | 0.839 | 38 | 83 | 121 | 79 | 48 | 0 | 62 | 73 | 4 | 525 | 16.4 |
| N. Sales | 22 | 20 | 611 | 109 | 254 | 0.429 | 32 | 80 0. | 400 | 36 | 50 | 0.720 | 21 | 61 | 82 | 60 | 43 | 0 | 26 | 29 | 6 | 286 | 13.0 |
| T. McWilliams- | | | | | | | | | | | | | | | | | | | | | | | |
| Franklin | 32 | 32 | 992 | 164 | 329 | 0.498 | 1 | 80 | .125 | 81 | 110 | 0.736 | 104 | 202 | 306 | 80 | 76 | 0 | 35 | 78 | 31 | 410 | 12.8 |
| A. Jones | 34 | 2 | 772 | 155 | 334 | 0.464 | 5 | 19 0. | .263 | 62 | 79 | 0.785 | 59 | 124 | 183 | 46 | 74 | 0 | 23 | 60 | 20 | 377 | 11.1 |
| M. Dydek | 34 | 34 | 747 | 125 | 253 | 0.494 | 1 | 4 0. | .250 | 69 | 84 | 0.821 | 35 | 171 | 206 | 40 | 73 | 0 | 21 | 50 | 85 | 320 | 9.4 |
| L. Whalen | 33 | 33 | 857 | 88 | 226 | 0.389 | 8 | 62 0 | .129 | 112 | 124 | 0.903 | 17 | 105 | 122 | 153 | 56 | 0 | 34 | 79 | 2 | 296 | 9.0 |
| E. Phillips | 34 | 13 | 613 | 57 | 145 | 0.393 | 24 | 70 0. | 343 | 44 | 50 | 0.880 | 20 | 53 | 73 | 80 | 38 | 1 | 29 | 38 | 2 | 182 | 5.4 |
| J. Carey | 24 | 0 | 289 | 22 | 58 | 0.379 | 14 | 40 0. | .350 | 5 | 5 | 1.000 | - 1 | 15 | 16 | 32 | 24 | 0 | 7 | 17 | 0 | 63 | 2.6 |
| L. Summerton | 33 | 3 | 361 | 32 | 74 | 0.432 | 3 | 15 0. | 200 | 16 | 27 | 0.593 | 12 | 24 | 36 | 19 | 38 | 0 | 3 | 20 | 2 | 83 | 2.5 |
| M. Mahoney | 31 | 1 | 351 | 26 | 85 | 0.306 | 7 | 29 0 | .241 | 17 | 19 | 0.895 | 15 | 51 | 66 | 24 | 38 | 0 | 7 | 25 | 1 | 76 | 2.5 |
| L. Willingham | 29 | 0 | 211 | 25 | 53 | 0.472 | 6 | 10 0. | 600 | 7 | 13 | 0.538 | 20 | 35 | 55 | 17 | 23 | 0 | 5 | 15 | 0 | 63 | 2.2 |
| B. Queenan | 4 | 0 | 10 | 0 | 1 | 0.000 | 0 | 00. | 000 | 2 | 2 | 1.000 | 0 | 0 | 0 | 0 | 0 | 0 | 0 | 1 | 0 | 2 | 0.5 |
| J. Brungo | 4 | 0 | 8 | 0 | 0 | 0.000 | 0 | 00. | 000 | 0 | 0 | 0.000 | 0 | 0 | 0 | 0 | 0 | 0 | 0 | 1 | 0 | 0 | 0.0 |
| A. Anderson | 1 | 0 | 1 | 0 | 0 | 0.000 | 0 | 00. | 000 | 0 | 0 | 0.000 | 0 | 2 | 2 | 0 | 0 | 0 | 0 | 0 | 0 | 0 | 0.0 |
| SUN | 34 | | 6,825 | 982 | 2,216 | 0.443 | 174 | 510 0 | .341 | 545 | 675 | 0.807 | 342 | 926 | 1,268 | 630 | 530 | 1 | 252 | 515 | 153 | 2,683 | 78.9 |
| OPPONENTS | 34 | | 6,825 | 948 | 2,357 | 0.402 | 163 | 508 0 | .321 | 358 | 500 | 0.716 | 368 | 783 | 1,151 | 528 | 646 | 2 | 273 | 486 | 103 | 2,417 | 71.1 |

| HIGHE-GAME HIGHS HIGHS | | | | | | | | | | | | | | | | - | CAR | ER HI | GHS - | | |
|--|-----|-------|-------|-----|--------|-------------|-----|-------|------|-------|--------|--------|-----|------|----|--------|-------|--------|--------|------|-----|
| | | — SII | NGLE- | GAM | E HIGH | IS — | | | - | AVERA | GE PEI | R GAME | - | | | (C=SET | , T=T | IED TH | IS SE/ | SON) |) |
| PLAYER | MIN | REB | AST | ST | TO | BLK | PTS | MIN | REB | AST | STL | TO | BLK | PTS | FG | FGA | FT | FTA | REB | AST | PTS |
| K. Douglas | 38 | 8 | 6 | 4 | 6 | 1 | 28 | 31.3 | 3.8 | 2.5 | 1.9 | 2.3 | 0.1 | 16.4 | 11 | 19 | 12 | 14 | 12 | 7 | 28 |
| N. Sales | 38 | 10 | 5 | 4 | 4 | 2 | 24 | 27.8 | 3.7 | 2.7 | 1.2 | 1.3 | 0.3 | 13.0 | 12 | 21 | 13 | 16 | 10 | 8 | 31 |
| T. McWilliams- | | | | | | | | | | | | | | | | | | | | | |
| Franklin | 39 | 17 | 7 | 3 | 5 | 4 | 22 | 31.0 | 9.6 | 2.5 | 1.1 | 2.4 | 1.0 | 12.8 | 11 | 23 | 11 | 14 | 17 | 7 | 28 |
| A. Jones | 36 | 11 | 5 | 3 | 5 | 2 | 22 | 22.7 | 5.4 | 1.4 | 0.7 | 1.8 | 0.6 | 11.1 | 10 | 19 | 8 | 10 | 12 | 7 | 22 |
| M. Dydek | 38 | 15 | 4 | 4 | 4 | 7 | 19 | 22.0 | 6.1 | 1.2 | 0.6 | 1.5 | 2.5 | 9.4 | 9 | 16 | 10 | 11 | 15 | 7 | 27 |
| L. Whalen | 35 | 10 | 9 | 3 | 6 | 1 | 20 | 26.0 | 3.7 | 4.6 | 1.0 | 2.4 | 0.1 | 9.0 | 9 | 17 | 12 | 13 | 10 | 13 | 28 |
| E. Phillips | 31 | 6 | 6 | 3 | 4 | 1 | 19 | 18.0 | 2.1 | 2.4 | 0.9 | 1.1 | 0.1 | 5.4 | 6 | 9 | 5 | 6 | 6 | 6 | 19 |
| J. Carey | 24 | 4 | 4 | 1 | 3 | 0 | 13 | 12.0 | 0.7 | 1.3 | 0.3 | 0.7 | 0.0 | 2.6 | 5 | 6 | 2 | 2 | 4 | 4 | 13 |
| L. Summerton | 24 | 5 | 3 | 1 | 4 | 1 | 11 | 10.9 | 1.1 | 0.6 | 0.1 | 0.6 | 0.1 | 2.5 | 5 | 7 | 4 | 4 | 5 | 3 | 11 |
| M. Mahoney | 21 | 6 | 3 | 2 | 3 | 1 | 9 | 11.3 | 2.1 | 0.8 | 0.2 | 0.8 | 0.0 | 2.5 | 4 | 7 | 4 | 4 | 6 | 3 | 9 |
| L. Willingham | 20 | 6 | 3 | 2 | 4 | 0 | 10 | 7.3 | 1.9 | 0.6 | 0.2 | 0.5 | 0.0 | 2.2 | 6 | 9 | 6 | 8 | 6 | 3 | 12 |
| B. Queenan | 4 | 0 | 0 | 0 | 1 | 0 | 2 | 2.5 | 0.0 | 0.0 | 0.0 | 0.3 | 0.0 | 0.5 | 0 | 1 | 2 | 2 | 0 | 0 | 2 |
| J. Brungo | 3 | 0 | 0 | 0 | 1 | 0 | 0 | 2.0 | 0.0 | 0.0 | 0.0 | 0.3 | 0.0 | 0.0 | 2 | 6 | 2 | 2 | 4 | 3 | 6 |
| A. Anderson | 1 | 2 | 0 | 0 | 0 | 0 | 0 | 1.0 | 2.0 | 0.0 | 0.0 | 0.0 | 0.0 | 0.0 | 0 | 1 | 0 | 0 | 2 | 0 | 0 |
| SUN | 225 | 50 | 25 | 12 | 26 | 11 | 92 | 200.7 | 37.3 | 18.5 | 7.4 | 15.1 | 4.5 | 78.9 | 38 | 84 | 35 | 47 | 50 | 26 | 103 |
| OPPONENTS | 225 | 50 | 23 | 17 | 23 | 7 | 91 | 200.7 | 33.9 | 15.5 | 8.0 | 14.3 | 3.0 | 71.1 | 38 | 83 | 33 | 44 | 51 | 30 | 103 |

| SUN | |
|-----|--|
| - | |

| 2013 MEDIA GUIDE | 88 |
|------------------|----|
|------------------|----|

ConnecticutSun.com

2006 REGULAR SEASON RESULTS

| DATE | OPPONENT | SCORE | W-L |
|--------|--------------|-------------|------|
| May 20 | NEW YORK | W 91-74 | 1-0 |
| May 23 | @Minnesota | W 81-69 | 2-0 |
| May 27 | DETROIT | L 77-73(OT) | 2-1 |
| Jun 1 | @Charlotte | W 89-65 | 3-1 |
| Jun 3 | CHARLOTTE | W 89-71 | 4-1 |
| Jun 7 | @New York | W 75-60 | 5-1 |
| Jun 9 | SEATTLE | W 85-81 | 6-1 |
| Jun 11 | WASHINGTON | W 85-71 | 7-1 |
| Jun 16 | @Phoenix | L 91-86 | 7-2 |
| Jun 17 | @Los Angeles | L 82-70 | 7-3 |
| Jun 20 | @Charlotte | W 90-66 | 8-3 |
| Jun 22 | MINNESOTA | W 79-62 | 9-3 |
| Jun 23 | @Chicago | W 84-79 | 10-3 |
| Jun 25 | @Washington | L 87-80 | 10-4 |
| Jun 27 | HOUSTON | W 73-57 | 11-4 |
| Jun 30 | DETROIT | L 70-64 | 11-5 |
| Jul 1 | @Indiana | W 76-66 | 12-5 |
| Jul 6 | CHARLOTTE | W 76-71 | 13-5 |
| Jul 8 | PHOENIX | W 82-77 | 14-5 |
| Jul 15 | @Sacramento | L 69-63 | 14-6 |
| Jul 16 | @Seattle | W 92-83 | 15-6 |
| Jul 20 | CHICAGO | W 86-72 | 16-6 |
| Jul 22 | @San Antonio | W 79-61 | 17-6 |
| Jul 24 | @New York | W 89-71 | 18-6 |
| Jul 25 | WASHINGTON | W 86-73 | 19-6 |
| Jul 28 | SACRAMENTO | W 75-68 | 20-6 |
| Jul 30 | SAN ANTONIO | W 72-65 | 21-6 |
| Aug 1 | NEW YORK | W 66-52 | 22-6 |
| Aug 3 | LOS ANGELES | W 72-63 | 23-6 |
| Aug 6 | @Houston | W 86-67 | 24-6 |
| Aug 8 | @Chicago | W 85-59 | 25-6 |
| Aug 9 | @Indiana | W 71-63 | 26-6 |
| Aug 11 | INDIANA | L 87-68 | 26-7 |
| Aug 13 | @Detroit | L 88-65 | 26-8 |

PLAYOFFS

| DATE | OPPONENT | SCORE | SCORER |
|--------|-------------|---------|------------------|
| Aug 18 | @Washington | W 76-61 | Whalen-22 |
| Aug 20 | WASHINGTON | W 68-65 | Douglas-16 |
| Aug 24 | @Detroit | L 70-59 | Phillips-Whalen- |
| Aug 26 | DETROIT | W 77-68 | McWilliams-Fran |
| Aug 27 | DETROIT | L 79-55 | McWillFranklin-1 |
| | | | |

TEAM NOTES: • The Connecticut Sun advances to the Eastern Conference Finals for the fourth consecutive year.

first time in history

• The Connecticut Sun tips-off the regular season with a 91-74 victory over the New York Liberty, marking the first time the franchise has won its season opener.

ConnecticutSun.com

SUN HISTORY

| HIGH SCORING | HIGH REBOUNDS | HIGH Assists | OPPONENT SCORING |
|--------------------------------------|--|------------------------|--------------------------|
| Sales 19 | Sales 10 | Whalen/Sales 5 | Hammon 20 |
| Douglas 28 | McWilliams-Franklin 12 | Whalen 6 | Augustus 21 |
| Douglas 18 | Douglas/ | Phillips/Whalen 5 | Smith 23 |
| | McWilliams-Franklin 7 | | |
| Sales 18 | Dydek 15 | Douglas 5 | Bond 14 |
| Dydek 17 | McWilliams-Franklin 15 | Sales 5 | Mazzante 13 |
| Douglas 17 | McWilliams-Franklin 7 | Phillips/Sales 4 | Schumacher 14 |
| Douglas 18 | Dydek 12 | Whalen 9 | Burse 23 |
| Douglas 26 | Douglas 7 | Whalen/Jones 4 | Beard 29 |
| Douglas 27 | McWilliams-Franklin 17 | Whalen 4 | Taurasi 35 |
| Jones 16 | 3 Tied with 5 | Whalen 5 | Leslie 32 |
| Sales 15 | McWilliams-Franklin 9 | Whalen 6 | Sam 15 |
| Whalen/Dydek 16 | Jones 11 | Sales 4 | Ohlde 16 |
| Sales 23 | McWilliams-Franklin 14 | Whalen 6 | Perkins 13 |
| 3 Tied with-15 | McWilliams-Franklin 11 | Whalen 6 | Melvin 25 |
| Sales 19 | Dydek 13 | Whalen 6 | Staley 17 |
| Jones 16 | McWilliams-Franklin 10 | Whalen 5 | Smith 21 |
| Douglas 22 | Whalen 10 | Whalen Sales 3 | Catchings 15 |
| Whalen 20 | Dydek 9 | Whalen 5 | Smith 17 |
| Douglas 22 | McWilliams-Franklin 12 | McWilliams-Franklin 5 | Taurasi 25 |
| McWilliams-Franklin 13 | McWilliams-Franklin 10 | Phillips 4 | Griffith 21 |
| Douglas 26 | Dydek 14 | McWilliams-Franklin 7 | Jackson 20 |
| Douglas 19 | McWilliams-Franklin 8 | Whalen 7 | Perkins 21 |
| Dydek 18 | McWilliams-Franklin 10 | Whalen/ | Young 16 |
| | | McWilliams-Franklin 7 | |
| McWilliams-Franklin 22 | | Douglas 6 | Kraayeveld 22 |
| Douglas 28 | McWilliams-Franklin 12 | McWilliams-Franklin 6 | Milton Jones 17 |
| Douglas 19 | McWilliams-Franklin 14 | Douglas 6 | Powell 17 |
| Jones 22 | Jones/Dydek 8 | Carey 4 | Young 15 |
| Jones 22 | McWilliams-Franklin/ | Phillips 5 | Moore |
| McWilliams-Franklin 22 | Dydek 10 | Dhilling F | Loclio 10 |
| | Jones IU McWilliams-Franklin 13 | Phillips 5 Whalen 9 | Leslie 18 |
| MCWIIIIams-Franklin 22 Douglas 19 | McWilliams-Franklin 13 McWilliams-Franklin 12 | Whalen Jones 5 | Swoopes 21 Ngovisa 11 |
| Jones 21 | McWilliams-Franklin 12 | Sales 5 | Whitmore 16 |
| Sales 17 | McWilliams-Franklin 5 | Phillips 4 | DeForge 20 |
| McWilliams-Franklin 13 | | Phillips/Dydek 3 | Nolan 19 |
| newinanis-riankiil D | McWilliams-Franklin 5 | Timps/Dyuek 3 | |
| | nominanis-rrankilit J | | |

HIGH REBOUNDER McWilliams- Franklin-14 McWilliams- Franklin-14 n-13 McWillFranklin-9 anklin-18 Jones-8 1-12 Dvdek-9

HIGH ASSISTS McWillFranklin-6 Sales-5 3 Tied with-3 Sales-4 Sales-3

OPPONENT HIGH SCORER Milton-Jones-15 Beard-21 Nolan-21 Nolan-27 Cash-Smith-16

The Connecticut Sun captures its third consecutive Eastern Conference regular season title with a record of 26-8.

• The Connecticut Sun becomes the first team in WNBA history to have all five starters named to the All-Star Game. Katie Douglas wins MVP as the East wins the game for the



2006 CONNECTICUT SUN STARTING LINEUPS

| Nykesha Sales | Taj McWilliams-Franklin | Margo Dydek | Katie Douglas | Lindsay Whalen | 11-5 |
|-----------------|-------------------------|-------------|-----------------|----------------|------|
| Nykesha Sales | Asjha Jones | Margo Dydek | Katie Douglas | Lindsay Whalen | 2-0 |
| Megan Mahoney | Taj McWilliams-Franklin | Margo Dydek | Katie Douglas | Lindsay Whalen | 1-0 |
| Laura Summerton | Taj McWilliams-Franklin | Margo Dydek | Katie Douglas | Lindsay Whalen | 1-1 |
| Erin Phillips | Taj McWilliams-Franklin | Margo Dydek | Katie Douglas | Lindsay Whalen | 11-0 |
| Nykesha Sales | Taj McWilliams-Franklin | Margo Dydek | Erin Phillips | Lindsay Whalen | 0-1 |
| Nykesha Sales | Taj McWilliams-Franklin | Margo Dydek | Laura Summerton | Erin Phillips | 0-1 |

GAMES MISSED TO INJURIES (8):

Jamie Carey, (strained right hamstring), 3 games, 6/30-7/6 Nykesha Sales, (sore Achilles tendon), 12 games, 7/6-8/6

CONNECTICUT SUN MISCELLANEOUS STATISTICS

| | RECORD | HOME | ROAD | OT |
|---------|--------|------|------|-----|
| Overall | 26-8 | 14-3 | 12-5 | 0-1 |
| EASTERN | 15-5 | 7-3 | 8-2 | 0-1 |
| WESTERN | 11-3 | 7-0 | 4-3 | 0-0 |

TEAM WINNING & LOSING STREAKS

| | OVERALL | HOME | ROAD |
|-------|--------------------------|----------------------------|--------------------------|
| | Loss - 2 | Loss - 1 | Loss - 1 |
| Long: | Win - 12 | Win - 8 | Win - 6 |
| | Loss - 2 | Loss - 1 | Loss - 2 |
| Last: | Win - 8/9 @ Ind. 63-71 | Win - 8/3 vs. LA 72-63 | Win - 8/9 @ Ind. 71-63 |
| | Loss - 8/13 @ Det. 88-65 | Loss - 8/11 vs. Ind. 87-68 | Loss - 8/13 @ Det. 88-65 |

| | WON | LOST | OFFENSE | VS OPP | HOME ATTI | ENDANCE |
|--------|-----|------|----------|------------|-----------|---------|
| May | 2 | 1 | 70+25-4 | .500+10-7 | 17 | Games |
| June | 9 | 4 | 70< 1-4 | .500< 16-7 | 125,467 | Total |
| July | 10 | 1 | DEFENSE | | 7,380 | Average |
| August | 5 | 2 | 70+ 11-7 | | 9,341 | High |
| | | | 70< 15-1 | | | |

| MARGINS Won By: Lost By: | | 1 | 2 | 3 | 4 1 1 | 5 3 1 | 6 0 2 | 7 2 1 | 8 1 0 | 9 2 0 | 10 1 0 | 11 | 12 | 13 1 1 | 14 3 0 | 15 1 0 | 16 1 0 | 17 2 0 | 18 3 0 | 19 1 0 | 20 2 1 | 21 | 22 | 23 0 |
|---|------------|------------|----|----|----------------------|-------------|---------------------|-------------|-------------|--------------------|--------------|----|----------------------------|--------------|--------------|-------------------|--------------|--------------|--------------------|--------------|--------------|----|-----------------|---------|
| Won By: | | 24 | 25 | 26 | 27 | 28 | 29 | 30 | 31 | 32 | 33 | 34 | 35 | 36 | 37 | 38 | 39 | 40 | 41 | 42 | 43 | 44 | 45 | 46 |
| Lost By: AT START 2 nd | Ahe | | | 2 | ERALL 21-2 | | HOME 12-1 | | I | ROAD 9-1 |) | | FG% -44% | | 13 | RAL 5-6 | L | | HOME 9-2 | | | 4 | AD -4 | |
| | Behi Ti | nd: ed: | | | 4-6 1-0 | | 2-2 0-0 | | | 2-4 1-0 | | 5 | 45-49% 50-54% 55-59% | | 1(| 5-2)-0 -0 | | | 2-1 3-0 0-0 | | | | -1 -0 -0 | |

+60%

0-0

| 20 | 00 | C | | | ~ | |
|-----|-----|--------|-----|---|---------|----|
| /11 | 116 | (_ A L | ML | ш | (_ LI ' | |
| ΖU | UU | GA | ME. | п | UN. | э. |

| PLAYER Jessica Brungo | MINUTES 3 AUG. 13 @ Det | FIELD GOALS 0 0 0 | FREE THROWS 0 0 0 | OFFENSIVE 0 0 0 | REBOUNDS DEFENSIVE 0 0 0 | TOTAL 0 0 0 | ASSISTS 0 0 0 | STEALS 0 0 0 | to 1 Aug. 11 Vs Ind | BLOCKED Shots 0 0 0 | Point 0 0 0 |
|-------------------------------|----------------------------------|-------------------------------|-------------------------------|---------------------------------|--------------------------------------|-----------------------------|-------------------------------|------------------------------|-------------------------------------|---------------------------------|-----------------------------|
| JAMIE Carey | 24 JUL. 15 @ SAC | 5 AUG. 8 @ Chi | 2T (2) Jul. 30 VS SAN | 1 JUL. 15 @ SAC | 4 AUG. 3 VS LAS | 4 AUG. 3 VS LAS | 4T (2) JUL. 30 VS SAN | 1T (7) AUG. 13 @ Det | 3 JUL. 15 @ SAC | 0 0 0 | 13 AUG. @ Ch |
| KATIE Douglas | 38 JUN. 23 @ Chi | 10 Jun. 11 VS WAS | 9 (2) JUL. 25 VS WAS | 3 (3) JUN. 22 VS MIN | 6 (3) JUL. 1 @ IND | 8 JUL.1 @ IND | 6 (2) JUL. 28 VS SAC | 4 (4) Jul. 8 Vs Pho | 6T (2) JUL. 15 @ SAC | 1 (4) Jul. 30 Vs san | 28T (2 JUL. 2 VS W |
| MARGO Mahoney | 21 AUG. 13 @ DET | 4 May 20 VS Nyl | 4 AUG. 13 @ DET | 2 JUL. 8 VS PHO | 6 JUL. 22 @ SAN | 6 JUL. 22 @ SAN | 3T (2) AUG. 1 VS NYL | 2 JUN. 7 @ NYL | 3T (3) AUG. 11 VS IND | 1 Jul. 6 Vs cha | 9 May 2 VS Ny |
| TAJ MCWILLIAMS FRANKLIN | 39 - JUL. 16 @ SEA | 11 Jul. 24 @ Nyl | 7 JUL. 8 VS PHO | 9 JUN. 16 @ PH0 | 11T (2) AUG. 6 @ HOU | 17 JUN. 16 @ PH0 | 7T (2) JUL. 22 @SAN | 3T (3) JUL. 25 VS WAS | 5T (3) JUN. 30 VS DET | 4 Jul. 6 Vs cha | 22 (2) AUG. VS LA |
| ERIN Phillips | 31 AUG. 8 @ Chi | 6 JUL. 25 VS WAS | 5 May 20 VS Nyl | 2T (3) JUL. 25 VS WAS | 4T (3) JUL. 25 VS WAS | 6 JUL. 25 VS WAS | 6 JUL. 20 VS CHI | 3T (3) AUG. 3 VS LAS | 4 JUN. 1 @ CHA | 1T (2) AUG. 11 VS IND | 19 JUL. 2 VS W/ |
| BROOKE QUEENAN | 4 AUG. 13 @ DET | 0 0 0 | 2 AUG. 13 @ Det | 0 0 0 | 0 0 0 | 0 0 0 | 0 0 0 | 0 0 0 | 1 JUL. 22 @ SAN | 0 0 0 | 2 AUG. @ Di |
| NYKESHA Sales | 38 MAY 27 VS DET | 9 JUN. 11 VS WAS | | 3 (2) JUN. 23 @Chi | 8 May 20 VS Nyl | 10 May 20 VS Nyl | 5 (3) AUG. 9 @ IND | 4 Jun. 27 Vs hou | 4 (2) JUN. 7 @ NYL | 2 (2) JUN. 27 VS HOU | 24 JUN. VS W |
| LAURA Summerton | 24 JUL.1 @ IND | 5 JUN. 20 @ Cha | 4 JUN. 11 VS WAS | 2T (3) JUN. 30 VS DET | 4 JUN. 20 @ Cha | 5 JUN. 20 @ Cha | 3T (2) JUN. 30 VS DET | 1T (3) AUG. 11 VS IND | 4 JUL. 15 @ SAC | 1T (2) JUL. 16 @ SEA | 11 Jun. @ Ch |
| LINDSAY Whalen | 35 JUL. 28 VS SAC | 6 (2) JUL. 28 VS SAC | 12 Jul. 6 Vs cha | 2 (2) AUG. 6 @ HOU | 9 Jul. 1 @ IND | 10 JUL. 1 @ IND | 9 (2) AUG. 6 @ HOU | 3 (2) Jul. 6 Vs cha | 6 JUL. 15 @ SAC | 1T (2) Jul. 30 Vs san | 20 Jul. (Vs ch |
| SUN HIGH GAMES | 225 MAY 27 VS DET | | 27 Jul. 25 VS Was | 18 Jul. 8 VS Pho | 36 AUG. 1 VS NYL | 50 JUN. 22 VS MIN | 25 (2) JUL. 22 @ SAN | 12 (2) JUN. 3 VS CHA | 26 JUL. 15 @ SAC | 11 Jun. 30 VS Det | 92 JUL. 1 @ Se/ |
| SUN Low games | 200 (33) AUG. 13 @ DET | 22 JUN. 30 VS DET | 5 JUN. 20 @ Cha | 4 (2) AUG. 6 @ HOU | 14 JUN. 17 @ LAS | 25 JUN. 17 @ LAS | 14 (3) AUG. 13 @ DET | 3 (3) AUG. 11 VS IND | 8 AUG. 3 VS LAS | 1 (2) AUG. 8 @ Chi | 63 JUL. 1 @ Sa |
| OPPONENTS HIGH GAMES | | 38 AUG. 13 @ Det | 25 JUN. 16 @ PHO | 20 JUN. 17 @ LAS | 36 May 27 VS Det | 50 May 27 VS Det | 23 (2) AUG. 11 VS IND | 17 JUL. 15 @ SAC | 23 May 27 VS Det | 7 May 27 VS Det | 91 JUN. @ PH |
| OPPONENTS LOW GAMES | | 21 AUG. 1 VS NYL | 3 AUG. 1 VS NYL | 4 JUN. 20 @ CHA | 16 JUN. 1 @ CHA | 24 (2) JUN. 20 @ CHA | 9 JUN. 27 VS HOU | 4 (5) AUG. 8 @ CHI | 6 JUL. 22 VS MIN | 1 (7) AUG. 11 VS IND | 52 AUG. VS NY |

"C" indicates a new career-high, "T" a tied career-high.

Numbers in parentheses indicate the number of games in which a player or team has reached a given total (if more than once).



0-0

0-0

| S |
|--------------|
| \mathbf{S} |
| |
| S |
| 0 |
| R |
| |



CONNECTICUT SUN 2005

2005 TEAM PHOTO



2005 REGULAR SEASON STATISTICS

| | | | | - Fil | ELD G | DALS - | -3-P | OINT | FG – | - FRE | E THE | OWS - | – REB | OUN | DS – | | | | | | | | |
|--------------|----|----|------|-------|-------|--------|------|-------|-------|-------|-------|-------|-------|-----|------|-----|-----|----|-----|-----|-----|------|------|
| PLAYER | G | GS | MIN | FG | FGA | PCT | FG | FGA | PCT | FT | FTA | PCT | OFF | DEF | TOT | AST | PF | DQ | STL | TO | BLK | PTS | AVG |
| Sales | 34 | 34 | 1074 | 201 | 482 | 0.417 | 49 | 116 (| 0.422 | 81 | 108 | 0.750 | 36 | 88 | 124 | 74 | 96 | 0 | 61 | 64 | 10 | 532 | 15.6 |
| McWill-Frank | 34 | 34 | 1083 | 180 | 364 | 0.495 | 4 | 18 (| 0.222 | 107 | 136 | 0.787 | 78 | 170 | 248 | 65 | 80 | 1 | 37 | 59 | 25 | 471 | 13.9 |
| Whalen | 34 | 34 | 1047 | 135 | 290 | 0.466 | 16 | 46 (| 0.348 | 125 | 156 | 0.801 | 29 | 99 | 128 | 172 | 90 | 0 | 42 | 89 | 2 | 411 | 12.1 |
| Douglas | 32 | 32 | 998 | 119 | 288 | 0.413 | 31 | 110 (| 0.282 | 82 | 106 | 0.774 | 45 | 85 | 130 | 94 | 57 | 0 | 48 | 54 | 4 | 351 | 11.0 |
| Jones | 33 | 4 | 705 | 133 | 275 | 0.484 | 2 | 5 (| 0.400 | 33 | 56 | 0.589 | 54 | 67 | 121 | 40 | 70 | 0 | 10 | 51 | 7 | 301 | 9.1 |
| Dydek | 31 | 30 | 671 | 87 | 162 | 0.537 | 1 | 2 (| 0.500 | 50 | 65 | 0.769 | 27 | 168 | 195 | 38 | 62 | 0 | 8 | 47 | 71 | 225 | 7.3 |
| Wyckoff | 34 | 1 | 596 | 35 | 88 | 0.398 | 22 | 52 (| 0.423 | 13 | 20 | 0.650 | 25 | 70 | 95 | 35 | 82 | 0 | 13 | 28 | 9 | 105 | 3.1 |
| Carey | 15 | 0 | 86 | 7 | 19 | 0.368 | 4 | 13 (| 0.308 | 0 | 0 | 0.000 | 2 | 4 | 6 | 7 | 9 | 0 | 2 | 4 | 0 | 18 | 1.2 |
| Willingham | 18 | 0 | 91 | 7 | 17 | 0.412 | 0 | 0 0 | 0.000 | 10 | 20 | 0.500 | 10 | 7 | 17 | 3 | 16 | 0 | 2 | 14 | 0 | 24 | 1.3 |
| Brungo | 12 | 0 | 47 | 1 | 9 | 0.111 | 0 | 4 (| 0.000 | 0 | 0 | 0.000 | 1 | 5 | 6 | 2 | 4 | 0 | 0 | 2 | 0 | 2 | 0.2 |
| Summerton | 11 | 0 | 43 | 3 | 9 | 0.333 | 0 | 0 (| 0.000 | 4 | 5 | 0.800 | 5 | 5 | 10 | 3 | 11 | 0 | 2 | 4 | 0 | 10 | 0.9 |
| Derevjanik | 34 | 1 | 359 | 8 | 22 | 0.364 | 1 | 7 (| 0.143 | 7 | 16 | 0.438 | 10 | 20 | 30 | 40 | 47 | 0 | 11 | 26 | 2 | 24 | 0.7 |
| SUN | 34 | | 6800 | 916 | 2025 | 0.452 | 130 | 373 (| 0.349 | 512 | 688 | 0.744 | 322 | 788 | 1110 | 573 | 624 | 1 | 236 | 442 | 130 | 2474 | 72.8 |
| OPPONENTS | 34 | | 6800 | 835 | 2100 | 0.398 | 122 | 400 (| 0.305 | 452 | 599 | 0.755 | 350 | 728 | 1078 | 495 | 675 | 2 | 258 | 425 | 79 | 2244 | 66.0 |

| | | | | | | | | | | | | | | | | - | - CAR | EER HI | GHS – | - | |
|-------------|-----|------|------|-----|--------|------|-----|-------|------|-------|-------|-------|-------|------|----|-------|--------|--------|---------|-------|-----|
| | | — SI | NGLE | GAM | E HIGI | lS — | | | - | AVER/ | GE PE | R GAM | E — 🗌 | | | (C=SE | I, T=1 | IED TH | IIS SE/ | (SON) | |
| PLAYER | MIN | REB | AST | ST | TO | BLK | PTS | MIN | REB | AST | STL | TO | BLK | PTS | FG | FGA | FT | FTA | REB | AST | PTS |
| Sales | 37 | 9 | 4 | 5 | 5 | 3 | 26 | 31.6 | 3.6 | 2.2 | 1.8 | 1.9 | 0.3 | 15.6 | 14 | 22 | 13 | 16 | 10 | 8 | 32 |
| McWillFrank | 38 | 14 | 4 | 3 | 4 | 2 | 25 | 31.9 | 7.3 | 1.9 | 1.1 | 1.7 | 0.7 | 13.9 | 11 | 23 | 11 | 14 | 14 | 6 | 2 |
| Whalen | 37 | 9 | 8 | 4 | 6 | 1 | 28 | 30.8 | 3.8 | 5.1 | 1.2 | 2.6 | 0.1 | 12.1 | 9 | 15 | 15 | 16 | 9 | 13 | 28 |
| Douglas | 37 | 9 | 6 | 5 | 5 | 2 | 22 | 31.2 | 4.1 | 2.9 | 1.5 | 1.7 | 0.1 | 11.0 | 11 | 18 | 12 | 14 | 12 | 7 | 28 |
| Jones | 33 | 9 | 4 | 2 | 4 | 1 | 22 | 21.4 | 3.7 | 1.2 | 0.3 | 1.5 | 0.2 | 9.1 | 9 | 18 | 8 | 8 | 12 | 7 | 22 |
| Dydek | 32 | 14 | 4 | 1 | 4 | 9 | 17 | 21.6 | 6.3 | 1.2 | 0.3 | 1.5 | 2.3 | 7.3 | 12 | 20 | 10 | 11 | 14 | 7 | 27 |
| Wyckoff | 35 | 9 | 3 | 2 | 3 | 1 | 10 | 17.5 | 2.8 | 1.0 | 0.4 | 0.8 | 0.3 | 3.1 | 7 | 10 | 3 | 4 | 12 | 3 | 17 |
| Carey | 15 | 1 | 2 | 1 | 1 | 0 | 5 | 5.7 | 0.4 | 0.5 | 0.1 | 0.3 | 0.0 | 1.2 | 2 | 4 | 0 | 0 | 1 | 3 | 5 |
| Willingham | 12 | 3 | 1 | 1 | 3 | 0 | 7 | 5.1 | 0.9 | 0.2 | 0.1 | 0.8 | 0.0 | 1.3 | 6 | 10 | 6 | 7 | 7 | 3 | 12 |
| Brungo | 18 | 2 | 1 | 0 | 2 | 0 | 2 | 3.9 | 0.5 | 0.2 | 0.0 | 0.2 | 0.0 | 0.2 | 2 | 6 | 2 | 2 | 4 | 3 | 6 |
| Summerton | 9 | 5 | 1 | 1 | 2 | 0 | 4 | 3.9 | 0.9 | 0.3 | 0.2 | 0.4 | 0.0 | 0.9 | 4 | 6 | 2 | 6 | 5 | 1 | 9 |
| Derevjanik | 30 | 5 | 3 | 1 | 6 | 1 | 4 | 10.6 | 0.9 | 1.2 | 0.3 | 0.8 | 0.1 | 0.7 | 2 | 7 | 2 | 2 | 5 | 3 | 6 |
| SUN | 200 | 43 | 25 | 11 | 24 | 10 | 90 | 200.0 | 32.6 | 16.9 | 6.9 | 13.3 | 3.8 | 72.8 | 37 | 84 | 35 | 47 | 46 | 26 | 103 |
| ODDONENTC | 200 | 17 | 27 | 10 | 10 | c | 00 | 200.0 | 717 | 14.0 | 70 | 17.0 | 27 | 66.0 | 70 | 70 | 77 | 44 | E1 | 70 | 107 |

2005 REGULAR SEASON RESULTS

| DATE | OPPONENT | W-L | HOME | ROAD |
|------------------|--------------|---------|------|------|
| May 21 | @Detroit | L 67-78 | 0-0 | 0-1 |
| May 22 | @Washington | W 69-67 | 0-0 | 1-1 |
| May 28 | PHOENIX | W 85-68 | 1-0 | 1-1 |
| Jun 4 | SAN ANTONIO | W 80-69 | 2-0 | 1-1 |
| Jun 7 | SEATTLE | W 81-69 | 3-0 | 1-1 |
| Jun 10 | @Houston | W 77-57 | 3-0 | 2-1 |
| Jun 11 | @San Antonio | W 78-69 | 3-0 | 3-1 |
| | | | | |
| Jun 18 | DETROIT | W 73-63 | 4-0 | 3-1 |
| Jun 20 | @Los Angeles | W 90-70 | 4-0 | 4-1 |
| Jun 22 | @Seattle | L 86-95 | 4-0 | 4-2 |
| Jun 24 | @Sacramento | W 61-50 | 4-0 | 5-2 |
| Jun 25 | @Phoenix | W 77-69 | 4-0 | 6-2 |
| Jun 28 | SACRAMENTO | W 70-66 | 5-0 | 6-2 |
| | | | | |
| Jun 30 | MINNESOTA | W 1-56 | 6-0 | 6-2 |
| Jul 7 | @New York | L 79-89 | 6-0 | 6-3 |
| Jul 13 | @Indiana | L 53-64 | 6-0 | 6-4 |
| Jul 15 | HOUSTON | W 70-66 | 7-0 | 6-4 |
| Jul 17 | @Minnesota | W 72-53 | 7-0 | 7-4 |
| | | | | |
| Jul 19 | @Charlotte | W 64-55 | 7-0 | 8-4 |
| Jul 20 | @Detroit | L 57-66 | 7-0 | 8-5 |
| | | | | |
| Jul 22 | CHARLOTTE | W 73-63 | 8-0 | 8-5 |
| Jul 26 | INDIANA | W 68-55 | 9-0 | 8-5 |
| Jul 28 | NEW YORK | W 73-70 | 10-0 | 8-5 |
| Jul 30 | DETROIT | L 66-75 | 10-1 | 8-5 |
| Aug 2 | @New York | W 72-65 | 10-1 | 9-5 |
| Aug 6 | @Indiana | W 74-65 | 10-1 | 10-5 |
| Aug 9 | LOS ANGELES | W 64-51 | 11-1 | 10-5 |
| Aug 11 | @Washington | W 80-65 | 11-1 | 11-5 |
| Aug 14 | WASHINGTON | W 80-77 | 12-1 | 11-5 |
| Aug 18 | CHARLOTTE | W 84-70 | 13-1 | 11-5 |
| Aug 20 | NEW YORK | L 58-64 | 13-2 | 11-5 |
| Aug 20 Aug 23 | INDIANA | L 63-69 | 13-3 | 11-5 |
| Aug 26 | WASHINGTON | W 81-47 | 14-3 | 11-5 |
| | | | | |
| Aug 27 | @Charlotte | W 78-69 | 14-3 | 12-5 |
| - | 0 | | | |



| TOTAL | HIGH | HIGH | HIGH | OPPONENT | |
|-------|----------------|-----------------------------|------------------|------------------------|-------|
| TOTAL | SCORING | REBOUNDS | ASSISTS | SCORING | ATTN. |
| 0-1 | McWillFrank-25 | McWillFrank -10 | Whalen-7 | Braxton-18 | 9245 |
| 1-1 | Douglas-16 | McWillFrank -6 | Whalen-4 | Melvin-15 | 11155 |
| 2-1 | McWillFrank-25 | McWillFrank -9 | Whalen-6 | DeForge-20 | 9341 |
| 3-1 | 3 Tied with-15 | Jones-7 | Whalen-Douglas-6 | Thomas-17 | 6252 |
| 4-1 | Douglas-20 | Dydek-14 | Whalen-8 | Jackson-20 | 7080 |
| 5-1 | Sales-21 | Dydek-12 | Whalen-6 | Swoopes-15 | 5736 |
| 6-1 | McWillFrank-17 | Douglas-9 McWillFrank -9 | Whalen-6 | Ferdinand-16 | 9772 |
| 7-1 | Sales-17 | McWillFrank -10 | Whalen-6 | Jones-11 | 7427 |
| 8-1 | Sales-26 | Dydek-10 | Whalen-Douglas-6 | Holdsclaw-23 | 7246 |
| 8-2 | McWillFrank-21 | 3 Tied with-5 | Whalen-6 | Lennox-29 | 8120 |
| 9-2 | McWillFrank-15 | McWillFrank -14 | Whalen-5 | Walker-16 | 10067 |
| 10-2 | Sales-22 | Wyckoff-9 | Wyckoff-Sales-3 | Taurasi-28 | 8091 |
| 11-2 | Sales-19 | McWillFrank -7 | Whalen-5 | Walker- Griffith-16 | 6789 |
| 12-2 | Sales-18 | McWillFrank -9 | Whalen-6 | Smith-11 | 6869 |
| 12-3 | Whalen-24 | McWillFrank -8 | Whalen-5 | Wauters-23 | 8386 |
| 12-4 | Sales-15 | Douglas-7 | Whalen-4 | Catchings-18 | 8799 |
| 13-4 | Sales-22 | Dvdek-7 | Whalen-5 | Swoopes-21 | 7001 |
| 14-4 | Dydek-17 | Dydek-8 | Douglas-Dydek-4 | Lassiter- | 9011 |
| | | | <u> </u> | Smith-11 | |
| 15-4 | Douglas-15 | Dydek-11 | Whalen-6 | Feaster-14 | 10378 |
| 15-5 | Sales-17 | McWillFrank -11 | 3 Tied with-3 | Jones- | 14932 |
| | | | | Nolan-14 | |
| 16-5 | Sales-21 | Sales-8 | Whalen-7 | Staley-15 | 6571 |
| 17-5 | Sales-19 | Dydek-12 | Whalen-5 | Bevilaqua-19 | 5711 |
| 18-5 | Sales-21 | 3 Tied with-6 | Whalen-6 | Wauters-19 | 6271 |
| 18-6 | Dydek-16 | Dydek-9 | Douglas-4 | Nolan-19 | 8401 |
| 19-6 | McWillFrank-19 | McWillFrank -7 | Whalen-6 | Hammon-17 | 9498 |
| 20-6 | Sales-26 | McWillFrank -12 | Whalen-6 | Catchings-17 | 9370 |
| 21-6 | Douglas-22 | Douglas-8 | Whalen-6 | Leslie-20 | 7575 |
| 22-6 | Sales-20 | McWillFrank -10 | Whalen-Douglas-4 | Beard-18 | 6664 |
| 23-6 | Sales-17 | McWillFrank -7 | Douglas-5 | Smith- Tavlor-17 | 7412 |
| 24-6 | Whalen-28 | McWillFrank -11 | Whalen-6 | Smith-15 | 6003 |
| 24-7 | Whalen-22 | McWillFrank -11 | Whalen-Sales-3 | Kraayeveld-14 | 8304 |
| 24-8 | McWillFrank-16 | McWillFrank -4 | Whalen-5 | Catchings-18 | 5596 |
| 25-8 | Sales-20 | Dydek-11 | Whalen-4 | Milton- | 9341 |
| | | | · · · · · | Jones-11 | |
| 26-8 | Jones-22 | Jones-Dydek-9 | Whalen-4 | Sam-21 | 8501 |



2005 CONNECTICUT SUN STARTING LINEUPS

| Nykesha Sales | Taj McWilliams-Franklin | Margo Dydek | Katie Douglas | Lindsay Whalen | 25-10 |
|----------------------|-------------------------|-------------|----------------|----------------|-------|
| Nykesha Sales | Taj McWilliams-Franklin | Asjha Jones | Katie Douglas | Lindsay Whalen | 3-1 |
| Nykesha Sales | Taj McWilliams-Franklin | Margo Dydek | Brooke Wyckoff | Lindsay Whalen | 1-0 |
| Nykesha Sales | Taj McWilliams-Franklin | Margo Dydek | Jen Derevjanik | Lindsay Whalen | 1-0 |
| Nykesha Sales | Taj McWilliams-Franklin | Margo Dydek | Katie Douglas | Jen Derevjanik | 1-0 |
| *Includes postseason | | | | | |

GAMES MISSED TO INJURIES: (11)

SUN HISTORY

Jamie Carey (stress fracture in left fibula), 8 games, 6/20-7/15 Katie Douglas (flu), 1 game, 6/25; (back), 1 game, 8/27 Lindsay Whalen (knee), 1 game, 9/15

CONNECTICUT SUN MISCELLANEOUS STATISTICS

| | RECORD | HOME | ROAD | OT |
|---------|--------|------|------|-----|
| Overall | 26-8 | 14-3 | 12-5 | 0-0 |
| EASTERN | 13-7 | 7-3 | 6-4 | 0-0 |
| WESTERN | 13-1 | 7-0 | 6-1 | 0-0 |

TEAM WINNING & LOSING STREAKS

| | OVERALL | HOME | ROAD |
|-------|--------------------------|--------------------------|-------------------------|
| | Win - 2 | Win - 1 | Win - 4 |
| Long: | Win - 8 | Win - 10 | Win - 4 |
| | Loss - 2 | Loss - 2 | Loss - 2 |
| Last: | Win - 8/27 @ CHA 78-69 | Win - 8/26 vs WAS 81-47 | Win - 8/27 @ CHA 78-69 |
| | Loss - 8/23 vs IND 69-63 | Loss - 8/23 vs IND 69-63 | Loss - 7/20 @ DET 66-57 |

| | WON | LOST | OFFENSE | VS OPP | HOME ATTE | NDANCE |
|--------|-----|------|----------|------------|-----------|---------|
| May | 2 | 1 | 70+ 21-2 | .500+16-4 | 17 | Games |
| June | 10 | 1 | 70< 5-6 | .500< 10-4 | 121,944 | Total |
| July | 6 | 4 | DEFENSE | | 7,173 | Average |
| August | 8 | 2 | 70+ 4-4 | | 9,341 | High |
| | | | 70< 22-4 | | | |

| MARGINS Won By: Lost By: | 1 | 1 2 | 2 1 25 | 3 2 26 | 4 2 27 | 5 28 | 6 2 29 | 7 1 30 | 8 1 31 | 9 4 3 32 | 10 2 1 33 | 11 2 2 34 | 12 1 35 | 13 2 36 | 14 1 37 | 15 2 38 | 16 39 | 17 1 40 | 18 41 | 19 1 42 | 20 2 43 | 21 44 | 22 45 | 23 46+ |
|--------------------------------|-------|-----|--------------|--------------|--------------|---------|--------------|--------------|--------------|-------------------|--------------------|--------------------|---------------|---------------|---------------|---------------|----------|---------------|----------|---------------|---------------|----------|----------|-----------|
| Won By: Lost By: | | | | | | | | | | | | 1 | | | | | | | | | | | | |
| At Start Of: | | | | 0\ | /ERALL | | 1 | IOME | | R | DAD | | FG% | | | OVER | ALL | | HOME | | F | ROAD | | |
| 2 nd Half | Ahea | nd: | | 1 | 22-4 | | | 12-1 | | 1(|)-3 | | - | 44% | | 6- | 5 | | 2-2 | | | 4-3 | | |
| | Behir | ıd: | | | 3-4 | | | 1-2 | | 2 | 2-2 | | 45- | 49% | | 12- | 3 | | 7-1 | | | 5-2 | | |
| | Tie | d: | | | 1-0 | | | 1-0 | | 0 |)-0 | | 50- | -54% | | 8- | 0 | | 5-0 | | | 3-0 | | |
| | | | | | | | | | | | | | 55- | -59% | | 0- | 0 | | 0-0 | | | 0-0 | | |
| | | | | | | | | | | | | | + | ·60% | | 0- | 0 | | 0-0 | | | 0-0 | | |

| PLAYER Jessica Brungo | MINUTES 18 AUG. 27 @ Cha | FIELD Goals 1 Jul. 7 @ Nyl | FREE THROWS 0 0 0 | OFFENSIVE 1 AUG. 27 @ Cha | REBOUNDS DEFENSIVE 2(2) AUG. 26 VS WAS | TOTAL 2(2) AUG. 26 VS WAS | ASSISTS 1(2) AUG. 27 @ Cha | STEALS 0 0 0 | to 2 Aug. 27 @ Cha | BLOCKED SHOTS 0 0 0 | POINT 2 Jul. 7 @ Nyl |
|--------------------------------|-----------------------------------|--|-------------------------------|------------------------------------|--|---|-------------------------------------|----------------------------|------------------------------------|---------------------------------|---------------------------------------|
| JAMIE Carey | 15 AUG. 27 @ CHA | 2 AUG. 26 VS WAS | 0 0 0 | 1T(2) AUG. 26 VS WAS | 1T(4) AUG. 27 @ CHA | 1T(6) AUG . 27 @ CHA | 2 AUG. 27 @ CHA | 1T(2) AUG. 14 VS WAS | 1T(4) AUG. 27 @ CHA | 0 0 0 | 5 AUG. 2 VS WAS |
| JENNIFER Derevjanik | 30 AUG. 27 @ CHA | 2 JUN. 28 VS SAC | 2T(2) AUG. 11 @ WAS | 2T(2) AUG. 23 VS IND | 4 AUG. 27 @ CHA | 5 AUG. 27 @ CHA | 3T(6) AUG. 26 VS WAS | 1(11) AUG. 27 @ CHA | 6 AUG. 27 @ CHA | 1T(2) Jun. 10 @ Hou | 4(2) AUG. 11 @ WAS |
| KATIE Douglas | 37 Jul. 22 VS Cha | 8 JUN. 7 VS SEA | 12 AUG. 9 VS LAS | 6 JUN. 24 @ SAC | 7T(2) AUG. 9 VS LAS | 9 JUN. 11 @ SAN | 6(2) JUN. 20 @ LAS | 5 Jul. 22 Vs cha | 5(2) AUG. 14 VS WAS | 2 AUG. 14 VS WAS | 22 AUG. 9 VS LAS |
| MARGO Dydek | 32 Jul. 17 @ Min | 8 Jul. 17 @ Min | 6(2) JUL. 30 VS DET | 3(3) AUG. 9 VS LAS | 12 Jul. 26 VS IND | 14 JUN. 7 VS SEA | 4(2) Jul. 17 @ Min | 1(8) AUG. 20 VS NYL | 4 AUG. 9 VS LAS | 9 JUN. 4 VS SAN | 17 Jul. 17 @ Min |
| AS JHA Jones | 33 AUG. 18 VS CHA | 9 AUG. 27 @ CHA | 4(2) AUG. 27 @ CHA | 5 JUL. 20 @ DET | 6 JUN. 4 VS SAN | 9(2) AUG. 27 @ CHA | 4 AUG. 18 VS CHA | 2 Jun. 10 @ Hou | 4(2) AUG. 27 @ CHA | 1(7) AUG. 18 VS CHA | 22 AUG. 27 @ Cha |
| TAJ McWilliams- Franklin | 38 JUN. 25 @ PH0 | 10(2) May 28 VS Pho | 11 Jul. 30 VS Det | 6 JUN. 24 @ SAC | 9 AUG. 11 @ WAS | 14 JUN. 24 @ SAC | 4(5) AUG. 18 VS CHA | 3T(5) JUL. 22 VS CHA | 4 JUN. 18 VS DET | 2(6) AUG. 14 VS WAS | 25(2) May 28 VS Pho |
| NYKESHA Sales | 37 AUG. 9 VS LAS | 11 JUN. 20 @ LAS | 6(2) AUG. 11 @ WAS | 3 JUL. 22 VS CHA | 7 May 21 @ Det | 9 May 21 @ Det | 4(6) JUL. 26 VS IND | 5 JUL. 28 VS NYL | 5(3) AUG. 14 VS WAS | 3 Jul. 17 @ Min | 26(2) AUG. 6 @ IND |
| LAURA Summerton | 9 Jul. 22 Vs cha | 2 Jul. 22 Vs cha | 2 JUN. 20 @ LAS | 2 Jul. 17 @ Min | 4 AUG. 27 @ CHA | 5 Aug. 27 @ Cha | 1T(3) AUG. 27 @ (HA | 1T(2) AUG. 11 @ WAS | 2 AUG. 27 @ CHA | 0 0 0 | 4 J UL. 22 VS CH/ |
| LINDSAY Whalen | 37 JUN. 24 @ SAC | 9 AUG. 18 VS CHA | 12 JUN. 25 @ PHO | 3T(2) AUG. 20 VS NYL | 7 JUN. 18 VS DET | 9 Jun. 18 VS det | 8 JUN. 7 VS SEA | 4(2) AUG. 18 VS CHA | 6T(2) AUG. 6 @ IND | 1T(2) Jul. 19 @ Cha | 28 Aug. 18 Vs cha |
| LE'COE Willingham | 12 AUG. 27 @ CHA | 3 AUG. 26 VS WAS | 2(2) AUG. 18 VS CHA | 3 AUG. 26 VS WAS | 2 Jul. 17 @ Min | 3(4) AUG. 27 @ CHA | 1(3) AUG. 26 VS WAS | 1(2) AUG. 27 @ CHA | 3 JUN. 10 @ HOU | 0 0 0 | 7 AUG. 2 VS WA |
| BROOKE WYCKOFF | 35 JUN. 25 @ PHO | 4 JUN. 11 @ SAN | 2(6) AUG. 27 @ CHA | 2(4) JUL. 7 @ NYL | 7 JUN. 25 @ Ph0 | 9 JUN. 25 @ Ph0 | 3T(5) JUL. 20 @ DET | 2(2) AUG. 20 VS NYL | 3T(2) JUL. 19 @ Cha | 1(9) AUG. 27 @ CHA | 10(2) AUG. 14 VS WAS |
| SUN High games | 200 (34) AUG. 27 @ CHA | 35 JUN. 20 @ LAS | 32 JUN. 25 @ PH0 | 16 JUN. 24 @ SAC | 31(4) AUG. 27 @ CHA | 43 AUG. 26 VS WAS | 25 JUN. 4 VS SAN | 11 Jul. 28 VS Nyl | 24 Jul. 13 @ IND | 10 Jun. 4 Vs san | 90 Jun. 20 @ Las |
| SUN Low games | 200 (34) AUG. 27 @ CHA | 16 JUL. 30 VS DET | 5(3) AUG. 23 VS IND | 3 Jul. 26 Vs IND | 12 AUG. 23 VS IND | 19 AUG. 23 VS IND | 10(2) AUG. 6 @ IND | 1(2) JUL. 7 @ NYL | 6 JUN. 22 @ SEA | 1(7) AUG. 23 VS IND | 53 JUL. 13 @ IND |
| OPPONENTS High games | 200 (34) AUG. 27 @ CHA | 35 JUN. 22 @ SEA | 23 AUG. 27 @ CHA | 21 JUN. 18 VS DET | 32(2) JUL. 20 @ DET | 47 May 21 @ Det | 23 May 21 @ Det | 19 Jul. 13 @ IND | 19 JUN. 24 @ SAC | 6 JUN. 25 @ PHO | 95 JUN. 22 @ SEA |
| OPPONENTS Low games | 200 (34) AUG. 27 @ CHA | 17 Jul. 17 @ Min | 5(2) AUG. 14 VS WAS | 5(2) Jul. 19 @ Cha | 16 JUL. 7 @ NYL | 21 JUL. 7 @ NYL | 4 JUN. 24 @ SAC | 1 JUN. 22 @ SEA | 4 JUL. 7 @ Nyl | 1(8) AUG. 14 VS WAS | 47 AUG. 26 VS WAS |

"C" indicates a new career-high, "T" a tied career-high. Numbers in parentheses indicate the number of games in which a player or team has reached a given total (if more than once).



ConnecticutSun.com

ConnecticutSun.com



CONNECTICUT SUN 2004

2004 TEAM PHOTO



2004 REGULAR SEASON STATISTICS

(18-16; EASTERN CONFERENCE CHAMPIONS)

| | | | | - FIE | LD GO | ALS - | -3-P(| DINT | FG – | - FRE | E THR | 0WS – | – RE | BOU | NDS - | | | | | | | | |
|-------------|----|----|-------|-------|-------|-------|-------|------|------|-------|-------|-------|------|-----|-------|-----|-----|----|-----|-----|-----|-------|------|
| PLAYER | G | GS | MIN | FG | FGA | PCT | FG | FGA | PCT | F | FTA | PCT | OFF | DEF | TOT | AST | PF | DQ | STL | TO | BLK | PTS | AVG |
| Sales | 34 | 34 | 1,096 | 210 | 486 | .432 | 41 | 129 | .318 | 56 | 77 | .727 | 33 | 102 | 135 | 97 | 98 | 0 | 75 | 76 | 8 | 517 | 15.2 |
| McWilliams- | | | | | | | | | | | | | | | | | | | | | | | |
| Franklin | 34 | 34 | 1,133 | 168 | 352 | .477 | 0 | 12 | .000 | 77 | 128 | .602 | 83 | 161 | 244 | 63 | 96 | 1 | 48 | 73 | 45 | 413 | 12.1 |
| Douglas | 34 | 34 | 1,120 | 125 | 321 | .389 | 53 | 153 | .346 | 61 | 77 | .792 | 33 | 99 | 132 | 90 | 73 | 0 | 50 | 52 | 13 | 364 | 10.7 |
| Palmer | 33 | 33 | 786 | 108 | 253 | .427 | 13 | 41 | .317 | 68 | 85 | .800 | 47 | 135 | 182 | 30 | 77 | 0 | 23 | 40 | 5 | 297 | 9.0 |
| Whalen | 31 | 30 | 946 | 83 | 183 | .454 | 20 | 57 | .351 | 89 | 122 | .730 | 21 | 69 | 90 | 148 | 72 | 0 | 39 | 94 | 0 | 275 | 8.9 |
| Jones | 34 | 1 | 699 | 96 | 239 | .402 | 2 | 6 | .333 | 41 | 48 | .854 | 51 | 67 | 118 | 39 | 82 | 0 | 20 | 53 | 18 | 235 | 6.9 |
| Willingham | 23 | 0 | 175 | 24 | 38 | .632 | 0 | 1 | .000 | 20 | 26 | .769 | 22 | 21 | 43 | 1 | 16 | 0 | 8 | 12 | 2 | 68 | 3.0 |
| Futrell | 20 | 0 | 144 | 11 | 38 | .289 | 7 | 17 | .412 | 13 | 16 | .813 | 7 | 12 | 19 | 10 | 20 | 0 | 5 | 7 | 1 | 42 | 2.1 |
| Black | 31 | 4 | 347 | 26 | 56 | .464 | 0 | 1 | .000 | 3 | 4 | .750 | 13 | 23 | 36 | 47 | 35 | 0 | 19 | 15 | 0 | 55 | 1.8 |
| Brungo | 33 | 0 | 314 | 18 | 59 | .305 | 10 | 38 | .263 | 4 | 5 | .800 | 10 | 27 | 37 | 27 | 21 | 0 | 4 | 12 | 4 | 50 | 1.5 |
| Derevjanik | 23 | 0 | 140 | 7 | 26 | .269 | 3 | 12 | .250 | 2 | 2 | 1.000 | 1 | 8 | 9 | 14 | 20 | 0 | 8 | 10 | 0 | 19 | 0.8 |
| SUN | 34 | | 6,900 | 876 | 2,051 | .427 | 149 | 467 | 319 | 434 | 590 | .736 | 321 | 724 | 1,045 | 572 | 610 | 1 | 299 | 462 | 96 | 2,335 | 68.7 |
| OPPONENTS | 34 | | 6,900 | 858 | 1,996 | .430 | 145 | 384 | .378 | 443 | 599 | .740 | 306 | 757 | 1,063 | 565 | 627 | 4 | 239 | 492 | 113 | 2,304 | 67.8 |

| | | | | | | | | | | | | | | | | _ | CARE | ER HIG | iHS — | | |
|-------------|-----|------|-------|-----|-------|------|-----|-------|------|-------|--------|--------|------|------|-----|-------|--------|--------|--------|------|-----|
| | | — SI | NGLE- | GAM | E HIG | ls — | | | - | AVERA | GE PEI | R GAMI | E — | | | (C=SE | I, T=I | IED TH | IS SE/ | (NOA | |
| PLAYER | MIN | REB | AST | ST | TO | BLK | PTS | MIN | REB | AST | STL | TO | BLK | PTS | FG | FGA | FT | FTA | REB | AST | PTS |
| Sales | 42 | 10 | 8 | 6 | 6 | 2 | 28 | 32.2 | 4.0 | 2.9 | 2.21 | 2.2 | 0.24 | 15.2 | 120 | 21T | 13 | 16 | 10T | 80 | 31 |
| McWilliams- | | | | | | | | | | | | | | | | | | | | | |
| Frankin | 42 | 14 | 4 | 4 | 5 | 4 | 22 | 33.3 | 7.2 | 1.9 | 1.41 | 2.1 | 1.32 | 12.1 | 11 | 23 | 10 | 14 | 15 | 6 | 28 |
| Douglas | 39 | 8 | 7 | 5 | 6 | 1 | 25 | 32.9 | 3.9 | 2.6 | 1.47 | 1.5 | 0.38 | 10.7 | 11 | 18 | 71 | 90 | 12 | 70 | 28 |
| Palmer | 32 | 11 | 4 | 3 | 3 | 2 | 21 | 23.8 | 55 | 0.9 | 0.70 | 1.2 | 0.15 | 9.0 | 14 | 31 | 12 | 18 | 15 | 5 | 32 |
| Whalen | 39 | 7 | 13 | 5 | 6 | 0 | 21 | 30.5 | 2.9 | 4.8 | 1.26 | 3.0 | 0.00 | 8.9 | 80 | 12C | 10C | 12C | 70 | 130 | 210 |
| Jones | 35 | 10 | 7 | 2 | 6 | 2 | 16 | 20.6 | 3.5 | 1.1 | 0.59 | 1.6 | 0.53 | 6.9 | 8 | 18 | 80 | 80 | 12 | 70 | 21 |
| Willingham | 20 | 6 | 2 | 2 | 2 | 1 | 12 | 7.6 | 1.9 | 0.3 | 0.35 | 0.5 | 0.09 | 3.0 | 60 | 9C | 60 | 70 | 60 | 20 | 12C |
| Futrell | 19 | 4 | 4 | 2 | 2 | 1 | 8 | 7.2 | 1.0 | 0.5 | 0.25 | 0.3 | 0.05 | 2.1 | 30 | 8C | 60 | 60 | 4C | 4C | 80 |
| Black | 22 | 4 | 3 | 3 | 3 | 0 | 6 | 11.2 | 1.2 | 15 | 0.61 | 0.5 | 0.00 | 1.8 | 6 | 15 | 6 | 8 | 9 | 11 | 15 |
| Brungo | 18 | 4 | 3 | 1 | 2 | 1 | 6 | 9.5 | 1.1 | 0.8 | 0.12 | 0.4 | 0.12 | 1.5 | 20 | 60 | 20 | 20 | 4C | 30 | 60 |
| Derevjanik | 30 | 3 | 3 | 3 | 2 | 0 | 6 | 6.1 | 0.4 | 0.6 | 0.35 | 0.4 | 0.00 | 0.8 | 20 | 70 | 20 | 20 | 30 | 30 | 60 |
| SUN | 225 | 43 | 22 | 15 | 23 | 5 | 83 | 202.9 | 30.7 | 16.8 | 8.79 | 13.6 | 2.82 | 68.7 | 37 | 84 | 35T | 47 | 46 | 26 | 103 |
| OPPONENTS | 225 | 43 | 23 | 12 | 26 | 8 | 85 | 202.9 | 31.3 | 16.6 | 7.03 | 14.5 | 3.32 | 67.8 | 38 | 79 | 33 | 44 | 51 | 30 | 103 |

2004 REGULAR SEASON RESULTS

| DATE | OPPONENT | SCORE | W-L | HIGH SCORING | HIGH Rebounds | HIGH Assists | OPPONENT SCORING |
|---|---|---|--|---|--|---|---|
| May 22 | PHOENIX | L 65-58 | 0-1 | McWilliams-Franklin 14 | Palmer 10 | McWilliams-Franklin 3 | Taurasi 26 |
| May 25 May 27 Jun 3 | Houston Los Angeles Charlotte | L 68-57 W 82-73 W 71-62 | 0-2 1-2 2-2 | Douglas 21 Douglas 25 Sales 20 | Douglas/ Palmer 8 McWilliams-Franklin 9 Douglas/Palmer 7 McWilliams-Franklin 7 | Whalen/Black 3 Whalen 5 Whalen/Douglas 7 Douglas 6 | Thompson/Swoopes 17 Mabika 21 Mazzante 15 |
| Jun 4 Jun 6 Jun 9 Jun 11 Jun 12 Jun 14 | @Washington DETROIT @Phoenix @Seattle @Sacramento @Los Angeles | W 72-63 L 74-73 L 75-59 L 68-63 W 83-76 L 76-74 OT | 3-2 3-3 3-4 3-5 4-5 4-6 | Palmer 21 McWilliams-Franklin 17 Sales 23 Douglas/ Jones 13 Sales 22 Sales 19 | Palmer 10 McWilliams-Franklin 7 Jones 5 McWilliams-Franklin 10 McWilliams-Franklin 11 McWilliams-Franklin 5 Jones/Palmer 5 | Whalen 6 Sales 4 McWilliams-Franklin 3 Futrell 4 Sales 5 Sales 5 | Holdsclaw 25 Cash 20 Taurasi 17 Jackson 22 Smith 15 Teasley 17 |
| Jun 18 Jun 20 Jun 22 Jun 25 | CHARLOTTE WASHINGTON @Indiana DETROIT | L 63-58 OT W 75-65 W 63-58 W 71-67 OT | 4-7 5-7 6-7 7-7 | Sales 19 McWilliams-Franklin 19 McWilliams-Franklin 18 Sales 22 | Palmer 10 McWilliams-Franklin 8 McWilliams-Franklin 14 McWilliams-Franklin 10 Sales 10 | Whalen 7 | Feaster 14 Holdsclaw 20 Catchings 19 Cash 22 |
| Jun 27 | @Detroit | W 74-72 | 8-7 | Sales 19 | McWilliams-Franklin 8 Douglas 8 | Whalen 13 | Cash 20 |
| Jun 30 | WASHINGTON | W 78-69 | 9-7 | McWilliams-Franklin 13 Palmer/Sales 13 | Jones 10 | Whalen 7 | Holdsclaw 21 |
| Jul 6 | INDIANA | W 79-77 OT | 10-7 | Sales 21 | McWilliams-Franklin 5 Palmer 5 | Whalen 10 | Catchings 24 |
| Jul 9 Jul 11 Jul 14 Jul 15 Jul 17 Jul 21 Jul 22 | SACRAMENTO @Indiana @Minnesota @San Antonio @Houston @Detroit MINNESOTA | L 85-70 W 65-61 L 66-63 L 78-67 L 72-56 W 78-68 L 68-52 | 10-8 11-8 11-9 11-10 11-11 12-11 12-12 | McWilliams-Franklin 18 Whalen 13 Whalen 18 McWilliams-Franklin 22 Sales 19 McWilliams-Franklin 17 Palmer 10 | Palmer 8 Palmer 6 McWilliams-Franklin 14 McWilliams-Franklin 6 Sales 7 Palmer 11 Palmer/Whalen 6 Willingham 6 | Whalen 5 Sales 4 Douglas 5 Whalen 7 Whalen 4 Sales 5 Whalen 4 | Lawson 21 Catchings 20 Ohlde 21 Thomas 23 Thompson 18 Nolan 20 Smith 27 |
| Jul 24 Jul 30 Jul 31 | SAN ANTONIO @Washington @New York | W 69-55 L 69-68 L 80-66 | 13-12 13-13 13-14 | Sales 26 Sales 23 Sales 18 | Jones 9 Whalen 7 McWilliams-Franklin 7 | Whalen/Jones 7 Sales 8 McWilliams-Franklin 4 Whalen 4 | Johnson 15 Beard 14 Hammon 24 |
| Sep 1 Sep 3 Sep 10 Sep 12 Sep 15 Sep 17 | @Charlotte NEW YORK @New York SEATTLE @Charlotte NEW YORK | L 62-55 W 61-43 W 77-66 W 71-64 W 81-67 L 69-66 | 13-15 14-15 15-15 16-15 17-15 17-16 | Whalen 14 Douglas 13 Whalen 21 Douglas 21 Sales 28 Whalen 16 | McWilliams-Franklin 8 McWilliams-Franklin 6 McWilliams-Franklin 7 McWilliams-Franklin 10 McWilliams-Franklin 10 Sales 8 | Sales 4 Whalen 6 Douglas 6 | Staley 12 Baranova 9 Hammon 17 Jackson 24 Sutton-Brown 22 Robinson 22 |
| Sep 19 | INDIANA | W 80-60 | 18-16 | Jones 16 | McWilliams-Franklin 8 | Black 3 | Catchings 30 |

| <u>PLAYO</u> | FFS | | | |
|------------------|--------------------------|--------------------|------------------------|--|
| DATE | OPPONENT | SCORE | HIGH SCORER | HIGH Rebounder |
| Sep 25 | @Washington | L 67-59 | Whalen 16 Whalen 21 | McWilliams-Franklin 9 Sales 7 |
| Sep 27 Sep 29 | WASHINGTON WASHINGTON | W 80-70 W 76-56 | Sales 18 | McWilliams-Franklin 11 |
| 0ct 1 | @New York | W 61-51 | Sales 15 | McWilliams-Franklin 10 Palmer-Daniel 10 |
| Oct 3 | NEW YORK | W 60-57 | McWilliams-Franklin 18 | McWilliams-Franklin 9 |
| Oct 8 | SEATTLE | W 68-64 | Douglas 18 | Sales 9 |
| Oct 10 | @Seattle | L 67-65 | Sales 32 | McWilliams-Franklin 7 |
| Oct 12 | @Seattle | L 74-60 | Sales 18 | Douglas 6 |

TEAM NOTES:

The Connecticut Sun clinches the first Eastern Conference Championship in franchise history, earning its first trip to the WNBA Finals with a sweep of the New York Liberty.
 The Connecticut Sun captures its first Eastern Conference regular season title with the victory over Indiana on September 19th.
 Nykesha Sales, Taj McWilliams-Franklin and rookie Lindsay Whalen are selected to play on the WNBA All-Star Team that faces the United States Olympic Team in a tune-up game at

Radio City Music Hall in New York City.

• Starting forward Brooke Wyckoff is lost for the season after suffering a torn anterior cruciate ligament in her knee during a scrimmage at Connecticut College on May 3rd.



ConnecticutSun.com

ConnecticutSun.com

SUN HISTORY

Douglas -

McWilliams-Franklin 2

Douglas/Whalen 2

ASSISTS HIGH SCORER Douglas 4 Melvin 17 Whalen 6 Douglas/Whalen 6 Whalen ^G Whalen 9 Whalen 7

lackson 17 Reard 22 Robinson 17 Johnson 19 Lennox 17 Lennox 27 Lennox 23

OPPONENT



2004 CONNECTICUT SUN STARTING LINEUPS

| Nykesha Sales | Wendy Palmer | Taj McWilliams-Franklin | Debbie Black | Katie Douglas | 1-3 |
|----------------------|--------------|-------------------------|----------------|---------------|-------|
| Nykesha Sales | Wendy Palmer | Taj McWilliams-Franklin | Lindsay Whalen | Katie Douglas | 21-16 |
| Nykesha Sales | Asjha Jones | Taj McWilliams-Franklin | Lindsay Whalen | Katie Douglas | 1-0 |
| *Includes postseason | | | | | |

GAMES MISSED TO INJURIES: (40) Candace Futrell (two broken bones in right hand), 4 games, 7/24-7/31 Lindsay Whalen (strep throat), 2 games, 6/11-6/12

Brooke Wyckoff (anterior cruciate ligament tear), out for season

CONNECTICUT SUN MISCELLANEOUS STATISTICS

| | RECORD | HOME | ROAD | OT |
|---------|--------|------|------|-----|
| Overall | 18-16 | 10-7 | 8-9 | 2-2 |
| EASTERN | 14-6 | 7-3 | 7-3 | 2-1 |
| WESTERN | 4-10 | 3-4 | 1-6 | 0-1 |

TEAM WINNING & LOSING STREAKS

| | OVERALL | HOME | ROAD |
|-------|---------------------------|---------------------------|------------------------|
| | Win - 1 | Win - 1 | Win - 2 |
| Long: | Win - 6 | Win - 4 | Win - 3 |
| | Loss - 3 | Loss - 2 | Loss - 3 |
| Last: | Win - 9/19 vs IND 80-60 | Win - 9/19 vs IND 80-60 | Win - 9/15 @ CHA 81-67 |
| | Loss - 9/17 vs N.Y. 69-66 | Loss - 9/17 vs N.Y. 69-66 | Loss - 9/1 @ CHA 62-55 |

| | WON | LOST | OFFENSE | VS OPP | HOME ATTE | ENDANCE |
|-----------|-----|------|----------|------------|-----------|---------|
| May | 1 | 2 | 70+ 14-3 | .500+ 11-7 | 17 | Games |
| June | 8 | 5 | 70< 4-13 | .500< 7-9 | 112,803 | Total |
| July | 4 | 7 | DEFENSE | | 6,635 | Average |
| August | 0 | 0 | 70+ 4-7 | | 9,341 | High |
| September | 5 | 2 | 70< 14-9 | | | |

| MADCINC | 1 | h | 7 | | - | <i>c</i> | 7 | 0 | 0 | 10 | 11 | 12 | 17 | 14 | 10 | 10 | 17 | 10 | 10 | 20 | 21 | 22 | 27 |
|----------|----|----|----|----|----|----------|----|----|----|----|----|----|----|----|----|----|----|----|----|----|----|----|-----|
| MARGINS | 1 | Z | 5 | 4 | 5 | 6 | 1 | 8 | 9 | 10 | 11 | 12 | 13 | 14 | 15 | 16 | 17 | 18 | 19 | 20 | 21 | 22 | 23 |
| Won By: | 2 | 2 | 1 | | 2 | | 4 | 2 | 1 | | 2 | | | | 1 | | 1 | | | | | | |
| Lost By: | 2 | 1 | 2 | | 2 | | 2 | | | | 2 | | 1 | 1 | 3 | | | | | | | | |
| | 24 | 25 | 26 | 27 | 28 | 29 | 30 | 31 | 32 | 33 | 34 | 35 | 36 | 37 | 38 | 39 | 40 | 41 | 42 | 43 | 44 | 45 | 46- |
| Won By: | | | | | | | | | | | | | | | | | | | | | | | |
| Lost By: | | | | | | | | | | | | | | | | | | | | | | | |

| At Start Of: | | OVERALL | HOME | ROAD | FG% | OVERALL | HOME | ROAD |
|----------------------|---------|---------|------|------|--------|---------|------|------|
| 2 nd Half | Ahead: | 13-2 | 8-2 | 5-0 | -44% | 9-13 | 6-5 | 3-8 |
| | Behind: | 4-14 | 1-5 | 3-9 | 45-49% | 6-3 | 3-2 | 3-1 |
| | Tied: | 1-0 | 1-0 | 0-0 | 50-54% | 3-0 | 1-0 | 2-0 |
| | | | | | 55-59% | 0-0 | 0-0 | 0-0 |
| | | | | | +60% | 0-0 | 0-0 | 0-0 |

| PLAYER Debbie Black | Minutes 22 Jun. 11 @ Sea | FIELD GOALS 3 JUL. 31 @ N.Y. | FREE THROWS 1 (3) SEP. 19 VS IND | OFFENSIVE 3 Jul. 15 @ S.A. | REBOUNDS DEFENSIVE 3 (3) SEP. 19 VS IND | TOTAL 4 JUN. 11 @ SEA | ASSISTS 3 (7) SEP. 19 VS IND | STEALS 3 Jul. 31 @ N.Y. | TO 3 (2) SEP. 19 VS IND | BLOCKED Shots O | POINT 6 JUL. 31 @ N.Y. |
|--------------------------------|--|--|--|-------------------------------------|---|---------------------------------------|--|----------------------------------|---|------------------------------|--|
| JESSICA Brungo | 18C SEP. 19 VS IND | 2C(2) SEP. 12 VS SEA | 2C SEP. 19 VS IND | 1C(10) SEP. 17 VS N.Y. | 3C(3) SEP. 1 @ CHA | 4C May 22 VS Phoe | 3C JUN. 22 @ IND | 1C(4) SEP. 3 VS N.Y. | 2C Jun. 20 VS Wash | 1C(4) SEP. 3 VS N.Y. | 6C JUN. 25 VS DET |
| JEN Derevjanik | 30C JUN. 14 @ L.A. | 2C(2) JUN. 14 @ L.A. | 2C JUN. 14 At l.a. | 1C JUN. 12 @ SAC | 3C JUN. 14 @ L.A. | 3C JUN. 14 @ L.A. | 3C(3) JUN. 14 @ L.A. | 3C JUN. 14 @ L.A. | 2C(3) JUN. 20 VS WASH | 0C | 6C(2) JUN. 14 @ L.A. |
| KATIE Douglas | 39 JUN. 25 VS DET | 8 SEP. 12 VS SEA | 7T May 27 VS L.A. | 2 (11) SEP. 1 @ CHA | 7 (2) JUN. 27 @ DET | 8 (2) JUN. 27 @ Det | 7C May 27 VS L.A. | ST SEP. 3 VS N.Y. | 6C(2) JUL. 24 VS S.A. | 1 (13) SEP. 17 VS N.Y. | 25 May 27 Vs L.A. |
| CANDACE FUTRELL | 19C JUN. 11 @ SEA | 3C JUN. 11 @ SEA | 6C SEP. 19 VS IND | 3C JUL. 9 VS SAC | 3C JUL. 15 @ S.A. | 4C JUN. 11 @ SEA | 4C JUN. 11 @ SEA | 2C JUN. 30 VS WASH | 2C(2) JUL. 14 @ MIN | 1C Jul. 14 @ Min | 8C JUN. 11 @ SEA |
| ASJHA Jones | 35 JUN. 25 VS DET | 7 JUN. 25 VS DET | 8C SEP. 19 VS IND | 6T Jul. 14 @ Min | 7C JUN. 30 VS WASH | 10 Jun. 30 VS Wash | 7C JUL. 24 VS S.A. | 2 (5) SEP. 10 @ N.Y. | 6C JUN. 25 VS DET | 2 (2) Jul. 17 @ Hou. | 16 SEP. 19 VS IND |
| TAJ Mcwilliams- Franklin | 42 JUN. 25 VS DET | 9 (2) JUL. 15 @ S.A. | 5 (4) SEP. 15 @ CHA | 7 JUN. 22 @ IND | 10 JUL. 14 @ MIN | 14 (2) JUL. 14 @ MIN | 4 (3) SEP. 17 VS N.Y. | 4 (2) JUL. 15 @ S.A. | 5 (2) SEP. 12 VS SEA | 4 May 27 VS L.A. | 22 JUL. 15 @ S.A. |
| WENDY Palmer | 32 JUN. 14 @ L.A. | | 6 JUN. 27 H @ Det | 5 May 25 Vs hou. | 9 (2) JUN. 4 @ WASH | 11 Jul. 21 @ Det | 4 SEP. 17 VS N.Y. | 3 JUN. 6 VS DET | 3 (2) Jul. 14 @ Min | 2 JUL. 15 @ S.A. | 21 Jun. 4 At wa |
| NYKESHA Sales | 42 JUN. 14 @ L.A. | 12C SEP. 15 @ CHA | 6 SEP. 19 VS IND | 3 JUL. 31 @ N.Y. | 8 JUN. 25 VS DET | 10T Jun. 25 VS Det | 8C JUL. 30 @ WASH | 6T(3) SEP. 12 VS SEA | 6T SEP. 12 VS SEA | 2T SEP. 12 VS SEA | 28 SEP. 15 @ CH <i>A</i> |
| LINDSAY Whalen | 39C JUN. 25 VS DET | 8C SEP. 10 @ N.Y. | 10C Jun. 30 VS Wash | 2C(6) JUL. 31 @ N.Y. | 7C JUL. 24 VS S.A. | 7C(2) JUL. 30 @ WASH | 13C JUN. 27 @ Det | 5C SEP. 19 VS IND | 6C(2) SEP. 1 @ CHA | 0C | 21C SEP. 10 @ N.Y. |
| LE'COE Willingham | 20C Jul. 22 VS Min | 6C Jul. 21 @ Det | 6C SEP. 19 VS IND | 4C Jul. 22 VS Min | 2C(5) SEP. 19 VS IND | 6C Jul. 22 Vs Min | 2C JUL. 21 @ Det | 2C(2) SEP. 12 VS SEA | 2C(3) SEP. 17 VS N.Y. | 1C(2) SEP. 17 VS N.Y. | 12C JUL. 21 @ Det |
| SUN HIGH GAMES | 225 (4) JUL. 6 VS IND | 32 SEP. 15 @ CHA | 35 SEP. 19 VS IND | 17 JUL. 14 @ MIN | 32 JUN. 25 VS DET | 43 JUN. 25 VS DET | 22 (2) JUN. 25 VS DET | 15 JUN. 14 @ L.A. | 23 JUL. 24 VS S.A. | 5 (6) SEP. 17 VS N.Y. | 83 JUN. 12 @ Sac |
| SUN Low games | 200 (30) SEP. 19 VS IND | 20 Jul. 17 @ Hou. | 6 May 25 Vs hou. | 3 JUN. 14 @ L.A. | 11 SEP. 17 VS N.Y. | 20 Jun. 9 @ Phoe | 10 Jun. 9 @ Phoe | 4 (3) SEP. 15 @ CHA | 4 JUL. 21 @ DET | 0 (2) Jul. 6 Vs IND | 52 Jul. 22 Vs Min |
| OPPONENTS High games | 225 (4) Jul. 6 VS IND | 35 JUL. 9 VS SAC | 23 (2) SEP. 15 @ CHA | 19 JUN. 6 VS DET | 33 JUN. 14 @ L.A. | 43 Jul. 6 Vs Ind | 23 (2) JUN. 27 @ Det | 12 (2) JUL. 24 VS S.A. | 26 Jun. 14 @ L.A. | 8 Jul. 22 VS Min | 85 Jul. 9 Vs sac |
| OPPONENTS Low games | 200 (30) SEP. 19 VS IND | 17 SEP. 3 VS N.Y. | | 1 May 22 VS Phoe | 11 SEP. 15 @ CHA | 18 SEP. 15 @ CHA | 9 SEP. 15 @ CHA | 3 (2) JUL. 22 VS MIN | 8 (4) SEP. 17 VS N.Y. | 0 SEP. 10 @ N.Y. | 43 SEP. 3 VS N.Y. |

"C" indicates a new career-high, "T" a tied career-high.

Numbers in parentheses indicate the number of games in which a player or team has reached a given total (if more than once).



SUN HISTORY

ConnecticutSun.com

ConnecticutSun.com

CONNECTICUT SUN 2004



CONNECTICUT SUN 2003

2003 TEAM PHOTO



2003 REGULAR SEASON STATISTICS

(18-16; 3RD IN THE EAST)

| | | | | - FI | ELD G | DALS - | -3- | POINT | FG - | – FR | EE THI | ROWS – | – RE | BOU | NDS – | | | | | | | | |
|-------------|----|----|-------|------|-------|--------|-----|-------|------|------|--------|--------|------|-----|-------|-----|-----|----|-----|-----|-----|-------|------|
| PLAYER | G | GS | MIN | FG | FGA | PCT | FG | FGA | PCT | FT | FTA | PCT | OFF | DEF | TOT | AST | PF | DQ | STL | TO | BLK | PTS | AVG |
| Sales | 34 | 34 | 1,106 | 194 | 468 | .415 | 44 | 114 | .386 | 116 | 144 | .806 | 27 | 118 | 145 | 92 | 107 | 3 | 46 | 73 | 13 | 548 | 16.1 |
| S. Johnson | 34 | 34 | 1,107 | 138 | 319 | .433 | 19 | 73 | .260 | 125 | 171 | .731 | 39 | 95 | 134 | 196 | 77 | 0 | 44 | 107 | 3 | 420 | 12.4 |
| Douglas | 28 | 7 | 843 | 120 | 274 | .438 | 47 | 123 | 382 | 49 | 68 | .721 | 33 | 73 | 106 | 56 | 38 | 0 | 31 | 28 | 11 | 336 | 12.0 |
| McWilliams- | | | | | | | | | | | | | | | | | | | | | | | |
| Franklin | 34 | 34 | 983 | 133 | 301 | .442 | 12 | 43 | 279 | 76 | 102 | 745 | 78 | 149 | 227 | 49 | 103 | 1 | 43 | 54 | 33 | 354 | 10.4 |
| A. Johnson | 34 | 5 | 584 | 69 | 195 | .354 | 17 | 49 | .347 | 18 | 24 | .750 | 23 | 35 | 58 | 18 | 36 | 0 | 17 | 21 | 1 | 173 | 5.1 |
| Palmer | 32 | 1 | 433 | 58 | 147 | .395 | 10 | 46 | .217 | 23 | 28 | .821 | 29 | 77 | 106 | 16 | 62 | 0 | 11 | 35 | 3 | 149 | 4.7 |
| Wyckoff | 34 | 22 | 755 | 55 | 142 | .387 | 20 | 70 | .286 | 26 | 36 | .722 | 48 | 98 | 146 | 35 | 109 | 1 | 33 | 39 | 9 | 156 | 4.6 |
| Hicks | 27 | 0 | 253 | 37 | 80 | .463 | 0 | 0 | | 24 | 25 | .960 | 23 | 25 | 48 | 6 | 47 | 0 | 11 | 26 | 9 | 98 | 3.6 |
| Lobo | 25 | 13 | 297 | 25 | 88 | .284 | 1 | 28 | .250 | 2 | 9 | .222 | 9 | 43 | 52 | 5 | 33 | 0 | 6 | 14 | 15 | 59 | 2.4 |
| Coleman | 20 | 0 | 141 | 11 | 20 | .550 | 0 | 0 | | 14 | 30 | .467 | 8 | 14 | 22 | 1 | 18 | 0 | 8 | 13 | 2 | 36 | 1.8 |
| Black | 34 | 0 | 373 | 24 | 68 | .353 | 1 | 3 | .333 | 6 | 9 | .667 | 16 | 35 | 51 | 46 | 33 | 0 | 20 | 18 | 2 | 55 | 1.6 |
| SUN | 34 | | 6,875 | 864 | 2,102 | .411 | 177 | 549 | .322 | 479 | 646 | .741 | 333 | 762 | 1,095 | 520 | 663 | 5 | 270 | 434 | 111 | 2,384 | 70.1 |
| OPPONENTS | 34 | | 6,875 | 864 | 2,104 | .411 | 172 | 536 | .321 | 509 | 673 | .756 | 366 | 812 | 1,178 | 553 | 669 | 8 | 252 | 476 | 88 | 2,409 | 70.9 |

| | | | | | | | | | | | | | | | | _ | CARE | ER HIG | GHS — | | |
|------------------|-----|-------|-------|-----|--------|------|-----|-------|-------|-------|--------|--------|------|------|-----|-------|--------|--------|--------|------|------|
| | | — SII | NGLE- | GAM | E HIGH | ls — | | | - | AVERA | GE PEF | R GAMI | E — | | | (C=SE | I, T=1 | IED TH | IS SE/ | SON) | 1 |
| PLAYER | MIN | REB | AST | ST | TO | BLk | PTS | MIN | REB | AST | STL | TO | BLK | PTS | FG | FGA | FI | FTA | REB | AST | PTS |
| Sales | 39 | 10 | 5 | 4 | 6 | 2 | 31 | 32.5 | 4.3 | 2.7 | 1.35 | 2.1 | 0.38 | 16.1 | 11(| 21 | 130 | 16C | 10T | 7 | 310 |
| S. Johnson | 43 | 8 | 11 | 5 | 7 | 1 | 31 | 32.6 | 3.9 | 5.8 | 1.29 | 3.1 | 0.09 | 12.4 | 12 | 22 | 12 | 15T | 11 | 12 | 35 |
| Douglas | 45 | 9 | 5 | 4 | 3 | 3 | 28 | 30.1 | 3.8 | 2.0 | 1.11 | 1.0 | 0.39 | 12.0 | 11(| 180 | 7 | 80 | 12 | 5T | 280 |
| McWilliams- | | | | | | | | | | | | | | | | | | | | | |
| Franklin | 4 | 12 | 4 | 4 | 4 | 5 | 28 | 28.9 | 6.7 | 1.4 | 1.26 | 1.6 | 0.97 | 10.4 | 11 | 23 | 10T | 14C | 15 | 6 | 280 |
| A. Johnson | 31 | 6 | 2 | 4 | 3 | 1 | 15 | 17.2 | 1.7 | 0.5 | 0.50 | 0.6 | 0.03 | 5.1 | 10 | 19 | 7 | 8 | 10 | 4 | 25 |
| Palmer | 22 | 10 | 2 | 3 | 5 | 1 | 20 | 13.5 | 33 | 0.5 | 0.34 | 1.1 | 0.09 | 4.7 | 14 | 31 | 12 | 18 | 15 | 5 | 32 |
| Wyckoff | 35 | 12 | 3 | 3 | 3 | 3 | 17 | 22.2 | 4.3 | 1.0 | 0.97 | 1.1 | 0.56 | 4.6 | 70 | 10T | 31 | 4T | 12C | 5 | 17C |
| Hicks | 21 | 8 | 2 | 1 | 3 | 2 | 12 | 9.4 | 1.8 | 0.2 | 0.41 | 1.0 | 0.33 | 3.6 | 7 | 13 | 8 | 11 | 8T | 5 | 18 |
| Lobo | 31 | 6 | 3 | 2 | 2 | 2 | 12 | 11.9 | 2.1 | 0.2 | 0.24 | 0.6 | 0.60 | 2.4 | 1 | 20 | 8 | 11 | 13 | 5 | 27 |
| Coleman | 6 | 6 | 1 | 2 | 2 | 1 | 6 | 7.1 | 1.1 | 0.1 | 0.40 | 0.7 | 0.10 | 1.8 | 20 | 30 | 40 | 70 | 60 | 10 | 6C |
| Black | 24 | 4 | 5 | 4 | 4 | 1 | 8 | 11.0 | 1.5 | 1.4 | 0.59 | 0.5 | 0.06 | 1.6 | 6 | 15 | 6 | 8 | 9 | 11 | 15 |
| SUN | 250 | 46 | 20 | 14 | 22 | 10 | 91 | 202.2 | 32.2 | 15.3 | 7.94 | 12.8 | 3.26 | 70.1 | 37 | 840 | 35 | 47 | 46C | 26 | 103 |
| OPPONENTS | 250 | 48 | 29 | 13 | 24 | 8 | 103 | 202.2 | 34.66 | 16.3 | 7.41 | 14.0 | 2.59 | 70.9 | 38 | 79 | 33 | 44 | 51 | 30 | 103C |

| 4 | | |
|---|--|--|

ConnecticutSun.com

2003 REGULAR SEASON RESULTS

| DATE | OPPONENT | SCORE | W-L | HIGH SCORING | HIGH REBOUNDS | HIGH ASSISTS | OPPONENT Scoring |
|---|--|--|--|---|---|--|--|
| May 24 | LOS ANGELES | L 82-73 | 0-1 | S. Johnson/Sales 16 Douglas 16 | Sales 10 Palmer 10 | S. Johnson 5 | Mabika 19 |
| May 30 Jun 1 Jun 5 | @Houston @San Antonio @Detroit | W 91-83 W 83-64 L 103-89 | 1-1 2-1 2-2 | S. Johnson 31 Sales 22 S. Johnson 24 | S. Johnson 8 McWilliams-Franklin 10 S. Johnson/Wyckoff 4 McWilliams-Franklin 4 | S. Johnson/Douglas 3 S. Johnson 8 S. Johnson 8 | Cooper 22 Dydek/Randall 14 Cash 23 |
| Jun 7 Jun 13 Jun 14 Jun 18 Jun 20 | HOUSTON WASHINGTON @Cleveland CLEVELAND @Indiana | W 65-58 W 84-70 L 84-56 W 70-57 L 84-74 | 3-2 4-2 4-3 5-3 5-4 | S. Johnson 21 S. Johnson 24 A. Johnson 12 Sales 14 Sales 26 | Sales 7 Sales 10 Wyckoff 6 McWilliams-Franklin 10 McWilliams-Franklin 8 Sales 8 | S. Johnson 8 S. Johnson 6 S. Johnson/Sales 3 S. Johnson 10 S. Johnson 10 | Thompson 25 Miller 17 Jackson/Taylor 18 Thomas 18 Brown 22 |
| Jun 22 Jun 24 | DETROIT @Washington | L 82-73 (OT) W 65-63 | 5-5 6-5 | McWilliams-Franklin 28 Douglas 18 S. Johnson 18 | Wyckoff 12 McWilliams-Franklin 6 | S. Johnson 8 S. Johnson 6 | Cash 22 Miller 13 |
| Jun 26 | INDIANA | L 94-90 (20T) | 6-6 | S. Johnson 18 Douglas 25 | McWilliams-Franklin 8 | McWilliams-Franklin 4 Sales/ S. Johnson 4 | Brown 26 |
| Jun 28 Jul 1 Jul 2 Jul 4 | @Charlotte @New York CLEVELAND SACRAMENTO | L 69-55 L 90-64 W 64-57 W 69-67 | 6-7 6-8 7-8 8-8 | S. Johnson 17 Sales 26 Douglas 23 Sales 22 | S. Johnson 7 McWilliams-Franklin 6 Wyckoff 9 Douglas 9 Wyckoff 9 | Sales/ S. Johnson 4 S. Johnson 4 Black 5 Sales/ S. Johnson 4 S. Johnson 8 | Stinson 15 Robinson 22 Melvin 17 Griffith 15 |
| Jul 6 Jul 8 | NEW YORK @Detroit | W 62-58 L 66-50 | 9-8 9-9 | McWilliams-Franklin 21 Sales 15 | McWilliams-Franklin 9 Douglas 7 Palmer 7 | S. Johnson 4 S. Johnson 4 | Phillips 18 Cash 13 |
| Jul 10 Jul 17 Jul 19 Jul 20 Jul 23 Jul 23 Jul 26 Aug 1 Aug 3 Aug 5 Aug 9 Aug 9 Aug 12 Aug 16 Aug 19 | @Minnesota SEATTLE @Phoenix @Los Angeles MINNESOTA CHARLOTTE WASHINGTON INDIANA DETROIT @Charlotte NEW YORK @New York @Cleveland | L 83-75 L 67-65 W 75-67 W 76-73 W 84-70 L 48-45 W 66-55 L 78-61 L 69-68 L 74-73 W 84-71 L 69-52 | 9-10 9-11 10-11 11-11 12-11 13-12 14-12 14-13 14-14 14-15 15-15 15-16 | Wyckoff/ Palmer 17 McWilliams-Franklin 19 Douglas 16 Sales 17 S. Johnson 20 Sales 23 S. Johnson 18 Sales 18 Douglas 14 Sales 29 Sales 29 Sales 31 Sales 22 S. Johnson 11 | McWilliams-Franklin 7 McWilliams-Franklin 12 McWilliams-Franklin 11 McWilliams-Franklin 8 McWilliams-Franklin 8 McWilliams-Franklin 7 Douglas 6 McWilliams-Franklin 8 McWilliams-Franklin 8 McWilliams-Franklin 7 McWilliams-Franklin 7 McWilliams-Franklin 6 Palmer 6 Wyckoff 8 | S. Johnson 11 S. Johnson 6 S. Johnson 4 Douglas/Sales 4 S. Johnson 5 S. Johnson 8 S. Johnson 8 S. Johnson 7 S. Johnson 6 S. Johnson 7 S. Johnson 4 Black 4 Sales 4 | Smith 34 Jackson 20 DeForge 18 Mabika 23 Smith 20 Sutton-Brown 21 Jones 14 Catchings 14 Cash 20 Stinson 19 Robinson 19 Robinson 19 Taylor 20 |
| Aug 22 Aug 23 | CHARLOTTE @Washington | W 63-55 W 74-67 | 16-16 17-16 | Douglas 21 Douglas 28 | Sales 7 McWilliams-Franklin 8 Sales 8 | S. Johnson/Douglas 5 S. Johnson 7 | Enis 17 Holdsclaw 24 |
| Aug 25 | @Indiana | W 72-62 | 18-16 | McWilliams-Franklin 17 Wyckoff 5 | McWilliams-Franklin 5 | S. Johnson 8 | Catchings/Williams 2 |

PLAYOFFS

| DATE Aug 28 Aug 30 Sep 5 Sep 7 | OPPONENT CHARLOTTE @Charlotte DETROIT @Detroit | SCORE W 68-66 W 68-62 L 73-63 L 79-73 | HIGH SCORER McWilliams-Franklin 20 McWilliams-Franklin 16 Sales 22 McWilliams-Franklin 17 | HIGH REBOUNDER McWilliams-Franklin 9 Sales 5 Sales/ Douglas 5 MrWilliams-Franklin 13 | HIGH ASSISTS Douglas 5 S. Johnson 8 S. Johnson 5 S. Johnson 5 | OPPONENT HIGH SCORER Staley 15 Stinson 25 Riley 17 Cash 20 |
|--|--|--|--|---|--|---|
|--|--|--|--|---|--|---|

TEAM NOTES:

ConnecticutSun.com

• With a two-game sweep over the Charlotte Sting in the Eastern Conference Semi-finals, the Connecticut Sun advances to the Eastern Conference Finals for the first time in franchise

history. • For the second straight year, Connecticut Sun players Shannon Johnson and Nykesha Sales represent the team in the WNBA All-Star Game. For Sales, it is her fifth-straight appearance in the All-Star Game.

• With Debbie Black and Shannon Johnson in the backcourt, the Connecticut Sun becomes just the third team in league history to have two guards with more than 500 career assists. • On May 24, 2003, the Connecticut Sun openes the season at its new home, Mohegan Sun Arena, in Uncasville, CT. The Connecticut Sun loses the game, 82-73, to the defending champion

Los Angeles Sparks in front of a sellout crowd.

Before the start of the 2003 season, the Orlando Miracle relocates to Connecticut, where it begins play as the Connecticut Sun.



2003 CONNECTICUT SUN STARTING LINEUPS

| Taj McWilliams-Franklin | Katie Douglas | Rebecca Lobo | Shannon Johnson | Nykesha Sales | 3-5 |
|-------------------------|------------------|----------------|-----------------|---------------|------|
| Taj McWilliams-Franklin | Adrienne Johnson | Rebecca Lobo | Shannon Johnson | Nykesha Sales | 2-2 |
| Taj McWilliams-Franklin | Brooke Wyckoff | Rebecca Lobo | Shannon Johnson | Nykesha Sales | 1-1 |
| Taj McWilliams-Franklin | Adrienne Johnson | Wendy Palmer | Shannon Johnson | Nykesha Sales | 0-1 |
| Taj McWilliams-Franklin | Katie Douglas | Brooke Wyckoff | Shannon Johnson | Nykesha Sales | 14-9 |
| *Includes postseason | | | | | |

GAMES MISSED TO INJURIES: (8) Katie Douglas (chipped bone in left foot), 6 games, 6/5-6/20 Wendy Palmer (neck muscle strain), 2 games, 6/5-6/7

CONNECTICUT SUN MISCELLANEOUS STATISTICS

| | RECORD | HOME | ROAD | OT |
|---------|--------|------|------|-----|
| Overall | 18-16 | 10-7 | 8-9 | 0-2 |
| EASTERN | 11-13 | 7-5 | 4-8 | 0-2 |
| WESTERN | 7-3 | 3-2 | 4-1 | 0-0 |

TEAM WINNING & LOSING STREAKS

| | OVERALL | HOME | ROAD |
|-------|-------------------------|---------------------------|-------------------------|
| | Win - 3 | Win - 1 | Win - 2 |
| Long: | Win - 4 | Win - 3 | Win - 2 |
| | Loss - 3 | Loss - 2 | Loss - 4 |
| Last: | Win - 8/25 @ IND 72-62 | Win - 8/22 vs CHA 63-55 | Win - 8/25 @ IND 72-62 |
| | Loss - 8/19 @ CLE 52-69 | Loss - 8/12 vs N.Y. 73-74 | Loss - 8/19 @ CLE 69-52 |

| | WON | LOST | OFFENSE | VS OPP | HOME ATTI | INDANCE |
|--------|-----|------|----------|-------------|-----------|---------|
| May | 1 | 1 | 70+ 11-7 | .500+ 10-13 | 17 | Games |
| June | 5 | 6 | 70< 7-9 | .500< 8-3 | 102,433 | Total |
| July | 7 | 4 | DEFENSE | | 6,025 | Average |
| August | 5 | 5 | 70+ 6-10 | | 9,341 | High |
| | | | 70< 12-6 | | | |

| MARGINS | 1 | 2 | 3 | 4 | 5 | 6 | 7 | 8 | 9 | 10 | 11 | 12 | 13 | 14 | 15 | 16 | 17 | 18 | 19 | 20 | 21 | 22 | 23 |
|----------------------|-------|------|----|--------|----|----|----|----|-----|----|----|-------|----|----|----|-------|----|-----|----|----|----|----|-----|
| By: | | 2 | 1 | 2 | | | 3 | 3 | | 1 | 1 | | 2 | 2 | | | | | 1 | | | | |
| Lost By: | 2 | 1 | 1 | 1 | | | | 1 | 2 | 1 | | | | 2 | | 1 | 2 | | | | | | |
| | 24 | 1 25 | 26 | 27 | 28 | 29 | 30 | 31 | 32 | 33 | 34 | 35 | 36 | 37 | 38 | 39 | 40 | 41 | 42 | 43 | 44 | 45 | 46- |
| Won By: | | | | | | | | | | | | | | | | | | | | | | | |
| Lost By: | | 1 | | 1 | | | | | | | | | | | | | | | | | | | |
| | | | | | | | | | | | | | | | | | | | | | | | |
| At Start Of: | | | (| OVERAL | L | HC | ME | | R0/ | D | | FG% | 6 | | OV | ERALL | | HOM | IE | RO | AD | | |
| 2 nd Half | Ahea | ad: | | 12-3 | | 5 | -2 | | 7- | 1 | | -44 | % | | 9 | 9-13 | | 7-6 | ; | 2- | -7 | | |
| | Behiı | ıd: | | 4-13 | | 3 | -5 | | 1- | 8 | | 45-49 | 1% | | | 3-2 | | 2-1 | | 1- | 1 | | |
| | Tie | d: | | 2-0 | | 2 | -0 | | 0- | 0 | | 50-54 | % | | | 5-1 | | 1-0 | | 4- | -1 | | |
| | | | | | | | | | | | | 55-59 | 1% | | | 1-0 | | 0-0 |) | 1- | 0 | | |
| | | | | | | | | | | | | +60 |)% | | | 0-0 | | 0-0 |) | 0- | -0 | | |
| | | | | | | | | | | | | | | | | | | | | | | | |

| | | |
|--------|--------|------|
| 1007 | C I II | |
| /11116 | 1. A M | |
| 2003 | UALI | CID |

| PLAYER Debbie Black | Minutes 24 Jun. 18 VS Clev | FIELD GOALS 3 (3) AUG. 22 VS CHA | FREE THROWS 2 (3) AUG. 9 @ CHA | OFFENSIVE 2 (4) AUG. 22 VS CHA | REBOUNDS DEFENSIVE 4 JUN. 1 @ S.A. | TOTAL 4 (2) JUN. 14 @ CLEV | ASSISTS 5 Jul. 1 @ N.Y. | STEALS 4 JUN. 7 VS HOU | to 4 Jul. 19 @ Phoe | BLOCKED SHOTS 1T(2) JUN. 14 @ CLEV | Point 8 Jun. 7 Vs Hol |
|--------------------------------|--|--|--|--|--|--|----------------------------------|--|-------------------------------------|--|--------------------------------|
| COURTNEY Coleman | 16C JUN. 5 @ Det | 2C(3) JUN. 20 @ IND | 4C Jun. 14 @ Clev | 3C JUN. 28 @ CHA | 3C JUN. 28 @ Cha | 6C JUN. 28 @ CHA | 1C JUN. 26 VS IND | 2C JUN. 5 @ Det | 2C(2) AUG. 5 VS DET | 1C(2) JUL. 8 @ DET | 6C(2) JUN. 14 @ CLEV |
| KATIE Douglas | 45C JUN. 26 VS IND | 11C AUG. 23 @ WASH | 5 (3) AUG. 25 @ IND | 4 (2) JUL. 4 VS SAC | 7 AUG. 1 VS WASH | 9 JUL. 4 VS SAC | 5T(2) AUG. 22 VS CHA | 4 (2) AUG. 5 VS DET | 3 (4) AUG. 23 @ WASH | 3C(2) Jul. 23 VS Min | 28C AUG. 2 @ WA |
| JESSIE HICKS | 21 Jun. 7 Vs hou | 5 AUG. 16 @ N.Y. | 4 (3) Jul. 26 Vs cha | 6C JUL. 17 VS SEA. | 3 (3) AUG. 16 @ N.Y.VS SEA | 8T JUL. 17 .@Clev | 2 JUN. 14 @ IND | 1 (11) AUG. 25 VS CLEV | 3 JUL. 2 @ IND | 2 (2) AUG. 25 @ N.Y. | 12 (2) AUG. 1 |
| ADRIENNE Johnson | 31 JUN. 5 @ Det | 6 JUN. 5 @ Det | 4 Jul. 19 @ Phoe | 4T JUL. 8 @ DET | 6 JUL. 6 VS N.Y. | 6 (2) JUL. 8 @ DET | 2 (3) AUG. 22 VS CHA | 4C JUN. 5 @ Det | 3 JUN. 14 @ CLEV | 1 JUN. 24 @ WASH | 15 JUL. 19 @ Ph(|
| SHANNON Johnson | 43 JUN. 26 VS IND | 9 May 30 @ Hou | 11 (2) Jul. 23 VS Min | 3 (3) JUL. 10 @ MIN | 8T JUN. 1 @ S.A. | 8 (2) JUN. 1 @ S.A. | 11 Jul. 10 @ Min | 5 JUN. 22 VS DET | 7 (2) AUG. 25 @ IND | 1 (3) AUG. 19 @ CLEV | 31 May 3 @ Hoi |
| REBECCA Lobo | 31 JUN. 22 VS DET | 4 (2) JUN. 22 VS DET | 1 (2) JUL. 6 VS N.Y. | 1 (9) JUL. 6 VS N.Y. | 5 (3) JUL. 6 VS N.YVS N.Y. | 6 (3) JUL. 6 VS WASH | 3 JUN. 13 @ CHA | 2 JUN. 28 @ N.Y. | 2 (2) JUL. 1 VS N.Y. | 2 (3) JUL. 6 @ S.A. | 12 Jun. 1 |
| TAJ Mcwilliams- Franklin | 44 JUN. 26 VS IND | 9 JUL. 6 VS N.Y. | 10T Jun. 22 VS Det | 5 JUN. 18 VS CLEV | 8 (2) JUL. 19 @ Phoe | 12 JUL. 17 VS SEA. | 4 JUN. 26 VS IND | 4 (2) AUG. 19 @ CLEV | 4 (3) JUL. 17 VS SEA. | 5T(2) AUG. 3 VS IND | 28C JUN. 22 VS DE |
| WENDY Palmer | 22 JUN. 20 @ IND | 6 (2) AUG. 16 @ N.Y. | 7 AUG. 16 @ N.Y. | 4 JUL. 8 @ DET | 7 (2) JUN. 22 VS DETVS DET | 10 (2) JUN. 22 @ IND | 2 (4) AUG. 25 VS CLEV | 3 JUN. 18 @ IND | 5 JUN. 20 VS CHA | 1 (3) AUG. 22 @ N.Y. | 20 AUG. 1 |
| NYKESHA Sales | 39 (2) AUG. 12 VS N.Y. | 11C AUG. 12 VS N.Y. | 13C AUG. 9 @ CHA | 3 (3) JUN. 14 @ CLEV | 10T Jun. 13 VS Wash | 10T(2) JUN. 13 VS WASH | 5 JUN. 22 VS DET | 4 (2) AUG. 16 @ N.Y. | 6t Jun. 7 Vs hou | 2T(4) AUG. 25 @ IND | 31C AUG. 1 VS N.Y |
| BROOKE WYCKOFF | 35 JUL. 4 VS SAC | 7C Jul. 10 @ Min | 3T(2) JUL. 4 VS SAC | 4 JUN. 22 VS DET | 8C(2) JUL. 2 VS CLEV | 12C Jun. 22 VS Det | 3 (5) JUL. 19 @ Phoe | 3T(2) JUN. 28 @ CHA | 3 (3) Jul. 23 VS Min | 3T JUL. 4 VS SAC | 17C Jul. 10 @ Min |
| SUN High games | 250 JUN. 26 VS IND | 34 JUN. 5 @ Det | 26 AUG. 16 @ N.Y. | 17 JUL. 8 @ DET | 32 May 24 VS L.A. | 46 May 24 VS L.A. | 20 (2) JUN. 20 @ IND | 14 JUN. 7 VS HOU | 22 Jul. 19 @ Phoe | 10 AUG. 25 @ IND | 91 May 3 @ Hoi |
| SUN Low games | 200 (32) AUG. 25 @ IND | 15 AUG. 1 VS WASH | 6 (2) AUG. 5 VS DET | 3 AUG. 25 @ IND | 13 JUL. 1 @ N.Y. | 19 JUL. 1 @ N.Y. | 7 JUL. 8 @ Det | 3 (3) Jul. 26 VS Cha | 5 JUN. 1 @ S.A. | 0 (3) AUG. 12 VS N.Y. | 45 AUG. 1 VS WA |
| OPPONENTS High games | 250 JUN. 26 VS IND | 36 JUL. 1 @ N.Y. | 30 JUN. 5 @ DET | 19 Jul. 23 VS Min | 39 JUN. 1 @ S.A. | 48 JUN. 22 VS DET | 29 JUL. 1 @ N.Y. | 13 (2) JUL. 8 @ Det | 24 Jun. 7 Vs hou | 8 (2) JUL. 8 @ DET | 103 Jun. 5 @ Det |
| OPPONENTS LOW GAMES | 200 (32) AUG. 25 @ IND | 19 (2) AUG. 25 @ IND | 2 Jun. 24 @ Wash | 5 AUG. 12 VS N.Y. | 11 Jul. 19 @ Phoe | 23 (2) AUG. 16 @ N.Y. | 9 AUG. 3 VS IND | 0 JUN. 1 @ S.A. | 8 (4) AUG. 23 @ WASH | 0 (3) AUG. 23 @ WASH | 48 AUG. 1 VS WA |

"C" indicates a new career-high, "T" a tied career-high.

Numbers in parentheses indicate the number of games in which a player or team has reached a given total (if more than once).



SUN HISTORY



CONNECTICUT SUN 2002

2002 TEAM PHOTO



2002 REGULAR SEASON STATISTICS

| (16-16; 5 [™] IN E/ | AST) | | | | | | | | | | | | | | | |
|------------------------------|------|----|-------|-----------|---------|---------|-----|-----|------|-----|-----|-----|-----|-----|-------|--|
| PLAYER TOTALS | | | | | | | | | | | | | | | | |
| PLAYER | G | GS | MIN | FGM-A | 3PM-A | FTM-A | OFF | DEF | TOT | AST | STL | BLK | TO | PF | PTS | |
| S. Johnson | 31 | 31 | 1,110 | 157-389 | 21-77 | 164-214 | 49 | 80 | 129 | 163 | 51 | 7 | 98 | 78 | 499 | |
| Sales | 32 | 32 | 1,042 | 155-376 | 37-115 | 84-106 | 36 | 84 | 120 | 60 | 60 | 7 | 71 | 97 | 431 | |
| Palmer | 16 | 16 | 501 | 65-148 | 23-60 | 27-39 | 20 | 73 | 93 | 21 | 22 | 6 | 23 | 46 | 180 | |
| Douglas | 32 | 30 | 830 | 92-205 | 29-79 | 58-67 | 41 | 94 | 135 | 53 | 49 | 13 | 42 | 66 | 271 | |
| Hicks | 31 | 6 | 471 | 73-153 | 0-0 | 44-63 | 60 | 42 | 102 | 23 | 19 | 25 | 51 | 77 | 190 | |
| Johnson | 32 | 2 | 602 | 68-181 | 18-61 | 12-17 | 14 | 32 | 46 | 22 | 15 | 2 | 26 | 40 | 166 | |
| Machanguana | 29 | 25 | 428 | 61-114 | 0-0 | 16-25 | 26 | 38 | 64 | 17 | 12 | 4 | 33 | 61 | 138 | |
| McWilliams | 13 | 12 | 383 | 41-82 | 1-3 | 27-31 | 21 | 42 | 63 | 13 | 19 | 14 | 22 | 40 | 110 | |
| Dos Santos | 26 | 0 | 260 | 26-53 | 0-1 | 36-46 | 15 | 20 | 35 | 10 | 4 | 13 | 20 | 48 | 88 | |
| Powell | 15 | 2 | 308 | 35-98 | 2-11 | 16-26 | 7 | 25 | 32 | 30 | 20 | 4 | 30 | 31 | 88 | |
| Wyckoff | 32 | 5 | 514 | 31-95 | 14-50 | 5-7 | 28 | 62 | 90 | 32 | 19 | 18 | 30 | 71 | 81 | |
| McCain | 16 | 0 | 51 | 2-10 | 0-4 | 3-4 | 1 | 2 | 3 | 2 | 3 | 0 | 3 | 9 | 7 | |
| McGhee | 2 | 0 | 4 | 2-4 | 0-0 | 1-1 | 1 | 0 | 1 | 0 | 0 | 0 | 0 | 0 | 5 | |
| Cunningham | 6 | 0 | 21 | 0-5 | 0-0 | 0-0 | 1 | 1 | 2 | 0 | 2 | 0 | 1 | 5 | 0 | |
| MIRACLE | 32 | 0 | 6,525 | 808-1,914 | 145-461 | 493-646 | 320 | 595 | 915 | 446 | 295 | 113 | 456 | 669 | 2,254 | |
| OPPONENTS | 32 | 0 | 6,525 | 804-1862 | 156-422 | 491-668 | 362 | 684 | 1046 | 519 | 251 | 108 | 541 | 637 | 2,255 | |

| | | | | | | | | | | | | | | | | | _ | - CAR | EER HI | GHS - | - | |
|--------------|-----|------|-------|-----|-----|------|-----|-------|------|-------|--------|------|------|------|----|------|------|--------|--------|--------|------|------|
| | | — SI | NGLE- | GAM | HIG | ls — | | | - | AVERA | GE PEF | GAME | | | | ((= | SET, | , T=TI | ED TH | IS SE/ | SON) | |
| PLAYER | MIN | REB | AST | ST | TO | BLK | PTS | MIN | REB | AST | STL | TO | BLK | PTS | F | G F | GA | FT | FTA | REB | AST | PTS |
| S. Johnson | 51 | 9 | 12 | 4 | 8 | 1 | 35 | 35.8 | 4.2 | 5.3 | 1.65 | 3.2 | 0.23 | 16.1 | 1 | 2 2 | 20 | 12C | 15C | 11 | 12T | 35C |
| Sales | 46 | 8 | 5 | 4 | 5 | 1 | 29 | 32.6 | 3.8 | 1.9 | 1.88 | 2.2 | 0.22 | 13.5 | 10 | C 1 | 70 | 10C | 11C | 80 | 50 | 29C |
| Palmer (TOT) | 37 | 15 | 4 | 4 | 4 | 2 | 20 | 30.2 | 5.9 | 1.3 | 1.09 | 1.8 | 0.25 | 11.4 | 1 | 4 3 | 31 | 12 | 18 | 15C | 5 | 32 |
| Palmer (ORL) | 37 | 9 | 4 | 3 | 4 | 2 | 17 | 31.3 | 5.8 | 1.3 | 1.38 | 1.4 | 0.38 | 11.3 | | | | | | | | |
| Douglas | 40 | 12 | 4 | 5 | 4 | 2 | 19 | 25.9 | 4.2 | 1.7 | 1.53 | 13 | 0.41 | 8.5 | 8 | (1 | 50 | 7 | Π | 12C | 5 | 19C |
| McWilliams | 34 | 9 | 5 | 3 | 4 | 3 | 17 | 29.5 | 4.8 | 1.0 | 1.46 | 1.7 | 1.08 | 8.5 | 1 | | 23 | 10 | 12 | 15 | 6 | 24 |
| Hicks | 28 | 7 | 3 | 2 | 4 | 4 | 18 | 15.2 | 3.3 | 0.7 | 0.61 | 1.6 | 0.81 | 6.1 | 7 | C ' | 13 | 80 | 11C | 8 | 5 | 18C |
| A. Johnson | 28 | 4 | 3 | 3 | 4 | 1 | 12 | 18.8 | 1.4 | 0.7 | 0.47 | 0.8 | 0.06 | 5.2 | 1 |) 1 | 19 | 7 | 8 | 10 | 4 | 25 |
| Machanguana | 26 | 7 | 3 | 2 | 4 | 1 | 14 | 14.8 | 2.2 | 0.6 | 0.41 | 1.1 | 0.14 | 4.8 | 7 | (1 | 20 | 5 | 6 | 12 | 4 | 14T |
| Dos Santos | 23 | 5 | 2 | 2 | 3 | 3 | 18 | 10.0 | 1.3 | 0.4 | 0.15 | 0.8 | 0.50 | 3.4 | 1 | 1 | 4 | 10C | 12C | 11 | 5 | 18C |
| Wyckoff | 41 | 8 | 5 | 2 | 3 | 2 | ß | 16.1 | 2.8 | 1.0 | 0.59 | 0.9 | 0.56 | 2.5 | 5 | () | 10 | 3 | 4 | 9 | 50 | 130 |
| McGhee | 3 | 1 | 0 | 0 | 0 | 0 | 3 | 2.0 | 0.5 | 0.0 | 0.00 | 0.0 | 0.00 | 2.5 | 1 | | 7 | 5 | 6 | 11 | 3 | 9 |
| McCain | 11 | 2 | 1 | 1 | 1 | 0 | 3 | 3.2 | 0.2 | 0.1 | 0.19 | 0.2 | 0.00 | 0.4 | | | 10 | 5 | 6 | 4 | 5 | 13 |
| Cunningham | 5 | 1 | 0 | 1 | 1 | 0 | 0 | 3.5 | 0.3 | 0.0 | 0.33 | 0.2 | 0.00 | 0.0 | (|)] | 30 | 0 | 0 | 10 | 00 | 00 |
| MIRACLE | 275 | 36 | 20 | 13 | 22 | 7 | 103 | 203.9 | 28.6 | 13.9 | 9.22 | 14.3 | 3.53 | 70.4 | 3 | ic 7 | 60 | 28C | 35C | 36C | 20C | 103C |
| OPPONENTS | 275 | 45 | 30 | 14 | 26 | 8 | 99 | 203.9 | 32.7 | 16.2 | 7.84 | 16.9 | 3,38 | 70,5 | 3 | 8 7 | 79 | 331 | 44C | 51 | 300 | 99C |



2013 MEDIA GUIDE | 104

ConnecticutSun.com

ConnecticutSun.com

2002 REGULAR SEASON RESULTS

| | | | | HIGH |
|---|--|--|--|---|
| DATE | OPPONENT | SCORE | W-L | SCORING |
| May 30 | DETROIT | W 80-66 | 1-0 | S. Johnson 22 |
| Jun 1 | @Washington | L 93-82 | 1-1 | Sales 22 S. Johnson 22 |
| Jun 4 Jun 8 Jun 11 Jun 15 Jun 19 Jun 21 Jun 23 Jun 26 Jun 27 Jun 29 Jun 3 | @Miami CLEVELAND INDIANA MIAMI @New York @Cleveland @Detroit NEW YORK @Portland @Seattle @Minnesota INDIANA | W 71-69 W 103-99 (30T) L 75-69 L 69-65 W 71-62 W 66-62 W 80-59 W 77-65 L 64-57 L 75-71 L 75-71 L 75-9 W 79-71 (0T) | 2-1 3-1 3-2 3-3 4-3 5-3 6-3 7-3 7-4 7-5 7-6 8-6 | Sales 16 S. Johnson 35 Sales 16 S. Johnson 16 S. Johnson 25 Sales 18 Sales 24 Sales 29 S. Johnson 18 Sales 15 Douglas 16 S. Johnson 15 |
| Jul 6 Jul 8 Jul 12 | PHOENIX WASHINGTON CHARLOTTE | W 72-70 L 63-51 L 72-67 | 9-6 9-7 9-8 | Douglas 19 Sales 12 S. Johnson 23 |
| Jul 13 Jul 17 | @Miami @Charlotte | L 70-56 L 89-62 | 9-9 9-10 | S. Johnson 15 Palmer 15 |
| Jul 19 Jul 21 Jul 22 | UTAH @Sacramento @Los Angeles | W 84-73 L 62-60 L 92-84 | 10-10 10-11 10-12 | S. Johnson 21 S. Johnson 21 S. Johnson 22 |
| Jul 25 Jul 28 Jul 30 Aug 1 Aug 3 Aug 4 Aug 7 | SEATTLE @Cleveland @Washington CHARLOTTE @Houston PORTLAND @Indiana | L 79-76 W 76-70 (0T) W 70-55 W 65-63 L 69-62 W 63-61 L 70-63 | 10-13 11-13 12-13 13-13 13-14 14-14 14-15 | Sales 22 S. Johnson 17 Douglas 16 Sales 25 S. Johnson 16 Douglas 18 S. Johnson 18 Douglas/Sales Palmer 15 |
| Aug 8 Aug 11 | SACRAMENTO DETROIT | L 82-72 W 71-58 | 14-16 15-16 | Palmer 17 Sales 19 |
| Aug 13 | NEW YORK | W 70-63 | 16-16 | S. Johnson 14 |
| | | | | |

TEAM NOTES:

• Nykesha Sales and Shannon Johnson are chosen to represent the Eastern Conference in the WNBA All-Star Game. • The Miracle trades Elaine Powell to the Detroit Shock for Wendy Palmer on July 8, 2002. • The Miracle scores a franchise record 103 points in a triple-overtime victory against Cleveland on June 8, 2002. In the first trade in franchise history, the Miracle sends its first pick in the 2002 WNBA Draft to Charlotte for Clarisse Machanguana on April 18, 2002.

SUN HISTORY

HIGH SCORING

Johnson 21 Johnson 21 Johnson 22 ales 22 Iohnson 17 Douglas 16 Sales 25 Johnson 16 ouglas 18 Johnson 18 Douglas/Sales 15 Palmer 15 Palmer 17 Sales 19

HIGH REBOUNDS McWilliams 6

McWilliams 7

Douglas 10 S. Johnson 6 Douglas/ Hicks 5 Hicks 7 S. Johnson 8 McWilliams 9 Sales 7 S. Johnson 9 Machanguana I McWilliams 7 McWilliams 6 Wyckoff 7 Machanguana 1 Douglas 9 Douglas 6 Sales/Palmer S. Johnson 5 Machanguana 5 Douglas 8 S. Johnson 8 Palmer 6 S. Johnson 7 S. Johnson 7 Palmer 7 Palmer 8 Palmer 8 S. Johnson 8 Wyckoff 8 Douglas 7 Douglas 12 Palmer 8 Palmer 9 Sales 8

HIGH ASSISTS

S. Johnson 5 S. Johnson/A. Johnson 3 Powell 3 S. Johnson 7 Sales 5 Wyckoff 5 Powell 4 S. Johnson 4 S. Johnson 8 Sales 5 McWilliams 5 Sales 5 S. Johnson 8 S. Johnson 5 S. Johnson 5

S. Johnson 10 S. Johnson 5 S. Johnson 3

S. Johnson 3 S. Johnson 6

S. Johnson 12 S. Johnson/Sales 4 S. Johnson 6

S Johnson 7 S. Johnson 7 S. Johnson 6 S. Johnson 6 S. Johnson 4 S. Johnson/Palmer 2 S. Johnson/Douglas 3

S. Johnson 10 Palmer/Douglas/ S. Johnson 4 S. Johnson 7

OPPONENT SCORING

Cash 16

Dales-Schuman 23

Johns Kimbrough 16 Taylor 27 Catchings/McCray 20 Sam 17 Robinson 19 Jones 14 Cash 20 Phillips 16 Figgs 16 Marciniak 18 Smith 25 Catchings 24

Grubin 23 C. Miller 17 Feaster 19

Lennox 24 Sutton-Brown 22

Dydek 18 T. Smith 16 Leslie 24

Jackson 27 Melvin/Wauters 16 Holdsclaw 18 Feaster 14 Swoopes 25 Burras 16 Catchings 32

Holland-Corn 20 Powell 15

Phillips/Whitmore 20



2002 CONNECTICUT SUN STARTING LINEUPS

| Nykesha Sales | Taj McWilliams | Clarisse Machanguana | Adrienne Johnson | Shannon Johnson | 1-1 |
|---------------|----------------|----------------------|------------------|-----------------|-----|
| Nykesha Sales | Taj McWilliams | Clarisse Machanguana | Katie Douglas | Shannon Johnson | 5-4 |
| Nykesha Sales | Taj McWilliams | Clarisse Machanguana | Katie Douglas | Elaine Powell | 0-1 |
| Nykesha Sales | Brooke Wyckoff | Clarisse Machanguana | Katie Douglas | Shannon Johnson | 3-1 |
| Nykesha Sales | Wendy Palmer | Clarisse Machanguana | Katie Douglas | Shannon Johnson | 2-7 |
| Nykesha Sales | Brooke Wyckoff | Wendy Palmer | Katie Douglas | Shannon Johnson | 1-0 |
| Nykesha Sales | Jessie Hicks | Wendy Palmer | Katie Douglas | Shannon Johnson | 4-2 |

GAMES MISSED TO INJURIES: (63)

SUN HISTORY

Davalyn Cunningham (fractured right ring finger), 14 games, 5/30-7/3 Carla McGhee (radial fracture of the left wrist), 30 games, 5/30-8/8 Taj McWilliams-Franklin (flu), 1 game, 7/3 (pregnancy), 18 games, 7/6-8/13

CONNECTICUT SUN MISCELLANEOUS STATISTICS

| | RECORD | HOME | ROAD | OT |
|---------|--------|------|------|-----|
| Overall | 16-16 | 10-6 | 6-10 | 3-0 |
| EASTERN | 13-8 | 7-4 | 6-4 | 3-0 |
| WESTERN | 3-8 | 3-2 | 0-6 | 0-0 |

TEAM WINNING & LOSING STREAKS

| | OVERALL | HOME | ROAD |
|-------|---------------------------|---------------------------|-------------------------|
| | Win - 2 | Win - 2 | Win - 2 |
| Long: | Win - 4 | Win - 3 | Win - 4 |
| | Loss - 4 | Loss - 2 | Loss - 7 |
| Last: | Win - 08/13 vs N.Y. 70-63 | Win - 08/13 vs N.Y. 70-63 | Win - 07/30 @ WAS 70-55 |
| | Loss - 08/8 vs SAC 82-72 | Loss - 08/8 vs SAC 82-72 | Loss - 08/7 @ IND 70-63 |

| | WON | LOST | OFFENSE | VS OPP | HOME ATT | NDANCE |
|--------|-----|------|----------|-----------|----------|---------|
| May | 1 | 0 | 70+ 13-5 | .500+7-7 | 16 | Games |
| June | 6 | 6 | 70< 3-11 | .500< 9-9 | 113,837 | Total |
| July | 5 | 7 | DEFENSE | | 7,115 | Average |
| August | 4 | 3 | 70+ 5-9 | | 13,111 | High |
| | | | 70< 11-7 | | | |

| MARGINS | 1 | 2 | 3 | 4 | 5 | 6 | 7 | 8 | 9 | 10 | 11 | 12 | 13 | 14 | 15 | 16 | 17 | 18 | 19 | 20 | 21 | 22 | 23 |
|----------------------|--------|----|----|-------|----|----|-----|----|-----|----|----|------|-----|----|----|-------|----|-----|----|----|----|----|-----|
| By: | | 4 | | 2 | | 1 | 1 | 1 | 1 | | 1 | 1 | 1 | 1 | 1 | | | | | | 1 | | |
| Lost By: | | 2 | 1 | 1 | 1 | 1 | 3 | 2 | | 1 | 1 | 1 | | 1 | | | | | | | | | |
| | 24 | 25 | 26 | 27 | 28 | 29 | 30 | 31 | 32 | 33 | 34 | 35 | 36 | 37 | 38 | 39 | 40 | 41 | 42 | 43 | 44 | 45 | 46+ |
| Won By: | | | | | | | | | | | | | | | | | | | | | | | |
| Lost By: | | | 1 | | | | | | | | | | | | | | | | | | | | |
| | | | | | | | | | | | | | | | | | | | | | | | |
| At Start Of | | | 0 | VERAL | L | H | OME | | ROA | D | | F | G% | | OV | ERALL | | HOM | IE | RO | AD | | |
| 2 nd Half | Ahead | l: | | 8-2 | | 5 | 5-1 | | 3-1 | | | -4 | 4% | | | 5-12 | | 3-3 | | 2- | .9 | | |
| | Behind | | | 7-14 | | 5 | -5 | | 2-9 | | | 45-4 | 19% | | | 9-3 | | 6-3 | | 3- | 0 | | |
| | Tied | : | | 1-0 | | 0 | -0 | | 1-0 | | | 50-5 | 54% | | | 2-1 | | 1-0 | | 1- | -1 | | |
| | | | | | | | | | | | | 55-5 | 9% | | | 0-0 | | 0-0 | | 0- | 0 | | |

+60%

0-0

0-0

0-0

| PLAYER Davalyn Cunningham | Minutes 5C (2) Jul. 17 @ Cha | FIELD GOALS OC | FREE THROWS OC | OFFENSIVE 1C Jul. 17 @ Cha | REBOUNDS DEFENSIVE 1C JUL. 6 @ PHOE | Total 1C (2) JUL. 17 @ CHA | ASSISTS OC | STEALS 1C (2) JUL. 30 @ WASH | TO 1C JUL. 30 @ WASH | BLOCKED Shots OC | POINT OC |
|---------------------------------|--|-----------------------------|------------------------------|-------------------------------------|---|--|-----------------------------|--|--------------------------------------|-------------------------------|----------------------------|
| CINTIA Dos Santos | 23 Jul. 8 VS Wash | 4 (2) Jul. 19 VS utah | 10C Jul. 6 Vs Pho | 3T (2) AUG. 4 VS Port | 2 (6) AUG. 11 VS DET | 5 AUG. 4 VS Port | 2 (2) JUL. 28 @ CLEV | 2 Jun. 15 Vs mia | 3 May 30 VS Det | 3 Jun. 4 @ Mia | 18C Jul. 6 Vs Pho |
| KATIE Douglas | 40C AUG. 7 @ IND | 8C JUL. 6 VS PHO | 5 AUG. 7 @ IND | 6C AUG. 7 @ IND | 8C JUL. 6 VS PHO | 12C AUG. 7 @ IND | 4 (5) AUG. 11 VS DET | 5T JUL. 28 @ CLEV | 4 (2) JUL. 25 VS SEA | 2T (2) JUL. 19 VS UTAH | 19C Jul. 6 Vs Pho |
| JESSIE HICKS | 28 JUN. 8 VS CLEV | 7C JUN. 8 VS CLEV | 8C JUL. 21 @ SAC | 4C (4) AUG. 3 @ HOU | 4 (2) AUG. 11 VS DET | 7 Jun. 15 Vs mia | 3 Jun. 11 Vs Ind | 2 (5) AUG. 7 @ IND | 4 (2) AUG. 8 VS SAC | 4C AUG. 1 VS CHA | 18C JUN. 8 VS CLE |
| ADRIENNE Johnson | 28 JUL. 13 @ MIA | 4 (8) JUL. 30 @ WASH | 4 JUN. 23 VS N.Y. | 3 Jul. 8 VS Wash | 4 JUN. 8 VS CLEV | 4 (5) JUL. 25 VS SEA | 3 (2) JUL. 21 @ SAC | 3T AUG. 7 @ IND | 4 Jul. 13 @ Mia | 1 (2) JUL. 28 @ CLEV | 12 Jul. 3 Vs IND |
| SHANNON Johnson | 51C Jun. 8 Vs clev | 11 JUN. 8 VS CLEV | 12C JUN. 23 VS N.Y. | 4 (2) AUG. 1 VS CHA | 6 (3) JUL. 22 @ L.A. | 9 JUN. 23 VS N.Y. | 12T Jul. 19 VS UTAH | 4 (4) AUG. 3 @ HOU | 8T AUG. 13 VS N.Y. | 1 (7) AUG. 13 VS N.Y. | 35C JUN. 8 VS CLE |
| CLARISSE Machanguana | 26 Jul. 19 VS Utah | 7C Jul. 19 VS utah | 3 JUN. 29 @ MIN | 4 JUN. 27 @ SEA | 5 Jul. 3 Vs IND | 7 (2) Jul. 3 Vs IND | 3 JUN. 27 @ SEA | 2 (3) JUL. 25 VS SEA | 4C (2) JUL. 13 @ MIA | 1 (4) AUG. 1 VS CHA | 14T JUL. 19 VS UTA |
| TIFFANY MCCAIN | 11 Jul. 8 VS Wash | 1 (2) JUN. 21 @ Det | 3 Jul. 17 @ Cha | 1T JUL. 8 VS WASH | 1 (2) JUL. 13 @ MIA | 2 Jul. 8 VS Wash | 1 (2) AUG. 4 VS PORT | 1T (3) JUL. 13 @ MIA | 1 (3) AUG. 8 VS SAC | 0 | 3 Jul. 17 @ Cha |
| CARLA MCGHEE | 3 AUG. 13 VS N.Y. | 1 (2) AUG. 13 VS N.Y. | 1 AUG. 11 VS DET | 1 AUG. 13 VS N.Y. | 0 VS N.Y. | 1 AUG. 13 | 0 | 0 | 0 | 0 VS DET | 3 AUG. 11 |
| TAJ MCWILLIAMS | 3 JUN. 23 VS N.Y | 4 Jun. 21 @ Det | 7 JUN. 18 @ N.Y. | 4 JUN. 27 @ SEA | 4 JUN. 23 VS N.Y. | 6 (2) JUN. 19 @ CLEV | 9 JUN. 23 VS N.Y. | 5 JUN. 18 @ N.Y. | 3 JUN. 15 VS MIA | 3 (2) JUN. 26 @ PORT | 17 JUN. 21 @ Det |
| WENDY Palmer (orl) | 37 JUL. 21 @ SAC | 7 JUL. 25 VS SEA | 5 (3) AUG. 11 VS DET | 3 (2) AUG. 7 @ IND | 8 AUG. 11 VS DET | 9 (2) AUG. 11 VS DET | 4 AUG. 11 VS DET | 3 (2) JUN. 21 @ SAC | 4 (3) JUL. 25 VS SEA | 2 Jul. 17 @ Cha | 17 (2) AUG. 8 VS SAC |
| ELAINE Powell (orl) | 36 Jun. 11 VS IND | 5 (3) JUN. 19 @ CLE | 4 JUN. 26 @ POR | 3 JUN. 1 @ WAS | 4 JUN. 4 @ MIA | 5 JUN. 26 @ POR | 4 Jun. 15 Vs mia | 5 JUN. 19 @ CLE | 8 Jun. 4 @ Mia | 2 May 30 VS Det | 13 Jun. 4 @ Mia |
| NYKESHA Sales | 46 C JUN. 8 VS CLEV | 10C Jul. 30 @ Wash | 10C May 30 VS Det | 3C (2) AUG. 13 VS N.Y. | 6C (2) JUL. 30 @ WASH | 8C AUG. 13 VS N.Y. | 5C (3) JUN. 26 @ Port | 4C (2) Jul. 30 @ Wash | 5C JUL. 6 VS PHO | 1C (7) AUG. 11 VS DET | 29C 23-JUN VS N.Y |
| BROOKE WYCKOFF | 41C JUL. 3 VS IND | 5C JUL. 3 VS IND | 2 (2) Jun. 15 Vs mia | 3 AUG. 3 @ HOU | 6T Jul. 3 Aug. 3 VS IND | 8 Jun. 11 @ Hou | 5C JUL. 30 VS IND | 2 (4) Jul. 8 @ WASH | 3 (2) AUG. 11 VS WASH | 2 (4) JUL. 3 VS DET | 13C VS IND |
| MIRACLE High games | 275 JUN. 8 VS CLEV | 35 JUN. 8 VS CLEV | 28 (2) JUN. 23 VS N.Y. | 17 JUN. 27 @ SEA | 24 Jul. 3 VS IND | 36 AUG. 7 @ IND | 20 Jul. 19 VS utah | 13 (4) JUL. 8 VS WASH | 22 (2) JUN. 8 VS CLEV | 7 (2) AUG. 1 VS CHA | 103 Jun. 8 Vs cle |
| MIRACLE Low games | 200 (29) AUG. 13 VS N.Y. | 19 Jul. 8 VS Wash | 6 AUG. 11 VS DET | 3 JUL. 22 @ L.A. | 13 Jul. 19 VS utah | 18 Jul. 19 VS utah | 8 Jul. 12 VS Cha | 5 (3) JUL. 3 VS IND | 6 AUG. 3 @ HOU | 0 (2) AUG. 3 @ HOU | 51 Jul. 8 Vs Wa |
| OPPONENT High games | 275 JUN. 8 VS CLEV | 36 JUL. 22 @ L.A. | 33 Jul. 12 Vs cha | 20 JUL. 30 @ WASH | 31 JUL. 21 @ SAC | 45 JUL. 21 @ SAC | 30 Jul. 17 @ Cha | 14 (2) JUN. 11 VS IND | 26 May 30 VS Det | 8 Jul. 17 @ Cha | 99 JUN. 8 VS CLE |
| OPPONENT Low games | 200 (29) AUG. 13 VS N.Y. | 16 (2 JUL. 22 @ L.A. | 4 (2) AUG. 1 VS CHA | 4 (2) AUG. 7 @ IND | 13 JUL. 13 @ MIA | 21 JUN. 27 @ SEA | 6 JUN. 21 @ Det | 1 (2) AUG. 3 @ HOU | 10 Jul. 17 @ Cha | 0 (2) JUL. 13 @ MIA | 55 JUL. 30 @ WAS |

"C" indicates a new career-high, "T" a tied career-high.

Numbers in parentheses indicate the number of games in which a player or team has reached a given total (if more than once).



ConnecticutSun.com

ConnecticutSun.com

| - |
|----------------------------------|
| |
| |
| |
| |
| |
| |
| |
| |
| |
| $\mathbf{\overline{\mathbf{U}}}$ |
| ≂ |
| |
| |
| |



2013 MEDIA GUIDE | 10

CONNECTICUT SUN 2001

2001 TEAM PHOTO



2001 REGULAR SEASON STATISTICS

(13-19; 5[™] IN EAST)

PLAYER TOTALS

| PLAYER | G | GS | MIN | FGM-A | 3PM-A | FTM-A | OFF | DEF | TOT | AST | STL | BLK | TO | PF | PTS |
|------------|----|----|-------|-----------|---------|---------|-----|-----|-----|-----|-----|-----|-----|-----|-------|
| Sales | 32 | 31 | 1,039 | 166-379 | 43-137 | 58-74 | 57 | 115 | 172 | 58 | 70 | 6 | 72 | 109 | 433 |
| McWilliams | 32 | 32 | 1,059 | 157-331 | 2-10 | 87-117 | 114 | 129 | 243 | 69 | 52 | 50 | 80 | 74 | 403 |
| Powell | 32 | 32 | 1,055 | 119-296 | 39-102 | 80-106 | 32 | 66 | 98 | 98 | 49 | 7 | 79 | 64 | 357 |
| S. Johnson | 26 | 22 | 785 | 90-245 | 38-104 | 84-111 | 15 | 62 | 77 | 68 | 34 | 6 | 54 | 66 | 302 |
| Hicks | 32 | 5 | 456 | 63-162 | 0-0 | 43-66 | 38 | 54 | 92 | 22 | 23 | 17 | 53 | 85 | 169 |
| Douglas | 22 | 0 | 439 | 51-141 | 18-57 | 34-47 | 16 | 35 | 51 | 39 | 37 | 7 | 44 | 34 | 154 |
| Wyckoff | 32 | 27 | 648 | 41-125 | 6-37 | 20-28 | 48 | 74 | 122 | 37 | 26 | 15 | 50 | 91 | 108 |
| McCain | 32 | 9 | 442 | 35-109 | 21-67 | 6-9 | 7 | 31 | 38 | 36 | 10 | 8 | 34 | 52 | 97 |
| Alhaleem | 26 | 1 | 252 | 19-58 | 4-11 | 7-14 | 15 | 23 | 38 | 14 | 11 | 0 | 28 | 20 | 49 |
| J. Johnson | 17 | 1 | 139 | 14-25 | 3-7 | 4-5 | 10 | 13 | 23 | 9 | 4 | 3 | 17 | 21 | 35 |
| Dos Santos | 11 | 0 | 65 | 7-19 | 0-0 | 5-6 | 1 | 5 | 6 | 2 | 3 | 5 | 7 | 18 | 19 |
| McGhee | 17 | 0 | 71 | 6-24 | 0-0 | 2-4 | 3 | 7 | 10 | 0 | 1 | 1 | 6 | 9 | 14 |
| MIRACLE | 32 | | 6,450 | 768-1,914 | 174-532 | 430-587 | 356 | 614 | 970 | 452 | 320 | 125 | 532 | 643 | 2,140 |
| OPPONENTS | 32 | | 6,450 | 806-1,831 | 157-438 | 436-605 | 316 | 659 | 975 | 534 | 298 | 114 | 546 | 600 | 2,205 |

| | | | | | | | | | | | | | | | | | - | - CAR | EER H | IGHS - | - | |
|-------------------|-----|------|-------|-----|--------|------|-----|-------|------|-------|--------|--------|------|------|---|-----|-------|-------|-------|--------|-------|-----|
| | | — SI | NGLE- | GAM | E HIGH | lS — | | | - | AVERA | GE PEF | R GAME | E— | | | ((= | =SET, | , T=T | ED TH | IS SE/ | ASON) | |
| PLAYER | MIN | REB | AST | ST | TO | BLK | PTS | MIN | REB | AST | STL | TO | BLK | PTS | F | 6 I | FGA | FT | FTA | REB | AST | PTS |
| Sales | 39 | 10 | 5 | 5 | 6 | 1 | 21 | 32.5 | 5.4 | 1.8 | 2.2 | 2.3 | 0.2 | 13.5 | 1 |) | 21 | 9 | 10 | 10T | 7 | 29 |
| McWilliams | 43 | 13 | 5 | 5 | 6 | 5 | 23 | 33.1 | 7.6 | 2.2 | 1.63 | 2.5 | 1.56 | 12.6 | 1 | | 23 | 10 | 12 | 15 | 6 | 24 |
| S. Johnson | 41 | 9 | 6 | 5 | 5 | 2 | 25 | 30.2 | 3.0 | 2.6 | 1.31 | 2.1 | 0.23 | 11.6 | 1 | 2 | 19 | 10 | 13T | 11 | 12 | 31 |
| Powell | 38 | 9 | 8 | 3 | 5 | 1 | 20 | 33.0 | 3.1 | 3.1 | 1.53 | 2.5 | 0.22 | 11.2 | 8 | (| 13C | 60 | Π | 90 | 80 | 200 |
| Douglas | 32 | 5 | 5 | 5 | 5 | 2 | 18 | 20.0 | 2.3 | 1.8 | 1.68 | 2.0 | 0.32 | 7.0 | 5 | (| 11C | 70 | 70 | 50 | 50 | 18C |
| Hicks | 35 | 8 | 5 | 4 | 6 | 2 | 16 | 14.3 | 2.9 | 0.7 | 0.72 | 1.7 | 0.53 | 5.3 | 6 | (| 130 | 5C | 60 | 80 | 50 | 16C |
| Wyckoff | 34 | 9 | 4 | 3 | 5 | 3 | 8 | 20.3 | 3.8 | 1.2 | 0.81 | 1.6 | 0.47 | 3.4 | 4 | (| 10C | 30 | 4C | 90 | 40 | 80 |
| McCain | 25 | 4 | 5 | 1 | 3 | 2 | 13 | 13.8 | 1.2 | 1.1 | 0.31 | 1.1 | 0.25 | 3.0 | 5 | (| 10C | 5 | 6 | 4C | 50 | 13C |
| J. Johnson | 22 | 6 | 2 | 2 | 5 | 2 | 11 | 8.2 | 1.4 | 0.5 | 0.24 | 1.0 | 0.18 | 2.1 | 4 | (| 6C | 20 | 20 | 60 | 20 | 11C |
| Dos Santos | 17 | 2 | 1 | 2 | 2 | 3 | 8 | 6.5 | 0.6 | 0.2 | 0.3 | 0.7 | 0.5 | 1.9 | 8 | | 14 | 5 | 6 | 11 | 5 | 17 |
| Alhaleem | 24 | 6 | 3 | 2 | 5 | 0 | 10 | 9.7 | 1.5 | 0.5 | 0.42 | 1.1 | 0.0 | 1.9 | 4 | (| 70 | 20 | 4C | 60 | 30 | 10C |
| McGhee | 11 | 3 | 0 | 1 | 2 | 1 | 6 | 4.2 | 0.6 | 0.0 | 0.06 | 0.4 | 0.06 | 0.8 | 1 | | Л | 5 | 6 | 11 | 3 | 9 |
| MIRACLE | 225 | 39 | 22 | 17 | 23 | 8 | 92 | 201.6 | 30.3 | 14.1 | 10.0 | 16.6 | 3.91 | 66.9 | 3 | T | 82C | 35 | 47 | 41 | 26 | 93 |
| OPPONENTS | 225 | 51 | 22 | 14 | 25 | 10 | 86 | 201.6 | 30.5 | 16.7 | 9.31 | 17.1 | 3.56 | 68.9 | 3 | 3 | 79 | 33C | 40C | 51C | 28 | 92 |

| 2001 | REGULAR | SEASON | RESULTS | |
|------|---------|---------------|----------------|--|
| | | | | |

| DATE | OPPONENT | SCORE | W-L | HIGH SCORING | HIGH REBOUNDS | HIGH Assists | OPPONENT SCORING |
|---|--|--|--|---|---|--|--|
| June 1 | LOS ANGELES | L 68-62 | 0-1 | Sales 20 | McWilliams 6 | Sales/Douglas 3 | Dixon 21 |
| June 5 June 7 | @Detroit @Utah | W 92-71 L 82-79 | 1-1 1-2 | Sales 19 McWilliams 19 | Sales 6 McWilliams 12 Hicks 6 McWilliams 6 | Sales 5 Powell 6 | Nolan 12 Hlede 20 |
| June 9 June 12 | CHARLOTTE @Seattle | L 86-79 L 70-63 | 1-3 1-4 | McWilliams 23 McWilliams 14 | Powell 9 McWilliams 7 McWilliams 3 | Powell 8 Sales/Douglas 3 | Stinson 25 Randall 28 |
| June 14 | @Los Angeles | L 84-68 | 1-5 | Powell 16 | McWilliams 12 | McWilliams 3 | Dixon 18 |
| June 16 June 18 | @Phoenix @Indiana | L 72-68 W 72-65 | 1-6 2-6 | Sales 14 Sales 20 | Douglas 3 McWilliams 10 McWilliams 9 Powell 4 | McCain 5 McWilliams 4 | Harrison 15 McCarty 20 |
| lune 23 Iune 25 | WASHINGTON NEW YORK | W 67-59 W 67-54 | 3-6 4-6 | Sales 21 Sales 18 | Sales 8 McWilliams 9 Sales 9 | S. Johnson/Wyckoff 4 Hicks 5 | Holdsclaw 18 Johnson 23 |
| June 27 | CLEVELAND | L 65-41 | 4-7 | Wyckoff 8 | S. Johnson 5 | McWilliams 2 | Melvin 12 |
| June 30 | @New York | L 72-60 | 4-8 | Wyckoff/ Sales 5 McWilliams 14 | Sales 2 McWilliams 9 | Powell/Sales 3 | Phillips 16 |
| July 1 | @Washington | L 76-64 | 4-9 | Sales 14 S. Johnson 14 | McWilliams 8 | McCain 3 | Bullett 24 |
| July 6 | SACRAMENTO | L 75-68 | 4-10 | Sales 14 Sales 16 | McWilliams 8 | McWilliams 4 | Hardmon 13 |
| July 8 | DETROIT | W 73-67 | 5-10 | S. Johnson 19 | Powell 8 McWilliams 10 | Powell 3 | Brown 15 |
| July 10 | MIAMI | L 65-63 OT | 5-11 | McWilliams 19 S. Johnson 15 | McWilliams 7 | McWilliams 3 | Sam 26 |
| July 12 | @Charlotte | W 72-69 | 6-11 | Sales 15 S. Johnson 18 | Wyckoff 7 McWilliams 10 | Powell 3 McWilliams 3 | Feaster/Smith |
| July 13 July 18 July 20 July 21 July 24 July 27 July 29 | @Indiana HOUSTON @Charlotte MINNESOTA WASHINGTON @Miami @Detroit | L 74-60 W 57-52 L 72-65 W 71-49 W 71-63 L 71-63 OT L 64-62 | 6-12 7-12 7-13 8-13 9-13 9-14 9-14 9-15 | Sales 18 S. Johnson 21 McWilliams 16 McWilliams 19 Sales 15 Sales 20 S. Johnson 14 Hicks 15 McWilliams 15 | Sales 10 McWilliams 7 McWilliams 13 Sales 7 Sales 10 McWilliams 13 Sales 8 McWilliams 12 | Alhaleem 3 S. Johnson 3 S. Johnson 5 S. Johnson 5 Powell 5 S. Johnson 5 Powell 5 Powell 5 | Streimkyte 16 Arcain 17 Feaster 19 Abrosimova 2 Bullett 14 Brondello 23 Brown 13 |
| July 30 | @Cleveland | L 65-47 | 9-16 | Sales 15 | Wyckoff 9 | Powell 3 | Darling 16 |
| August 1 August 3 August 5 August 7 | PORTLAND @Houston PHOENIX CLEVELAND | W 65-63 L 72-60 W 78-69 W 74-67 | 10-16 10-17 11-17 12-17 | Sales 21 McWilliams 17 S. Johnson 25 Douglas 16 Powell 16 | S. Johnson 9 McWilliams 8 McWilliams 8 S. Johnson 6 | S. Johnson 5 Powell 3 Powell/S. Johnson 6 S. Johnson 6 | Stiles 13 Arcain 18 Fallon 17 Jones 20 |
| August 10 August 11 August 14 | @New York MIAMI INDIANA | L 77-67 L 75-64 W 78-72 | 12-18 12-19 13-19 | Sales 21 S. Johnson 16 Douglas 18 | Sales 9 Powell 7 Hicks 8 | Douglas 5 Sales 5 Powell 4 | V. Johnson 17 Baranova 19 R. Williams 18 |

TEAM NOTES:

The Miracle finishes the year as the only team to have four players (Nykesha Sales, Katie Douglas, Taj McWilliams, Elaine Powell) in the league top 20 in steals. They are also the only team to have four players (Sales, McWilliams, Douglas, Shannon Johnson) in the league top 25 in scoring.
 Orlando hosts the WNBA All-Star Game featuring Taj McWilliams and Nykesha Sales in their third consecutive All-Star appearance.
 Three Miracle players surpass the 1,000-point mark. Nykesha Sales and Taj McWilliams become the first players to enter the 1,000-point club on June 16th at Phoenix and Shannon Johnson Johnson reaches the mark on July 27th in Miami.



ConnecticutSun.com



2001 MIRACLE STARTING LINEUPS

| Jessie Hicks | Nykesha Sales | Taj McWilliams | Tiffany McCain | Elaine Powell | 1-3 |
|----------------|---------------|----------------|-----------------|---------------|-------|
| Jaclyn Johnson | Nykesha Sales | Taj McWilliams | Tawona Alhaleem | Elaine Powell | 0-1 |
| Brooke Wyckoff | Jessie Hicks | Taj McWilliams | Tiffany McCain | Elaine Powell | 0-1 |
| Brooke Wyckoff | Nykesha Sales | Taj McWilliams | Tiffany McCain | Elaine Powell | 2-2 |
| Brooke Wyckoff | Nykesha Sales | Taj McWilliams | Shannon Johnson | Elaine Powell | 10-12 |

GAMES MISSED TO INJURIES: (77)

SUN HISTORY

Cintia dos Santos (left lateral meniscus tear), 19 games, 6/25-8/5 Katie Douglas (separated right shoulder), 10 games, 7/10-7/30 Jaclyn Johnson (right hamstring tendonitis), 4 games, 8/7-8/14 Shannon Johnson (meniscus injury), 6 games, 6/1-6/14 Carla McGhee (bone spurs in elbow), 3 games, 6/16-6/23 (sprained right foot), 3 games, 7/20-7/24 Adrienne Johnson (ruptured right achilles tendon), out for the season

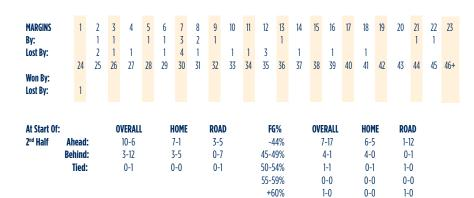
ORLANDO MIRACLE MISCELLANEOUS STATISTICS

| | RECORD | HOME | ROAD | OT |
|---------|--------|------|------|-----|
| Overall | 13-19 | 10-6 | 3-13 | 0-2 |
| EASTERN | 9-12 | 6-4 | 3-8 | 0-2 |
| WESTERN | 4-7 | 4-2 | 0-5 | 0-0 |

TEAM WINNING & LOSING STREAKS

| | OVERALL | HOME | ROAD |
|-------|--------------------------|--------------------------|--------------------------|
| | Win - 1 | Win - 1 | Win - 7 |
| Long: | Win - 3 | Win - 6 | Win - 1 |
| | Loss - 5 | Loss - 2 | Loss - 7 |
| Last: | Win - 8/14 vs IND 78-72 | Win - 8/14 vs IND 78-72 | Win - 7/12 @ CHA 72-69 |
| | Loss - 8/11 vs MIA 75-64 | Loss - 8/11 vs MIA 75-64 | Loss - 8/10 @ N.Y. 77-67 |

| | WON | LOST | OFFENSE | VS OPP | HOME ATT | ENDANCE |
|--------|-----|------|----------|------------|----------|---------|
| June | 4 | 8 | 70+9-2 | .500+ 3-11 | 16 | Games |
| July | 5 | 8 | 70< 4-17 | .500< 10-8 | 118,874 | Total |
| August | 4 | 3 | DEFENSE | | 7,430 | Average |
| | | | 70+ 2-14 | | 11,903 | High |
| | | | 70< 11-5 | | | |



| PLAYER Tawona Alhaleem | MINUTES 24C Jul. 10 VS MIA | FIELD Goals 4C (2) Jul. 21 VS MIN | FREE Throws 2C Jul. 27 @ MIA | OFFENSIVE 4C JUL. 13 @ IND | REBOUNDS DEFENSIVE 4C (2) AUG. 14 VS IND | TOTAL 6C JUL. 13 @ IND | ASSISTS 3C Jul. 12 @ Cha | Steals 2C (2) Jul. 10 VS MIA | to 5c Jul. 27 @ Mia | BLOCKED Shots OC | Point 10C Jul. 10 VS MIA |
|------------------------------|--|---|--|--|--|--|-----------------------------------|--|-------------------------------------|-------------------------------|--|
| CINTIA Dos Santos | 17 AUG. 7 VS CLE | 3 AUG. 7 VS CLE | 2 (2) AUG. 7 VS CLE | 1 Jun. 7 @ Utah | 2 (2) AUG. 7 VS CLE | 2 (2) AUG. 7 VS CLE | 1 (2) AUG. 7 VS CLE | 2 JUN. 12 @ SEA | 2 JUN. 5 @ Det | 3 JUN. 7 @ UTAH | 8 AUG. 7 VS CLE |
| KATIE Douglas | 32C AUG. 10 @ N.Y. | 5C AUG. 14 VS IND | 7C AUG. 7 VS CLE | 2C (6) AUG. 14 VS IND | 3C (4) AUG. 14 VS IND | 5C (2) AUG. 14 VS IND | 5C AUG. 10 @ N.Y. | 5C AUG. 14 VS IND | 5C AUG. 10 @ N.Y. | 2C JUN. 5 @ Det | 18C AUG. 1 VS INI |
| JESSIE HICKS | 35C Jul. 27 @ Mia | 6C (2) JUL. 29 @ DET | 5C (2) Jul. 21 VS Min | 3C (5) JUL. 29 @ DET | 6C AUG. 14 VS IND | 8C AUG. 14 VS IND | 5C JUN. 25 VS N.Y. | 4C JUN. 16 @ Phoe | 6C JUN. 9 VS CHA | 2T (4) Jul. 27 @ Mia | 16C Jun. 7 @uta |
| JACLYN Johnson | 22C JUN. 9 VS CHA | 4C JUN. 9 VS CHA | 2C JUN. 14 @ L.A. | 5C JUN. 5 @ DET | 3C JUN. 16 @ Phoe | 6C JUN. 5 @ Det | 2C (2) JUN. 14 @ L.A. | 2C JUN. 9 VS CHA | 5C JUN. 16 @ Phoe | 2C JUN. 9 VS CHA | 11C Jun. 9 Vs ch |
| SHANNON Johnson | 41 Jul. 27 @ Mia | 7 AUG. 5 VS Phoe | 9 (2) AUG. 5 VS Phoe | 3 Jul. 12 @ Cha | 7 AUG. 1 VS POR | 9 AUG. 1 VS POR | 6 (3) AUG. 7 VS CLE | 5 Jul. 10 VS Mia | 5 (3) AUG. 7 VS CLE | 2T Jul. 18 VS Hou | 25 AUG. VS PH |
| TIFFANY Mccain | 25C JUN. 16 @ Phoe | 5C JUN. 16 @ Phoe | 3 Jul. 18 Vs hou | 1T (7) AUG. 11 VS MIA | 4C JUN. 23 VS WAS | 4C (2) JUN. 23 VS WAS | 5C Jun. 16 @ Phoe | 1T (10) Jul. 21 VS Min | 3C JUN. 9 VS CHA | 2C Jul. 21 VS Min | 13C Jun. 1 @ Ph |
| CARLA MCGHEE | 11 JUN. 5 @ Det | 2 JUN. 5 @ Det | 2 JUN. 5 @ Det | 2 JUN. 5 @ Det | 1 (7) AUG. 1 VS POR | 3 JUN. 5 @ Det | 0 | 1 JUN. 1 VS L.A. | 2 JUN. 5 @ Det | 1 Jul. 13 @ IND | 6 Jun. @de |
| TAJ McWilliams | 43 Jul. 10 VS Mia | 9 JUN. 9 VS CHA | 9 JUL. 9 VS DET | 10C Jul. 18 Vs hou | 10 JUN. 5 @ DET | 13 (2) JUL. 24 VS WAS | 5 JUN. 9 VS CHA | 5T (2) JUL. 24 VS WAS | 6C (2) JUL. 24 VS WAS | 5C JUL. 8 VS DET | 23 JUN. VS CH |
| ELAINE Powell | 38C (2) AUG. 11 VS MIA | 8C JUN. 23 VS WAS | 6C (3) JUL. 24 VS WAS | 4C Jun. 9 Vs cha | 7C JUL. 6 VS SAC | 9C JUN. 9 VS CHA | 8C JUN. 9 VS CHA | 3C (6) AUG. 14 VS IND | 5C JUN. 4 @ L.A. | 1T (7) AUG. 14 VS IND | 20C JUN. 2 VS W |
| NYKESHA Sales | 39 JUL. 27 @ MIA | 9 (2) AUG. 1 VS POR | 8 JUN. 1 VS L.A. | 8C JUL. 12 @ CHA | 10C Jul. 21 VS Min | 10T (2) Jul. 21 Vs min | 5 (2) AUG. 11 VS MIA | 5 (3) AUG. 5 VS Phoe | 6T JUL. 12 @ Cha | 1 (6) AUG. 5 VS PHOE | 21 (3) AUG. @ N.Y |
| BROOKE WYCKOFF | 34C JUN. 30 @ N.Y. | 4C (2) JUL. 18 VS HOU | 3C (3) JUL. 29 @ L.A. | 5C JUN. 4 @ L.A. | 6C JUN. 25 VS N.Y. | 9C JUL. 30 @ CLE | 4C (3) AUG. 1 VS POR | 3C JUL. 13 @ IND | 5C (2) JUL. 24 VS WAS | 3C JUL. 13 @ IND | 8C (5) JUL. 1 VS HC |
| MIRACLE High games | 225 (2) Jul. 27 @ Mia | 37 JUN. 5 @ Det | 24 (2) AUG. 7 VS CLE | 21 Jul. 12 @ Cha | 29 Jul. 21 Vs min | 39 JUN. 5 @ Det | 22 Jun. 16 @ Phoe | 17 JUN. 1 VS L.A. | 23 (3) JUN. 16 @ Phoe | 8 (4) AUG. 1 VS POR | 92 Jun. @ De |
| MIRACLE Low games | 200 (30) AUG. 14 VS IND | 15 JUN. 27 VS CLE | 2 JUL. 30 @ CLE | 3 (2) JUN.18 @ IND | 14 (4) AUG. 10 @ N.Y. | | | 3 AUG. 11 VS MIA | 6 AUG. 3 @ HOU | | 41 JUN. 2 VS CL |
| OPPONENTS High games | 225 (2) JUL. 27 @ MIA | 33 JUN. 9 VS CHA | 33 Jun. 7 @ Utah | 22 AUG. 3 @ HOU | 31 Jun. 7 @ Utah | 51 AUG. 3 @ HOU | 22 (3) AUG. 10 @ N.Y. | 14 (3) JUL. 29 @ DET | 25 (2) JUL. 24 VS WAS | 10 (2) Jul. 10 Vs mia | 86 Jun. Vs ch |
| OPPONENTS Low games | 200 (30) Aug. 14 VS IND | 16 Jul. 21 Vs min | 6 Aug. 14 Vs Ind | 1 AUG. 11 VS MIA | 10 Jun. 9 Vs cha | 13 Aug. 11 Vs mia | 9 Jul. 21 Vs min | 1 Jul. 20 @ Cha | 11 JUN. 30 @ N.Y. | 1 (5) AUG. 7 VS CLE | 49 Jul. 2 Vs mi |

"C" indicates a new career-high, "T" a tied career-high.

Numbers in parentheses indicate the number of games in which a player or team has reached a given total (if more than once).



ConnecticutSun.com

ConnecticutSun.com

| 5 |
|----|
| È |
| ~~ |
| |
| |
| Ľ. |
| O |
| |
| |
| |



CONNECTICUT SUN 2000

2000 TEAM PHOTO



2000 REGULAR SEASON STATISTICS

| (16-16; 3 RD IN | EAST) | | | | | | | | | | | | | | |
|----------------------------|-------|----|-------|-----------|---------|---------|-----|-----|------|-----|-----|-----|-----|-----|-------|
| PLAYER TOTALS | 5 | | | | | | | | | | | | | | |
| PLAYER | G | GS | MIN | FGM-A | 3PM-A | FTM-A | OFF | DEF | TOT | AST | STL | BLK | TO | PF | PTS |
| McWilliams | 32 | 32 | 1,098 | 173-330 | 5-17 | 87-122 | 90 | 154 | 244 | 54 | 59 | 31 | 83 | 86 | 438 |
| A. Johnson | 32 | 31 | 1,100 | 175-393 | 52-148 | 34-38 | 30 | 60 | 90 | 54 | 24 | 3 | 56 | 59 | 436 |
| Sales | 32 | 32 | 995 | 170-383 | 47-119 | 43-62 | 43 | 96 | 139 | 69 | 47 | 12 | 67 | 92 | 430 |
| S. Johnson | 32 | 32 | 1,126 | 122-309 | 30-90 | 107-144 | 53 | 102 | 155 | 169 | 58 | 7 | 102 | 83 | 381 |
| Dos Santos | 32 | 31 | 820 | 94-222 | 0-1 | 40-57 | 35 | 89 | 124 | 38 | 16 | 63 | 54 | 111 | 228 |
| McGhee | 32 | 0 | 408 | 30-83 | 0-3 | 27-39 | 27 | 37 | 64 | 23 | 21 | 5 | 31 | 58 | 87 |
| Powell | 20 | 1 | 347 | 26-66 | 3-9 | 17-22 | 17 | 33 | 50 | 42 | 12 | 1 | 30 | 21 | 72 |
| McCain | 25 | 0 | 214 | 15-49 | 5-22 | 16-18 | 2 | 9 | 11 | 5 | 3 | 1 | 9 | 18 | 51 |
| Hicks | 26 | 1 | 157 | 10-23 | 0-0 | 18-29 | 13 | 13 | 26 | 4 | 2 | 7 | 17 | 33 | 38 |
| Roland | 21 | 0 | 173 | 13-37 | 3-10 | 4-8 | 7 | 10 | 17 | 8 | 6 | 0 | 19 | 16 | 33 |
| Hamzova | 15 | 0 | 43 | 2-11 | 0-3 | 3-6 | 1 | 2 | 3 | 5 | 5 | 0 | 4 | 4 | 7 |
| Smith | 3 | 0 | 12 | 2-3 | 0-1 | 1-1 | 1 | 1 | 2 | 1 | 2 | 0 | 2 | 2 | 5 |
| Gayden | 3 | 0 | 7 | 1-2 | 0-1 | 0-0 | 0 | 0 | 0 | 1 | 0 | 0 | 0 | 0 | 2 |
| MIRACLE | 32 | | 6,500 | 833-1,911 | 145-424 | 397-546 | 319 | 606 | 925 | 473 | 255 | 130 | 486 | 583 | 2,208 |
| OPPONENTS | 32 | 0 | - | 851-1,964 | 153-450 | 378-495 | 348 | 669 | 1017 | 536 | 264 | 108 | 500 | 637 | 2,233 |

| | | | | | | | | | | | | | | | | | - CAR | EER H | IGHS - | - | |
|------------------|-----|------|-------|-----|--------|------|-----|-------|------|-------|--------|--------|------|------|-----|-------|-------|-------|--------|-----|-----|
| | | — SI | NGLE- | GAM | E HIGH | ls – | | | - | AVERA | GE PER | R GAMI | E — | | | (C=SE | | | | | |
| PLAYER | MIN | REB | AST | ST | TO | BLK | PTS | MIN | REB | AST | STL | TO | BLK | PTS | FG | FGA | FT | FTA | REB | AST | PTS |
| McWilliams | 47 | 14 | 6 | 5 | 5 | 4 | 23 | 34.3 | 7.6 | 1.7 | 1.84 | 2.6 | 0.97 | 13.7 | 110 | 230 | 10C | 12C | 15 | 60 | 24 |
| A. Johnson | 50 | 10 | 4 | 3 | 5 | 1 | 25 | 34.4 | 2.8 | 1.7 | 0.75 | 1.8 | 0.09 | 13.6 | 100 | 19C | 70 | 80 | 100 | 40 | 250 |
| Sales | 42 | 10 | 7 | 4 | 6 | 2 | 25 | 31.1 | 4.3 | 2.2 | 1.47 | 2.1 | 0.38 | 13.4 | 10 | 210 | 9 | 10 | 10C | 70 | 29 |
| S. Johnson | 49 | 11 | 12 | 5 | 8 | 1 | 23 | 35.2 | 4.8 | 5.3 | 1.81 | 3.2 | 0.22 | 11.9 | 12 | 19 | 10C | 13 | 11C | 120 | 31 |
| Dos Santos | 40 | 11 | 5 | 3 | 4 | 5 | 17 | 25.6 | 3.9 | 1.2 | 0.5 | 1.7 | 1.97 | 7.1 | 80 | 14C | 50 | 60 | 11C | 5C | 17C |
| Powell | 29 | 7 | 5 | 2 | 3 | 1 | 9 | 17.4 | 2.5 | 2.1 | 0.6 | 1.5 | 0.05 | 3.6 | 40 | 11C | 5 | 7 | 70 | 6 | 9T |
| McGhee | 37 | 11 | 3 | 2 | 3 | 2 | 9 | 12.8 | 2.0 | 0.7 | 0.66 | 1.0 | 0.16 | 2.7 | 40 | 7C | 5 | 6 | 11C | 30 | 90 |
| Wait | 19 | 2 | 2 | 1 | 2 | 1 | 8 | 8.6 | 0.4 | 0.2 | 0.12 | 0.4 | 0.04 | 2.0 | 20 | 60 | 50 | 60 | 20 | 20 | 80 |
| Smith | 8 | 2 | 1 | 1 | 1 | 0 | 5 | 4.0 | 0.7 | 0.3 | 0.67 | 0.7 | 0.0 | 1.7 | 20 | 2C | 10 | 10 | 20 | 10 | 5C |
| Roland | 20 | 3 | 2 | 2 | 4 | 0 | 9 | 8.2 | 0.8 | 0.4 | 0.29 | 0.9 | 0.0 | 1.6 | 30 | 7C | 20 | 20 | 30 | 20 | 90 |
| Hicks | 14 | 7 | 2 | 1 | 2 | 2 | 5 | 6.0 | 1.0 | 0.2 | 0.08 | 0.7 | 0.27 | 15 | 5 | 11 | 31 | 4T | 70 | 2T | 13 |
| Gayden | 3 | 0 | 1 | 0 | 0 | 0 | 2 | 23 | 0.0 | 0.3 | 0.0 | 0.0 | 0.0 | 0.7 | 1 | 2 | 0 | 0 | 0 | 1 | 2 |
| Hamzova | 10 | 1 | 1 | 2 | 2 | 0 | 2 | 2.9 | 0.2 | 0.3 | 0.33 | 0.3 | 0.0 | 0.5 | 10 | 30 | 20 | 20 | 10 | 10 | 20 |
| MIRACLE | 250 | 41 | 22 | 15 | 27 | 10 | 92 | 203.1 | 28.9 | 14.8 | 7.97 | 15.2 | 4.06 | 69.0 | 370 | 74T | 35 | 47 | 41T | 26 | 93 |
| OPPONENTS | 250 | 43 | 28 | 17 | 24 | 8 | 92 | 203.1 | 31.8 | 16.8 | 8.25 | 15.6 | 3.38 | 69.8 | 380 | 79T | 26 | 37 | 43C | 280 | 92C |

| SUN | |
|-----|--|

| 2013 MEDIA GUIDE 11 | 2 |
|-----------------------|---|
|-----------------------|---|

ConnecticutSun.com

ConnecticutSun.com

2000 REGULAR SEASON RESULTS

| DATE | OPPONENT | SCORE | W-L | HIGH SCORING | HIGH REBOUNDS | HIGH ASSISTS | OPPONENT SCORING |
|--|--|--|---|---|---|---|---|
| May 31 | @Washington | L 92-66 | 0-1 | S. Johnson 16 | McWilliams 8 | S. Johnson/Powell 5 | Holdsclaw 29 |
| Jun 1 Jun 3 | CHARLOTTE @Indiana | W 82-79 W 88-82 | 1-1 2-1 | Sales 24 S. Johnson 16 | McWilliams 9 Dos Santos 5 McWilliams 5 | S. Johnson 7 S. Johnson 10 | Stinson 18 Thompson 22 |
| Jun 5 Jun 7 Jun 8 Jun 10 | SACRAMENTO @Cleveland MINNESOTA @Charlotte | W 75-68 L 83-79 OT L 71-57 W 74-71 | 3-1 3-2 3-3 4-3 | Sales 22 Sales 24 McWilliams 18 McWilliams 20 Sales 20 | McWilliams 5 McWilliams 12 McWilliams 8 McWilliams 9 Dos Santos 6 McWilliams 6 | S. Johnson 8 S. Johnson 8 S. Johnson 3 McWilliams 6 | Holland-Corn 21 Nemcova 23 Lennox 24 Stinson 18 |
| Jun 13 Jun 15 Jun 17 Jun 22 Jun 24 Jun 26 | @Utah @Minnesota INDIANA CLEVELAND CHARLOTTE HOUSTON | W 88-80 L 72-66 L 79-54 W 77-64 W 69-68 L 70-58 | 5-3 5-4 5-5 6-5 7-5 7-6 | S. Johnson 19 Sales 23 McWilliams 11 McWilliams 22 Sales 22 McWilliams 14 Sales 14 | Sales 6 Dos Santos 11 McWilliams 6 McWilliams 11 Sales 10 S. Johnson 11 | S. Johnson 12 S. Johnson 3 S. Johnson 4 Five Players 3 Dos Santos 4 S. Johnson 6 | N. Williams 19 Lennox 25 Stinson 17 Darling 15 Reid/Travis/Stinson 13 Thompson 19 |
| Jun 28 Jun 30 | MIAMI @Miami | W 61-53 W 66-63 | 8-6 9-6 | S. Johnson 14 McWilliams 17 | McWilliams 8 McWilliams 9 | S. Johnson 4 A. Johnson 4 | Flores 9 Colleton 14 |
| Jul 1 Jul 6 Jul 8 Jul 9 Jul 12 Jul 14 Jul 19 Jul 21 Jul 21 Jul 23 | NEW YORK INDIANA SEATTLE @Detroit @Cleveland NEW YORK DETROIT @Washington UTAH | W 69-57 W 72-60 W 64-53 W 68-62 L 74-72 0T L 55-51 W 88-78 L 61-59 L 69-66 | 10-6 11-6 12-6 13-6 13-7 13-8 14-8 14-9 14-10 | S. Johnson 23 McWilliams 22 A. Johnson 18 A. Johnson 17 McWilliams 22 A. Johnson 22 Sales 20 S. Johnson 17 A. Johnson 18 McWilliams 18 | S. Johnson 11 S. Johnson 7 McWilliams 9 McWilliams 11 McWilliams 7 A. Johnson 10 McWilliams 10 S. Johnson 8 Dos Santos 11 | A. Johnson 3 S. Johnson 4 Powell 5 S. Johnson 5 Powell 5 S. Johnson 3 Sales 7 S. Johnson 5 S. Johnson 7 | Phillips 21 Wolters 16 Edwards 18 Palmer 19 Andrade 15 V. Johnson 15 das Neves 19 Holdsclaw 16 N. Williams 23 |
| Jul 25 Jul 27 Jul 30 | @Los Angeles @Sacramento @Portland | L 78-63 L 73-66 L 76-55 | 14-11 14-12 14-13 | Dos Santos 14 Sales 25 A. Johnson 20 | S. Johnson 7 S. Johnson 10 S. Johnson 8 | S. Johnson 6 S. Johnson 9 S. Johnson 4 | Leslie 17 Bolton-Holifield 24 Witherspoon 27 |
| Aug 1 Aug 4 Aug 6 | @Phoenix @New York DETROIT | L 84-77 L 70-57 W 92-63 | 14-14 14-15 15-15 | A. Johnson 24 A. Johnson 14 A, Johnson 25 | McGhee 7 McWilliams 14 Dos Santos 8 | S. Johnson 7 S. Johnson 9 S. Johnson 9 | Gillom 28 Phillips 18 Canty 10 |
| Aug 7 | WASHINGTON | W 65-57 | 16-15 | McWilliams 8 Sales 16 | S. Johnson 4 Dos Santos 7 | S. Johnson 4 | Bullett/Holdsclaw 14 |
| Aug 9 | @Miami | L 68-64 20T | 16-16 | McWilliams 23 | Sales 7 McWilliams 13 | S. Johnson 6 | Sam 24 |

| DATE | OPPONENT | SCORE | HIGH SCORER | HIG Reb |
|--------|------------|---------|----------------|------------|
| Aug 11 | CLEVELAND | W 62-55 | McWilliams 16 | McW |
| Aug 13 | @Cleveland | L 63-54 | A. Johnson 17 | S. Joh |
| Aug 15 | @Cleveland | L 72-43 | Sales 13 | McWi |

TEAM NOTES:

• The Miracle wins its first postseason game, 62-55, over the Cleveland Rockers in front of 6,265 fans at the TD Waterhouse Centre. • In just their second season in the WNBA, the Miracle clinches a playoff berth with a win over Detroit on August 6th. • Taj McWilliams is voted by the fanse a starter for the Eastern Conference in the 2000 WNBA All-Star Game. Shannon Johnson and Nykesha Sales are also named to the Eastern

Conference All-Star Team as reserves.

SUN HISTORY

BOUNDER Williams 10 ohnson 9 Villiams 8

ASSISTS S. Johnson 5 S. Johnson 7 Four Players Tied 2

OPPONENT HIGH SCORER Jones 18 Jones/Darling 15 Wauters 12



CONNECTICUT SUN 2000

2000 MIRACLE STARTING LINEUPS

| Jessie Hicks | Nykesha Sales | Taj McWilliams | Shannon Johnson | Elaine Powell | 0-1 |
|----------------------|---------------|-------------------|-----------------|------------------|-------|
| Taj McWilliams | Nykesha Sales | Cintia dos Santos | Shannon Johnson | Adrienne Johnson | 17-17 |
| *Includes postseason | | | | | |

GAMES MISSED TO INJURIES: (15)

Elaine Powell (torn left anterior cruciate ligament), 10 games, 7/21-8/9. Tiffany (Wait) McCain (bilateral foot pain), 5 games, 5/31-6/7

ORLANDO MIRACLE MISCELLANEOUS STATISTICS

| | RECORD | HOME | ROAD | OT |
|---------|--------|------|------|-----|
| Overall | 16-16 | 11-5 | 5-11 | 0-2 |
| EASTERN | 13-8 | 9-2 | 4-6 | 0-2 |
| WESTERN | 3-8 | 2-3 | 1-5 | 0-0 |

TEAM WINNING & LOSING STREAKS

| | OVERALL | HOME | ROAD |
|-------|------------------------------|---------------------------|------------------------------|
| | Loss - 1 | Win - 2 | Loss - 8 |
| Long: | Win - 6 | Win - 4 | Win - 2 |
| | Loss - 7 | Loss - 2 | Loss - 8 |
| Last: | Win - 8/7 vs WAS 65-57 | Win - 8/7 vs WAS 65-57 | Win - 7/9 @ DET 68-62 |
| | Loss - 8/9 @ MIA 68-64 (20T) | Loss - 7/23 vs UTAH 69-66 | Loss - 8/9 @ MIA 68-64 (20T) |

| | WON | LOST | OFFENSE | VS OPP | HOME ATTE | NDANCE |
|--------|-----|------|----------|------------|-----------|---------|
| May | 0 | 1 | 70+9-3 | .500+ 5-13 | 16 | Games |
| June | 9 | 5 | 70< 7-13 | .500< 11-3 | 117,810 | Total |
| July | 5 | 7 | DEFENSE | | 7,363 | Average |
| August | 2 | 3 | 70+ 5-12 | | 9,464 | High |
| | | | 70< 11-1 | | | |

| MARGINS | | 1 | 2 | 3 | 4 | 5 | 6 | 7 | 8 | 9 | 10 | 11 | 12 | 13 | 14 | 15 | 16 | 17 | 18 | 19 | 20 | 21 | 22 | 23 |
|----------------------|-----|------|----|----|--------|----|----|-----|----|-----|----|----|-------|----|----|----|-------|----|-----|----|----|----|----|-----|
| By: | | 1 | | 3 | | | 2 | 1 | 3 | | 1 | 1 | 2 | 1 | | | | | | | | | | |
| Lost By: | | | 2 | 1 | 3 | | 1 | 2 | | | | | 1 | 1 | 1 | 1 | | | | | | 1 | | |
| | | 24 | 25 | 26 | 27 | 28 | 29 | 30 | 31 | 32 | 33 | 34 | 35 | 36 | 37 | 38 | 39 | 40 | 41 | 42 | 43 | 44 | 45 | 46+ |
| Won By: | | | | | | | | | | | | | | | | | | | | | | | | |
| Lost By: | | 1 | 1 | | | 1 | | | | | | | | | | | | | | | | | | |
| | | | | | | | | | | | | | | | | | | | | | | | | |
| At Start Of: | | | | 0 | VERALI | | H | OME | | RO | AD | | FG | % | | OV | ERALL | | HOM | E | RO | AD | | |
| 2 nd Half | Ah | ead: | | | 12-4 | | 1 | 1-0 | | 1-4 | 1 | | -4 | 4% | | 1 | 7-12 | | 5-5 | | 2- | -7 | | |
| | Beh | ind: | | | 4-11 | | (|)-5 | | 4-6 | 5 | | 45-4 | 9% | | | 4-3 | | 3-0 | | 1- | 3 | | |
| | I | ied: | | | 0-1 | | (|)-0 | | 0-1 | 1 | | 50-54 | 4% | | 3 | 3-0 | | 1-0 | | 2- | 0 | | |
| | | | | | | | | | | | | | 55-5 | 9% | | (| 0-0 | | 2-0 | | 0 | -1 | | |
| | | | | | | | | | | | | | +6 | 0% | | (| 0-0 | | 0-0 | | 0- | 0 | | |

| PLAYER Cintia Dos Santos | MINUTES 40C Jun. 7 @ Cle | FIELD GOALS 8C JUL. 19 VS DET | FREE THROWS 5C JUN. 3 @ IND | OFFENSIVE 3C (3) Jul. 23 VS UTAH | REBOUNDS DEFENSIVE 9C JUN. 15 @ MIN | Total 11C (2) Jul. 23 VS Utah | ASSISTS 5C JUN. 7 @ Cle | STEALS 3C (2) JUL. 19 VS DET | TO 4C JUN. 15 @ Min | BLOCKED SHOTS 5C (2) JUL. 19 VS DET | P(17 JU VS |
|--------------------------------|-----------------------------------|---|---|---|---|---|----------------------------------|---------------------------------------|-------------------------------------|---|-----------------------------|
| ROMANA Hamzova | 10C AUG. 6 VS DET | 1C (2) AUG. 6 VS DET | 2C Jul. 6 Vs IND | 1C Jun. 17 Vs Ind | 1C (2) JUL. 1 VS N.Y. | 1C (5) AUG. 6 VS DET | 1C (5) AUG. 6 VS DET | 2C AUG. 6 VS DET | 2C JUN. 10 @ CHA | OC | 20 Al |
| JESSIE HICKS | 14 May 31 @ Was | 2 JUN. 22 VS CLE | 3T (2) JUN. 10 @ CHA | 2T (4) AUG. 6 VS DET | 5C AUG. 6 VS DET | 7C AUG. 6 VS DET | 2T JUN. 1 VS CHA | 1 (2) JUL. 27 @ SAC | 2 (4) AUG. 6 VS DET | 2T (2) JUL. 30 @ POR | 5 JU VS |
| ADRIENNE Johnson | 50C AUG. 9 @ MIA | 10C (2) AUG. 6 VS DET | 7C Jun. 28 Vs Mia | 3 (2) JUL. 27 @ SAC | 7C JUL. 14 VS N.Y. | 10C Jul. 14 VS N.Y. | 4C (2) JUL. 21 @ WAS | 3C (2) AUG. VS WAS | 5C JUL. 9 @ Det | 1 (3) JUL. 9 @ DET | 25 Al VS |
| SHANNON Johnson | 49C AUG. 9 @ MIA | 8 (2) JUN. 13 @ UTAH | 10C (2) JUN. 30 @ MIA | 6C JUL. 27 @ SAC | 8t Jun. 26 Vs hou | 11C (2) JUL. 1 VS N.Y. | 12C JUN. 13 @ UTAH | 5 Jun. 13 @ Utah | 8T AUG. 9 @ MIA | 1 (7) AUG. 6 VS DET | 23 JU V: |
| CARLA MCGHEE | 37C AUG. 9 @ MIA | 4C (2) Jul. 6 Vs IND | 4 Jul. 23 VS utah | 6C AUG. 9 @ MIA | 6C AUG. 1 @ PHO | 11C AUG. 9 @ MIA | 3C AUG. 1 @ PHO | 2C (4) AUG. 4 @ N.Y. | 3 (3) JUL. 12 @ CLE | 2T JUL. 25 @ L.A. | 90 JU VS |
| TAJ Mcwilliams | 47C AUG. 9 @ MIA | 11C AUG. 9 @ MIA | 10C (2) JUL. 12 @ CLE | 6T (2) AUG. 9 @ MIA | 10 (2) Jul. 19 VS Det | 14 AUG. 4 @ N.Y. | 6C JUN. 10 @ Cha | 5T May 31 @ Was | 5T (6) AUG. 4 @ N.Y. | 4T Jul. 19 VS Det | 23 Al @ |
| ELAINE Powell | 29 May 31 @ Was | 4C JUN. 1 VS CHA | 3 (4) JUL. 12 @ CLE | 3T Jun. 8 VS min | 4C (3) JUL.12 @ CLE | 7C JUN. 8 VS MIN | 5 (4) JUL.12 @ CLE | 2T (4) JUL. 12 @ CLE | 3T (3) JUN. 28 VS MIA | 1T Jun. 24 VS Cha | 9 JL @ |
| JANNON Roland | 20C Jun. 8 Vs min | 3C JUN. 3 @ IND | 2C JUN. 3 @ IND | 1C (7) AUG. 6 VS DET | 2C (3) AUG. 1 @ PHO | 3C JUN. 8 VS MIN | 2C JUN. 5 VS SAC | 2C (2) AUG. 6 VS DET | 4C JUN. 7 @ Cle | 0C | 90 JL @ |
| NYKESHA Sales | 42C JUL. 12 @ CLE | 9 (7) JUL. 27 @ SAC | 4 (3) JUL. 12 @ CLE | 4C AUG. 1 @ PHO | 8C JUN. 24 VS CHA | 10C Jun. 24 VS Cha | 7C Jul. 19 VS Det | 4 (2) JUL. 12 @ CLE | 6T JUL. 7 @ CLE | 2T AUG. 1 @ PHO | 25 JU @ |
| LACHARLOTTE Smith | 8C AUG. 6 VS DET | 2C AUG. 6 VS DET | 1C AUG. 6 VS DET | 1C AUG. 6 VS DET | 1C AUG. 6 VS DET | 2C AUG. 6 VS DET | 1C AUG. 6 VS DET | 1C (2) AUG. 6 VS DET | 1C (2) AUG. 6 VS DET | 0C | 50 Al VS |
| TIFFANY WAIT | 19C JUN. 10 @ CHA | 2C (5) AUG. 4 @ N.Y. | 5C JUN. 13 @ UTAH | 1C (2) Jul. 19 VS Det | 2C (2) AUG. 6 VS DET | 2C (2) AUG. 6 VS DET | 2C Jul. 23 VS utah | 1C (3) AUG. 6 VS DET | 2C JUN. 15 @ MIN | 1C Jul. 1 VS N.Y. | 8 JL VS |
| MIRACLE High games | 250 AUG. 9 @ MIA | 37 JUL. 19 VS DET | 27 JUN. 3 @ IND | 19 AUG. 19 @ MIA | 28 AUG. 6 VS DET | 41 AUG. 6 VS DET | 22 JUN. 10 @ Cha | 15 JUL. 12 @ CLE | 27 JUN. 7 @ CLE | 10 (2) JUL. 19 VS DET | 9 Al VS |
| MIRACLE Low games | 200 (29) AUG. 7 VS WAS | 18 (3) JUL. 30 @ POR | 3 Jun. 27 VS Det | 4 Jul. 19 VS Det | 12 JUL. 8 VS SEA | 18 JUL. 8 VS SEA | 9 (2) Jul. 14 VS N.Y. | 2 JUL. 30 @ POR | 7 June 3 @ Ind | 0 (2) Jul. 6 Vs IND | 51 JU VS |
| OPPONENTS High games | 250 AUG. 9 @ MIA | 38 MAY 31 @ WAS | 22 Jun. 15 @ Min | 20 JUN. 30 @ MIA | 28 (2) JUL. 25 @ L.A. | 43 JUN. 3 @ IND | 28 May 31 @ Was | 17 Jun. 17 @ Cle | 24 JUL.12 @ CLE | 8 JUL. 25 @ L.A. | 9) Mi @ |
| OPPONENTS Low games | 200 (29) AUG. 7 VS WAS | 20 Jul. 6 Vs IND | 4 (2) JUL. 9 @ DET | 5 JUL. 14 VS N.Y. | 15 (2) JUL. 8 VS SEA | 24 (2) JUL. 1 VS N.Y. | 6 JUN. 15 @ MIN | 2 JUNE 3 @ IND | 10 Jul. 1 VS N.Y. | 0 (3) JUL. 1 VS N.Y. | 53 JU VS |

 $\ensuremath{``C"}$ indicates a new career-high, $\ensuremath{``T"}$ a tied career-high.

Numbers in parentheses indicate the number of games in which a player or team has reached a given total (if more than once).




ConnecticutSun.com

ConnecticutSun.com

| \sim |
|-------------------------|
| |
| ~~ |
| |
| |
| $\overline{\mathbf{v}}$ |
| |
| \mathbf{O} |
| 20 |
| \sim |
| |



1999 TEAM PHOTO



1999 REGULAR SEASON STATISTICS

| (15-17; 4 [™] IN | EAST) | | | | | | | | | | | | | | |
|---------------------------|-------|----|-------|-----------|---------|---------|-----|-----|------|-----|-----|-----|-----|-----|-------|
| PLAYER TOTALS | 5 | | | | | | | | | | | | | | |
| PLAYER | G | GS | MIN | FGM-A | 3PM-A | FTM-A | OFF | DEF | TOT | AST | STL | BLK | TO | PF | PTS |
| S. Johnson | 32 | 32 | 1,147 | 151-338 | 40-110 | 105-153 | 44 | 106 | 150 | 141 | 54 | 12 | 121 | 79 | 447 |
| Sales | 32 | 32 | 1,039 | 153-397 | 36-109 | 95-118 | 44 | 91 | 135 | 91 | 69 | 8 | 69 | 97 | 437 |
| McWilliams | 32 | 32 | 1,042 | 153-319 | 20-45 | 94-141 | 81 | 158 | 239 | 51 | 57 | 38 | 80 | 96 | 420 |
| Sam | 32 | 32 | 1,088 | 134-345 | 41-125 | 55-80 | 39 | 107 | 146 | 77 | 41 | 9 | 64 | 112 | 364 |
| Congreaves | 32 | 32 | 812 | 75-150 | 15-41 | 44-53 | 40 | 61 | 101 | 34 | 24 | 7 | 49 | 84 | 209 |
| Phillips | 32 | 0 | 335 | 52-128 | 0-3 | 26-54 | 26 | 40 | 66 | 9 | 19 | 8 | 48 | 54 | 130 |
| A. Johnson | 29 | 0 | 224 | 25-62 | 1-8 | 6-9 | 12 | 16 | 28 | 14 | 5 | 2 | 14 | 21 | 57 |
| Powell | 18 | 0 | 256 | 17-33 | 1-9 | 12-22 | 9 | 14 | 23 | 32 | 9 | 4 | 19 | 22 | 47 |
| McGhee | 30 | 0 | 234 | 15-47 | 0-0 | 15-18 | 22 | 24 | 46 | 8 | 8 | 3 | 22 | 38 | 45 |
| Moore | 23 | 0 | 114 | 10-21 | 0-1 | 6-12 | 4 | 9 | 13 | 1 | 4 | 0 | 13 | 21 | 26 |
| Suber | 25 | 0 | 114 | 7-24 | 1-9 | 5-10 | 4 | 9 | 13 | 9 | 5 | 0 | 10 | 14 | 20 |
| Ford | 8 | 0 | 45 | 1-5 | 0-1 | 2-2 | 4 | 2 | 6 | 0 | 2 | 2 | 1 | 10 | 4 |
| MIRACLE | 32 | - | 6,450 | 793-1,869 | 155-461 | 465-672 | 329 | 637 | 966 | 467 | 297 | 93 | 521 | 648 | 2,206 |
| OPPONENTS | 32 | 0 | - | 812-1,892 | 161-438 | 431-608 | 340 | 664 | 1004 | 537 | 257 | 124 | 534 | 660 | 2,216 |

| | | | | | | | | | | | | | | | | - | - CAR | EER HI | GHS – | - | |
|------------------|-----|------|-------|-----|--------|------|-----|-------|------|-------|--------|-------|------|------|-----|--------|--------|---------|--------|------|-----|
| | | — SI | NGLE- | GAM | E HIGH | ls — | | | - | AVERA | GE PEF | R GAM | E — | | | (C=SE1 | i, T=1 | 'IED TH | IS SEA | SON) | |
| PLAYER | MIN | REB | AST | ST | TO | BLK | PTS | MIN | REB | AST | STL | TO | BLK | PTS | FG | FGA | FT | FTA | REB | AST | PTS |
| S. Johnson | 41 | 9 | 9 | 6 | 8 | 2 | 31 | 35.8 | 4.7 | 4.4 | 1.69 | 3.8 | 0.38 | 14.0 | 12C | 190 | 80 | 13C | 90 | 90 | 310 |
| Sales | 38 | 8 | 6 | 6 | 6 | 2 | 29 | 32.5 | 4.2 | 2.8 | 2.16 | 2.2 | 0.25 | 13.7 | 100 | 190 | 90 | 10C | 80 | 60 | 290 |
| McWilliams | 40 | 15 | 4 | 5 | 5 | 4 | 24 | 32.6 | 7.5 | 1.6 | 1.78 | 2.5 | 1.19 | 13.1 | 90 | 16C | 90 | 10C | 15C | 40 | 24C |
| Sam | 44 | 10 | 7 | 4 | 4 | 2 | 22 | 34.0 | 4.6 | 2.4 | 1.28 | 2.0 | 0.28 | 11.4 | 90 | 200 | 50 | 70 | 10C | 70 | 220 |
| Congreaves | 37 | 11 | 5 | 3 | 6 | 1 | 16 | 25.4 | 3.2 | 1.1 | 0.75 | 15 | 0.22 | 6.5 | 1 | 9T | 6 | 6 | 16 | 7 | 23 |
| Phillips | 17 | 7 | 3 | 3 | 5 | 1 | 8 | 10.5 | 2.1 | 0.3 | 0.59 | 15 | 0.25 | 4.1 | 40 | 10C | 4C | 5C | 70 | 30 | 80 |
| Powell | 35 | 5 | 6 | 2 | 3 | 1 | 9 | 14.2 | 1.3 | 1.8 | 0.50 | 1.1 | 0.22 | 2.6 | 20 | 50 | 50 | 70 | 50 | 60 | 90 |
| A. Johnson | 16 | 6 | 3 | 1 | 2 | 1 | 8 | 7.7 | 1.0 | 0.5 | 0.17 | 0.5 | 0.07 | 2.0 | 5 | 10 | 4 | 4 | 8 | 30 | 11 |
| McGhee | 16 | 7 | 1 | 1 | 6 | 2 | 5 | 7.8 | 1.5 | 0.3 | 0.27 | 0.7 | 0.10 | 1.5 | 20 | 50 | 50 | 6C | 70 | 10 | 5C |
| Moore | 13 | 4 | 1 | 2 | 2 | 0 | 5 | 5.0 | 0.6 | 0.0 | 0.17 | 0.6 | 0.0 | 1.1 | 4 | 9 | 4 | 4 | 7 | 3 | 10 |
| Suber | 17 | 2 | 1 | 1 | 2 | 0 | 4 | 4.6 | 0.5 | 0.4 | 0.2 | 0.4 | 0.0 | 0.8 | 5 | 14 | 5 | 8 | 8 | 9 | 14 |
| Ford | 13 | 4 | 0 | 1 | 1 | 1 | 2 | 5.6 | 0.8 | 0.0 | 0.25 | 0.1 | 0.25 | 0.5 | 8 | 11 | 4 | 7 | 5 | 4 | 19 |
| MIRACLE | 225 | 41 | 26 | 15 | 24 | 6 | 93 | 201.6 | 30.2 | 14.6 | 9.28 | 16.3 | 2.91 | 68.9 | 340 | 74C | 35C | 47C | 41C | 26C | 93C |
| OPPONENTS | 225 | 40 | 25 | 19 | 22 | 9 | 86 | 201.6 | 31.4 | 16.8 | 8.03 | 16.7 | 3.88 | 69.3 | 320 | 79C | 26C | 37C | 40C | 250 | 860 |

| SUN | 2013 MEDIA GUIDE 116 | |
|-----|------------------------|--|

1999 REGULAR SEASON RESULTS

| DATE | OPPONENT | SCORE | W-L |
|--|--|--|--|
| Jun 10 Jun 12 Jun 15 Jun 17 Jun 19 Jun 21 Jun 21 Jun 22 | HOUSTON @Utah LOS ANGELES @Detroit WASHINGTON PHOENIX @Cleveland | L 77-63 L 71-65 W 88-86 L 79-74 W 73-68 W 80-76 W 71-62 | 0-1 0-2 1-2 1-3 2-3 3-3 4-3 |
| Jun 28 | @Houston | W 68-66 | 5-3 |
| Jul 3 | CHARLOTTE | L 75-58 | 5-4 |
| Jul 7 | MINNESOTA | L 71-66 | 5-5 |
| Jul 9 | @Charlotte | W 66-61 | 6-5 |
| Jul 10 | UTAH | W 62-56 | 7-5 |
| Jul 12 | Detroit | L 76-67 | 7-6 |
| Jul 16 Jul 17 Jul 19 Jul 20 Jul 23 Jul 24 Jul 27 Jul 27 Jul 29 | CHARLOTTE SACRAMENTO @Washington @New York @Phoenix @Sacramento @Los Angeles NEW YORK | L 56-50 L76-70 W 77-52 L 61-56 L 73-67 W 73-64 L 81-60 L 73-65 0T | 7-7 7-8 8-8 8-9 8-10 9-10 9-11 9-12 |
| Aug 1 | @New York | L 74-61 | 9-13 |
| Aug 4 | CLEVELAND | W 70-62 | 10-13 |
| Aug 5 | @Washington | L 72-68 | 10-14 |
| Aug 7 | @Charlotte | L 64-60 | 10-15 |
| Aug 9 | NEW YORK | L 80-75 | 10-16 |
| Aug 12 | CLEVELAND | W 55-54 | 11-16 |
| Aug 14 | @Cleveland | W 73-61 | 12-16 |
| Aug 15 | WASHINGTON | W 81-54 | 13-16 |
| Aug 18 | DETROIT | W 93-81 | 14-16 |
| Aug 20 | @Minnesota | W 83-80 0T | 15-16 |
| Aug 21 | @Detroit | L 74-68 | 15-17 |

TEAM NOTES:

• The Miracle establishes a WNBA league record for fewest turnovers in a game with four against the Washington Mystics on August 15, 1999. • In the inaugural WNBA All-Star Game held in Madison Square Garden, three Miracle players, Shannon Johnson, Taj MCWilliams and Nykesha Sales are selected to represent the Eastern Conference.
 On June 10, 1999, the Miracle loses to the Houston Comets, 77-63, in their home opener. The first game in the history of the franchise draws a crowd of 15,422 people.

CONNECTICUT SUN 1999

| HIGH SCORING | HIGH Rebounds | HIGH Assists | OPPONENT SCORING |
|---|---|---|--|
| McWilliams 15 Sam 21 Sales 29 S. Johnson 22 S. Johnson 18 Sam/ Sales 20 Sam 22 | McWilliams 7 Sam 10 Congreaves 11 McWilliams 13 McWilliams 11 McWilliams 9 McWilliams 7 | S. Johnson 7 S. Johnson 7 S. Johnson 8 McWilliams/Sales 2 S. Johnson 7 S. Johnson 9 Sales 6 | Cooper 24 Palmer 22 Leslie 23 Brondello 23 Holdsclaw 23 Gillom 25 Melvin 16 |
| Sales 23 S. Johnson 17 Sam 15 Sales 16 | Sales 7 Sam 6 McWilliams 11 McGhee / Sam 7 S. Johnson 5 McWilliams 5 | Sales/S. Johnson 4 S. Johnson 4 S. Johnson 6 S. Johnson 4 C. | Cooper 21 Bullett 24 Edwards 22 Smith 12 |
| Sales 21 Congreaves 14 McWilliams 14 | S. Johnson 8 McWilliams 8 | S. Johnson 4 Sam/S. Johnson 5 | N.Williams 23 Brondello 22 |
| Sales 15 Sales 20 Sam 20 McWilliams 13 S. Johnson 22 S. Johnson 31 McWilliams 17 S. Johnson 25 | McWilliams 6 McWilliams 10 S. Johnson 7 Sam 6 McWilliams 10 McWilliams 7 McWilliams 12 | S. Johnson 3 S. Johnson 9 Sales/S. Johnson 4 Sam 3 S. Johnson 6 S. Johnson 5 Powell 4 S. Johnson 5 | Staley 23 Griffith 20 Holdsclaw 19 Robinson 15 Harrower 16 Griffith 18 Leslie 19 Hampton 21 Witherspoon 21 |
| Sales 21 McWilliams 16 McWilliams 24 S. Johnson 25 Sales 24 | Sales 8 McWilliams 9 McWilliams 10 McWilliams 6 McWilliams 6 | S. Johnson/ Congreaves 3 S. Johnson 5 Sam 7 Sales 5 Sales 5 Sales 5 | VJohnson 18 Brown/ Nemcova 12 McCray/ Holdsclaw 24 Stinson/Staley 12 Robinson 18 |
| Sales 16 Sales 17 Sam 19 McWilliams 21 S. Johnson 20 S. Johnson 22 | Sales 6 McWilliams 15 S. Johnson 6 McWilliams 9 McWilliams 13 McWilliams 8 Sam 7 | Sales 5 S. Johnson 8 Sales 6 Powell 6 Sales/Powell/S. Johnson 5 Powell 4 | Nemcova 16 Edwards 17 McCray 13 Azzi 19 Folkl 21 Azzi 27 |



CONNECTICUT SUN 1999

1999 MIRACLE STARTING LINEUPS

| Andrea Congreaves | Sheri Sam | Taj McWilliams | Nykesha Sales | Shannon Johnson | 15-17 |
|---|---------------------------|----------------|---------------|-----------------|-------|
| GAMES MISSED TO INJURIES: (Elaine Powell (stress fracture Tora Suber (flu), 3 games, 8/4 | right tibia), 13 games, 6 | /10-7/12 | | | |

ORLANDO MIRACLE MISCELLANEOUS STATISTICS

| | RECORD | HOME | ROAD | OT |
|---------|--------|------|------|-----|
| Overall | 15-17 | 8-8 | 7-9 | 1-1 |
| EASTERN | 9-11 | 5-5 | 4-6 | 0-1 |
| WESTERN | 6-6 | 3-3 | 3-3 | 1-0 |

TEAM WINNING & LOSING STREAKS

| | OVERALL | HOME | ROAD |
|-------|-------------------------|--------------------------|-----------------------------|
| | Loss - 1 | Win - 3 | Loss - 1 |
| Long: | Win - 5 | Win - 3 | Win - 4 |
| | Loss - 3 | Loss - 4 | Loss - 4 |
| Last: | Win - 8/20 @ MIN 83-80 | Win - 8/18 vs DET 93-81 | Win - 8/20 @ MIN 83-80 (OT) |
| | Loss - 8/21 @ DET 74-68 | Loss - 8/9 vs N.Y. 80-75 | Loss - 8/21 @ DET 74-68 |

| | WO | N | L | OST | | OFFE | NSE | | | VS O | PP | | | HOM | 1E A | TEND | ANCI | E | | | | | |
|----------------------|--------|----|----|--------|----|------|--------|----|------------|-------|------|------|----------|------|------|-------|-------|------|----|----|----|----|-----|
| June | | 5 | | 3 | | 70 | + 11-3 | 5 | .500+ 3-11 | | | | 16 Games | | | | | | | | | | |
| July | | 4 | | 9 | | 70 | < 4-14 | 4 | | .500< | 12-6 | | | 156, | 818 | | Tota | I | | | | | |
| August | | 6 | | 5 | | DEI | FENSI | E | | | | | | 9,80 |)1 | | Ave | rage | | | | | |
| | | | | | | 70+ | - 4-1 | 4 | | | | | | 15,4 | 22 | | High | 1 | | | | | |
| | | | | | | 70 | < 11-3 | 5 | | | | | | 0 | | | Sello | outs | | | | | |
| | | | | | | | | | | | | | | | | | | | | | | | |
| MARGINS | 1 | 2 | 3 | 4 | 5 | 6 | 1 | 8 | 9 | 10 | 11 | 12 | 13 | 14 | 15 | 16 | 17 | 18 | 19 | 20 | 21 | 22 | 23 |
| By: | 1 | 2 | 1 | 1 | 2 | 1 | | 1 | 2 | | | 2 | | | | | | | | | | | |
| Lost By: | | | | 2 | 4 | 5 | | 1 | 1 | | | | 1 | 1 | | | 1 | | | | 1 | | |
| | 24 | 25 | 26 | 27 | 28 | 29 | 30 | 31 | 32 | 33 | 34 | 35 | 36 | 37 | 38 | 39 | 40 | 41 | 42 | 43 | 44 | 45 | 46+ |
| Won By: | | 1 | | 1 | | | | | | | | | | | | | | | | | | | |
| Lost By: | | | | | | | | | | | | | | | | | | | | | | | |
| | | | | | | | | | | | | | | | | | | | | | | | |
| At Start Of: | | | 0 | VERALI | L | HC | ME | | R0/ | AD | | FG | % | | OV | ERALL | | HO | ME | RC | AD | | |
| 2 nd Half | Ahead: | | | 11-5 | | 5 | -3 | | 6- | 2 | | -4 | 4% | | 8 | 3-11 | | 5 | -4 | 3- | -7 | | |
| | Behind | : | | 2-12 | | 1 | -5 | | 1-7 | 7 | | 45-4 | 9% | | | 4-6 | | 2 | -4 | 2- | -2 | | |
| | Tied: | | | 2-0 | | 2 | -0 | | 0- | 0 | | 50-5 | 4% | | | 3-0 | | 1- | -0 | 2- | 0 | | |
| | | | | | | | | | | | | 55-5 | 9% | | (|)-0 | | 0 | -0 | 0- | -0 | | |
| | | | | | | | | | | | | +6 | 0% | | (|)-0 | | 0 | -0 | 0- | -0 | | |

| | | FIELD | FREE | |
|--------------------------------|-----------------------------------|---|--------------------------------------|--|
| PLAYER Andrea Congreaves | MINUTES 37 JUN. 28 @ HOU | GOALS 6 (2) AUG. 20 @ MIN | THROWS 5 (2) JUN. 21 VS PHO | OFFENSIVE 7T JUN. 15 VS L.A. |
| KISHA Ford | 13 Jun. 10 Vs hou | 1 Jun. 10 Vs hou | 2 Jul. 7 Vs min | 2 (2) JUN. 12 @ UTAH |
| ADRIENNE Johnson | 16 AUG. 15 VS WASH | 4 AUG. 15 VS WASH | 3 JUN. 22 @ CLEV | 3 Jul. 10 VS utah |
| SHANNON Johnson | 41C AUG. 20 @ MIN | 12C JUL. 24 @ SAC | 8C (2) AUG. 4 VS CLEV | 4C (2) AUG. 5 @ WASH |
| CARLA MCGHEE | 16C Jul. 10 VS Utah | 2C (3) JUL. 27 @ L.A. | 5C Jul. 10 VS utah | 3C Jul. 10 VS utah |
| TAJ McWilliams | 40C JUL. 29 VS N.Y. | 9C AUG. 5 @ WASH | 9C AUG. 18 VS DET | 6C (2) AUG. 12 VS CLEV |
| YOLANDA Moore | 13 Jul. 16 VS Cha | 2 (2) AUG. 18 VS DET | 2 (2) AUG. 4 VS CLEV | 1 (4) AUG. 18 VS DET |
| TARI Phillips | 17C (4) AUG. 7 @ CHA | 4C (3) AUG. 18 VS DET | 4C AUG. 21 @ Det | 3C (3) AUG. 12 VS CLEV |
| ELAINE Powell | 35C AUG. 20 @ MIN | 2C (6) AUG. 21 @ DET | 5C AUG. 18 VS DET | 3C AUG. 21 @ DET |
| NYKESHA Sales | 38C (2) JUN. 28 @ HOU | 10C JUN. 15 VS L.A. | 9C AUG. 18 VS DET | 3C (6) AUG. 12 VS CLEV |
| SHERI Sam | 44C JUL. 29 VS N.Y. | 9C JUN. 22 @ Clev | 5C AUG. 4 VS CLEV | 5C Jun. 12 @ Utah |
| TORA Suber | 17 Jun. 12 @ Utah | 2 JUL. 19 @ WASH | 2 JUL. 27 @ L.A. | 1 (4) AUG. 9 VS N.Y. |
| MIRACLE High games | 225 (2) AUG. 20 @ MIN | 34 AUG. 15 VS WASH | 35 AUG. 18 VS DET | 18 JUN. 12 @ UTAH |
| MIRACLE Low games | 200 (30) AUG. 21 @ DET | 20 (2) JUL. 20 @ N.Y. | 5 Jul. 16 Vs cha | 4 JUN. 17 @ Det |
| OPPONENTS High games | 225 (2) AUG. 20 @ MIN | 32 AUG. 20 @ MIN | 26 Jul. 23 @ Pho | 20 Jun. 19 VS Wash |
| OPPONENTS Low games | 200 (30) AUG. 21 @ DET | 16 Jul. 19 @ Wash | 4 AUG. 15 VS WASH | 3 AUG. 15 VS WASH |
| | | | | |

"C" indicates a new career-high, "T" a tied career-high. Numbers in parentheses indicate the number of games in which a player or team has reached a given total (if more than once).



ConnecticutSun.com

ConnecticutSun.com

| 5 |
|---|
| Ş |
| |
| S |
| 0 |
| R |
| |

| REBOUNDS DEFENSIVE | TOTAL | ASSISTS | STEALS | TO | BLOCKED Shots | POINT |
|-----------------------|---------|---------|---------|---------|------------------|---------|
| 5 | 11 | 5 | 3T (2) | 6C (2) | 1T (7) | 16 |
| JUL. 24 | Jun. 15 | JUN. 15 | AUG. 15 | JUL. 17 | AUG. 21 | AUG. 20 |
| @ SAC | VS L.A. | VS L.A. | VS WASH | VS SAC | @ Det | @ MIN |
| 2 | 4 | 0 | 1 (2) | 1 | 1 (2) | 2 (2) |
| Jun. 10 | Jun. 10 | | JUN. 15 | Jun. 19 | JUN. 21 | Jul. 7 |
| Vs hou | Vs hou | | VS L.A. | VS Wash | VS PHO | Vs min |
| 3 | 6 | 3C | 1T (5) | 2 | 1 (2) | 8 |
| Jul. 10 | Jul. 10 | AUG. 21 | AUG. 21 | AUG. 21 | JUL. 17 | AUG. 15 |
| VS UTAH | VS UTAH | @ Det | @ DET | @ DET | VS SAC | VS WASH |
| 8C | 9C (2) | 9C (2) | 6C | 8C | 2C | 31C |
| JUN. 21 | JUL. 24 | JUL. 17 | AUG. 1 | AUG. 14 | Jun. 12 | JUL. 24 |
| VS PHO | @ SAC | VS SAC | @ N.Y. | @ CLEV | @ Utah | @ SAC |
| 5C | 7C | 1C (8) | 1C (8) | 6C | 2C | 5C (2) |
| Jul. 7 | Jul. 7 | AUG. 18 | AUG. 15 | Jul. 7 | Jul. 9 | Jul. 10 |
| Vs min | Vs min | VS DET | VS WASH | Vs min | @ Cha | Vs utah |
| 11C | 15C | 4C (2) | 5C | 5C (5) | 4C (2) | 24C |
| Jun. 17 | AUG. 12 | AUG. 15 | Jul. 10 | AUG. 21 | AUG. 21 | AUG. 5 |
| @ Det | VS CLEV | VS WASH | VS utah | @ DET | @ DET | @ WASH |
| 4 | 4 | 1 | 2 | 2 (3) | OT | 5 |
| Jul. 19 | Jul. 19 | AUG. 18 | Jul. 16 | AUG. 5 | | JUN. 19 |
| @ Wash | @ Wash | VS DET | Vs cha | @ WASH | | VS WASH |
| 4C (3) | 7C | 3C | 3C (2) | 5C | 1C (8) | 8C (4) |
| AUG. 1 | AUG. 1 | JUL. 9 | JUL. 29 | Jul. 19 | AUG. 5 | AUG. 21 |
| @ N.Y. | @ N.Y. | VS CHA | VS N.Y. | @ Wash | @ WASH | @ Det |
| 3C | 5C(2) | 6C | 2C (2) | 3C | 1C (4) | 9C |
| AUG. 1 | AUG. 21 | AUG. 18 | AUG. 20 | AUG. 18 | AUG. 20 | AUG. 18 |
| @ N.Y. | @ Det | VS DET | @ MIN | VS DET | @ MIN | VS DET |
| 6C (2) | 8C | 6C (3) | 6C (2) | 6C | 2C | 29C |
| AUG. 9 | AUG. 1 | AUG. 20 | AUG. 18 | AUG. 1 | Jun. 21 | JUN. 15 |
| VS N.Y. | @ N.Y. | @ MIN | VS DET | @ N.Y. | Vs Pho | VS L.A. |
| 7C | 10C | 7C | 4C | 4C (2) | 2C | 22C |
| AUG. 20 | Jun. 12 | AUG. 5 | AUG. 15 | AUG. 20 | JUL. 24 | JUN. 22 |
| @ MIN | @ Utah | @ WASH | VS WASH | @ MIN | @ SAC | @ CLEV |
| 2 | 2 | 1 (9) | 1 (5) | 2 (2) | 0 | 4 |
| JUL. 27 | JUL. 27 | AUG. 15 | JUL. 20 | JUL. 27 | | Jul. 19 |
| @ L.A. | @ L.A. | VS WASH | @ N.Y. | @ L.A. | | @ Wash |
| 27 (2) | 41 (2) | 26 | 15 (2) | 24 | 6 (3) | 93 |
| JUL. 19 | AUG. 12 | AUG. 20 | AUG. 15 | Jul. 17 | JUN. 21 | AUG. 18 |
| @ WASH | VS CLEV | @ MIN | VS WASH | VS SAC | VS PHO | VS DET |
| 11 | 16 | 5 | 3 | 4 | 0 (3) | 50 |
| Jul. 16 | Jul. 16 | Jun. 17 | JUL. 12 | AUG. 15 | AUG. 12 | Jul. 16 |
| Vs cha | Vs cha | @ Det | VS DET | VS WASH | VS CLEV | Vs cha |
| 27 (3) | 40 (2) | 25 | 19 | 22 (2) | 9 | 86 |
| JUL. 29 | JUN. 21 | AUG. 1 | Jul. 17 | AUG. 18 | Jun. 10 | JUN. 15 |
| VS N.Y. | VS PHO | @ N.Y. | VS Sac | VS DET | Vs hou | VS L.A. |
| 15 (2) | 23 | 5 | 2 | 10 | 1 (6) | 52 |
| JUL. 20 | JUN. 28 | Jul. 19 | Aug. 18 | Jul. 12 | AUG. 5 | JUL. 19 |
| @ N.Y. | @ HOU | @ Wash | VS Det | VS Det | @ WASH | @ WASH |



RECORDS

| YEAR | -BY-YE | AR | | MONTH-BY-MONTH | ł |
|--------------|--------------|----------------|------------|-----------------------------------|--------|
| | REG. | SEASON | PLAYOFFS | 1999 (15-17) | |
| 1999 | 1 | 5-17 | | June | 5 |
| 2000 | | 6-16 | 1-2 | July | 4 |
| 2001 | | 3-19 | | August | 6 |
| 2002 | | 6-16 | | - | |
| 2003 | | 8-16 0.10 | 2-2 | 2000 (16-16, 1-2 Playoffs) | |
| 2004 2005 | | 8-16 6-8 | 5-3 5-3 | May | 0 |
| 2005 | - | 10-0 16-8 | 3-2 | June | 9 |
| 2000 | - | 8-16 | 1-2 | July | 5 |
| 2008 | | 1-13 | 1-2 | August | 3. |
| 2009 | - | 5-18 | | 2001 (13-19) | |
| 2011 | 2 | 1-13 | 0-2 Totals | June | 4 |
| 241-193 | 1 | 8-18 | | July | 5 |
| | | | | August | 4 |
| ПОМ | E-AWA) | , | | , again | |
| Πυμ | -AWAI | | | 2002 (16-16) | |
| | | REG. SEASON | PLAYOFFS | May | 1- |
| 1999 | Home | 8-8 | | June | 6 5 |
| | Road | 7-9 | | July August | 2 4 |
| 2000 | Home | 11-5 | 1-0 | August | 4 |
| | Road | 5-11 | 0-2 | 2003 (18-16, 2-2 Playoffs) | |
| 2001 | Home | 10-6 | | May | 1- |
| 2002 | Road | 3-13 10-6 | | June | 5 |
| 2002 | Home Road | 10-6 6-10 | | July | 7. |
| 2003 | Home | 10-7 | 1-1 | August | 7. |
| 2005 | Road | 8-9 | 1-1 | September | 0 |
| 2004 | Home | 10-7 | 4-0 | 2004 (10 10 F 7 Discutto) | |
| | Road | 8-9 | 1-3 | 2004 (18-16, 5-3 Playoffs) May | 1- |
| 2005 | Home | 14-3 | 3-1 | June | 8 |
| | Road | 12-5 | 2-2 | July | 4 |
| 2006 | Home | 14-3 | 2-1 | August | 0 |
| 2007 | Road | 12-5 | 1-1 | September | 7. |
| 2007 | Home | 8-9 10-7 | 1-0 0-2 | October | 3 |
| 2008 | Road Home | 10-7 13-4 | 0-2 1-1 | | |
| 2000 | Road | 8-9 | 0-1 | | |
| 2009 | Home | 12-5 | U I | | |
| | Road | 4-13 | | | |
| 2011 | Home | 15-2 | 0-1 | | |
| | Road | 6-11 | 0-1 | | |
| Totals | Home | 147-70 | 13-5 | | |
| | Road | 94-123 | 5-12 | | |
| | | | | | |

| 2005 (26-8, 5-3 Playoffs) May June July August September | 2-1 10-1 6-4 9-2 4-3 |
|--|---|
| 2006 (26-8, 3-2 Playoffs) May June July August | 2-1 9-4 10-1 8-4 |
| 2007 (18-16, 1-2 Playoffs) May June July August | 2-2 4-8 9-2 4-6 |
| 2008 (21-13, 1-2 Playoffs) May June July August September | 4-1 8-4 4-5 3-0 3-5 |
| 2009 (16-18) June July August September | 4-3 5-5 5-8 2-2 |
| 2011 (21-13, 0-2 Playoffs) June July August September | 5-3 6-3 7-6 3-3 |
| ALL TIME May June July August September October TOTAL | 16-11 84-59 73-68 64-53 19-18 3-2 259-211 |

5-3 4-9

6-5

0-1 9-5 5-7 3-5

4-8 5-8 4-3

1-0

6-6 5-7 4-3

1-1 5-6 7-4 7-5 0-2

1-2 8-5

4-7 0-0 7-3 3-2

| DAV | Maria | | | 71 | 5 .4 | C -1 | 6 | D |
|--------|-------|-------|-------|-------|-------------|-------------|----------|---------|
| DAY | Mon | Tue | Wed | Thu | Fri | Sat | Sun | Record |
| 1999 | 3-2 | 2-2 | 2-1 | 1-4 | 2-2 | 4-5 | 1-1 | 15-17 |
| 2000 | 2-1 | 1-3 | 2-4 | 3-3 | 2-3 | 5-1 | 2-3 | 17-18 |
| 2001 | 2-1 | 4-2 | 2-1 | 1-2 | 0-7 | 2-4 | 2-2 | 13-19 |
| 2002 | 0-2 | 4-1 | 2-3 | 2-3 | 2-1 | 2-5 | 4-1 | 16-16 |
| 2003 | 2-0 | 1-6 | 3-0 | 0-4 | 4-2 | 6-4 | 4-2 | 20-18 |
| 2004 | 1-1 | 2-2 | 4-3 | 2-2 | 6-5 | 2-4 | 6-2 | 23-19 |
| 2005 | 1-0 | 6-2 | 1-4 | 6-1 | 6-0 | 8-3 | 3-1 | 31-11 |
| 2006 | 1-0 | 6-0 | 2-0 | 5-1 | 4-3 | 6-3 | 5-3 | 29-10 |
| 2007 | 0-1 | 2-4 | 2-4 | 4-0 | 4-3 | 6-3 | 1-3 | 19-18 |
| 2008 | 1-1 | 3-4 | 0-1 | 2-3 | 6-2 | 4-1 | 6-3 | 22-15 |
| 2009 | 0-0 | 1-5 | 2-0 | 1-3 | 3-4 | 2-4 | 7-2 | 16-18 |
| 2011 | 0-0 | 5-2 | 1-1 | 1-4 | 4-4 | 2-2 | 8-2 | 21-15 |
| Totals | 13-9 | 40-38 | 24-23 | 29-32 | 49-38 | 52-40 | 55-27 | 259-211 |
| Pct | .591 | .512 | .511 | .475 | .563 | .565 | .671 | .551 |

*Includes postseason



ConnecticutSun.com


ConnecticutSun.com

Sun.com Co

RECORDS



Mohegan Sun Arena ConnecticutSun.com



CONNECTICUT SUN CAREER LEADERS

| GAMES | | | | |
|---|---|--------------------------|----------------------------------|------------------------------|
| CAREER | | | | |
| NYKESHA SALES | | 278 | | |
| ASJHA JONES | | 271 | | |
| TAJ MCWILLIAMS-FRANKLIN | | 243 | | |
| KATIE DOUGLAS | | 214 | | |
| LINDSAY WHALEN | | 197 | | |
| CONSECUTIVE GAMES PLAYED | | | | |
| NYKESHA SALES | | 248 (6/10/99 | -7/6/06) | |
| TAJ MCWILLIAMS-FRANKLIN | | 109 (6/10/99 | -6/29/02) | |
| TAJ MCWILLIAMS-FRANKLIN | | 108 (5/24/03 | -6/7/06) | |
| RENEE MONTGOMERY | | 102 (5/15/10- | PRESENT) | |
| TAN WHITE | | 98 (6/19/09 | - 9/11/11) | |
| BROOKE WYCKOFF | | 98 (6/1/01-8 | /25/03) | |
| TINA CHARLES | | 97 (5/15/10-9 | 9/9/12) | |
| KATIE DOUGLAS | | 70 (6/22/03- | 6/24/05) | |
| MINUTES | | | | |
| CAREER | | | | |
| NYKESHA SALES | | 8,762 | | |
| TAJ MCWILLIAMS-FRANKLIN | | 7,773 | | |
| ASJHA JONES | | 7,137 | | |
| KATIE DOUGLAS | | 6,366 | | |
| SHANNON JOHNSON | | 5,275 | | |
| LINDSAY WHALEN | | 5,801 | | |
| MINUTES PER GAME | | | | |
| PLAYER | GP | MINUTES | AVG. | |
| SHANNON JOHNSON | 155 | 5,275 | 34.0 | |
| SHERI SAM | 32 | 1,088 | 34.0 | |
| TINA CHARLES | 101 | 3,286 | 32.5 | |
| TAJ MCWILLIAMS-FRANKLIN | 243 | 7,773 | 32.0 | |
| NYKESHA SALES | 278 | 8,762 | 31.5 | |
| MOST COMPLETE GAMES, CARE | ER | | | |
| SHANNON JOHNSON | 15 | | | |
| | | | | |
| POINTS | | | | |
| CAREER | 7.055 | | | |
| CAREER NYKESHA SALES | 3,955 | | | |
| CAREER NYKESHA SALES ASJHA JONES | 3,336 | | | |
| CAREER NYKESHA SALES ASJHA JONES TAJ MCWILLIAMS-FRANKLIN | 3,336 3,019 | | | |
| CAREER NYKESHA SALES ASJHA JONES TAJ MCWILLIAMS-FRANKLIN KATIE DOUGLAS | 3,336 3,019 2,578 | | | |
| CAREER NYKESHA SALES ASJHA JONES TAJ MCWILLIAMS-FRANKLIN KATIE DOUGLAS LINDSAY WHALEN | 3,336 3,019 | | | |
| CAREER NYKESHA SALES ASJHA JONES TAJ MCWILLIAMS-FRANKLIN KATIE DOUGLAS LINDSAY WHALEN SCORING AVERAGE | 3,336 3,019 2,578 | | | |
| CAREER NYKESHA SALES ASJHA JONES TAJ MCWILLIAMS-FRANKLIN KATIE DOUGLAS LINDSAY WHALEN SCORING AVERAGE (MINIMUM 50 GAMES) | 3,336 3,019 2,578 2,290 | GP | POINTS | ΔVG |
| CAREER NYKESHA SALES ASJHA JONES TAJ MCWILLIAMS-FRANKLIN KATIE DOUGLAS LINDSAY WHALEN SCORING AVERAGE (MINIMUM 50 GAMES) PLAYER | 3,336 3,019 2,578 2,290 YRS. | GP 101 | POINTS 1772 | AVG. 170 |
| CAREER NYKESHA SALES ASJHA JONES TAJ MCWILLIAMS-FRANKLIN KATIE DOUGLAS LINDSAY WHALEN SCORING AVERAGE (MINIMUM 50 GAMES) PLAYER TINA CHARLES | 3,336 3,019 2,578 2,290 YRS. 3 | 101 | 1,722 | 17.0 |
| CAREER NYKESHA SALES ASJHA JONES TAJ MCWILLIAMS-FRANKLIN KATIE DOUGLAS LINDSAY WHALEN SCORING AVERAGE (MINIMUM 50 GAMES) PLAYER TINA CHARLES NYKESHA SALES | 3,336 3,019 2,578 2,290 YRS. 3 9 | 101 278 | 1,722 3,955 | 17.0 14.3 |
| CAREER NYKESHA SALES ASJHA JONES TAJ MCWILLIAMS-FRANKLIN KATIE DOUGLAS LINDSAY WHALEN SCORING AVERAGE (MINIMUM 50 GAMES) PLAYER TINA CHARLES NYKESHA SALES RENEE MONTGOMERY | 3,336 3,019 2,578 2,290 YRS. 3 9 3 | 101 278 102 | 1,722 3,955 1,344 | 17.0 14.3 13.2 |
| CAREER NYKESHA SALES ASJHA JONES TAJ MCWILLIAMS-FRANKLIN KATIE DOUGLAS LINDSAY WHALEN SCORING AVERAGE (MINIMUM 50 GAMES) PLAYER TINA CHARLES NYKESHA SALES RENEE MONTGOMERY SHANNON JOHNSON | 3,336 3,019 2,578 2,290 YRS. 3 9 3 5 | 101 278 102 155 | 1,722 3,955 1,344 2,049 | 17.0 14.3 13.2 13.2 |
| CAREER NYKESHA SALES ASJHA JONES TAJ MCWILLIAMS-FRANKLIN KATIE DOUGLAS LINDSAY WHALEN SCORING AVERAGE (MINIMUM 50 GAMES) PLAYER TINA CHARLES NYKESHA SALES RENEE MONTGOMERY | 3,336 3,019 2,578 2,290 YRS. 3 9 3 | 101 278 102 | 1,722 3,955 1,344 | 17.0 14.3 13.2 |

*MOST RECENT

GAMES

ConnecticutSun.com



CONSECUTIVE GAMES SCORING DOUBLE FIGURES

| 23 | TINA CHARLES | 8/13/11-6/19/12 |
|----|-------------------------|-----------------|
| 18 | ASJHA JONES | 6/16/09-8/9/09 |
| 17 | KATIE DOUGLAS | 6/20/06-7/30/06 |
| 15 | NYKESHA SALES | 8/7/02-6/24/03 |
| 15 | TAJ MCWILLIAMS-FRANKLIN | 8/1/00-6/27/01 |
| 14 | ASJHA JONES | 6/6/08-7/8/08 |
| 14 | SHANNON JOHNSON | 7/12/02-8/8/02 |
| 13 | ASJHA JONES | 7/20/07-5/24/08 |
| 13 | TINA CHARLES | 8/18/12-PRESENT |
| 13 | KATIE DOUGLAS | 6/29/07-8/4/07 |
| | | |

CONSECUTIVE GAMES SCORING 20+ POINTS (3 OR MORE TIMES)

| 3 | TINA CHARLES | 6/16/11-6/23/11 |
|---|-----------------|-----------------|
| 3 | NYKESHA SALES | 8/9/03-8/16/03 |
| 3 | SHANNON JOHNSON | 6/5/03-6/13/03 |
| 3 | NYKESHA SALES | 5/30/03-6/5/03 |
| 3 | SHANNON JOHNSON | 7/19/02-7/22/02 |

CONSECUTIVE GAMES SCORING

| 254 | ASJHA JONES | 7/9/04-PRESENT |
|-----|-------------------------|-----------------|
| 243 | TAJ MCWILLIAMS-FRANKLIN | 6/10/99-8/13/06 |
| 208 | NYKESHA SALES | 6/10/00-6/30/06 |
| 137 | KATIE DOUGLAS | 8/16/03-8/19/07 |
| 102 | RENEE MONTGOMERY | 5/15/10-PRESENT |
| 101 | TINA CHARLES | 5/15/10-PRESENT |
| 101 | KARA LAWSON | 5/15/10-PRESENT |
| 89 | SHANNON JOHNSON | 6/23/01-8/25/03 |

MOST GAMES SCORING IN DOUBLE FIGURES

| 209 |
|-----|
| 174 |
| 173 |
| 130 |
| 118 |
| |

MADE FIELD GOALS

| CAREER | |
|-------------------------|-------|
| NYKESHA SALES | 1,481 |
| ASJHA JONES | 1,398 |
| TAJ MCWILLIAMS-FRANKLIN | 1,169 |
| KATIE DOUGLAS | 893 |
| LINDSAY WHALEN | 744 |

FIELD GOAL ATTEMPTS

| CAREER | |
|-------------------------|-------|
| NYKESHA SALES | 3,539 |
| ASJHA JONES | 3,063 |
| TAJ MCWILLIAMS-FRANKLIN | 2,408 |
| KATIE DOUGLAS | 2,117 |
| LINDSAY WHALEN | 1,666 |





CONNECTICUT SUN CAREER LEADERS

CONNECTICUT SUN CAREER LEADERS

| FIELD GOAL PERCENTAGE | | | | | |
|-------------------------------|-------------|------|--|--|--|
| (MINIMUM 50 MADE FIELD GOALS) | | | | | |
| CAREER | | | | | |
| PLAYER | FGM-A | FG% | | | |
| CLARISSE MACHANGUANA | 61-114 | .535 | | | |
| MISTIE MIMS | 99-187 | .529 | | | |
| MARGO DYDEK | 462-1,032 | .503 | | | |
| ANDREA CONGREAVES | 75-150 | .500 | | | |
| TAJ MCWILLIAMS-FRANKLIN | 1.169-2.408 | .485 | | | |

| OALS | |
|------|---------------------------------|
| | |
| 352 | |
| 319 | |
| 175 | |
| 174 | |
| 148 | |
| 148 | |
| 111 | |
| | 319 175 174 148 148 |

| THREE-POINT FIELD GOAL ATTEMPTS | | |
|---------------------------------|-----|--|
| CAREER | | |
| NYKESHA SALES | 990 | |
| KATIE DOUGLAS | 896 | |
| RENEE MONTGOMERY | 477 | |
| SHANNON JOHNSON | 454 | |
| KARA LAWSON | 428 | |
| LINDSAY WHALEN | 414 | |

| THRE E-POINT FIELD GOAL PERCENTAGE (MINIMUM 20 MADE FIELD GOALS) CAREER | | | | |
|---|---------|------|--|--|
| PLAYER | 3FGM-A | 3FG% | | |
| EVANTHIA MALTSI | 32-77 | .416 | | |
| KARA LAWSON | 175-428 | .409 | | |
| JAMIE CAREY | 84-207 | .406 | | |
| ANETE JEKABSONE-ZOGOTA | 66-176 | .375 | | |

| HROWS | |
|--------------------------------------|--|
| | |
| l 691 | |
| 641 | |
| FRANKLIN 636 | |
| ON 585 | |
| 507 | |
| 473 | |
| 641 FRANKLIN 636 ON 585 507 | |

| CAREER | | |
|-------------------------|-----|--|
| TAJ MCWILLIAMS-FRANKLIN | 887 | |
| LINDSAY WHALEN | 846 | |
| NYKESHA SALES | 821 | |
| SHANNON JOHNSON | 793 | |
| ASJHA JONES | 658 | |
| KATIE DOUGLAS | 599 | |

| FREE THROW PERCEN | NTAGE | | |
|---------------------|------------|------|--|
| (MINIMUM 50 FREE TH | ROWS MADE) | | |
| CAREER | | | |
| PLAYER | FTM-A | FT% | |
| KARA LAWSON | 199-218 | .912 | |
| ALLISON HIGHTOWER | 54-63 | .857 | |
| RENEE MONTGOMERY | 314-373 | .842 | |
| DANIELLE MCCRAY | 64-76 | .842 | |
| ERIN PHILLIPS | 105-125 | .840 | |
| TAN WHITE | 151-183 | .825 | |
| LINDSAY WHALEN | 691-846 | .817 | |
| AMBER HOLT | 121-322 | .806 | |
| | | | |

| REBOUNDS | |
|-------------------------|-------|
| CAREER | |
| TAJ MCWILLIAMS-FRANKLIN | 1,814 |
| ASJHA JONES | 1,447 |
| NYKESHA SALES | 1,157 |
| TINA CHARLES | 1,117 |
| KATIE DOUGLAS | 833 |
| LINDSAY WHALEN | 832 |

| REBOUND AVERAGE (MINIMUM 50 G | AMES) | |
|---------------------------------|-------|--|
| TINA CHARLES | 11.1 | |
| TAJ MCWILLIAMS-FRANKLIN | 7.5 | |
| MARGO DYDEK | 6.3 | |
| ASJHA JONES | 5.3 | |
| SANDRINE GRUDA | 4.7 | |
| WENDY PALMER-DANIEL | 4.7 | |
| MOST GAMES IN CAREER, 10+ REBOU | NDS | |
| TINA CHARLES | 65 | |
| TAJ MCWILLIAMS-FRANKLIN | 59 | |
| ASJHA JONES | 25 | |
| MARGO DYDEK | 16 | |
| NYKESHA SALES | 7 | |
| OFFENSIVE REBOUNDS | | |
| CAREER | | |
| TAJ MCWILLIAMS-FRANKLIN | 649 | |
| ASJHA JONES | 506 | |
| TINA CHARLES | 378 | |
| NYKESHA SALES | 330 | |
| KATIE DOUGLAS | 255 | |
| DEFENSIVE REBOUNDS | | |

| TAJ MCWILLIAMS-FRANKLIN | 1.165 |
|-------------------------|-------|
| ASJHA JONES | 941 |
| NYKESHA SALES | 877 |
| TINA CHARLES | 739 |
| LINDSAY WHALEN | 659 |
| KATIE DOUGLAS | 518 |

| CAREER | |
|-------------------------|-----|
| LINDSAY WHALEN | 964 |
| SHANNON JOHNSON | 737 |
| NYKESHA SALES | 683 |
| KATIE DOUGLAS | 536 |
| ASJHA JONES | 506 |
| TAJ MCWILLIAMS-FRANKLIN | 444 |

| ASSIST AVERAGE | | |
|--------------------|-----|--|
| (MINIMUM 50 GAMES) | | |
| LINDSAY WHALEN | 4.9 | |
| SHANNON JOHNSON | 4.8 | |
| RENEE MONTGOMERY | 3.9 | |
| KARA LAWSON | 3.5 | |
| KATIE DOUGLAS | 2.5 | |
| ΝΥΚΕΣΗΔ ΣΔΙΕΣ | 25 | |



*MOST RECENT

*MOST RECENT

ConnecticutSun.com

ConnecticutSun.com



| CAREERNYKESHA SALES798ASJHA JONES709TAJ MCWILLIAMS-FRANKLIN651LINDSAY WHALEN477SHANNON JOHNSON383DISCULALIFICATIONSCAREERTAJ MCWILLIAMS-FRANKLIN8ASJHA JONES8NYKESHA SALES7BROOKE WYCKOFF4CINTIA DOS SANTOS4SHERI SAM4STEALS7CAREER1LINTA DOS SANTOS4SHERI SAM350KATIE DOUGLAS342LINDSAY WHALEN276SHANNON JOHNSON241 | PERSONAL FOULS | | |
|---|-------------------------|-----|--|
| NYKESHA SALES 798 ASJHA JONES 709 TAJ MCWILLIAMS-FRANKLIN 651 LINDSAY WHALEN 477 SHANNON JOHNSON 383 DISCULALLIFICATIONS CAREER TAJ MCWILLIAMS-FRANKLIN 8 ASJHA JONES 8 NYKESHA SALES 7 BROKE WYCKOFF 4 CINTA DOS SANTOS 4 SHEAI SAM 4 STEALS CAREER NYKESHA SALES 490 TAJ MCWILLIAMS-FRANKLIN 350 KATIE DOUGLAS 342 LINDSAY WHALEN 276 SHANNON JOHNSON 241 TURNOVERS CAREER TAJ MCWILLIAMS-FRANKLIN 529 NYKESHA SALES 578 ASJHA JONES 547 SHANNON JOHNSON 482 LINDSAY WHALEN 529 NYKESHA SALES 578 ASJHA JONES 547 SHANNON JOHNSON 482 LINDSAY WHALEN 458 BLOCKED SHOTS CAREER TAJ MCWILLIAMS-FRANKLIN 529 NYKESHA SALES 578 ASJHA JONES 547 SHANNON JOHNSON 482 LINDSAY WHALEN 458 BLOCKED SHOTS CAREER TAJ MCWILLIAMS-FRANKLIN 267 MARGO DYDEK 219 TINA CHARLES 164 ASJHA JONES 147 SANDRINE GRUDA 88 CINTIA DOS SANTOS 81 | | | |
| ASJHA JONES 709 TAJ MCWILLIAMS-FRANKLIN 651 LINDSAY WHALEN 477 SHANNON JOHNSON 383 DISCUALIFICATIONS CAREER 7 TAJ MCWILLIAMS-FRANKLIN 8 ASJHA JONES 8 NYKESHA SALES 7 BROOKE WYCKOFF 4 CINTIA DOS SANTOS 4 SHERI SAM 4 STEALS 4 CAREER 7 NYKESHA SALES 490 TAJ MCWILLIAMS-FRANKLIN 350 KATIE DOUGLAS 342 LINDSAY WHALEN 276 SHANNON JOHNSON 241 TURNOVERS 78 CAREER 7 TAJ MCWILLIAMS-FRANKLIN 529 NYKESHA SALES 578 ASJHA JONES 547 SHANNON JOHNSON 482 LINDSAY WHALEN 58 ELOCKED SHOTS 6 CAREER 7 TAJ MCWILLIAMS-FRANKLIN 529 NYKESHA SALES 578 ASJHA JONES 547 SHANNON JOHNSON 482 LINDSAY WHALEN 58 ELOCKED SHOTS 78 ASJHA JONES 547 SHANNON JOHNSON 482 LINDSAY WHALEN 58 ELOCKED SHOTS 78 ASJHA JONES 147 SANDRIJES 164 ASJHA JONES 147 SANDRIJES 147 SANDRIJES 147 SANDRIJES 147 SANDRIJES 147 SANDRIJE GRUDA 88 CINTIA DOS SANTOS 81 | | 798 | |
| LINDSAY WHALEN 477 SHANNON JOHNSON 383 DISCUALIFICATIONS CARER TAJ MCWILLIAMS-FRANKLIN 8 ASJHA JONES 8 NYKESHA SALES 7 BROKE WYCKOFF 4 CINTIA DOS SANTOS 4 SHERI SAM 4 STEALS CARER NYKESHA SALES 490 TAJ MCWILLIAMS-FRANKLIN 350 KATIE DOUGLAS 342 LINDSAY WHALEN 276 SHANNON JOHNSON 241 TURNOVERS CARER TAJ MCWILLIAMS-FRANKLIN 529 NYKESHA SALES 578 ASJHA JONES 547 SHANNON JOHNSON 482 LINDSAY WHALEN 578 SHANNON JOHNSON 482 LINDSAY WHALEN 458 BLOCKED SHOTS CARER TAJ MCWILLIAMS-FRANKLIN 267 MARGO DYDEK 219 TINA CHARLES 164 ASJHA JONES 147 SANDRINE GRUDA 88 CINTIA DOS SANTOS 81 | | | |
| SHANNON JOHNSON383DISCULALIFICATIONSCAREERITAJ MCWILLIAMS-FRANKLIN8ASJHA JONES8NYKESHA SALES7BROOKE WYCKOFF4CINTIA DOS SANTOS4SHERI SAM4STEALSCAREERNYKESHA SALES490TAJ MCWILLIAMS-FRANKLIN350KATIE DOUGLAS342LINDSAY WHALEN276SHANNON JOHNSON241TURNOVERSCAREER7TAJ MCWILLIAMS-FRANKLIN529NYKESHA SALES578ASJHA JONES547SHANNON JOHNSON482LINDSAY WHALEN548BLOCKED SHOTSCAREERTAJ MCWILLIAMS-FRANKLIN267MARGO DYDEK219TINA CHARLES164ASJHA JONES147SANDRINE GRUDA88CINTIA DOS SANTOS81 | | | |
| DISCUJALIFICATIONS CAREER TAJ MCWILLIAMS-FRANKLIN ASJHA JONES ASJHA JONES NYKESHA SALES 7 BROOKE WYCKOFF 4 CINTIA DOS SANTOS 4 STEALS CAREER NYKESHA SALES YAM STEALS CAREER NYKESHA SALES YAM STEALS CAREER NYKESHA SALES YAMWILLIAMS-FRANKLIN 350 KATIE DOUGLAS 342 LINDSAY WHALEN 276 SHANNON JOHNSON 241 TURNOVERS CAREER TAJ MCWILLIAMS-FRANKLIN 529 NYKESHA SALES 578 ASJHA JONES 547 SHANNON JOHNSON 482 LINDSAY WHALEN 543 BLOCKED SHOTS CAREER TAJ MCWILLIAMS-FRANKLIN 267 MARGO DYDEK 219 TINA CHARLES 164 ASJHA JONES 147 SANDRINE GRUDA 88 <td>LINDSAY WHALEN</td> <td>477</td> <td></td> | LINDSAY WHALEN | 477 | |
| CAREERTAJ MCWILLIAMS-FRANKLIN8ASJHA JONES8NYKESHA SALES7BROOKE WYCKOFF4CINTIA DOS SANTOS4SHERI SAM4STEALSCAREERNYKESHA SALES490TAJ MCWILLIAMS-FRANKLIN350KATTE DUGLAS342LINDSAY WHALEN276SHANNON JOHNSON241TURNOVERSCAREER788TAJ MCWILLIAMS-FRANKLIN529NYKESHA SALES578ASJHA JONES547SHANNON JOHNSON482LINDSAY WHALEN558BLOCKED SHOTSCAREER141TAJ MCWILLIAMS-FRANKLIN267MARGO DYDEK219TINA CHARLES164ASJHA JONES147SANDRINE GRUDA88CINTIA DOS SANTOS81 | SHANNON JOHNSON | 383 | |
| CAREERTAJ MCWILLIAMS-FRANKLIN8ASJHA JONES8NYKESHA SALES7BROOKE WYCKOFF4CINTIA DOS SANTOS4SHERI SAM4STEALSCAREERNYKESHA SALES490TAJ MCWILLIAMS-FRANKLIN350KATTE DUGLAS342LINDSAY WHALEN276SHANNON JOHNSON241TURNOVERSCAREER788TAJ MCWILLIAMS-FRANKLIN529NYKESHA SALES578ASJHA JONES547SHANNON JOHNSON482LINDSAY WHALEN558BLOCKED SHOTSCAREER141TAJ MCWILLIAMS-FRANKLIN267MARGO DYDEK219TINA CHARLES164ASJHA JONES147SANDRINE GRUDA88CINTIA DOS SANTOS81 | | | |
| TAJ MCWILLIAMS-FRANKLIN8ASJHA JONES8NYKESHA SALES7BROOKE WYCKOFF4CINITIA DOS SANTOS4SHERI SAM4STEALSCAREERNYKESHA SALES490TAJ MCWILLIAMS-FRANKLIN500KATIE DOUGLAS342LINDSAY WHALEN276SHANNON JOHNSON241TURNOVERSCAREERTAJ MCWILLIAMS-FRANKLIN529NYKESHA SALES578ASJHA JONES578ASJHA JONES578ASJHA JONES578ASJHA JONES578ASJHA JONES578ASJHA JONESASJHA JONES578ASJHA JONES578ASJHA JONES578ASJHA JONES578ASJHA JONESAJ MCWILLIAMS-FRANKLIN267MARGO DYDEKCAREERTIA CHARLES147SANDRINE GRUDA <tr <td="">88CINTA CH</tr> | DISQUALIFICATIONS | | |
| | | | |
| ASJHA JONES 8 NYKESHA SALES 7 BROOKE WYCKOFF 4 CINTIA DOS SANTOS 4 SHERI SAM 4 STEALS CAREER NYKESHA SALES 490 TAJ MCWILLIAMS-FRANKLIN 350 KATIE DOUGLAS 342 LINDSAY WHALEN 276 SHANNON JOHNSON 241 TURNOVERS CAREER TAJ MCWILLIAMS-FRANKLIN 529 NYKESHA SALES 578 ASJHA JONES 147 SANDRINE GRUDA 88 CINTIA DOS SANTOS 81 | CAREER | | |
| NYKESHA SALES 7 BROOKE WYCKOFF 4 CINTIA DOS SANTOS 4 SHERI SAM 4 SHERI SAM 4 STEALS CAREER NYKESHA SALES 490 TAJ MCWILLIAMS-FRANKLIN 350 KATIE DOUGLAS 342 LINDSAY WHALEN 276 SHANNON JOHNSON 241 TURNOVERS CAREER TAJ MCWILLIAMS-FRANKLIN 529 NYKESHA SALES 578 ASJHA JONES 547 SHANNON JOHNSON 482 LINDSAY WHALEN 529 NYKESHA SALES 578 ASJHA JONES 547 SHANNON JOHNSON 482 LINDSAY WHALEN 458 BLOCKED SHOTS CAREER TAJ MCWILLIAMS-FRANKLIN 267 MARGO DYDEK 219 TINA CHARLES 164 ASJHA JONES 147 SANDRINE GRUDA 88 CINTIA DOS SANTOS 81 | TAJ MCWILLIAMS-FRANKLIN | 8 | |
| BROOKE WYCKOFF 4 CINTIA DOS SANTOS 4 SHERI SAM 4 STEALS CAREER NYKESHA SALES 490 TAJ MCWILLIAMS-FRANKLIN 350 KATIE DOUGLAS 342 LINDSAY WHALEN 276 SHANNON JOHNSON 241 TURNOVERS CAREER TAJ MCWILLIAMS-FRANKLIN 529 NYKESHA SALES 578 ASJHA JONES 547 SHANNON JOHNSON 482 LINDSAY WHALEN 458 BLOCKED SHOTS CAREER TAJ MCWILLIAMS-FRANKLIN 267 MARGO DYDEK 219 TINA CHARLES 164 ASJHA JONES 147 SANDRINE GRUDA 88 CINTIA DOS SANTOS 81 | ASJHA JONES | 8 | |
| CINTIA DOS SANTOS 4 SHERI SAM 4 STEALS CAREER NYKESHA SALES 490 TAJ MCWILLIAMS-FRANKLIN 350 KATIE DOUGLAS 342 LINDSAY WHALEN 276 SHANNON JOHNSON 241 TURNOVERS CAREER TAJ MCWILLIAMS-FRANKLIN 529 NYKESHA SALES 578 ASJHA JONES 547 SHANNON JOHNSON 482 LINDSAY WHALEN 458 BLOCKED SHOTS CAREER TAJ MCWILLIAMS-FRANKLIN 267 MARGO DYDEK 219 TINA CHARLES 164 ASJHA JONES 147 SANDRINE GRUDA 88 CINTIA DOS SANTOS 81 | NYKESHA SALES | 7 | |
| SHERI SAM4STEALSCAREERNYKESHA SALES490TAJ MCWILLIAMS-FRANKLIN350342LINDSAY WHALEN276SHANNON JOHNSON241TURNOVERSCAREERTAJ MCWILLIAMS-FRANKLIN529NYKESHA SALES578ASJHA JONES547SHANNON JOHNSON482LINDSAY WHALEN458BLOCKED SHOTSCAREERTAJ MCWILLIAMS-FRANKLIN267MARGO DYDEK219TINA CHARLES164AJJHA JONES147SANDRINE GRUDA88CINTIA DOS SANTOS81 | | 4 | |
| STEALS CAREER NYKESHA SALES 490 TAJ MCWILLIAMS-FRANKLIN 350 KATIE DOUGLAS 342 LINDSAY WHALEN 276 SHANNON JOHNSON 241 TURNOVERS CAREER 778 TAJ MCWILLIAMS-FRANKLIN 529 NYKESHA SALES 578 ASJHA JONES 547 SHANNON JOHNSON 482 LINDSAY WHALEN 458 BLOCKED SHOTS CAREER TAJ MCWILLIAMS-FRANKLIN 267 MARGO DYDEK 219 TINA CHARLES 164 ASJHA JONES 147 SANDRINE GRUDA 88 CINTIA DOS SANTOS 81 | | | |
| CAREERNYKESHA SALES490TAJ MCWILLIAMS-FRANKLIN350KATIE DOUGLAS342LINDSAY WHALEN276SHANNON JOHNSON241TURNOVERSCAREERTAJ MCWILLIAMS-FRANKLIN529NYKESHA SALES578ASJHA JONES547SHANNON JOHNSON482LINDSAY WHALEN58BLOCKED SHOTSCAREER71TAJ MCWILLIAMS-FRANKLIN267MARGO DYDEK219TINA CHARLES164ASJHA JONES147SANDRINE GRUDA88CINTIA DOS SANTOS81 | SHERI SAM | 4 | |
| CAREERNYKESHA SALES490TAJ MCWILLIAMS-FRANKLIN350KATIE DOUGLAS342LINDSAY WHALEN276SHANNON JOHNSON241TURNOVERSCAREERTAJ MCWILLIAMS-FRANKLIN529NYKESHA SALES578ASJHA JONES547SHANNON JOHNSON482LINDSAY WHALEN58BLOCKED SHOTSCAREER71TAJ MCWILLIAMS-FRANKLIN267MARGO DYDEK219TINA CHARLES164ASJHA JONES147SANDRINE GRUDA88CINTIA DOS SANTOS81 | | | |
| NYRESHA SALES 490 TAJ MCWILLIAMS-FRANKLIN 350 KATIE DOUGLAS 342 LINDSAY WHALEN 276 SHANNON JOHNSON 241 TURNOVERS CAREER TAJ MCWILLIAMS-FRANKLIN 529 NYKESHA SALES 578 ASJHA JONES 547 SHANNON JOHNSON 482 LINDSAY WHALEN 458 BLOCKED SHOTS CAREER TAJ MCWILLIAMS-FRANKLIN 267 MARGO DYDEK 219 TINA CHARLES 164 ASJHA JONES 147 SANDRINE GRUDA 88 CINTIA DOS SANTOS 81 | | | |
| TAJ MCWILLIAMS-FRANKLIN350KATIE DOUGLAS342LINDSAY WHALEN276SHANNON JOHNSON241TURNOVERSCAREERTAJ MCWILLIAMS-FRANKLIN529NYKESHA SALES578ASJHA JONES547SHANNON JOHNSON482LINDSAY WHALEN458BLOCKED SHOTSCAREER141TAJ MCWILLIAMS-FRANKLIN267MARGO OYDEK219TINA CHARLES164ASJHA JONES147SANDRINE GRUDA88CINTIA DOS SANTOS81 | | 100 | |
| KATIE DOUGLAS342LINDSAY WHALEN276SHANNON JOHNSON241TURNOVERSCAREERTAJ MCWILLIAMS-FRANKLIN529NYKESHA SALES578ASJHA JONES547SHANNON JOHNSON482LINDSAY WHALEN458BLOCKED SHOTSCAREERTAJ MCWILLIAMS-FRANKLIN267MARGO DYDEK219TINA CHARLES164ASJHA JONES147SANDRINE GRUDA88CINTIA DOS SANTOS81 | | | |
| LINDSAY WHALEN 275 SHANNON JOHNSON 241 TURNOVERS CAREER TAJ MCWILLIAMS-FRANKLIN 529 NYKESHA SALES 578 ASJHA JONES 547 SHANNON JOHNSON 482 LINDSAY WHALEN 458 BLOCKED SHOTS CAREER TAJ MCWILLIAMS-FRANKLIN 267 MARGO DYDEK 219 TINA CHARLES 164 ASJHA JONES 147 SANDRINE GRUDA 88 CINTIA DOS SANTOS 81 | | | |
| SHANNON JOHNSON241TURNOVERSCAREERTAJ MCWILLIAMS-FRANKLIN529NYKESHA SALES578ASJHA JONES547SHANNON JOHNSON482LINDSAY WHALEN458BLOCKED SHOTSCAREERTAJ MCWILLIAMS-FRANKLIN267MARGO DYDEK219TINA CHARLES164ASJHA JONES147SANDRINE GRUDA88CINTIA DOS SANTOS81 | | | |
| TURNOVERS CAREER TAJ MCWILLIAMS-FRANKLIN 529 NYKESHA SALES 578 ASJHA JONES 547 SHANNON JOHNSON 482 LINDSAY WHALEN 458 BLOCKED SHOTS CAREER 7 TAJ MCWILLIAMS-FRANKLIN 267 MARGO DYDEK 219 TINA CHARLES 164 ASJHA JONES 147 SANDRINE GRUDA 88 CINTIA DOS SANTOS 81 | | | |
| CAREERTAJ MCWILLIAMS-FRANKLIN529NYKESHA SALES578ASJHA JONES547SHANNON JOHNSON482LINDSAY WHALEN458BLOCKED SHOTSCAREERTAJ MCWILLIAMS-FRANKLIN267MARGO DYDEK219TINA CHARLES164ASJHA JONES147SANDRINE GRUDA88CINTIA DOS SANTOS81 | SHANNON JOHNSON | 241 | |
| TAJ MCWILLIAMS-FRANKLIN 529 NYKESHA SALES 578 ASJHA JONES 547 SHANNON JOHNSON 482 LINDSAY WHALEN 458 BLOCKED SHOTS CAREER TAJ MCWILLIAMS-FRANKLIN 267 MARGO DYDEK 219 TINA CHARLES 164 ASJHA JONES 147 SANDRINE GRUDA 88 CINTIA DOS SANTOS 81 | TURNOVERS | | |
| NYKESHA SALES 578 ASJHA JONES 547 SHANNON JOHNSON 482 LINDSAY WHALEN 458 BLOCKED SHOTS CAREER TAJ MCWILLIAMS-FRANKLIN 267 MARGO DYDEK 219 TINA CHARLES 164 ASJHA JONES 147 SANDRINE GRUDA 88 CINTIA DOS SANTOS 81 | CAREER | | |
| ASJHA JONES 547 SHANNON JOHNSON 482 LINDSAY WHALEN 458 BLOCKED SHOTS CAREER TAJ MCWILLIAMS-FRANKLIN 267 MARGO DYDEK 219 TINA CHARLES 164 ASJHA JONES 147 SANDRINE GRUDA 88 CINTIA DOS SANTOS 81 | TAJ MCWILLIAMS-FRANKLIN | | |
| SHANNON JOHNSON 482 LINDSAY WHALEN 458 BLOCKED SHOTS CAREER TAJ MCWILLIAMS-FRANKLIN 267 MARGO DYDEK 219 TINA CHARLES 164 ASJHA JONES 147 SANDRINE GRUDA 88 CINTIA DOS SANTOS 81 | NYKESHA SALES | | |
| LINDSAY WHALEN 458 BLOCKED SHOTS CAREER TAJ MCWILLIAMS-FRANKLIN 267 MARGO DYDEK 219 TINA CHARLES 164 ASJHA JONES 147 SANDRINE GRUDA 88 CINTIA DOS SANTOS 81 | | | |
| BLOCKED SHOTSCARERTAJ MCWILLIAMS-FRANKLIN267MARGO DYDEK219TINA CHARLES164ASJHA JONES147SANDRINE GRUDA88CINTIA DOS SANTOS81 | | | |
| CAREERTAJ MCWILLIAMS-FRANKLIN267MARGO DYDEK219TINA CHARLES164ASJHA JONES147SANDRINE GRUDA88CINTIA DOS SANTOS81 | LINDSAY WHALEN | 458 | |
| CAREERTAJ MCWILLIAMS-FRANKLIN267MARGO DYDEK219TINA CHARLES164ASJHA JONES147SANDRINE GRUDA88CINTIA DOS SANTOS81 | BLOCKED SHOTS | | |
| TAJ MCWILLIAMS-FRANKLIN 267 MARGO DYDEK 219 TINA CHARLES 164 ASJHA JONES 147 SANDRINE GRUDA 88 CINTIA DOS SANTOS 81 | | | |
| MARGO DYDEK219TINA CHARLES164ASJHA JONES147SANDRINE GRUDA88CINTIA DOS SANTOS81 | | 267 | |
| TINA CHARLES164ASJHA JONES147SANDRINE GRUDA88CINTIA DOS SANTOS81 | | | |
| SANDRINE GRUDA 88 CINTIA DOS SANTOS 81 | | | |
| SANDRINE GRUDA 88 CINTIA DOS SANTOS 81 | | | |
| CINTIA DOS SANTOS 81 | | | |
| NYKESHA SALES 81 | CINTIA DOS SANTOS | 81 | |
| | NYKESHA SALES | 81 | |



TWO PLAYERS, SAME GAME

CONNECTICUT SUN INDIVIDUAL HIGHS

| 30-POINT CLUB | | | | | |
|---------------|-------|------------------|---------|---------------------|--|
| GAME | TOTAL | PLAYER | DATE | OPPONENT | |
| | 35 | SHANNON JOHNSON | 6/8/02 | VS. CLEVELAND (30T) | |
| | 33 | RENEE MONTGOMERY | 6/23/11 | @ CHICAGO (20T) | |
| | 33 | RENEE MONTGOMERY | 8/3/10 | @ MINNESOTA (OT) | |
| | 33 | LINDSAY WHALEN | 7/13/08 | @ WASHINGTON | |
| | 33 | LINDSAY WHALEN | 7/24/07 | VS. DETROIT | |
| | 32 | NYKESHA SALES | 8/15/07 | @ INDIANA | |
| | 31 | TINA CHARLES | 6/19/11 | VS. CHICAGO | |
| | 31 | ASJHA JONES | 5/31/07 | @ CHICAGO (OT) | |
| | 31 | NYKESHA SALES | 8/12/03 | VS. NEW YORK | |
| | 31 | SHANNON JOHNSON | 5/30/03 | @ HOUSTON | |
| | 31 | SHANNON JOHNSON | 7/24/99 | @ SACRAMENTO | |
| | 30 | KARA LAWSON | 9/12/12 | @ PHOENIX | |
| | 30 | TINA CHARLES | 6/3/12 | VS. WASHINGTON | |
| | 30 | ASJHA JONES | 6/27/08 | VS. ATLANTA (OT) | |
| | 30 | KATIE DOUGLAS | 6/22/07 | @ INDIANA | |

DOUBLE-DOUBLES

| CAREER | TOTAL | PLAYER | |
|--------|-------|-------------------------|------|
| | 63 | TINA CHARLES | |
| | 50 | TAJ MCWILLIAMS-FRANKLIN | |
| | 22 | ASJHA JONES | |
| | 9 | MARGO DYDEK | |
| | 8 | SHANNON JOHNSON | |
| | 7 | NYKESHA SALES | |
| | 7 | LINDSAY WHALEN | |
| SEASON | TOTAL | PLAYER | YEAR |
| | 23 | TINA CHARLES | 2011 |
| | 22 | TINA CHARLES | 2010 |
| | 18 | TINA CHARLES | 2012 |
| | 12 | TAJ MCWILLIAMS-FRANKLIN | 2006 |
| | 8 | TAJ MCWILLIAMS-FRANKLIN | 2005 |
| | 8 | TAJ MCWILLIAMS-FRANKLIN | 2001 |
| | 8 | TAJ MCWILLIAMS-FRANKLIN | 1999 |
| | 7 | ASJHA JONES | 2011 |
| | | | |

THREE PLAYERS, SAME GAME

| DATE | PLAYERS | TOTALS | OPPONENT |
|--------|--------------|------------------------|-------------|
| 7/7/12 | TINA CHARLES | 19 POINTS; 15 REBOUNDS | @ MINNESOTA |
| | KARA LAWSON | 22 POINTS; 10 REBOUNDS | |
| | ASJHA JONES | 16 POINTS; 11 REBOUNDS | |

| DATE | PLAYERS | TOTALS | OPPONENT |
|--------------|------------------------------|------------------------|------------------|
| 8/30/12 | TINA CHARLES | 20 POINTS; 10 REBOUNDS | @ SAN ANTONIO |
| | KELSEY GRIFFIN | 13 POINTS; 10 REBOUNDS | |
| 7/13/12 | TINA CHARLES | 25 POINTS; 13 REBOUNDS | @ CHICAGO (OT) |
| | MISTIE MIMS | 19 POINTS; 10 REBOUNDS | |
| 7/6/12 | TINA CHARLES | 24 POINTS; 10 REBOUNDS | @ TULSA |
| | ASJHA JONES | 14 POINTS; 10 REBOUNDS | |
| 7/1/12 | TINA CHARLES | 13 POINTS; 14 REBOUNDS | VS. SEATTLE (OT) |
| | ASJHA JONES | 15 POINTS; 11 REBOUNDS | |
| 6/29/12 | ASJHA JONES | 20 POINTS; 11 REBOUNDS | @ WASHINGTON |
| | TINA CHARLES | 13 POINTS, 10 REBOUNDS | |
| 6/8/12 | TINA CHARLES | 12 POINTS; 14 REBOUNDS | @ INDIANA |
| | ASJHA JONES | 12 POINTS; 12 REBOUNDS | |
| 9/11/11 | TINA CHARLES | 18 POINTS; 11 REBOUNDS | VS. NEW YORK |
| | ASJHA JONES | 17 POINTS; 11 REBOUNDS | |
| 9/4/11 | TINA CHARLES | 24 POINTS; 15 REBOUNDS | @ WASHINGTON |
| | ASJHA JONES | 16 POINTS; 10 REBOUNDS | |
| 8/18/11 | TINA CHARLES | 29 POINTS; 14 REBOUNDS | @ NEW YORK (OT) |
| | ASJHA JONES | 10 POINTS; 11 REBOUNDS | |
| 6/27/09 | ASJHA JONES | 24 POINTS; 12 REBOUNDS | VS. ATLANTA |
| | KERRI GARDIN | 10 POINTS; 10 REBOUNDS | |
| 6/27/08 | ASJHA JONES | 30 POINTS; 10 REBOUNDS | VS. ATLANTA (OT) |
| | LINDSAY WHALEN | 20 POINTS; 10 REBOUNDS | |
| 6/17/07 | ASJHA JONES | 22 POINTS; 12 REBOUNDS | VS. CHICAGO |
| | LINDSAY WHALEN | 12 POINTS; 10 REBOUNDS | |
| 7/8/06 | ASJHA JONES | 18 POINTS; 11 REBOUNDS | VS. PHOENIX** |
| | TAJ MCWILLIAMS-FRANKLIN | 21 POINTS; 12 REBOUNDS | |
| 6/25/04 | NYKESHA SALES | 22 POINTS; 10 REBOUNDS | VS. DETROIT |
| | TAJ MCWILLIAMS-FRANKLIN | 12 POINTS; 10 REBOUNDS | |
| 7/12/01 | NYKESHA SALES | 18 POINTS; 10 REBOUNDS | @ CHARLOTTE |
| | TAJ MCWILLIAMS-FRANKLIN | 11 POINTS; 10 REBOUNDS | |
| **NOTE: DOUE | RLE-DOUBLES WERE RECORDED II | N ONE HALF | |
| | | | |

| GAME | TOTAL | PLAYER | DATE | OPPONENT |
|----------|-------|--------------------|---------|---------------------|
| | 35 | SHANNON JOHNSON | 6/8/02 | VS. CLEVELAND (30T) |
| | 33 | RENEE MONTGOMERY | 6/23/11 | @ CHICAGO (20T) |
| | 33 | RENEE MONTGOMERY | 8/3/10 | @ MINNESOTA (OT) |
| | 33 | LINDSAY WHALEN | 7/13/08 | @ WASHINGTON |
| | 33 | LINDSAY WHALEN | 7/24/07 | VS. DETROIT |
| HALF | 25 | NYKESHA SALES | 6/23/02 | VS. NEW YORK |
| QUARTER | 16 | NYKESHA SALES | 8/15/07 | @ INDIANA |
| | 16 | NYKESHA SALES | 6/23/06 | @ CHICAGO |
| OVERTIME | 15 | SHANNON JOHNSON | 6/8/02 | VS. CLEVELAND (30T |
| SEASON | 600 | TINA CHARLES 2011 | | |
| | 594 | TINA CHARLES 2012 | | |
| | 577 | KATIE DOUGLAS 2007 | | |
| | 560 | ASJHA JONES 2008 | | |
| | 548 | NYKESHA SALES2003 | | |

| 18.0 | TINA CHARLES | 2012 |
|------|--------------|------|
| 17.6 | TINA CHARLES | 2011 |
| 17.0 | ASJHA JONES | 2008 |

POINTS

| 17.0 | KATIE DOUGLAS 2007 |
|------|--------------------|
| 16.7 | ASJHA JONES 2009 |
| | |

| GAME | TOTAL | PLAYER | DATE | OPPONENT |
|---|---|---|---|---|
| | 13 | TINA CHARLES | 6/3/12 | VS. WASHINGTON |
| | 13 | ASJHA JONES | 8/7/11 | @ PHOENIX (OT) |
| | 13 | TINA CHARLES | 6/19/11 | VS. CHICAGO |
| | 13 | RENEE MONTGOMERY | 8/3/10 | @ MINNESOTA (0 |
| | 13 | TINA CHARLES | 6/18/10 | @ LOS ANGELES |
| | 13 | ASJHA JONES | 7/22/09 | VS. SACRAMENTO |
| | 13 | ASJHA JONES | 6/27/08 | VS. ATLANTA (OT |
| | 13 | NYKESHA SALES | 8/15/07 | @ INDIANA |
| | 13 | LINDSAY WHALEN | 7/24/07 | VS. DETROIT |
| HALF | 10 | ASJHA JONES | 7/22/09 | VS. SACRAMENTO |
| QUARTER | 6 | TINA CHARLES | 6/17/12 | @ ATLANTA* |
| OVERTIME | 5 | SHANNON JOHNSON | 6/8/02 | VS. CLEVELAND (|
| SEASON | 254 | TINA CHARLES | 2011 | |
| | 250 | TINA CHARLES | 2012 | |
| | 223 | ASJHA JONES | 2008 | |
| | 210 | NYKESHA SALES | 2004 | |
| | 207 | KATIE DOUGLAS | 2007 | |
| | 206 | TINA CHARLES | 2006 | |
| | 201 | NYKESHA SALES | 2005 | |
| FIELD GOA | L ATTEMPTS | 5 | | |
| | | | | |
| GAME | TOTAL | PLAYER | DATE | OPPONENT |
| GAME | 29 | RENEE MONTGOMERY | 8/3/10 | @ MINNESOTA ((|
| GAME | 29 26 | RENEE MONTGOMERY TINA CHARLES | 8/3/10 6/13/12 | @ MINNESOTA (VS. LOS ANGELES |
| GAME | 29 26 24 | RENEE MONTGOMERY TINA CHARLES ASJHA JONES | 8/3/10 6/13/12 8/19/11 | @ MINNESOTA ((VS. LOS ANGELES @ ATLANTA (OT) |
| GAME | 29 26 24 24 | RENEE MONTGOMERY TINA CHARLES ASJHA JONES TINA CHARLES | 8/3/10 6/13/12 8/19/11 8/7/11 | @ MINNESOTA ((VS. LOS ANGELES @ ATLANTA (OT) @ PHOENIX (OT) |
| GAME | 29 26 24 24 23 | RENEE MONTGOMERY TINA CHARLES ASJHA JONES TINA CHARLES TAJ MCWILLIAMS-FRANKLIN | 8/3/10 6/13/12 8/19/11 8/7/11 8/9/00 | @ MINNESOTA ((VS. LOS ANGELES @ ATLANTA (OT) @ PHOENIX (OT) @ MIAMI (20T) |
| | 29 26 24 24 23 22 | RENEE MONTGOMERY TINA CHARLES ASJHA JONES TINA CHARLES TAJ MCWILLIAMS-FRANKLIN TINA CHARLES | 8/3/10 6/13/12 8/19/11 8/7/11 8/9/00 7/13/12 | @ MINNESOTA (I VS. LOS ANGELES @ ATLANTA (OT) @ PHOENIX (OT) @ MIAMI (20T) @ CHICAGO (OT) |
| HALF | 29 26 24 24 23 22 18 | RENEE MONTGOMERY TINA CHARLES ASJHA JONES TINA CHARLES TAJ MCWILLIAMS-FRANKLIN TINA CHARLES TINA CHARLES | 8/3/10 6/13/12 8/19/11 8/7/11 8/9/00 7/13/12 6/13/12 | MINNESOTA (I) VS. LOS ANGELES ATLANTA (OT) PHOENIX (OT) MIAMI (20T) CHICAGO (OT) VS. LOS ANGELES |
| HALF QUARTER | 29 26 24 24 23 22 18 11 | RENEE MONTGOMERY TINA CHARLES ASJHA JONES TINA CHARLES TAJ MCWILLIAMS-FRANKLIN TINA CHARLES TINA CHARLES TINA CHARLES | 8/3/10 6/13/12 8/19/11 8/7/11 8/9/00 7/13/12 6/13/12 8/21/11 | MINNESOTA (I VS. LOS ANGELES ATLANTA (OT) PHOENIX (OT) MIAMI (2OT) CHICAGO (OT) VS. LOS ANGELES VS. ATLANTA |
| HALF QUARTER OVERTIME | 29 26 24 24 23 22 18 11 7 | RENEE MONTGOMERY TINA CHARLES ASJHA JONES TINA CHARLES TAJ MCWILLIAMS-FRANKLIN TINA CHARLES TINA CHARLES TINA CHARLES SHANNON JOHNSON | 8/3/10 6/13/12 8/19/11 8/7/11 8/9/00 7/13/12 6/13/12 | MINNESOTA (I) VS. LOS ANGELES ATLANTA (OT) PHOENIX (OT) MIAMI (20T) CHICAGO (OT) VS. LOS ANGELES |
| HALF QUARTER | 29 26 24 24 23 22 18 11 7 543 | RENEE MONTGOMERY TINA CHARLES ASJHA JONES TINA CHARLES TAJ MCWILLIAMS-FRANKLIN TINA CHARLES TINA CHARLES TINA CHARLES SHANNON JOHNSON TINA CHARLES 2011 | 8/3/10 6/13/12 8/19/11 8/7/11 8/9/00 7/13/12 6/13/12 8/21/11 | MINNESOTA (I VS. LOS ANGELES ATLANTA (OT) PHOENIX (OT) MIAMI (2OT) CHICAGO (OT) VS. LOS ANGELES VS. ATLANTA |
| HALF QUARTER OVERTIME | 29 26 24 23 22 18 11 7 543 501 | RENEE MONTGOMERY TINA CHARLES ASJHA JONES TINA CHARLES TAJ MCWILLIAMS-FRANKLIN TINA CHARLES TINA CHARLES SHANNON JOHNSON TINA CHARLES 2011 TINA CHARLES 2012 | 8/3/10 6/13/12 8/19/11 8/7/11 8/9/00 7/13/12 6/13/12 8/21/11 | MINNESOTA (I VS. LOS ANGELES ATLANTA (OT) PHOENIX (OT) MIAMI (2OT) CHICAGO (OT) VS. LOS ANGELES VS. ATLANTA |
| HALF QUARTER OVERTIME | 29 26 24 23 22 18 11 7 543 501 486 | RENEE MONTGOMERY TINA CHARLES ASJHA JONES TINA CHARLES TAJ MCWILLIAMS-FRANKLIN TINA CHARLES TINA CHARLES SHANNON JOHNSON TINA CHARLES 2011 TINA CHARLES 2012 NYKESHA SALES2004 | 8/3/10 6/13/12 8/19/11 8/7/11 8/9/00 7/13/12 6/13/12 8/21/11 | MINNESOTA (I VS. LOS ANGELES ATLANTA (OT) PHOENIX (OT) MIAMI (2OT) CHICAGO (OT) VS. LOS ANGELES VS. ATLANTA |
| HALF QUARTER OVERTIME | 29 26 24 23 22 18 11 7 543 501 486 484 | RENEE MONTGOMERY TINA CHARLES ASJHA JONES TINA CHARLES TAJ MCWILLIAMS-FRANKLIN TINA CHARLES TINA CHARLES SHANNON JOHNSON TINA CHARLES 2011 TINA CHARLES 2012 NYKESHA SALES2004 KATIE DOUGLAS 2007 | 8/3/10 6/13/12 8/19/11 8/7/11 8/9/00 7/13/12 6/13/12 8/21/11 | @ MINNESOTA (VS. LOS ANGELE: @ ATLANTA (OT) @ PHOENIX (OT) @ MIAMI (2OT) @ CHICAGO (OT) VS. LOS ANGELE: VS. ATLANTA |
| HALF QUARTER OVERTIME | 29 26 24 23 22 18 11 7 543 501 486 | RENEE MONTGOMERY TINA CHARLES ASJHA JONES TINA CHARLES TAJ MCWILLIAMS-FRANKLIN TINA CHARLES TINA CHARLES SHANNON JOHNSON TINA CHARLES 2011 TINA CHARLES 2012 NYKESHA SALES2004 | 8/3/10 6/13/12 8/19/11 8/7/11 8/9/00 7/13/12 6/13/12 8/21/11 | MINNESOTA (I VS. LOS ANGELES ATLANTA (OT) PHOENIX (OT) MIAMI (2OT) CHICAGO (OT) VS. LOS ANGELES VS. ATLANTA |
| HALF QUARTER OVERTIME SEASON | 29 26 24 23 22 18 11 7 543 501 486 484 | RENEE MONTGOMERY TINA CHARLES ASJHA JONES TINA CHARLES TAJ MCWILLIAMS-FRANKLIN TINA CHARLES TINA CHARLES SHANNON JOHNSON TINA CHARLES 2011 TINA CHARLES 2012 NYKESHA SALES2004 KATIE DOUGLAS 2007 NYKESHA SALES2005 | 8/3/10 6/13/12 8/19/11 8/7/11 8/9/00 7/13/12 6/13/12 8/21/11 | MINNESOTA (I VS. LOS ANGELES ATLANTA (OT) PHOENIX (OT) MIAMI (2OT) CHICAGO (OT) VS. LOS ANGELES VS. ATLANTA |
| HALF QUARTER OVERTIME SEASON FIELD GOA | 29 26 24 23 22 18 11 7 543 501 486 484 482 | RENEE MONTGOMERY TINA CHARLES ASJHA JONES TINA CHARLES TAJ MCWILLIAMS-FRANKLIN TINA CHARLES TINA CHARLES TINA CHARLES SHANNON JOHNSON TINA CHARLES 2011 TINA CHARLES 2012 NYKESHA SALES2004 KATIE DOUGLAS 2007 NYKESHA SALES2005 | 8/3/10 6/13/12 8/19/11 8/7/11 8/9/00 7/13/12 6/13/12 8/21/11 | @ MINNESOTA ((VS. LOS ANGELES @ ATLANTA (OT) @ PHOENIX (OT) @ MIAMI (2OT) @ CHICAGO (OT) VS. LOS ANGELES VS. ATLANTA |
| HALF QUARTER OVERTIME SEASON FIELD GOA | 29 26 24 23 22 18 11 7 543 501 486 484 484 482 L PERCENT/ | RENEE MONTGOMERY TINA CHARLES ASJHA JONES TINA CHARLES TAJ MCWILLIAMS-FRANKLIN TINA CHARLES TINA CHARLES TINA CHARLES SHANNON JOHNSON TINA CHARLES 2011 TINA CHARLES 2011 TINA CHARLES 2011 TINA CHARLES 2012 NYKESHA SALES2004 KATIE DOUGLAS 2007 NYKESHA SALES2005 | 8/3/10 6/13/12 8/19/11 8/7/11 8/9/00 7/13/12 6/13/12 8/21/11 | @ MINNESOTA ((VS. LOS ANGELES @ ATLANTA (OT) @ PHOENIX (OT) @ MIAMI (2OT) @ CHICAGO (OT) VS. LOS ANGELES VS. ATLANTA |
| HALF QUARTER OVERTIME SEASON FIELD GOA GAME (MININ | 29 26 24 24 23 22 18 11 7 543 501 486 484 482 L DERCENT 7 UM 8 FIELD G LINDSAY W | RENEE MONTGOMERY TINA CHARLES ASJHA JONES TINA CHARLES TAJ MCWILLIAMS-FRANKLIN TINA CHARLES TINA CHARLES TINA CHARLES SHANNON JOHNSON TINA CHARLES 2011 TINA CHARLES 2011 TINA CHARLES 2011 TINA CHARLES 2012 NYKESHA SALES2004 KATIE DOUGLAS 2007 NYKESHA SALES2005 | 8/3/10 6/13/12 8/19/11 8/7/11 8/9/00 7/13/12 6/13/12 8/21/11 | @ MINNESOTA (C VS. LOS ANGELES @ ATLANTA (OT) @ PHOENIX (OT) @ MIAMI (2OT) @ CHICAGO (OT) VS. LOS ANGELES VS. ATLANTA VS. INDIANA |

| .889 (8-9) | SANDRINE GRUDA | 6/29/10 | @ TULSA |
|--------------|------------------------------|-----------|----------------|
| .889 (8-9) | LINDSAY WHALEN | 7/7/05 | @ NEW YORK |
| .889 (8-9) | LINDSAY WHALEN | 9/10/04 | @ NEW YORK |
| .889 (8-9) | ELAINE POWELL | 6/23/01 | VS. WASHINGTON |
| | | | |
| MOST FIELD G | DAL ATTEMPTS, ALL MADE (MINI | MUM 4) | |
| 1.000 (7-7) | TAJ MCWILLIAMS-FRANKLIN | 7/21/00 | @ WASHINGTON |
| 1.000 (6-6) | MISTIE MIMS | 6/8/12 | @ INDIANA |
| 1.000 (5-5) | MISTIE MIMS | 6/29/12 | @ WASHINGTON |
| 1.000 (5-5) | DANIELLE MCCRAY | 6/4/11 | VS. WASHINGTON |
| 1.000 (4-4) | MISTIE MIMS | 6/21/12 | @ INDIANA* |
| | | | |
| MOST FIELD G | DAL ATTEMPTS, NONE MADE (MI | NIMUM 8) | |
| 000 (0 0) | ELAINE DOWELL | C /70 /01 | |

| .000 (0-9) | ELAINE POWELL | 6/30/01 | @ NEW YORK |
|------------|------------------|---------|--------------------|
| .000 (0-8) | TAN WHITE | 8/14/09 | @ WASHINGTON (20T) |
| .000 (0-8) | ADRIENNE JOHNSON | 7/8/03 | @ DETROIT |
| .000 (0-8) | ADRIENNE JOHNSON | 6/26/02 | @ PORTLAND |
| .000 (0-8) | NYKESHA SALES | 7/27/99 | @ LOS ANGELES |
| | | | |

*MOST RECENT

ConnecticutSun.com

2013 MEDIA GUIDE | 126

*MOST RECENT **ConnecticutSun.com** **REGULAR SEASON RECORDS**



SEASON (MINIMUM 60 FIELD GOALS MADE)

| .537 (87-162) | MARGO DYDEK | 2005 |
|----------------|-------------------------|------|
| .535 (61-114) | CLARISSE MACHANGUANA | 2002 |
| .534 (63-118) | ERIKA DE SOUZA | 2007 |
| .529 (99-187) | MISTIE MIMS | 2012 |
| .524 (173-330) | TAJ MCWILLIAMS-FRANKLIN | 2000 |
| .500 (75-150) | ANDREA CONGREAVES | 1999 |

MADE THREE-POINT FIELD GOALS

| GAME | TOTAL | PLAYER | DATE | OPPONENT |
|----------|-------|------------------|---------|------------------|
| | 7 | NYKESHA SALES | 7/27/00 | @ SACRAMENTO |
| | 6 | KARA LAWSON | 9/12/12 | @ PHOENIX* |
| HALF | 5 | RENEE MONTGOMERY | 6/23/11 | @ CHICAGO (20T)* |
| QUARTER | 4 | RENEE MONTGOMERY | 6/23/11 | @ CHICAGO (20T)* |
| OVERTIME | 2 | RENEE MONTGOMERY | 8/7/11 | @ PHOENIX (OT) |
| SEASON | 74 | KARA LAWSON | 2012 | |
| | 73 | KATIE DOUGLAS | 2006 | |
| | 68 | KATIE DOUGLAS | 2007 | |
| | 66 | RENEE MONTGOMERY | 2010 | |
| | 61 | RENEE MONTGOMERY | 2011 | |

THREE-POINT FIELD GOAL ATTEMPTS

| GAME | TOTAL | PLAYER | DATE | OPPONENT |
|----------|-------|------------------------|---------|------------------|
| UNITE | 13 | KARATAWSON | 9/12/12 | @ PHOENIX |
| | 12 | RENEE MONTGOMERY | 8/7/11 | @ PHOENIX (OT) |
| | 12 | RENEE MONTGOMERY | 8/3/10 | @ MINNESOTA (OT) |
| | 11 | RENEE MONTGOMERY | 8/18/11 | @ NEW YORK (OT) |
| | 11 | RENEE MONTGOMERY | 7/24/10 | VS LOS ANGELES |
| | 11 | ANETE JEKABSONE-ZOGOTA | 9/4/09 | @ NEW YORK (OT) |
| | 11 | KATIE DOUGLAS | 7/28/06 | VS. SACRAMENTO |
| | 11 | NYKESHA SALES | 7/27/00 | @ SACRAMENTO |
| HALF | 10 | RENEE MONTGOMERY | 7/24/10 | VS. LOS ANGELES |
| QUARTER | 6 | KARA LAWSON | 9/19/12 | VS. INDIANA |
| | 6 | RENEE MONTGOMERY | 7/24/10 | VS. LOS ANGELES |
| | 6 | BARBARA TURNER | 5/24/08 | VS. SACRAMENTO |
| OVERTIME | 3 | ERIN PHILLIPS | 8/21/09 | @ NEW YORK |
| SEASON | 201 | KATIE DOUGLAS | 2007 | |
| | 189 | RENEE MONGOMERY | 2010 | |
| | 173 | KATIE DOUGLAS | 2006 | |
| | 172 | KARA LAWSON | 2012 | |
| | 159 | RENEE MONTGOMERY | 2011 | |

THREE-POINT FIELD GOAL PERCENTAG

GAME (MINIMUM 4 THREE-POINT FIELD GOALS MADE)

| 1.000 (5-5) | KARA LAWSON | 6/10/12 | VS. ATLANTA |
|-------------|-------------------|---------|------------------|
| 1.000 (5-5) | TAN WHITE | 7/13/11 | @ INDIANA |
| 1.000 (5-5) | EVANTHIA MALTSI | 7/7/07 | @ LOS ANGELES |
| 1.000 (4-4) | DANIELLE MCCRAY | 6/4/11 | VS. WASHINGTON |
| 1.000 (4-4) | KARA LAWSON | 7/17/10 | VS. ATLANTA |
| 1.000 (4-4) | JAMIE CAREY | 7/6/07 | @ PHOENIX (20T) |
| 1.000 (4-4) | LINDSAY WHALEN | 7/26/05 | VS. INDIANA |
| 1.000 (4-4) | KATIE DOUGLAS | 7/24/04 | VS. SAN ANTONIO |
| 1.000 (4-4) | ELAINE POWELL | 6/23/01 | VS. WASHINGTON |
| 1.000 (4-4) | ANDREA CONGREAVES | 8/20/99 | @ MINNESOTA (OT) |

5/27/08

7/28/11

8/27/09

7/11/09

7/20/05

8/3/02

MOST THREE-POINT FIELD GOAL ATTEMPTS, NONE MADE

| .000 (0-7) | JOLENE ANDERSON |
|------------|------------------------|
| .000 (0-6) | RENEE MONTGOMERY |
| .000 (0-6) | ANETE JEKABSONE-ZOGOTA |
| .000 (0-6) | TAN WHITE |
| .000 (0-6) | KATIE DOUGLAS |
| .000 (0-6) | KATIE DOUGLAS |

VS. INDIANA VS. INDIANA @ SEATTLE VS. DETROIT @ DETROIT

@ HOUSTON



2013 MEDIA GUIDE

REGULAR SEASON RECORDS

SEASON (MINIMUM 20 THREE-POINT FIELD GOALS MADE) .451 (32-71) JAMIE CAREY 2007 .444 (20-45) TAJ MCWILLIAMS-FRANKLIN 1999 .430 (74-172) KARA LAWSON 2012 .430 (55-128) KARA LAWSON 2011 .423 (22-52) BROOKE WYCKOFF 2005 .422 (73-173) KATIE DOUGLAS 2006

.422 (49-116) NYKESHA SALES

| GAME | TOTAL | PLAYER | DATE | OPPONENT |
|----------|-------|------------------|---------|-----------------|
| | 13 | LINDSAY WHALEN | 7/13/08 | @ WASHINGTON |
| | 13 | NYKESHA SALES | 8/9/03 | @ CHARLOTTE |
| | 12 | LINDSAY WHALEN | 7/6/06 | VS. CHARLOTTE |
| | 12 | KATIE DOUGLAS | 8/9/05 | VS. LOS ANGELES |
| | 12 | LINDSAY WHALEN | 6/25/05 | @ PHOENIX |
| | 12 | SHANNON JOHNSON | 6/23/02 | VS. NEW YORK |
| HALF | 10 | LINDSAY WHALEN | 7/13/08 | @ WASHINGTON |
| | 10 | LINDSAY WHALEN | 6/25/05 | @ PHOENIX |
| QUARTER | 9 | KATIE DOUGLAS | 6/29/07 | VS. INDIANA |
| OVERTIME | 6 | TAN WHITE | 7/5/09 | @ DETROIT |
| SEASON | 164 | SHANNON JOHNSON | 2002 | |
| | 126 | RENEE MONTGOMERY | 2011 | |
| | 126 | LINDSAY WHALEN | 2008 | |
| | 125 | SHANNON JOHNSON | 2003 | |
| | 125 | LINDSAY WHALEN | 2005 | |

OPPONENT

@ WASHINGTON

@ CHARLOTTE

@ HOUSTON

DATE

7/13/08

8/9/03

5/30/03

2005

PLAYER TOTAL LINDSAY WHALEN 16 NYKESHA SALES 16 SHANNON JOHNSON 15 15 SHANNON JOHNSON

| | 15 | SHANNON JOHNSON | 6/23/02 | VS. NEW YORK |
|----------|-----|-------------------------|---------|------------------|
| | 14 | KATIE DOUGLAS | 8/9/05 | VS. LOS ANGELES* |
| HALF | 12 | TAJ MCWILLIAMS-FRANKLIN | 7/30/05 | VS. DETROIT |
| | 12 | SHANNON JOHNSON | 8/5/01 | VS. PHOENIX |
| QUARTER | 10 | KATIE DOUGLAS | 6/29/07 | VS. INDIANA |
| OVERTIME | 6 | TAN WHITE | 7/5/09 | @ DETROIT |
| SEASON | 214 | SHANNON JOHNSON | 2002 | |
| | 171 | SHANNON JOHNSON | 2003 | |
| | 158 | LINDSAY WHALEN | 2007 | |
| | 157 | LINDSAY WHALEN | 2008 | |
| | 156 | LINDSAY WHALEN | 2005 | |
| | | | | |

FREE THROW PERCENTAGE

EREE THROW ATTEMPT

| GAME (MINIM | UM 9 FREE THROWS MADE) | | |
|---------------|------------------------|---------|----------------|
| 1.000 (12-12) | LINDSAY WHALEN | 7/6/06 | VS. CHARLOTTE |
| 1.000 (12-12) | LINDSAY WHALEN | 6/25/05 | @ PHOENIX |
| 1.000 (10-10) | LINDSAY WHALEN | 7/22/09 | VS. SACRAMENTO |
| 1.000 (10-10) | LINDSAY WHALEN | 7/26/07 | VS. NEW YORK |
| 1.000 (10-10) | SHANNON JOHNSON | 6/30/00 | @ MIAMI |
| 1.000 (9-9) | ASJHA JONES | 5/31/07 | @ CHICAGO (OT) |

MOST FREE THROW ATTEMPTS, NONE MADE

| .000 (0-4) | SHERI SAM | 7/10/99 | VS. UTAH |
|------------|----------------|---------|---------------|
| .000 (0-4) | SANDRINE GRUDA | 7/20/08 | VS. CHICAGO |
| .000 (0-3) | SANDRINE GRUDA | 7/30/10 | VS. ATLANTA |
| .000 (0-3) | REBECCA LOBO | 7/20/03 | @ LOS ANGELES |
| .000 (0-3) | TARI PHILLIPS | 7/10/99 | VS. UTAH |
| | | | |



| SEASON (MINI | MUM 40 FREE THROWS MADE) | |
|----------------|--------------------------|------|
| .935 (100-107) | KARA LAWSON | 2012 |
| .903 (112-124) | LINDSAY WHALEN | 2006 |
| .891 (115-129) | LINDSAY WHALEN | 2009 |
| .890 (65-73) | KARA LAWSON | 2011 |
| .880 (44-50) | ERIN PHILLIPS | 2006 |
| | | |

REBOUNDS

| GAME | TOTAL | PLAYER | DATE | OPPONENT |
|----------|-------|-------------------------|---------|------------------|
| | 23 | TINA CHARLES | 6/28/11 | VS. LOS ANGELES |
| | 23 | TINA CHARLES | 6/25/10 | VS. PHOENIX |
| | 22 | TINA CHARLES | 6/17/12 | @ ATLANTA |
| | 21 | TINA CHARLES | 8/3/10 | @ MINNESOTA (OT) |
| | 20 | TINA CHARLES | 7/7/10 | @ ATLANTA (OT) |
| | 19 | TINA CHARLES | 6/18/10 | @ LOS ANGELES |
| | 18 | TINA CHARLES | 8/16/11 | VS. MINNESOTA |
| | 17 | TINA CHARLES | 8/7/11 | @ PHOENIX (OT)* |
| HALF | 16 | TINA CHARLES | 6/28/11 | VS. LOS ANGELES |
| QUARTER | 9 | TINA CHARLES | 9/4/11 | @ WASHINGTON |
| OVERTIME | 6 | TAJ MCWILLIAMS-FRANKLIN | 8/9/00 | @ MIAMI (20T) |
| SEASON | 398 | TINA CHARLES | 2010 | |
| | 374 | TINA CHARLES | 2011 | |
| | 345 | TINA CHARLES | 2012 | |
| | 306 | TAJ MCWILLIAMS-FRANKLIN | 2006 | |
| | 248 | TAJ MCWILLIAMS-FRANKLIN | 2005 | |
| | | | | |

SINGLE SEASON REBOUNDS AVERAGE

OFFENSIVE REBOUNDS

| 11.7 | TINA CHARLES | 2010 |
|------|-------------------------|------|
| 11.0 | TINA CHARLES | 2011 |
| 10.5 | TINA CHARLES | 2012 |
| 9.6 | TAJ MCWILLIAMS-FRANKLIN | 2006 |
| 7.6 | TAJ MCWILLIAMS-FRANKLIN | 2001 |
| 7.6 | TAJ MCWILLIAMS-FRANKLIN | 2000 |
| | | |

| VIIENSIII | | J | | |
|-----------|-------|-------------------------|---------|------------------|
| | | | | |
| GAME | TOTAL | PLAYER | DATE | OPPONENT |
| | 10 | TAJ MCWILLIAMS-FRANKLIN | 7/18/01 | S. HOUSTON |
| | 9 | TINA CHARLES | 8/3/10 | @ MINNESOTA (OT) |
| | 9 | TAJ MCWILLIAMS-FRANKLIN | 6/16/06 | @ PHOENIX |
| | 8 | TINA CHARLES | 7/1/12 | VS. SEATTLE* |
| HALF | 8 | TINA CHARLES | 6/13/12 | VS. LOS ANGELES |
| QUARTER | 6 | TAJ MCWILLIAMS-FRANKLIN | 8/9/06 | @ INDIANA |
| OVERTIME | 3 | LINDSAY WHALEN | 6/13/07 | @ MINNESOTA |
| | 3 | TAJ MCWILLIAMS-FRANKLIN | 8/9/00 | @ MIAMI (20T) |
| SEASON | 129 | TINA CHARLES | 2010 | |
| | 126 | TINA CHARLES | 2011 | |
| | 123 | TINA CHARLES | 2012 | |
| | 114 | TAJ MCWILLIAMS-FRANKLIN | 2001 | |
| | 104 | TAJ MCWILLIAMS-FRANKLIN | 2006 | |

DEFENSIVE REBOUNDS

| GAME | TOTAL | PLAYER | DATE | OPPONENT |
|-------------|-------------|---|------------------------|------------------------|
| | 17 | TINA CHARLES | 7/7/10 | @ ATLANTA (OT) |
| | 16 | TINA CHARLES | 6/17/12 | @ ATLANTA |
| | 16 | TINA CHARLES | 6/28/11 | VS. LOS ANGELES |
| | 16 | TINA CHARLES | 6/25/10 | VS. PHOENIX |
| | 14 | TINA CHARLES | 6/18/10 | @ LOS ANGELES |
| | 13 | TINA CHARLES | 9/2/11 | VS. INDIANA |
| | 13 | TINA CHARLES | 8/16/11 | VS. MINNESOTA |
| HALF | 11 | TINA CHARLES | 6/28/11 | VS. LOS ANGELES |
| QUARTER | 8 | TINA CHARLES | 7/7/10 | @ ATLANTA |
| OVERTIME | 3 | LINDSAY WHALEN | 6/27/08 | VS. ATLANTA (OT) |
| | 3 | KATIE DOUGLAS | 5/31/07 | @ CHICAGO |
| | 3 | KATIE DOUGLAS | 7/3/02 | VS. INDIANA |
| | 3 | TAJ MCWILLIAMS-FRANKLIN | 8/9/00 | @ MIAMI (20T) |
| SEASON | 269 | TINA CHARLES | 2010 | |
| | 248 | TINA CHARLES | 2011 | |
| | 222 | TINA CHARLES | 2012 | |
| | 202 | TAJ MCWILLIAMS-FRANKLIN | 2006 | |
| | 172 | MARGO DYDEK | 2007 | |
| CAME | TOTAL | DIAVED | DATE | ODDONENT |
| GAME | 101AL 13 | Player Lindsay Whalen | DATE 6/27/04 | @ DETROIT |
| | 12 | SHANNON JOHNSON | | W DETROIT |
| | 12 | SHANNON JOHNSON SHANNON JOHNSON | 7/19/02 6/13/00 | @ UTAH |
| | 12 | SHANNON JOHNSON | 7/10/03 | @ MINNESOTA |
| | 10 | RENEE MONTGOMERY | 7/19/11 | W MINNESOTA |
| HALF | 9 | RENEE MONTGOMERY | 8/5/10 | @ SEATTLE |
| QUARTER | 9 | RENEE MONTGOMERY | 8/5/10 | @ SEATTLE @ SEATTLE |
| QUARTER | 6 6 | LINDSAY WHALEN | 6/24/08 | W SEATTLE |
| OVERTIME | 3 | AMBER HOLT | 9/4/09 | VS. DETROIT |
| SEASON | 5 196 | SHANNON JOHNSON | 2003 | V3. NEVV TURK |
| JENJUN | | LINDSAY WHALEN | 2005 | |
| | | | | |
| | 172 | | | |
| | 169 | LINDSAY WHALEN | 2007 | |
| | 169 169 | LINDSAY WHALEN Shannon Johnson | 2007 2000 | |
| | 169 | LINDSAY WHALEN | 2007 | |
| SINGLE-SEAS | 169 169 | LINDSAY WHALEN Shannon Johnson Renee Montgomery | 2007 2000 | |

| 5.8 | SHANNON JOHNSON | 2003 |
|-----|-----------------|------|
| 0.0 | | 2005 |
| 5.4 | LINDSAY WHALEN | 2008 |
| 5.3 | SHANNON JOHNSON | 2000 |
| 5.3 | SHANNON JOHNSON | 2002 |
| 5.1 | LINDSAY WHALEN | 2005 |
| | | |

| PERSONA | L FOULS | | | |
|---------|---------|-------------------|------|--|
| SEASON | 112 | CINTIA DOS SANTOS | 2000 | |
| JEAJUN | 112 | SHERI SAM | 1999 | |
| | 109 | BROOKE WYCKOFF | 2003 | |
| | 109 | NYKESHA SALES | 2001 | |
| | 107 | NYKESHA SALES | 2003 | |

| DISQUAL | FICATIONS | | |
|---------|-----------|-------------------------|------|
| | | | |
| SEASON | 4 | SHERI SAM | 1999 |
| | 3 | NYKESHA SALES | 2003 |
| | 3 | CINTIA DOS SANTOS | 2000 |
| | 3 | TAJ MCWILLIAMS-FRANKLIN | 1999 |
| | 2 | ASJHA JONES | 2011 |
| | 2 | SANDRINE GRUDA | 2009 |
| | 2 | ASJHA JONES | 2008 |
| | 2 | BROOKE WYCKOFF | 2002 |

*MOST RECENT

ConnecticutSun.com

ConnecticutSun.com



STEALS

| GAME | TOTAL | PLAYER | DATE | OPPONENT |
|--------------|--------------|------------------|---------|--------------------|
| | 6 | NYKESHA SALES | 9/12/04 | VS. SEATTLE |
| | 6 | NYKESHA SALES | 6/14/04 | @ LOS ANGELES (OT) |
| | 6 | NYKESHA SALES | 5/22/04 | VS. PHOENIX |
| | 6 | NYKESHA SALES | 8/18/99 | VS. DETROIT |
| | 6 | SHANNON JOHNSON | 8/1/99 | @ NEW YORK |
| | 6 | NYKESHA SALES | 6/19/99 | VS. WASHINGTON |
| HALF | 5 | RENEE MONTGOMERY | 6/25/11 | @ INDIANA* |
| QUARTER | 4 | RENEE MONTGOMERY | 8/15/10 | VS. INDIANA |
| OVERTIME | 2 | NYKESHA SALES | 6/25/04 | VS. DETROIT |
| SEASON | 75 | NYKESHA SALES | 2004 | |
| | 73 | LINDSAY WHALEN | 2007 | |
| | 70 | NYKESHA SALES | 2001 | |
| | 69 | NYKESHA SALES | 1999 | |
| | 65 | KATIE DOUGLAS | 2007 | |
| SINGLE-SEAS | ON STEAL AVE | RAGE | | |
| SHITCLE SENS | 2.21 | NYKESHA SALES | 2004 | |
| | 2.19 | NYKESHA SALES | 2001 | |
| | 2.16 | NYKESHA SALES | 1999 | |
| | 2.15 | LINDSAY WHALEN | 2007 | |
| | 1.94 | KATIE DOUGLAS | 2006 | |
| | | | | |
| TURNOVER | S | | | |

| GAME | TOTAL | PLAYER | DATE | OPPONENT |
|----------|-------|-----------------|---------|----------------|
| | 8 | TINA CHARLES | 6/17/12 | @ ATLANTA |
| | 8 | TINA CHARLES | 8/19/11 | @ ATLANTA (OT) |
| | 8 | SHANNON JOHNSON | 8/13/02 | VS. NEW YORK |
| | 8 | ELAINE POWELL | 6/4/02 | @ MIAMI |
| | 8 | SHANNON JOHNSON | 8/9/00 | @ MIAMI (20T) |
| | 8 | SHANNON JOHNSON | 8/14/99 | @ CLEVELAND |
| | 7 | SANDRINE GRUDA | 8/22/09 | VS. MINNESOTA* |
| HALF | 5 | KARA LAWSON | 9/16/12 | @ SEATTLE* |
| QUARTER | 4 | TINA CHARLES | 9/14/12 | @ LOS ANGELES* |
| OVERTIME | 2 | TINA CHARLES | 8/7/11 | @ PHOENIX (OT) |
| SEASON | 121 | SHANNON JOHNSON | 1999 | |
| | 107 | SHANNON JOHNSON | 2003 | |
| | 102 | SHANNON JOHNSON | 2000 | |
| | 98 | SHANNON JOHNSON | 2002 | |
| | 95 | KATIE DOUGLAS | 2007 | |

BLOCKED SHOTS

| GAME | TOTAL | PLAYER | DATE | OPPONENT |
|----------|-------|-------------------------|---------|-----------------|
| | 9 | MARGO DYDEK | 6/4/05 | VS. SAN ANTONIO |
| | 8 | TINA CHARLES | 8/8/10 | VS. WASHINGTON |
| | 7 | MARGO DYDEK | 6/30/06 | VS. DETROIT |
| | 6 | TINA CHARLES | 6/11/10 | VS. INDIANA |
| | 6 | MARGO DYDEK | 7/12/07 | @ SACRAMENTO |
| | 6 | MARGO DYDEK | 7/22/06 | @ SAN ANTONIO |
| HALF | 7 | MARGO DYDEK | 6/4/05 | VS. SAN ANTONIO |
| QUARTER | 4 | SANDRINE GRUDA | 8/19/09 | VS. NEW YORK |
| | 4 | MARGO DYDEK | 6/30/06 | VS. DETROIT |
| | 4 | MARGO DYDEK | 6/17/06 | @ LOS ANGELES |
| OVERTIME | 2 | TAJ MCWILLIAMS-FRANKLIN | 7/10/01 | VS. MIAMI |
| SEASON | 85 | MARGO DYDEK | 2006 | |
| | 71 | MARGO DYDEK | 2005 | |
| | 66 | MARGO DYDEK | 2007 | |
| | 63 | CINTIA DOS SANTOS | 2000 | |
| | 60 | TINA CHARLES | 2011 | |



REGULAR SEASON RECORDS

| SINGLE-SEA | SINGLE-SEASON BLOCK AVERAGE | | | | | |
|------------|-----------------------------|-------------------------|---------|---------------------|--|--|
| | 2.50 | MARGO DYDEK | 2006 | | | |
| | 2.29 | MARGO DYDEK | 2005 | | | |
| | 2.06 | MARGO DYDEK | 2007 | | | |
| | 1.97 | CINTIA DOS SANTOS | 2000 | | | |
| | 1.76 | TINA CHARLES | 2011 | | | |
| MINUTES | | | | | | |
| | | | | | | |
| GAME | TOTAL | PLAYER | DATE | OPPONENT | | |
| | 51 | SHANNON JOHNSON | 6/8/02 | VS. CLEVELAND (30T) | | |
| | 50 | ADRIENNE JOHNSON | 8/9/00 | @ MIAMI (20T) | | |
| | 49 | SHANNON JOHNSON | 8/9/00 | @ MIAMI (20T) | | |
| | 47 | TAJ MCWILLIAMS-FRANKLIN | 8/9/00 | @ MIAMI (20T) | | |
| | 46 | TINA CHARLES | 6/23/11 | @ CHICAGO (20T) | | |
| SEASON | 1,147 | SHANNON JOHNSON | 1999 | | | |
| | 1,136 | TINA CHARLES | 2011 | | | |
| | 1,133 | KATIE DOUGLAS | 2007 | | | |
| | 1,133 | TAJ MCWILLIAMS-FRANKLIN | 2004 | | | |
| | 1,126 | SHANNON JOHNSON | 2000 | | | |
| MINUTES PE | R GAME, SEASO | N | | | | |
| | 35.8 | SHANNON JOHNSON | 2002 | | | |
| | 35.8 | SHANNON JOHNSON | 1999 | | | |
| | 35.2 | SHANNON JOHNSON | 2000 | | | |
| | 34.4 | ADRIENNE JOHNSON | 2000 | | | |
| | 34.3 | TAJ MCWILLIAMS-FRANKLIN | 2000 | | | |
| | | | | | | |
| CONNE | CTICUT SU | IN TEAM HIGHS | | | | |
| POINTS | | | | | | |
| GAME | TOTAL | DATE OPPONENT | | | | |
| UAIIE | 101AL 110 | 7/7/07 @ LOS ANGEL | FS | | | |

| GAME | TOTAL | DATE | OPPONENT |
|-------------|-------|---------|---------------------|
| | 110 | 7/7/07 | @ LOS ANGELES |
| | 109 | 6/27/08 | VS. ATLANTA (OT) |
| | 109 | 7/6/07 | @ PHOENIX (20T) |
| | 108 | 8/16/11 | VS. MINNESOTA |
| | 105 | 5/27/10 | VS. MINNESOTA |
| | 103 | 8/3/10 | @ MINNESOTA (OT) |
| | 103 | 7/7/10 | @ ATLANTA (OT) |
| | 103 | 6/8/02 | VS. CLEVELAND (30T) |
| | 102 | 5/31/07 | @ CHICAGO (OT) |
| | 101 | 6/23/11 | @ CHICAGO (20T) |
| | 101 | 6/29/10 | @ TULSA |
| | 100 | 9/12/12 | @ PHOENIX |
| | 100 | 5/17/08 | VS. ATLANTA |
| HALF | 61 | 6/15/12 | VS. NEW YORK |
| QUARTER | 35 | 6/3/12 | VS. WASHINGTON |
| | 35 | 8/29/09 | @ PHOENIX |
| | 35 | 7/7/07 | @ LOS ANGELES |
| OVERTIME | 32 | 6/8/02 | VS. CLEVELAND (30T) |
| SEASON | | TOTAL | YEAR |
| | | 2,774 | 2012 |
| SCORING AVI | RAGE | 81.6 | 2012 |
| | | | |

| MADE FIE | LD GOALS | | |
|----------|----------|---------|---------------------|
| GAME | TOTAL | DATE | OPPONENT |
| | 39 | 7/7/07 | @ LOS ANGELES |
| | 38 | 8/21/11 | VS. ATLANTA |
| | 38 | 8/16/11 | VS. MINNESOTA |
| | 38 | 8/7/11 | @ PHOENIX (OT) |
| | 38 | 8/3/10 | @ MINNESOTA (OT) |
| | 38 | 6/20/10 | @ PHOENIX |
| | 38 | 6/20/06 | @ CHARLOTTE |
| | 37 | 6/10/12 | VS. ATLANTA* |
| HALF | 24 | 6/15/12 | VS. NEW YORK |
| QUARTER | 14 | 6/20/10 | @ PHOENIX |
| OVERTIME | 11 | 6/8/02 | VS. CLEVELAND (30T) |
| SEASON | 1,013 | 2012 | |

| FIELD GOA | L ATTEMPT | S | | |
|-----------|-----------|---------|---------------------|--|
| GAME | TOTAL | DATE | OPPONENT | |
| | 96 | 7/7/10 | @ ATLANTA (OT) | |
| | 94 | 8/3/10 | @ MINNESOTA (OT) | |
| | 88 | 7/1/12 | VS. SEATTLE | |
| | 88 | 6/23/11 | @ CHICAGO (20T) | |
| | 88 | 7/28/09 | @ PHOENIX | |
| | 87 | 8/19/11 | @ ATLANTA (OT) | |
| | 87 | 7/6/07 | @ PHOENIX (20T) | |
| HALF | 52 | 8/21/09 | @ NEW YORK (OT) | |
| QUARTER | 26 | 6/13/12 | VS. LOS ANGELES | |
| | 26 | 8/29/09 | @ PHOENIX | |
| | 26 | 7/28/09 | VS. PHOENIX | |
| | 26 | 7/28/09 | VS. PHOENIX | |
| | 26 | 7/31/07 | VS. CHICAGO | |
| OVERTIME | 25 | 6/8/02 | VS. CLEVELAND (30T) | |
| SEASON | 2,384 | 2011 | | |

FIELD GOAL PERCENTA

| JAME | TOTAL | DATE | OPPONENT |
|-------------|----------------|---------|------------------|
| | .639 (39-61) | 7/7/07 | @ LOS ANGELES |
| | .617 (37-60) | 6/10/12 | VS. ATLANTA |
| | .600 (30-50) | 6/18/01 | @ INDIANA |
| | .590 (36-61) | 9/13/09 | VS. INDIANA |
| | .577 (30-52) | 6/7/00 | @ CLEVELAND (OT) |
| SEASON | .452 (916-2.02 | 5) | 2005 |

| GAME | TOTAL | DATE | OPPONENT |
|----------|-------|---------|-------------------|
| | 16 | 7/6/07 | @ PHOENIX (20T) |
| | 14 | 9/12/12 | @ PHOENIX |
| | 13 | 5/24/08 | VS. SACRAMENTO |
| | 13 | 7/27/00 | @ SACRAMENTO |
| | 12 | 6/24/08 | VS. DETROIT |
| | 12 | 6/18/08 | @ PHOENIX |
| | 12 | 6/12/04 | @ SACRAMENTO |
| | 12 | 6/26/03 | VS. INDIANA (20T) |
| HALF | 10 | 8/30/09 | @ LOS ANGELES |
| | 10 | 6/18/08 | @ PHOENIX |
| | 10 | 5/24/08 | VS. SACRAMENTO |
| QUARTER | 6 | 5/24/08 | VS. SACRAMENTO |
| OVERTIME | 3 | 8/9/00 | @ MIAMI (20T) |
| SEASON | 221 | 2008 | |

THREE-POINT FIELD GOAL ATTEMPTS

| GAME | TOTAL | DATE | OPPONENT |
|----------|-------|---------|-----------------|
| | 31 | 5/24/08 | VS. SACRAMENTO |
| | 31 | 7/6/07 | @ PHOENIX (20T) |
| | 30 | 8/21/09 | @ NEW YORK (OT) |
| | 30 | 6/18/08 | @ PHOENIX |
| | 30 | 7/27/00 | @ SACRAMENTO |
| HALF | 22 | 8/21/09 | @ NEW YORK (OT) |
| | 22 | 6/18/08 | @ PHOENIX |
| QUARTER | 13 | 6/18/08 | @ PHOENIX |
| OVERTIME | 8 | 8/9/00 | @ MIAMI (20T) |
| SEASON | 669 | 2008 | |

| GAME | TOTAL | DATE | OPPONENT |
|-----------|----------------|---------|------------------|
| | .857 (6-7) | 7/26/05 | VS. INDIANA |
| | .733 (11-15) | 7/7/07 | @ LOS ANGELES |
| | .727 (8-11) | 8/14/01 | VS. INDIANA |
| | .700 (7-10) | 8/11/07 | @ CHICAGO |
| | .667 (10-15) | 7/19/99 | @ WASHINGTON |
| SEASON | .363 (202-557) | 2011 | |
| MADE FRE | E THROWS | | |
| | | | |
| GAME | TOTAL | DATE | OPPONENT |
| | 35 | 6/27/08 | |
| | 35 | 9/19/04 | VS. INDIANA |
| | 35 | 8/18/99 | VS. DETROIT |
| | 32 | 6/25/05 | |
| | 31 | 5/19/07 | @ WASHINGTON |
| HALF | 28 | 7/30/05 | VS. DETROIT |
| | 28 | 9/19/04 | VS. INDIANA |
| QUARTER | 19 | 6/3/12 | VS. WASHINGTON |
| OVERTIME | 12 | 6/27/08 | VS. ATLANTA (OT) |
| SEASON | 549 | 2012 | |
| FREE THRO | W ATTEMPTS | | |
| GAME | TOTAL | DATE | OPPONENT |
| - | 47 | 8/18/99 | VS. DETROIT |
| | 4/ | 0/10/99 | V.S. DEIKUH |

| | 4/ | 8/18/99 | VS. DEIROII |
|----------|-----|---------|------------------|
| | 44 | 6/27/08 | VS. ATLANTA (OT) |
| | 43 | 9/19/04 | VS. INDIANA |
| | 42 | 6/17/99 | @ DETROIT |
| | 40 | 6/25/05 | @ PHOENIX |
| HALF | 33 | 7/30/05 | VS. DETROIT |
| QUARTER | 20 | 6/3/12 | VS. WASHINGTON |
| OVERTIME | 17 | 6/27/08 | VS. ATLANTA (OT) |
| SEASON | 723 | 2008 | |
| | | | |



*MOST RECENT

*MOST RECENT

ConnecticutSun.com

ConnecticutSun.com

FREE THROW PERCENTAGE

| GAME | TOTAL | DATE | OPPONENT |
|--------|----------------|---------|-----------------|
| | 1.000 (17-17) | 9/4/11 | @ WASHINGTON |
| | 1.000 (16-16) | 7/11/12 | VS. WASHINGTON |
| | 1.000 (13-13) | 6/25/11 | @ INDIANA |
| | 1.000 (11-11) | 6/17/12 | @ ATLANTA |
| | 1.000 (11-11) | 7/14/09 | @ LOS ANGELES |
| | 1.000 (11-11) | 6/16/09 | @ CHICAGO |
| | 1.000 (10-10) | 6/22/99 | @ CLEVELAND |
| | 1.000 (7-7) | 7/9/11 | @ MINNESOTA |
| | 1.000 (7-7) | 8/3/02 | @ HOUSTON |
| | 1.000 (5-5) | 6/21/09 | VS. SAN ANTONIO |
| | 1.000 (5-5) | 7/17/05 | @ MINNESOTA |
| | 1.000 (2-2) | 8/15/07 | @ INDIANA |
| SEASON | .827 (549-664) | 2012 | |

| GAME | TOTAL | DATE | OPPONENT |
|----------|-------|---------|------------------|
| | 53 | 5/17/08 | VS. ATLANTA |
| | 52 | 8/19/11 | @ ATLANTA (OT) |
| | 52 | 7/6/07 | @ PHOENIX (20T) |
| | 51 | 8/3/10 | @ MINNESOTA (OT) |
| | 50 | 6/22/06 | VS. MINNESOTA |
| | 49 | 7/7/10 | @ ATLANTA (OT) |
| HALF | 31 | 5/24/03 | VS. LOS ANGELES |
| QUARTER | 19 | 6/20/10 | @ PHOENIX |
| | 19 | 7/6/07 | @ PHOENIX (20T) |
| OVERTIME | 12 | 8/9/00 | @ MIAMI (20T) |
| SEASON | 1,268 | 2006 | |

OFFENSIVE REBOUND

| GAME | TOTAL | DATE | OPPONENT |
|----------|-------|---------|------------------|
| | 24 | 8/3/10 | @ MINNESOTA (OT) |
| | 21 | 8/18/11 | @ NEW YORK (OT) |
| | 21 | 7/12/01 | @ CHARLOTTE |
| | 19 | 6/1/12 | VS. MINNESOTA |
| | 19 | 7/28/09 | VS. PHOENIX |
| | 19 | 5/17/08 | VS. ATLANTA |
| | 19 | 7/31/07 | VS. CHICAGO |
| | 19 | 8/9/00 | @ MIAMI (20T) |
| HALF | 14 | 7/12/01 | @ CHARLOTTE |
| QUARTER | 10 | 6/20/10 | @ PHOENIX |
| OVERTIME | 7 | 8/9/00 | @ MIAMI (20T) |
| SEASON | 370 | 2008 | |

DEFENSIVE REBOUND

| GAME | TOTAL | DATE | OPPONENT |
|----------|-------|---------|----------------|
| | 37 | 8/19/11 | @ ATLANTA (OT) |
| | 37 | 7/7/10 | @ ATLANTA (OT) |
| | 37 | 6/10/08 | @ MINNESOTA |
| | 36 | 7/7/12 | @ MINNESOTA |
| | 36 | 8/1/06 | VS. NEW YORK |
| | 35 | 6/18/10 | @ LOS ANGELES* |
| HALF | 20 | 9/2/11 | VS. INDIANA* |
| QUARTER | 14 | 6/7/09 | @ NEW YORK |
| OVERTIME | 5 | 6/23/11 | @ CHICAGO* |
| SEASON | 926 | 2006 | |



DEDCOMAL FOULC

STEALS

REGULAR SEASON RECORDS

REGULAR SEASON RECORDS

| SAME | TOTAL | DATE | OPPONENT |
|-------------|-------|---------|---------------------|
| | 30 | 6/19/09 | VS. CHICAGO |
| | 29 | 9/13/09 | VS. INDIANA |
| | 27 | 8/13/10 | VS. SEATTLE |
| | 27 | 7/7/10 | @ ATLANTA (OT) |
| | 27 | 8/29/08 | @ ATLANTA |
| | 26 | 8/26/11 | VS. PHOENIX* |
| ALF | | | |
| | 18 | 9/13/09 | VS. INDIANA |
| UARTER | 10 | 9/13/09 | VS. INDIANA |
| | 10 | 6/24/08 | VS. DETROIT |
| | 10 | 6/3/06 | VS. CHARLOTTE |
| VERTIME | 5 | 6/8/02 | VS. CLEVELAND (30T) |
| EASON | 630 | 2006 | |

| . FUULS | | |
|---------|---|---|
| TOTAL | DATE | OPPONENT |
| 34 | 6/8/02 | VS. CLEVELAND (30T) |
| 34 | 6/7/01 | @ UTAH |
| 31 | 6/17/99 | @ DETROIT |
| 30 | 7/12/02 | VS. CHARLOTTE |
| 29 | 8/14/09 | @ WASHINGTON* (20T) |
| 18 | 8/21/09 | @ NEW YORK (OT) |
| 18 | 8/14/09 | @ WASHINGTON (20T) |
| 18 | 7/12/02 | VS. CHARLOTTE |
| 18 | 6/3/00 | VS. INDIANA |
| 13 | 6/16/06 | @ PHOENIX |
| 8 | 6/8/02 | VS. CLEVELAND (30T) |
| 677 | 2009 | |
| | TOTAL 34 31 30 29 18 18 18 18 18 18 18 13 8 | TOTAL DATE 34 6/8/02 34 6//101 31 6/17/99 30 7/12/02 29 8/14/09 18 8/21/09 18 8/14/09 18 7/12/02 18 8/14/09 18 6/3/00 13 6/16/06 8 6/8/02 |

| GAME | TOTAL | DATE | OPPONENT |
|----------|-------|---------|--------------------|
| | 17 | 6/1/01 | VS. LOS ANGELES |
| | 16 | 7/10/01 | VS. MIAMI (OT) |
| | 15 | 6/14/04 | @ LOS ANGELES (OT) |
| | 15 | 7/12/00 | @ CLEVELAND |
| | 15 | 8/15/99 | VS. WASHINGTON |
| | 15 | 7/29/99 | VS. NEW YORK (OT) |
| HALF | 13 | 6/1/01 | VS. LOS ANGELES |
| QUARTER | 7 | 8/8/06 | @ CHICAGO |
| | 7 | 6/9/06 | VS. SEATTLE |
| | 7 | 6/3/06 | VS. CHARLOTTE |
| OVERTIME | 2 | 6/23/11 | @ CHICAGO * |
| SEASON | 320 | 2001 | |

| GAME | TOTAL | DATE | OPPONENT |
|----------|-------|---------|---------------------|
| | 27 | 6/7/00 | @ CLEVELAND (OT) |
| | 26 | 7/15/06 | @ SACRAMENTO |
| | 25 | 7/19/09 | VS. INDIANA |
| | 25 | 7/6/07 | @ PHOENIX (20T) |
| | 24 | 6/17/12 | @ ATLANTA* |
| HALF | 16 | 6/15/00 | @ MINNESOTA |
| QUARTER | 12 | 7/19/09 | VS. INDIANA |
| OVERTIME | 4 | 6/8/02 | VS. CLEVELAND (30T) |
| | 4 | 7/27/01 | @ MIAMI |
| SEASON | 540 | 2007 | |

BLOCKED SHOTS

| GAME | TOTAL | DATE | OPPONENT |
|----------|-------|---------|-----------------|
| | 11 | 6/30/06 | VS. DETROIT |
| | 10 | 6/4/05 | VS. SAN ANTONIO |
| | 10 | 8/25/03 | @ INDIANA |
| | 10 | 7/19/00 | VS. DETROIT |
| | 10 | 6/24/00 | VS. CHARLOTTE |
| HALF | 8 | 6/4/05 | VS. SAN ANTONIO |
| QUARTER | 6 | 6/30/06 | VS. DETROIT |
| OVERTIME | 2 | 7/10/01 | VS. MIAMI |
| SEASON | 156 | 2007 | |

CONNECTICUT SUN TEAM LOWS

| POINTS | | | | |
|---|--|---|--|--|
| GAME HALF QUARTER OVERTIME SEASON | TOTAL 41 45 46 47 50 50 16 6 1 2,140 | DATE 6/27/01 8/1/03 5/27/08 7/30/01 7/8/03 7/16/99 7/8/03 7/9/11 7/30/09 2001 | OPPONENT VS. CLEVELAND VS. WASHINGTON VS. INDIANA @ CLEVELAND @ DETROIT WS. CHARLOTTE @ DETROIT @ MINNESOTA @ INDIANA | |
| SCORING AVI | ERAGE | 66.9 | 2001 | |
| MADE FIEL | .D GOALS | | | |
| GAME | TOTAL 15 | DATE 8/1/03 | Opponent VS. Washington | |
| | 15 16 17 | 6/27/01 7/30/05 5/27/08 | VS. CLEVELAND VS. DETROIT VS. INDIANA | |
| HALF | 17 5 5 | 6/14/03 6/27/10 7/17/04 | @ CLEVELAND @ NEW YORK @ HOUSTON | |
| QUARTER Overtime | 5 2 0 | 6/28/00 8/11/11 8/22/10 | VS. MIAMI VS. SAN ANTONIO @ New York | |
| SEASON | 0 768 | 7/30/09 2001 | @ INDIANA | |
| FIFI D GOA | L ATTEMPTS | s | _ | |
| | | | ODDONENT | |
| GAME | TOTAL 43 44 45 45 45 46 46 | DATE 7/30/00 8/9/03 8/25/03 7/7/99 8/7/01 7/16/99 | OPPONENT @ PORTLAND @ CHARLOTTE @ INDIANA VS. MINNESOTA @ CHARLOTTE VS. CHARLOTTE | |
| HALF QUARTER Overtime Season | 16 8 4 1,869 | 6/28/00 7/19/09 7/12/00 1999 | VS. MIAMI VS. INDIANA @ Cleveland | |

FIFLD GOAL DEPCENTAGE

| FIELD GUA | L PERCENTAGE | | |
|---|---|---|---|
| GAME SEASON | TOTAL .238 (15-63) .262 (17-65) .263 (15-57) .264 (19-72) .271 (16-59) .401 (768-1,914 | DATE 8/1/03 5/27/08 6/27/01 7/8/03 7/30/05) 2001 | OPPONENT VS. WASHINGTON VS. INDIANA VS. CLEVELAND @ DETROIT VS. DETROIT |
| MADE THR | EE-POINT FIEL | D GOALS | |
| GAME | TOTAL | DATE | OPPONENT |
| | 0 0 1 | 5/22/04 6/26/00 7/28/11 | VS. PHOENIX VS. HOUSTON VS. INDIANA* |
| HALF QUARTER OVERTIME SEASON | 0 0 0 130 | MANY TIMES MANY TIMES MANY TIMES 2005 | |
| | INT FIELD GOA | | _ |
| CAME | TOTAL | DATE | ODDONENT |
| GAME | TOTAL 4 5 6 6 | DATE 5/28/05 9/3/04 5/22/05 6/25/05 6/27/02 | OPPONENT VS. PHOENIX VS. NEW YORK @ WASHINGTON @ PHOENIX @ SEATTLE |
| HALF Quarter Overtime | 0 0 0 | 8/21/99 MANY TIMES 7/11/09 | @ DETROIT VS. DETROIT * |
| SEASON | 373 | 2005 | VS. DEIROII |
| THREE-PO | INT FIELD GOA | L PERCENTA | GE |
| GAME SEASON | TOTAL .000 (0-11) .000 (0-9) .063 (1-16) .071 (1-14) .071 (1-14) .315 (145-461) | DATE 5/22/04 6/26/00 7/28/11 6/6/08 6/24/05 2002 | OPPONENT VS. PHOENIX VS. HOUSTON VS. INDIANA VS. MINNESOTA @ SACRAMENTO |
| MADE FREI | THKUWS | | |
| GAME HALF QUARTER OVERTIME SEASON | TOTAL 2 2 3 4 0 0 0 397 | DATE 8/17/07 8/15/07 7/30/01 7/27/00 8/16/12 9/6/11 MANY TIMES 2000 | OPPONENT @ NEW YORK @ INDIANA @ CLEVELAND @ SACRAMENTO @ NEW YORK* @ ATLANTA* |

*MOST RECENT

*MOST RECENT



2013 MEDIA GUIDE | 132

ConnecticutSun.com

ConnecticutSun.com

FREE THROW ATTEMPTS

| GAME | TOTAL | DATE | OPPONENT |
|----------|-------|------------|-----------------|
| | 2 | 8/15/07 | @ INDIANA |
| | 4 | 8/17/07 | @ NEW YORK |
| | 4 | 7/30/01 | @ CLEVELAND |
| | 5 | 8/16/12 | @ NEW YORK |
| | 5 | 6/21/09 | VS. SAN ANTONIO |
| | 5 | 7/17/05 | @ MINNESOTA |
| | 5 | 7/27/00 | @ SACRAMENTO |
| HALF | 0 | 7/1/11 | VS. SEATTLE* |
| QUARTER | 0 | MANY TIMES | |
| OVERTIME | 0 | MANY TIMES | |
| SEASON | 546 | 2000 | |

FRFF THROW PERCENTA

.412 (7-17) 7/13/05 .455 (10-22) 7/17/02 .462 (6-13) 8/1/01 .500 (7-14) 8/28/11 .692 (465-672) 1999

OPPONENT INDIANA @ CHARLOTTE VS. PORTLAND @ TUI SA*

RFROID

| GAME | TOTAL | DATE | OPPONENT |
|----------|-------|---------|----------------|
| | 16 | 7/16/99 | VS. CHARLOTTE |
| | 18 | 7/19/02 | VS. UTAH |
| | 18 | 7/8/00 | VS. SEATTLE |
| | 19 | 8/23/05 | VS. INDIANA |
| | 19 | 7/1/03 | @ NEW YORK |
| HALF | 5 | 8/12/99 | VS. CLEVELAND |
| QUARTER | 2 | 9/7/12 | VS. PHOENIX* |
| OVERTIME | 1 | 9/4/09 | VS. NEW YORK * |
| SEASON | 915 | 2002 | |

OFFENSIVE REBOUND

| GAME | TOTAL | DATE | Opponent |
|----------|--------------|-------------|-----------------|
| | 3 | 7/10/12 | @ Washington* |
| HALF | 0 | 9/7/12 | VS. PHOENIX* |
| QUARTER | 0 | MANY TIMES | |
| OVERTIME | 0 | MANY TIMES | |
| SEASON | 319 | 2000 | |

DEFENSIVE REBOUND

| GAME | TOTAL | DATE | OPPONENT |
|----------|-------|---------|---------------|
| | 11 | 9/17/04 | VS. NEW YORK |
| | 11 | 7/16/99 | VS. CHARLOTTE |
| | 12 | 8/23/05 | VS. INDIANA |
| | 12 | 7/8/00 | VS. SEATTLE |
| | 13 | 8/5/11 | @ SEATTLE* |
| HALF | 3 | 7/18/01 | VS. HOUSTON |
| QUARTER | 0 | 8/18/12 | VS. NEW YORK |
| | 0 | 6/17/06 | @ LOS ANGELES |
| OVERTIME | 1 | 7/13/12 | @ CHICAGO* |
| SEASON | 595 | 2002 | |



SEASON

TURNOVERS

530

REGULAR SEASON RECORDS

BLOCKED SH

30-POINT CI

REGULAR SEASON RECORDS

| SAME | TOTAL | DATE | OPPONENT |
|------------------|--|---|--|
| | 5 | 6/17/99 | @ DETROIT |
| | 6 | 6/21/12 | @ INDIANA |
| | 6 | 6/27/01 | VS. CLEVELAND |
| | 7 | 7/8/03 | @ DETROIT |
| | 8 | 8/11/11 | VS. SAN ANTONIO* |
| HALF | 1 | 7/13/12 | @ CHICAGO (OT) |
| | 1 | 7/8/01 | VS. DETROIT |
| QUARTER | 0 | 7/13/12 | @ CHICAGO (OT)* |
| OVERTIME | 0 | 7/20/10 | VS. NEW YORK * |
| SEASON | 446 | 2002 | |
| | FOULS | | |
| PERSONAL | | DATE | OPPONENT |
| PERSONAL GAME | TOTAL | DATE 8/26/12 | OPPONENT VS. CHICAGO |
| | total 7 | 8/26/12 | VS. CHICAGO |
| | TOTAL 7 8 | 8/26/12 8/3/06 | VS. CHICAGO VS. LOS ANGELES |
| | total 7 | 8/26/12 8/3/06 8/15/99 | VS. CHICAGO VS. LOS ANGELES VS. WASHINGTON |
| | TOTAL 7 8 8 | 8/26/12 8/3/06 | VS. CHICAGO VS. LOS ANGELES |
| | TOTAL 7 8 8 9 | 8/26/12 8/3/06 8/15/99 7/13/12 | VS. CHICAGO VS. LOS ANGELES VS. WASHINGTON @ CHICAGO (OT) |
| GAME | TOTAL 7 8 8 9 9 | 8/26/12 8/3/06 8/15/99 7/13/12 6/7/06 | VS. CHICAGO VS. LOS ANGELES VS. WASHINGTON @ CHICAGO (OT) @ NEW YORK |
| GAME Half | TOTAL 7 8 8 9 9 10 | 8/26/12 8/3/06 8/15/99 7/13/12 6/7/06 6/21/12 | VS. CHICAGO VS. LOS ANGELES VS. WASHINGTON @ CHICAGO (OT) @ NEW YORK @ INDIANA* |
| | TOTAL 7 8 8 9 9 10 2 | 8/26/12 8/3/06 8/15/99 7/13/12 6/7/06 6/21/12 7/20/10 | VS. CHICAGO VS. LOS ANGELES VS. WASHINGTON @ CHICAGO (OT) @ NEW YORK @ INDIANA* |

| STEALS | | | |
|----------|-------|------------|------------------|
| GAME | TOTAL | DATE | OPPONENT |
| | 1 | 7/7/05 | @ NEW YORK |
| | 1 | 6/22/05 | @ SEATTLE |
| | 2 | 8/3/10 | @ MINNESOTA (OT) |
| | 2 | 7/30/00 | @ PORTLAND |
| | 2 | 6/28/11 | VS. LOS ANGELES |
| HALF | 0 | MANY TIMES | |
| QUARTER | 0 | MANY TIMES | |
| OVERTIME | 0 | MANY TIMES | |
| STEALS | 211 | 2008 | |

6/25/04

2006

VS. DETROIT

| GAME | TOTAL | DATE | OPPONENT |
|----------|-------|------------|----------------|
| | 4 | 7/21/04 | @ DETROIT |
| | 4 | 8/15/99 | VS. WASHINGTON |
| | 5 | 8/2/09 | @ DETROIT |
| | 5 | 6/29/08 | VS. PHOENIX |
| | 5 | 6/1/03 | @ SAN ANTONIO |
| HALF | 0 | 8/2/09 | @ DETROIT |
| | 0 | 6/29/08 | VS. PHOENIX |
| | 0 | 8/1/03 | VS. WASHINGTON |
| QUARTER | 0 | MANY TIMES | |
| OVERTIME | 0 | 7/13/12 | @ CHICAGO* |
| SEASON | 434 | 2003 | |

| UNITE . | IVIAL | PAIL | | |
|----------|----------|-------------------|---------|---------------------|
| | 0 | MANY TIMES | | |
| HALF | 0 | MANY TIMES | | |
| QUARTER | 0 | MANY TIMES | | |
| OVERTIME | 0 | MANY TIMES | | |
| SEASON | 93 | 1999 | | |
| OPPON | ENT INDI | VIDUAL HIGHS | | |
| MINUTES | | | | |
| GAME | TOTAL | PLAYER | DATE | OPPONENT |
| Gruitz | 53 | CHASITY MELVIN | 6/8/02 | VS. CLEVELAND (30T) |
| | 50 | MERLAKIA JONES | 6/8/02 | VS. CLEVELAND (30T) |
| | 47 | LINDSEY HARDING | 8/14/09 | @ WASHINGTON (20T) |
| | 46 | SYLVIA FOWLES | 6/23/11 | @ CHICAGO (20T) |
| | 46 | JENNIFER RIZZOTTI | 6/8/02 | VS. CLEVELAND (30T) |
| | | | | |

DATE

| JU-PUIN | | | | |
|---------|-------|-----------------------|----------|------------------|
| GAME | TOTAL | PLAYER | DATE | OPPONENT |
| | 44 | BETTY LENNOX | 6/27/08 | VS. ATLANTA (OT) |
| | 36 | ANGEL MCCOUGHTRY | 7/31/11 | VS. ATLANTA |
| | 36 | DEANNA NOLAN | 7/24/07 | VS. DETROIT |
| | 35 | DEWANNA BONNER | 9/7/12 | VS. PHOENIX |
| | 35 | ANGEL MCCOUGHTRY | 9/6/11 | @ ATLANTA |
| | 35 | DIANA TAURASI | 6/16/06 | @ PHOENIX |
| | 34 | KATIE SMITH | 7/10/03 | @ MINNESOTA |
| | 33 | CANDACE PARKER | 6/13/12 | VS. LOS ANGELES |
| | 32 | ANGEL MCCOUGHTRY | 7/7/10 | @ ATLANTA (OT) |
| | 32 | IZIANE CASTRO MARQUES | 7/7/10 | @ ATLANTA (OT) |
| | 32 | ANGEL MCCOUGHTRY | 5/21/10 | @ ATLANTA |
| | 32 | REBEKKAH BRUNSON | 9/1/09 | @ SACRAMENTO |
| | 32 | KATIE DOUGLAS | 7/30/09 | @ INDIANA (OT) |
| | 32 | DIANA TAURASI | 6/18/08 | @ PHOENIX |
| | 32 | LISA LESLIE | 6/17//06 | @ LOS ANGELES |
| | 32 | TAMIKA CATCHINGS | 8/7/02 | @ INDIANA |
| | 31 | TAMIKA CATCHINGS | 6/8/12 | @ INDIANA |
| | 31 | CAPPIE PONDEXTER | 8/22/10 | @ NEW YORK (OT) |
| | 31 | LAUREN JACKSON | 8/5/10 | @ SEATTLE |
| | 31 | CANDACE DUPREE | 5/31/07 | @ CHICAGO (OT) |
| | 30 | PENNY TAYLOR | 7/6/07 | @ PHOENIX (20T) |
| | 30 | TAMIKA CATCHINGS | 9/19/04 | VS. INDIANA |
| | | | | |

| TRIPLE-DOUBLES | | | |
|---|--|----------------------------------|--|
| Total 11 Points;11 Assists;10 Rebounds 12 Points;11 Rebounds;10 Blocks | PLAYER DEANNA NOLAN MARGO DYDEK | DATE 5/21/05 6/7/01 | opponent @ Detroit @ Utah |
| DOUBLE-DOUBLES | | | |
| CAREER TOTAL | PLAYER | | |

| 11 | CHERYL FORD |
|----|------------------|
| 10 | TAMIKA CATCHINGS |
| 9 | LISA LESLIE |
| 9 | SYLIVA FOWLES |
| 7 | ERIKA DE SOUSA |
| 7 | NATALIE WILLIAMS |
| | |

| GAME | TOTAL 44 36 36 | PLAYER BETTY LENNOX ANGEL MCCOUGHTRY DEANNA NOLAN | DATE 6/27/08 7/31/11 7/24/07 | OPPONENT VS. ATLANTA (1 VS. ATLANTA VS. DETROIT |
|--------------|--|--|--|---|
| | 35 | DEWANNA BONNER | 9/7/12 | VS. PHOENIX |
| | 35 | ANGEL MCCOUGHTRY | 9/6/11 | @ ATLANTA (0 |
| | 35 | DIANA TAURASI | 6/16/06 | @ PHOENIX |
| HALF | 25 | ANGEL MCCOUGHTRY | 7/31/11 | VS. ATLANTA |
| QUARTER | 19 | ANGEL MCCOUGHTRY | 7/31/11 | VS. ATLANTA |
| OVERTIME | 12 | PENNY TAYLOR | 6/8/02 | VS. CLEVELAND |
| MADE FIEL | D GOALS | | | |
| GAME | TOTAL | PLAYER | DATE | OPPONENT |
| | 17 | BETTY LENNOX | 6/27/08 | VS. ATLANTA ((|
| | 16 | DEANNA NOLAN | 7/24/07 | VS. DETROIT |
| | 14 | ANGEL MCCOUGHTRY | 7/31/11 | VS. ATLANTA |
| | 13 | CAPPIE PONDEXTER | 8/22/10 | @ NEW YORK (|
| | 13 13 | REBEKKAH BRUNSON | 7/7/10 9/1/09 | @ ATLANTA (O @ SACRAMENT |
| | 13 | TAMIKA CATCHINGS | 8/7/02 | @ INDIANA |
| HALF | 10 | ANGEL MCCOUGHTRY | 7/31/11 | VS. ATLANTA |
| | 10 | NATALIE WILLIAMS | 7/10/99 | VS. UTAH |
| QUARTER | 7 | ANGEL MCCOUGHTRY | 9/2/12 | @ ATLANTA |
| | 7 | ANGEL MCCOUGHTRY | 7/31/11 | VS. ATLANTA |
| | 7 | IVORY LATTA | 6/12/11 | VS. TULSA |
| OVERTIME | 7 | DEANNA NOLAN | 7/24/07 | VS. DETROIT |
| OVERTIME | 4 | PENNY TAYLOR | 6/8/02 | VS. CLEVELAND |
| FIELD GOA | L ATTEMPTS | | | |
| GAME | TOTAL | PLAYER | DATE | OPPONENT |
| | 32 | BETTY LENNOX | 6/27/08 | VS. ATLANTA (C |
| | 27 | ANGEL MCCOUGHTRY | 7/31/11 | VS. ATLANTA |
| | 27 26 | ANGEL MCCOUGHTRY CAPPIE PONDEXTER | 7/7/10 8/18/11 | @ ATLANTA (0 @ NEW YORK (|
| | 20 | ANGEL MCCOUGHTRY | 7/17/10 | VS. ATLANTA |
| HALF | 20 | ALANA BEARD | 8/14/09 | @ WASHINGTO |
| QUARTER | 12 | ANGEL MCCOUGHTRY | 7/31/11 | VS. ATLANTA |
| OVERTIME | 7 | PENNY TAYLOR | 6/8/02 | VS. CLEVELAND |
| | | ALL MADE (MINIMUM 5 FIELD G | | |
| MOST FIELD | 1.000 (8-8) | JESSICA DAVENPORT | 6/11/10 | VS. INDIANA |
| MOST FIELD | | | 7/19/04 | VS. SACRAMEN |
| MOST FIELD (| 1.000 (8-8) | KARA LAWSON | c /17 /12 | |
| MOST FIELD (| 1.000 (7-7) | NNEKA OGUMIKE | 6/13/12 | |
| MOST FIELD (| | | 6/13/12 7/11/12 9/11/11 | VS. LOS ANGELI VS. WASHINGTO VS. NEW YORK |
| | 1.000 (7-7) 1.000 (6-6) | NNEKA OGUMIKE Michelle Snow Kara Braxton | 7/11/12 | VS. WASHINGT |
| | 1.000 (7-7) 1.000 (6-6) 1.000 (5-5) | NNEKA OGUMIKE Michelle Snow Kara Braxton | 7/11/12 | VS. WASHINGT VS. NEW YORK |
| | 1.000 (7-7) 1.000 (6-6) 1.000 (5-5) GOAL ATTEMPTS, | NNEKA OGUMIKE Michelle Snow Kara Braxton None Made | 7/11/12 9/11/11 | VS. WASHINGT VS. NEW YORK |
| | 1.000 (7-7) 1.000 (6-6) 1.000 (5-5) SOAL ATTEMPTS, .000 (0-10) .000 (0-10) .000 (0-8) | NNEKA OGUMIKE MICHELLE SNOW KARA BRAXTON NONE MADE NICOLE POWELL | 7/11/12 9/11/11 6/24/05 6/7/01 6/1/03 | VS. WASHINGTO VS. NEW YORK @ SACRAMENT @ UTAH @ SAN ANTONI |
| | 1.000 (7-7) 1.000 (6-6) 1.000 (5-5) 50AL ATTEMPTS, .000 (0-10) .000 (0-10) .000 (0-8) .000 (0-8) | NNEKA OGUMIKE MICHELLE SNOW KARA BRAXTON NONE MADE NICOLE POWELL ADRIENNE GOODSON MARIE FERDINAND SHALONDA ENIS | 7/11/12 9/11/11 6/24/05 6/7/01 6/1/03 7/19/99 | VS. WASHINGT VS. NEW YORK @ Sacrament @ Utah @ San Anton @ Washingto |
| | 1.000 (7-7) 1.000 (6-6) 1.000 (5-5) SOAL ATTEMPTS, .000 (0-10) .000 (0-10) .000 (0-8) | NNEKA OGUMIKE MICHELLE SNOW KARA BRAXTON NONE MADE NICOLE POWELL ADRIENNE GOODSON MARIE FERDINAND | 7/11/12 9/11/11 6/24/05 6/7/01 6/1/03 | VS. WASHINGT VS. NEW YORK @ SACRAMENT @ UTAH |



*MOST RECENT

*MOST RECENT

ConnecticutSun.com

ConnecticutSun.com



| | L PERCENTAG | | | |
|---|---|---|---|---|
| (MINIMUM 8 GAME | FIELD GOALS MA | PLAYER | DATE | ODDONENT |
| GAME | TOTAL | | | OPPONENT |
| | 1.000 (8-8) | JESSICA DAVENPORT | 6/11/10 | VS. INDIANA |
| | 1.000 (8-8) | KARA LAWSON | 7/9/04 | VS. SACRAMENTO |
| | .889 (8-9) | IZIANE CASTRO MARQUES | 5/21/10 | @ ATLANTA |
| | .889 (8-9) | LATASHA BYEARS | 6/1/01 | VS. LOS ANGELES |
| | .833 (10-12) | PENNY TAYLOR | 8/19/03 | @ CLEVELAND |
| | .833 (10-12) | JENNIFER GILLOM | 8/1/00 | @ PHOENIX |
| MADE THR | EE-POINT FIE | LD GOALS | | |
| GAME | TOTAL | PLAYER | DATE | OPPONENT |
| | 6 | DEWANNA BONNER | 9/7/12 | VS. PHOENIX |
| | 6 | IVORY LATTA | 7/6/12 | @ TULSA |
| | 6 | TAMIKA CATCHINGS | 6/8/12 | @ INDIANA |
| | 6 | MAYA MOORE | 7/9/11 | @ MINNESOTA |
| | 6 | KATIE SMITH | 7/22/04 | VS. MINNESOTA |
| | 6 | TAMIKA CATCHINGS | 7/3/02 | VS. INDIANA (OT) |
| | 6 | NIKKI MCCRAY | 5/31/00 | @ WASHINGTON |
| HALF | 5 | NICOLE POWELL | 7/28/06 | VS. SACRAMENTO |
| QUARTER | 4 | SHANNA CROSSLEY | 5/23/07 | @ SAN ANTONIO |
| | 4 | SHAMEKA CHRISTON | 5/20/06 | VS. NEW YORK |
| OVERTIME | 2 | PENNY TAYLOR | 6/8/02 | VS. CLEVELAND (30T) |
| THREE-PO | INT FIELD GO | AL ATTEMPTS | | |
| GAME | TOTAL | PLAYER | DATE | OPPONENT |
| | 13 | DIANA TAURASI | 8/7/11 | @ PHOENIX |
| | 12 | BETTY LENNOX | 6/27/08 | VS. ATLANTA (OT) |
| | 12 | RUTHIE BOLTON | 7/27/00 | @ SACRAMENTO |
| | 12 | EVA NEMCOVA | 6/7/00 | @ CLEVELAND (OT) |
| | 11 | DEWANNA BONNER | 9/7/12 | VS. PHOENIX |
| | | DIANA TAURASI | 6/29/08 | VS. PHOENIX |
| | 11 | | 0/25/00 | V3. PRIVEINIA |
| | 11 | KATIE DOLICI AS | 5/27/00 | |
| | 11 | KATIE DOUGLAS | 5/27/08 | VS. INDIANA |
| | 11 11 | SOPHIA WITHERSPOON | 7/22/02 | @ LOS ANGELES |
| | 11 11 9 | SOPHIA WITHERSPOON BECKY HAMMON | 7/22/02 7/17/09 | @ LOS ANGELES@ SAN ANTONIO |
| | 11 11 9 7 | SOPHIA WITHERSPOON BECKY HAMMON BECKY HAMMON | 7/22/02 7/17/09 7/17/09 | @ LOS ANGELES @ SAN ANTONIO @ SAN ANTONIO |
| QUARTER | 11 11 9 7 7 | SOPHIA WITHERSPOON BECKY HAMMON BECKY HAMMON SHANNA CROSSLEY | 7/22/02 7/17/09 7/17/09 5/23/07 | @ LOS ANGELES @ SAN ANTONIO @ SAN ANTONIO @ SAN ANTONIO |
| QUARTER | 11 11 9 7 | SOPHIA WITHERSPOON BECKY HAMMON BECKY HAMMON | 7/22/02 7/17/09 7/17/09 | @ LOS ANGELES @ SAN ANTONIO @ SAN ANTONIO |
| QUARTER Overtime Three-Po | 11 11 9 7 7 4 INT FIELD GO | SOPHIA WITHERSPOON BECKY HAMMON BECKY HAMMON SHANNA CROSSLEY SHAY MURPHY AL PERCENTAGE | 7/22/02 7/17/09 7/17/09 5/23/07 | @ LOS ANGELES @ SAN ANTONIO @ SAN ANTONIO @ SAN ANTONIO |
| QUARTER Overtime Thiree-PC (Minimum 4 | 11 9 7 7 4 INT FIELD GO THREE-POINT FI | SOPHIA WITHERSPOON BECKY HAMMON BECKY HAMMON SHANNA CROSSLEY SHAY MURPHY AL PERCENTAGE ELD GOALS MADE) | 7/22/02 7/17/09 7/17/09 5/23/07 7/13/12 | @ LOS ANGELES @ SAN ANTONIO @ SAN ANTONIO @ SAN ANTONIO @ CHICAGO |
| QUARTER Overtime Thiree-PC (Minimum 4 | 11 11 9 7 7 4 INT FIELD GO THREE-POINT FI TOTAL | SOPHIA WITHERSPOON BECKY HAMMON BECKY HAMMON SHANNA CROSSLEY SHAY MURPHY AL PERCENTAGE ELD GOALS MADE) PLAYER | 7/22/02 7/17/09 7/17/09 5/23/07 7/13/12 DATE | @ LOS ANGELES @ SAN ANTONIO @ SAN ANTONIO @ SAN ANTONIO @ CHICAGO OPPONENT |
| QUARTER Overtime Thiree-PC (Minimum 4 | 11 11 9 7 7 4 INT FIELD GO THREE-POINT FI TOTAL 1.000 (6-6) | SOPHIA WITHERSPOON BECKY HAMMON BECKY HAMMON SHANNA CROSSLEY SHAY MURPHY AL PERCENTAGE ELD GOALS MADE) PLAYER TAMIKA CATCHINGS | 7/22/02 7/17/09 7/17/09 5/23/07 7/13/12 DATE 7/3/02 | @ LOS ANGELES @ SAN ANTONIO @ SAN ANTONIO @ SAN ANTONIO @ CHICAGO OPPONENT VS. INDIANA |
| QUARTER Overtime Three-Po | 11 11 9 7 7 4 INT FIELD GO THREE-POINT FII TOTAL 1.000 (6-6) 1.000 (5-5) | SOPHIA WITHERSPOON BECKY HAMMON BECKY HAMMON SHANNA CROSSLEY SHAY MURPHY AL PERCENTAGE ELD GOALS MADE) PLAYER TAMIKA CATCHINGS TULLY BEVILAQUA | 7/22/02 7/17/09 7/17/09 5/23/07 7/13/12 DATE 7/3/02 7/5/08 | @ LOS ANGELES @ SAN ANTONIO @ SAN ANTONIO @ SAN ANTONIO @ CHICAGO OPPONENT VS. INDIANA @ INDIANA |
| QUARTER Overtime Thiree-PC (Minimum 4 | 11 11 9 7 7 4 INT FIELD GO THREE-POINT FII TOTAL 1.000 (6-6) 1.000 (5-5) 1.000 (5-5) | SOPHIA WITHERSPOON BECKY HAMMON BECKY HAMMON SHANNA CROSSLEY SHAY MURPHY AL PERCENTAGE ELD GOALS MADE) PLAYER TAMIKA CATCHINGS TULLY BEVILAQUA BECKY HAMMON | 7/22/02 7/17/09 7/17/09 5/23/07 7/13/12 DATE 7/3/02 7/5/08 7/31/04 | @ LOS ANGELES @ SAN ANTONIO @ SAN ANTONIO @ SAN ANTONIO @ CHICAGO OPPONENT VS. INDIANA @ INDIANA @ NEW YORK |
| QUARTER Overtime Thiree-PC (Minimum 4 | 11 11 9 7 7 4 INTEFIEUD (GO) THREE-POINT FII TOTAL 1.000 (6-6) 1.000 (5-5) 1.000 (5-5) 1.000 (5-5) | SOPHIA WITHERSPOON BECKY HAMMON BECKY HAMMON SHANNA CROSSLEY SHAY MURPHY AL PERCENTAGE ELD GOALS MADE) PLAYER TAMIKA CATCHINGS TULLY BEVILAQUA BECKY HAMMON KARA LAWSON | 7/22/02 7/17/09 7/17/09 5/23/07 7/13/12 DATE 7/3/02 7/5/08 7/31/04 7/9/04 | @ LOS ANGELES @ SAN ANTONIO @ SAN ANTONIO @ SAN ANTONIO @ CHICAGO OPPONENT VS. INDIANA @ INDIANA @ NEW YORK VS. SACRAMENTO |
| QUARTER Overtime Thiree-PC (Minimum 4 | 11 11 9 7 7 4 INTEFIEUD (GO) THREE-POINT FII TOTAL 1.000 (6-6) 1.000 (5-5) 1.000 (5-5) 1.000 (5-5) 1.000 (4-4) | SOPHIA WITHERSPOON BECKY HAMMON BECKY HAMMON SHANNA CROSSLEY SHAY MURPHY AL PERCENTAGE ELD GOALS MADE) PLAYER TAMIKA CATCHINGS TULLY BEVILAQUA BECKY HAMMON KARA LAWSON COURTNEY VANDERSLOOT | 7/22/02 7/17/09 7/17/09 5/23/07 7/13/12 DATE 7/3/02 7/5/08 7/31/04 7/9/04 6/10/11 | @ LOS ANGELES @ SAN ANTONIO @ SAN ANTONIO @ SAN ANTONIO @ CHICAGO OPPONENT VS. INDIANA @ INDIANA @ NEW YORK VS. SACRAMENTO @ CHICAGO |
| QUARTER Overtime Three-PC (Minimum 4 | 11 11 9 7 7 4 INTEFIEUD GO THREE-POINT FII TOTAL 1.000 (6-6) 1.000 (5-5) 1.000 (5-5) 1.000 (5-5) 1.000 (5-5) 1.000 (4-4) 1.000 (4-4) | SOPHIA WITHERSPOON BECKY HAMMON BECKY HAMMON SHANNA CROSSLEY SHAY MURPHY AL PERCENTAGE ELD GOALS MADE) PLAYER TAMIKA CATCHINGS TULLY BEVILAQUA BECKY HAMMON KARA LAWSON COURTNEY VANDERSLOOT MARISSA COLEMAN | 7/22/02 7/17/09 7/17/09 5/23/07 7/13/12 DATE 7/3/02 7/5/08 7/31/04 7/9/04 6/10/11 6/6/09 | @ LOS ANGELES @ SAN ANTONIO @ SAN ANTONIO @ SAN ANTONIO @ SAN ANTONIO @ CHICAGO OPPONENT VS. INDIANA @ INDIANA @ NEW YORK VS. SACRAMENTO @ CHICAGO VS. WASHINGTON |
| QUARTER Overtime Thiree-PC (Minimum 4 | 11 11 9 7 7 4 INTEFIEUD GO THREE-POINT FII TOTAL 1.000 (6-6) 1.000 (5-5) 1.000 (5-5) 1.000 (5-5) 1.000 (5-5) 1.000 (4-4) 1.000 (4-4) 1.000 (4-4) | SOPHIA WITHERSPOON BECKY HAMMON BECKY HAMMON SHANNA CROSSLEY SHAY MURPHY AL PERCENTAGE ELD GOALS MADE) PLAYER TAMIKA CATCHINGS TULLY BEVILAQUA BECKY HAMMON KARA LAWSON COURTNEY VANDERSLOOT MARISSA COLEMAN DAWN STALEY | 7/22/02 7/17/09 7/17/09 5/23/07 7/13/12 DATE 7/3/02 7/5/08 7/31/04 7/9/04 6/10/11 6/6/09 6/27/06 | @ LOS ANGELES @ SAN ANTONIO @ SAN ANTONIO @ SAN ANTONIO @ SAN ANTONIO @ CHICAGO OPPONENT VS. INDIANA @ INDIANA @ NEW YORK VS. SACRAMENTO @ CHICAGO VS. WASHINGTON VS. HOUSTON |
| QUARTER Overtime Thiree-PC (Minimum 4 | 11 11 9 7 7 4 INTEFIELD GO THREE-POINT FII TOTAL 1.000 (6-6) 1.000 (5-5) 1.000 (5-5) 1.000 (5-5) 1.000 (5-5) 1.000 (4-4) 1.000 (4-4) 1.000 (4-4) 1.000 (4-4) | SOPHIA WITHERSPOON BECKY HAMMON BECKY HAMMON SHANNA CROSSLEY SHAY MURPHY AL PERCENTAGE ELD GOALS MADE) PLAYER TAMIKA CATCHINGS TULLY BEVILAQUA BECKY HAMMON KARA LAWSON COURTNEY VANDERSLOOT MARISSA COLEMAN DAWN STALEY MERY ANDRADE | 7/22/02 7/17/09 7/17/09 5/23/07 7/13/12 DATE 7/3/02 7/5/08 7/31/04 7/9/04 6/10/11 6/6/09 6/27/06 7/12/00 | @ LOS ANGELES @ SAN ANTONIO @ SAN ANTONIO @ SAN ANTONIO @ SAN ANTONIO @ CHICAGO OPPONENT VS. INDIANA @ INDIANA @ NEW YORK VS. SACRAMENTO @ CHICAGO VS. WASHINGTON VS. HOUSTON @ CLEVELAND |
| QUARTER Overtime Three-PC (Minimum 4 | 11 11 9 7 7 4 INTEFIEUD GO THREE-POINT FII TOTAL 1.000 (6-6) 1.000 (5-5) 1.000 (5-5) 1.000 (5-5) 1.000 (5-5) 1.000 (4-4) 1.000 (4-4) 1.000 (4-4) | SOPHIA WITHERSPOON BECKY HAMMON BECKY HAMMON SHANNA CROSSLEY SHAY MURPHY AL PERCENTAGE ELD GOALS MADE) PLAYER TAMIKA CATCHINGS TULLY BEVILAQUA BECKY HAMMON KARA LAWSON COURTNEY VANDERSLOOT MARISSA COLEMAN DAWN STALEY | 7/22/02 7/17/09 7/17/09 5/23/07 7/13/12 DATE 7/3/02 7/5/08 7/31/04 7/9/04 6/10/11 6/6/09 6/27/06 | @ LOS ANGELES @ SAN ANTONIO @ SAN ANTONIO @ SAN ANTONIO @ SAN ANTONIO @ CHICAGO OPPONENT VS. INDIANA @ INDIANA @ NEW YORK VS. SACRAMENTO @ CHICAGO VS. WASHINGTON VS. HOUSTON |
| QUARTER OVERTIME ITTREEDO (MINIMUM 4 GAME | 11 11 9 7 7 4 INT FIELD GO THREE-POINT FIT TOTAL 1.000 (6-6) 1.000 (5-5) 1.000 (5-5) 1.000 (5-5) 1.000 (5-5) 1.000 (4-4) 1.000 (4-4) 1.000 (4-4) 1.000 (4-4) | SOPHIA WITHERSPOON BECKY HAMMON BECKY HAMMON SHANNA CROSSLEY SHAY MURPHY AL PERCENTAGE ELD GOALS MADE) PLAYER TAMIKA CATCHINGS TULLY BEVILAQUA BECKY HAMMON KARA LAWSON COURTNEY VANDERSLOOT MARISSA COLEMAN DAWN STALEY MERY ANDRADE | 7/22/02 7/17/09 7/17/09 5/23/07 7/13/12 DATE 7/3/02 7/5/08 7/31/04 7/9/04 6/10/11 6/6/09 6/27/06 7/12/00 8/21/99 | @ LOS ANGELES @ SAN ANTONIO @ SAN ANTONIO @ SAN ANTONIO @ SAN ANTONIO @ CHICAGO OPPONENT VS. INDIANA @ INDIANA @ NEW YORK VS. SACRAMENTO @ CHICAGO VS. WASHINGTON VS. HOUSTON @ CLEVELAND |
| QUARTER OVERTIME ITITE (MINIMUM 4 GAME | 11 11 9 7 7 4 INT FIELD GO THREE-POINT FIT TOTAL 1.000 (6-6) 1.000 (5-5) 1.000 (5-5) 1.000 (5-5) 1.000 (5-5) 1.000 (4-4) 1.000 (4-4) 1.000 (4-4) 1.000 (4-4) | SOPHIA WITHERSPOON BECKY HAMMON BECKY HAMMON SHANNA CROSSLEY SHAY MURPHY AL PERCENTAGE ELD GOALS MADE) PLAYER TAMIKA CATCHINGS TULLY BEVILAQUA BECKY HAMMON KARA LAWSON COURTNEY VANDERSLOOT MARISSA COLEMAN DAWN STALEY MERY ANDRADE JENNIFER AZZI | 7/22/02 7/17/09 7/17/09 5/23/07 7/13/12 DATE 7/3/02 7/5/08 7/31/04 7/9/04 6/10/11 6/6/09 6/27/06 7/12/00 | @ LOS ANGELES @ SAN ANTONIO @ SAN ANTONIO @ SAN ANTONIO @ SAN ANTONIO @ CHICAGO OPPONENT VS. INDIANA @ INDIANA @ NEW YORK VS. SACRAMENTO @ CHICAGO VS. WASHINGTON VS. HOUSTON @ CLEVELAND |
| QUARTER OVERTIME ITTREEDO (MINIMUM 4 GAME | 11 11 9 7 7 4 INT FIELD GO THREE-POINT FII TOTAL 1.000 (6-6) 1.000 (5-5) 1.000 (5-5) 1.000 (5-5) 1.000 (5-5) 1.000 (4-4) 1.000 (4-4) 1.000 (4-4) 1.000 (4-4) I.000 (4-4) I.000 (4-5) I.000 (5-5) I.000 (5-5) I.00 | SOPHIA WITHERSPOON BECKY HAMMON BECKY HAMMON SHANNA CROSSLEY SHAY MURPHY AL PERCENTAGE ELD GOALS MADE) PLAYER TAMIKA CATCHINGS TULLY BEVILAQUA BECKY HAMMON KARA LAWSON COURTNEY VANDERSLOOT MARISSA COLEMAN DAWN STALEY MERY ANDRADE JENNIFER AZZI | 7/22/02 7/17/09 7/17/09 5/23/07 7/13/12 DATE 7/3/02 7/5/08 7/31/04 7/9/04 6/10/11 6/6/09 6/27/06 7/12/00 8/21/99 | @ LOS ANGELES @ SAN ANTONIO @ SAN ANTONIO @ SAN ANTONIO @ CHICAGO OPPONENT VS. INDIANA @ INDIANA @ NEW YORK VS. SACRAMENTO @ CHICAGO VS. WASHINGTON VS. HOUSTON @ CLEVELAND @ DETROIT |
| (MINIMUM 4 Game | 11 11 9 7 7 4 INT FIELD GO THREE-POINT FII TOTAL 1.000 (5-5) 1.000 (5-5) 1.000 (5-5) 1.000 (5-5) 1.000 (4-4) 1.000 (4-4) 1.000 (4-4) 1.000 (4-4) 1.000 (4-4) 1.000 (4-4) 1.000 (4-4) 1.000 (4-7) | SOPHIA WITHERSPOON BECKY HAMMON BECKY HAMMON SHANNA CROSSLEY SHAY MURPHY AL PERCENTAGE ELD GOALS MADE) PLAYER TAMIKA CATCHINGS TULLY BEVILAQUA BECKY HAMMON KARA LAWSON COURTNEY VANDERSLOOT MARISSA COLEMAN DAWN STALEY MERY ANDRADE JENNIFER AZZI | 7/22/02 7/17/09 7/17/09 5/23/07 7/13/12 DATE 7/3/02 7/5/08 7/31/04 7/9/04 6/10/11 6/6/09 6/27/06 7/12/00 8/21/99 8/3/11 | @ LOS ANGELES @ SAN ANTONIO @ SAN ANTONIO @ SAN ANTONIO @ CHICAGO OPPONENT VS. INDIANA @ INDIANA @ NEW YORK VS. SACRAMENTO @ CHICAGO VS. WASHINGTON VS. HOUSTON @ CLEVELAND @ DETROIT @ LOS ANGELES |



DEBUINDO

REGULAR SEASON RECORDS

| MADE FRE | ETHROWS | | | |
|-------------------------------------|---|---|---|---|
| GAME Half Quarter Overtime | TOTAL 13 13 12 12 12 12 12 12 11 10 10 9 7 | PLAYER TAMIKA CATCHINGS MONIQUE CURRIE SWIN CASH LINDSAY WHALEN DIANA TAURASI CHAMIQUE HOLDSCLAW KATIE SMITH NICKY ANOSIKE DIANA TAURASI TAMMY SUTTON-BROWN DIANA TAURASI EPIPHANNY PRICE | DATE 7/30/09 9/13/08 7/11 8/3/10 6/25/10 6/20/04 6/15/00 8/7/09 6/16/06 7/12/02 6/16/06 6/23/11 | OPPONENT @ INDIANA (OT) VS. WASHINGTON VS. SEATTLE @ MINNESOTA (OT) VS. PHOENIX VS. WASHINGTON @ MINNESOTA @ MINNESOTA* @ PHOENIX VS. CHARLOTTE @ PHOENIX @ CHICAGO (20T) |
| FREE THRO | OW ATTEMPTS | | | |
| GAME HALF QUARTER OVERTIME | TOTAL 15 14 14 14 14 14 14 12 12 10 8 | PLAYER MONIQUE CURRIE SHAMEKA CHRISTON NICKY ANOSIKE TAMIKA CATCHINGS NICOLE OHLDE TAMIKA CATCHINGS NATALIE WILLIAMS NICKY ANOSIKE TAMIKA CATCHINGS DIANA TAURASI EPIPHANNY PRICE | DATE 9/13/08 8/21/09 8/7/09 7/30/09 7/14/04 8/25/03 7/23/00 8/7/09 8/25/03 6/16/06 6/23/11 | OPPONENT VS. WASHINGTON @ NEW YORK @ MINNESOTA @ INDIANA (OT) @ MINNESOTA @ INDIANA WS. UTAH @ MINNESOTA @ INDIANA @ PHOENIX @ CHICAGO (20T) |
| FREE THRO |)W PERCENTA | GE | | |
| GAME | D FREE THROWS M TOTAL 1.000 (12-12) 1.000 (12-12) 1.000 (12-12) 1.000 (12-12) 1.000 (10-10) 1.000 (10-10) 1.000 (10-10) 1.000 (10-10) 1.000 (10-10) 1.000 (10-10) 1.000 (10-10) | PLAYER SWIN CASH LINDSAY WHALEN KATIE SMITH SHERYL SWOOPES DIANA TAURASI TAMIKA CATCHINGS SOPHIA YOUNG TANGELA SMITH TAMMY SUTTON-BROWN WENDY PALMER-DANIEL | DATE 7/1/11 8/3/10 6/15/00 7/15/05 8/7/11 8/15/10 9/11/08 7/21/02 7/12/02 8/18/99 | OPPONENT VS. SEATTLE @ MINNESOTA (OT) @ MINNESOTA VS. HOUSTON @ PHOENIX (OT) VS. INDIANA @ SAN ANTONIO @ SACRAMENTO VS. CHARLOTTE VS. DETROIT |
| | .000 (0-4) .000 (0-4) .000 (0-2) | ARMINTIE PRICE TRACY REID Many TIMES | 8/1/09 7/27/01 | @ CHICAGO @ MIAMI |

| GAME | TOTAL | PLAYER | DATE | OPPONENT |
|----------|-------|------------------|---------|------------------|
| | 21 | CHERYL FORD | 6/22/03 | VS. DETROIT (OT) |
| | 21 | LISA LESLIE | 7/22/02 | @ LOS ANGELES |
| | 18 | ELENA BARANOVA | 8/20/05 | VS. NEW YORK |
| | 17 | MICHELLE SNOW | 6/23/11 | @ CHICAGO (20T |
| | 17 | SANCHO LYTTLE | 5/21/10 | @ ATLANTA |
| | 17 | ERIKA DESOUZA | 7/7/09 | @ ATLANTA |
| | 17 | LAUREN JACKSON | 6/22/05 | @ SEATTLE |
| HALF | 13 | RHONDA MAPP | 6/24/00 | VS. CHARLOTTE |
| QUARTER | 8 | TAMERA YOUNG | 8/9/11 | VS. CHICAGO |
| | 8 | TAMIKA CATCHINGS | 6/13/10 | @ INDIANA |
| | 8 | ERIKA DESOUZA | 7/7/09 | @ ATLANTA |
| OVERTIME | 5 | MARLIES ASKAMP | 8/9/00 | @ MIAMI (20T) |

| OFFENSIV | E REBOUND | S | | |
|----------|-----------|-----------------|---------|---------------|
| GAME | TOTAL | PLAYER | DATE | OPPONENT |
| | 10 | MARLIES ASKAMP | 8/9/00 | @ MIAMI (20T) |
| | 9 | JANELL BURSE | 6/9/06 | VS. SEATTLE |
| | 8 | TAMIKA WILLIAMS | 7/22/04 | VS. MINNESOTA |
| | 8 | TINA THOMPSON | 8/3/01 | @ HOUSTON |
| | 7 | KRYSTAL THOMAS | 9/7/12 | VS. PHOENIX* |
| HALF | 6 | MICHELLE SNOW | 7/10/12 | @ WASHINGTON* |
| QUARTER | 5 | ERIKA DESOUZA | 7/7/09 | @ ATLANTA |
| OVERTIME | 3 | DEWANNA BONNER | 8/7/11 | @ PHOENIX |
| | | | | |

| GAME | TOTAL | PLAYER | DATE | OPPONENT |
|----------|-------|------------------|-----------|------------------|
| | 17 | ELENA BARANOVA | 8/20/05 | VS. NEW YORK |
| | 17 | CHERYL FORD | 6/22/03 | VS. DETROIT (OT) |
| | 16 | MICHELLE SNOW | 6/23/11 | @ CHICAGO (20T) |
| | 16 | LISA LESLIE | 7/22/02 | @ LOS ANGELES |
| | 14 | SANCHO LYTTLE | 6/14/09 | VS. ATLANTA |
| | 14 | LISA LESLIE | 6/14/04 | @ LOS ANGELES |
| HALF | 10 | LISA LESLIE | 7/22/02 | @ LOS ANGELES |
| QUARTER | 6 | CANDACE PARKER | 6/13/12 | VS. LOS ANGELES |
| OVERTIME | 3 | TINA THOMPSON | 7/1/12 | VS. SEATTLE * |
| ASSISTS | | | | |
| GAME | TOTAL | PLAYER | DATE | OPPONENT |
| | 13 | TICHA PENICHEIRO | 7/27/00 | @ SACRAMENTO |
| | | | 0 17 10 0 | |

| | 13 | TICHA PENICHEIRO | 7/27/00 | @ SACRAMENTO |
|----------|----|----------------------|---------|------------------|
| | 12 | LINDSAY WHALEN | 8/3/10 | @ MINNESOTA (OT) |
| | 12 | TICHA PENICHEIRO | 8/8/02 | VS. SACRAMENTO |
| | 11 | COURTNEY VANDERSLOOT | 8/26/12 | VS. CHICAGO * |
| HALF | 9 | LINDSAY WHALEN | 8/3/10 | @ MINNESOTA (OT) |
| | 9 | TICHA PENICHEIRO | 8/8/02 | VS. SACRAMENTO |
| QUARTER | 8 | LINDSAY WHALEN | 8/3/10 | @ MINNESOTA (OT) |
| OVERTIME | 4 | SHALEE LEHNING | 7/7/10 | @ ATLANTA |

| GAME | TOTAL | PLAYER | DATE | OPPONENT |
|----------|-------|----------------------|---------|----------------|
| | 8 | TAMIKA CATCHINGS | 7/13/05 | @ INDIANA |
| | 7 | NICKY ANOSIKE | 8/3/10 | @ MINNESOTA (|
| | 7 | RUSHIA BROWN | 6/7/00 | @ CLEVELAND ((|
| | 6 | TAMIKA CATCHINGS | 6/11/10 | VS. INDIANA* |
| HALF | 5 | TAMIKA CATCHINGS | 6/11/10 | VS. INDIANA |
| | 5 | TAMIKA CATCHINGS | 8/9//06 | @ INDIANA |
| | 5 | TAMIKA CATCHINGS | 7/13/05 | @ INDIANA |
| | 5 | DEBBIE BLACK | 8/11/01 | VS. MIAMI |
| QUARTER | 4 | TAMIKA CATCHINGS | 7/14/10 | @ INDIANA |
| OVERTIME | 2 | NICKY ANOSIKE | 8/3/10 | @ MINNESOTA |
| | 2 | DEBBIE BLACK | 8/9/00 | @ MIAMI (20T) |
| TURNOVE | RS | | | |
| GAME | TOTAL | PLAYER | DATE | OPPONENT |
| | 9 | NIKKI TEASLEY | 6/14/04 | @ LOS ANGELES |
| | 8 | COURTNEY VANDERSLOOT | 9/9/12 | VS. CHICAGO * |
| HALF | 6 | SYLVIA FOLWES | 7/20/08 | VS. CHICAGO |
| | 6 | JANETH ARCAIN | 7/18/01 | VS. HOUSTON |
| QUARTER | 5 | CHARDE HOUSTON | 5/27/10 | VS. MINNESOTA |
| OVERTIME | 3 | SHERI SAM | 7/10/01 | VS. MIAMI |
| BLOCKED | SHOTS | | | |
| GAME | TOTAL | PLAYER | DATE | OPPONENT |
| | 10 | MARGO DYDEK | 6/7/01 | @ UTAH |
| | 7 | MARGO DYDEK | 6/13/00 | @ UTAH |
| | 5 | TAMMY SUTTON-BROWN | 7/2/09 | @ INDIANA |
| HALF | 6 | MARGO DYDEK | 6/7/01 | @ UTAH |
| | 3 | ANGEL MCCOUGHTRY | 9/6/11 | @ ATLANTA* |
| QUARTER | | | | |

| POINTS | | | |
|----------|-------|---------|---------------------|
| GAME | TOTAL | DATE | OPPONENT |
| | 111 | 8/3/10 | @ MINNESOTA (OT) |
| | 111 | 7/6/07 | @ PHOENIX (20T) |
| | 108 | 7/7/10 | @ ATLANTA (OT) |
| | 107 | 6/23/11 | @ CHICAGO (20T) |
| | 103 | 6/5/03 | @ DETROIT |
| | 102 | 6/18/08 | @ PHOENIX |
| | 101 | 6/27/08 | VS. ATLANTA (OT) |
| HALF | 58 | 8/3/10 | @ MINNESOTA (OT) |
| QUARTER | 36 | 6/3/12 | VS. WASHINGTON |
| | 36 | 8/3/10 | @ MINNESOTA (OT) |
| OVERTIME | 28 | 6/8/02 | VS. CLEVELAND (30T) |
| SEASON | 2,715 | 2010 | |

2013 MEDIA GUIDE | 136

*MOST RECENT

*MOST RECENT

ConnecticutSun.com

ConnecticutSun.com

MADE FIELD GOALS

| GAME | TOTAL | DATE | OPPONENT |
|----------|-------|---------|---------------------|
| | 43 | 6/23/11 | @ CHICAGO (20T) |
| | 43 | 7/6/07 | @ PHOENIX (20T) |
| | 41 | 7/7/10 | @ ATLANTA (OT) |
| | 40 | 7/30/10 | VS. ATLANTA |
| | 39 | 7/31/11 | VS. ATLANTA |
| | 39 | 8/3/10 | @ MINNESOTA (OT) |
| | 39 | 5/21/10 | @ ATLANTA |
| HALF | 23 | 9/11/09 | @ ATLANTA |
| | 23 | 5/26/07 | VS. LOS ANGELES |
| | 23 | 6/25/06 | @ WASHINGTON |
| QUARTER | 15 | 7/30/10 | VS. ATLANTA |
| OVERTIME | 8 | 6/8/02 | VS. CLEVELAND (30T) |
| SEASON | 1.017 | 2010 | |

FIELD GOAL ATTEMPTS

| GAME | TOTAL | DATE | OPPONENT |
|----------|-------|---------|---------------------|
| GAME | 96 | 7/6/07 | @ PHOENIX (20T) |
| | 91 | 6/27/08 | VS. ATLANTA (OT) |
| | 89 | 8/7/11 | @ PHOENIX (OT) |
| | 88 | 7/30/10 | VS. ATLANTA |
| | 88 | 7/7/10 | @ ATLANTA (OT) |
| HALF | 50 | 7/30/10 | VS. ATLANTA |
| QUARTER | 26 | 7/30/10 | VS. ATLANTA |
| | 26 | 8/30/09 | @ LOS ANGELES |
| OVERTIME | 18 | 6/8/02 | VS. CLEVELAND (30T) |
| SEASON | 2,357 | 2006 | |

FIELD GOAL PERCENTAG

| GAME | TOTAL | DATE | OPPONENT |
|--------|------------------|---------|-------------|
| GAME | .621 (36-58) | 7/1/03 | @ NEW YORK |
| | .603 (35-58) | 7/17/02 | @ CHARLOTTE |
| | .600 (30-50) | 8/10/01 | @ NEW YORK |
| | .586 (34-58) | 7/1/10 | @ CHICAGO |
| | .571 (32-56) | 8/28/11 | @ TULSA |
| | .569 (29-51) | 8/1/00 | @ PHOENIX |
| SEASON | .440 (806-1,831) | 2001 | |

MADE THREE-POINT FIELD GOALS

| GAME | TOTAL | DATE | OPPONENT |
|----------|-------|---------|---------------------|
| | 15 | 6/21/12 | @ INDIANA |
| | 15 | 7/24/10 | VS. LOS ANGELES |
| | 14 | 6/27/08 | VS. ATLANTA (OT) |
| | 12 | 8/7/11 | @ PHOENIX (OT) |
| | 12 | 8/5/11 | @ SEATTLE |
| | 12 | 8/20/05 | VS. NEW YORK |
| HALF | 9 | 6/21/12 | @ INDIANA |
| QUARTER | 6 | 9/7/12 | @ PHOENIX* |
| OVERTIME | 4 | 6/8/02 | VS. CLEVELAND (30T) |
| SEASON | 211 | 2012 | |



REGULAR SEASON RECORDS

THREE-POINT FIELD GOAL ATTEMPTS

| GAME | TOTAL | DATE | OPPONENT |
|----------|-------|---------|---------------------|
| | 33 | 8/7/11 | @ PHOENIX (OT) |
| | 32 | 6/27/08 | VS. ATLANTA (OT) |
| | 29 | 7/24/10 | VS. LOS ANGELES |
| | 29 | 7/14/10 | @ INDIANA |
| | 29 | 6/21/99 | VS. PHOENIX |
| HALF | 18 | 8/7/11 | @ PHOENIX (OT)* |
| QUARTER | 11 | 8/26/11 | VS. PHOENIX |
| | 11 | 7/1/11 | VS. SEATTLE |
| OVERTIME | 7 | 6/8/02 | VS. CLEVELAND (30T) |
| | | | |

THREE-POINT FIELD GOAL PERCENTAGE

| GAME | TOTAL | DATE | OPPONENT |
|--------|----------------|---------|----------------|
| | .833 (5-6) | 8/21/99 | @ DETROIT |
| | .750 (6-8) | 6/22/10 | VS. CHICAGO |
| | .750 (9-12) | 7/9/04 | VS. SACRAMENTO |
| | .727 (8-11) | 8/25/09 | VS. DETROIT |
| | .667 (4-6) | 6/30/04 | VS. WASHINGTON |
| SEASON | .378 (145-384) | 2004 | |

| AME | TOTAL | DATE | OPPONENT |
|----------|-------|---------|----------------|
| | 33 | 8/29/09 | @ PHOENIX |
| | 33 | 7/12/02 | VS. CHARLOTTE |
| | 33 | 6/7/01 | @ UTAH |
| | 31 | 7/30/09 | @ INDIANA (OT) |
| | 30 | 6/5/03 | @ DETROIT |
| HALF | 21 | 7/12/02 | VS. CHARLOTTE |
| QUARTER | 15 | 6/17/07 | VS. CHICAGO |
| | 15 | 6/16/06 | @ PHOENIX |
| OVERTIME | 10 | 8/3/10 | @ MINNESOTA |
| SEASON | 591 | 2009 | |

| GAME | TOTAL | DATE | OPPONENT |
|----------|-------|---------|-----------------|
| | 44 | 7/12/02 | VS. CHARLOTTE |
| | 40 | 8/29/09 | @ PHOENIX |
| | 40 | 6/7/01 | @ UTAH |
| | 37 | 6/16/06 | @ PHOENIX |
| | 37 | 6/1/02 | @ WASHINGTON |
| | 37 | 6/17/99 | @ DETROIT |
| HALF | 30 | 6/16/06 | @ PHOENIX |
| QUARTER | 23 | 6/16/06 | @ PHOENIX |
| OVERTIME | 10 | 6/23/11 | @ CHICAGO (20T) |
| SEASON | 746 | 2009 | |

FREE THROW ATTEM

| FREE THR | OW PERCENTAG | ĴΕ | | |
|-----------|----------------|---------|----------------|--|
| (MINIMUM) | 10 MADE) | | | |
| GAME | TOTAL | DATE | OPPONENT | |
| | 1.000 (16-16) | 8/30/09 | @ LOS ANGELES | |
| | 1.000 (15-15) | 7/15/08 | VS. NEW YORK | |
| | 1.000 (12-12) | 6/12/04 | @ SACRAMENTO | |
| | 1.000 (11-11) | 6/28/05 | VS. SACRAMENTO | |
| | 1.000 (11-11) | 8/3/03 | VS. INDIANA | |
| | 1.000 (10-10) | 8/26/11 | VS. PHOENIX | |
| SEASON | .792 (591-746) | 2009 | | |
| | | | | |
| REBOUND | S | | | |
| | | | | |

| GAME | TOTAL | DATE | OPPONENT |
|----------|-------|---------|---------------------|
| | 51 | 7/7/10 | @ ATLANTA (OT) |
| | 51 | 8/3/01 | @ HOUSTON |
| | 50 | 5/27/06 | VS. DETROIT (OT) |
| | 49 | 8/7/11 | @ PHOENIX (OT) |
| | 49 | 7/11/09 | VS. DETROIT (OT) |
| HALF | 30 | 8/3/01 | @ HOUSTON |
| QUARTER | 18 | 7/10/12 | @ WASHINGTON |
| OVERTIME | 12 | 6/8/02 | VS. CLEVELAND (30T) |
| SEASON | 1,274 | 2009 | |

OFFENSIVE REBOUND

| GAME | TOTAL | DATE | OPPONENT |
|----------|-------|---------|---------------------|
| SHITE | 22 | 8/3/01 | @ HOUSTON |
| | 21 | 6/18/05 | VS. DETROIT |
| | 20 | 6/17/06 | @ LOS ANGELES |
| | 20 | 7/30/02 | @ WASHINGTON |
| | 20 | 6/30/00 | @ MIAMI |
| | 20 | 6/19/99 | VS. WASHINGTON |
| HALF | 14 | 8/3/01 | @ HOUSTON |
| QUARTER | 10 | 6/28/11 | VS. LOS ANGELES* |
| OVERTIME | 5 | 8/7/11 | @ PHOENIX (OT) |
| | 5 | 6/8/02 | VS. CLEVELAND (30T) |
| SEASON | 368 | 2006 | |

| DELENZIA | REBUUND | 2 | |
|----------|---------|---------|---------------------|
| GAME | TOTAL | DATE | OPPONENT |
| | 40 | 7/7/10 | @ ATLANTA (OT) |
| | 39 | 6/1/03 | @ SAN ANTONIO |
| | 37 | 7/28/11 | VS. INDIANA |
| | 37 | 8/25/09 | VS. DETROIT |
| | 37 | 7/11/09 | VS. DETROIT (OT) |
| | 37 | 6/10/07 | VS. DETROIT |
| HALF | 23 | 7/28/09 | VS. PHOENIX |
| QUARTER | 14 | 6/10/07 | VS. DETROIT |
| OVERTIME | 7 | 7/13/08 | @ LOS ANGELES |
| | 7 | 6/8/02 | VS. CLEVELAND (30T) |
| SEASON | 0/5 | 2000 | |

| ME | TOTAL | DATE | OPPONENT |
|----------|-------|---------|------------------|
| | 30 | 7/17/02 | @ CHARLOTTE |
| | 29 | 7/1/03 | @ NEW YORK |
| | 28 | 6/23/11 | @ CHICAGO (20T) |
| | 28 | 7/7/10 | @ ATLANTA (OT) |
| | 28 | 5/31/00 | @ WASHINGTON |
| | 27 | 7/1/10 | @ CHICAGO |
| HALF | 18 | 8/3/10 | @ MINNESOTA (OT) |
| | 18 | 5/31/07 | @ CHICAGO (OT) |
| QUARTER | 10 | 8/21/11 | VS. ATLANTA* |
| OVERTIME | 5 | 8/19/11 | @ ATLANTA (OT)* |
| SEASON | 625 | 2010 | |

| GAME | TOTAL | DATE | OPPONENT |
|----------|-------|---------|------------------|
| | 34 | 6/27/08 | VS. ATLANTA (OT) |
| | 34 | 8/18/99 | VS. DETROIT |
| | 33 | 9/19/04 | VS. INDIANA |
| | 32 | 6/8/02 | VS. CLEVELAND |
| | 31 | 6/25/05 | @ PHOENIX |
| HALF | 22 | 9/19/04 | VS. INDIANA |
| QUARTER | 12 | 5/23/10 | VS. WASHINGTON |
| OVERTIME | 11 | 6/27/08 | VS. ATLANTA (OT) |
| SEASON | 703 | 2008 | |

| GAME | TOTAL | DATE | OPPONENT | |
|----------|-------|---------|------------------|--|
| | 19 | 7/13/05 | @ INDIANA | |
| | 19 | 7/17/99 | VS. SACRAMENTO | |
| | 17 | 7/15/06 | @ SACRAMENTO | |
| | 17 | 8/27/05 | @ CHARLOTTE | |
| | 17 | 8/6/05 | @ INDIANA | |
| | 17 | 6/7/00 | @ CLEVELAND (OT) | |
| HALF | 13 | 8/6/05 | @ INDIANA | |
| | 13 | 7/13/05 | @ INDIANA | |
| QUARTER | 6 | 9/19/12 | VS. INDIANA * | |
| OVERTIME | 3 | 6/7/00 | @ CLEVELAND | |
| SEASON | 298 | 2001 | | |

| GAME | TOTAL | DATE | OPPONENT |
|----------|-------|---------|---------------------|
| | 26 | 8/18/12 | VS. NEW YORK |
| | 26 | 6/14/04 | @ LOS ANGELES (OT) |
| | 26 | 5/30/02 | VS. DETROIT |
| | 25 | 7/8/02 | VS. WASHINGTON |
| | 25 | 7/24/01 | VS. WASHINGTON |
| | 25 | 7/10/01 | VS. MIAMI (OT) |
| HALF | 16 | 5/30/02 | VS. DETROIT |
| | 16 | 6/1/01 | VS. LOS ANGELES |
| QUARTER | 9 | 8/18/12 | VS. NEW YORK |
| OVERTIME | 4 | 7/12/07 | @ SACRAMENTO |
| | 4 | 6/8/02 | VS. CLEVELAND (30T) |
| SEASON | 549 | 2009 | |



*MOST RECENT

*MOST RECENT

STEALS

ConnecticutSun.com

ConnecticutSun.com

*

BLOCKED SHOTS

| GAME | TOTAL | DATE | OPPONENT |
|----------|-------|---------|----------------|
| | 10 | 7/10/01 | VS. MIAMI (OT) |
| | 10 | 6/7/01 | @ UTAH |
| | 9 | 8/19/11 | @ ATLANTA (OT) |
| | 9 | 8/30/09 | @ LOS ANGELES |
| | 8 | 7/2/09 | VS. INDIANA* |
| HALF | 7 | 7/22/04 | VS. MINNESOTA |
| | 7 | 6/26/02 | @ PORTLAND |
| QUARTER | 5 | 6/10/08 | @ MINNESOTA |
| OVERTIME | 3 | 7/29/99 | VS. NEW YORK |
| SEASON | 125 | 2009 | |

OPPONENT TEAM LOWS

POINTS

| GAME | TOTAL | DATE | OPPONENT |
|----------|-------|---------|-----------------|
| | 43 | 9/3/04 | VS. NEW YORK |
| | 47 | 8/26/05 | VS. WASHINGTON |
| | 48 | 9/4/11 | @ WASHINGTON |
| | 48 | 8/1/03 | VS. WASHINGTON |
| | 49 | 7/21/01 | VS. MINNESOTA |
| | 50 | 6/24/05 | @ SACRAMENTO |
| HALF | 17 | 7/20/07 | VS. SEATTLE |
| QUARTER | 4 | 8/3/06 | VS. LOS ANGELES |
| OVERTIME | 4 | 6/19/12 | VS. INDIANA |
| SEASON | 2.205 | 2001 | |

MADE FIELD GOALS

| GAME | TOTAL | DATE | OPPONENT |
|----------|-------|---------|---------------|
| | 16 | 7/12/02 | VS. CHARLOTTE |
| | 16 | 6/21/02 | @ DETROIT |
| | 16 | 7/21/01 | VS. MINNESOTA |
| | 16 | 7/19/99 | @ WASHINGTON |
| | 17 | 8/13/09 | VS. SEATTLE* |
| HALF | 6 | 8/13/09 | VS. SEATTLE |
| | 6 | 8/12/03 | VS. NEW YORK |
| QUARTER | 1 | 8/9/06 | @ INDIANA |
| OVERTIME | 1 | 7/28/02 | @ CLEVELAND |
| SEASON | 804 | 2002 | |

FIELD GOAL ATTEMPTS

| GAME | TOTAL | DATE | OPPONENT |
|----------|-------|---------|-----------------|
| | 45 | 7/8/02 | VS. WASHINGTON |
| | 45 | 8/11/01 | VS. MIAMI |
| | 46 | 8/23/05 | VS. INDIANA |
| | 46 | 7/12/02 | VS. CHARLOTTE |
| | 47 | 9/1/04 | @ CHARLOTTE |
| HALF | 19 | 8/11/01 | VS. MIAMI |
| QUARTER | 9 | 7/24/10 | VS. LOS ANGELES |
| | 9 | 6/13/10 | @ INDIANA |
| | 9 | 7/2/09 | @ INDIANA |
| | 9 | 7/13/08 | @ WASHINGTON |
| OVERTIME | 4 | 7/30/09 | @ INDIANA (OT) |
| SEASON | 1,831 | 2001 | |



REGULA SEASOI RECORD

REGULAR SEASON RECORDS

FIELD GOAL PERCENTAGE

| GAME | TOTAL | DATE | OPPONENT |
|--------|----------------|---------|----------------|
| | .254 (16-63) | 7/21/01 | VS. MINNESOTA |
| | .269 (18-67) | 9/4/11 | @ WASHINGTON |
| | .275 (19-69) | 8/9/11 | VS. CHICAGO |
| | .280 (21-75) | 8/27/05 | @ CHARLOTTE |
| | .281 (16-57) | 7/19/99 | @ WASHINGTON |
| | .288 (19-66) | 7/19/09 | VS. INDIANA |
| | .289 (22-76) | 8/17/10 | VS. TULSA |
| | .291 (16-55) | 6/21/02 | @ DETROIT |
| | .292 (19-65) | 8/26/05 | VS. WASHINGTON |
| SEASON | .398 (835-2,10 | 0) 2005 | |

MADE THREE-POINT FIELD GOALS

TUDEE DOINT FIELD COAL ATTE

| GAME | TOTAL | DATE | OPPONENT |
|----------|-------|------------|---------------------|
| | 0 | 8/14/09 | @ WASHINGTON (20T)* |
| HALF | 0 | MANY TIMES | |
| QUARTER | 0 | MANY TIMES | |
| OVERTIME | 0 | MANY TIMES | |
| SFASON | 122 | 2005 | |

| IHKEE-PU | VINI FIELD (| IVAL ATTEMPTS | |
|----------|--------------|---------------|---------------|
| | | | |
| GAME | TOTAL | DATE | OPPONENT |
| | 2 | 7/30/05 | VS. DETROIT |
| | 3 | 9/12/04 | VS. SEATTLE |
| | 4 | 6/20/08 | @ SACRAMENTO |
| | 4 | 6/15/07 | @ DETROIT |
| | 4 | 8/18/05 | VS. CHARLOTTE |
| | 4 | 7/15/05 | VS. HOUSTON |
| HALF | 0 | MANY TIMES | |
| QUARTER | 0 | MANY TIMES | |
| OVERTIME | 0 | MANY TIMES | |
| SEASON | 384 | 2004 | |
| | | | |

| THREE-POINT | FIELD GOAL | PERCENTAGE |
|-------------|------------|------------|

| GAME | TOTAL | DATE | OPPONENT |
|--------|----------------|---------|--------------------|
| | .000 (0-14) | 8/9/09 | VS. WASHINGTON |
| | .000 (0-8) | 8/14/09 | @ WASHINGTON (20T) |
| | .000 (0-6) | 6/25/04 | VS. DETROIT (OT) |
| | .000 (0-6) | 8/6/00 | VS. DETROIT |
| | .000 (0-5) | 9/5/08 | VS. CHICAGO |
| | .000 (0-4) | 8/18/05 | VS. CHARLOTTE |
| | .000 (0-4) | 7/15/05 | VS. HOUSTON |
| | .000 (0-2) | 7/30/05 | VS. DETROIT |
| SEASON | .305 (122-400) | 2005 | |

| MADE FREE THROW | S |
|-----------------|---|
|-----------------|---|

| GAME | TOTAL | DATE | OPPONENT |
|----------|-------|------------|--------------|
| | 2 | 6/24/03 | @ WASHINGTON |
| | 3 | 8/1/06 | VS. NEW YORK |
| | 4 | 9/16/12 | @ SEATTLE * |
| HALF | 0 | MANY TIMES | |
| QUARTER | 0 | MANY TIMES | |
| OVERTIME | 0 | 8/21/12 | VS. TULSA * |
| SEASON | 358 | 2006 | |

FREE THROW ATTEMPTS

| GAME HALF | TOTAL 2 4 5 0 | DATE 6/24/03 9/17/04 9/16/12 7/13/12 | OPPONENT @ WASHINGTON VS. NEW YORK @ SEATTLE @ CHICAGO* |
|--------------|----------------------------------|--|---|
| QUARTER | 0 | MANY TIMES | VS. TULSA* |
| Overtime | 0 | 8/21/12 | |
| Season | 495 | 2000 | |

FREE THROW PERCENTAGE

| GAME | TOTAL | DATE | OPPONENT |
|--------|----------------|---------|----------------|
| | .400 (4-10) | 7/9/00 | @ DETROIT |
| | .455 (5-11) | 6/27/06 | VS. HOUSTON |
| | .455 (5-11) | 7/22/05 | VS. CHARLOTTE |
| | .458 (11-24) | 6/30/04 | VS. WASHINGTON |
| | .462 (6-13) | 5/27/08 | VS. INDIANA |
| SEASON | .709 (431-608) | 1999 | |

REBOUNDS

OFFENSIVE REBOUN

| GAME | TOTAL | DATE | OPPONENT |
|----------|-------|---------|------------------|
| | 13 | 8/11/01 | VS. MIAMI |
| | 18 | 9/15/04 | @ CHARLOTTE |
| | 19 | 6/15/99 | VS. LOS ANGELES |
| | 20 | 9/17/04 | VS. NEW YORK |
| | 20 | 6/9/01 | VS. CHARLOTTE |
| HALF | 4 | 8/11/01 | VS. MIAMI |
| QUARTER | 2 | 7/13/11 | @ INDIANA |
| | 2 | 5/31/07 | @ CHICAGO |
| OVERTIME | 1 | 6/27/08 | VS. ATLANTA (OT) |
| SEASON | 975 | 2001 | |

| | | - | | |
|----------|-------|------------|------------------|--|
| GAME | TOTAL | DATE | OPPONENT | |
| | 1 | 5/22/04 | VS. PHOENIX | |
| | 1 | 8/11/01 | VS. MIAMI | |
| | 2 | 8/15/10 | VS. INDIANA | |
| | 2 | 7/15/08 | VS. NEW YORK | |
| | 3 | 7/6/10 | VS. SAN ANTONIO* | |
| HALF | 0 | MANY TIMES | | |
| QUARTER | 0 | MANY TIMES | | |
| OVERTIME | 0 | MANY TIMES | | |
| SEASON | 306 | 2004 | | |

| DEFENSIV | E REBOUND | S | | |
|----------|-----------|---------|----------------|--|
| GAME | TOTAL | DATE | OPPONENT | |
| GAPIE | IUIAL | | OPPONENI | |
| | 10 | 6/9/01 | VS. CHARLOTTE | |
| | 11 | 9/15/04 | @ CHARLOTTE | |
| | 11 | 7/19/03 | @ PHOENIX | |
| | 12 | 8/11/01 | VS. MIAMI | |
| | 13 | 9/13/09 | VS. INDIANA* | |
| HALF | 2 | 9/13/08 | VS. WASHINGTON | |
| QUARTER | 0 | 9/13/08 | VS. WASHINGTON | |
| OVERTIME | 0 | 5/31/07 | @ CHICAGO | |
| SEASON | 659 | 2001 | | |

ASSISTS GAME ΓΟΤΔ DATE **OPPONENT** 6/24/05 @ SACRAMENTO 7/19/99 @ WASHINGTON 6/21/02 @ DETROIT 6/15/00 @ MINNESOTA VS. SAN ANTONIO 6/21/09 HALF 6/24/05 @ SACRAMENTO 6/21/02 @ DETROIT VS. NEW YORK* QUARTER 9/11/11 6/19/12 VS. INDIANA OVERTIME SEASON 2005 495 PERSONAL FO

| GAME | TOTAL | DATE | OPPONENT |
|----------|-------|---------|----------------|
| | 8 | 7/18/01 | VS. HOUSTON |
| | 9 | 8/17/07 | @ NEW YORK |
| | 9 | 7/22/06 | @ SAN ANTONIO |
| | 10 | 8/16/12 | @ NEW YORK * |
| HALF | 3 | 9/2/12 | @ ATLANTA* |
| QUARTER | 0 | 8/7/11 | @ PHOENIX (OT) |
| OVERTIME | 0 | 8/7/11 | @ PHOENIX (OT) |
| SEASON | 600 | 2001 | |

CTEALC

TUDNOVEDC

| GAME | TOTAL | DATE | OPPONENT |
|----------|-------|------------|---------------|
| | 0 | 6/1/03 | @ SAN ANTONIC |
| | 1 | 7/19/11 | VS. NEW YORK* |
| HALF | 0 | MANY TIMES | |
| QUARTER | 0 | MANY TIMES | |
| OVERTIME | 0 | MANY TIMES | |
| SEASON | 239 | 2004 | |

| GAME | TOTAL | DATE | OPPONENT |
|-----------|-------|------------|-----------------|
| | 4 | 7/7/05 | @ NEW YORK |
| | 5 | 6/22/06 | VS. MINNESOTA |
| | 6 | 8/16/12 | @ NEW YORK |
| | 7 | 6/28/11 | VS. LOS ANGELES |
| | 7 | 6/27/10 | @ NEW YORK |
| | 7 | 7/18/08 | @ CHICAGO |
| | 7 | 7/26/03 | VS. CHARLOTTE |
| | 8 | 7/7/12 | @ MINNESOTA* |
| HALF | 1 | 6/22/06 | VS. MINNESOTA* |
| QUARTER | 0 | MANY TIMES | |
| OVERTIME | 0 | MANY TIMES | |
| EASON | 425 | 2005 | |
| BLOCKED S | SHOTS | | |
| GAME | 0 | MANY TIMES | |
| | • | | |
| HALF | 0 | MANY TIMES | |
| QUARTER | 0 | MANY TIMES | |
| OVERTIME | 0 | MANY TIMES | |

*MOST RECENT

*MOST RECENT

SEASON

79



ConnecticutSun.com

2005

2013 MEDIA GUIDE | 140

MISCELLANEOUS REGULAR SEASON RECORDS

LARGEST MARGIN OF VICTORY

| 42 (97-55) | 6/15/12 | VS. NEW YORK |
|-------------|---------|----------------|
| 34 (81-47) | 8/26/05 | VS. WASHINGTON |
| 3 (100-67) | 5/17/08 | VS. ATLANTA |
| 31 (79-48) | 9/4/11 | VS. WASHINGTON |
| 30 (91-61) | 6/19/09 | VS. CHICAGO |
| 29 (108-79) | 8/16/11 | VS. MINNESOTA |
| 29 (96-67) | 8/9/09 | VS. WASHINGTON |
| 29 (92-63) | 8/6/00 | VS. DETROIT |

LARGEST MARGIN OF DEFEAT

| 34 (95-61) | 6/21/12 | @ INDIANA |
|------------|---------|----------------------------|
| 32 (94-62) | 7/30/10 | VS. ATLANTA |
| 29 (75-46) | 5/27/08 | VS. ATLANTA VS. INDIANA |
| | | |
| 28 (84-56) | 6/14/03 | @ CLEVELAND |
| 27 (89-62) | 7/17/02 | @ CHARLOTTE |
| 26 (90-64) | 7/1/03 | @ NEW YORK |
| 26 (92-66) | 5/31/00 | @ WASHINGTON |

LARGEST LEAD AT HALFTIME

| 34 (61-27) | 6/15/12 | VS. NEW YORK |
|------------|---------|---------------|
| 29 (54-25) | 8/28/08 | @ Indiana |
| 25 (49-24) | 8/4/07 | VS. INDIANA |
| 20 (47-27) | 6/20/06 | @ CHARLOTTE |
| 20 (47-27) | 6/20/05 | @ LOS ANGELES |
| 19 (52-33) | 8/13/10 | VS. SEATTLE |

LARGEST DEFICIT AT HALFTIME

| 27 (57-30) | 6/21/12 | @ INDIANA | |
|------------|------------------------|---------------------|--|
| 24 (53-29) | 7/1/10 @ CHICAGO | | |
| 24 (41-17) | 6/8/00 VS. MINNESOTA | | |
| 23 (53-30) | 7/13/11 | 7/13/11 @ INDIANA | |
| 22 (58-36) | 8/3/10 | @ MINNESOTA (OT) | |
| 22 (46-24) | 5/27/08 | 5/27/08 VS. INDIANA | |
| 21 (39-18) | 5/23/07 AT SAN ANTONIO | | |
| 20 (47-27) | 8/30/09 | AT LOS ANGELES* | |
| | | | |

LARGEST DEFICIT AT HALFTIME OVERCOME TO WIN GAME

| 17 (TRAILED: 46-29) (WON: 82-77) | 7/8/06 | VS. PHOENIX |
|-------------------------------------|--------------|-------------|
| BEST RECORD | | |
| 26-8 (.765) 26-8 (.765) | 2006 2005 | |
| | | |

15-2 (.882)

2011



REGULAR SEASON RECORDS

REGULAR SEASON RECORDS

| BEST ROAD RECOR | D | MOST O | VERTIME GAMES IN A SE/ |
|--------------------------------------|-------------------------|----------|--|
| 3-4 (.765) | 2012 | 6 | 2009 |
| EST MONTH | | FEWEST | OVERTIME GAMES IN A S |
| 1UM 3 GAMES) 000) 000) | MAY 2012 AUGUST 2008 | 0 | 2005 |
| | | MOST O | VERTIME WINS IN A SEAS |
| ST WINNIN | G STREAK | 3 | 2012 |
| | 7/16/06-8/9/06 | 3 | 2002 |
| ONGEST HOME W | INNING STREAK | MOST O | VERTIME LOSSES IN SEAS |
| | 9/19/04-7/28/05 | 4 | 2010 2009 |
| ONGEST ROAD W | INNING STREAK | CONSEC | UTIVE OVERTIME GAMES |
| | 8/2/05-6/7/06 | 2 2 | 2011 2004 |
| VORST RECORD | | CONSEC | UTIVE DOUBLE-DIGIT WI |
| 9 (.406) | 2001 | 5 | 5/20/06 |
| VORST HOME REC | ORD | CONSEC | UTIVE DOUBLE-DIGIT LO |
| 9 (.471) | 2007 | 6 | 8/25/09 |
| ORST ROAD REC | ORD | MOST P | OINTS BY SUN STARTERS |
| .188) | 2001 | 101 | AT LOS ANGELES |
| ORST MONTH | | LEAST P | POINTS BY SUN STARTERS |
| MINIMUM 3 GAMES) -9 (.308) | 1999 | 27 27 | VS. ATLANTA 7/30/10 At Chicago 8/1/09 |
| ONGEST LOSING | TREAK | MOST P | OINTS BY SUN BENCH |
| 1 | 7/21/00-8/4/00 | 53 | @ MINNESOTA (OT) 8/3/ |
| LONGEST HOME LO | SING STREAK | LEAST | POINTS BY SUN BENCH |

6/10/07-6/26/07

LONGEST ROAD LOSING STREAK

| 8 | 8/7/09- 9/11/09 |
|---|-----------------|
| 8 | 7/12/00-8/9/00 |



N A SEASON

2009

S IN A SEASON

A SEASON

N SEASO

GAMES

GIT WINS

5/20/06-6/7/06

GIT LOSSES

8/25/09-9/11/09

RTERS

7/7/07

ARTERS

NCH

(OT) 8/3/10

LEAST POINTS BY SUN BENCH

8/1/03 VS. WASHINGTON

MOST POINTS BY OPPONENT STARTERS

106 AT PHOENIX (20T) 7/6/07

LEAST POINTS BY OPPONENT STARTERS

VS. SEATTLE 8/13/10

*MOST RECENT

ConnecticutSun.com

MOST POINTS BY OPPONENT BENCH VS. ATLANTA 7/31/11 56

LEAST POINTS BY OPPONENT BENCH

@ INDIANA 8/25/03 @ INDIANA 8/7/02

NUMBER OF TIMES IN SUN HISTOR

SEVEN PLAYERS IN DOUBLE FIGURES: 1 SIX PLAYERS IN DOUBLE FIGURES: 6 FIVE PLAYERS IN DOUBLE FIGURES: 54 ALL STARTERS IN DOUBLE FIGURES: 16 NO STARTERS IN DOUBLE FIGURES: 2 NO PLAYER IN DOUBLE FIGURES: 1 (6/27/01 VS. CLEVELAND)

NUMBER OF TIMES IN SUN OPPONENTS HISTORY.

SEVEN PLAYERS IN DOUBLE FIGURES: 0 SIX PLAYERS IN DOUBLE FIGURES: 3 FIVE PLAYERS IN DOUBLE FIGURES: 39 ALL STARTERS IN DOUBLE FIGURES: 9 NO STARTERS IN DOUBLE FIGURES: 8 NO PLAYER IN DOUBLE FIGURES: 3

HIGH SCORERS VS. OPPONENTS REGULAR SEASON

| ATLANTA | 30 | ASJHA JONES | 6/28/08 |
|-------------|----|-------------------------|-------------|
| CHARLOTTE | 29 | NYKESHA SALES | 8/9/03 |
| CHICAGO | 33 | RENEE MONTGOMERY | 6/23/11 |
| CLEVELAND | 35 | SHANNON JOHNSON | 6/8/02 (30T |
| DETROIT | 33 | LINDSAY WHALEN | 7/24/07 |
| HOUSTON | 31 | SHANNON JOHNSON | 5/30/03 |
| INDIANA | 32 | NYKESHA SALES | 8/15/07 |
| LOS ANGELES | 29 | NYKESHA SALES | 6/15/99 |
| MIAMI | 23 | TAJ MCWILLIAMS-FRANKLIN | 8/9/00 (20T |
| MINNESOTA | 33 | RENEE MONGTOMERY | 8/3/10 (OT) |
| NEW YORK | 31 | NYKESHA SALES | 8/12/03 |
| PHOENIX | 30 | KARA LAWSON | 9/12/12 |
| PORTLAND | 21 | NYKESHA SALES | 8/1/01 |
| SACRAMENTO | 31 | SHANNON JOHNSON | 7/24/99 |
| SAN ANTONIO | 26 | NYKESHA SALES | 7/24/04 |
| SEATTLE | 26 | KATIE DOUGLAS | 7/16/06 |
| TULSA | 24 | TINA CHARLES | 7/6/12 |
| UTAH | 21 | SHANNON JOHNSON | 7/19/02 |
| | 21 | NYKESHA SALES | 7/10/99 |
| | 21 | SHERI SAM | 6/12/99 |
| WASHINGTON | 33 | LINDSAY WHALEN | 7/13/08 |

*MOST RECENT

ConnecticutSun.com



OPPONENT HIGH SCORER

| ATLANTA | 44 | BETTY LENNOX | 6/27/08 |
|-------------|----|--------------------|--------------|
| CHARLOTTE | 25 | ANDREA STINSON | 6/9/01 |
| CHICAGO | 29 | CANDACE DUPREE | 5/31/07 (OT) |
| CLEVELAND | 27 | PENNY TAYLOR | 6/8/02 (30T) |
| DETROIT | 36 | DEANA NOLAN | 7/24/07 |
| HOUSTON | 25 | TINA THOMPSON | 6/7/03 |
| | 25 | SHERYL SWOOPES | 8/3/02 |
| INDIANA | 32 | KATIE DOUGLAS | 7/30/09 |
| | 32 | TAMIKA CATCHINGS | 8/7/02 |
| LOS ANGELES | 33 | CANDACE PARKER | 6/13/12 |
| MIAMI | 26 | SHERI SAM | 7/10/01 (OT) |
| MINNESOTA | 34 | KATIE SMITH | 7/10/03 |
| NEW YORK | 31 | CAPPIE PONDEXTER | 8/22/10 (OT) |
| PHOENIX | 35 | DEWANNA BONNER | 9/7/12 |
| | 35 | DIANA TAURASI | 6/16/06 |
| PORTLAND | 27 | SOPHIA WITHERSPOON | 7/30/00 |
| SACRAMENTO | 32 | REBEKKAH BRUNSON | 9/1/09 |
| SAN ANTONIO | 24 | BECKY HAMMON | 7/17/09 |
| | 24 | SOPHIA YOUNG | 9/11/08 |
| | 24 | BECKY HAMMON | 9/7/08 |
| SEATTLE | 31 | LAUREN JACKSON | 8/5/10 |
| TULSA | 26 | IVORY LATTA | 6/12/11 |
| UTAH | 23 | NATALIE WILLIAMS | 7/23/00 |
| | 23 | NATALIE WILLIAMS | 7/10/99 |
| WASHINGTON | 29 | ALANA BEARD | 6/11/06 |
| | 29 | CHAMIQUE HOLDSCLAW | 5/31/00 |
| | | | |

ALL-TIME CONNECTICUT SUN PRESEASON RECORDS

2012 PRESEASON (1-2)

| DATE 5/7 | OPPONENT NEW YORK | SCORE W 96-81 | RECORD 1-0 | HIGH SCORER Greene 12 Jones 12 | HIGH REBOUNDER MCCRAY 6 |
|--------------------|-----------------------------|-------------------------|----------------------|--------------------------------------|-----------------------------------|
| 5/10 | MINNESOTA | L 87-85 | 1-1 | LAWSON 19 | MIMS 6 |
| 5/14 | @ WASHINGTON | L 83-64 | 1-2 | JONES 17 | GRIFFIN 5 |
| | | | | | SHEGOG 5 |

2011 PRESEASON (2-1)

| DATE 5/19 | opponent China | SCORE W 101-63 | RECORD 1-0 | HIGH SCORER GREENE 13 GRIFFIN 13 | HIGH REBOUNDER CHARLES 10 | |
|--|--------------------------|--------------------------|----------------------|---|-------------------------------------|--|
| 5/25 | SAN ANTONIO | L 80-56 | 1-1 | WHITE 15 | CHARLES 17 | |
| 5/27 | SAN ANTONIO* | W 75-73 | 2-1 | CHARLES 17 | CHARLES 11 | |
| *PLAYED AT MOHEGAN SUN ARENA AT CASEY PLAZA, WILKES BARRE, PA. | | | | | | |

2010 PRESEASON (2-1)

| DATE | OPPONENT | SCORE | RECORD | HIGH SCORER | HIGH REBOUN | DER |
|------|----------------|---------------|---------|-------------|-------------|-----------|
| 5/4 | ATLANTA | W 86-79 | 1-0 | CHARLES 21 | CHARLES 9 | |
| 5/7 | POLISH NATIONA | AL TEAM | W 89-46 | 2.0 | CHARLES 15 | CHARLES 9 |
| | | | | KOTSOPOULOS | 15 | |
| 5/11 | @ NEW YORK | L 89-84 (30T) | 2-1 | CHARLES 22 | CHARLES 13 | |
| | | | | | WALKER 13 | |



REGULAR SEASON RECORDS

| DATE | OPPONENT | SCORE | RECORD | HIGH SCORER | HIGH REBOUNDER |
|---------------------------|------------------------|---------|--------|-------------|----------------|
| 5/22 | NEW YORK | W 74-62 | 1-0 | JONES 11 | BLACK 7 |
| 5/27 | @ ATLANTA | L 76-73 | 1-1 | PHILLIPS 18 | BLACK/ERVIN 6 |
| 5/31 | LOS ANGELES | L 80-77 | 1-2 | PHILLIPS 11 | LITTLES 8 |
| DATE | OPPONENT | SCORE | RECORD | HIGH SCORER | HIGH REBOUNDER |
| DAIE | | L 68-57 | 0-1 | GARDIN 8 | GARDIN/GAHAN 4 |
| | @ MINNESOTA | L 00-J/ | | | |
| DATE 5/1 5/4 | @ MINNESOTA PHOENIX | W 94-66 | 1-1 | HOLT 15 | GAHAN 10 |

| DATE | OPPONENT | SCORE | RECORD | HIGH SCORER | HIGH REBOUNDER |
|------|---------------|---------|--------|-------------|----------------|
| 5/5 | NEW YORK* | W 61-60 | 1-0 | HARDY 12 | RASMUSSEN 7 |
| 5/8 | SEATTLE | L 63-55 | 1-1 | DOUGLAS 16 | WILLINGHAM 9 |
| 5/15 | @ SAN ANTONIO | L 86-53 | 1-2 | WHALEN 14 | JONES 5 |

2001 PRESEASON (1-2)

| OPPONENT | SCORE | RECORD | VENUE | ATTENDANCE |
|-----------------|--------------------------------|--|--|--|
| VS. HOUSTON | L 68-76 | 0-1 | WATERHOUSE CENTRE | 5,072 |
| VS. LOS ANGELES | L 79-83 | 0-2 | WATERHOUSE CENTRE | 4,566 |
| AT MIAMI | W 67-56 | 1-2 | AMERICAN AIRLINES ARENA | 6,493 |
| | VS. HOUSTON VS. LOS ANGELES | VS. HOUSTON L 68-76 VS. LOS ANGELES L 79-83 | VS. HOUSTON L 68-76 0-1 VS. LOS ANGELES L 79-83 0-2 | VS. HOUSTON L 68-76 0-1 WATERHOUSE CENTRE VS. LOS ANGELES L 79-83 0-2 WATERHOUSE CENTRE |

2000 PRESEASON (2-1)

| DATE | OPPONENT | SCORE | RECORD | VENUE | ATTENDANCE |
|------|--------------|---------|--------|-------------------|------------|
| 5/20 | AT INDIANA | W 82-71 | 1-0 | MACKEY ARENA | 3,765 |
| 5/24 | VS. NEW YORK | W 83-81 | 2-0 | WATERHOUSE CENTRE | 5,509 |
| 5/26 | vs. Indiana | L 73-80 | 2-1 | WATERHOUSE CENTRE | 6,471 |

1999 PRESEASON (2-0)

| DATE | OPPONENT | SCORE | RECORD | VENUE | ATTENDANCE |
|------|---------------|---------|--------|---------------------------|------------|
| 5/4 | AT MINNESOTA | W 80-76 | 1-0 | MIDWEST WIRELESS CIVIC CE | NTER 2,017 |
| 5/6 | VS. MINNESOTA | W 81-71 | 2-0 | ORLANDO ARENA | 7,042 |

2006 PRESEASON (1-2)

| DATE | OPPONENT | SCORE | RECORD | HIGH SCORER | HIGH REBOUNDER |
|------|--------------------------------|----------|--------|-------------|--------------------------|
| 5/7 | DETROIT | L 77-58 | 0-1 | CAREY 10 | JONES 8 |
| 5/9 | AT SACRAMENTO* | L 74-73 | 0-2 | SALES 19 | JONES 7 |
| 5/13 | AT PHOENIX | W 96-85 | 1-2 | SALES 30 | MCWILLIAMS-FRANKLIN 9 |
| 5715 | AT THE PIT IN AI BUQUERQUE, NM | VV 90-07 | 172 | JALLO JU | I'IC WILLIAPIST RAINKLIN |

2005 PRESEASON (3-1)

| DATE | OPPONENT | SCORE | RECORD | HIGH SCORER | HIGH REBOUNDER |
|------|-------------|---------|--------|------------------|------------------------|
| 5/1 | MINNESOTA | W 76-71 | 1-0 | WHALEN 13 | WILLINGHAM 7 |
| 5/8 | CHARLOTTE | W 69-64 | 2-0 | JONES 15 | JONES 6 |
| 5/12 | @ HOUSTON | L 67-57 | 2-1 | WHALEN/ SALES 14 | SALES/ DYDEK 6 |
| 5/14 | @ MINNESOTA | W 91-66 | 3-1 | WHALEN 16 | MCWILLIAMS -FRANKLIN 9 |

2004 PRESEASON (0-3)

| DATE | OPPONENT | SCORE | RECORD | HIGH SCORER | HIGH REBOUNDER |
|------|---------------------------|---------|--------|----------------------|------------------------|
| 5/8 | VS. CHINESE NATIONAL TEAM | L 87-85 | 0-1 | DEREVJANIK 13 | COLEMAN 9 |
| 5/11 | AT HOUSTON | L 84-71 | 0-2 | DOUGLAS 13/ SALES 13 | COLEMAN 6 |
| 5/13 | VS. LOS ANGELES | L 77-51 | 0-3 | SALES 12 | MCWILLIAMS -FRANKLIN 7 |

2003 PRESEASON (1-2)

| DATE | OPPONENT | SCORE | RECORD | HIGH SCORER | HIGH REBOUNDER |
|------|--------------|---------|--------|------------------------|----------------|
| 5/6 | VS. NEW YORK | L 73-81 | 0-1 | S. JOHNSON 19 | LOBO 7 |
| 5/11 | AT CHARLOTTE | W 65-64 | 1-1 | MCWILLIAMS-FRANKLIN 14 | DOUGLAS 9 |
| 5/15 | VS. HOUSTON | L 72-79 | 1-2 | SALES 20 | S. JOHNSON 7 |

2002 PRESEASON (2-1)

| DATE | OPPONENT | SCORE | RECORD | HIGH SCORER | HIGH REBOUNDER |
|------|-----------------|---------|--------|---------------|----------------|
| 5/11 | VS. MIAMI | W 67-59 | 1-0 | S. JOHNSON 13 | WYCKOFF 11 |
| 5/19 | VS. LOS ANGELES | L 75-85 | 1-1 | SALES 26 | DOUGLAS 7 |
| 5/21 | AT HOUSTON | W 72-79 | 2-1 | SALES 14 | WYCKOFF 8 |



*MOST RECENT

ConnecticutSun.com

NUS Mohegan Sun Arena ConnecticutSun.com



ONIO

ALLISON HIGHTOWER

odida

-

20-POINT CLUB

| GAME | TOTAL | PLAYER | DATE | OPPONENT |
|--|---|---|---|--|
| | 32 | NYKESHA SALES | 10/10/04 | @ SEATTLE |
| | 27 | KATIE DOUGLAS | 8/27/07 | @ INDIANA |
| | 27 | LINDSAY WHALEN | 9/2/05 | VS. DETROIT |
| | 25 | TINA CHARLES | 9/29/12 | @ NEW YORK |
| | 25 | NYKESHA SALES | 8/23/07 | VS. INDIANA |
| | 24 | TAJ MCWILLIAMS-FRANKLIN | 9/15/05 | VS. SACRAMENTO |
| | 24 | TAJ MCWILLIAMS-FRANKLIN | 9/8/05 | VS. INDIANA |
| | 23 | NYKESHA SALES | 9/14/05 | VS. SACRAMENTO |
| | 22 | LINDSAY WHALEN | 8/18/06 | @ WASHINGTON |
| | 22 | NYKESHA SALES | 9/5/03 | VS. DETROIT |
| | 21 | ASJHA JONES | 8/25/07 | @ INDIANA |
| | 21 | LINDSAY WHALEN | 8/27/07 | @ INDIANA |
| | 21 | ASJHA JONES | 9/20/05 | @ SACRAMENTO |
| | 21 | LINDSAY WHALEN | 9/27/04 | VS. WASHINGTON |
| | 20 | ASJHA JONES | 9/29/12 | @ NEW YORK |
| | 20 | ASJHA JONES | 8/23/07 | VS. INDIANA |
| | 20 | TAJ MCWILLIAMS-FRANKLIN | 8/28/03 | VS. CHARLOTTE |
| | | | -,, | |
| DOUBLE-I | OUBLES | | | |
| | | | | |
| | | | | |
| TOTAL | | PLAYER | DATE | OPPONENT |
| total 18 points; 10 |) REBOUNDS | Player Tina Charles | DATE 10/11/12 | opponent VS. Indiana |
| 18 POINTS; 10 | | | | |
| 18 POINTS; 10 17 POINTS; 10 |) REBOUNDS | TINA CHARLES | 10/11/12 | VS. INDIANA |
| 18 POINTS; 10 |) REBOUNDS 5 REBOUNDS | TINA CHARLES ASJHA JONES | 10/11/12 10/8/12 | VS. INDIANA @ INDIANA |
| 18 POINTS; 10 17 Points; 10 18 Points; 19 |) REBOUNDS 5 REBOUNDS 4 REBOUNDS | TINA CHARLES ASJHA JONES TINA CHARLES | 10/11/12 10/8/12 10/5/12 | vs. Indiana @ Indiana vs. Indiana |
| 18 POINTS; 10 17 POINTS; 10 18 POINTS; 19 25 POINTS; 1 13 POINTS; 17 |) REBOUNDS 5 REBOUNDS 4 REBOUNDS 7 REBOUNDS | TINA CHARLES ASJHA JONES TINA CHARLES TINA CHARLES | 10/11/12 10/8/12 10/5/12 9/29/12 9/18/11 | VS. INDIANA @ INDIANA VS. INDIANA @ NEW YORK |
| 18 POINTS; 10 17 POINTS; 10 18 POINTS; 19 25 POINTS; 1 13 POINTS; 17 18 POINTS; 11 |) REBOUNDS 5 REBOUNDS 4 REBOUNDS 7 REBOUNDS REBOUNDS | TINA CHARLES ASJHA JONES TINA CHARLES TINA CHARLES TINA CHARLES | 10/11/12 10/8/12 10/5/12 9/29/12 9/18/11 9/22/08 | VS. INDIANA @ INDIANA VS. INDIANA @ NEW YORK @ Atlanta VS. NEW YORK |
| 18 POINTS; 10 17 POINTS; 10 18 POINTS; 15 25 POINTS; 1- 13 POINTS; 11 21 POINTS; 10 |) REBOUNDS 5 REBOUNDS 4 REBOUNDS 7 REBOUNDS 8 REBOUNDS 9 REBOUNDS 9 REBOUNDS | TINA CHARLES ASJHA JONES TINA CHARLES TINA CHARLES TINA CHARLES ASJHA JONES LINDSAY WHALEN | 10/11/12 10/8/12 10/5/12 9/29/12 9/18/11 9/22/08 8/27/07 | VS. INDIANA @ INDIANA VS. INDIANA @ NEW YORK @ ATLANTA VS. NEW YORK @ INDIANA (OT) |
| 18 POINTS; 10 17 POINTS; 10 18 POINTS; 15 25 POINTS; 1- 13 POINTS; 11 21 POINTS; 10 |) REBOUNDS 5 REBOUNDS 4 REBOUNDS 7 REBOUNDS 8 REBOUNDS 0 REBOUNDS 0 REBOUNDS | TINA CHARLES ASJHA JONES TINA CHARLES TINA CHARLES TINA CHARLES ASJHA JONES | 10/11/12 10/8/12 10/5/12 9/29/12 9/18/11 9/22/08 8/27/07 8/23/07 | VS. INDIANA @ INDIANA VS. INDIANA @ NEW YORK @ ATLANTA VS. NEW YORK @ INDIANA (OT) VS. INDIANA (30T) |
| 18 POINTS; 10 17 POINTS; 10 18 POINTS; 15 25 POINTS; 17 13 POINTS; 17 18 POINTS; 11 21 POINTS; 10 20 POINTS; 11 13 POINTS; 10 |) REBOUNDS 5 REBOUNDS 4 REBOUNDS 7 REBOUNDS REBOUNDS 0 REBOUNDS 0 REBOUNDS 0 REBOUNDS 0 REBOUNDS 0 ASSISTS | TINA CHARLES ASJHA JONES TINA CHARLES TINA CHARLES TINA CHARLES ASJHA JONES LINDSAY WHALEN ASJHA JONES | 10/11/12 10/8/12 10/5/12 9/29/12 9/18/11 9/22/08 8/27/07 8/23/07 8/23/07 | VS. INDIANA @ INDIANA VS. INDIANA @ NEW YORK @ ATLANTA VS. NEW YORK @ INDIANA (OT) VS. INDIANA (30T) VS. INDIANA (30T) |
| 18 POINTS; 10 17 POINTS; 11 18 POINTS; 15 25 POINTS; 17 13 POINTS; 17 18 POINTS; 11 21 POINTS; 10 20 POINTS; 11 13 POINTS; 10 11 POINTS; 11 |) REBOUNDS 5 REBOUNDS 4 REBOUNDS 7 REBOUNDS REBOUNDS 0 REBOUNDS 0 REBOUNDS 0 REBOUNDS 0 ASSISTS REBOUNDS | TINA CHARLES ASJHA JONES TINA CHARLES TINA CHARLES TINA CHARLES ASJHA JONES LINDSAY WHALEN ASJHA JONES LINDSAY WHALEN | 10/11/12 10/8/12 10/5/12 9/29/12 9/18/11 9/22/08 8/27/07 8/23/07 8/23/07 8/23/07 | VS. INDIANA @ INDIANA VS. INDIANA @ NEW YORK @ ATLANTA VS. NEW YORK @ INDIANA (OT) VS. INDIANA (30T) |
| 18 POINTS; 10 17 POINTS; 10 18 POINTS; 12 25 POINTS; 1 13 POINTS; 17 18 POINTS; 11 21 POINTS; 10 20 POINTS; 10 13 POINTS; 10 11 POINTS; 11 12 POINTS; 14 |) REBOUNDS 5 REBOUNDS 4 REBOUNDS 7 REBOUNDS 9 REBOUNDS 9 REBOUNDS 9 ASSISTS REBOUNDS 1 REBOUNDS 1 REBOUNDS | TINA CHARLES ASJHA JONES TINA CHARLES TINA CHARLES TINA CHARLES ASJHA JONES LINDSAY WHALEN ASJHA JONES LINDSAY WHALEN MARGO DYDEK TAJ MCWILLIAMS-FRANKLIN | 10/11/12 10/8/12 10/5/12 9/29/12 9/18/11 9/22/08 8/27/07 8/23/07 8/23/07 8/23/07 8/23/07 8/20/06 | VS. INDIANA @ INDIANA VS. INDIANA @ NEW YORK @ ATLANTA VS. NEW YORK @ INDIANA (OT) VS. INDIANA (30T) VS. INDIANA (30T) VS. INDIANA (30T) VS. WASHINGTON |
| 18 POINTS; 10 17 POINTS; 11 18 POINTS; 15 25 POINTS; 17 13 POINTS; 17 18 POINTS; 11 21 POINTS; 10 20 POINTS; 11 13 POINTS; 10 11 POINTS; 11 |) REBOUNDS 5 REBOUNDS 4 REBOUNDS 7 REBOUNDS 9 REBOUNDS 9 REBOUNDS 9 ASSISTS REBOUNDS 1 REBOUNDS 1 REBOUNDS 4 REBOUNDS | TINA CHARLES ASJHA JONES TINA CHARLES TINA CHARLES TINA CHARLES ASJHA JONES LINDSAY WHALEN ASJHA JONES LINDSAY WHALEN MARGO DYDEK | 10/11/12 10/8/12 10/5/12 9/29/12 9/18/11 9/22/08 8/27/07 8/23/07 8/23/07 8/23/07 | VS. INDIANA @ INDIANA VS. INDIANA @ NEW YORK @ ATLANTA VS. NEW YORK @ INDIANA (OT) VS. INDIANA (30T) VS. INDIANA (30T) VS. INDIANA (30T) VS. WASHINGTON @ WASHINGTON |
| 18 POINTS; 10 17 POINTS; 10 18 POINTS; 12 25 POINTS; 1 13 POINTS; 17 18 POINTS; 11 21 POINTS; 10 20 POINTS; 10 11 POINTS; 11 12 POINTS; 14 10 POINTS; 14 10 POINTS; 10 |) REBOUNDS 5 REBOUNDS 4 REBOUNDS 7 REBOUNDS 9 REBOUNDS 9 REBOUNDS 9 ASSISTS 8 REBOUNDS 1 REBOUNDS 1 REBOUNDS 4 REBOUNDS 9 REBOUNDS 9 REBOUNDS | TINA CHARLES ASJHA JONES TINA CHARLES TINA CHARLES TINA CHARLES ASJHA JONES LINDSAY WHALEN ASJHA JONES LINDSAY WHALEN MARGO DYDEK TAJ MCWILLIAMS-FRANKLIN TAJ MCWILLIAMS-FRANKLIN | 10/11/12 10/8/12 10/5/12 9/29/12 9/18/11 9/22/08 8/27/07 8/23/07 8/23/07 8/23/07 8/20/06 8/18/06 9/20/05 | VS. INDIANA @ INDIANA VS. INDIANA @ NEW YORK @ ATLANTA VS. NEW YORK @ INDIANA (OT) VS. INDIANA (30T) VS. INDIANA (30T) VS. INDIANA (30T) VS. WASHINGTON |
| 18 POINTS; 10 17 POINTS; 10 18 POINTS; 12 25 POINTS; 1 13 POINTS; 17 18 POINTS; 17 18 POINTS; 10 20 POINTS; 10 10 POINTS; 10 10 POINTS; 14 10 POINTS; 10 16 POINTS; 12 |) REBOUNDS 5 REBOUNDS 4 REBOUNDS 7 REBOUNDS 9 REBOUNDS 9 REBOUNDS 9 ASSISTS 8 REBOUNDS 1 REBOUNDS 1 REBOUNDS 1 REBOUNDS 3 REBOUNDS 3 REBOUNDS 3 REBOUNDS 3 REBOUNDS | TINA CHARLES ASJHA JONES TINA CHARLES TINA CHARLES TINA CHARLES ASJHA JONES LINDSAY WHALEN ASJHA JONES LINDSAY WHALEN MARGO DYDEK TAJ MCWILLIAMS-FRANKLIN TAJ MCWILLIAMS-FRANKLIN TAJ MCWILLIAMS-FRANKLIN | 10/11/12 10/8/12 10/5/12 9/29/12 9/18/11 9/22/08 8/27/07 8/23/07 8/23/07 8/23/07 8/23/07 8/20/06 8/18/06 | VS. INDIANA @ INDIANA VS. INDIANA @ NEW YORK @ ATLANTA VS. NEW YORK @ INDIANA (OT) VS. INDIANA (OT) VS. INDIANA (3OT) VS. INDIANA (3OT) VS. INDIANA (3OT) VS. WASHINGTON @ WASHINGTON @ SACRAMENTO |
| 18 POINTS; 10 17 POINTS; 10 18 POINTS; 19 25 POINTS; 17 13 POINTS; 17 18 POINTS; 17 18 POINTS; 10 20 POINTS; 10 20 POINTS; 10 13 POINTS; 10 10 POINTS; 14 10 POINTS; 14 10 POINTS; 12 14 POINTS; 10 |) REBOUNDS 5 REBOUNDS 4 REBOUNDS 7 REBOUNDS 9 REBOUNDS 9 REBOUNDS 9 REBOUNDS 9 ASSISTS 8 REBOUNDS 1 REBOUNDS 1 REBOUNDS 5 REBOUNDS 5 REBOUNDS 5 REBOUNDS 5 REBOUNDS 5 REBOUNDS 5 REBOUNDS 5 REBOUNDS 5 REBOUNDS 5 REBOUNDS | TINA CHARLES ASJHA JONES TINA CHARLES TINA CHARLES TINA CHARLES ASJHA JONES LINDSAY WHALEN ASJHA JONES LINDSAY WHALEN MARGO DYDEK TAJ MCWILLIAMS-FRANKLIN TAJ MCWILLIAMS-FRANKLIN TAJ MCWILLIAMS-FRANKLIN | 10/11/12 10/8/12 10/5/12 9/29/12 9/18/11 9/22/08 8/27/07 8/23/07 8/23/07 8/23/07 8/23/07 8/20/06 8/18/06 9/20/05 9/18/05 10/1/04 | VS. INDIANA @ INDIANA VS. INDIANA @ NEW YORK @ ATLANTA VS. NEW YORK @ INDIANA (OT) VS. INDIANA (OT) VS. INDIANA (3OT) VS. INDIANA (3OT) VS. INDIANA (3OT) VS. WASHINGTON @ WASHINGTON @ SACRAMENTO @ SACRAMENTO |
| 18 POINTS; 10 17 POINTS; 10 18 POINTS; 19 25 POINTS; 17 13 POINTS; 17 18 POINTS; 17 18 POINTS; 10 20 POINTS; 10 13 POINTS; 10 11 POINTS; 10 10 POINTS; 11 10 |) REBOUNDS 5 REBOUNDS 4 REBOUNDS 7 REBOUNDS 7 REBOUNDS 9 REBOUNDS 0 REBOUNDS 0 ASSISTS 8 REBOUNDS 1 REBOUNDS 1 REBOUNDS 5 REBOUNDS 5 REBOUNDS 5 REBOUNDS 1 REBOUNDS 1 REBOUNDS 1 REBOUNDS 1 REBOUNDS 1 REBOUNDS | TINA CHARLES ASJHA JONES TINA CHARLES TINA CHARLES TINA CHARLES ASJHA JONES LINDSAY WHALEN ASJHA JONES LINDSAY WHALEN MARGO DYDEK TAJ MCWILLIAMS-FRANKLIN TAJ MCWILLIAMS-FRANKLIN TAJ MCWILLIAMS-FRANKLIN TAJ MCWILLIAMS-FRANKLIN | 10/11/12 10/8/12 10/5/12 9/29/12 9/18/11 9/22/08 8/27/07 8/23/07 8/23/07 8/23/07 8/20/06 8/18/06 9/20/05 9/18/05 10/1/04 9/29/04 | VS. INDIANA @ INDIANA VS. INDIANA @ NEW YORK @ ATLANTA VS. NEW YORK @ INDIANA (OT) VS. INDIANA (OT) VS. INDIANA (OT) VS. INDIANA (OT) VS. INDIANA (OT) VS. INDIANA (OT) VS. WASHINGTON @ WASHINGTON @ SACRAMENTO @ NEW YORK |
| 18 POINTS; 10 17 POINTS; 10 18 POINTS; 19 25 POINTS; 17 13 POINTS; 17 18 POINTS; 17 18 POINTS; 10 20 POINTS; 10 20 POINTS; 10 13 POINTS; 10 10 POINTS; 14 10 POINTS; 14 10 POINTS; 12 14 POINTS; 10 |) REBOUNDS 5 REBOUNDS 4 REBOUNDS 7 REBOUNDS 8 REBOUNDS 9 REBOUNDS 0 REBOUNDS 0 ASSISTS REBOUNDS 1 REBOUNDS 1 REBOUNDS 5 REBOUNDS 5 REBOUNDS 9 REBOUNDS 1 REBOUNDS 5 REBOUNDS | TINA CHARLES ASIHA JONES TINA CHARLES TINA CHARLES TINA CHARLES ASIHA JONES LINDSAY WHALEN ASIHA JONES LINDSAY WHALEN MARGO DYDEK TAJ MCWILLIAMS-FRANKLIN TAJ MCWILLIAMS-FRANKLIN TAJ MCWILLIAMS-FRANKLIN TAJ MCWILLIAMS-FRANKLIN TAJ MCWILLIAMS-FRANKLIN | 10/11/12 10/8/12 10/5/12 9/29/12 9/18/11 9/22/08 8/27/07 8/23/07 8/23/07 8/23/07 8/23/07 8/20/06 8/18/06 9/20/05 9/18/05 10/1/04 | VS. INDIANA @ INDIANA VS. INDIANA @ NEW YORK @ ATLANTA VS. NEW YORK @ INDIANA (0T) VS. INDIANA (30T) VS. INDIANA (30T) VS. INDIANA (30T) VS. INDIANA (30T) VS. WASHINGTON @ WASHINGTON @ SACRAMENTO @ SACRAMENTO @ NEW YORK VS. WASHINGTON |

GAME

| TOTAL | PLAYER |
|-------|--------|
| | |

- 34 ASJHA JONES
- NYKESHA SALES 28
- TAJ MCWILLIAMS-FRANKLIN 27 **KATIE DOUGLAS**
- LINDSAY WHALEN 26

TOTAL PLAYER

- 1,024 NYKESHA SALES
- 928 TAJ MCWILLIAMS-FRANKLIN 910 KATIE DOUGLAS
- 885 ASJHA JONES
- 829 LINDSAY WHALEN



POINTS

| PLAYER | |
|-------------------------|---|
| TAJ MCWILLIAMS-FRANKLIN | |
| NYKESHA SALES | |
| ASJHA JONES | |
| LINDSAY WHALEN | |
| KATIE DOUGLAS | |
| NATIE DUUGLAS | |
| | TAJ MCWILLIAMS-FRANKLIN Nykesha Sales Asjha Jones Lindsay Whalen |

SCORING AVERAGE (MINIMUM 10 GAMES) PLAYER GP AVG. POINTS TAJ MCWILLIAMS-FRANKLIN 28 382 13.6 328 12.6 LINDSAY WHATEN 26 NYKESHA SALES 375 12.1 307 KATIE DOUGLAS 27 11.4 ASJHA JONES 34 356 10.5

FIELD GOALS MADE

- TOTAL PLAYER
- 153 ASJHA JONES 152
- TAJ MCWILLIAMS-FRANKLIN 132 NYKESHA SALES
- 100 KATIE DOUGLAS
- 94 LINDSAY WHALEN

FIELD GOALS ATTEMPTED

| TOTAL | PLAYER |
|-------|-------------------------|
| 353 | ASJHA JONES |
| 343 | NYKESHA SALES |
| 329 | TAJ MCWILLIAMS-FRANKLIN |
| 260 | KATIE DOUGLAS |
| 251 | LINDSAY WHALEN |

FIELD GOAL PERCENTAGE

| | - | | | | |
|-------------------------------|---------|------|--|--|--|
| (MINIMUM 20 MADE FIELD GOALS) | | | | | |
| PLAYER | FGM-A | FG% | | | |
| TAJ MCWILLIAMS-FRANKLIN | 152-329 | .462 | | | |
| WENDY PALMER | 31-71 | .437 | | | |
| KARA LAWSON | 27-62 | .435 | | | |
| ASJHA JONES | 153-353 | .433 | | | |
| TINA CHARLES | 48-113 | .425 | | | |
| MARGO DYDFK | 46-111 | 414 | | | |

THREE-POINT FIELD GOALS MAD

| TOTAL | PLAYER | |
|-------|--------|--|

- KATIE DOUGLAS 45 40
- NYKESHA SALES LINDSAY WHALEN 20
- 17 KARA LAWSON
- 10 RENEE MONTGOMERY ERIN PHILLIPS 10

THREE-POINT FIELD GOALS ATTEMPTED

| TOTAL | PLAYER |
|-------|----------------|
| 142 | KATIE DOUGLAS |
| 107 | NYKESHA SALES |
| 72 | LINDSAY WHALEN |

- WHALEN KARA LAWSON
- 37 RENEE MONTGOMERY
- 26 23 SHANNON JOHNSON

*MOST RECENT

*MOST RECENT

ConnecticutSun.com

| THREE-POINT FIELD GOAL PERCENTAGE | | | |
|-----------------------------------|--------|------|--|
| | | | |
| (MINIMUM 5 FIELD GOALS | MADE) | | |
| PLAYER | FGM-A | FG% | |
| ERIN PHILLIPS | 10-19 | .526 | |
| KARA LAWSON | 17-37 | .459 | |
| RENEE MONTGOMERY | 10-26 | .385 | |
| ALLISON HIGHTOWER | 5-13 | .385 | |
| NYKESHA SALES | 40-107 | .374 | |
| TAN WHITE | 5-14 | .357 | |
| KATIE DOUGLAS | 45-142 | .317 | |
| BROOKE WYCKOFF | 5-16 | .313 | |
| NO2NHOI NONNAH2 | 7-23 | 304 | |

| FREE THI | ROWS MADE | | |
|--------------|---------------------|------------------|-------|
| TOTAL | PLAYER | | |
| 120 | LINDSAY W | /HALEN | |
| 75 | TAJ MCWIL | LIAMS-FRANKLIN | |
| 71 | NYKESHA | SALES | |
| 52 | KATIE DOU | GLAS | |
| 48 | ASJHA JON | IES | |
| FREE THI | ROWS ATTEM | PTED | |
| TOTAL | PLAYER | | |
| 101AL 151 | PLATER LINDSAY W | /HALEN | |
| 97 | | I IAMS-FRANKI IN | |
| 97 97 | NYKESHA | | |
| 17 | KATIF DOU | 571220 | |
| 76 | ASJHA JON | IES | |
| | | | |
| | ROW PERCEN | | |
| | 10 FREE THROW | | |
| PLAYER | | FGM-A | FG% |
| | SUN NUS | 17-18 | 944 |
| | | 1/ 10 | .944 |
| | NTGOMERY | 12-14 | .857 |
| | NTGOMERY | | 10 11 |

MARGO DYDEK REBOUND

NYKESHA SALES

| MS-FRANKLIN |
|--------------------|
| |
| S |
| S |
| |
| |

TAJ MC-WILLIAMS-FRANKLIN 75-97

.773

.732

.692

71-97

18-26

| TOTAL | AVERAGE |
|-------|------------------------------|
| 74 | 10.6 |
| 234 | 8.4 |
| 97 | 6.1 |
| 162 | 4.8 |
| 33 | 4.7 |
| 142 | 4.6 |
| | 74 234 97 162 33 |



CAREER PLAYOFF LEADERS



OFFENSIVE REBOUNDS

| TOTAL | PLAYER |
|-------|-------------------------|
| 72 | TAJ MCWILLIAMS-FRANKLIN |
| 61 | ASJHA JONES |
| 35 | NYKESHA SALES |
| 35 | KATIE DOUGLAS |
| 28 | TINA CHARLES |
| 23 | MARGO DYDEK |
| | |

DEFENSIVE REBOUNDS

| TOTAL | PLAYER |
|-------|-------------------------|
| 162 | TAJ MCWILLIAMS-FRANKLIN |
| 107 | NYKESHA SALES |
| 101 | ASJHA JONES |
| 77 | LINDSAY WHALEN |
| 75 | KATIE DOUGLAS |
| | |

ASSISTS

| TOTAL | PLAYER |
|-------|-------------------------|
| 102 | LINDSAY WHALEN |
| 72 | KATIE DOUGLAS |
| 66 | NYKESHA SALES |
| 60 | ASJHA JONES |
| 49 | TAJ MCWILLIAMS-FRANKLIN |

ASSIST AVERAGE (MINIMUM 25)

| PLAYER | TOTAL | AVERAGE |
|------------------|-------|---------|
| SHANNON JOHNSON | 33 | 4.7 |
| LINDSAY WHALEN | 102 | 3.9 |
| RENEE MONTGOMERY | 26 | 3.7 |
| KARA LAWSON | 26 | 3.7 |
| KATIE DOUGLAS | 72 | 2.6 |
| NYKESHA SALES | 66 | 2.1 |

PERSONAL FOULS

| TOTAL | PLAYER |
|-------|-------------------------|
| 84 | ASJHA JONES |
| 82 | NYKESHA SALES |
| 80 | TAJ MCWILLIAMS-FRANKLIN |
| 60 | LINDSAY WHALEN |
| 53 | KATIE DOUGLAS |

STEALS

| TOTAL | PLAYER |
|-------|-------------------------|
| 57 | NYKESHA SALES |
| 31 | TAJ MCWILLIAMS-FRANKLIN |
| 38 | KATIE DOUGLAS |
| 26 | LINDSAY WHALEN |
| 21 | ASJHA JONES |

TURNOVERS

| TOTAL | PLAYER |
|-------|-------------------------|
| 73 | LINDSAY WHALEN |
| 64 | ASJHA JONES |
| 63 | NYKESHA SALES |
| 51 | KATIE DOUGLAS |
| 49 | TAJ MCWILLIAMS-FRANKLIN |
| | |



PLAYOFF RECORDS

CAREER PLAYOFF LEADERS

DATE

9/2/05

9/27/04

9/5/03

9/29/04

9/8/05

OPPONENT

VS. DETROIT

VS. DETROIT

@ INDIANA

VS. WASHINGTON

VS. WASHINGTON

BLOCKED SHOTS

| TOTAL | PLAYER |
|-------|-------------------------|
| 35 | MARGO DYDEK |
| 26 | TAJ MCWILLIAMS-FRANKLIN |
| 20 | NYKESHA SALES |
| 18 | TINA CHARLES |
| 15 | ASJHA JONES |

CONNECTICUT SUN INDIVIDUAL HIGHS

PLAYER DATE OPPONENT TOTAL **KATIE DOUGLAS** 8/27/07 VS. INDIANA (30T) 48 LINDSAY WHALEN 8/23/07 VS. INDIANA (30T) VS. INDIANA (30T) ASJHA JONES 8/23/07 47 8/23/07 NYKESHA SALES VS. INDIANA (30T) 47 ASJHA JONES 8/27/07 @ INDIANA (OT) 11 **KATIE DOUGLAS** @ INDIANA (OT) 8/23/07 43 POINTS GAME TOTA PLAYER DATE **OPPONENT** NYKESHA SALES 10/10/04 @ SEATTLE 32 **KATIE DOUGLAS** 8/27/07 @ INDIANA (OT) LINDSAY WHALEN 9/2/05 VS. DETROIT 9/29/12 @ NEW YORK TINA CHARLES 8/23/07 VS. INDIANA (30T) NYKESHA SALES HAIF NYKESHA SALES 10/10/04 @ SEATTLE OUARTER ASIHA IONES 9/29/12 @ NEW YORK LINDSAY WHALEN @ INDIANA (OT) 8/27/07 **OVERTIME KATIE DOUGLAS** 8/27/07 @ INDIANA (OT) LINDSAY WHALEN 8/23/07 VS. INDIANA (30T) **KATIE DOUGLAS** 9/10/05 VS. INDIANA (OT) SINGLE POSTSEASON SCORING AVERAGE 18.6 TINA CHARLES 2012 17.3 2007 **KATIE DOUGLAS** 16.3 TAJ MCWILLIAMS-FRANKLIN 2003 15.9 TAJ MCWILLIAMS-FRANKLIN 2005 15.6 2007 ASTHA TONES MADE FIELD GOALS TOTA PLAYER DATE **OPPONENT** @ SEATTLE NYKESHA SALES 10/10/04 14 TINA CHARLES 9/29/12 @ NEW YORK ASJHA JONES 8/27/07 @ INDIANA (OT) LINDSAY WHAI FN 8/27/07 @ INDIANA (OT)

@ INDIANA (OT)

VS. INDIANA (30T)

@ WASHINGTON

@ SEATTLE

@ NFW YORK

@ INDIANA (OT)

8/27/07

8/23/07

8/18/06

10/10/04

9/29/12

8/27/07

FIELD GOAL ATTEMPTS

| GAME | TOTAL | PLAYER | DATE | OPPONENT |
|---------|-------------|------------------|-------------|-------------------|
| 22 | ASJHA JONES | 8/23/07 | VS. INDIANA | (30T) |
| | 22 | NYKESHA SALES | 10/10/04 | @ SEATTLE |
| | 21 | ASJHA JONES | 9/18/11 | @ ATLANTA |
| | 21 | KATIE DOUGLAS | 8/23/07 | VS. INDIANA (30T) |
| | 21 | ADRIENNE JOHNSON | 8/13/00 | @ CLEVELAND |
| HALF | 14 | ADRIENNE JOHNSON | 8/13/00 | @ CLEVELAND |
| QUARTER | 8 | ASJHA JONES | 9/16/11 | VS. ATLANTA |
| | 8 | TINA CHARLES | 9/16/11 | VS. ATLANTA |
| | 8 | LINDSAY WHALEN | 8/27/07 | @ INDIANA (OT) |
| OT | 4 | LINDSAY WHALEN | 8/23/07 | VS. INDIANA (30T) |

| FIELD GO | AL PERCENTAG | E | | |
|----------|------------------|-------------------------|----------|---------------|
| (MINIMUM | SEVEN FIELD GOAL | S MADE) | | |
| GAME | TOTAL | PLAYER | DATE | OPPONENT |
| | 1.000 (7-7) | TAJ MCWILLIAMS-FRANKLIN | 8/11/00 | VS. CLEVELAND |
| | .700 (7-10) | ASJHA JONES | 10/8/12 | @ INDIANA |
| | .677 (8-12) | ASJHA JONES | 9/29/12 | @ NEW YORK |
| | .667 (8-12) | ASJHA JONES | 9/20/05 | @ SACRAMENTO |
| | .636 (14-22) | NYKESHA SALES | 10/10/04 | @ SEATTLE |
| | .636 (7-11) | TAJ MCWILLIAMS-FRANKLIN | 9/18/05 | @ SACRAMENTO |
| | .636 (7-11) | TAJ MCWILLIAMS-FRANKLIN | 8/28/03 | VS. CHARLOTTE |

MADE THREE-POINT FIELD GOALS

| GAME | TOTAL | PLAYER | DATE | OPPONENT |
|----------|-------------|------------------|----------|-------------------|
| | 5 | KATIE DOUGLAS | 8/27/07 | @ INDIANA (OT) |
| | 4 | KARA LAWSON | 9/29/12 | @ NEW YORK |
| | 4 | NYKESHA SALES | 9/14/05 | VS. SACRAMENTO |
| | 4 | KATIE DOUGLAS | 8/31/05 | @ DETROIT |
| | 4 | NYKESHA SALES | 10/10/04 | @ SEATTLE |
| | 4 | SHANNON JOHNSON | 9/7/03 | @ DETROIT |
| HALF | 3 | KARA LAWSON | 9/29/12 | @ NEW YORK * |
| QUARTER | 2 | KARA LAWSON | 10/11/12 | VS. INDIANA * |
| | 2 | RENEE MONTGOMERY | 10/11/12 | VS. INDIANA * |
| OVERTIME | 1 | KATIE DOUGLAS | 8/27/07 | @ INDIANA (OT) * |
| THREE-PO | INT FIELD (| GOAL ATTEMPTS | | |
| GAME | TOTAL | PLAYER | DATE | OPPONENT |
| | 12 | KATIE DOUGLAS | 8/27/07 | @ INDIANA (OT) |
| | 12 | KATIE DOUGLAS | 8/23/07 | VS. INDIANA (30T) |
| | 9 | KARA LAWSON | 9/29/12 | @ NEW YORK |
| | 9 | KATIE DOUGLAS | 8/27/06 | VS. DETROIT |
| | 9 | KATIE DOUGLAS | 8/20/06 | VS. WASHINGTON |
| | 8 | KARA LAWSON | 10/11/12 | VS. INDIANA |

| | 9 | KATIE DOUGLAS | 8/20/06 | VS. WASHINGTON | |
|----------|---|----------------|----------|-------------------|--|
| | 8 | KARA LAWSON | 10/11/12 | VS. INDIANA | |
| | 8 | KATIE DOUGLAS | 8/31/05 | @ DETROIT | |
| HALF | 7 | KARA LAWSON | 9/29/112 | @ NEW YORK | |
| QUARTER | 4 | KARA LAWSON | 9/29/12 | @ NEW YORK * | |
| OVERTIME | 3 | LINDSAY WHALEN | 8/23/07 | VS. INDIANA (30T) | |
| | | | | | |

| THREE POINT FIELD GOAL PERCENTAGE | | | | | | | |
|-----------------------------------|-------------|----------------|----------|---------------------|--|--|--|
| (MINIMUM THREE FIELD GOALS MADE) | | | | | | | |
| GAME | TOTAL | PLAYER | DATE | OPPONENT | | | |
| | 1.000 (3-3) | NYKESHA SALES | 9/10/05 | VS. INDIANA (OT) | | | |
| | .750 (3-4) | TAN WHITE | 10/5/12 | VS. INDIANA | | | |
| | .750 (3-4) | BROOKE WYCKOFF | 9/15/05 | VS. SACRAMENTO (OT) | | | |
| | .667 (4-6) | NYKESHA SALES | 10/10/04 | @ SEATTLE | | | |
| | .600 (3-5) | KARA LAWSON | 10/8/12 | @ INDIANA | | | |
| | .600 (3-5) | NYKESHA SALES | 9/15/05 | VS. SACRAMENTO (OT) | | | |
| | .600 (3-5) | NYKESHA SALES | 10/12/04 | @ SEATTLE | | | |

*MOST RECENT

*MOST RECENT

GAME

HALF

0T

OUARTER

MADE FREE THRO

TOTAL

15

15

10

PLAYER

LINDSAY WHALEN

LINDSAY WHALEN

LINDSAY WHALEN

TAJ MCWILLIAMS-FRANKLIN

NYKESHA SALES

GAME

| | 2013 media guide 148 |
|-----|------------------------|
| SUN | |

KATIE DOUGLAS

ASJHA JONES

LINDSAY WHALEN

NYKESHA SALES

ASJHA JONES

NYKESHA SALES

HALF

QUARTER

OVERTIME

ConnecticutSun.com

ConnecticutSun.com

TINA CHARLES

MARGO DYDEK

TINA CHARLES

TINA CHARLES

TINA CHARLES

MARGO DYDEK

ASJHA JONES

TAJ MCWILLIAMS-FRANKLIN

10/5/12

8/20/06

10/1/04

10/11/12

10/5/12

10/11/12

8/20/06

8/23/07

VS. INDIANA

VS. WASHINGTON

@ NEW YORK

VS. INDIANA *

VS. INDIANA

VS. INDIANA

VS. WASHINGTON

VS. INDIANA (30T)*

| HALF | 11 | LINDSAY WHALEN | 9/27/04 | VS. WASHINGTON | |
|-----------------------------------|--|---|---|--|--|
| QUARTER | 6 | TINA CHARLES | 10/5/12 | VS. INDIANA | |
| OVERTIME | 5 | KATIE DOUGLAS | 9/10/05 | VS. INDIANA | |
| FREE THRO | OW ATTEMPTS | | | | |
| GAME | 17 | LINDSAY WHALEN | 9/2/05 | VS. DETROIT | |
| | 16 | LINDSAY WHALEN | 9/27/04 | VS. WASHINGTON | |
| | 12 | LINDSAY WHALEN | 8/20/06 | VS. WASHINGTON | |
| | 11 | TAJ MCWILLIAMS-FRANKLIN | 9/15/05 | VS. SACRAMENTO (C | |
| | 10 | LINDSAY WHALEN | 9/10/05 | VS. INDIANA (OT)* | |
| HALF | 12 | LINDSAY WHALEN | 9/27/04 | VS. WASHINGTON | |
| QUARTER | 8 | LINDSAY WHALEN | 8/20/06 | VS. WASHINGTON | |
| OVERTIME | 8 | KATIE DOUGLAS | 9/10/05 | VS. INDIANA | |
| | | | | | |
| FREE THRO | DW PERCENTA | GE | | | |
| | | | | | |
| | GHT FREE THROW | · · · | | | |
| (MINIMUM EI Game | 1.000 (10-10) | NYKESHA SALES | 9/5/03 | VS. DETROIT | |
| | 1.000 (10-10) 1.000 (9-9) | NYKESHA SALES Taj mcwilliams-franklin | 9/8/05 | @ INDIANA | |
| | 1.000 (10-10) 1.000 (9-9) .938 (15-16) | NYKESHA SALES Taj mcwilliams-franklin Lindsay whalen | 9/8/05 9/27/04 | @ INDIANA VS. WASHINGTON | |
| | 1.000 (10-10) 1.000 (9-9) .938 (15-16) .900 (9-10) | NYKESHA SALES Taj McWilliams-Franklin Lindsay Whalen Lindsay Whalen | 9/8/05 9/27/04 9/29/04 | @ INDIANA VS. WASHINGTON VS. WASHINGTON | |
| | 1.000 (10-10) 1.000 (9-9) .938 (15-16) | NYKESHA SALES Taj mcwilliams-franklin Lindsay whalen | 9/8/05 9/27/04 | @ INDIANA VS. WASHINGTON | |
| GAME | 1.000 (10-10) 1.000 (9-9) .938 (15-16) .900 (9-10) .882 (15-17) | NYKESHA SALES Taj McWilliams-Franklin Lindsay Whalen Lindsay Whalen | 9/8/05 9/27/04 9/29/04 | @ INDIANA VS. WASHINGTON VS. WASHINGTON | |
| | 1.000 (10-10) 1.000 (9-9) .938 (15-16) .900 (9-10) .882 (15-17) | NYKESHA SALES TAJ MCWILLIAMS-FRANKLIN LINDSAY WHALEN LINDSAY WHALEN LINDSAY WHALEN | 9/8/05 9/27/04 9/29/04 9/2/05 | @ INDIANA VS. WASHINGTON VS. WASHINGTON VS. DETROIT | |
| GAME REBOUND | 1.000 (10-10) 1.000 (9-9) .938 (15-16) .900 (9-10) .882 (15-17) | NYKESHA SALES Taj McWilliams-Franklin Lindsay Whalen Lindsay Whalen | 9/8/05 9/27/04 9/29/04 | @ INDIANA VS. WASHINGTON VS. WASHINGTON VS. DETROIT @ ATLANTA | |
| GAME REBOUND | 1.000 (10-10) 1.000 (9-9) .938 (15-16) .900 (9-10) .882 (15-17) S 17 | NYKESHA SALES TAJ MCWILLIAMS-FRANKLIN LINDSAY WHALEN LINDSAY WHALEN LINDSAY WHALEN TINA CHARLES | 9/8/05 9/27/04 9/29/04 9/2/05 9/18/11 | @ INDIANA VS. WASHINGTON VS. WASHINGTON VS. DETROIT | |
| GAME REBOUND | 1.000 (10-10) 1.000 (9-9) .938 (15-16) .900 (9-10) .882 (15-17) S 17 16 | NYKESHA SALES TAJ MCWILLIAMS-FRANKLIN LINDSAY WHALEN LINDSAY WHALEN LINDSAY WHALEN TINA CHARLES TAJ MCWILLIAMS-FRANKLIN | 9/8/05 9/27/04 9/29/04 9/2/05 9/18/11 9/15/05 | @ INDIANA VS. WASHINGTON VS. WASHINGTON VS. DETROIT @ ATLANTA VS. SACRAMENTO (C | |
| GAME REBOUND | 1.000 (10-10) 1.000 (9-9) .938 (15-16) .900 (9-10) .882 (15-17) S 17 16 15 | NYKESHA SALES TAJ MCWILLIAMS-FRANKLIN LINDSAY WHALEN LINDSAY WHALEN LINDSAY WHALEN TINA CHARLES TAJ MCWILLIAMS-FRANKLIN TINA CHARLES | 9/8/05 9/27/04 9/29/04 9/2/05 9/18/11 9/15/05 10/5/12 | @ INDIANA VS. WASHINGTON VS. WASHINGTON VS. DETROIT @ ATLANTA VS. SACRAMENTO (C VS. INDIANA | |
| GAME REBOUND | 1.000 (10-10) 1.000 (9-9) .938 (15-16) .900 (9-10) .882 (15-17) S 17 16 15 14 | NYKESHA SALES TAJ MCWILLIAMS-FRANKLIN LINDSAY WHALEN LINDSAY WHALEN LINDSAY WHALEN TINA CHARLES TAJ MCWILLIAMS-FRANKLIN TINA CHARLES TINA CHARLES | 9/8/05 9/27/04 9/29/04 9/2/05 9/18/11 9/15/05 10/5/12 9/29/12 | @ INDIANA VS. WASHINGTON VS. WASHINGTON VS. DETROIT @ ATLANTA VS. SACRAMENTO (C VS. INDIANA @ NEW YORK | |
| GAME REBOUND | 1.000 (10-10) 1.000 (9-9) .938 (15-16) .900 (9-10) .882 (15-17) S 17 16 15 14 14 14 | NYKESHA SALES TAJ MCWILLIAMS-FRANKLIN LINDSAY WHALEN LINDSAY WHALEN LINDSAY WHALEN TINA CHARLES TAJ MCWILLIAMS-FRANKLIN TINA CHARLES TINA CHARLES TINA CHARLES TAJ MCWILLIAMS-FRANKLIN | 9/8/05 9/27/04 9/29/04 9/2/05 9/18/11 9/15/05 10/5/12 9/29/12 8/20/06 | @ INDIANA VS. WASHINGTON VS. WASHINGTON VS. DETROIT @ ATLANTA VS. SACRAMENTO (C VS. INDIANA @ NEW YORK VS. WASHINGTON | |
| GAME (<u>Rebound)</u> Game | 1.000 (10-10) 1.000 (9-9) .938 (15-16) .900 (9-10) .882 (15-17) S 17 16 15 14 14 14 14 | NYKESHA SALES TAJ MCWILLIAMS-FRANKLIN LINDSAY WHALEN LINDSAY WHALEN LINDSAY WHALEN TINA CHARLES TAJ MCWILLIAMS-FRANKLIN TINA CHARLES TINA CHARLES TAJ MCWILLIAMS-FRANKLIN TAJ MCWILLIAMS-FRANKLIN | 9/8/05 9/27/04 9/29/04 9/2/05 9/18/11 9/15/05 10/5/12 9/29/12 8/20/06 8/18/06 | @ INDIANA VS. WASHINGTON VS. DETROIT @ ATLANTA VS. SACRAMENTO (C VS. INDIANA @ NEW YORK VS. WASHINGTON @ WASHINGTON | |
| GAME (<u>Rebound)</u> Game | 1.000 (10-10) 1.000 (9-9) .938 (15-16) .900 (9-10) .882 (15-17) S 17 16 15 14 14 14 14 10 | NYKESHA SALES TAJ MCWILLIAMS-FRANKLIN LINDSAY WHALEN LINDSAY WHALEN LINDSAY WHALEN TINA CHARLES TAJ MCWILLIAMS-FRANKLIN TINA CHARLES TAJ MCWILLIAMS-FRANKLIN TAJ MCWILLIAMS-FRANKLIN TAJ MCWILLIAMS-FRANKLIN TAJ MCWILLIAMS-FRANKLIN TINA CHARLES | 9/8/05 9/27/04 9/29/04 9/2/05 9/18/11 9/15/05 10/5/12 9/29/12 8/20/06 8/18/06 9/18/11 | @ INDIANA VS. WASHINGTON VS. DETROIT @ ATLANTA WS. SACRAMENTO (O VS. INDIANA @ NEW YORK VS. WASHINGTON @ WASHINGTON @ ATLANTA | |

CAREER PLAYOFF LEADERS



DEFENSIVE REBOUND

| GAME Half Quarter Ot | 13 12 10 10 10 10 8 7 6 | TINA CHARLES TAJ MCWILLIAMS-FRANKLIN TINA CHARLES TAJ MCWILLIAMS-FRANKLIN TAJ MCWILLIAMS-FRANKLIN TINA CHARLES TINA CHARLES TIAJ MCWILLIAMS-FRANKLIN | 9/18/11 9/15/05 9/29/12 8/18/06 9/18/05 9/1/03 9/18/11 9/18/11 9/15/05 | @ ATLANTA VS. SACRAMENTO (OT) @ NEW YORK @ WASHINGTON @ SACRAMENTO @ DETROIT @ ATLANTA @ ATLANTA @ ATLANTA VS. SACRAMENTO |
|---------------------------------------|---|---|---|--|
| ASSISTS | | | | |
| GAME GAME HALF QUARTER OT | 10 9 8 7 7 7 7 4 4 3 | LINDSAY WHALEN LINDSAY WHALEN SHANNON JOHNSON RENEE MONTGOMERY LINDSAY WHALEN SHANNON JOHNSON ALLISON HIGHTOWER ALLISON HIGHTOWER ASJHA JONES | 8/23/07 10/8/04 8/30/03 10/5/12 10/10/04 8/13/00 8/13/00 10/5/12 9/29/12 8/27/07 | VS. INDIANA (30T) VS. SEATLE @ CHARLOTTE VS. INDIANA @ SEATLE @ CLEVELAND @ CLEVELAND VS. INDIANA @ NEW YORK @ INDIANA (0T) |
| STEALS | | | | |
| GAME Half Quarter Ot | 8 7 4 5 5 4 2 | KATIE DOUGLAS NYKESHA SALES NYKESHA SALES KATIE DOUGLAS NYKESHA SALES KATIE DOUGLAS KATIE DOUGLAS | 8/23/07 9/27/04 8/20/06 8/23/07 9/27/04 8/23/07 9/15/05 | VS. INDIANA (30T) VS. WASHINGTON VS. WASHINGTON * VS. INDIANA (30T) VS. WASHINGTON VS. INDIANA (30T) VS. SACRAMENTO |
| TURNOVER | 2 | | | |
| GAME HALF QUARTER OT | 7 7 5 6 5 1 | KATIE DOUGLAS LINDSAY WHALEN KATIE DOUGLAS TAMIKA WHITMORE KATIE DOUGLAS KATIE DOUGLAS LINDSAY WHALEN | 8/27/07 8/27/06 8/18/06 9/18/08 8/18/06 8/27/07 8/27/07 | @ INDIANA (OT) VS. DETROIT @ WASHINGTON VS. NEW YORK @ WASHINGTON @ INDIANA (OT) @ INDIANA (OT)* |
| BLOCKED S | HOTS | | | |
| GAME Half Quarter Ot | 4 4 1 | TINA CHARLES TINA CHARLES TINA CHARLES LE'COE WILLINGHAM | 10/5/12 10/5/12 10/5/12 9/10/05 | VS. INDIANA* VS. INDIANA VS. INDIANA VS. INDIANA |
| | FICUT SUN | TEAM PLAYOFF HIG | HS | |

LARGEST MARGIN OF VICTOR

| GAME | TOTAL | SCORE | DATE | OPPONENT |
|------|-------|-------|---------|----------------|
| | 20 | 76-56 | 9/29/04 | VS. WASHINGTON |
| | 15 | 76-61 | 8/18/06 | @ WASHINGTON |
| | 13 | 75-62 | 9/29/12 | @ NEW YORK |
| | 12 | 76-64 | 10/5/12 | VS. INDIANA |
| | 11 | 73-62 | 8/31/05 | @ DETROIT |



LARGEST LEAD AT HALFTIM

| LARUESI | lead at halft | IME | | |
|-------------------------------|--|--|--|--|
| GAME | TOTAL 17 16 12 12 12 11 | SCORE 40-23 41-25 44-32 29-17 42-31 | DATE 8/30/03 9/29/04 8/27/07 10/1/04 9/2/05 | OPPONENT @ CHARLOTTE VS. WASHINGTON @ INDIANA (OT) @ NEW YORK VS. DETROIT |
| POINTS | | | | |
| GAME HALF QUARTER OT | 93 88 84 80 77 77 77 48 29 17 | 8/23/07 8/27/07 9/16/11 9/27/04 8/26/06 9/15/05 9/10/05 9/29/12 8/27/07 9/10/05 | VS. INDIANA (@ INDIANA () VS. ATLANTA VS. WASHING VS. DETROIT VS. SACRAMEI VS. INDIANA (@ NEW YORK @ INDIANA () VS. INDIANA | TON TON NTO (OT) (OT) |
| MADE FIE | LD GOALS | | | |
| GAME HALF QUARTER OT | 36 35 33 30 29 18 18 18 12 5 | 8/27/07 8/23/07 8/18/06 9/7/03 10/8/12 9/29/12 8/27/07 8/27/07 8/27/07 | @ INDIANA ((VS. INDIANA (@ WASHINGT @ DETROIT @ INDIANA @ NEW YORK @ INDIANA (@ INDIANA (@ INDIANA (| (307) ON C DT DT DT |
| FIELD GOA | AL ATTEMPTS | | | |
| GAME | 95 74 74 73 72 72 | 8/23/07 8/27/07 9/22/08 8/24/06 9/16/11 8/20/06 | VS. INDIANA (@ INDIANA (I VS. NEW YOR @ Detroit VS. Atlanta VS. WASHING | OT) K |
| HALF | 41 | 9/16/11 | VS. ATLANTA | |
| QUARTER Ot | 41 23 23 11 | 8/20/06 9/16/11 8/24/06 8/23/07 | VS. WASHING VS. ATLANTA @ Detroit VS. Indiana (| |
| FIELD GOA | AL PERCENTAG | E | | |
| GAME | .520 (26-50) .500 (24-48) .492 (30-61) .491 (27-55) .486 (36-74) | 8/11/00 8/30/03 9/7/03 8/28/03 8/27/07 | VS. CLEVELAN @ Charlotte @ Detroit VS. Charlott @ Indiana ((| E |

MADE THREE-POINT FIELD GOALS

| GAME | 9 | 8/27/07 | @ INDIANA (OT) |
|----------|---------------|---------------------|-------------------------------|
| | 8 | 10/8/12 | @ INDIANA |
| | 8 | 9/16/11 | VS. ATLANTA |
| | 8 | 8/23/07 | VS. INDIANA (30T) |
| | 8 | 9/15/05 | VS. SACRAMENTO (OT) |
| | 8 | 9/29/04 | VS. WASHINGTON |
| HALF | 6 | 8/27/07 | @ INDIANA (OT) |
| | 6 | 9/15/05 | VS. SACRAMENTO (OT) |
| QUARTER | 4 | 8/27/07 | @ INDIANA (OT) |
| COANTER | 4 | 8/23/07 | VS. INDIANA (30T) |
| OT | 1 | 8/27/07 | @ INDIANA (OT) * |
| THDEE_DA | INT FIELD GO | AI ATTEMDT | |
| | | | |
| GAME | 28 | 8/23/07 | VS. INDIANA (30T) |
| | 25 | 8/27/06 | VS. DETROIT |
| | 22 | 9/18/08 | @ NEW YORK * |
| HALF | 15 | 8/27/06 | VS. DETROIT |
| QUARTER | 9 | 9/18/08 | @ NEW YORK |
| OT | 4 | 8/27/07 | @ INDIANA (OT) |
| •• | 4 | 8/23/07 | VS. INDIANA (30T) |
| | | | |
| INKEE-PU | OINT FIELD GO | AL PEKCENI <i>I</i> | AUEPIS |
| GAME | .571 (8-14) | 9/16/11 | VS. ATLANTA |
| | .571 (4-7) | 9/27/04 | VS. WASHINGTON |
| | .556 (5-9) | 8/26/06 | VS. DETROIT |
| | .))0()-3) | 0/20/00 | VS. DEIROIT |
| GAME | .538 (7-13) | 10/5/12 | VS. INDIANA |
| | .533 (8-15) | 9/29/04 | VS. WASHINGTON |
| MADE FRE | E THOWS | | |
| CANE | 70 | 0 07 10 4 | |
| GAME | 30 | 9/27/04 | VS. WASHINGTON |
| | 29 | 9/2/05 | VS. DETROIT |
| | 25 | 8/20/06 | VS. WASHINGTON |
| | 25 | 9/8/05 | @ INDIANA |
| | 24 | 9/10/05 | VS. INDIANA (OT) |
| HALF | 19 | 9/27/04 | VS. WASHINGTON |
| QUARTER | 11 | 8/20/06 | VS. WASHINGTON |
| OT | 8 | 9/10/05 | VS. INDIANA |
| FREE THR | OW ATTEMPTS | | |
| | 70 | 0.100.100 | |
| GAME | 38 | 8/20/06 | VS. WASHINGTON |
| | 38 | 9/2/05 | VS. DETROIT |
| | 32 | 9/10/05 | VS. INDIANA (OT) |
| | 32 | 9/8/05 | @ INDIANA |
| | 32 | 9/27/04 | VS. WASHINGTON |
| HALF | 26 | 8/20/06 | VS. WASHINGTON |
| QUARTER | 19 | 8/20/06 | VS. WASHINGTON |
| OT | 12 | 9/10/05 | VS. INDIANA |
| | DW PERCENTA | CE | |
| TREE THR | JW PERCENIA | UL | |
| GAME | .1000 (9-9) | 9/22/08 | VS. NEW YORK |
| | .952 (20-21) | 9/16/11 | VS. ATLANTA |
| | .952 (20-21) | 10/5/12 | VS. INDIANA |
| | .930 (19-20) | 9/27/04 | VS. INDIANA VS. WASHINGTON |
| | | | |
| | .900 (18-20) | 9/5/03 | VS. DETROIT |
| | 000 (10 10) | 0/14/05 | |
| | .900 (19-10) | 9/14/05 | VS. SACRAMENTO |

| GAME Half Quarter Ot | 48 46 44 39 39 25 15 10 | 8/23/07 8/20/06 9/29/12 8/18/06 9/27/12 10/1/04 8/20/06 8/20/06 9/10/05 | VS. INDIANA (30T) VS. WASHINGTON @ NEW YORK @ WASHINGTON VS. NEW YORK @ NEW YORK VS. WASHINGTON VS. WASHINGTON VS. INDIANA | |
|--|---|---|---|--|
| OFFENSIV | E REBOUNDS | | | |
| GAME HALF QUARTER OT | 20 16 15 15 14 14 12 9 3 | 8/20/06 9/20/08 9/29/12 10/1/04 8/24/06 10/8/12 9/20/08 9/20/08 9/10/05 | VS. WASHINGTON VS. NEW YORK @ NEW YORK @ DETROIT @ INDIANA VS. NEW YORK VS. NEW YORK VS. INDIANA | |
| DEFENSIV | E REBOUNDS | | | |
| GAME GAME HALF QUARTER OT ASSISTS | 37 32 31 30 29 29 27 18 18 18 11 7 | 8/23/07 9/27/12 8/27/07 9/18/11 9/29/12 8/18/06 9/22/08 9/27/12 8/27/07 9/27/12 9/10/05 | VS. INDIANA (30T) VS. NEW YORK @ INDIANA (0T) @ ATLANTA @ NEW YORK @ WASHINGTON VS. NEW YORK VS. NEW YORK @ INDIANA (0T) VS. NEW YORK VS. INDIANA | |
| GAME Half Quarter Ot | 27 21 20 19 14 8 4 | 8/23/07 8/27/07 9/29/12 8/18/06 9/29/12 9/29/12 8/27/07 | VS. INDIANA (30T) @ INDIANA (0T) @ NEW YORK @ WASHINGTON * @ NEW YORK @ NEW YORK * @ INDIANA (0T) | |
| PERSONAL | FOULS | | | |
| GAME Half Quarter Ot | 25 24 24 22 21 16 9 4 | 8/27/07 9/7/03 8/30/03 9/16/11 9/20/05 9/16/11 9/16/11 8/27/07 | @ INDIANA (OT) @ DETROIT @ CHARLOTTE VS. ATLANTA @ SACRAMENTO * VS. ATLANTA WS. ATLANTA @ INDIANA (OT) | |

*MOST RECENT

*MOST RECENT

DERUI

2013 MEDIA GUIDE | 150

ConnecticutSun.com

ConnecticutSun.com

CAREER PLAYOFF LEADERS



| STEALS | | | | |
|-----------------|----------|---------------------|-----------------------------------|--|
| GAME | 15 | 10/8/04 | VS. SEATTLE | |
| | 10 | 9/18/08 | @ NEW YORK | |
| | 10 | 8/23/07 | VS. INDIANA (30T) | |
| | 10 | 9/15/05 | VS. SACRAMENTO (OT) | |
| | 10 | 9/27/04 | VS. WASHINGTON | |
| HALF | 8 5 | 10/8/04 | VS. SEATTLE | |
| QUARTER Ot | с 3 | 9/16/11 9/15/05 | VS. ATLANTA VS. SACRAMENTO | |
| 01 | 5 | 5/15/05 | 15. SACIMILETTO | |
| TURNOVE | RS | | | |
| GAME | 18 | 8/25/07 | @ INDIANA | |
| | 17 | 9/18/11 | @ ATLANTA | |
| | 17 | 9/18/08 | @ NEW YORK | |
| | 17 | 8/27/06 | VS. DETROIT | |
| | 17 | 8/18/06 | @ WASHINGTON | |
| HALF QUARTER | 14 8 | 8/25/07 8/25/07 | @ INDIANA | |
| OT | 8 3 | 8/25/07 9/10/05 | @ INDIANA VS. INDIANA | |
| VI | J | 5/10/05 | VS. IIVDIAIVA | |
| BLOCKED | SHOTS | | | |
| GAME | 8 | 9/18/05 | @ SACRAMENTO | |
| | 7 | 8/24/06 | @ DETROIT | |
| | 7 | 8/20/06 | VS. WASHINGTON | |
| | 7 | 9/14/05 | VS. SACRAMENTO | |
| | 6 | 10/8/12 | @ INDIANA * | |
| HALF QUARTER | 5 4 | 9/18/05 10/5/12 | @ Sacramento VS. Indiana | |
| OT | 1 | 9/10/05 | VS. INDIANA VS. INDIANA | |
| | | 5710705 | | |
| CONNEC | TICUT S | UN TEAM PL | AYOFF LOWS | |
| POINTS | | | | |
| GAME | 43 | 8/15/00 | @ CLEVELAND | |
| UAPIL | 4J 54 | 8/13/00 | @ CLEVELAND @ CLEVELAND | |
| | 55 | 8/27/06 | VS. DETROIT | |
| | 55 | 9/18/05 | @ SACRAMENTO | |
| | 59 | 8/25/07 | @ INDIANA * | |
| HALF | 15 | 8/13/00 | @ CLEVELAND | |
| QUARTER | 7 | 8/24/06 | @ DETROIT | |
| TO | 6 | 8/23/07 | VS. INDIANA (30T) | |
| MADE FIEL | D GOALS | | | |
| GAME | 16 | 8/15/00 | @ CLEVELAND | |
| | 20 | 8/20/06 | VS. WASHINGTON | |
| | 20 | 9/2/05 | VS. DETROIT | |
| | 20 | 10/12/04 | @ SEATTLE | |
| UALC | 21 | 8/27/06 | VS. DETROIT * | |
| HALF QUARTER | 5 2 | 10/12/04 9/20/08 | @ SEATTLE VS. NEW YORK | |
| QUARTER | 1 | 9/20/08 8/23/07 | vs. new fork Vs. Indiana (30t) | |
| | | -, 20, 0, | | |
| | | | | |



CAREER PLAYOFF LEADERS PLAYOFF RECORDS

| 46 48 | 9/8/05 | @ INDIANA | |
|----------------------------|---|--|--|
| | 9/8/05 | @ INDIANA | |
| | | | |
| | 8/30/03 | @ CHARLOTTE | |
| 40 50 | | | |
| | 9/27/04 | VS. WASHINGTON | |
| | | | |
| | | | |
| | | 9 | |
| | | <u> </u> | |
| | | | |
| 0 | 9/10/05 | VS. INDIANA | |
| L PERCENTAG | E | | |
| 276 (16-58) | 8/15/00 | @ CLEVELAND | |
| | | <u> </u> | |
| | | | |
| | | C | |
| | 10/12/04 | @ SEATTLE | |
| FF-POINT FIF | D GOALS | | |
| | LD GONLO | | |
| 1 | 9/5/03 | VS. DETROIT | |
| 2 | 8/28/03 | VS. CHARLOTTE | |
| 2 | 8/15/00 | @ CLEVELAND | |
| 3 | 9/22/08 | VS. NEW YORK* | |
| 0 | 10/11/12 | VS. INDIANA * | |
| 0 | 10/11/12 | VS. INDIANA * | |
| 0 | 8/23/07 | VS. INDIANA (30T) | |
| 0 | 9/15/05 | VS. SACRAMENTO | |
| INT FIELD GO/ | AL ATTEMPT | S | |
| | | | |
| | | | |
| | | | |
| - | | | |
| | | | |
| | | | |
| 2 | 8/30/03 | @ CHARLOTTE | |
| | | | |
| - | | @ NEW YORK | |
| | 8/26/06 | | |
| 1 | 8/23/07 | VS. INDIANA (30T) | |
| 1 | 9/10/05 | VS. INDIANA | |
| INT FIELD GO/ | AL PERCENT | AGE | |
| 087 (1-17) | 9/5/07 | VS DETROIT | |
| | 1.1.1 | | |
| | | | |
| | | | |
| .150 (3-20) .158 (3-19) | 8/25/07 8/20/06 | W INDIANA VS. WASHINGTON | |
| | | | |
| .10 (0-10) | 0/20/00 | 13. Millington | |
| | 50 51 19 19 10 6 LPERCENTAG 276 (16-58) .278 (20-72) .301 (22-73) .309 (21-68) .328 (20-61) EE-POINT FIE 1 2 2 3 0 0 0 0 0 INT FIELD GO 6 7 9 10 10 2 2 1 1 1 1 1 1 | 50 8/11/00 51 9/2/05 19 9/8/05 19 9/8/05 19 8/30/03 10 8/26/06 6 9/10/05 LPERCENTAGE 276 (16-58) 8/15/00 .278 (20-72) 8/20/06 .309 (21-68) 8/27/06 .309 (21-68) 8/27/06 .328 (20-61) 10/12/04 EE-POINT FIELD GOALS 1 1 9/5/03 2 8/28/03 2 8/15/00 3 9/22/08 0 10/11/12 0 10/11/12 0 10/11/12 0 10/11/12 0 9/15/05 INT FIELD GOAL ATTEMPT 6 8/30/03 7 9/27/04 9 8/26/06 10 9/10/05 10 8/28/03 2 8/30/03 2 8/26/06 1 | 50 8/TI/00 VS. CLEVELAND 51 9/2/05 VS. DETROIT 19 9/8/05 @ INDIANA 19 8/30/03 @ CHARLOTTE 10 8/26/06 VS. DETROIT 6 9/10/05 VS. INDIANA IPERCENTAGE 276 (16-58) 8/15/00 @ CLEVELAND .278 (20-72) 8/20/06 VS. NASHINGTON |

| GAME | 3 | 8/18/06 | @ WASHINGTON |
|---------|---|----------|----------------|
| | 6 | 8/13/00 | @ CLEVELAND |
| | 6 | 8/11/00 | VS. CLEVELAND |
| | 7 | 9/27/12 | VS. NEW YORK * |
| HALF | 0 | 10/3/04 | VS. NEW YORK |
| | 0 | 8/11/00 | VS. CLEVELAND |
| QUARTER | 0 | 10/11/12 | VS. INDIANA * |
| OT | 0 | 8/27/07 | @ INDIANA (OT) |
| | | | |



2013 MEDIA GUIDE | 152

| REE THR | OW ATTEMPT | S | |
|---------|------------|----------|----------------|
| GAME | 7 | 8/18/06 | @ WASHINGTON |
| | 8 | 8/13/00 | @ CLEVELAND |
| | 9 | 9/27/12 | VS. NEW YORK |
| | 9 | 9/22/08 | VS. NEW YORK |
| | 9 | 9/7/03 | @ DETROIT |
| HALF | 0 | 10/3/04 | VS. NEW YORK |
| QUARTER | 0 | 10/11/12 | VS. INDIANA * |
| OT | 0 | 8/27/07 | @ INDIANA (OT) |

| GAME | .429 (3-7) | 8/18/06 | @ WASHINGTON | |
|------|--------------|---------|---------------|--|
| | .500 (7-14) | 10/8/04 | VS. SEATTLE | |
| | .526 (10-19) | 9/18/05 | @ SACRAMENTO | |
| | .571 (8-14) | 9/18/11 | @ ATLANTA | |
| | .600 (6-10) | 8/11/00 | VS. CLEVELAND | |

| REBOUND | S | | | |
|----------|------------|----------|-------------------|--|
| | | | | |
| GAME | 24 | 9/27/04 | VS. WASHINGTON | |
| | 24 | 8/30/03 | @ CHARLOTTE | |
| | 25 | 8/15/00 | @ CLEVELAND | |
| | 25 | 8/13/00 | @ CLEVELAND | |
| | 25 | 8/11/00 | VS. CLEVELAND | |
| HALF | 7 | 8/13/00 | @ CLEVELAND | |
| QUARTER | 3 | 10/8/12 | @ INDIANA | |
| | 3 | 9/16/11 | @ ATLANTA | |
| OT | 2 | 8/27/07 | @ INDIANA (OT) | |
| OFFENSIV | E REBOUNDS | | | |
| ULLUZIA | | | | |
| GAME | 4 | 9/5/03 | VS. DETROIT | |
| UNITE . | 4 | 8/11/00 | VS. CLEVELAND | |
| | 5 | 8/26/06 | VS. DETROIT | |
| GAME | 5 | 9/18/05 | @ SACRAMENTO | |
| | 5 | 9/27/04 | VS. WASHINGTON | |
| HALF | 0 | 8/27/07 | @ INDIANA (OT) | |
| QUARTER | 0 | 9/18/08 | @ NEW YORK * | |
| OT | 0 | 8/27/07 | @ INDIANA (OT) | |
| | | | | |
| DEFENSIV | E REBOUNDS | | | |
| | | 0.45.100 | | |
| GAME | 15 | 8/15/00 | @ CLEVELAND | |
| | 17 | 8/13/00 | @ CLEVELAND | |
| | 18 | 10/11/12 | VS. INDIANA | |
| | 18 | 9/7/03 | @ DETROIT | |
| | 18 | 8/30/03 | @ CHARLOTTE | |
| HALF | 6 | 9/16/11 | VS. ATLANTA | |
| QUARTER | 2 2 | 10/8/12 | @ INDIANA | |
| 07 | 2 | 9/16/11 | VS. ATLANTA | |
| OT | 2 | 8/27/07 | @ INDIANA (OT) | |
| | 2 | 8/23/07 | VS. INDIANA (30T) | |
| | Z | 8/23/07 | VS. INDIANA (30T) | |

| GAME 7 9/18/05 © SACRAMENTO 7 10/12/04 © SEATTLE 9 8/15/00 © CLEVELAND 10 9/18/08 © NEW YORK * 1 10/12/04 © SEATTLE 0UARTER 0 10/5/12 VS. INDIANA * 0 1 8/25/07 VS. INDIANA * 0T 1 8/25/07 VS. INDIANA * 0 1 9/14/05 GAME 7 10/1/04 © NEW YORK 1 9/14/05 VS. SACRAMENTO 12 8/28/03 VS. CHARLOTTE 13 9/27/12 VS. NEW YORK 13 9/27/12 VS. NEW YORK 13 9/27/12 VS. NEW YORK 00 8/23/07 VS. INDIANA (30T)* 0 8/23/07 VS. INDIANA (30T)* STEALS 3 10/8/12 @ INDIANA 30/1/04 9/14/11 9/14/14 1 1 1 1 1 1 1 1 1 1 1 1 1 1 1 1 1 | ASSISTS | | | | |
|---|-----------|---|---|-------------------|--|
| T D/12/04 © SEATTLE 9 8/15/00 © CLEVELAND 10 9/18/08 © NEW YORK * HALF 1 D/12/04 © SEATTLE 0 00/5/12 VS. INDIANA * OT 1 8/23/07 VS. INDIANA (30T) PERSONAL FOULS 13 9/27/12 VS. NEW YORK 13 9/27/12 VS. NEW YORK 13 13 10/3/04 VS. NEW YORK 1 13 10/2/12 VS. NEW YORK 1 14LF 3 10/1/04 © NEW YORK 14 9/2/172 VS. INDIANA (30T)* 1 5TEALS 1 10/5/12 VS. INDIANA 4 10/5/12 | A22121.2 | | | | |
| 9 8/15/00 © CLEVELAND 10 9/18/08 © NEW YORK* HALF 1 10/12/04 @ SEATLE OUARTER 0 10/5/12 VS. INDIANA* 01 1 8/23/07 VS. INDIANA (30T)* 02 9/20/5 VS. DETROIT 13 13 10/1/04 @ NEW YORK 14 04AFTER 1 9/21/12 VS. NEW YORK 13 10/2/04 WS. NEW YORK 19 04 1 9/2/12 VS. INDIANA (30T)* 05 8/23/07 VS. INDIANA (30T)* 19/21/2 6AME 2 8/27/07 Ø: INDIANA 04 10/5/12 VS. INDIANA 10/5/12 | GAME | 7 | 9/18/05 | @ SACRAMENTO | |
| 9 8/15/00 © CLEVELAND 10 9/18/08 © NEW YORK* HALF 1 10/12/04 @ SEATLE OUARTER 0 10/5/12 VS. INDIANA* OT 1 8/23/07 VS. INDIANA* GAME 7 10/1/04 @ NEW YORK 12 8/28/03 VS. CHARLOTTE 13 9/27/12 VS. NEW YORK 13 9/27/12 VS. NEW YORK QUARTER 1 9/27/12 VS. NEW YORK 1 9/16/10 VS. NEW YORK 1 07 0 8/23/07 VS. INDIANA (30T)* STEALS Ø Ø GAME 2 8/27/06 VS. NEW YORK 4 10/5/12 VS. INDIANA (30T)* OT 0 8/23/07 VS. INDIANA <tr< td=""><td></td><td>7</td><td>10/12/04</td><td>@ SEATTLE</td><td></td></tr<> | | 7 | 10/12/04 | @ SEATTLE | |
| HALF 1 10/12/04 @ SEATTLE QUARTER 0 10/5/12 V.S. INDIANA* OT 1 8/23/07 V.S. INDIANA (30T) PERSONAL FOULS | | 9 | | @ CLEVELAND | |
| HALF 1 10/12/04 @ SEATTLE QUARTER 0 10/5/12 V.S. INDIANA* OT 1 8/23/07 V.S. INDIANA (30T) PERSONAL FOULS | | 10 | 9/18/08 | NEW YORK * | |
| QUARTER OT 0 10/5/12 VS. INDIANA * OT 1 8/23/07 VS. INDIANA (SOT) PERSONAL FOULS GAME 7 10/1/04 @ NEW YORK GAME 7 10/1/04 @ NEW YORK 12 9/14/05 VS. SACRAMENTO 12 8/28/03 VS. (HARIOTTE 13 9/27/05 VS. DETROIT 13 9/27/05 VS. NEW YORK 0UARTER 1 9/27/12 VS. NEW YORK 0UARTER 1 9/27/12 VS. NEW YORK 0 8/23/07 VS. INDIANA (SOT)* STEALS 9/22/08 VS. DETROIT 3 10/5/12 Ø'S. INDIANA 4 8/25/07 @ INDIANA 3 9/22/08 VS. NEW YORK 4 8/25/07 @ INDIANA 4 8/25/07 @ INDIANA 4 8/25/07 @ INDIANA 4 8/25/07 @ INDIANA 4 8/27/07 @ INDIANA | HALF | 1 | | | |
| ot 1 8/23/07 VS. INDIANA (30T) PERSONAL FOULS GAME 7 10/1/04 @ NEW YORK 12 9/14/05 VS. SACRAMENTO 12 8/28/03 VS. CHARLOTTE 13 9/27/12 VS. NEW YORK 13 9/27/12 VS. NEW YORK HALF 3 10/1/04 @ NEW YORK 0UARTER 1 9/16/11 VS. NEW YORK 0UARTER 1 9/16/11 VS. NEW YORK 0 8/23/07 VS. INDIANA (SOT)* STEALS ØRME 2 GAME 2 8/27/06 VS. DETROIT 3 9/22/08 VS. NEW YORK 4 10/5/12 VS. INDIANA 4 9/29/12 @ NEW YORK 4 8/25/07 @ INDIANA 0 9/18/11 @ ATLANTA* 0T 1 8/27/07 @ INDIANA 00/2018 ØRME 4 8/28/03 1 8/ | | 0 | | <u> </u> | |
| GAME 7 10/1/04 @ NEW YORK 12 9/14/05 VS. SARAMENTO 12 8/28/03 VS. CHARLOTTE 13 9/27/12 VS. NEW YORK 13 9/27/12 VS. NEW YORK 13 10/3/04 VS. NEW YORK 14 9/16/11 VS. NEW YORK 1 9/16/11 VS. NEW YORK 0 8/23/07 VS. INDIANA (30T)* 0 8/23/07 VS. INDIANA (30T)* STEALS 3 10/8/12 @ INDIANA 3 9/22/08 VS. NEW YORK 4 10/5/12 VS. INDIANA 3 4 9/29/12 @ NEW YORK 4 8/25/07 @ INDIANA 6 8/13/00 @ CLEVELAND 8 | | | | | |
| GAME 7 10/1/04 @ NEW YORK 12 9/14/05 VS. SARAMENTO 12 8/28/03 VS. CHARLOTTE 13 9/27/12 VS. NEW YORK 13 9/27/12 VS. NEW YORK 13 10/3/04 VS. NEW YORK 14 9/16/11 VS. NEW YORK 1 9/16/11 VS. NEW YORK 0 8/23/07 VS. INDIANA (30T)* 0 8/23/07 VS. INDIANA (30T)* STEALS 3 10/8/12 @ INDIANA 3 9/22/08 VS. NEW YORK 4 10/5/12 VS. INDIANA 3 4 9/29/12 @ NEW YORK 4 8/25/07 @ INDIANA 6 8/13/00 @ CLEVELAND 8 | DEDSONAL | | | _ | |
| 12 9/14/05 VS. SACRAMENTO 12 8/28/03 VS. CHARLOTTE 13 9/2/12 VS. NEW YORK 13 9/2/05 VS. DETROIT 13 10/3/04 VS. NEW YORK 0UARTER 1 9/16/11 VS. NEW YORK 1 9/16/11 VS. NEW YORK 1 0T 0 8/23/07 VS. INDIANA (30T)* STEALS 0 8/23/07 VS. INDIANA (30T)* GAME 2 8/27/06 VS. DETROIT 3 10/8/12 @ INDIANA (30T)* 4 10/5/12 VS. INDIANA (4 4 9/29/12 @ NEW YORK 4 4 9/29/12 @ INDIANA 4 4 8/25/07 @ INDIANA 4 0UARTER 0 9/18/11 @ ATLANTA* 0T 1 8/27/07 @ INDIANA 4 9/22/08 VS. NEW YORK 8 ALF 0 9/18/11 @ ATLANTA* | FLASUNAL | | | | |
| 12 8/28/03 VS. CHARLOTTE 13 9/27/12 VS. NEW YORK 13 9/2/05 VS. DETROIT 13 10/3/04 VS. NEW YORK 0UARTER 1 9/27/12 VS. NEW YORK 0UARTER 1 9/27/12 VS. NEW YORK 0UARTER 1 9/27/12 VS. NEW YORK 0 8/23/07 VS. INDIANA (30T)* 0 0T 0 8/23/07 VS. INDIANA (30T)* STEALS 3 10/8/12 @ INDIANA 3 9/22/08 VS. NEW YORK 4 4 9/29/12 @ NEW YORK 4 4 9/29/12 @ NEW YORK 4 4 8/28/03 VS. CHARLOTTE 4 HALF 0 8/25/07 @ INDIANA 0UARTER 0 9/18/11 @ ATLANTA * 0T 1 8/27/07 @ INDIANA 4 8/31/05 @ DETROIT 6 8/13/00 © CLEVELAND <td>GAME</td> <td>7</td> <td>10/1/04</td> <td>@ NEW YORK</td> <td></td> | GAME | 7 | 10/1/04 | @ NEW YORK | |
| 13 9/27/12 VS. NEW YORK 13 9/2/05 VS. DETROIT 13 10/3/04 VS. NEW YORK quarter 1 9/27/12 VS. NEW YORK 0 8/23/07 VS. INDIANA (30T)* 0 8/23/07 VS. INDIANA (30T)* STEALS | | 12 | 9/14/05 | VS. SACRAMENTO | |
| 13 9/27/12 VS. NEW YORK 13 9/2/05 VS. DETROIT 13 10/3/04 VS. NEW YORK quarter 1 9/27/12 VS. NEW YORK 0 8/23/07 VS. INDIANA (30T)* 0 8/23/07 VS. INDIANA (30T)* STEALS | | 12 | | | |
| 13 9/2/05 VS. DETROIT 13 10/3/04 VS. NEW YORK 0UARTER 1 9/2/7/2 VS. NEW YORK 1 9/16/11 VS. ATLANTA OT 0 8/23/07 VS. INDIANA (307)* OT 0 8/23/07 VS. INDIANA (307)* STEALS 3 10/8/12 @ INDIANA 3 9/22/08 VS. NEW YORK 4 10/5/12 WS. NEW YORK 4 9/29/12 @ NEW YORK 4 9/29/12 @ NEW YORK 4 9/29/12 @ NEW YORK 4 8/25/07 @ INDIANA 00ARTER 0 9/18/11 @ ATLANTA * 0T 1 8/27/07 @ INDIANA 0UARTER 0 9/18/11 @ ATLANTA * 0T 1 8/27/07 @ INDIANA 0UARTER 0 9/10/13 @ DETROIT 6 8/13/00 @ CLEVELAND 8 8 9/22/08 VS | | | | | |
| I3 10/1/04 VS. NEW YORK HALF 3 10/1/04 @ NEW YORK QUARTER 1 9/27/12 VS. NEW YORK 1 9/16/11 VS. ATLANTA OT 0 8/23/07 VS. INDIANA (30T)* STEALS 3 10/8/12 @ INDIANA 3 9/22/08 VS. DETROIT 3 3 9/22/08 VS. NEW YORK 4 4 9/29/12 @ INDIANA 3 4 9/29/12 @ NEW YORK 4 4 9/29/12 @ NEW YORK 4 4 9/29/12 @ NEW YORK 4 4 8/28/03 VS. CHARLOTTE 4 HALF 0 8/25/07 @ INDIANA QUARTER 0 9/18/11 @ ATLANTA* 0T 1 8/27/07 @ INDIANA 4 9/22/08 VS. NEW YORK 8 9/1/03 @ DETROIT 8 8/28/03 VS. CHARLOTTE < | | | | | |
| HALF 3 10/1/04 @ NEW YORK QUARTER 1 9/16/11 VS. NEW YORK 1 9/16/11 VS. ATLANTA OT 0 8/23/07 VS. INDIANA (30T)* STEALS 0 8/23/07 VS. INDIANA (30T)* GAME 2 8/27/06 VS. DETROIT 3 10/8/12 @ INDIANA 3 9/22/08 VS. NEW YORK 4 10/5/12 VS. INDIANA 4 9/29/12 @ NEW YORK 4 8/25/07 @ INDIANA 4 8/28/03 VS. CHARLOTTE HALF 0 8/25/07 @ INDIANA QUARTER 0 9/18/11 @ ATLANTA* OT 1 8/27/07 @ INDIANA QUARTER 0 9/18/11 @ ATLANTA* OT 1 8/21/05 @ DETROIT 8 9/17/03 @ DETROIT 8 8 9/17/03 @ DETROIT 8 8/28/03 VS. CHARLOTTE HALF 1 8/31/05 @ DETROIT </td <td></td> <td></td> <td></td> <td></td> <td></td> | | | | | |
| QUARTER 1 9/2/12 VS. NEW YORK 1 9/16/11 VS. ATLANTA OT 0 8/23/07 VS. INDIANA (30T)* STEALS 3 10/8/12 @ INDIANA GAME 2 8/27/06 VS. DETROIT 3 10/8/12 @ INDIANA (30T)* 3 9/22/08 VS. NEW YORK 4 4 9/29/12 @ NEW YORK 4 9/29/12 @ NEW YORK 4 8/25/07 @ INDIANA 4 8/25/07 @ INDIANA 4 8/25/07 @ INDIANA 0 9/18/11 @ ATLANTA * 0T 1 8/27/07 @ INDIANA 0UARTER 0 9/18/11 @ ATLANTA * 0T 1 8/27/07 @ INDIANA 4 8/28/03 VS. NEW YORK 8 9/22/08 VS. NEW YORK 8 9/22/08 VS. NEW YORK 8 9/22/08 VS. INDIANA * | HALF | | | | |
| 0T 1 9/16/11 VS. ATLANTA 0 8/23/07 VS. INDIANA (30T)* 0 8/23/07 VS. INDIANA (30T)* STEALS GAME 2 8/27/06 VS. DETROIT 3 10/8/12 @ INDIANA 3 3 9/22/08 VS. NEW YORK 4 4 9/29/12 W NEW YORK 4 4 9/29/12 W NEW YORK 4 4 8/25/07 @ INDIANA 4 8/25/07 @ INDIANA QUARTER 9/18/11 @ ATLANTA * 0T 1 8/27/07 @ INDIANA QUARTER 9/18/11 @ ATLANTA * 0T 1 8/27/07 @ INDIANA 8 9/22/08 VS. NEW YORK 8 9/22/08 VS. NEW YORK 8 9/22/08 VS. NEW YORK 8 9/22/08 VS. INDIANA 0UARTER 1 0/11/12 0 8/23/07 VS. | | | | | |
| OT 0 8/23/07 VS. INDIANA (30T)* STEALS 3 10/8/12 @ INDIANA GAME 2 8/27/06 VS. DETROIT 3 10/8/12 @ INDIANA 3 9/22/08 VS. NEW YORK 4 10/5/12 VS. INDIANA 4 9/29/12 @ NEW YORK 4 8/25/07 @ INDIANA 4 8/25/07 @ INDIANA 4 8/25/07 @ INDIANA 0 8/25/07 @ INDIANA 4 8/25/07 @ INDIANA 0UARTER 0 9/18/11 @ ATLANTA * 0T 1 8/27/07 @ INDIANA (OT)* TURNOVERS | WUANTEN | | | | |
| 0 8/23/07 VS. INDIANA (30T)* STEALS 3 10/8/12 @ INDIANA 3 9/22/08 VS. DETROIT 3 9/22/08 VS. NEW YORK 4 10/5/12 VS. INDIANA 4 9/29/12 @ NEW YORK 4 9/29/12 @ NEW YORK 4 8/25/07 @ INDIANA 4 8/25/07 @ INDIANA 0 8/25/07 @ INDIANA 0UARTER 0 9/18/11 @ ATLANTA * 0T 1 8/27/07 @ INDIANA (OT)* TURNOVERS # 8 9/22/08 VS. NEW YORK 8 9/22/08 VS. NEW YORK 8 9/7/03 @ DETROIT 8 8/28/03 VS. CHARLOTTE # # # HALF 1 8/31/05 @ DETROIT # # 6 8/13/05 @ DETROIT # # # 0UARTER 1 0/11/12 VS. INDIANA * <t< td=""><td>от</td><td>1 C C C C C C C C C C C C C C C C C C C</td><td></td><td></td><td></td></t<> | от | 1 C C C C C C C C C C C C C C C C C C C | | | |
| STEALS GAME 2 8/27/06 VS. DETROIT 3 10/8/12 @ INDIANA 3 9/22/08 VS. NEW YORK 4 10/5/12 VS. INDIANA 4 9/29/12 @ NEW YORK 4 8/25/07 @ INDIANA 4 8/25/07 @ INDIANA 4 8/25/07 @ INDIANA 4 8/25/07 @ INDIANA 0UARTER 9/18/11 @ ATLANTA * 0T 1 8/27/07 @ INDIANA (OT)* TURNOVERS GAME 4 8/31/05 @ DETROIT 6 8/13/00 @ CLEVELAND 8 9/22/08 VS. NEW YORK 8 9/22/08 VS. NEW YORK 8 9/22/08 VS. NEW YORK 9 0 8/28/03 VS. CHARLOTTE HALF 1 8/31/05 @ DETROIT 8 9/22/08 VS. NEW YORK 9 0 8/23/07 VS. INDIANA * 0T 0 8/23/07 VS. INDIANA * 0T 0 9/22/08 VS. NEW YORK * HALF 1 0/11/12 VS. INDIANA * 0UARTER 0 <td< td=""><td>VI</td><td></td><td></td><td></td><td></td></td<> | VI | | | | |
| GAME 2 8/27/06 VS. DETROIT 3 10/8/12 @ INDIANA 3 9/22/08 VS. NEW YORK 4 10/5/12 VS. INDIANA 4 9/29/12 @ NEW YORK 4 9/25/07 @ INDIANA 4 8/25/07 @ INDIANA 4 8/25/07 @ INDIANA 4 8/25/07 @ INDIANA 4 8/25/07 @ INDIANA 0UARTER 0 9/18/11 @ ATLANTA * 0T 1 8/27/07 @ INDIANA (OT)* TURNOVERS GAME 4 8/31/05 @ DETROIT 6 8/13/00 @ CLEVELAND 8 9/22/08 VS. NEW YORK 8 9/22/08 VS. NEW YORK 8 9/28/03 VS. CHARLOTTE HALF 1 8/31/05 @ DETROIT 0UARTER 1 10/11/12 VS. INDIANA * 0T 0 8/23/07 VS. INDIANA * 0T 0 8/23/07 VS. INDIANA (SOT) <td></td> <td>0</td> <td>0/23/01</td> <td>V3. INDIANA (301)</td> <td></td> | | 0 | 0/23/01 | V3. INDIANA (301) | |
| 3 10/2/12 @ INDIANA 3 9/22/08 VS. NEW YORK 4 10/5/12 VS. INDIANA 4 9/29/12 @ NEW YORK 4 9/29/12 @ NEW YORK 4 8/25/07 @ INDIANA 4 8/25/07 @ INDIANA 4 8/25/07 @ INDIANA 0UARTER 0 9/18/11 @ ATLANTA * 0T 1 8/27/07 @ INDIANA (OT)* TURNOVERS GAME 4 8/31/05 @ DETROIT 6 8/13/00 @ CLEVELAND 8 8 9/22/08 VS. NEW YORK 8 8 9/22/08 VS. NEW YORK 8 9/103 @ DETROIT 8 8/28/03 04 8/23/07 VS. INDIANA (30T) 9 BLOCKED SHOTS GAME 0 9/22/08 VS. NEW YORK * HALF 0 10/11/12 VS. INDIANA * 0 0/10/11/12 </td <td>STEALS</td> <td></td> <td></td> <td></td> <td></td> | STEALS | | | | |
| 3 10/2/12 @ INDIANA 3 9/22/08 VS. NEW YORK 4 10/5/12 VS. INDIANA 4 9/29/12 @ NEW YORK 4 9/29/12 @ NEW YORK 4 8/25/07 @ INDIANA 4 8/25/07 @ INDIANA 4 8/25/07 @ INDIANA 0UARTER 0 9/18/11 @ ATLANTA * 0T 1 8/27/07 @ INDIANA (OT)* TURNOVERS GAME 4 8/31/05 @ DETROIT 6 8/13/00 @ CLEVELAND 8 8 9/22/08 VS. NEW YORK 8 8 9/22/08 VS. NEW YORK 8 9/103 @ DETROIT 8 8/28/03 04 8/23/07 VS. INDIANA (30T) 9 BLOCKED SHOTS GAME 0 9/22/08 VS. NEW YORK * HALF 0 10/11/12 VS. INDIANA * 0 0/10/11/12 </td <td>CAME</td> <td>2</td> <td>0/77/06</td> <td>VC DETDOIT</td> <td></td> | CAME | 2 | 0/77/06 | VC DETDOIT | |
| 3 9/22/08 VS. NEW YORK 4 10/5/12 VS. INDIANA 4 9/29/12 @ NEW YORK 4 8/25/07 @ INDIANA 4 8/28/03 VS. CHARLOTTE HALF 0 8/25/07 @ INDIANA QUARTER 0 9/18/11 @ ATLANTA * OT 1 8/27/07 @ INDIANA (OT)* TURNOVERS GAME 4 8/31/05 @ DETROIT 6 8/13/00 @ CLEVELAND 8 8 9/22/08 VS. NEW YORK 8 8 9/7/03 @ DETROIT 8 8 8/28/03 VS. CHARLOTTE HALF 1 10/11/12 VS. INDIANA * 0 0T 0 8/23/07 VS. INDIANA * 0T 0 8/23/07 VS. INDIANA * 0T 0 9/22/08 VS. NEW YORK * HALF 0 10/11/12 VS. INDIANA * 0UARTER 0< | UAPIE | | | | |
| 4 10/5/12 VS. INDIANA 4 9/29/12 @ NEW YORK 4 8/25/07 @ INDIANA 4 8/25/07 @ INDIANA 4 8/25/07 @ INDIANA quarter 0 9/18/11 @ ATLANTA * ot 1 8/27/07 @ INDIANA (OT)* TURNOVERS game 4 8/31/05 @ DETROIT 6 8/13/00 @ CLEVELAND 8 8 9/22/08 VS. NEW YORK 8 8 9/7/03 @ DETROIT 8 8/28/03 VS. CHARLOTTE HALF 1 8/31/05 @ DETROIT 8 8/28/03 VS. NEW YORK 8 9/7/03 @ DETROIT 8 8/28/03 VS. INDIANA * 0T 0 8/23/07 VS. INDIANA * 10/11/12 BLOCKED SHOTS GAME 0 9/22/08 VS. NEW YORK * HALF 0 10/11/12 VS. INDIANA * 00 | | | | <u> </u> | |
| 4 9/22/12 @ NEW YORK 4 8/25/07 @ INDIANA 4 8/28/03 VS. CHARLOTTE HALF 0 8/25/07 @ INDIANA QUARTER 0 9/18/11 @ ATLANTA * OT 1 8/27/07 @ INDIANA (OT)* TURNOVERS GAME 4 8/31/05 @ DETROIT 6 8/13/00 @ CLEVELAND 8 8 9/22/08 VS. NEW YORK 8 8 9/71/03 @ DETROIT 8 8/28/03 VS. CHARLOTTE HALF 1 8/31/05 @ DETROIT 0 8/23/07 VS. INDIANA * 0 0 8/23/07 VS. INDIANA (30T) E BLOCKED SHOTS GAME 0 9/22/08 VS. NEW YORK * HALF 0 10/11/12 VS. INDIANA * 0 0 9/22/08 VS. NEW YORK * HALF 0 0 9/22/08 VS. NEW YORK * 0 0 0 10/11/12 VS. INDIANA * < | | | | | |
| 4 8/25/07 | | | | | |
| 4 8/28/03 VS. CHARLOTTE HALF 0 8/25/07 @ INDIANA QUARTER 0 9/18/11 @ ATLANTA * OT 1 8/27/07 @ INDIANA (OT)* TURNOVERS GAME 4 8/31/05 @ DETROIT 6 8/13/00 @ CLEVELAND 8 8 9/22/08 VS. NEW YORK 8 8 9/7/03 @ DETROIT 8 8/28/03 VS. CHARLOTTE HALF 1 8/31/05 @ DETROIT 0 8/23/07 VS. INDIANA (30T) BLOCKED SHOTS GAME 0 9/22/08 VS. NEW YORK * HALF 1 0/11/12 VS. INDIANA (30T) | | | | 9 | |
| HALF 0 8/25/07 @ INDIANA QUARTER 0 9/18/11 @ ATLANTA * OT 1 8/27/07 @ INDIANA TURNOVERS | | | | 9 | |
| QUARTER OT 0 9/18/11 @ ATLANTA * OT OT 1 8/27/07 @ INDIANA (OT)* TURNOVERS GAME 4 8/31/05 @ DETROIT 6 8/13/00 @ LEVELAND 8 9/22/08 VS. NEW YORK 8 9/7/03 @ DETROIT 8 8/28/03 VS. CHARLOTTE HALF 1 8/31/05 @ DETROIT 0 8/23/07 VS. INDIANA * OT 0 8/23/07 VS. INDIANA (30T) BLOCKED SHOTS GAME 0 9/22/08 VS. NEW YORK * HALF 0 10/11/12 VS. INDIANA * OT | | | 1 1 1 1 1 1 1 1 1 1 1 1 1 1 1 1 1 1 1 | | |
| ot 1 8/27/07 @ INDIANA (OT)* TURNOVERS GAME 4 8/31/05 @ DETROIT 6 8/13/00 @ CLEVELAND 8 9/22/08 VS. NEW YORK 8 9/22/08 VS. NEW YORK 8 9/7/03 @ DETROIT 8 8/28/03 VS. CHARLOTTE 1 1 1 HALF 1 8/31/05 @ DETROIT 0 0 8/23/07 VS. INDIANA * 1 0 1 | | | | | |
| TURNOVERS GAME 4 8/31/05 @ DETROIT 6 8/13/00 @ CLEVELAND 8 9/22/08 VS. NEW YORK 8 9/7/03 @ DETROIT 8 8/28/03 VS. CHARLOTTE HALF 1 8/31/05 @ DETROIT QUARTER 1 10/11/12 VS. INDIANA * OT 0 8/23/07 VS. INDIANA (SOT) BLOCKED SHOTS GAME 0 9/22/08 VS. NEW YORK * HALF 0 10/11/12 VS. INDIANA * QUARTER 0 10/11/12 | | | | 0 | |
| GAME 4 8/31/05 @ DETROIT 6 8/13/00 @ CLEVELAND 8 9/22/08 VS. NEW YORK 8 9/7/03 @ DETROIT 8 9/7/03 @ DETROIT 8 9/7/03 @ DETROIT 9 8 8/28/03 VS. CHARLOTTE HALF 1 8/31/05 @ DETROIT QUARTER 1 10/11/12 VS. INDIANA * OT 0 8/23/07 VS. INDIANA (30T) BLOCKED SHOTS GAME 0 9/22/08 VS. NEW YORK * HALF 0 10/11/12 VS. INDIANA * QUARTER 0 10/11/12 VS. INDIANA * QUARTER 0 10/11/12 | OT | 1 | 8/27/07 | @ INDIANA (OT)* | |
| 6 8/13/00 @ CLEVELAND 8 9/22/08 VS. NEW YORK 8 9/7/03 @ DETROIT 8 8/28/03 VS. CHARLOTTE HALF 1 8/31/05 @ DETROIT QUARTER 1 10/11/12 VS. INDIANA * OT 0 8/23/07 VS. INDIANA (30T) BLOCKED SHOTS | TURNOVE | RS | | | |
| 6 8/13/00 @ CLEVELAND 8 9/22/08 VS. NEW YORK 8 9/7/03 @ DETROIT 8 8/28/03 VS. CHARLOTTE HALF 1 8/31/05 @ DETROIT QUARTER 1 10/11/12 VS. INDIANA * OT 0 8/23/07 VS. INDIANA (30T) BLOCKED SHOTS | GAME | ٨ | 8/71/05 | | |
| 8 9/22/08 VS. NEW YORK 8 9/7/03 @ DETROIT 8 8/28/03 VS. CHARLOTTE HALF 1 8/31/05 @ DETROIT QUARTER 1 10/11/12 VS. INDIANA * OT 0 8/23/07 VS. INDIANA (30T) BLOCKED SHOTS | SPITE . | | 1. The second | | |
| 8 9/7/03 @ DETROIT 8 8/28/03 VS. CHARLOTTE HALF 1 8/31/05 @ DETROIT QUARTER 1 10/11/12 VS. INDIANA * OT 0 8/23/07 VS. INDIANA (30T) BLOCKED SHOTS | | | | 0 | |
| 8 8/28/03 VS. CHARLOTTE HALF 1 8/31/05 @ DETROIT QUARTER 1 10/11/12 VS. INDIANA * OT 0 8/23/07 VS. INDIANA (30T) BLOCKED SHOTS | | | | | |
| HALF 1 8/31/05 @ DETROIT QUARTER 1 10/11/12 VS. INDIANA * OT 0 8/23/07 VS. INDIANA (30T) BLOCKED SHOTS Game 0 9/22/08 VS. NEW YORK * HALF 0 10/11/12 VS. INDIANA * QUARTER 0 10/11/12 VS. INDIANA * | | | | 0 | |
| QUARTER 1 10/11/12 VS. INDIANA * OT 0 8/23/07 VS. INDIANA (30T) BLOCKED SHOTS | | | | | |
| OT 0 8/23/07 VS. INDIANA (30T) BLOCKED SHOTS GAME 0 9/22/08 VS. NEW YORK * HALF 0 10/11/12 VS. INDIANA * QUARTER 0 10/11/12 VS. INDIANA * | | | | 0 | |
| BLOCKED SHOTS GAME 0 9/22/08 VS. NEW YORK * HALF 0 10/11/12 VS. INDIANA * QUARTER 0 10/11/12 VS. INDIANA * | | | | | |
| GAME 0 9/22/08 VS. NEW YORK * HALF 0 10/11/12 VS. INDIANA * QUARTER 0 10/11/12 VS. INDIANA * | 01 | 0 | 0/23/01 | V3. INDIANA (301) | |
| HALF 0 10/11/12 VS. INDIANA * QUARTER 0 10/11/12 VS. INDIANA * | BLOCKED S | SHOTS | | | |
| HALF 0 10/11/12 VS. INDIANA * QUARTER 0 10/11/12 VS. INDIANA * | GAME | 0 | 9/22/08 | VS. NEW YORK * | |
| QUARTER 0 10/11/12 VS. INDIANA * | | | | | |
| | | | | | |
| | OT | 0 | 8/27/07 | @ INDIANA (OT) * | |

*MOST RECENT

*MOST RECENT

ConnecticutSun.com

ConnecticutSun.com

CAREER PLAYOFF LEADERS

OPPONENT INDIVIDUAL HIGHS

20-POINT CLUB

| GAME | TOTAL | PLAYER | DATE | OPPONENT |
|------|-------|------------------|----------|-------------------|
| | 31 | ANNA DEFORGE | 8/23/07 | VS. INDIANA (30T) |
| | 30 | TAMIKA CATCHINGS | 8/27/07 | @ INDIANA (OT) |
| | 27 | KATIE DOUGLAS | 10/5/12 | VS. INDIANA |
| | 27 | DEANNA NOLAN | 8/26/06 | VS. DETROIT |
| | 27 | BETTY LENNOX | 10/10/04 | @ SEATTLE |
| | 26 | ANNA DEFORGE | 8/25/07 | @ INDIANA |
| | 25 | YOLANDA GRIFFITH | 9/14/05 | VS. SACRAMENTO |
| | 25 | ANDREA STINSON | 8/30/03 | @ CHARLOTTE |
| | 24 | KATIE DOUGLAS | 10/8/12 | @ INDIANA |
| | 24 | TAMIKA WHITMORE | 8/27/07 | @ INDIANA (OT) |
| | 24 | TAMIKA WHITMORE | 8/23/07 | VS. INDIANA (30T) |
| | 23 | DEANNA NOLAN | 9/2/05 | VS. DETROIT |
| | 23 | BETTY LENNOX | 10/12/04 | @ SEATTLE |
| | 22 | TAMIKA CATCHINGS | 10/11/12 | VS. INDIANA |
| | 22 | ALANA BEARD | 9/29/04 | VS. WASHINGTON |
| | 21 | TAMIKA CATCHINGS | 10/8/12 | @ INDIANA |
| | 21 | LINDSEY HARDING | 9/16/11 | VS. ATLANTA |
| | 21 | DEANNA NOLAN | 8/24/06 | @ DETROIT |
| | 21 | ALANA BEARD | 8/20/06 | VS. WASHINGTON |
| | 21 | TAMIKA CATCHINGS | 9/10/05 | VS. INDIANA (OT) |
| | 20 | CAPPIE PONDEXTER | 9/29/12 | @ NEW YORK |
| | 20 | SWIN CASH | 9/7/03 | @ DETROIT |
| | | | | |

DOUBLE-DOUBLES

TOTAL 22 POINTS; 13 REBOUNDS 12 POINTS; 10 REBOUNDS 13 POINTS; 11 REBOUNDS 16 POINTS; 10 REBOUNDS 15 POINTS; 10 REBOUNDS 14 POINTS; 20 REBOUNDS 24 POINTS: 14 REBOUNDS 15 POINTS; 13 REBOUNDS **30 POINTS: 13 REBOUNDS** 11 POINTS; 23 REBOUNDS 14 POINTS; 10 REBOUNDS 19 POINTS: 11 REBOUNDS 17 POINTS; 11 REBOUNDS 15 POINTS: 11 REBOUNDS 17 POINTS: 11 REBOUNDS 20 POINTS; 10 REBOUNDS 17 POINTS: 14 REBOUNDS 12 POINTS; 10 REBOUNDS

PLAYER

TAMIKA CATCHINGS ERIKA DESOUZA SANCHO LYTTLE ANGEL MCCOUGHTRY CATHRINE KRAAYEVELD TAMIKA CATCHINGS TAMIKA WHITMORE TAMIKA CATCHINGS TAMIKA CATCHINGS CHERYL FORD YOLANDA GRIFFITH YOLANDA GRIFFITH NATALIE WILLIAMS LAUREN JACKSON CHASITY MELVIN SWIN CASH CHERYL FORD CHASITY MELVIN

10/11/12 9/18/11 9/16/11 9/16/11 9/18/08 8/23/07 8/23/07 8/25/07 8/27/07 8/24/06 9/20/05 9/18/05 9/10/05 10/10/04 9/25/04 9/7/03 9/7/03

8/13/00

DATE

OPPONENT VS. INDIANA @ ATLANTA VS. ATLANTA VS. ATLANTA @ NEW YORK VS. INDIANA (30T) VS. INDIANA (30T) @ INDIANA @ INDIANA (OT) @ DETROIT @ SACRAMENTO @ SACRAMENTO VS. INDIANA (OT) @ SEATTLE @ WASHINGTON @ DETROIT

@ DETROIT @ CLEVELAND



0T

| MINUTES | | | | |
|-----------|----------------|------------------|---------------------|----------------------------------|
| CAME | TOTAL | PLAYER | DATE | ODDONENT |
| GAME | | | DATE | OPPONENT |
| | 47 | TAMIKA CATCHINGS | 8/23/07 | VS. INDIANA (30T) |
| | 47 | TULLY BEVILAQUA | 8/23/07 | VS. INDIANA (30T) |
| | 46 | ANNA DEFORGE | 8/23/07 | VS. INDIANA (30T) |
| | 45 | TAMIKA WHITMORE | 8/23/07 | VS. INDIANA (30T) |
| | 44 | TAMIKA CATCHINGS | 9/10/05 | VS. INDIANA (OT) |
| | 44 | KELLY MILLER | 9/10/05 | VS. INDIANA (OT) |
| POINTS | | | | |
| GAME | TOTAL | PLAYER | DATE | OPPONENT |
| | 31 | ANNA DEFORGE | 8/23/07 | VS. INDIANA (30T) |
| | 30 | TAMIKA CATCHINGS | 8/27/07 | @ INDIANA (OT) |
| | 27 | KATIE DOUGLAS | 10/5/12 | VS. INDIANA |
| | 27 | DEANNA NOLAN | 8/26/06 | VS. DETROIT |
| | 27 | BETTY LENNOX | 10/10/04 | @ SEATTLE |
| | 19 | | | 0 |
| HALF | | YOLANDA GRIFFITH | 9/14/05 | VS. SACRAMENTO |
| QUARTER | 13 | KATIE DOUGLAS | 10/5/12 | VS. INDIANA |
| T | 7 | TAMIKA WHITMORE | 8/23/07 | VS. INDIANA (30T) |
| MADE FIEL | D GOALS | | | |
| GAME | TOTAL | PLAYER | DATE | OPPONENT |
| | 12 | ANNA DEFORGE | 8/23/07 | VS. INDIANA (30T) |
| | 12 | DEANNA NOLAN | 8/26/06 | VS. DETROIT |
| | 11 | KATIE DOUGLAS | 10/5/12 | VS. INDIANA |
| | 1 | YOLANDA GRIFFITH | 9/14/05 | VS. SACRAMENTO |
| | 11 | BETTY LENNOX | 10/10/04 | @ SEATTLE |
| HALF | 8 | YOLANDA GRIFFITH | 9/14/05 | WS. SACRAMENTO |
| DUARTER | 8 5 | KATIE DOUGLAS | 9/14/05 10/5/12 | VS. SACRAMENTO VS. INDIANA |
| AUARIER | 5 | | | |
| | | KARA BRAXTON | 8/27/06 | VS. DETROIT |
| | 5 | SWIN CASH | 8/27/06 | VS. DETROIT |
| | 5 | DEANNA NOLAN | 8/26/06 | VS. DETROIT |
| T | 3 | TAMIKA WHITMORE | 8/23/07 | VS. INDIANA (30T) |
| FIELD GOA | L ATTEMPTS | | | |
| GAME | TOTAL | PLAYER | DATE | OPPONENT |
| | 24 | TAMIKA WHITMORE | 8/23/07 | VS. INDIANA (30T) |
| | 24 | MERLAKIA JONES | 8/11/00 | VS. CLEVELAND |
| | 22 | CAPPIE PONDEXTER | 9/29/12 | @ NEW YORK |
| | 22 | TAMIKA WHITMORE | 8/27/07 | @ INDIANA (OT) |
| | 22 | ANNA DEFORGE | 8/23/07 | VS. INDIANA (30T) |
| HALF | 13 | CAPPIE PONDEXTER | 9/29/12 | @ NEW YORK |
| | 13 | ALANA BEARD | 8/20/06 | VS. WASHINGTON |
| | 13 | MERLAKIA JONES | 8/11/00 | VS. CLEVELAND |
| QUARTER | 10 | ANGEL MCCOUGHTRY | 9/16/11 | VS. ATLANTA |
| OT | 4 | TAMIKA WHITMORE | | VS. INDIANA (30T) |
| 01 | 4 4 | DEANNA JACKSON | 8/23/07 9/10/05 | VS. INDIANA (SUI) VS. INDIANA |
| FIELD GOA | L PERCENTAG | E | | |
| | EVEN FIELD GOA | | | |
| GAME | TOTAL | PLAYER | DATE | OPPONENT |
| | .777 (7-9) | ESSENCE CARSON | 9/22/08 | VS. NEW YORK |
| | .727 (8-11) | ANNA DEFORGE | 8/25/07 | @ INDIANA |
| | .727 (0-11) | DEANNA NOLAN | 8/26/06 | VS. DETROIT |
| | .688 (11-16) | BETTY LENNOX | 0/20/00 10/10/04 | @ SEATTLE |
| | .647 (11-10) | | 9/14/05 | 0 |
| | .047 (11-17) | YOLANDA GRIFFITH | J/ 14/ UJ | VS. SACRAMENTO |
| | | | | |

MADE THREE_DOINT FIELD COALS

| GAME | TOTAL | PLAYER | DATE | OPPONENT |
|----------------------------|--|--|---|---|
| | 5 | KATIE DOUGLAS | 10/5/12 | VS. INDIANA |
| HALF | 4 | DEANNA NOLAN | 9/7/03 | @ DETROIT |
| QUARTER | 3 | KATIE DOUGLAS | 10/5/12 | VS. INDIANA |
| | 3 | CATHRINE KRAAYEVELD | 9/20/08 | VS. NEW YORK |
| OT | 2 | ANNA DEFORGE | 8/23/07 | VS. INDIANA (30T) |
| THREE-PO | INT FIELD GO | AL ATTEMPTS | | |
| GAME | TOTAL | PLAYER | DATE | OPPONENT |
| | 11 | ANNA DEFORGE | 8/23/07 | VS. INDIANA (30T) |
| | 10 | KATIE DOUGLAS | 10/5/12 | VS. INDIANA |
| | 9 | NICOLE POWELL | 9/15/05 | VS. SACRAMENTO (OT |
| | 8 | NICOLE POWELL | 9/27/12 | VS. NEW YORK |
| | 8 | NICOLE POWELL | 9/18/05 | @ SACRAMENTO |
| | 8 | SUZIE MCCONNELL SERIO | 8/13/00 | @ CLEVELAND |
| HALF | 7 | NICOLE POWELL | 9/27/12 | VS. NEW YORK |
| QUARTER | 4 | KATIE DOUGLAS | 10/5/12 | VS. INDIANA |
| | 4 | NICOLE POWELL | 9/27/12 | VS. NEW YORK |
| 0.7 | 4 | CATHRINE KRAAYEVELD | 9/20/08 | VS. NEW YORK |
| OT | 2 | ANNA DEFORGE | 8/23/07 | VS. INDIANA (30T) |
| | 2 | ANNA DEFORGE | 8/23/07 | VS. INDIANA (30T) |
| | | AL PERCENTAGE | | |
| GAME | THREE-POINTER TOTAL | PLAYER | DATE | OPPONENT |
| WAITE | 1.000 (4-4) | JEANETTE POHLEN | 10/5/12 | VS. INDIANA |
| | 1.000 (4-4) | KELLY MILLER | 9/8/05 | @ INDIANA |
| | 1.000(4-4) | KEDRA HOLLAND-CORN | 9/5/03 | VS. DETROIT |
| | .800(4-5) | SHAMEKA CHRISTON | 9/18/08 | @ NEW YORK |
| | .750(3-4) | ERIN PHILLIPS | 10/5/12 | VS. INDIANA |
| | .750(3-4) | TAMIKA WHITMORE | 8/23/07 | VS. INDIANA (30T) |
| | .750(3-4) | BETTY LENNOX | 10/8/04 | VS. SEATTLE |
| | .750(3-4) | TAMICHA JACKSON | 9/27/04 | VS. WASHINGTON |
| MADE FRE | E THROWS | | | |
| GAME | TOTAL | PLAYER | DATE | OPPONENT |
| | 16 | TAMIKA CATCHINGS | 8/27/07 | @ INDIANA (OT) |
| | 9 | LINDSEY HARDING | 9/16/11 | VS. ATLANTA |
| | 9 | BETTY LENNOX | 10/12/04 | @ SEATTLE |
| | 8 | CAPPIE PONDEXTER | 9/27/12 | VS. NEW YORK |
| | 8 | ANNA DEFORGE | 8/25/07 | @ INDIANA |
| | | | | |
| | 8 | YOLANDA GRIFFITH | 9/20/05 | @ SACRAMENTO |
| | 8 9 | YOLANDA GRIFFITH Lindsey harding | 9/16/11 | VS. ATLANTA |
| QUARTER | 8 9 7 | YOLANDA GRIFFITH Lindsey harding Tamika catchings | 9/16/11 8/27/07 | VS. ATLANTA @ INDIANA (OT) |
| QUARTER | 8 9 | YOLANDA GRIFFITH Lindsey harding | 9/16/11 | VS. ATLANTA |
| QUARTER Ot | 8 9 7 | YOLANDA GRIFFITH LINDSEY HARDING TAMIKA CATCHINGS TAMIKA CATCHINGS | 9/16/11 8/27/07 | VS. ATLANTA @ INDIANA (OT) |
| QUARTER Ot | 8 9 7 3 | YOLANDA GRIFFITH LINDSEY HARDING TAMIKA CATCHINGS TAMIKA CATCHINGS | 9/16/11 8/27/07 | VS. ATLANTA @ INDIANA (OT) |
| OT FREE THRO | 8 9 7 3 Dw attempts | Yolanda Griffith Lindsey Harding Tamika Catchings Tamika Catchings | 9/16/11 8/27/07 8/27/07 | VS. ATLANTA @ INDIANA (OT) @ INDIANA (OT) |
| QUARTER OT FREE THR(| 8 9 7 3 DW Attempts Total | Yolanda Griffith Lindsey Harding Tamika Catchings Tamika Catchings Player | 9/16/11 8/27/07 8/27/07 DATE | VS. ATLANTA @ INDIANA (OT) @ INDIANA (OT) Opponent |
| QUARTER OT FREE THR(| 8 9 7 3 DW ATTEMPTS TOTAL 17 | YOLANDA GRIFFITH LINDSEY HARDING TAMIKA CATCHINGS TAMIKA CATCHINGS PLAYER TAMIKA CATCHINGS | 9/16/11 8/27/07 8/27/07 DATE 8/27/07 | VS. ATLANTA @ INDIANA (OT) @ INDIANA (OT) OPPONENT @ INDIANA (OT) |
| QUARTER OT FREE THR(| 8 9 7 3 DW ATTEMPTS TOTAL 17 11 | Yolanda Griffith Lindsey Harding Tamika Catchings Tamika Catchings PLAYER Tamika Catchings Lindsey Harding | 9/16/11 8/27/07 8/27/07 DATE 8/27/07 9/16/11 | VS. ATLANTA @ INDIANA (OT) @ INDIANA (OT) OPPONENT @ INDIANA (OT) VS. ATLANTA |
| QUARTER OT FREE THR(| 8 9 7 3 DW ATTEMPTS TOTAL 17 11 11 | Yolanda Griffith Lindsey Harding Tamika Catchings Tamika Catchings Player Tamika Catchings Lindsey Harding Betty Lennox | 9/16/11 8/27/07 8/27/07 DATE 8/27/07 9/16/11 10/12/04 | VS. ATLANTA @ INDIANA (OT) @ INDIANA (OT) OPPONENT @ INDIANA (OT) VS. ATLANTA @ SEATTLE |
| QUARTER OT FREE THR(| 8 9 7 3 DW ATTEMPTS TOTAL 17 11 11 10 | YOLANDA GRIFFITH LINDSEY HARDING TAMIKA CATCHINGS TAMIKA CATCHINGS PLAYER TAMIKA CATCHINGS LINDSEY HARDING BETTY LENNOX YOLANDA GRIFFITH | 9/16/11 8/27/07 8/27/07 DATE 8/27/07 9/16/11 10/12/04 9/20/05 | VS. ATLANTA @ INDIANA (OT) @ INDIANA (OT) OPPONENT @ INDIANA (OT) VS. ATLANTA @ SEATTLE @ SACRAMENTO |

TAMIKA CATCHINGS

| (MINIMUM S | EVEN FREE THRO | WS MADE) | | |
|-----------------|-----------------------------|--------------------------------------|------------------------|-------------------------------|
| GAME | TOTAL 1.000 (8-8) | PLAYER CAPPIE PONDEXTER | DATE 9/27/12 | OPPONENT VS. NEW YORK |
| | 1.000 (8-8) | ANNA DEFORGE | 8/25/07 | @ INDIANA |
| | 1.000 (7-7 1.000 (7-7) | ALANA BEARD ANDREA STINSON | 9/27/04 8/30/03 | VS. WASHINGTO |
| | .941 (16-17) | TAMIKA CATCHINGS | 8/27/07 | @ CHARLOTTE @ INDIANA (OT) |
| | .875 (7-8) | CHERYL FORD | 8/26/06 | VS. DETROIT |
| REBOUND | S | | | |
| GAME | TOTAL | PLAYER | DATE | OPPONENT |
| | 23 | CHERYL FORD | 8/24/06 | @ DETROIT |
| | 20 | TAMIKA CATCHINGS | 8/23/07 | VS. INDIANA (30 |
| | 14 | TAMIKA WHITMORE | 8/23/07 | VS. INDIANA (30 |
| | 14 13 | CHERYL FORD TAMIKA CATCHINGS | 9/7/03 10/11/12 | @ DETROIT VS. INDIANA * |
| HALF | 16 | CHERYL FORD | 8/24/06 | @ DETROIT |
| QUARTER | 10 | CHERYL FORD | 8/24/06 | @ DETROIT |
| OT | 4 | TAMIKA CATCHINGS | 8/23/07 | VS. INDIANA (30 |
| OFFENSIV | E REBOUNDS | | | |
| GAME | TOTAL | PLAYER | DATE | OPPONENT |
| | 9 | CHASITY MELVIN | 8/20/06 | VS. WASHINGTO |
| | 8 | CHERYL FORD | 8/24/06 | @ DETROIT |
| | 8 | SWIN CASH | 9/7/03 | @ DETROIT |
| | 7 | NATALIE WILLIAMS | 9/10/05 | VS. INDIANA (OT |
| | 6 | ERLANA LARKINS | 10/8/12 | @ INDIANA * |
| HALF | 6 | CHASITY MELVIN | 8/20/06 | VS. WASHINGTO |
| QUARTER | 3 3 | CHERYL FORD CHASITY MELVIN | 8/24/06 8/20/06 | @ DETROIT VS. WASHINGTO |
| | 3 | CHASITY MELVIN | 8/20/06 | VS. WASHINGTO |
| OT | 1 | SHERI SAM | 8/27/07 | @ INDIANA |
| DEFENSIV | E REBOUNDS | | | |
| GAME | TOTAL | PLAYER | DATE | OPPONENT |
| | 18 | TAMIKA CATCHINGS | 8/23/07 | VS. INDIANA (30 |
| | 15 | CHERYL FORD | 8/24/06 | @ DETROIT |
| | 12 11 | TAMIKA CATCHINGS TAMIKA CATCHINGS | 10/11/12 8/25/07 | VS. INDIANA |
| | 11 | TAMIKA CATCHINGS | 8/25/07 8/23/07 | @ INDIANA VS. INDIANA (30 |
| HALF | 12 | CHERYL FORD | 8/24/06 | @ DETROIT |
| QUARTER | 8 | CHERYL FORD | 8/24/06 | @ DETROIT |
| OT | 3 | TAMIKA CATCHINGS | 8/23/07 | VS. INDIANA (30 |
| ASSISTS | | | | |
| GAME | TOTAL | PLAYER | DATE | OPPONENT |
| | 8 | TICHA PENICHEIRO | 9/14/05 | VS. SACRAMENT |
| | 7 | LOREE MOORE | 9/22/08 | VS. NEW YORK * |
| HALF QUARTER | 6 4 | LOREE MOORE CAPPIE PONDEXTER | 9/18/08 9/27/12 | @ NEW YORK |
| WUARIER | 4 | LOREE MOORE | 9/27/12 9/22/08 | VS. NEW YORK VS. NEW YORK |
| | | TAN WHITE | 8/25/07 | @ INDIANA |
| | 4 | | | |
| | 4 4 | TAMIKA CATCHINGS | 8/23/07 | VS. INDIANA (30 |

2013 MEDIA GUIDE | 154

*MOST RECENT

@ INDIANA (OT)

*MOST RECENT

ConnecticutSun.com

ConnecticutSun.com

8/27/07

CAREER PLAYOFF LEADERS



| GAME TOTAL PLAYER DATE OPPONENT 4 CAPPIE PONDEXTER 9/27/12 VS. NEW YOR HALF 3 CAPPIE PONDEXTER 9/27/12 VS. NEW YOR QUARTER 3 ANGEL MCCOUGHTRY 9/18/11 @ ATLANTA* OT 1 TULLY BEVILAQUA 8/27/07 @ INDIANA* TURNOVERS PLAYER DATE OPPONENT 6 ANGEL MCCOUGHTRY 9/16/11 VS. ATLANTA HALF 5 JANEL MCCOUGHTRY 9/16/11 VS. ATLANTA 5 JANEL MCCOUGHTRY 9/16/11 VS. ATLANTA 5 JANEL MCCARVILLE 9/20/08 VS. NEW YOR 5 NAKIA SANFORD 9/29/04 VS. WASHING QUARTER 4 ANGEL MCCOUGHTRY 9/16/11 VS. ATLANTA | 8K * * |
|---|-----------|
| HALF QUARTER3 ANGEL MCCOUGHTRY TULLY BEVILAQUA9/27/12 | 8K * * |
| OT 1 TULLY BEVILAQUA 8/27/07 @ INDIANA * TURNOVERS GAME TOTAL PLAYER DATE OPPONENT 6 ANGEL MCCOUGHTRY 9/16/11 VS. ATLANTA HALF 5 ANGEL MCCOUGHTRY 9/16/11 VS. ATLANTA 5 JANEL MCCARVILLE 9/20/08 VS. NEW YOR 5 TAMIKA WHITMORE 8/25/07 @ INDIANA 5 NAKIA SANFORD 9/29/04 VS. WASHINC | * |
| GAME TOTAL PLAYER DATE OPPONENT 6 ANGEL MCCOUGHTRY 9/16/11 VS. ATLANTA HALF 5 ANGEL MCCOUGHTRY 9/16/11 VS. ATLANTA 5 JANEL MCCARVILLE 9/20/08 VS. NEW YOR 5 TAMIKA WHITMORE 8/25/07 @ INDIANA 5 NAKIA SANFORD 9/29/04 VS. WASHINC | |
| GAMETOTALPLAYERDATEOPPONENT6ANGEL MCCOUGHTRY9/16/11VS. ATLANTAHALF5ANGEL MCCOUGHTRY9/16/11VS. ATLANTA5JANEL MCCARVILLE9/20/08VS. NEW YOR5TAMIKA WHITMORE8/25/07@ INDIANA5NAKIA SANFORD9/29/04VS. WASHINC | * |
| 6 ANGEL MCCOUGHTRY 9/16/11 VS. ATLANTA HALF 5 ANGEL MCCOUGHTRY 9/16/11 VS. ATLANTA 5 JANEL MCCARVILLE 9/20/08 VS. NEW YOR 5 TAMIKA WHITMORE 8/25/07 @ INDIANA 5 NAKIA SANFORD 9/29/04 VS. WASHINC | * |
| HALF 5 ANGEL MCCOUGHTRY 9/16/11 VS. ATLANTA 5 JANEL MCCARVILLE 9/20/08 VS. NEW YOR 5 TAMIKA WHITMORE 8/25/07 @ INDIANA 5 NAKIA SANFORD 9/29/04 VS. WASHING | * |
| 5 JANEL MCCARVILLE 9/20/08 VS. NEW YOR 5 TAMIKA WHITMORE 8/25/07 @ INDIANA 5 NAKIA SANFORD 9/29/04 VS. WASHING | |
| 5 TAMIKA WHITMORE 8/25/07 @ INDIANA 5 NAKIA SANFORD 9/29/04 VS. WASHING | 1/ |
| 5 NAKIA SANFORD 9/29/04 VS. WASHING | (K |
| | TON |
| | |
| OT 2 TAMIKA WHITMORE 8/23/07 VS. INDIANA | |
| BLOCKED SHOTS | |
| GAME TOTAL PLAYER DATE OPPONENT | |
| 4 JANEL MCCARVILLE 9/22/08 VS. NEW YOR | KK |
| 4 ALANA BEARD 9/29/04 VS. WASHING | JTON |
| 3 CHERYL FORD 8/27/06 VS. DETROIT | |
| 3 ELENA BARANOVA 10/1/04 @ NEW YORI | |
| 3 ALANA BEARD 9/27/04 VS. WASHING HALF 3 JANEL MCCARVILLE 9/22/08 VS. NEW YOR | |
| HALF 3 JANEL MCCARVILLE 9/22/08 VS. NEW YOR QUARTER 2 JANEL MCCARVILLE 9/22/08 VS. NEW YOR | |
| 2 LISA WILLIS 9/22/08 VS. NEW YOR | |
| 2 JANEL MCCARVILLE 9/18/08 @ NEW YOR | |
| OT NONE | |
| OPPONENT INDIVIDUAL HIGHS | |
| LARGEST MARGIN OF VICTORY | |
| GAME TOTAL SCORE DATE OPPONENT | |
| 29 72-43 8/15/00 @ CLEVELAND | |
| 24 79-55 8/27/06 VS. DETROIT | |
| 19 78-59 8/25/07 @ INDIANA | |
| ······································ | |
| 16 87-71 10/11/12 VS. INDIANA 14 74-60 10/12/04 @ SEATTLE | |
| 16 87-71 10/11/12 VS. INDIANA 14 74-60 10/12/04 @ SEATTLE | |
| 16 87-71 10/11/12 V.S. INDIANA 14 74-60 10/12/04 @ SEATTLE LARGEST LEAD AT HALFTIME | |
| 16 87-71 10/11/12 VS. INDIANA 14 74-60 10/12/04 @ SEATTLE LARGEST LEAD AT HALFTIME Example Example Example GAME TOTAL SCORE DATE OPPONENT 21 36-15 8/13/00 @ CLEVELAND | |
| 16 87-71 10/11/12 VS. INDIANA 14 74-60 10/12/04 @ SEATTLE LARGEST LEAD AT HALFTIME Example Date OPPONENT 21 36-15 8/13/00 @ CLEVELAND 19 43-24 10/11/12 VS. INDIANA | |
| 16 87-71 10/11/12 VS. INDIANA 14 74-60 10/12/04 @ SEATTLE LARGEST LEAD AT HALFTIME Example Date OPPONENT 21 36-15 8/13/00 @ CLEVELAND 19 43-24 10/11/12 VS. INDIANA 19 40-21 8/25/07 @ INDIANA | |
| 16 87-71 10/11/12 VS. INDIANA 14 74-60 10/12/04 @ SEATTLE LARGEST LEAD AT HALFTIME Example DATE OPPONENT 21 36-15 8/13/00 @ CLEVELAND 19 43-24 10/11/12 VS. INDIANA 19 40-21 8/25/07 @ INDIANA 13 44-31 9/5/03 VS. DETROIT | |
| 16 87-71 10/11/12 VS. INDIANA 14 74-60 10/12/04 @ SEATTLE LARGEST LEAD AT HALFTIME DATE OPPONENT 21 36-15 8/13/00 @ CLEVELAND 19 43-24 10/11/12 VS. INDIANA 19 40-21 8/25/07 @ INDIANA 13 44-31 9/5/03 VS. DETROIT 11 42-31 9/18/08 @ NEW YORK | |
| 16 87-71 10/11/12 VS. INDIANA 14 74-60 10/12/04 @ SEATTLE LARGEST LEAD AT HALFTIME DATE OPPONENT 21 36-15 8/13/00 @ CLEVELAND 19 43-24 10/11/12 VS. INDIANA 19 40-21 8/25/07 @ INDIANA 13 44-31 9/5/03 VS. DETROIT | |



| POINTS | | | |
|-------------------------------|--|--|--|
| GAME HALF QUARTER OT | TOTAL 93 89 88 87 79 79 50 29 16 | DATE 8/27/07 9/16/11 8/23/07 10/11/12 8/27/06 9/7/03 9/16/11 8/27/07 8/27/07 | OPPONENT @ INDIANA (OT) VS. ATLANTA VS. INDIANA (30T) VS. INDIANA VS. DETROIT @ DETROIT VS. ATLANTA @ INDIANA (OT) @ INDIANA (OT) |
| MADE FIE | LD GOALS | | |
| GAME | TOTAL 34 32 31 30 30 30 30 30 30 | DATE 10/11/12 8/23/07 8/27/06 8/27/07 10/8/12 9/16/11 8/25/07 8/15/00 10/8/12 | OPPONENT VS. INDIANA VS. INDIANA (30T) VS. DETROIT @ INDIANA (0T) @ INDIANA VS. ATLANTA @ INDIANA @ CLEVELAND @ INDIANA |
| QUARTER Ot | 10 5 | 10/11/12 8/27/07 | VS. INDIANA* @ INDIANA (OT) |
| FIELD GO/ | AL ATTEMPTS | | |
| GAME | TOTAL 88 77 75 74 73 | DATE 8/23/07 9/27/12 9/18/11 10/8/04 8/27/07 | OPPONENT VS. INDIANA (30T) VS. NEW YORK @ ATLANTA VS. SEATTLE @ INDIANA (0T) |
| HALF QUARTER Ot | 73 44 27 14 | 9/16/11 9/16/11 9/10/05 | (g) Indiana ((f)) VS. Atlanta VS. Atlanta VS. Indiana |
| FIELD GO/ | AL PERCENTAG | E | |
| GAME | TOTAL .548 (34-62) | DATE 10/11/12 | opponent VS. Indiana |

DOINTC

| IVIAL | DAIL | OFFORLAT | |
|--------------|--|---|---|
| .548 (34-62) | 10/11/12 | VS. INDIANA | |
| .508 (30-59) | 8/15/00 | @ CLEVELAND | |
| .474 (27-57) | 9/22/08 | VS. NEW YORK | |
| .462 (30-65) | 8/25/07 | @ INDIANA | |
| .451 (32-71) | 8/27/06 | VS. DETROIT | |
| | | | |
| | .548 (34-62) .508 (30-59) .474 (27-57) .462 (30-65) | .548 (34-62) 10/11/12 .508 (30-59) 8/15/00 .474 (27-57) 9/22/08 .462 (30-65) 8/25/07 | .548 (34-62) 10/11/12 V.S. INDIANA .508 (30-59) 8/15/00 @ CLEVELAND .474 (27-57) 9/22/08 V.S. NEW YORK .462 (30-65) 8/25/07 @ INDIANA |

| MADE THREE-POINT FIELD GOALS |
|------------------------------|
|------------------------------|

| GAME | TOTAL | DATE | OPPONENT |
|---------|-------|----------|-------------------|
| | 13 | 9/20/08 | VS. NEW YORK |
| | 10 | 10/11/12 | VS. INDIANA |
| | 10 | 8/27/07 | @ INDIANA (OT) |
| | 8 | 8/28/03 | VS. CHARLOTTE |
| | 8 | 9/18/08 | @ NEW YORK |
| | 7 | 10/5/12 | VS. INDIANA * |
| HALF | 8 | 9/20/08 | VS. NEW YORK |
| QUARTER | 6 | 9/20/08 | VS. NEW YORK |
| OT | 3 | 8/23/07 | VS. INDIANA (30T) |



| 2013 MEDIA GUIDE | 156 |
|------------------|-----|
|------------------|-----|

THREE-POINT FIELD GOAL ATTEMPTS

| GAME | TOTAL | DATE | OPPONENT |
|---------|-------|---------|-------------------|
| | 29 | 9/20/08 | VS. NEW YORK |
| | 23 | 9/27/12 | VS. NEW YORK |
| | 20 | 8/27/07 | @ INDIANA (OT) |
| | 20 | 8/23/07 | VS. INDIANA (30T) |
| | 20 | 8/18/06 | @ WASHINGTON |
| | 19 | 10/5/12 | VS. INDIANA |
| | 19 | 9/18/08 | @ NEW YORK |
| HALF | 16 | 9/27/12 | VS. NEW YORK |
| QUARTER | 11 | 9/20/08 | VS. NEW YORK |
| OT | 5 | 8/23/07 | VS. INDIANA (30T) |
| | 5 | 9/10/05 | VS. INDIANA |

| THREE-POINT FIELD GOAL PERCENTAGE | | | | |
|-----------------------------------|--------------|----------|--------------|--|
| | | | | |
| GAME | TOTAL | DATE | OPPONENT | |
| | .636 (7-11) | 9/5/03 | VS. DETROIT | |
| | .625 (10-16) | 10/11/12 | VS. INDIANA | |
| | .600 (6-10) | 9/8/05 | @ INDIANA | |
| | .571 (4-7) | 9/20/05 | @ SACRAMENTO | |
| | .545 (6-11) | 8/24/06 | @ DETROIT | |
| | .545 (6-11) | 9/18/05 | @ SACRAMENTO | |
| | | | | |

MADE EREE THROW

FREE THROW ATTEMPTS

| GAME | TOTAL | DATE | OPPONENT |
|---------|-------|----------|-------------------|
| | 27 | 9/16/11 | VS. ATLANTA |
| | 22 | 9/27/04 | VS. WASHINGTON |
| | 21 | 8/27/07 | @ INDIANA (OT) |
| | 19 | 10/12/04 | @ SEATTLE |
| | 18 | 9/7/03 | @ DETROIT |
| HALF | 20 | 9/16/11 | VS. ATLANTA |
| QUARTER | 12 | 9/16/11 | VS. ATLANTA |
| OT | 4 | 8/27/07 | @ INDIANA (OT) |
| | 4 | 8/23/07 | VS. INDIANA (30T) |

| GAME | TOTAL | DATE | OPPONENT | |
|---------|-------|----------|----------------|--|
| | 33 | 9/16/11 | VS. ATLANTA | |
| | 27 | 10/12/04 | @ SEATTLE | |
| | 27 | 9/7/03 | @ DETROIT | |
| | 26 | 9/25/04 | @ WASHINGTON | |
| | 24 | 9/27/04 | VS. WASHINGTON | |
| HALF | 25 | 9/16/11 | VS. ATLANTA | |
| QUARTER | 15 | 9/16/11 | VS. ATLANTA | |
| OT | 5 | 8/27/07 | @ INDIANA (OT) | |
| | | | | |

| ROW PERCENTA | IGE | | |
|--------------|---|---|---|
| TOTAL | DATE | OPPONENT | |
| 1.000 (9-9) | 10/3/04 | VS. NEW YORK | |
| .938 (15-16) | 9/27/12 | VS. NEW YORK | |
| .929 (13-14) | 8/23/07 | VS. INDIANA (30T) | |
| .917 (22-24) | 9/27/04 | VS. WASHINGTON | |
| .913 (21-23) | 8/27/07 | @ INDIANA (OT) | |
| .889 (16-18) | 10/10/04 | @ SEATTLE | |
| | TOTAL 1.000 (9-9) .938 (15-16) .929 (13-14) .917 (22-24) .913 (21-23) | 1.000 (9-9) 10/3/04 .938 (15-16) 9/27/12 .929 (13-14) 8/23/07 .917 (22-24) 9/27/04 .913 (21-23) 8/27/07 | TOTAL DATE OPPONENT 1.000 (9-9) 10/3/04 VS. NEW YORK .938 (15-16) 9/27/12 VS. NEW YORK .929 (13-14) 8/23/07 VS. INDIANA (30T) .917 (22-24) 9/27/04 VS. WASHINGTON .913 (21-23) 8/27/07 @ INDIANA (0T) |

OPPONENT GAME TOTA DATE 52 8/23/07 VS. INDIANA (30T) 48 8/24/06 @ DETROIT VS. WASHINGTON 48 8/20/06 9/16/11 VS. ATLANTA 9/27/12 VS. NEW YORK 9/25/04 @ WASHINGTON VS. ATLANTA HALF 9/16/11 OUARTER 8/24/06 @ DETROIT VS. INDIANA (30T) 8/23/07 0T OFFENSIVE RERO GAME TOTAL DATE OPPONENT 9/7/03 @ DETROIT 21 10/8/04 VS. SEATTLE 20 8/20/06 VS. WASHINGTON 18 9/27/12 VS. NEW YORK VS. INDIANA (OT) 9/10/05 VS. DETROIT 9/2/05 HALF 10/8/04 VS. SEATTLE 14 QUARTER 9/16/11 VS. ATLANTA

VS. INDIANA (30T)

RFRO

0T

ASSISTS

| GAME | TOTAL | DATE | OPPONENT |
|---------|-------|---------|-------------------|
| | 41 | 8/23/07 | VS. INDIANA (30T) |
| | 34 | 8/24/06 | @ DETROIT |
| | 33 | 9/16/11 | VS. ATLANTA |
| | 31 | 9/25/04 | @ WASHINGTON |
| | 30 | 9/18/11 | @ ATLANTA |
| | 30 | 8/20/06 | VS. WASHINGTON |
| ALF | 19 | 8/24/06 | @ DETROIT |
| | 19 | 9/25/04 | @ WASHINGTON |
| QUARTER | 13 | 8/24/06 | @ DETROIT |
| OT | 5 | 8/23/07 | VS. INDIANA (30T) |
| | 5 | 8/23/07 | VS. INDIANA (30T) |

8/23/07

| GAME | TOTAL | DATE | OPPONENT |
|---------|-------|----------|------------------|
| | 24 | 8/15/00 | @ CLEVELAND |
| | 20 | 9/20/08 | VS. NEW YORK |
| | 18 | 8/27/07 | VS. INDIANA (OT) |
| HALF | 15 | 8/15/00 | @ CLEVELAND |
| QUARTER | 8 | 10/11/12 | VS. INDIANA |
| OT | 3 | 8/27/07 | @ INDIANA (OT) |
| | 3 | 8/23/07 | VS. INDIANA (30T |

| GAME | TOTAL | DATE | OPPONENT |
|---------|-------|---------|------------------|
| | 32 | 8/20/06 | VS. WASHINGTON |
| | 29 | 9/10/05 | VS. INDIANA (OT) |
| | 27 | 9/2/05 | VS. DETROIT |
| | 25 | 8/23/07 | VS. INDIANA (301 |
| | 24 | 8/26/06 | VS. DETROIT * |
| HALF | 19 | 8/20/06 | VS. WASHINGTON |
| QUARTER | 11 | 8/20/06 | VS. WASHINGTON |
| OT | 9 | 9/10/05 | VS. INDIANA |

*MOST RECENT

ConnecticutSun.com

*MOST RECENT

ConnecticutSun.com

CAREER PLAYOFF LEADERS



| GAME | TOTAL | DATE | OPPONENT | |
|---------|-------|---------|--------------------|--|
| | 12 | 9/16/11 | @ ATLANTA | |
| | 11 | 9/18/08 | @ NEW YORK | |
| | 11 | 9/10/05 | VS. INDIANA (OT) | |
| | 11 | 9/2/05 | VS. DETROIT | |
| | 10 | 9/18/11 | VS. ATLANTA * | |
| HALF | 8 | 8/25/07 | @ INDIANA | |
| QUARTER | 5 | 9/18/11 | @ ATLANTA | |
| | 5 | 8/25/07 | @ INDIANA | |
| | 5 | 8/18/06 | @ WASHINGTON | |
| OT | 2 | 8/23/07 | VS. INDIANA (30T)* | |

| GAME | TOTAL 23 | DATE 8/23/07 | Opponent VS. Indiana (30t) |
|---------|--------------------|------------------------|--------------------------------------|
| | 19 18 | 9/18/08 9/20/08 | @ NEW YORK VS. NEW YORK |
| | 18 | 9/20/08 8/20/06 | VS. WASHINGTON |
| | 17 | 10/8/04 | VS. SEATTLE |
| HALF | 12 | 9/20/08 | VS. NEW YORK |
| QUARTER | 9 | 9/20/08 | VS. NEW YORK |
| OT | 3 | 8/23/07 | VS. INDIANA (30T) |
| | 3 | 9/15/05 | VS. SACRAMENTO |

BLOCKED SHOTS

| GAME | TOTAL | DATE | OPPONENT |
|---------|-------|------------|----------------|
| | 7 | 9/22/08 | VS. NEW YORK |
| | 7 | 10/1/04 | @ NEW YORK |
| | 6 | 9/29/04 | VS. WASHINGTON |
| | 6 | 9/27/04 | VS. WASHINGTON |
| | 5 | 10/8/12 | @ INDIANA |
| | 5 | 8/31/05 | @ DETROIT |
| HALF | 6 | 10/1/04 | @ NEW YORK |
| QUARTER | 3 | 9/22/08 | VS. NEW YORK |
| | 3 | 9/18/08 | @ NEW YORK |
| OT | 0 | MANY TIMES | |

OPPONENT INDIVIDUAL LOWS

POINTS

| GAME | TOTAL | DATE | OPPONENT |
|---------|--------------|---------|-------------------|
| | 51 | 10/1/04 | @ NEW YORK |
| | 55 | 8/13/00 | @ CLEVELAND |
| | 56 | 9/29/04 | VS. WASHINGTON |
| | 57 | 10/3/04 | VS. NEW YORK |
| | 60 | 9/27/12 | VS. NEW YORK |
| HALF | 17 | 10/1/04 | @ NEW YORK |
| QUARTER | 7 | 8/23/07 | VS. INDIANA (30T) |
| OT | 0 | 9/15/05 | VS. SACRAMENTO |



| SAME | TOTAL | DATE | OPPONENT |
|----------------------------|-------------------------|---------------------------------|----------------------------------|
| | 20 | 9/27/12 | VS. NEW YORK |
| | 20 | 10/1/04 | @ NEW YORK |
| | 20 | 9/29/04 | VS. WASHINGTON |
| | 21 | 8/30/03 | @ CHARLOTTE |
| | 22 | 10/3/04 | VS. NEW YORK |
| | 22 | 9/27/04 | VS. WASHINGTON |
| HALF | 6 | 10/1/04 | @ NEW YORK |
| QUARTER | 3 | 10/8/12 | @ INDIANA * |
| OT | 0 | 9/15/05 | VS. SACRAMENTO |
| JARIE | TOTAL | DATE | OPPONENT |
| GAME | TOTAL | DATE | ODDONENT |
| | 54 | 10/3/04 | VS. NEW YORK |
| | 55 | 8/28/03 | VS. CHARLOTTE |
| | 56 | 10/1/04 | @ NEW YORK |
| | 56 | 9/29/04 | VS. WASHINGTON |
| | 56 | 9/27/04 | VS. WASHINGTON |
| | 23 | 9/29/04 | VS. WASHINGTON |
| HALF | 25 | 9/29/04 | V3. WASHINGTON |
| | 10 | 9/29/04 8/26/06 | VS. DETROIT |
| HALF Quarter Ot | | | |
| QUARTER Ot | 10 6 | 8/26/06 8/23/07 | VS. DETROIT |
| QUARTER Ot | 10 | 8/26/06 8/23/07 | VS. DETROIT |
| QUARTER OT FIELD GOA | 10 6 IL PERCENTAG | 8/26/06 8/23/07 E | VS. DETROIT VS. INDIANA (30T) |
| QUARTER Ot | 10 6 | 8/26/06 8/23/07 E DATE | VS. DETROIT |

| UAPIE | IUIAL | DAIE | UPPUNENT | |
|-------|--------------|---------|----------------|--|
| | .260 (20-77) | 9/27/12 | VS. NEW YORK | |
| | .324 (23-71) | 8/20/06 | VS. WASHINGTON | |
| | .348 (23-66) | 8/31/05 | @ DETROIT | |
| | .351 (26-74) | 10/8/04 | VS. SEATTLE | |
| | .357 (25-70) | 8/18/06 | @ WASHINGTON | |
| | .357 (20-56) | 10/1/04 | @ NEW YORK | |
| | .357 (20-56) | 9/29/04 | VS. WASHINGTON | |
| | | | | |

| MADE THR | ADE THREE-POINT FIELD GOALS | | |
|----------|-----------------------------|---------|-------------------|
| GAME | TOTAL | DATE | OPPONENT |
| | 1 | 9/18/11 | @ ATLANTA * |
| HALF | 0 | 9/18/11 | @ ATLANTA * |
| QUARTER | 0 | 10/5/12 | VS. INDIANA * |
| DT | 0 | 8/23/07 | VS. INDIANA (30T) |
| | 0 | 9/15/05 | VS. SACRAMENTO |

| IHREE-H | POINT FIELD (| GOALS ATTEM | PIED |
|---------|---------------|-------------|----------|
| CAME | ΤΟΤΑΙ | DATE | ODDONENT |

| GALLE | IVIAL | DAIL | OFFORENT |
|---------|-------|----------|-------------------|
| | 3 | 9/25/04 | @ WASHINGTON |
| | 5 | 10/12/04 | @ SEATTLE |
| | 6 | 8/27/06 | VS. DETROIT |
| | 6 | 10/10/04 | @ SEATTLE |
| | 7 | 9/18/11 | @ ATLANTA * |
| HALF | 1 | 9/25/04 | @ WASHINGTON |
| QUARTER | 0 | 9/18/11 | @ ATLANTA * |
| OT | 1 | 8/23/07 | VS. INDIANA (30T) |
| | 1 | 9/15/05 | VS. SACRAMENTO |
| | | | |

THREE-POINT FIELD GOAL PERCENTAGE

| TOTAL | DATE | OPPONENT |
|-------------|--|--|
| .125 (1-8) | 9/18/11 | @ ATLANTA |
| .125 (1-8) | 8/26/06 | VS. DETROIT |
| .143 (1-7) | 8/31/05 | @ DETROIT |
| .143 (2-14) | 8/11/00 | VS. CLEVELAND |
| .167 (1-6) | 8/27/06 | VS. DETROIT |
| 2017 | | |
| 2013 | MEDIA | GUIDE 158 |
| | 125 (1-8) .125 (1-8) .143 (1-7) .143 (2-14) .167 (1-6) | .125 (1-8) 9/18/11 .125 (1-8) 8/26/06 .143 (1-7) 8/31/05 .143 (2-14) 8/11/00 |

MADE FREE THROWS

FREE THROW ATTEMPTS

| GAME | TOTAL | DATE | OPPONENT |
|---------|-------|----------|---------------------|
| | 3 | 9/20/08 | VS. NEW YORK |
| | 5 | 9/29/12 | @ NEW YORK |
| | 6 | 10/8/04 | VS. SEATTLE |
| | 6 | 10/1/04 | @ NEW YORK |
| | 7 | 9/22/08 | VS. NEW YORK * |
| HALF | 0 | 8/18/06 | @ WASHINGTON |
| | 0 | 8/15/00 | @ CLEVELAND |
| QUARTER | 0 | 10/11/12 | VS. INDIANA * |
| OT | 0 | 8/23/07 | VS. INDIANA (30T) * |

| GAME | TOTAL | DATE | OPPONENT |
|---------|-------|---------|---------------------|
| | 5 | 9/20/08 | VS. NEW YORK |
| | 7 | 9/29/12 | @ NEW YORK |
| | 7 | 10/8/04 | VS. SEATTLE |
| | 9 | 10/3/04 | VS. NEW YORK |
| | 10 | 10/1/04 | @ NEW YORK |
| | 10 | 8/11/00 | VS. CLEVELAND |
| HALF | 1 | 9/29/12 | @ NEW YORK |
| | 1 | 10/3/04 | VS. NEW YORK |
| QUARTER | 0 | 10/5/12 | VS. INDIANA * |
| OT | 0 | 8/23/07 | VS. INDIANA (30T) * |
| OT | 0 | 8/23/07 | VS. INDIANA (301) * |

| FREE THROW PERCENTAGE | | | | | | | |
|-----------------------|-------------|---------|--------------|--|--|--|--|
| GAME | TOTAL | DATE | OPPONENT | | | | |
| | .438 (7-16) | 8/18/06 | @ WASHINGTON | | | | |
| | .444 (8-18) | 8/15/00 | @ CLEVELAND | | | | |
| | .538 (7-13) | 9/22/08 | VS. NEW YORK | | | | |
| | .600 (3-5) | 9/20/08 | VS. NEW YORK | | | | |
| | .600 (6-10) | 10/1/04 | @ NEW YORK | | | | |

| REBOUND | S | | |
|---------|-------|---------|---------------|
| GAME | TOTAL | DATE | OPPONENT |
| | 23 | 10/3/04 | VS. NEW YORK |
| | 25 | 10/5/12 | VS. INDIANA |
| | 25 | 10/1/04 | @ NEW YORK |
| | 25 | 8/28/03 | VS. CHARLOTTE |
| | 26 | 9/8/05 | @ INDIANA |
| | 27 | 8/30/03 | @ CHARLOTTE |
| HALF | 7 | 8/28/03 | VS. CHARLOTTE |
| QUARTER | 3 | 10/5/12 | VS. INDIANA |
| | 3 | 9/29/12 | @ NEW YORK |
| OT | 2 | 8/23/07 | VS. INDIANA * |

| GAME | TOTAL | DATE | OPPONENT |
|---------|-------|----------|-------------------|
| | 5 | 9/22/08 | VS. NEW YORK |
| | 6 | 9/29/12 | @ NEW YORK |
| | 6 | 8/25/07 | @ INDIANA |
| | 6 | 9/5/03 | VS. DETROIT |
| | 7 | 10/11/12 | VS. INDIANA |
| | 7 | 9/20/08 | VS. NEW YORK |
| | 7 | 9/20/05 | @ SACRAMENTO |
| | 7 | 10/12/04 | @ SEATTLE |
| HALF | 1 | 10/11/12 | VS. INDIANA |
| | 1 | 9/5/03 | VS. DETROIT |
| QUARTER | 0 | 10/11/12 | VS. INDIANA * |
| OT | 0 | 8/23/07 | VS. INDIANA (30T) |

| GAME | TOTAL | DATE | OPPONENT |
|--------|-------|---------|----------------|
| | 12 | 9/8/05 | @ INDIANA |
| | 14 | 8/30/03 | @ CHARLOTTE |
| | 15 | 10/5/12 | VS. INDIANA |
| | 15 | 10/3/04 | VS. NEW YORK |
| | 16 | 10/8/12 | @ INDIANA |
| | 17 | 10/1/04 | @ NEW YORK |
| | 17 | 9/27/04 | VS. WASHINGTON |
| | 17 | 8/28/03 | VS. CHARLOTTE |
| ALF | 3 | 9/8/05 | @ INDIANA |
| UARTER | 2 | 10/5/12 | VS. INDIANA |
| т | 0 | 9/10/05 | VS. INDIANA |

| TOTAL | DATE | OPPONENT | |
|-------|--------------------------------|---|---|
| 6 | 10/8/12 | @ INDIANA | |
| 6 | 9/27/04 | VS. WASHINGTON | |
| 10 | 8/20/06 | VS. WASHINGTON | |
| 10 | 8/31/05 | @ DETROIT | |
| 10 | 10/10/04 | @ SEATTLE | |
| 1 | 10/8/12 | @ INDIANA * | |
| 0 | 8/23/07 | VS. INDIANA (30T) | |
| 0 | 9/15/05 | VS. SACRAMENTO | |
| | 6 6 10 10 10 10 | 6 10/8/12 6 9/27/04 10 8/20/06 10 8/31/05 10 10/10/04 1 10/8/12 0 8/23/07 | 6 10/8/12 @ INDIANA 6 9/27/04 VS. WASHINGTON 10 8/20/06 VS. WASHINGTON 10 8/31/05 @ DETROIT 10 10/10/04 @ SEATTLE 1 10/8/12 @ INDIANA * 0 8/23/07 VS. INDIANA (30T) |

| TOTAL | DATE | OPPONENT |
|-------|----------------------------|--|
| 10 | 9/14/05 | VS. SACRAMENTO |
| 11 | 9/27/12 | VS. NEW YORK |
| 13 | 9/25/04 | @ WASHINGTON |
| 13 | 8/11/00 | VS. CLEVELAND |
| 14 | 10/8/12 | @ INDIANA |
| 4 | 9/27/12 | VS. NEW YORK |
| 1 | 10/8/12 | @ INDIANA |
| 1 | 8/27/07 | VS. INDIANA (OT) |
| | 10 11 13 13 14 | 10 9/14/05 11 9/27/12 13 9/25/04 13 8/11/00 14 10/8/12 4 9/27/12 1 10/8/12 |

*MOST RECENT

*MOST RECENT

ACCICTC

DEDCONAL FOULS

ConnecticutSun.com

ConnecticutSun.com

CAREER PLAYOFF LEADERS



| AME | TOTAL | DATE | OPPONENT |
|--------------|---|--|---|
| | 2 | 8/31/05 | @ DETROIT |
| | 3 | 9/22/08 | VS. NEW YORK |
| | 4 | 8/13/00 | @ CLEVELAND |
| | 5 | 9/29/12 | @ NEW YORK * |
| IALF | 0 | 8/31/05 | @ DETROIT |
| | 0 | 10/12/04 | @ SEATTLE |
| QUARTER | 0 | 9/29/12 | @ NEW YORK * |
| OT | 0 | 8/23/07 | VS. INDIANA (30T) |
| | | | |
| GAME | τοται | DATE | ODDONENT |
| GAME | TOTAL | DATE 9/18/05 | OPPONENT @ SACRAMENTO |
| SAME | total 6 7 | DATE 9/18/05 10/8/12 | OPPONENT @ Sacramento @ Indiana |
| SAME | 6 | 9/18/05 10/8/12 | @ SACRAMENTO |
| GAME | 6 7 | 9/18/05 10/8/12 8/27/06 | @ SACRAMENTO @ INDIANA |
| GAME | 6 7 7 | 9/18/05 10/8/12 8/27/06 | @ SACRAMENTO @ INDIANA VS. DETROIT |
| SAME | 6 7 7 7 7 | 9/18/05 10/8/12 8/27/06 9/14/05 | @ SACRAMENTO @ INDIANA VS. DETROIT VS. SACRAMENTO |
| | 6 7 7 7 8 8 8 2 | 9/18/05 10/8/12 8/27/06 9/14/05 10/5/12 8/28/03 10/8/12 | @ SACRAMENTO @ INDIANA VS. DETROIT VS. SACRAMENTO VS. INDIANA VS. CHARLOTTE @ INDIANA |
| GAME HALF | 6 7 7 7 8 8 8 2 2 | 9/18/05 10/8/12 8/27/06 9/14/05 10/5/12 8/28/03 10/8/12 9/18/11 | © SACRAMENTO © INDIANA VS. DETROIT VS. SACRAMENTO VS. INDIANA VS. CHARLOTTE © INDIANA @ ATLANTA |
| | 6 7 7 7 8 8 8 2 | 9/18/05 10/8/12 8/27/06 9/14/05 10/5/12 8/28/03 10/8/12 | @ SACRAMENTO @ INDIANA VS. DETROIT VS. SACRAMENTO VS. INDIANA VS. CHARLOTTE @ INDIANA |

@ INDIANA *

5 (2005)

@ INDIANA (OT) *

BLOCKED SHOTS

OUARTER

ΛT

| GAME | TOTAL | DATE | Opponent |
|---------|--------------|-------------|------------------|
| | 0 | 9/27/12 | VS. New York |
| | 0 | 8/13/00 | @ Cleveland |
| HALF | 0 | 10/11/12 | VS. INDIANA * |
| Quarter | 0 | 10/11/12 | VS. INDIANA * |
| Ot | 0 | 8/27/07 | @ INDIANA (OT) * |

10/8/12

8/27/07

MISCELLANEOUS PLAYOFF STATISTICS

MOST PLAYOFF WINS ONE YEAR:

MOST PLAYOFF LOSSES ONE YEAR:

CONSECUTIVE GAMES WON: CONSECUTIVE GAMES LOST:

CONSECUTIVE HOME GAMES WON: CONSECUTIVE ROAD GAMES WON: CONSECUTIVE HOME GAMES LOST:

5 (2004) 3 (2005) 3 (2004) 5 (SEPT. 27, 2004 – OCT. 8, 2004) 3 (SEPT. 22, 2008-SEPT. 18, 2011), (AUG. 25, 2007-SEPT. 18, 2008) AND (SEPT. 5, 2003 - SEPT. 25, 2004) 6 (SEPT. 27, 2004 - SEPT. 10, 2005) 2 (AUG. 31, 2005 - SEPT. 8, 2005) 1 (OCTOBER 11, 2012) 1 (SEPT. 16, 2011) 1 (SEPT. 22, 2008) 1 (AUG. 27, 2006) 1 (SEPT. 14, 2005) 1 (SEPT. 5, 2003) 5 (AUG. 18, 2006-SEPT. 18, 2011)

CONSECUTIVE ROAD GAMES LOST:



ALL-TIME PLAYOFF RESULTS

ALL-TIME PLAYOFF RESULTS

| 2012 EAST | ERN CONFERENCE | FINALS VS | . INDIANA FEVER | | | | |
|------------|----------------|------------|---------------------------|------------------------|-----------------------|--|---------|
| Date | Score | Site | High Scorer | High Rebounder | Opp. High Scorer | Opp. High Rebounder | Attend. |
| 10/5 | W 76-64 | Home | 18 Charles | 15 Charles | 27 Douglas | 9 Catchings | 7,599 |
| 10/8 | L 78-76 | Away | 18 Lawson | 10 Jones | 24 Douglas | 11 Larkins | 9,225 |
| 10/11 | L 87-71 | Home | 18 Charles | 10 Charles | 22 Catchings | 13 Catchings | 6,516 |
| 2012 EASTI | ERN CONFERENCE | SEMIFINAI | S VS. NEW YORK LIBERTY | | | | |
| Date | Score | Site | High Scorer | High Rebounder | Opp. High Scorer | Opp. High Rebounder | Attend. |
| 9/27 | W 65-60 | Home | 17 Charles | 9 Jones | 14 Pondexter | 9 Pierson | 5,520 |
| 9/29 | W 75-62 | Away | 25 Charles | 14 Charles | 20 Pondexter | 9 Vaughn | 7,854 |
| 2011 EASTE | ERN CONFERENCE | SEMIFINAL | S VS. ATLANTA DREAM | | | | |
| Date | Score | Site | High Scorer | High Rebounder | Opp. High Scorer | Opp. High Rebounder | Attend. |
| 9/16 | L 89-84 | Home | 16 Jones/Montgomery | 8 McCray | 21 Harding | 11 Lyttle | 7,373 |
| 9/18 | L 69-64 | Away | 15 Jones | 17 Charles | 12 Four Dream Players | 10 DeSouza | 6,887 |
| 2008 EAST | ERN CONFERENC | E SEMIFINA | LS VS. NEW YORK LIBERTY | | | | |
| Date | Score | Site | High Scorer | High Rebounder | Opp. High Scorer | Opp. High Rebounder | Attend. |
| 9/18 | L 72-63 | Away | 16 Whitmore | 6 Jones/Whitmore | 19 Christon | 10 Kraayeveld | 7,649 |
| 9/20 | W 73-70 | Home | 16 Jones | 6 Whitmore | 16 Moore | 5 Kraayelveld/McCarville/ 5 Larkins | 7,234 |
| 9/22 | L 66-62 | Home | 19 Whalen | 11 Jones | 15 Carson | 7 McCarville | 6,011 |
| 2007 EAST | ERN CONFERENCI | E SEMIFINA | LS VS. INDIANA FEVER | | | | |
| Date | Score | Site | High Scorer | High Rebounder | Opp. High Scorer | Opp. High Rebounder | Attend. |
| 8/23 | W 93-88 (30T) | Home | 25 Sales | 11 Dydek | 31 DeForge | 20 Catchings | 7,271 |
| 8/25 | L 78-59 | Away | 11 Douglas | 6 Sales | 26 DeForge | 13 Catchings | 7,298 |
| 8/27 | L 93-88 (OT) | Away | 27 Douglas | 10 Whalen | 30 Catchings | 13 Catchings | 6, 012 |
| 2006 EAST | ERN CONFERENC | E FINALS V | S. DETROIT SHOCK | | | | |
| Date | Score | Site | High Scorer | High Rebounder | Opp. High Scorer | Opp. High Rebounder | Attend. |
| 8/24 | L 70-59 | Away | 13 Whalen/Phillips | 9 McWilliams-Franklin | 21 Nolan | 23 Ford | 9,476 |
| 8/26 | W 77-68 | Home | 18 McWilliams-Franklin | 8 Jones | 27 Nolan | 8 Ford | 7,377 |
| 8/27 | L 79-55 | Home | 12 McWilliams-Franklin | 9 Dydek | 16 Smith/Cash | 8 Cash/Ford | 6,820 |
| 2006 EAST | TERN CONFERENC | E SEMIFINA | LS VS. WASHINGTON MYSTICS | | | | |
| Date | Score | Site | High Scorer | High Rebounder | Opp. High Scorer | Opp. High Rebounder | Attend. |
| 8/18 | W 76-61 | Away | 22 Whalen | 14 McWilliams-Franklin | 15 Milton-Jones | 9 Milton-Jones | 8,547 |
| 8/20 | W 68-65 | Home | 16 Douglas | 14 McWilliams-Franklin | 21 Beard | 12 Melvin | 7,579 |

| 2005 WNI | BA FINALS VS. SA | CRAMENTO | MONARCHS | | | | |
|-----------|------------------|-------------|--------------------------|--|---------------------|---------------------|---------|
| Date | Score | Site | High Scorer | High Rebounder | Opp. High Scorer | Opp. High Rebounder | Attend. |
| 9/14 | L 69-65 | Home | 23 Sales | 10 McWilliams-Franklin | 25 Griffith | 9 Griffith | 8,157 |
| 9/15 | W 77-70 OT | Home | 24 McWilliams-Franklin | 16 McWilliams-Franklin | 16 Powell/ Griffith | 9 Griffith | 8,444 |
| 9/18 | L 66-55 | Away | 17 Sales | 13 McWilliams-Franklin | 19 Griffith | 11 Griffith | 14,073 |
| 9/20 | L 62-59 | Away | 21 Jones | 10 McWilliams-Franklin | 14 Griffith | 10 Griffith | 15,002 |
| 2005 EAS | ERN CONFEREN | CE FINALS V | S. INDIANA FEVER | | | | |
| Date | Score | Site | High Scorer | High Rebounder | Opp. High Scorer | Opp. High Rebounder | Attend. |
| 9/8 | W 73-68 | Away | 24 McWilliams-Franklin | 7 Whalen | 14 Miller | 8 Catchings | 8,777 |
| 9/10 | W 77-67 OT | Home | 15 McWilliams-Franklin | 7 McWilliams-Franklin/ 7 Dydek | 21 Catchings | 11 Williams | 7,588 |
| 2005 EAST | TERN CONFEREN | CE SEMIFINA | LS VS. DETROIT SHOCK | | | | |
| Date | Score | Site | High Scorer | High Rebounder | Opp. High Scorer | Opp. High Rebounder | Attend. |
| 8/31 | W 73-62 | Away | 19 Sales | 9 McWilliams-Franklin | 14 Nolan | 8 Riley | 5,930 |
| 9/2 | W 75-67 | Home | 27 Whalen | 12 Sales | 23 Nolan | 8 Ford | 8,167 |
| 2004 WN | BA FINALS VS. SI | ATTLE STOR | M | | | | |
| Date | Score | Site | High Scorer | High Rebounder | Opp. High Scorer | Opp. High Rebounder | Attend. |
| 10/8 | W 68-64 | Home | 18 Douglas | 9 Sales | 17 Lennox | 8 Lennox/ Edwards | 9,341 |
| 10/10 | L 67-65 | Away | 32 Sales | 7 McWilliams-Franklin | 27 Lennox | 11 Jackson | 17,072 |
| 10/12 | L 74-60 | Away | 18 Sales | 6 Sales/ Douglas | 23 Lennox | 7 Jackson | 17,072 |
| 2004 EAS | TERN CONFEREN | CE FINALS V | S. NEW YORK LIBERTY | | | | |
| Date | Score | Site | High Scorer | High Rebounder | Opp. High Scorer | Opp. High Rebounder | Attend. |
| 10/1 | W 61-51 | Away | 15 Sales | 10 Palmer-Daniels/ 10 McWilliams-Franklin | 17 Robinson | 11 Baranova | 12,146 |
| 10/3 | W 60-57 | Home | 18 McWilliams-Franklin | 9 McWilliams-Franklin | 19 Johnson | 6 Baranova | 6,734 |
| 2004 EAS | TERN CONFEREN | CE SEMIFINA | LS VS. WASHINGTON MYSTIC | 5 | | | |
| Date | Score | Site | High Scorer | High Rebounder | Opp. High Scorer | Opp. High Rebounder | Attend. |
| 9/25 | L 67-59 | Away | 16 Whalen | 9 McWilliams-Franklin | 17 Melvin | 11 Melvin | 13,263 |
| 9/27 | W 80-70 | Home | 21 Whalen | 7 Sales | 17 Jackson | 7 Dales-Schuman | 5,760 |



ConnecticutSun.com





ALL-TIME PLAYOFF RESULTS

ALL-TIME PLAYOFF RESULTS

| 2012 EAST | ERN CONFERENCE | FINALS VS | . INDIANA FEVER | | | | |
|-----------|----------------|------------|---------------------------|------------------------|-----------------------|--|---------|
| Date | Score | Site | High Scorer | High Rebounder | Opp. High Scorer | Opp. High Rebounder | Attend. |
| 10/5 | W 76-64 | Home | 18 Charles | 15 Charles | 27 Douglas | 9 Catchings | 7,599 |
| 10/8 | L 78-76 | Away | 18 Lawson | 10 Jones | 24 Douglas | 11 Larkins | 9,225 |
| 10/11 | L 87-71 | Home | 18 Charles | 10 Charles | 22 Catchings | 13 Catchings | 6,516 |
| 2012 EAST | ERN CONFERENCE | SEMIFINAI | LS VS. NEW YORK LIBERTY | | | | |
| Date | Score | Site | High Scorer | High Rebounder | Opp. High Scorer | Opp. High Rebounder | Attend. |
| 9/27 | W 65-60 | Home | 17 Charles | 9 Jones | 14 Pondexter | 9 Pierson | 5,520 |
| 9/29 | W 75-62 | Away | 25 Charles | 14 Charles | 20 Pondexter | 9 Vaughn | 7,854 |
| 2011 EAST | ERN CONFERENCE | SEMIFINAL | LS VS. ATLANTA DREAM | | | | |
| Date | Score | Site | High Scorer | High Rebounder | Opp. High Scorer | Opp. High Rebounder | Attend. |
| 9/16 | L 89-84 | Home | 16 Jones/Montgomery | 8 McCray | 21 Harding | 11 Lyttle | 7,373 |
| 9/18 | L 69-64 | Away | 15 Jones | 17 Charles | 12 Four Dream Players | 10 DeSouza | 6,887 |
| 2008 EAST | ERN CONFERENC | E SEMIFINA | LS VS. NEW YORK LIBERTY | | | | |
| Date | Score | Site | High Scorer | High Rebounder | Opp. High Scorer | Opp. High Rebounder | Attend. |
| 9/18 | L 72-63 | Away | 16 Whitmore | 6 Jones/Whitmore | 19 Christon | 10 Kraayeveld | 7,649 |
| 9/20 | W 73-70 | Home | 16 Jones | 6 Whitmore | 16 Moore | 5 Kraayelveld/McCarville/ 5 Larkins | 7,234 |
| 9/22 | L 66-62 | Home | 19 Whalen | 11 Jones | 15 Carson | 7 McCarville | 6,011 |
| 2007 EAST | ERN CONFERENCI | E SEMIFINA | LS VS. INDIANA FEVER | | | | |
| Date | Score | Site | High Scorer | High Rebounder | Opp. High Scorer | Opp. High Rebounder | Attend. |
| 8/23 | W 93-88 (30T) | Home | 25 Sales | 11 Dydek | 31 DeForge | 20 Catchings | 7,271 |
| 8/25 | L 78-59 | Away | 11 Douglas | 6 Sales | 26 DeForge | 13 Catchings | 7,298 |
| 8/27 | L 93-88 (OT) | Away | 27 Douglas | 10 Whalen | 30 Catchings | 13 Catchings | 6, 012 |
| 2006 EAST | ERN CONFERENC | E FINALS V | S. DETROIT SHOCK | | | | |
| Date | Score | Site | High Scorer | High Rebounder | Opp. High Scorer | Opp. High Rebounder | Attend. |
| 8/24 | L 70-59 | Away | 13 Whalen/Phillips | 9 McWilliams-Franklin | 21 Nolan | 23 Ford | 9,476 |
| 8/26 | W 77-68 | Home | 18 McWilliams-Franklin | 8 Jones | 27 Nolan | 8 Ford | 7,377 |
| 8/27 | L 79-55 | Home | 12 McWilliams-Franklin | 9 Dydek | 16 Smith/Cash | 8 Cash/Ford | 6,820 |
| 2006 EAST | ERN CONFERENC | E SEMIFINA | LS VS. WASHINGTON MYSTICS | | | | |
| Date | Score | Site | High Scorer | High Rebounder | Opp. High Scorer | Opp. High Rebounder | Attend. |
| 8/18 | W 76-61 | Away | 22 Whalen | 14 McWilliams-Franklin | 15 Milton-Jones | 9 Milton-Jones | 8,547 |
| 8/20 | W 68-65 | Home | 16 Douglas | 14 McWilliams-Franklin | 21 Beard | 12 Melvin | 7.579 |

| Date | Score | Site | High Scorer | High Rebounder | Opp. High Scorer | Opp. High Rebounder | Attend. |
|----------|------------------|--------------|--------------------------|--|---------------------|---------------------|---------|
| | | | 5 | 5 | | | |
| 9/14 | L 69-65 | Home | 23 Sales | 10 McWilliams-Franklin | 25 Griffith | 9 Griffith | 8,157 |
| 9/15 | W 77-70 OT | Home | 24 McWilliams-Franklin | 16 McWilliams-Franklin | 16 Powell/ Griffith | 9 Griffith | 8,444 |
| 9/18 | L 66-55 | Away | 17 Sales | 13 McWilliams-Franklin | 19 Griffith | 11 Griffith | 14,073 |
| 9/20 | L 62-59 | Away | 21 Jones | 10 McWilliams-Franklin | 14 Griffith | 10 Griffith | 15,002 |
| 2005 EAS | TERN CONFEREN | CE FINALS VS | 5. INDIANA FEVER | | | | |
| Date | Score | Site | High Scorer | High Rebounder | Opp. High Scorer | Opp. High Rebounder | Attend. |
| 9/8 | W 73-68 | Away | 24 McWilliams-Franklin | 7 Whalen | 14 Miller | 8 Catchings | 8,777 |
| 9/10 | W 77-67 OT | Home | 15 McWilliams-Franklin | 7 McWilliams-Franklin/ | 21 Catchings | 11 Williams | 7,588 |
| | | | | 7 Dydek | | | |
| 2005 EAS | TERN CONFEREN | CE SEMIFINA | LS VS. DETROIT SHOCK | | | | |
| Date | Score | Site | High Scorer | High Rebounder | Opp. High Scorer | Opp. High Rebounder | Attend. |
| 8/31 | W 73-62 | Away | 19 Sales | 9 McWilliams-Franklin | 14 Nolan | 8 Riley | 5,930 |
| 9/2 | W 75-67 | Home | 27 Whalen | 12 Sales | 23 Nolan | 8 Ford | 8,167 |
| 2004 WN | BA FINALS VS. SI | ATTLE STOR | M | | | | |
| Date | Score | Site | High Scorer | High Rebounder | Opp. High Scorer | Opp. High Rebounder | Attend. |
| 10/8 | W 68-64 | Home | 18 Douglas | 9 Sales | 17 Lennox | 8 Lennox/ Edwards | 9,341 |
| 10/10 | L 67-65 | Away | 32 Sales | 7 McWilliams-Franklin | 27 Lennox | 11 Jackson | 17,072 |
| 10/12 | L 74-60 | Away | 18 Sales | 6 Sales/ Douglas | 23 Lennox | 7 Jackson | 17,072 |
| 2004 EAS | TERN CONFEREN | CE FINALS V | S. NEW YORK LIBERTY | | | | |
| Date | Score | Site | High Scorer | High Rebounder | Opp. High Scorer | Opp. High Rebounder | Attend. |
| 10/1 | W 61-51 | Away | 15 Sales | 10 Palmer-Daniels/ 10 McWilliams-Franklin | 17 Robinson | 11 Baranova | 12,146 |
| 10/3 | W 60-57 | Home | 18 McWilliams-Franklin | 9 McWilliams-Franklin | 19 Johnson | 6 Baranova | 6,734 |
| 2004 EAS | TERN CONFEREN | CE SEMIFINA | LS VS. WASHINGTON MYSTIC | 5 | | | |
| Date | Score | Site | High Scorer | High Rebounder | Opp. High Scorer | Opp. High Rebounder | Attend. |
| 9/25 | L 67-59 | Away | 16 Whalen | 9 McWilliams-Franklin | 17 Melvin | 11 Melvin | 13,263 |
| 9/27 | W 80-70 | Home | 21 Whalen | 7 Sales | 17 Jackson | 7 Dales-Schuman | 5,760 |



ConnecticutSun.com





GAME 2- SEPTEMBER 29, 2012- SUN @ LIBERTY

EASTERN CONFERENCE SEMI-FINALS VS NEW YORK LIBERTY

GAME 1- SEPTEMBER 27, 2012- SUN VS, LIBERTY

| GAME 1- SEPTEME | SER 27, 201 | 2- SUN VS. | LIBERIY | - | R | BOUNDS | | | | | | | | |
|-------------------|-------------|------------|------------|-------|-----|---------|-----|-----|----|---------|------------------|------|-----|--|
| | MIN | FGM-A | 3PM-A | FTM-A | OFF | DEF | TOT | AST | PF | ST | TO | BS | PTS | |
| LIBERTY Powell | 32:30 | 4-11 | 3-8 | 0-0 | 0 | 5 | 5 | 1 | 1 | 1 | 0 | 0 | 11 | |
| Pierson | 31:27 | 5-13 | 0-0 | 3-3 | 4 | 5 | 9 | 1 | 2 | 0 | 1 | 0 | 13 | |
| Braxton | 16:26 | 2-8 | 0-1 | 0-0 | 3 | 2 | 5 | 0 | 1 | 1 | 1 | 0 | 4 | |
| Carson | 26:58 | 2-12 | 1-4 | 0-0 | 0 | 4 | 4 | 1 | 1 | 1 | 4 | 0 | 5 | |
| Pondexter | 33:34 | 3-16 | 0-4 | 8-8 | 2 | 3 | 5 | 6 | 1 | 4 | 2 | 0 | 14 | |
| Walker | 8:33 | 0-0 | 0-0 | 0-0 | 1 | 1 | 2 | 0 | 1 | 0 | 1 | 0 | 0 | |
| Vaughn | 23:34 | 3-9 | 0-0 | 1-1 | 4 | 4 | 8 | 2 | 1 | 0 | 1 | 0 | 7 | |
| Mitchell | 13:22 | 0-3 | 0-2 | 0-0 | 2 | 0 | 2 | 0 | 3 | 0 | 2 | 0 | 0 | |
| Montgomery | 13:46 | 1-5 | 1-4 | 3-4 | 1 | 3 | 4 | 0 | 0 | 2 | 0 | 0 | 6 | |
| Cain | DNP | | | | | | | | | | | | | |
| Redmon | DNP | | | | | | | | | | | | | |
| TOTALS | 200 | 20-77 | 5-23 | 15-16 | 17 | 27 | 44 | n | 11 | 9 | 12 | 0 | 60 | |
| 26.0 % | 21.7 % | 93.8%TE | AM REB: 8 | | | | _ | | | TOT TO: | 12 (7 PTS) |) | | |
| | | | | | | REBOUND | | | | | | | | |
| SUN | MIN | FGM-A | 3PM-A | FTM-A | OFF | DEF | TOT | AST | PF | ST | TO | BS | PTS | |
| Greene | 13:32 | 1-4 | 0-1 | 0-0 | 0 | 3 | 3 | 0 | 0 | 1 | 1 | 0 | 2 | |
| Jones | 28:58 | 5-12 | 0-1 | 0-0 | 2 | 7 | 9 | 4 | 2 | 0 | 1 | 0 | 10 | |
| Charles | 33:12 | 8-17 | 0-0 | 1-3 | 2 | 1 | 3 | 0 | 3 | 1 | 1 | 4 | 17 | |
| Hightower | 28:52 | 3-7 | 1-2 | 2-2 | 1 | 4 | 5 | 5 | 1 | 1 | 2 | 0 | 9 | |
| Lawson | 35:06 | 3-9 | 2-5 | 0-0 | 0 | 6 | 6 | 5 | 4 | 1 | 4 | 0 | 8 | |
| Mims | 17:50 | 2-4 | 0-0 | 2-2 | 1 | 7 | 7 | 0 | 1 | 0 | 1 | 0 | 6 | |
| Montgomery | 20:17 | 2-5 | 1-3 | 2-2 | 0 | 2 | 2 | 2 | 0 | 0 | 2 | 0 | 7 | |
| White | 19:35 | 3-8 | 0-2 | 0-0 | 1 | 4 | 4 | 1 | 0 | 2 | 1 | 0 | 6 | |
| McCray | 2:38 | 0-0 | 0-0 | 0-0 | 0 | 0 | 0 | 0 | 2 | 0 | 0 | 0 | 0 | |
| Griffin | DNP | | | | | | | | | | | | | |
| Moore | DNP | | | | | | | | | | | | | |
| TOTALS | 200 | 27-66 | 4-14 | 7-9 | 1 | 32 | 39 | 17 | 13 | 6 | 14 | 4 | 65 | |
| 40.9% | 28.6% | 77.8% 1 | EAM REB: 8 | | | | | | | TOT | 10: 14 (6 | PTS) | | |

SCORE BY PERIODS 1 2 3 4 FINAL Liberty 13 21 11 15 60 **Connecticut** 23 18 8 16 65

Technicals: None Officials: T. Dawkins, M. Forsberg, E. Brewton Site: Mohegan Sun Arena Attendance: 5,520

| SUN | 2013 MEDIA GUIDE 164 | |
|-----|------------------------|--|

ConnecticutSun.com

ConnecticutSun.com

| SUN | MIN | FGM-A | 3PM-A | FTM |
|---|--|---|--|--|
| Jones | 27:33 | 8-12 | 0-0 | 4- |
| Green | 8:06 | 0-0 | 0-0 | 0- |
| Charles | 38:39 | 10-19 | 0-0 | 5- |
| Lawson | 36:37 | 5-11 | 4-9 | 1- |
| Hightower | 20:50 | 1-8 | 0-2 | 0- |
| White | 21:54 | 0-4 | 0-1 | 2- |
| Montgomery | 24:41 | 1-4 | 1-2 | 0- |
| Mims | 13:48 | 3-4 | 0-0 | 2- |
| McCray | 7:52 | 0-3 | 0-2 | 0- |
| Griffin | DNP | | | |
| Moore | DNP | | | |
| TOTALS | 200 | 28-65 | 5-16 | 14- |
| | | | | |
| | 43.1% 31.3% | 73.7% 1 | IM REB:7 | |
| LIBERTY | 43.1% 31.3% MIN | 73.7% T | IM REB:7 3PM-A | FTM |
| LIBERTY Powell | | | | |
| | MIN | FGM-A | 3PM-A | 0- |
| Powell | MIN 31:38 | FGM-A 3-7 | 3PM-A 1-3 | 0- 1-3 |
| Powell Pierson | MIN 31:38 29:12 | FGM-A 3-7 2-5 | 3PM-A 1-3 0-1 | 0- 1-: 0- |
| Powell Pierson Braxton | MIN 31:38 29:12 18:53 | FGM-A 3-7 2-5 5-8 | 3PM-A 1-3 0-1 0-0 | 0- 1-: 0- 0- |
| Powell Pierson Braxton Carson | MIN 31:38 29:12 18:53 29:37 | FGM-A 3-7 2-5 5-8 4-12 | 3PM-A 1-3 0-1 0-0 0-2 | 0- 1-: 0- 0- 3-: |
| Powell Pierson Braxton Carson Pondexter | MIN 31:38 29:12 18:53 29:37 32:35 | FGM-A 3-7 2-5 5-8 4-12 8-22 | 3PM-A 1-3 0-1 0-0 0-2 1-6 | 0- 1-: 0- 3-: 0- |
| Powell Pierson Braxton Carson Pondexter Vaughn | MIN 31:38 29:12 18:53 29:37 32:35 21:07 | FGM-A 3-7 2-5 5-8 4-12 8-22 2-3 | 3PM-A 1-3 0-1 0-0 0-2 1-6 0-0 | 0- 1-: 0- 3-: 0- 0- |
| Powell Pierson Braxton Carson Pondexter Vaughn Mitchell | MIN 31:38 29:12 18:53 29:37 32:35 21:07 17:51 | FGM-A 3-7 2-5 5-8 4-12 8-22 2-3 2-5 | 3PM-A 1-3 0-1 0-0 0-2 1-6 0-0 1-3 | 0- 1-: 0- 3-: 0- 0- 0- |
| Powell Pierson Braxton Carson Pondexter Vaughn Mitchell Montgomery | MIN 31:38 29:12 18:53 29:37 32:35 21:07 17:51 8:19 | FGM-A 3-7 2-5 5-8 4-12 8-22 2-3 2-5 1-2 | 3PM-A 1-3 0-1 0-0 0-2 1-6 0-0 1-3 0-0 | 0- 1-: 0- 3-: 0- 0- 0- |
| Powell Pierson Braxton Carson Pondexter Vaughn Mitchell Montgomery Walker | MIN 31:38 29:12 18:53 29:37 32:35 21:07 17:51 8:19 10:48 | FGM-A 3-7 2-5 5-8 4-12 8-22 2-3 2-5 1-2 | 3PM-A 1-3 0-1 0-0 0-2 1-6 0-0 1-3 0-0 | 0- 1-: 0- 3-: 0- 0- 0- |
| Powell Pierson Braxton Carson Pondexter Vaughn Mitchell Montgomery Walker Cain | MIN 31:38 29:12 18:53 29:37 32:35 21:07 17:51 8:19 10:48 DNP | FGM-A 3-7 2-5 5-8 4-12 8-22 2-3 2-5 1-2 | 3PM-A 1-3 0-1 0-0 0-2 1-6 0-0 1-3 0-0 | FTM 0 1-2 0 0 0 0 0 1-2 5 |

SCORE BY PERIODS 1 2 3 4 FINAL SUN 11 16 23 25 75 Liberty 22 11 19 10 62 SUN Liberty

Technicals: None Officials: R. Gulbeyan, F. Grinter, T. Mauer Site: Prudential Center, Newark, NJ Attendance: 7,854

2012 PLAYOFF STATISTICS



| | REBOUND | S | | | | | | |
|-----|---------|-----|-----|----|----|----|----|-----|
| OFF | DEF | TOT | AST | PF | ST | TO | BS | PTS |
| 4 | 4 | 8 | 4 | 2 | 1 | 3 | 0 | 20 |
| 0 | 1 | 1 | 0 | 0 | 0 | 2 | 0 | 0 |
| 4 | 10 | 14 | 2 | 4 | 0 | 0 | 2 | 25 |
| 2 | 7 | 9 | 6 | 3 | 1 | 2 | 0 | 15 |
| 1 | 4 | 5 | 5 | 1 | 0 | 2 | 0 | 2 |
| 2 | 1 | 3 | 0 | 1 | 0 | 1 | 0 | 2 |
| 0 | 0 | 0 | 3 | 2 | 1 | 1 | 0 | 3 |
| 1 | 1 | 2 | 0 | 0 | 1 | 0 | 0 | 8 |
| 1 | 1 | 2 | 0 | 2 | 0 | 2 | 0 | 0 |
| | | | | | | | | |
| | | | | | | | | |
| 15 | 29 | 44 | 20 | 15 | 4 | 13 | 2 | 75 |
| 10 | 23 | | 20 | | * | 0 | 4 | 15 |

| | | | | | 1 | OT TO: 1 | 3(15 PTS |) |
|-----|---------|-----|-------|----|----|-----------|----------|-----|
| | REBOUND | S | | | | | | |
| OFF | DEF | TOT | AST | PF | ST | TO | BS | PTS |
| 0 | 1 | 1 | 2 | 3 | 0 | 3 | 1 | 7 |
| 0 | 1 | 1 | 5 | 2 | 1 | 2 | 0 | 5 |
| 1 | 1 | 2 | 0 | 1 | 3 | 0 | 0 | 10 |
| 1 | 3 | 4 | 1 | 1 | 0 | 0 | 1 | 8 |
| 0 | 4 | 4 | 4 | 2 | 1 | 1 | 0 | 20 |
| 2 | 7 | 9 | 0 | 4 | 0 | 2 | 1 | 4 |
| 0 | 1 | 1 | 1 | 2 | 0 | 1 | 0 | 5 |
| 1 | 1 | 2 | 0 | 1 | 0 | 0 | 0 | 2 |
| 1 | 3 | 4 | 0 | 2 | 0 | 1 | 1 | 1 |
| | | | | | | | | |
| | | | | | | | | |
| 6 | 22 | 28 | 13 | 18 | 5 | 10 | 4 | 62 |
| 0 | | 20 | CI CI | 10 | | | | |
| | | | | | T | OT TO: 10 | (10pts) | |



2012 PLAYOFF STATISTICS

EASTERN CONFERENCE FINALS VS INDIANA FEVER

Game 1- October 5, 2012 SUN vs. FEVER

| | | JUN V3. 11.V | | | | R | REBOUND | S | | | | | | | |
|------------------|----------------|--------------|------------|------------|-----|-----|---------|--------|--------|--------|--------|----|---------|------------|---------|
| FEVER | MIN | FGM-A | 3PM-A | FTM-A | | OFF | DEF | TOT | AS | T P | F | ST | TO | BS | PTS |
| Catchings | 35:34 | 2-14 | 1-4 | 2-4 | | 2 | 7 | 9 | 5 | 3 | 3 | 2 | 1 | 1 | 2 |
| Douglas | 34:49 | 11-19 | 5-10 | 0-0 | | 1 | 1 | 2 | 3 | (|) | 1 | 2 | 0 | 27 |
| Larkins | 32:35 | 4-8 | 0-0 | 1-2 | | 3 | 5 | 8 | 2 | 5 | 5 | 0 | 2 | 0 | 9 |
| Phillips | 22:15 | 1-4 | 0-2 | 2-2 | | 0 | 1 | 1 | 1 | 3 | 3 | 0 | 0 | 0 | 4 |
| January | 36:25 | 2-7 | 1-1 | 2-2 | | 1 | 0 | 1 | 2 | 2 | 2 | 2 | 0 | 0 | 7 |
| Zellous | 15:19 | 1-6 | 0-2 | 0-0 | | 1 | 0 | 1 | 2 | 1 | 1 | 1 | 1 | 0 | 2 |
| Sutton- Brown | 11:51 | 3-4 | 0-0 | 2-2 | | 2 | 1 | 3 | 1 | 2 | 2 | 0 | 1 | 0 | 8 |
| Pohlen | 11:12 | 0-1 | 0-0 | 0-0 | | 0 | 0 | 0 | 0 | 2 | 2 | 1 | 1 | 0 | 0 |
| Christmas | DNP | | | | | | | | | | | | | | |
| Davenport | DNP | | | | | | | | | | | | | | |
| Goodlett | DNP | | | | | | | | | | | | | | |
| TOTALS | 200 | 24-63 | 7-19 | 9-12 | | 10 | 15 | 25 | 16 | 2 | 1 | 1 | 8 | 1 | 64 |
| | 38.1% | 36.8% | 75.0% T | 'M REB: 11 | | | | | | | | 1 | TOT TO: | 10 (12 PT | S) |
| | | | | | | | UNDS | | | | | | | | |
| SUN | MIN | FGM-A | | FTM-A | OFF | | DEF | TOT | AST | PF | ST | I | | BS | PTS |
| Greene | 9:33 | 1-2 | 0-1 | 0-0 | 0 | | 2 | 2 | 0 | 1 | 0 | 1 | | 1 | 2 |
| Jones | 30:18 | 5-14 | 0-0 | 1-1 | 2 | | 1 | 3 | 0 | 2 | 0 | 1 | | 1 | 11 |
| Charles | 36:52 | 6-14 | 0-1 | 6-7 | 7 | | 8 | 15 | 1 | 4 | 2 | 1 | | 4 | 18 |
| Hightower | 28:04 | 3-6 | 1-2 | 2-2 | 1 | | 1 | 2 | 5 | 3 | 0 | 1 | | 0 | 9 |
| Lawson Mims | 31:16 12:50 | 4-7 1-4 | 2-3 0-0 | 6-6 0-0 | 0 | | 3 2 | 3 2 | 1 0 | 1 2 | 1 0 | 2 | | 0 0 | 16 2 |
| White | 23:51 | 3-5 | 0-0 3-4 | 0-0 4-4 | 0 | | 2 | 2 | 0 | 1 | 1 | 1 | | 0 | 13 |
| Montgomery | 22:34 | 2-5 | 1-2 | 4-4 0-0 | 0 | | 1 | 1 | 7 | 0 | 0 | - | | 0 | 5 |
| McCray | 4:42 | 0-0 | 0-0 | 0-0 | 0 | | 0 | 0 | 0 | 2 | 0 | 1 | | 0 | 0 |
| Griffin | 4.42 DNP | 00 | 00 | vv | U | | U | U | v | 2 | v | | | v | v |
| | | | | | | | | | | | | | | | |
| Moore | DNP | | | | | | | | | | _ | _ | | | |
| TOTALS | 200 | 25-57 | 7-13 | 19-20 | 10 | | 20 | 30 | 14 | 16 | 4 | 1 | 2 | 6 | 76 |
| | 43.9% | 53.8% | 95.0% | TM REB:9 | | | | | | | | | TOT TO: | 13 (16 PTS |) |

 SCORE BY PERIODS
 1
 2
 3
 4
 FINAL

 Fever
 22
 8
 13
 21
 64

 Sun
 14
 16
 22
 24
 76

Technical Fouls: Individual Fever (1): Douglas 1:51 4th Sun: NONE Officials: L. Simpson, S. Blauch, C. Stevens Site: Mohegan Sun Arena Attendance: 7,599

| Game 2– Oct | ober 8, 2012 | - SUN @ FEVER |
|-------------|--------------|---------------|
|-------------|--------------|---------------|

| | | | | | | REBOUND |)S | | | | | | |
|--------------|-------|-------|-------|-----------|-----|---------|-----|-----|----|----|-------|-----------|------|
| SUN | MIN | FGM-A | 3PM-A | FTM-A | OFF | DEF | TOT | AST | PF | ST | TO | BS | PT |
| Greene | 20:58 | 2-4 | 0-0 | 1-1 | 0 | 3 | 3 | 1 | 1 | 0 | 1 | 1 | 5 |
| Jones | 27:32 | 7-10 | 1-1 | 2-3 | 5 | 5 | 10 | 4 | 5 | 1 | 4 | 0 | 17 |
| Charles | 38:07 | 6-14 | 1-1 | 2-2 | 3 | 5 | 8 | 2 | 3 | 0 | 3 | 3 | 15 |
| Hightower | 23:58 | 4-11 | 1-3 | 0-1 | 1 | 2 | 3 | 1 | 0 | 0 | 2 | 0 | 9 |
| Lawson | 35:37 | 6-10 | 3-5 | 3-3 | 0 | 3 | 3 | 3 | 1 | 2 | 0 | 1 | 18 |
| Montgomery | 25:44 | 2-8 | 2-6 | 0-0 | 0 | 2 | 2 | 4 | 1 | 0 | 1 | 0 | 6 |
| Mims | 14:21 | 2-6 | 0-0 | 2-2 | 5 | 0 | 5 | 0 | 1 | 0 | 2 | 1 | 6 |
| White | 13:43 | 0-2 | 0-2 | 0-0 | 0 | 1 | 1 | 2 | 4 | 0 | 1 | 0 | 0 |
| Griffin | DNP | | | | | | | | | | | | |
| McCray | DNP | | | | | | | | | | | | |
| Moore | DNP | | | | | | | | | | | | |
| TOTALS | 200 | 29-65 | 8-18 | 10-12 | 14 | 21 | 35 | 17 | 16 | 3 | 14 | 6 | 76 |
| | 44.6% | 44.4% | 83.3% | TM REB: 8 | | | | | | | TOT T | 0: 15 (21 | PTS) |
| | | | | | | REBOUND | 5 | | | | | | |
| FEVER | MIN | FGM-A | 3PM-A | FTM-A | OFF | DEF | TOT | AST | PF | ST | TO | BS | PTS |
| Douglas | 37:28 | 9-19 | 1-6 | 5-6 | 0 | 1 | 1 | 2 | 0 | 2 | 2 | 0 | 24 |
| Catchings | 38:47 | 7-16 | 2-4 | 5-6 | 1 | 3 | 4 | 0 | 4 | 3 | 2 | 2 | 21 |
| Larkins | 28:19 | 3-8 | 0-0 | 3-4 | 6 | 5 | 11 | 0 | 1 | 0 | 0 | 1 | 9 |
| Phillips | 21:47 | 3-7 | 2-3 | 0-0 | 2 | 1 | 3 | 0 | 3 | 1 | 0 | 0 | 8 |
| January | 26:41 | 3-7 | 0-1 | 0-0 | 1 | 2 | 3 | 2 | 4 | 1 | 1 | 0 | 6 |
| Zellous | 26:10 | 2-6 | 0-0 | 0-0 | 1 | 3 | 4 | 1 | 1 | 1 | 1 | 1 | 4 |
| Davenport | 12:54 | 3-5 | 0-0 | 0-0 | 3 | 0 | 3 | 1 | 1 | 0 | 1 | 1 | 6 |
| Pohlen | 7:54 | 0-0 | 0-0 | 0-0 | 0 | 1 | 1 | 0 | 0 | 1 | 0 | 0 | 0 |
| Christmas | DNP | | | | | | | | | | | | |
| Goodlett | DNP | | | | | | | | | | | | |
| Sutton-Brown | n DNP | | | | | | | | | | | | |
| | 200 | 30-68 | 5-14 | 13-16 | 14 | 16 | 30 | 6 | 14 | 9 | 7 | 5 | 78 |
| TOTALS | 200 | | | | | | | | | | | | |



Fever (1): Larkins 6:06 2nd Officials: K. Walker, M. Price, B. Pantoja Site: Bankers Life Fieldhouse, Indianapolis, IN Attendance: 9,225



ConnecticutSun.com





GAME 3 October 11, 2012 SUN vs. FEVER

| | | | | | | REBOUNDS | | | | | | | |
|-----------------|--------------------|---------------------|---------------------|---------------------|----------|----------|-----------------|----------|---------|----------------|----------------|----------------|-----------------|
| FEVER | MIN | FGM-A | 3PM-A | FTM-A | OFF | DEF | TOT | AST | PF | ST | TO | BS | PTS |
| Catchings | 37:59 | 7-16 | 2-5 | 6-6 | 1 | 12 | 13 | 4 | 3 | 2 | 2 | 2 | 22 |
| Douglas | 5:13 | 1-2 | 0-0 | 0-0 | 0 | 1 | 1 | 0 | 0 | 0 | 0 | 0 | 2 |
| Larkins | 29:22 | 2-5 | 0-0 | 0-0 | 3 | 7 | 10 | 3 | 2 | 0 | 2 | 0 | 4 |
| Phillips | 32:30 | 6-10 | 3-4 | 0-1 | 1 | 0 | 1 | 3 | 4 | 0 | 1 | 0 | 15 |
| January | 33:58 | 5-11 | 0-1 | 2-3 | 1 | 1 | 2 | 4 | 2 | 0 | 5 | 0 | 12 |
| Zellous | 29:35 | 5-8 | 1-1 | 0-0 | 1 | 2 | 3 | 1 | 4 | 3 | 0 | 0 | 11 |
| Davenport | 9:43 | 3-4 | 0-0 | 0-0 | 0 | 0 | 0 | 0 | 1 | 1 | 1 | 1 | 6 |
| Pohlen | 18:44 | 5-5 | 4-4 | 0-0 | 0 | 0 | 0 | 2 | 0 | 1 | 0 | 0 | 14 |
| Sutton-Brown | 2:56 | 0-1 | 0-1 | 1-2 | 0 | 0 | 0 | 0 | 0 | 0 | 0 | 0 | 1 |
| Christmas | DNP | | | | | | | | | | | | |
| Goodlett | DNP | | | | | | | | | | | | |
| TOTALS | 200 | 34-62 | 10-16 | 9-12 | 1 | 23 | 30 | 17 | 16 | 7 | 11 | 3 | 87 |
| | | | | | | | | | | | | | |
| 54.8 | % 62 | .5% 75. | .0% TN | 1 REB:6 | | REBOUNDS | | | | TO | T TO: 13 (16 | o PTS) | |
| CUN | MIN | | 704 4 | FTM A | | | | ACT | DE | a | 70 | DC | DTO |
| SUN Greene | MIN 9:09 | FGM-A 0-4 | 3PM-A 0-1 | FTM-A 0-0 | OFF 0 | DEF 2 | TOT 2 | AST 0 | PF 0 | ST 0 | TO 0 | BS 0 | PTS 0 |
| Jones | 29:09 | 0-4 5-9 | 0-0 | 0-0 | 0 | 2 | 2 | 1 | 2 | 1 | 1 | 0 | 10 |
| Charles | 33:18 | 8-17 | 0-0 | 2-4 | 5 | 5 | 10 | 0 | 4 | 1 | 3 | 0 | 10 |
| Hightower | 31:11 | 0-17 4-8 | 0-0 | 2-4 | 2 | 2 | 4 | 3 | 4 | 1 | о 0 | 0 | 10 |
| Lawson | 36:43 | 4-0 5-15 | 2-8 | 2-2 4-4 | 1 | 2 | 4 | 5 4 | 1 | 1 | 1 | 0 | 10 |
| White | 11:35 | 2-5 | 2-o 0-3 | 4-4 0-0 | 0 | 0 | с 0 | 4 | 2 | 1 | 1 | 0 | 4 |
| Montgomery | 27:11 | 2-5 4-6 | 2-4 | 3-4 | 0 | 1 | 1 | 1 | 0 | 1 | 1 | 0 | 4 |
| Mims | 11:21 | 4-0 0-1 | 0-0 | 0-0 | 1 | 2 | 3 | 1 | 2 | 0 | 1 | 0 | 0 |
| McCray | 4:11 | 0-1 | 0-0 | 0-0 | 0 | 2 | 2 | 0 | 0 | 0 | 1 | 1 | 0 |
| Griffin | 4:06 | 0-3 | 0-0 | 0-0 | 1 | 0 | 1 | 1 | 1 | 0 | 0 | 0 | 0 |
| VIIIIII | | | | | | | | | | | | | |
| Maria | 2:14 | 0-0 | 0-0 | 0-0 | 0 | 0 | 0 | 0 | 1 | 0 | 0 | 0 | 0 |
| | | | | | | | | | | | | | |
| Moore TOTALS | 200 | 28-69 | 4-18 | 11-14 | 10 | 18 | 28 | 11 | 15 | 6 | 9 | 1 | 71 |

| SCORE BY PERIODS Fever | 1 18 10 | 2 25 | 3 25 24 | 4 19 23 | FINAL 87 |
|---------------------------|----------------------|----------------|----------------------|----------------------|--------------------|
| Sun | 10 | 14 | Ζ4 | 25 | /1 |

Technical Fouls: None Officials: R.. Gulbeyan, E. Brewton, D. Brooks Site: Mohegan Sun Arena Uncasville, CT tendance: 6 51

2012 PLAYOFF STATISTICS

NEW YORK SERIES OVERALL STATISTICS

| | | | | | | FIELD | GOALS | | | 3-POIN | FG | | FREE THRO | WS | | REBOUNDS | |
|------------|------|-----|--------|------|-------|-------|-------|-------|-----|--------|-----|-----|-----------|-----|----|----------|----------|
| PLAYER | GP-S | MIN | FGM-A | FG% | FGM-A | FG% | FTM-A | FT% | OFF | DEF | TOT | AST | PF-DQ | STL | TO | BLK | PTS/AVG |
| Charles | 2-2 | 72 | 18-36 | .500 | 0-0 | | 6-10 | .600 | 6 | 11 | 17 | 2 | 7-0 | 1 | 1 | 6 | 42/21.0 |
| Jones | 2-2 | 57 | 13-24 | .542 | 0-1 | .000 | 4-5 | .800 | 6 | 11 | 17 | 8 | 4-0 | 1 | 4 | 0 | 30/15.0 |
| Lawson | 2-2 | 72 | 8-20 | .400 | 6-14 | .429 | 1-1 | 1.000 | 2 | 13 | 15 | 11 | 7-0 | 2 | 6 | 0 | 23/11.5 |
| Mims | 2-0 | 32 | 5-8 | .625 | 0-0 | | 4-6 | .667 | 2 | 7 | 9 | 0 | 1-0 | 1 | 1 | 0 | 14/7.0 |
| Hightower | 2-2 | 50 | 4-15 | .267 | 1-4 | .250 | 2-2 | 1.000 | 2 | 8 | 10 | 10 | 2-0 | 1 | 4 | 0 | 11/5.5 |
| Montgomery | 2-0 | 45 | 3-9 | .333 | 2-5 | .400 | 2-2 | 1.000 | 0 | 2 | 2 | 5 | 2-0 | 1 | 3 | 0 | 10/5.0 |
| White | 2-0 | 41 | 3-12 | .250 | 0-3 | .000 | 2-2 | 1.000 | 3 | 4 | 7 | 1 | 1-0 | 2 | 2 | 0 | 8/4.0 |
| Greene | 2-2 | 22 | 1-4 | .250 | 0-1 | .000 | 0-0 | | 0 | 4 | 4 | 0 | 0-0 | 1 | 3 | 0 | 2/1.0 |
| McCray | 2-0 | 11 | 0-3 | .000 | 0-2 | .000 | 0-0 | | 1 | 1 | 2 | 0 | 4-0 | 0 | 2 | 0 | 0/0.0 |
| SUN | 2 - | 400 | 55-131 | .420 | 9-30 | .300 | 21-28 | .750 | 22 | 61 | 83 | 37 | 28-0 | 10 | 27 | 6 | 140/70.0 |
| LIBERTY | 2 - | 400 | 47-142 | .331 | 8-38 | .211 | 20-23 | .870 | 23 | 49 | 72 | 24 | 29-0 | 14 | 22 | 4 | 122/61.0 |

| | | SINGL | E GAME H | IIGHS | | | | | | | AVERAG | E PER G | AME | | | (C=S | | REER HI Fied th | GHS Is seaso | N) | |
|------------------|-----|-------|----------|-------|----|---|-----|-------|------|------|--------|---------|------|------|-----|------|----|--------------------|-----------------|-----|-----|
| PLAYER | MIN | REB | AST | ST | T0 | В | PTS | MIN | REB | AST | STL | TO | BLK | PTS | FG | FGA | FT | FTA | REB | AST | PTS |
| Charles | 39 | 14 | 2 | 1 | 1 | 4 | 25 | 36.0 | 8.5 | 1.0 | 0.50 | 0.5 | 3.00 | 21.0 | 10C | 19C | 6 | 7T | 17 | 3 | 25 |
| Jones | 29 | 9 | 4 | 1 | 3 | 0 | 20 | 28.5 | 8.5 | 4.0 | 0.50 | 2.0 | 0.00 | 15.0 | 10 | 22 | 5 | 7 | 11 | 5 | 21 |
| Lawson | 37 | 9 | 6 | 1 | 4 | 0 | 15 | 36.0 | 7.5 | 5.5 | 1.00 | 3.0 | 0.00 | 11.5 | 7 | 15 | 6 | 6 | 10 | 7 | 22 |
| Mims | 18 | 7 | 0 | 1 | 1 | 0 | 8 | 16.0 | 4.5 | 0.0 | 0.50 | 0.5 | 0.00 | 7.0 | 30 | 6 | 2T | 4C | 7C | 1 | 80 |
| Hightower | 29 | 5 | 5 | 1 | 2 | 0 | 9 | 25.0 | 5.0 | 5.0 | 0.50 | 2.0 | 0.00 | 5.5 | 4 | 11 | 2T | 2T | 5C | 5T | 10 |
| Montgomery | 25 | 2 | 3 | 1 | 2 | 0 | 7 | 22.5 | 1.0 | 0.5 | 0.50 | 1.5 | 0.00 | 5.0 | 4 | 9 | 6 | 6 | 2T | 7 | 16 |
| White | 22 | 4 | 1 | 2 | 1 | 0 | 6 | 20.5 | 3.5 | 0.5 | 1.00 | 1.0 | 0.00 | 4.0 | 4 | 12 | 4 | 4 | 4C | 4 | 13 |
| Greene | 14 | 3 | 0 | 1 | 2 | 0 | 2 | 11.0 | 2.0 | 0.0 | 0.50 | 1.5 | 0.00 | 1.0 | 4 | 13 | 2 | 2 | 3T | 1 | 10 |
| McCray | 8 | 2 | 0 | 0 | 2 | 0 | 0 | 5.5 | 1.0 | 0.0 | 0.00 | 1.0 | 0.00 | 0.0 | 1 | 3C | 3 | 3 | 8 | 1 | 5 |
| SUN | 200 | 44 | 20 | 6 | 14 | 4 | 75 | 200.0 | 41.5 | 18.5 | 5.00 | 13.5 | 3.00 | 70.0 | 36 | 95 | 30 | 38 | 48 | 27 | 93 |
| OPPONENTS | 200 | 44 | 13 | 9 | 12 | 4 | 62 | 200.0 | 36.0 | 12.0 | 7.00 | 11.0 | 2.00 | 61.0 | 34 | 88 | 27 | 33 | 52 | 24 | 93 |

INDIANA SERIES OVERALL STATISTICS

| | | | FIELD GO | ALS | | 3-POINT | FG | | FR | E THROV | IS | | REBOU | INDS | | | |
|------------|------|-----|----------|------|-------|----------------|-------|-------|----|---------|-----|-----|-------|------|----|-----|----------|
| PLAYER | GP-S | MIN | FGM-A | FG% | FGM-A | FG% | FTM-A | FT% | OF | DEF | TOT | AST | PF-DQ | STL | TO | BLK | PTSAVG |
| Charles | 3-3 | 108 | 20-45 | .444 | 1-2 | .500 | 10-13 | .769 | 15 | 18 | 33 | 3 | 11-0 | 3 | 8 | 7 | 51/17.0 |
| Lawson | 3-3 | 104 | 5-32 | .469 | 7-16 | .438 | 13-13 | 1.000 | 1 | 8 | 9 | 8 | 3-0 | 4 | 3 | 1 | 50/16.7 |
| Jones | 3-3 | 87 | 17-33 | .515 | 1-1 | 1.000 | 3-4 | .750 | 7 | 8 | 15 | 5 | 9-0 | 2 | 6 | 1 | 38/12.7 |
| Hightower | 3-3 | 83 | 11-25 | .440 | 2-6 | .333 | 4-5 | .800 | 4 | 5 | 9 | 9 | 5-0 | 1 | 4 | 0 | 28/9.3 |
| Montgomery | 3-0 | 75 | 8-19 | .421 | 5-12 | .417 | 3-4 | .750 | 0 | 4 | 4 | 12 | 1-0 | 1 | 4 | 0 | 24/8.0 |
| White | 3-0 | 49 | 5-12 | .417 | 3-9 | .333 | 4-4 | 1.000 | 0 | 3 | 3 | 2 | 7-0 | 2 | 3 | 0 | 17/5.7 |
| Mims | 3-0 | 39 | 3-11 | .273 | 0-0 | | 2-2 | 1.000 | 6 | 4 | 10 | 1 | 5-0 | 0 | 3 | 1 | 8/2.7 |
| Greene | 3-3 | 40 | 3-10 | .300 | 0-2 | .000 | 1-1 | 1.000 | 0 | 7 | 7 | 1 | 2-0 | 0 | 2 | 2 | 7/2.3 |
| Griffin | 1-0 | 4 | 0-3 | .000 | 0-0 | | 0-0 | | 1 | 0 | 1 | 1 | 1-0 | 0 | 0 | 0 | 0/0.0 |
| McCray | 2-0 | 9 | 0-1 | .000 | 0-1 | .000 | 0-0 | | 0 | 2 | 2 | 0 | 2-0 | 0 | 2 | 1 | 0/0.0 |
| Moore | 1-0 | 2 | 0-0 | | 0-0 | | 0-0 | | 0 | 0 | 0 | 0 | 1-0 | 0 | 0 | 0 | 0/0.0 |
| SUN | 3 - | 600 | 82-191 | .429 | 19-49 | .388 | 40-46 | .870 | 34 | 59 | 93 | 42 | 47-0 | 13 | 38 | 13 | 223/74.3 |
| FEVER | 3 - | 600 | 88-193 | .456 | 22-49 | .449 | 31-40 | .775 | 31 | 54 | 85 | 39 | 51-0 | 23 | 31 | 9 | 229/76.3 |

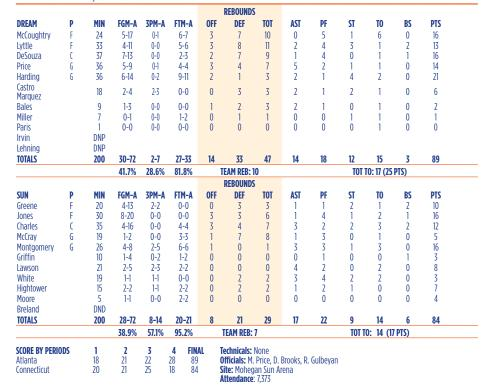
| | s | INGLE G | AME HIGI | łs | | | | | A | VERAGE | PER GAM | E | | | ((= | CAR Set, t=1 | EER HI Fied th | | ON) | | |
|------------------|-----|---------|----------|----|----|---|-----|-------|------|--------|---------|------|------|------|-----|-----------------|-------------------|-----|-----|-----|-----|
| PLAYER | MIN | REB | AST | ST | TO | В | PTS | MIN | REB | AST | STL | TO | BLK | PTS | FĜ | FGA | FT | FTA | REB | AST | PTS |
| Charles | 38 | 15 | 2 | 2 | 3 | 4 | 18 | 36.0 | 11.0 | 1.0 | 1.00 | 2.7 | 2.33 | 17.0 | 10 | 19 | 6C | 71 | 17 | 3 | 25 |
| Lawson | 37 | 3 | 4 | 2 | 2 | 1 | 18 | 34.7 | 3.0 | 2.7 | 1.33 | 1.0 | 0.33 | 16.7 | 7 | 15C | 6T | 6T | 10 | 7 | 22 |
| Jones | 30 | 10 | 4 | 1 | 4 | 1 | 17 | 29.0 | 5.0 | 1.7 | 0.67 | 2.0 | 0.33 | 12.7 | 10 | 22 | 5 | 7 | 11 | 5 | 21 |
| Hightower | 31 | 4 | 5 | 1 | 2 | 0 | 10 | 27.7 | 3.0 | 3.0 | 0.33 | 1.3 | 0.00 | 9.3 | 4C | 11C | 2T | 2T | 5 | 5T | 10C |
| Montgomery | 27 | 2 | 7 | 1 | 2 | 0 | 13 | 25.0 | 1.3 | 4.0 | 0.33 | 1.3 | 0.00 | 8.0 | 4T | 9 | 6 | 6 | 2T | 70 | 16 |
| White | 24 | 2 | 2 | 1 | 1 | 0 | 13 | 16.3 | 1.0 | 0.7 | 0.67 | 1.0 | 0.00 | 5.7 | 4 | 12 | 4C | 4C | 4 | 4 | 13C |
| Mims | 14 | 5 | 1 | 0 | 2 | 1 | 6 | 13.0 | 3.3 | 0.3 | 0.00 | 1.0 | 0.33 | 2.7 | 3 | 6C | 2T | 4 | 7 | 10 | 8 |
| Greene | 21 | 3 | 1 | 0 | 1 | 1 | 5 | 13.3 | 2.3 | 0.3 | 0.00 | 0.7 | 0.67 | 2.3 | 4 | 13 | 2 | 2 | 3T | 1T | 10 |
| Griffin | 4 | 1 | 1 | 0 | 0 | 0 | 0 | 4.0 | 1.0 | 1.0 | 0.00 | 0.0 | 0.00 | 0.0 | 1 | 4 | 1 | 2 | 1C | 10 | 3 |
| McCray | 5 | 2 | 0 | 0 | 1 | 1 | 0 | 4.5 | 1.0 | 0.0 | 0.00 | 1.0 | 0.50 | 0.0 | 1 | 3 | 3 | 3 | 8 | 1 | 5 |
| Moore | 2 | 0 | 0 | 0 | 0 | 0 | 0 | 2.0 | 0.0 | 0.0 | 0.00 | 0.0 | 0.00 | 0.0 | 3 | 9 | 2 | 2 | 5 | 2 | 8 |
| SUN | 200 | 35 | 17 | 6 | 15 | 6 | 76 | 200.0 | 31.0 | 14.0 | 4.33 | 12.7 | 4.33 | 4.3 | 36 | 95 | 30 | 38 | 48 | 27 | 93 |
| OPPONENTS | 200 | 30 | 17 | 9 | 13 | 5 | 87 | 200.0 | 28.3 | 13.0 | 7.67 | 10.3 | 3.00 | 76.3 | 34T | 88 | 27 | 33 | 52 | 24 | 93 |







GAME 1 - SEPTEMBER 16. 2011 - CONNECTICUT SUN VS. DREAM



GAME 2 - SEPTEMBER 18, 2011 - CONNECTICUT SUN VS, DREAM

| | | | | | | | REBOUNDS | | | | | | | |
|---|---|----------------------|------------------------------|-------|--------------------------|--------------------|--|---------------------|------------|----|--------|-------------|--------|-----|
| SUN | Р | MIN | FGM-A | 3PM-A | FTM-A | OFF | DEF | TOT | AST | PF | ST | TO | BS | PTS |
| Greene | F | 24 | 3-5 | 1-3 | 2-2 | 0 | 1 | 1 | 1 | 2 | 1 | 2 | 0 | 9 |
| Jones | F | 34 | 7-21 | 0-0 | 1-2 | 3 | 4 | 7 | 4 | 1 | 2 | 3 | 2 | 15 |
| Charles | C | 37 | 6-16 | 0-0 | 1-4 | 4 | 13 | 17 | 1 | 2 | 0 | 3 | 2 | 13 |
| McCray | G | 11 | 0-2 | 0-0 | 0-0 | 0 | 3 | 3 | 0 | 1 | 0 | 1 | 0 | 0 |
| Montgomery | G | 31 | 4-9 | 1-4 | 1-2 | 0 | 2 | 2 | 6 | 3 | 0 | 4 | 1 | 10 |
| Hightower | | 14 | 2-5 | 1-2 | 0-0 | 0 | 2 | 2 | 0 | 3 | 1 | 1 | 0 | 5 |
| Lawson | | 16 | 2-5 | 2-4 | 1-2 | 0 | 1 | 1 | 3 | 2 | 0 | 1 | 0 | 7 |
| White | | 24 | 1-1 | 1-1 | 2-2 | 0 | 3 | 3 | 3 | 3 | 1 | 2 | 0 | 5 |
| Griffin | | 6 | 0-1 | 0-0 | 0-0 | 0 | 0 | 0 | 0 | 1 | 0 | 1 | 0 | 0 |
| Moore | | 3 | 0-0 | 0-0 | 0-0 | 0 | 1 | 1 | 0 | 1 | 0 | 1 | 0 | 0 |
| Breland | | DND | | | | | | | | | | | | |
| TOTALS | | 200 | 25-65 | 6-14 | 8-14 | 1 | 30 | 37 | 18 | 19 | 5 | 17 | 6 | 64 |
| | | | 38.5% | 42.9% | 57.1% | | TEAM REB: | 9 | | | TOT TO |): 17 (20 |) PTS) | |
| | | | | | | | REBOUNDS | | | | | | | |
| DREAM | Р | MIN | FGM-A | 3PM-A | FTM-A | OFF | DEF | TOT | AST | PF | ST | TO | BS | PTS |
| McCoughtry | F | 28 | 4-16 | 0-1 | 4-4 | 2 | 7 | 9 | 2 | 4 | 3 | 1 | 1 | 12 |
| Lyttle | F | 32 | 5-13 | 0-0 | 2-3 | 2 | 2 | 4 | 2 | 1 | 3 | 3 | 0 | 12 |
| DeSouza | C | 32 | 6-15 | 0-0 | 0-0 | 4 | 6 | 10 | 2 | 4 | 0 | 1 | 0 | 12 |
| Price | G | 34 | 2-5 | 0-1 | 3-4 | 2 | 5 | 7 | 4 | 1 | 3 | 0 | 1 | 7 |
| Harding | G | 38 | 4-12 | 0-3 | 4-6 | 0 | 3 | 3 | 6 | 1 | 0 | 3 | 0 | 12 |
| Miller | | 6 | 0-3 | 0-2 | 0-0 | 0 | 2 | 2 | 0 | 1 | 0 | 0 | 0 | 0 |
| Bales | | 16 | 2-4 | 0-0 | 1-2 | 2 | 3 | 5 | 0 | 3 | 1 | 1 | 0 | 5 |
| Castro Marques | | 14 | 4-7 | 1-1 | 0-0 | 0 | 2 | 2 | 0 | 1 | 0 | 0 | 0 | 9 |
| Paris | | DNP | 0-0 | 0-0 | 0-0 | 0 | 0 | 0 | 0 | 0 | 0 | 1 | 0 | 0 |
| Irvin | | DNP | | | | | | | | | | | | |
| Lehning | | DND | | | | | | | | | | | | |
| TOTALS | | 200 | 27-75 | 1-8 | 14-19 | 12 | 30 | 42 | 16 | 16 | 10 | 9 | 2 | 69 |
| | | | 36.0% | 12.5% | 73.7% | 1 | TEAM REB: | 11 | | | TOT 1 | '0: 10 (8 I | PTS) | |
| SCORE BY PERIODS Connecticut Atlanta | | 1 11 16 | 2 3 25 15 15 13 | 13 | FINAL 64 69 | Officia Site: M | cals: Sun ((Is: Blauch, Iohegan Su Iance: 7,373 | Humphrey n Arena | r, Dawkins | | | | | |

| | | | | FIE | LD GO | ALS | 3- | POINT | FG | FRE | E THR | OWS | R | EBOUN | S | | | | | | | | |
|------------|-----|-----|---------|------|--------|------|----|-------|------|-----|-------|---------|-------|-------|------|-----|-------------|--------|---------|-------|--------|------|--|
| PLAYER | G | GS | MIN | FG | FGA | PCT | FG | FGA | PCT | FT | FTA | РСТ | OFF | DEF | TOT | AST | FFDQ | STL | TO | BLK | PTS | AVG | |
| Jones | 3 | 3 | 98 | 17 | 47 | .362 | 0 | 2 | .000 | 11 | 12 | .917 | 9 | 13 | 22 | 4 | 9-0 | 2 | 7 | 1 | 45 | 15.0 | |
| Whalen | 3 | 3 | 90 | 12 | 30 | .400 | 3 | 12 | .250 | 13 | 15 | .867 | 3 | 11 | 14 | 12 | 7-0 | 4 | 7 | 0 | 40 | 13.3 | |
| Whitmore | 3 | 3 | 87 | 12 | 32 | .375 | 0 | 7 | .000 | 6 | 9 | .667 | 6 | 8 | 14 | 6 | 5-0 | 4 | 8 | 0 | 30 | 10.0 | |
| Abrosimova | 3 | 2 | 63 | 11 | 24 | .458 | 0 | 5 | .000 | 2 | 4 | .500 | 3 | 8 | 11 | 4 | 8-0 | 4 | 3 | 0 | 24 | 8.0 | |
| Turner | 3 | 0 | 57 | 5 | 22 | .227 | 4 | 14 | .286 | 2 | 2 | 1.000 | 3 | 7 | 10 | 1 | 6-0 | 0 | 3 | 1 | 16 | 5.3 | |
| Gardin | 3 | 3 | 57 | 4 | 10 | .400 | 1 | 3 | .333 | 2 | 4 | .500 | 4 | 3 | 7 | 3 | 6-0 | 5 | 1 | 1 | 11 | 3.7 | |
| Holt | 3 | 1 | 55 | 3 | 16 | .188 | 1 | 6 | .167 | 4 | 4 | 1.000 | 4 | 8 | 12 | 4 | 2-0 | 1 | 2 | 0 | 11 | 3.7 | |
| Phillips | 3 | 0 | 36 | 3 | 11 | .273 | 3 | 6 | .500 | 0 | 0 | - | 0 | 2 | 2 | 5 | 0-0 | 0 | 1 | 1 | 9 | 3.0 | |
| Gruda | 3 | 0 | 27 | 4 | 7 | .571 | 0 | 0 | - | 0 | 0 | - | 0 | 4 | 4 | 1 | 2-0 | 1 | 4 | 0 | 8 | 2.7 | |
| Raymond | 3 | 0 | 28 | 2 | 4 | .500 | 0 | 0 | - | 0 | 0 | - | 3 | 4 | 7 | 1 | 2-0 | 1 | 1 | 1 | 4 | 1.3 | |
| Carey | 1 | 0 | 2 | 0 | 0 | - | 0 | 0 | - | 0 | 0 | - | 0 | 0 | 0 | 0 | 0-0 | 0 | 0 | 0 | 0 | 0.0 | |
| SUN | 3 | | 600 | 73 | 203 | .360 | 12 | 55 | .218 | 40 | 50 | .800 | 35 | 68 | 103 | 41 | 47-0 | 22 | 38 | 5 | 198 | 66.0 | |
| OPPONENTS | 3 | | 600 | 81 | 181 | .448 | 26 | 60 | .433 | 20 | 33 | .606 | 21 | | 98 | 49 | 56-0 | 20 | 56 | 15 | 208 | 69.3 | |
| | | | | | | | | | | | | | | | | | | _ | CAREE | R HIG | HS — | | |
| | | _ | - SINGL | E-GA | ME HIG | HS — | | | | _ | AVER/ | AGE PEF | R GAM | E — | | | ((| :=SET, | , T=TIE | D THI | S SEAS | ON) | |
| PLAYER | MIN | REB | AST | ST | T |) BL | KI | PTS | MIN | REB | AST | STL | TO | BLK | PTS | F | G FG | A I | FT I | FTA | REB | AST | |
| Jones | 34 | 11 | 2 | 1 | 4 | 1 | | 18 | 32.7 | 7.3 | 1.3 | 0.67 | 2.3 | 0.33 | 15.0 | 10 |) 2 | 2 | 5 | 7 | 11C | 5 | |
| Whalen | 32 | 7 | 6 | 2 | 4 | 0 | | 19 | 30.0 | 4.7 | 4.0 | 1.33 | 2.3 | 0.00 | 13.3 | 9 | 20 |) 1 | 15 | 17 | 10 | 10 | |
| Whitmore | 31 | 6 | 4 | 3 | 5 | 0 | | 16 | 29.0 | 4.7 | 2.0 | 1.33 | 2.7 | 0.00 | 10.0 | 15 | 5 2 | 5 1 | 0 | 10 | 14 | 4T | |

| CORE BY PERIO | DDS | 1 | 2 | 3 | 4 FIN | | Technicals: | | Donico | Rrooks | Dov 6 | ulhova | 'n | | | | | |
|-----------------------------|----------|-----------|---------------|---------------------|---------------|--------------|--------------------|-----------------|------------|--------|-------------|----------------|----------|----------------|---------|-----------------|----------|---|
| | | | 44.3% | 42.1% | 66.7 % | | TEAM REB: | 13 | | | | TO | T TO: | 17 (15 F | PTS) | | | |
| TOTALS | | 200 | 27-61 | 8-19 | 10-15 | 9 | 26 | 35 | 14 | | 18 | 11 | | 19 | 4 | 77 | | |
| Thorn | | 5 | 0-0 | 0-0 | 0-0 | Ö | 0 0 | Ő | ĩ | | ò | Ď | | 1 | Ő | Ó | | |
| Battle | | 21 | 3-6 | 1-3 | 0-0 | 1 | 2 | 3 | 3 | | 1 | 2 | | 0 | 0 | 7 | | |
| Mitchell | | 5 | 0-1 | 0-0 | 0-0 | 0 | 0 | 0 | 0 | | 2 | 0 | | 2 | 0 | 0 | | |
| Davenport | | 5 | 1-2 | 0-0 | 1-2 | 0 | 1 | 1 | Ó | | 1 | 1 | | נ 1 | 0 | 3 | | |
| .di kilis Villis | | 8 | 5-4 0-1 | 0-0 | 2-5 0-0 | 0 | с 0 | 4 | 1 | | 4 | 0 | | 2 | 0 | 0 | | |
| arkins | U | 55 16 | 5-9 3-4 | 0-0 | 2-3 | 1 | 2 | 4 | 0 | | 4 | 2 1 | | 2 | 0 | 8 | | |
| Arson Moore | G | 35 | 0-5 3-9 | 0-0 | 0-0 1-2 | 2 | 2 | 4 | 7 | | 4 | 3 | | 3 | 0 | 7 | | |
| arson | | 12 | 0-12 | 0-0 | 0-0 | 1 | 4 | с 2 | 0 | | 4 | 2 | | ן 1 | נ 1 | נו 0 | | |
| Ardayeveid AcCarville | F C | 54 25 | 6-12 | 5-/ 0-0 | 0-0 1-2 | 1 | 8 4 | 5 | 2 | | 4 | 2 | | 3 | 3 | 13 | | |
| kraaveveld | r c | 54 34 | 6-11 | 4-5 3-7 | 0-0 | 2 | с 8 | 4 10 | 2 | | 1 | 2 | | 1 | 0 | 15 | | |
| . IBERTY Christon | P F | MIN 34 | FGM-A 5-12 | 3PM-A 4-5 | FTM-A 5-6 | OFF | DEF 3 | TOT 4 | AST 0 | ſ | PF | ST 0 | | TO 2 | BS 0 | PT 19 | | |
| | | | | | | | REBOUND | | | | | | | | | | | |
| | | | 37.5% | 18.2% | 73.3% | | TEAM REB: | 6 | | | | TO | T TO: | 17 (15 P | PTS) | | | |
| OTALS | | 200 | 24-64 | 4-22 | 11-15 | 9 | 20 | 29 | 10 | | 16 | 10 | | 17 | 4 | 63 | | |
| Raymond Carey | | DNP | 2-2 | 0-0 | 0-0 | 2 | 2 | 4 | 0 | | 1 | I | | 1 | I | 4 | | |
| | | 15 10 | 2-5 2-3 | 2-4 0-0 | 0-0 | | 2 | 1 4 | 0 | | 0 | 0 | | 0 1 | 1 | 6 4 | | |
| hillips | | 15 | 4-9 2-5 | | 0-0 | 0 0 | 1 | | 1 | | | 0 | | 0 | 0 | | | |
| Gruda Abrosimova | | 8 21 | 1-2 4-9 | 0-0 0-3 | 0-0 0-0 | 0 | 2 | 1 | 0 | | 4 | 1 | | 1 | 0 | 2 | | |
| Turner | | 20 | 2-8 | 2-6 | 0-0 | 1 | 1 | 2 | 0 | | 2 | 0 | | 2 | 1 | 6 | | |
| Whalen | G | 28 | 2-6 | 0-2 | 2-3 | 1 | 1 | 2 | 6 | | 1 | 2 | | 2 | 0 | 6 | | |
| lolt | G | 19 | 1-3 | 0-1 | 0-0 | 0 | 5 | 5 | 0 | | 0 | 1 | | 2 | 0 | 2 | | |
| Whitmore | C | 29 | 6-12 | 0-4 | 4-5 | 2 | 4 | 6 | 1 | | 0 | 1 | | 5 | 0 | 16 | | |
| ones | F | 33 | 4-13 | 0-1 | 3-3 | 3 | 3 | 6 | 1 | | 3 | 1 | | 3 | 0 | 11 | | |
| Gardin | F | 17 | 0-3 | 0-1 | 2-4 | 0 | 0 | 0 | 0 | | 4 | 2 | | 0 | 1 | 2 | | |
| SUN | P | MIN 17 | FGM-A | 3PM-A | FTM-A | OFF | DEF | TOT | AST | I | PF | ST | | 0 | BS | PT |) | |
| 'IIM | n | MIN | TCH A | 7DM 4 | ETM A | 0.07 | REBOUND | | 40 | | БГ | | | 70 | DC | PT | - | |
| IAME I - JEP | IEFIDER | 10, 200 | b - COMM | | UN V3. LI | DERII | DEDOUUD | | | | | | | | | | | |
| SAME 1 - SEP1 | TEMDER | 10 200 | | | IIM VC II | DEDTV | | | | | | | | | | | | |
| OPPONENTS | 200 | 35 | 20 11 | 23 | 7 72 | 200.0 | 32.7 16 | 3 6.67 | 18.7 | 5.00 | 69.3 | 34 | 88 | 22 | 27 | 52 | 24 | 9 |
| SUN | 200 | | 17 10 | 17 | 4 73 | 200.0 | 34.3 13. | | 12.7 | 1.67 | 66.0 | 36 | 95 | 30 | 38 | 48 | 27 | |
| Carey | 2 | | Ö Ö | ò | 0 0 | 2.0 | 0.0 0. | | 0.0 | 0.00 | 0.0 | 1 | 5 | 2 | 3 | 1 | 4 | |
| Ravmond | 10 | | i i | ĩ | 1 4 | 9.3 | 2.3 0. | | 0.3 | 0.33 | 1.3 | 7 | 12 | 9 | 13 | 9 | 4 | |
| Gruda | 13 | | ī ī | 2 | 0 4 | 9.0 | 1.3 0. | | 1.3 | 0.00 | 2.7 | 20 | 3C | 00 | ŐC | 30 | 10 | |
| Phillips | 15 | | 2 0 | ĩ | 1 6 | 12.0 | 0.7 1.1 | | 0.3 | 0.33 | 3.0 | 4 | 9 | 2 | 3 | 2 | 3 | |
| Holt | 25 | | 2 1 | 2 | 0 7 | 18.3 | 4.0 1.3 | | 0.5 | 0.00 | 3.7 | 10 | 80 | 40 | 40 | 50 | 20 | |
| Gardin | 24 | | 2 2 | 1 | 1 5 | 19.0 | 2.3 1.0 | | 0.3 | 0.33 | 3.7 | 20 | 40 | 20 | 4C | 40 | 20 | |
| urner | 23 | | 1 0 | 2 | 1 6 | 19.0 | 3.3 0. | | 1.0 | 0.00 | 5.3 | 2T | 110 | 20 | 20 | 60 | 2 | |
| Abrosimova | 31 26 | | 4 5 3 2 | | 0 16 0 12 | 29.0 21.0 | 4./ 2.0 3.7 1.3 | | 2./ 1.0 | 0.00 | 10.0 8.0 | 15 5T | 25 13 | 10 6 | 10 6 | 14 5T | 41 3T | 1 |

Connecticut 14 18 14 16 20 18 63 72 11 24 New York

ALL DOUNDS COMPINED



ConnecticutSun.com

ConnecticutSun.com



| | | | | | | | | — CAR | EER HI | GHS — | | |
|------|-------|---------|------|------|------|----|------|--------|---------|---------|------|-----|
| - | AVER/ | AGE PER | GAME | - | | | (C=S | ET, T= | TIED TH | IS SEAS | 50N) | |
| REB | AST | STL | TO | BLK | PTS | FG | FGA | FT | FTA | REB | AST | PTS |
| 7.3 | 1.3 | 0.67 | 2.3 | 0.33 | 15.0 | 10 | 22 | 5 | 7 | 11C | 5 | 21 |
| 4.7 | 4.0 | 1.33 | 2.3 | 0.00 | 13.3 | 9 | 20 | 15 | 17 | 10 | 10 | 27 |
| 4.7 | 2.0 | 1.33 | 2.7 | 0.00 | 10.0 | 15 | 25 | 10 | 10 | 14 | 4T | 41 |
| 3.7 | 1.3 | 1.33 | 1.0 | 0.00 | 8.0 | 5T | 13 | 6 | 6 | 5T | 3T | 14 |
| 3.3 | 0.3 | 0.00 | 1.0 | 0.33 | 5.3 | 2T | 11C | 2C | 20 | 6C | 2 | 6C |
| 2.3 | 1.0 | 1.67 | 0.3 | 0.33 | 3.7 | 2C | 4C | 20 | 4C | 4C | 20 | 5C |
| 4.0 | 1.3 | 0.33 | 0.7 | 0.00 | 3.7 | 10 | 8C | 4C | 4C | 5C | 2C | 7C |
| 0.7 | 1.7 | 0.00 | 0.3 | 0.33 | 3.0 | 4 | 9 | 2 | 3 | 2 | 3 | 13 |
| 1.3 | 0.3 | 0.33 | 1.3 | 0.00 | 2.7 | 2C | 30 | 00 | 00 | 3C | 10 | 4C |
| 2.3 | 0.3 | 0.33 | 0.3 | 0.33 | 1.3 | 7 | 12 | 9 | 13 | 9 | 4 | 17 |
| 0.0 | 0.0 | 0.00 | 0.0 | 0.00 | 0.0 | 1 | 5 | 2 | 3 | 1 | 4 | 5 |
| 34.3 | 13.7 | 7.33 | 12.7 | 1.67 | 66.0 | 36 | 95 | 30 | 38 | 48 | 27 | 93 |
| 32.7 | 16.3 | 6.67 | 18.7 | 5.00 | 69.3 | 34 | 88 | 22 | 27 | 52 | 24 | 93 |

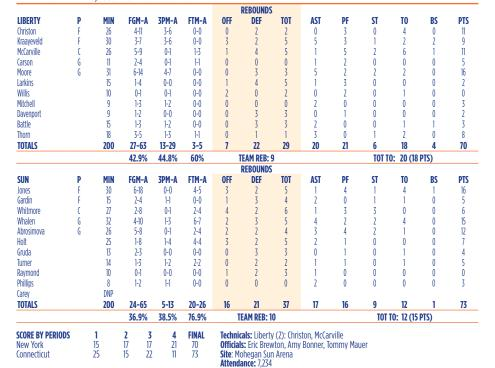
Officials: Mike Price, Denise Brooks, Roy Gulbeyan

Site: Madison Square Garden

Attendance: 7649



GAME 2 - SEPTEMBER 20, 2008 - CONNECTICUT SUN VS. LIBERTY



GAME 3 - SEPTEMBER 22, 2008 - CONNECTICUT SUN VS. LIBERTY

| | | | | | | | REBOUNDS | 5 | | | | | | |
|-------------------------|---|----------|----------------|--------|----------|--------|--------------------------------|-----|-------------|-----------|------------|------------|------|-----|
| LIBERTY | Р | MIN | FGM-A | 3PM-A | FTM-A | OFF | DEF | TOT | AST | PF | ST | TO | BS | PTS |
| Christon | F | 33 | 6-16 | 1-4 | 0-0 | 2 | 4 | 6 | 0 | 3 | 0 | 3 | 0 | 13 |
| Kraaveveld | F | 35 | 1-3 | 1-2 | 0-0 | 1 | 5 | 6 | 3 | 2 | 0 | 4 | 0 | 3 |
| McCarville | C | 29 | 6-13 | 0-0 | 0-0 | 0 | 7 | 7 | 0 | 3 | 1 | 2 | 4 | 12 |
| Carson | G | 28 | 7-9 | 1-2 | 0-1 | 0 | 2 | 2 | 2 | 2 | 0 | 0 | 1 | 15 |
| Moore | G | 25 | 1-5 | 1-1 | 2-2 | 0 | 5 | 5 | 7 | 3 | 0 | 0 | 0 | 5 |
| Mitchell | | 15 | 2-3 | 0-0 | 2-2 | Ō | Ō | 0 | 2 | 1 | Ō | Ō | Ō | 6 |
| Larkins | | 16 | 0-1 | 0-0 | 1-6 | 2 | 4 | 6 | ō | Ó | Õ | ĩ | õ | 1 |
| Battle | | 8 | 2-4 | 0-1 | 0-0 | Ō | 2 | 2 | 0 | 3 | 1 | 1 | Ō | 4 |
| Willis | | 3 | 1-2 | 0-1 | 0-0 | ŏ | ō | ō | ŏ | Ő | i | i | 2 | 2 |
| Thorn | | 8 | 1-1 | 1-1 | 2-2 | ŏ | ŏ | ŏ | ĩ | ŏ | ò | i | ō | 5 |
| Davenport | | DNP | | | | Č. | | Ŭ | 1 | Ŭ, | | | | |
| TOTALS | | 200 | 27-57 | 5-12 | 7-13 | 5 | 29 | 34 | 15 | 17 | 3 | 13 | 7 | 65 |
| | | | 47.4% | 41.7% | 53.8% | 1 | TEAM REB: | 6 | | | TOT | TO: 13 (12 | PTS) | |
| | | | | | | | REBOUNDS | 5 | | | | | | |
| SUN | Р | MIN | FGM-A | 3PM-A | FTM-A | OFF | DEF | TOT | AST | PF | ST | TO | BS | PTS |
| lones | F | 34 | 7-16 | 0-1 | 4-4 | 3 | 8 | 11 | 2 | 2 | 0 | 0 | 0 | 18 |
| Gardin | Ē | 24 | 2-3 | 0-1 | 0-0 | 3 | Ō | 3 | 1 | 2 | 2 | Ō | Ō | 4 |
| Whitmore | C | 31 | 4-12 | 0-2 | 0-0 | 0 | 2 | 2 | 4 | 2 | 0 | 3 | 0 | 8 |
| Whalen | G | 31 | 6-14 | 2-7 | 5-5 | Ō | 7 | 7 | 2 | 4 | Ō | 1 | Ō | 19 |
| Abrosimova | G | 16 | 2-7 | 0-1 | 0-0 | 1 | 4 | 5 | 1 | 0 | 1 | 1 | Ō | 4 |
| Holt | - | 11 | 1-5 | 0-1 | 0-0 | 1 | 1 | 2 | 2 | 1 | Ó | Ó | Ō | 2 |
| Phillips | | 13 | 0-4 | 0-1 | 0-0 | 0 0 | i | ī | 2 | 0 0 | Ő | 1 | Ő | Ō |
| Gruda | | 6 | 1-2 | 0-0 | 0-0 | Ő | 0 | 0 | 0 | Ő | Ő | 2 | Ő | 2 |
| Ravmond | | 8 | 0-0 | 0-0 | 0-0 | ŏ | ŏ | ŏ | ŏ | 1 | ő | ō | ŏ | Ō |
| Turner | | 23 | 2-11 | 1-6 | 0-0 | 2 | 4 | 6 | Ő | 3 | Ő | Ő | Ő | 5 |
| Carey | | 3 | 0-0 | 0-0 | 0-0 | Õ | 0 | õ | Ő | Ő | Ő | Ő | Ő | Ő |
| TOTALS | | 200 | 25-74 | 3-20 | 9-9 | 10 | 27 | 37 | 14 | 15 | 3 | 8 | ŏ | 62 |
| | | | 33.8% | 15.0% | 100% | | TEAM REB: | | | | TOT | TO: 9 (10 | PTS) | |
| | | | 33.070 | 13.070 | 10070 | | | 0 | | | 101 | 10. 5 (10 | 113) | |
| SCORE BY PERIODS | | 1 | 2 3 | | FINAL | | cals: None | | | | | | | |
| New York Connecticut | | 19 18 | 18 12 15 12 | | 66 62 | | ls: Camero ohegan Su | | scott Tward | doski and | Lamont Sii | mpson | | |
| | | | | | | | | | | | | | | |

| | | | | FIELD | D G0/ | ALS | 3-F | POINT | FG | FR | EE THR | OWS | RE | BOUND | S | | | | | | | |
|---|---------------------------------|-----|---|--|--|---|----------------|--|-------|---|--|---------------|--|---|------|---|----------|---|-----|---|--|-----|
| PLAYER | G | GS | MIN | FG | FGA | PCT | FG | FGA | PCT | FT | FTA | PCT | OFF | DEF | TOT | AST | PF | DQ | STL | TO | BLK | PTS |
| Douglas | 3 | 3 | 114 | 18 | 52 | .346 | 8 | 28 | .286 | 8 | 9 | .889 | 6 | 10 | 16 | 10 | 7 | 0 | 10 | 15 | 0 | 52 |
| Jones | 3 | 3 | 116 | 22 | 44 | .500 | 1 | 1 | 1.000 | 2 | 3 | .667 | 7 | 17 | 24 | 10 | 11 | 0 | 3 | 5 | 2 | 47 |
| Whalen | 3 | 3 | 110 | 14 | 43 | .326 | 3 | 13 | .231 | 9 | 10 | .900 | 2 | 19 | 21 | 15 | 8 | Ō | 1 | 11 | Ō | 40 |
| Sales | 3 | 3 | 104 | 13 | 31 | .419 | 4 | 9 | .444 | 7 | 10 | .700 | ī | 14 | 15 | 6 | 10 | Ő | i | 7 | Ő | 37 |
| Dydek | 3 | 3 | 80 | 10 | 25 | .400 | i | 2 | .500 | Ó | 2 | .000 | 3 | 16 | 19 | 2 | 4 | Ő | ò | 3 | 8 | 21 |
| Rasmussen | 2 | Ő | 38 | 6 | 10 | .600 | ò | 2 | .000 | ŏ | Õ | | Ő | 4 | 4 | 2 | 5 | Ő | ĩ | õ | ĩ | 12 |
| Willingham | 3 | Ő | 41 | 6 | 8 | .750 | ĩ | 1 | 1.000 | | 3 | 1.000 | 5 | 5 | 10 | 2 | 5 | 0 | Ó | 3 | i | 16 |
| Mahoney | 2 | 0 | 11 | 3 | 4 | .750 | 0 | 1 | .000 | 1 | 2 | .500 | 2 | 1 | 3 | 0 | 3 | Ő | 1 | 0 | Ó | 7 |
| Carey | 3 | 0 | 47 | 2 | 7 | .286 | 2 | 6 | .333 | 2 | 3 | .667 | 0 0 | 2 | 2 | 9 | 1 | 0 | i | 1 | 0 | 8 |
| Desouza | 1 | 0 | 7 | 0 | í | .200 | 0 | 0 | | 0 | 0 | .007 | Ő | 0 | 0 | 1 | 0 | 0 | 0 | 0 | 0 | 0 |
| Maltsi | 3 | 0 | 33 | 0 | 6 | .000 | 0 | 6 | .000 | 0 | 0 | 1 | 0 | 4 | 4 | 1 | 3 | 0 | 1 | 3 | 3 | 0 |
| SUN | 3 | - | دد 700 | | 231 | .000 | 20 | 69 | .000 | 32 | 42 | .762 | 26 | 4 92 | 118 | 58 | 57 | 0 | 19 | 50 | 5 15 | 240 |
| FEVER | 3 | | 700 | | 226 | .407 | 20 24 | 56 | .290 | 52 45 | 42 50 | .762 | 20 | 92 95 | 123 | 50 54 | 57 58 | 1 | 27 | 50 | נו 7 | 240 |
| | 5 | | 700 | , ,, | 220 | .420 | 24 | 50 | .423 | 47 | 50 | .500 | 20 | " | 12J | J4 | 50 | | | | | LJJ |
| | | | cilic | | | | | | | | | | | | | | , | | | | GHS — | |
| PLAYER | MIN | REB | | LE-GAM I ST | E HIG T(| | K D | TS | MIN | REB | AVERA | GE PER STL | to TO | BLK | PTS | FG | (FG | | · · | FTA | HIS SER REB | AST |
| | 48 | 8 | | 8 | | | | | 38.0 | 5.3 | 3.3 | 3.33 | 5.0 | 0.00 | 17.3 | 90 | 21 | | 6 | 8 | 8T | 6 |
| Douglas | | | 5 | | 1 | | | 27 | | | | | | | | | | | | | | |
| Jones | 47 | 10 | | 3 | 3 | | | 21 | 38.7 | 8.0 | 3.3 | 1.00 | 1.7 | 0.67 | 15.7 | 100 | | | 5 | 7 | 100 | 50 |
| Whalen | 48 | 10 | 10 | 1 | 4 | | | 21 | 36.7 | 7.0 | 5.0 | 0.33 | 3.7 | 0.00 | 13.3 | 9T | 20 | | 15 | 17 | 100 | 10C |
| Sales | 47 | 6 | 4 | 1 | 4 | | | 25 | 34.7 | 5.0 | 2.0 | 0.33 | 2.3 | 0.00 | 12.3 | 14 | 22 | | 10 | 10 | 12 | 5 |
| Dydek | 36 | 11 | 1 | 0 | 2 | | | 11 | 26.7 | 6.3 | 0.7 | 0.00 | 1.0 | 2.67 | 7.0 | 6 | 13 | | 6 | 1 | 13 | 4 |
| Rasmussen | 23 | 3 | 2 | 1 | 0 | | | 8 | 19.0 | 2.0 | 1.0 | 0.50 | 0.0 | 0.50 | 6.0 | 40 | 6 | | 1 | 2 | 3T | 20 |
| Willingham | 26 | 5 | 2 | 0 | 2 | | | 9 | 13.7 | 3.3 | 0.7 | 0.00 | 1.0 | 0.33 | 5.3 | 30 | 5 | | 2T | 3 | 6 | 20 |
| Mahoney | 11 | 3 | 0 | 1 | 0 | | | 7 | 5.5 | 1.5 | 0.0 | 0.50 | 0.0 | 0.00 | 3.5 | 30 | 4 | | 10 | 20 | 30 | OT |
| Carey | 22 | 1 | 4 | 1 | 1 | | | 5 | 15.7 | 0.7 | 3.0 | 0.33 | 0.3 | 0.00 | 2.7 | 1T | 50 | | 2C | 3C | 1T | 4T |
| Desouza | 7 | 0 | 1 | 0 | (| | | 0 | 7.0 | 0.0 | 1.0 | 0.00 | 0.0 | 0.00 | 0.0 | OT | 11 | | 3 | 4 | 1 | 10 |
| Maltsi | 17 | 2 | 1 | 1 | 3 | | | 0 | 11.0 | 1.3 | 0.3 | 0.33 | 1.0 | 1.00 | 0.0 | 00 | | | 0C | 0C | 2C | 10 |
| SUN | 275 | 48 | 27 | 10 | 18 | | | | | 39.3 | 19.3 | 6.33 | 16.7 | 5.00 | 80.0 | 360 | | | 30 | 38 | 48C | 27C |
| OPPONENTS | 275 | 52 | 18 | 10 | 2 | 3 3 | 9 | 33 2 | 233.3 | 41.0 | 18.0 | 9.00 | 16.7 | 2.33 | 86.3 | 340 | 88 | (| 22 | 27 | 52C | 24 |
| FEVER | P | | MIN | FGM | I-A | 3PM- | A F | TM-A | |)FF | REBOU Dei | | TOT | AS | r | PF | | ST | 1 | 0 | BS | |
| DeForge | F | | 46 | 12-3 | 22 | 4-1 | | 3-3 | | 1 | 2 | | 3 | 2 | | 5 | | 1 | | 4 | 0 | |
| Catchings | F | | 47 | 5-1 | 17 | 0-3 | | 4-4 | | 2 | 18 | | 20 | 7 | | 2 | | 3 | | 3 | | |
| | | | | | 4 | 0.0 | | 1-2 | | 0 | 3 | | 3 | 1 | | | | | | <u>ر</u> | 1 | |
| SULLON-RLOWN | | | 14 | 1-4 | 4 | 0-0 | | 1-2 | | | | | | | | 1 | | | | | | |
| Sutton-Brown Bevilagua | Ċ | | 14 47 | 1-4 4- | | 0-0 0-0 | | | | | | | | 1 | | 1 | | 0 | | 3 | 0 | |
| Bevilaqua | C | | 47 | 4- | 7 | 0-0 | | 2-2 | | 2 | 2 | | 4 | 2 | | | | 0 1 | | 3 0 | 0 0 | |
| Bevilaqua White | Ċ | | 47 19 | 4- 0- | -7 -1 | 0-0 0-0 | | 2-2 0-0 | | 2 1 | 2 1 | | 4 2 | 2 2 | | 1 6 1 | | 0 1 1 | | 3 0 4 | 0 0 1 | |
| Bevilaqua White Sam | C | | 47 19 27 | 4- 0- 2- | -7 -1 -7 | 0-0 0-0 0-0 | | 2-2 0-0 0-0 | | 2 1 1 | 2 1 1 | | 4 2 2 | 2 2 1 | | 1 6 1 4 | | 0 1 1 1 | | 3 0 4 1 | 0 0 1 0 | |
| Bevilaqua White Sam Whitmore | C | | 47 19 27 45 | 4- 0- 2- 9-2 | -7 -1 -7 24 | 0-0 0-0 0-0 3-4 | | 2-2 0-0 0-0 3-3 | | 2 1 1 3 | 2 1 1 11 | | 4 2 2 14 | 2 2 1 2 | | 1 6 1 4 5 | | 0 1 1 1 1 | | 3 0 4 1 6 | 0 0 1 0 0 | |
| Bevilaqua White Sam Whitmore Sharp | C | | 47 19 27 45 8 | 4- 0- 2- 9-2 0- | -7 -1 -7 24 -2 | 0-0 0-0 0-0 3-4 0-0 | | 2-2 0-0 0-0 3-3 0-0 | | 2 1 1 3 0 | 2 1 11 11 | | 4 2 14 1 | 2 2 1 2 0 | | 1 6 1 4 5 0 | | 0 1 1 1 1 0 | | 3 0 4 1 6 0 | 0 0 1 0 0 | |
| Bevilaqua White Sam Whitmore Sharp Bales | C | | 47 19 27 45 8 5 | 4- 0- 2- 9-2 0- 0- | -7 -1 -7 24 -2 -0 | 0-0 0-0 3-4 0-0 0-0 | | 2-2 0-0 3-3 0-0 0-0 | | 2 1 1 3 0 0 | 2 1 11 11 0 | | 4 2 14 1 0 | 2 2 1 2 0 0 | | 1 6 1 4 5 0 0 | | 0 1 1 1 0 0 | | 3 0 4 1 6 0 0 | 0 0 1 0 0 0 | |
| Bevilaqua White Sam Whitmore Sharp Bales Hoffman | C | | 47 19 27 45 8 5 16 | 4- 0- 2- 9-2 0- 0- 1-4 | -7 -1 -7 -24 -2 -0 4 | 0-0 0-0 3-4 0-0 0-0 0-2 | | 2-2 0-0 0-0 3-3 0-0 | | 2 1 1 3 0 | 2 1 11 11 | | 4 2 14 1 | 2 2 1 2 0 | | 1 6 1 4 5 0 | | 0 1 1 1 1 0 | | 3 0 4 1 6 0 | 0 0 1 0 0 | |
| Bevilaqua White Sam Whitmore Sharp Bales | C | | 47 19 27 45 8 5 16 | 4- 0- 2- 9-2 0- 0- | -7 -1 -7 -24 -2 -0 -4 -1's De | 0-0 0-0 3-4 0-0 0-0 0-2 | | 2-2 0-0 3-3 0-0 0-0 | | 2 1 1 3 0 0 | 2 1 11 11 0 | | 4 2 14 1 0 | 2 2 1 2 0 0 | | 1 6 1 4 5 0 0 | | 0 1 1 1 0 0 | | 3 0 4 1 6 0 0 | 0 0 1 0 0 0 | |
| Bevilaqua White Sam Whitmore Sharp Bales Hoffman Strother | C | | 47 19 27 45 8 5 16 DNP | 4- 0- 9-2 0- 0- 1-/ - Coach | -7 -1 -7 -24 -2 -0 -4 -1's De | 0-0 0-0 3-4 0-0 0-0 0-2 ecision | | 2-2 0-0 3-3 0-0 0-0 0-0 | | 2 1 3 0 0 1 1 | 2 1 11 11 0 2 | | 4 2 14 1 0 3 | 2 2 1 2 0 0 1 | | 1 6 1 4 5 0 0 1 | | 0 1 1 1 0 0 0 | | 3 0 4 1 6 0 0 2 | 0 0 1 0 0 0 0 | |
| Bevilaqua White Sam Whitmore Sharp Bales Hoffman Strother | C G G P | | 47 19 27 45 8 5 16 DNP | 4- 0- 2- 9-2 0- 1- - Coach 34- | 7 7 24 2 0 4 n's De 88 | 0-0 0-0 3-4 0-0 0-0 0-2 ecision | | 2-2 0-0 3-3 0-0 0-0 0-0 | | 2 1 3 0 1 1 1 1 1 1 | 2 1 11 1 0 2 41 | NDS | 4 2 14 1 0 3 | 2 2 1 2 0 0 0 1 1 18 | | 1 6 1 4 5 0 0 1 25 PF | | 0 1 1 1 1 0 0 0 8 8 | 1 | 3 0 4 1 6 0 0 2 2 23 | 0 0 1 0 0 0 0 | |
| Bevilaqua White Sam Whitmore Sharp Bales Hoffman Strother TOTALS | G | | 47 19 27 45 8 5 16 DNP 275 | 4- 0- 2- 9-2 0- 0- 1-/ 4- Coach 34- | 7 7 24 2 0 4 n's De 88 | 0-0 0-0 3-4 0-0 0-2 ecision 7-2 | | 2-2 0-0 3-3 0-0 0-0 0-0 0-0 | | 2 1 3 0 0 1 1 | 2 1 11 2 2 41 REBOU | NDS | 4 2 14 1 0 3 52 | 2 2 1 2 0 0 1 1 18 | | 1 6 1 4 5 0 0 1 25 | | 0 1 1 1 0 0 0 8 | 1 | 3 0 4 1 6 0 0 2 2 2 3 | 0 0 1 0 0 0 0 0 0 2 | |
| Bevilaqua White Sam Whitmore Sharp Bales Hoffman Strother TOTALS SUN | C G G P | | 47 19 27 45 8 5 16 DNP 275 | 4- 0- 2- 9-2 0- 1- - Coach 34- | 7 -1 -7 -2 -2 -2 -2 -0 -4 -1's De 88 | 0-0 0-0 3-4 0-0 0-2 ecision 7-2 3PM- |) | 2-2 0-0 3-3 0-0 0-0 0-0 13-14 | | 2 1 3 0 1 1 1 1 1 1 | 2 1 1 1 0 2 41 REBOU DEI | NDS | 4 2 14 1 0 3 52 | 2 2 1 2 0 0 0 1 1 18 | | 1 6 1 4 5 0 0 1 25 PF | | 0 1 1 1 1 0 0 0 8 8 | 2 | 3 0 4 1 6 0 0 2 2 23 | 0 0 1 0 0 0 0 0 0 2 BS | |
| Bevilaqua White Sam Whitmore Sharp Bales Hoffman Strother TOTALS SUN Jones | C G G F | | 47 19 27 45 8 5 16 DNP 275 MIN 47 | 4- 0- 2- 9-2 0- 0- 1- - Coact 34- FGM 9-2 | 7 -1 7 24 -2 0 4 4 * 88 | 0-0 0-0 3-4 0-0 0-0 0-2 ecision 7-2 3PM- 1-1 |) | 2-2 0-0 0-0 3-3 0-0 0-0 0-0 13-14 | | 2 1 3 0 0 1 1 11 0 FF 3 | 2 1 11 0 2 41 REBOU DEI 7 | NDS | 4 2 14 1 0 3 52 TOT 10 | 2 2 1 2 0 0 1 1 18 AS 5 | | 1 6 1 4 5 0 0 1 25 PF 3 | | 0 1 1 1 1 0 0 0 8 8 5 7 0 | 1 | 3 0 4 1 6 0 0 2 2 23 | 0 0 1 0 0 0 0 0 0 2 8 5 1 | |
| Bevilaqua White Sam Whitmore Sharp Bales Hoffman Strother TOTALS SUN SUN Sales Dydek | C G G F F | | 47 19 27 45 8 5 16 DNP 275 MIN 47 47 | 4- 0- 2- 9-2 0- 0- 1- - Coact 34- FGM 9-2 8-1 | 7 -1 -1 -2 -2 -2 -2 -2 -2 -2 -2 -2 -2 -2 -2 -2 | 0-0 0-0 3-4 0-0 0-2 ecision 7-2 3PM- 1-1 3-6 |) | 2-2 0-0 0-0 3-3 0-0 0-0 0-0 13-14 TM-A 1-1 6-8 | | 2 1 1 3 0 0 1 1 11 5 FF 3 0 | 2 1 11 2 41 REBOU DEI 7 5 | NDS | 4 2 14 1 0 3 52 TOT 10 5 | 2 2 1 2 0 0 1 1 18 AS 5 4 | | 1 6 1 4 5 0 0 1 25 PF 3 2 | | 0 1 1 1 1 0 0 0 0 8 ST 0 1 | 1 | 3 0 4 1 6 0 0 2 2 23 70 0 4 | 0 0 1 0 0 0 0 0 0 0 0 0 0 0 0 0 0 0 0 0 | |
| Bevilaqua White Sam Whitmore Sharp Bales Hoffman Strother TOTALS SUN Jones Sales Dydek Whalen | C G G F F C G | | 47 19 27 45 8 5 16 DNP 275 275 MIN 47 47 47 36 48 | 4- 0- 2- 0- 0- 1- - Coact 34- FGM 9-2 8-1 5-1 4-1 | 7 -1 -1 -7 -2 -2 -0 -4 -7 -1 - 8 | 0-0 0-0 3-4 0-0 0-2 ecision 7-2 3PM- 1-1 3-6 1-2 1-4 |) i | 2-2 0-0 0-0 3-3 0-0 0-0 0-0 13-14 13-14 1-1 6-8 0-0 4-4 | (| 2 1 1 3 0 0 1 1 1 1 1 1 5 FF 3 0 3 1 1 | 2 1 1 0 2 41 REBOU DEI 7 5 8 6 | NDS | 4 2 14 1 0 3 52 TOT 10 5 11 7 | 2 2 0 0 1 18 AS 5 4 1 10 | | 1 6 1 4 5 0 0 1 25 PF 3 2 2 3 | | 0 1 1 1 1 0 0 0 0 8 8 5 7 0 1 0 0 | 2 | 3 0 4 1 6 0 0 2 2 3 70 0 4 4 2 3 | 0 0 1 0 0 0 0 0 0 0 0 0 0 0 0 0 0 0 0 0 | |
| Bevilaqua White Sam Whitmore Sharp Bales Hoffman Strother TOTALS SUN Jones Sales Dydek Whalen Douglas | C G G F F C | | 47 19 27 45 8 5 16 DNP 275 MIN 47 47 47 36 48 48 | 4- 0- 2- 9-2 0- 1- - Coact 34- FGM 9-2 8-1 5-1 5-1 4-1 4-1 | -7 -1 7 224 -2 0 4 4 n's De 88 | 0-CC 0-C 3-4 0-C 0-C 0-C 0-C 0-C 0-C 0-C 0-C 0-C 0-C | D 1 | 2-2 0-0 0-0 3-3 0-0 0-0 0-0 13-14 13-14 1-1 6-8 0-0 4-4 4-4 | . (| 2 1 3 0 0 1 1 1 1 1 5 FF 3 0 3 1 1 4 | 2 1 1 11 1 0 2 2 41 7 7 5 8 8 6 6 4 | NDS | 4 2 14 1 0 3 52 TOT 10 5 11 7 8 | 2 2 2 1 1 2 2 1 1 2 2 0 0 0 1 1 188 ASS 5 5 4 4 1 1 10 4 4 1 10 4 1 10 4 1 10 4 1 10 10 | | 1 6 1 4 5 0 0 1 25 PF 3 2 2 3 3 | | 0 1 1 1 1 0 0 0 8 8 5T 0 1 0 0 8 8 | 1 | 3 0 4 1 6 0 0 2 23 23 23 20 0 4 4 2 3 5 | 0 0 1 0 0 0 0 0 0 0 0 0 0 0 2 BS 1 0 3 0 0 | |
| Bevilaqua White Sam Whitmore Sharp Bales Hoffman Strother TOTALS Sun Jones Sales Dydek Whalen Douglas Rasmussen | C G G F F C G | | 47 19 27 45 8 5 16 DNP 275 MIN 47 47 47 36 48 48 23 | 4- 0- 2- 9-2 0- 1- - Coact 34- FGM 9-2 8-1 5-1 4-1 4-1 4-2 4-1 | 7 -1 7 24 -2 0 4 4 n's De 88 88 1-A 22 17 12 14 21 6 | 0-C 0-C 0-C 0-C 0-C 0-C 0-C 0-C 0-2 eccision 7-2 3PM- 1-1 3-6 1-2 1-4 2-12 0-1 | D 1 | 2-2 0-0 0-0 3-3 0-0 0-0 13-14 13-14 5.8 0-0 4-4 4-4 0-0 | . (| 2 1 3 0 0 1 1 1 1 1 1 5 FF 3 0 3 1 1 4 0 | 2 1 1 1 1 1 1 1 0 2 2 41 REBOU DEI 7 7 5 8 8 6 4 3 | NDS | 4 2 2 14 1 0 3 52 TOT 10 5 11 7 8 3 | 2 2 2 2 2 1 1 2 2 0 0 0 0 1 1 1 188 ASS 5 5 4 1 1 100 4 2 2 | | 1 6 1 4 5 0 0 1 25 PF 3 2 2 3 3 2 | | 0 1 1 1 1 0 0 0 8 ST 0 1 0 0 8 1 | 1 | 3 0 4 1 6 0 0 2 23 23 23 20 0 4 4 2 3 5 5 0 | 0 0 1 0 0 0 0 0 0 0 0 0 0 0 0 0 0 2 BS 1 0 3 0 0 1 | |
| Bevilaqua White Sam Whitmore Sharp Bales Hoffman Strother TOTALS SUN Jones Sales Dydek Whalen Douglas Rasmussen Maltsi | C G G F F C G | | 47 19 27 45 8 5 16 DNP 275 MIN 47 47 47 36 48 48 23 13 | 4- 0- 2- 9-2 0- 1 Coact 34- FGM 9-2 8-1 5-1 5-1 4-1 4-1 4-2 4-1 0- | 7 -1 7 24 -2 0 4 4 n's De 88 | 0-C 0-C 0-C 3-4 0-C 0-2 eccision 7-2 3PM- 1-1 3-6 1-2 1-4 2-12 0-1 0-2 | D 1 | 2-2 0-0 0-0 3-3 0-0 0-0 0-0 13-14 13-14 1-1 6-8 0-0 4-4 4-4 0-0 0-0 | | 2 1 1 3 0 0 1 1 11 11 5 FF 3 0 0 3 1 1 4 0 0 | 2 1 1 1 1 1 1 1 0 2 2 41 7 7 5 8 8 6 4 3 2 2 | NDS | 4 2 14 1 0 3 52 TOT 10 5 11 7 8 3 2 | 2 2 2 2 2 1 1 2 2 0 0 0 0 1 1 1 188 5 5 4 1 1 10 4 2 2 0 0 0 0 0 0 0 0 0 0 0 0 0 0 0 0 | | 1 6 1 4 5 0 0 1 25 PF 3 2 2 3 3 2 1 | | 0 1 1 1 1 0 0 0 8 8 ST 0 1 0 0 8 8 1 0 | 1 | 3 0 4 1 6 6 0 0 2 2 2 3 5 0 0 4 4 2 3 5 5 0 0 0 | 0 0 1 0 0 0 0 0 0 0 0 0 0 0 0 0 2 BS 1 0 3 0 0 0 1 1 | |
| Bevilaqua White Sam Whitmore Sharp Bales Hoffman Strother TOTALS SUN Jones Sales Dydek Whalen Douglas Rasmussen Maltsi Carey | C G G F F C G | | 47 19 27 45 8 5 16 DNP 275 MIN 47 47 47 36 48 48 23 13 10 | 4- 0-2- 9-2 0- 1 1 - Coact 34- 5-1 5-1 5-1 5-1 4-1 4-1 4-2 4-2 0- 0- 0- | 7 -1 7 24 -2 0 4 n's De 88 | 0-C 0-C 0-C 0-C 0-C 0-C 0-C 0-C 0-C 0-C |) 1 A F | 2-2 0-0 0-0 3-3 0-0 0-0 0-0 13-14 13-14 1-1 6-8 0-0 4-4 4-4 0-0 0-0 0-0 | | 2 1 1 3 0 0 1 1 1 1 1 1 5 FF 3 0 0 3 1 1 4 0 0 0 0 0 | 2 1 1 1 11 11 10 2 41 REBOU DEI 7 7 5 8 8 6 4 3 2 2 1 | NDS | 4 2 14 1 0 3 52 TOT 10 5 11 7 8 3 2 1 | 2 2 2 2 2 2 2 2 2 2 2 2 1 1 2 2 0 0 0 1 1 1 1 | | 1 6 1 4 5 0 0 1 25 PF 3 2 2 3 3 2 1 0 | | 0 1 1 1 1 0 0 0 8 8 5 7 0 1 0 0 8 8 1 0 0 0 | 1 | 3 0 4 1 6 6 0 0 2 2 2 3 5 0 0 0 4 4 2 3 5 5 0 0 0 0 0 0 0 0 0 0 0 0 0 0 0 0 0 | 0 0 1 0 0 0 0 0 0 0 0 0 0 0 0 0 0 0 0 0 | |
| Bevilaqua White Sam Whitmore Sharp Bales Hoffman Strother TOTALS SUN Jones Sales Dydek Whalen Douglas Rasmussen Maltsi Carey Willingham | C G G F F C G | | 47 19 27 45 8 5 16 DNP 275 MIN 47 47 47 36 48 48 23 13 10 4 | 4- 0- 9-2- 9-2- 0- 0- 1 1 Coach 34- 5 - 5- 5- 5- 5- 5- 4-1 4-2 4-2 4-2 0- 0- 0- 0- 0- 1 | 7 -1 7 24 -2 0 4 88 88 1-A 22 17 12 14 21 6 6 2 0 1 | 0-C 0-C 0-C 0-C 0-C 0-C 0-C 0-C 0-C 0-C |) 1 A F | 2-2 0-0 0-0 3-3 0-0 0-0 0-0 13-14 13-14 1-1 6-8 0-0 4-4 4-4 0-0 0-0 | | 2 1 1 3 0 0 1 1 11 11 5 FF 3 0 0 3 1 1 4 0 0 | 2 1 1 1 1 1 1 1 0 2 2 41 7 7 5 8 8 6 4 3 2 2 | NDS | 4 2 14 1 0 3 52 TOT 10 5 11 7 8 3 2 | 2 2 2 2 2 1 1 2 2 0 0 0 0 1 1 1 188 5 5 4 4 1 1 100 4 4 2 0 0 0 0 0 0 0 0 0 0 0 0 0 0 0 0 | | 1 6 1 4 5 0 0 1 25 PF 3 2 2 3 3 2 1 | | 0 1 1 1 1 0 0 0 8 8 ST 0 1 0 0 8 8 1 0 | 1 | 3 0 4 1 6 6 0 0 2 2 2 3 5 0 0 4 4 2 3 5 5 0 0 0 | 0 0 1 0 0 0 0 0 0 0 0 0 0 0 0 0 2 BS 1 0 3 0 0 0 1 1 | |
| Bevilaqua White Sam Whitmore Sharp Bales Koffman Strother TOTALS Sun Jones Sales Dydek Whalen Douglas Rasmussen Maltsi Carey Willingham DeSouza | C G G F F C G | | 47 19 27 45 8 5 16 DNP 275 MIN 47 47 47 47 47 48 48 23 13 10 4 DNP | 4- 0- 9-2- 9-2- 0- 0- 1 1 5- 5- 5- 5- 4- 4- 2 8- 7 5- 1 4- 1 4- 2 4- 2 0- 0- 0- 0- 0- 0- 0- 0- 0- 0- 0- 0- 0- | .7 .1 .7 .2 .2 .0 .4 .4 .4 .2 .2 .2 .1 .1 .2 .2 .2 .0 .1 .1 .3 .5 .0 .1 .1 .5 .0 .1 .1 .5 .0 .0 .1 .1 .2 .2 .2 .2 .2 .0 .2 .2 .2 .0 .2 .2 .2 .0 .4 .2 .2 .0 .2 .2 .2 .2 .2 .2 .2 .2 .2 .2 .2 .2 .2 | 0-C 0-C 0-C 3-4 0-C 0-C 0-C 2-C eccision 7-2 C 3PM- 1-1 3-6 1-2 1-4 2-12 0-1 0-2 0-0 0-0 0-0 0-0 0-2 20-0 0-0 0-2 20-0 0-0 |) 1 A F | 2-2 0-0 0-0 3-3 0-0 0-0 0-0 13-14 13-14 1-1 6-8 0-0 4-4 4-4 0-0 0-0 0-0 | | 2 1 1 3 0 0 1 1 1 1 1 1 5 FF 3 0 0 3 1 1 4 0 0 0 0 0 | 2 1 1 1 11 11 10 2 41 REBOU DEI 7 7 5 8 8 6 4 3 2 2 1 | NDS | 4 2 14 1 0 3 52 TOT 10 5 11 7 8 3 2 1 | 2 2 2 2 2 2 2 2 2 2 2 2 2 2 1 1 2 2 0 0 0 0 | | 1 6 1 4 5 0 0 1 25 PF 3 2 2 3 3 2 1 0 | | 0 1 1 1 1 0 0 0 8 8 5 7 0 1 0 0 8 8 1 0 0 0 | 1 | 3 0 4 1 6 6 0 0 2 2 2 3 5 0 0 0 4 4 2 3 5 5 0 0 0 0 0 0 0 0 0 0 0 0 0 0 0 0 0 | 0 0 1 0 0 0 0 0 0 0 0 0 0 0 0 0 0 0 0 0 | |
| Bevilaqua White Sam Whitmore Sharp Bales Hoffman Strother TOTALS SUN Jones Sales Dydek Whalen Douglas Rasmussen Maltsi Carey Willingham | C G G F F C G | | 47 19 27 45 8 5 16 DNP 275 MIN 47 47 47 47 47 48 48 23 13 10 4 DNP | 4- 0- 9-2- 9-2- 0- 0- 1 1 Coach 34- 5 - 5- 5- 5- 5- 5- 4-1 4-2 4-2 4-2 0- 0- 0- 0- 0- 1 | .7 .1 .7 .2 .2 .0 .4 .4 .7 .8 .8 .8 .8 .8 .8 .8 .8 .8 .8 .8 .8 .8 | 0-C 0-C 0-C 3-4 0-C 0-C 0-C 2-C eccision 7-2 C 3PM- 1-1 3-6 1-2 1-4 2-12 0-1 0-2 0-0 0-0 0-0 0-0 0-2 20-0 0-0 0-2 20-0 0-0 |) 1 A F | 2-2 0-0 0-0 3-3 0-0 0-0 0-0 13-14 13-14 1-1 6-8 0-0 4-4 4-4 0-0 0-0 0-0 | | 2 1 1 3 0 0 1 1 1 1 1 1 5 FF 3 0 0 3 1 1 4 0 0 0 0 0 | 2 1 1 1 11 11 10 2 41 REBOU DEI 7 7 5 8 8 6 4 3 2 2 1 | NDS : | 4 2 14 1 0 3 52 TOT 10 5 11 7 8 3 2 1 | 2 2 2 2 2 2 2 2 2 2 2 2 2 2 1 1 2 2 0 0 0 0 | r | 1 6 1 4 5 0 0 1 25 PF 3 2 2 3 3 2 1 0 | | 0 1 1 1 1 0 0 0 8 8 5 7 0 1 0 0 8 8 1 0 0 0 | 1 | 3 0 4 1 6 6 0 0 2 2 2 3 5 0 0 0 4 4 2 3 5 5 0 0 0 0 0 0 0 0 0 0 0 0 0 0 0 0 0 | 0 0 1 0 0 0 0 0 0 0 0 0 0 0 0 0 0 0 0 0 | |
| Bevilaqua White Sam Whitmore Sharp Bales Hoffman Strother TOTALS SUN Jones Sales Dydek Whalen Douglas Rasmussen Maltsi Carey Willingham DeSouza Mahoney | F F F C G G G | 27 | 47 19 27 45 8 5 16 DNP 275 MIN 47 47 47 47 47 47 47 48 8 8 8 23 13 10 4 DNP DNP 275 | 4 0 9- <i>i</i> 1 1 - Coach 34- 5-1- 5-1- 4-1 4-2 4-1 4-2 4-1 0 0 0 0 1- | .7 .1 .7 .2 .2 .0 .4 .4 .7 .8 .8 .8 .8 .8 .8 .8 .8 .8 .8 .8 .8 .8 | 0-0 0-0 0-0 0-0 0-2 0-2 0-2 0-2 | D 1 | 2-2 0-0 0-0 3-3 0-0 0-0 0-0 13-14 TM-A 1-1 6-8 0-0 4-4 4-4 0-0 0-0 0-0 0-0 | | 2 1 3 0 0 1 1 1 1 1 5 6 6 7 3 0 3 1 4 0 0 0 0 0 0 0 | 2 1 1 1 1 1 1 0 2 4 1 7 5 8 6 4 3 2 2 1 1 1 3 7 | NDS : | 4 2 14 1 0 3 52 52 7 7 8 3 2 1 1 | 2 2 2 2 2 2 2 2 2 2 2 2 2 2 2 2 2 2 2 | ſ | 1 6 1 4 5 0 0 1 25 PF 3 2 2 3 3 2 1 0 0 | | 0 1 1 1 1 0 0 0 8 8 5 7 0 1 0 0 8 8 1 0 0 0 0 | 1 | 3 0 4 1 6 0 0 2 2 3 5 5 0 0 0 0 0 0 0 0 0 0 0 0 0 0 0 0 0 | 0 0 1 0 0 0 0 0 0 0 0 0 0 0 2 BS 1 0 3 0 0 1 1 1 0 0 0 0 0 0 0 0 0 0 0 0 | |

2013 MEDIA GUIDE | 172

ConnecticutSun.com

ConnecticutSun.com



2007 EASTERN CONFERENCE SEMI-FINALS – CONNECTICUT SUN VS. INDIANA FEVER

ALL ROUNDS COMBINED

GAME 2 - AUGUST 25, 2007 - CONNECTICUT SUN VS. FEVER

| | | | | 30M V3. | | | REBOUNDS | | | | | | | |
|--|--------|----------------------|------------------------------|----------------------|--------------------------|--------------------------|--|-----|---------------------------|-------------|------------|--------|----|----------|
| SUN | Р | MIN | FGM-A | 3PM-A | FTM-A | OFF | DEF | TOT | AST | PF | ST | TO | BS | PTS |
| Jones | F | 25 | 3-4 | 0-0 | 0-0 | 3 | 2 | 5 | 0 | 3 | 0 | 3 | 0 | 6 |
| Sales | F | 22 | 2-8 | 0-1 | 1-2 | 1 | 5 | 6 | 1 | 3 | 0 | 2 | 0 | 5 |
| Dydek | C | 24 | 3-7 | 0-0 | 0-2 | 0 | 5 | 5 | 0 | 0 | 0 | 1 | 3 | 6 |
| Whalen | G | 23 | 1-9 | 0-4 | 4-4 | 0 | 4 | 4 | 2 | 1 | 0 | 4 | 0 | 6 |
| Douglas | G | 23 | 5-12 | 1-4 | 0-0 | 0 | 1 | 1 | 1 | 2 | 1 | 3 | 0 | 11 |
| Rasmussen | | 15 | 2-4 | 0-1 | 0-0 | 0 | 1 | 1 | 0 | 3 | 0 | 0 | 0 | 4 |
| DeSouza | | 7 | 0-1 | 0-0 | 0-0 | 0 | 0 | 0 | 1 | 0 | 0 | 0 | 0 | 0 |
| Maltsi | | 17 | 0-4 | 0-4 | 0-0 | 0 | 2 | 2 | 1 | 2 | 1 | 3 | 2 | 0 |
| Carey | | 22 | 1-5 | 1-4 | 2-3 | 0 | 0 | 0 | 4 | 0 | 1 | 0 | 0 | 5 |
| Willingham | | 11 | 3-4 | 1-1 | 2-2 | 2 | 3 | 5 | 0 | 0 | 0 | 2 | 0 | 9 |
| Mahoney | | 11 | 3-4 | 0-1 | 1-2 | 2 | 1 | 3 | 0 | 2 | 1 | 0 | 0 | 7 |
| OTALS | | 200 | 23-62 | 3-20 | 10-15 | 8 | 24 | 32 | 10 | 16 | 4 | 18 | 5 | 59 |
| | | | | | | | REBOUNDS | | | | | | | |
| EVER | P | MIN | FGM-A | 3PM-A | FTM-A | OFF | DEF | TOT | AST | PF | ST | TO | BS | PTS |
| Catchings | F | 27 | 6-14 | 0-2 | 3-3 | 2 | 11 | 13 | 2 | 3 | 2 | 2 | 0 | 15 |
| am | F | 29 | 3-5 | 0-0 | 0-0 | 2 | 1 | 3 | 1 | 3 | 1 | 1 | 0 | 6 |
| utton-Brown | C | 17 | 1-8 | 0-0 | 0-2 | 0 | 1 | 1 | 0 | 0 | 0 | 0 | 1 | 2 |
|)eForge | G | 28 | 8-11 | 2-3 | 8-8 | 1 | 6 | 7 | 1 | 1 | 3 | 0 | 0 | 26 |
| Bevilaqua | G | 26 | 3-7 | 3-6 | 0-0 | 0 | 1 | 1 | 3 | 2 | 2 | 2 | 0 | 9 |
| Vhitmore | | 25 | 5-9 | 2-3 | 0-0 | 0 | 5 | 5 | 4 | 1 | 0 | 6 | 0 | 12 |
| Vhite | | 20 | 1-2 | 0-0 | 0-0 | 0 | 3 | 3 | 4 | 5 | 1 | 2 | 0 | 2 |
| harp | | 14 | 0-4 | 0-1 | 0-0 | 0 | 0 | 0 | 2 | 1 | 0 | 0 | 0 | 0 |
| loffman | | 9 | 3-3 | 0-0 | 0-0 | 1 | 1 | 2 | 0 | 1 | 0 | 0 | 1 | 6 |
| Bales | | 3 | 0-0 | 0-0 | 0-0 | 0 | 0 | 0 | 0 | 0 | 0 | 0 | 0 | 0 |
| Strother | | 3 | 0-2 | 0-1 | 0-0 | 0 | 0 | 0 | 1 | 0 | 1 | 0 | 0 | 0 |
| OTALS | | 200 | 30-65 | 7-16 | 11-13 | 6 | 29 | 35 | 18 | 17 | 10 | 13 | 2 | 78 |
| CORE BY PERIODS onnecticut ndiana | | 1 13 23 | 2 3 8 17 17 21 | 4 21 17 | FINAL 59 78 | Officia Site: (| icals: None als: Bob Tram Conseco Field dance: 7,298 | | / Gulbeyar | ı, Cameron | Inouye | | | |
| AME 3 – AUGUST | 27, 2 | 2007 – CO | NNECTICUT | SUN VS. | FEVER | | | | | | | | | |
| UN | Р | MIN | FGM-A | 3PM-A | FTM-A | OFF | REBOUNDS | TOT | AST | PF | ST | TO | BS | PTS |
| lones | F | 44 | 10-18 | 0-0 | 1-2 | 1 | 8 | 9 | 5 | 5 | 3 | 2 | 1 | 21 |
| ales | F | 35 | 3-6 | 1-2 | 0-0 | 0 | 4 | 4 | 1 | 5 | 0 | 1 | Ó | 7 |
|)ydek | Ċ | 20 | 2-6 | 0-0 | 0-0 | 0 | 3 | 3 | 1 | 2 | 0 | 0 | 2 | 4 |
| Vhalen | G | 20 40 | 9-20 | 2-5 | 1-2 | 1 | 9 | 10 | 3 | 4 | 1 | 4 | 0 | 21 |
|)ouglas | G | 40 | 9-20 | 2-5 5-12 | 4-5 | 2 | 5 | 7 | 5 | 2 | 1 | 4 | 0 | 21 |
| arey | U | 45 | 1-2 | 1-2 | 0-0 | 0 | 1 | 1 | 4 | 1 | 0 | 1 | 0 | 3 |
| Villingham | | 26 | 2-3 | 0-0 | 1-1 | 3 | 1 | 4 | 2 | 5 | 0 | 1 | 1 | 5 |
| laltsi | | 20 | 2-5 0-0 | 0-0 | 0-0 | о 0 | 0 | 4 | 0 | о 0 | 0 | 0 | 0 | с 0 |
| lahoney | | 1 | 0-0 | 0-0 | 0-0 | 0 | 0 | 0 | 0 | 1 | 0 | 0 | 0 | 0 |
|)eSouza | | DNP | – Coach's D | | 0-0 | U | 0 | 0 | U | 1 | U | U | U | U |
| lasmussen | | DNP | - Coach's D | | | | | | | | | | | |
| OTALS | | 225 | - coacit's Di 36-74 | 9-21 | 7-10 | 1 | 31 | 38 | 21 | 25 | 5 | 16 | 4 | 88 |
| | | | | | | | REBOUNDS | | | | | | - | |
| EVER | Р | MIN | FGM-A | 3PM-A | FTM-A | OFF | DEF | TOT | AST | PF | ST | TO | BS | PTS |
| atchings | F | 43 | 6-13 | 2-2 | 16-17 | 4 | 9 | 13 | 6 | 2 | 0 | 2 | 1 | 30 |
| am | F | 45 33 | 6-7 | 2-2 | 0-0 | 4 | 3 | 7 | о 3 | 5 | 1 | 2 | 0 | 50 14 |
| | F C | 55 13 | 1-5 | 2-2 0-0 | 2-2 | 4 | 2 | 3 | о 0 | 2 1 | 0 | 3 1 | 1 | 4 |
| utton-Brown | | | | | | | | | | 1 | | 1 | 0 | |
| eForge | G | 42 | 8-16 | 1-2 | 1-1 | 1 | 3 | 4 | 2 | | 2 | | | 18 |
| evilaqua /bitmore | G | 43 | 1-7 | 1-6 | 0-0 | 0 | 2 | 2 | 5 | 1 | 3 | 1 | 0 | 3 |
| /hitmore | | 34 | 9-22 | 4-7 | 2-3 | 0 | 5 | 5 | 1 | 5 | 0 | 2 | 0 | 24 |
| /hite | | 15 | 0-3 | 0-1 | 0-0 | 1 | 1 | 2 | 1 | 1 | 3 | 2 | 1 | 0 |
| harp | | 2 | 0-0 | 0-0 | 0-0 | 0 | 0 | 0 | 0 | 0 | 0 | 0 | 0 | 0 |
| offman | | | - Coach's De | | | | | | | | | | | |
| ales | | | – Coach's De | | | | | | | | | | | |
| trother | | | - Coach's D | | 71 77 | 11 | 25 | 70 | 10 | 10 | • | 12 | , | 07 |
| OTALS | | 225 | 31-73 | 10-20 | 21-23 | 11 | 25 | 36 | 18 | 16 | 9 | 12 | 3 | 93 |
| CORE BY PERIODS connecticut adiana | | 1 29 17 | 2 3 15 16 15 16 | 17 | 10T 11 16 | FINAL 88 93 | Offici Site: | | Blauch, Tin Fieldhouse | a Napier, I | Kurt Walke | ir | | |

| PLAYER | G | GS | MIN | FIEI FG | LD GO/ Fga | ALS PCT | FG | 3-POII Fga | | | | HROWS | | | UNDS Ef to | | ST PF | | Q | STL | TO | BLK | PTS |
|--|---|--|--|--|---|--|---|--|---|--|---|--|---|---|---|--|--|--|---|---|--|--|---|
| McWilliams- | - | | | | | | | | | | | | | | | | | | | | | | |
| Franklin | 5 | 5 | 163 | 27 | 63 | 0.429 | 0 | 3 | 0.00 | | | 0.6 | | | i 4 | | 11 17 | | 0 | 2 | 9 | 4 | 64 |
| Whalen | 5 | 5 | 155 | 19 | 56 | 0.339 | 7 | 21 | 0.33 | | | 0.7 | | | 6 1 | | 11 11 | | 0 | 4 | 18 | 1 | 63 |
| Douglas | 4 5 | 4 5 | 124 133 | 18 22 | | 0.400 0.458 | 8 0 | 27 1 | 0.29 | | | 0.8 0.8 | | - |) 1! 4 3 | | 101 417 | . (| 0 | 4 4 | 11 8 | 1 14 | 48 55 |
| Dydek Jones | 5 | 0 | | 14 | 40 51 | 0.456 | 0 | 2 | 0.00 | | | 0.0 | | | 4 3 2 2 | | 4 17 10 13 | | 0 | 3 | 8 8 | 3 | 35 |
| Phillips | 5 | 1 | 98 | 10 | | 0.455 | 7 | 13 | 0.538 | | 8 | 0.7 | | | 5 7 | | 7 10 | | 0 | 4 | 6 | 1 | 33 |
| Sales | 5 | 5 | 153 | 6 | 38 | 0.158 | 2 | 15 | 0.133 | | | 0.7 | | | 0 3 | | 17 9 | | | i | 5 | 3 | 25 |
| Willingham | 3 | 0 | 11 | 2 | | 0.400 | 1 | 1 | 1.000 | | 0 | 0.0 | | | 4 | | 0 0 | (| | 0 | 1 | 1 | 5 |
| Carey | 5 | 0 | 29 | 2 | 6 | 0.333 | 1 | 5 | 0.200 | | - | 0.0 | | - | 1 | | 24 | (| | 0 | 0 | 0 | 5 |
| Summerton | 2 | 0 | 8 | 1 | | 0.500 | 0 | 0 | 0.000 | | 0 | 0.0 | | 0 | | | 0 0 | (| | 0 | 0 | 0 | 2 |
| Mahoney | 4 | 0 | 13 | 0 | | 0.000 | 0 | 3 | 0.00 | | 0 | 0.0 | | | 2 2 | | | (| | 0 | 2 | 0 | 0 |
| SUN OPPONENTS | 5 5 | | · · · | 121 133 | | 0.356 | 26 16 | 91 57 | 0.286 | | | 0.6 | | 61 12 64 13 | | | 72 84 78 105 | | J 1 | 28 36 | 72 66 | 28 9 | 335 343 |
| OFFUNENTS | | | 1,000 | IJ | J45 | 0.001 | 10 | JI | 0.20 | | 00 | 0.0 | 55 | 04 IJ | 10 20 | | 0 10. | | 1 | | | 3 | J4J |
| | | | — SING | 15-61 | | CUS | | | | _ | AVEDA | GE PER | слм | - | | | <i>(</i> (- | | | ER HIG | iHS — Is sea | CON) | |
| PLAYER | MIN | RE | | | | | SLK | PTS | MIN | REB | AST | STL | TO | BLK | PTS | FG | | | | FTA | REB | AST | PT |
| McWilliams- | 35 | 14 | 6 | 1 | 1 | 3 | 2 | 18 | 32.6 | 9.4 | 2.2 | 0.4 | 1.8 | 0.8 | 12.8 | 11 | 23 | 11 | | 14 | 17 | 7 | 28 |
| Franklin Whalen | 37 | 6 | 3 | 1 | 1 | 7 | 1 | 22 | 31.0 | 3.8 | 2.2 | 0.8 | 3.6 | 0.2 | 12.6 | 9 | 17 | 12 | , | 13 | 10 | 13 | 28 |
| Douglas | 36 | 6 | 4 | 1 | | 7 | i | 17 | 31.0 | 3.8 | 2.5 | 1.0 | 2.8 | 0.3 | 12.0 | 11 | 19 | 12 | | 14 | 12 | 7 | 28 |
| Dydek | 31 | 11 | 2 | 1 | | 3 | 4 | 17 | 26.6 | 7.2 | 0.8 | 0.8 | 1.6 | 2.8 | 11.0 | 12 | 20 | 10 | | 11 | 16 | 7 | 2 |
| Jones | 26 | 8 | 3 | 2 | | - | 1 | 11 | 22.6 | 4.4 | 2.0 | 0.6 | 1.6 | 0.6 | 7.0 | 10 | 19 | 8 | | 10 | 12 | 7 | 27 |
| Phillips | 38 | 2 | | 1 | | | 1 | 13 | 19.6 | 1.4 | 1.4 | 0.8 | 1.2 | 0.2 | 6.6 | 6 | 9 | 5 | | 6 | 6 | 6 | 19 |
| Sales | 35 7 | 10 3 | | 4 | | | 2 | 15 3 | 30.6 3.7 | 6.0 1.3 | 3.4 0.0 | 1.4 0.0 | 1.0 0.3 | 0.6 0.3 | 5.0 1.7 | 12 6 | 21 9 | 13 6 | | 16 8 | 10 6 | 8 3 | 3 |
| Willingham Carey | 7 | د 1 | 1 | (| | | 0 | 3 3 | 5.7 5.8 | 1.5 0.2 | 0.0 | 0.0 | 0.5 | 0.5 | 1./ | 5 | 9 6 | 2 | | 8 2 | 0 4 | 3 4 | 12 |
| Summerton | 7 | i | 0 | (| | | 0 | 2 | 4.0 | 0.2 | 0.4 | 0.0 | 0.0 | 0.0 | 1.0 | 5 | 7 | 4 | | 4 | 5 | 3 | 11 |
| Mahoney | 7 | i | Ő | Ì | | 1 | Ŏ | Ō | 3.3 | 0.5 | 0.0 | 0.0 | 0.5 | 0.0 | 0.0 | 4 | 7 | 4 | | 4 | 6 | 3 | 9 |
| SUN | 200 | 46 | | | | 17 | 7 | 77 | 200.0 | 36.8 | 14.4 | 5.6 | 14.4 | 5.6 | 67.0 | 38 | | 3 | | 47 | 50 | 26 | 10 |
| OPPONENTS | 200 | 48 | 3 17 | (| 9 | 18 | 4 | 79 | 200.0 | 40.0 | 15.6 | 7.2 | 13.2 | 1.8 | 68.6 | 38 | 83 | 33 | 3 | 44 | 51 | 30 | 10 |
| 2006 EASTER | N CONF | ERE | ICE FIN | ALS - | - COI | INECT | CUT | SUN V | S. DETI | ROIT S | HOCK | | | | | | | | | | | | |
| | | | | | ELD GO | | | S-POIN | | | E THR | | | BOUND | | | | | | | | | |
| PLAYER | G | GS | MIN | FG | FGA | PCT | FG | FG/ | A PCT | FT | FTA | PCT | OFF | DEF | TOT | AST | PF I | DQ | STL | TO | BLK | PTS | AV |
| McWilliams- Franklin | 3 | 3 | 79 | 19 | 42 | .452 | 0 | 1 | .000 | 4 | 5 | .800 | 7 | 12 | 19 | 5 | 9 | 0 | 1 | 7 | 2 | 42 | 14 |
| Dydek | 3 | 3 | 74 | 13 | 29 | .448 | 0 | 0 | - | 9 | 11 | .818 | 6 | 16 | 22 | 4 | 11 | 0 | 2 | 4 | 9 | 35 | 11. |
| Whalen | 3 | 3 | 82 | 7 | 32 | .219 | 3 | 13 | .231 | 9 | 12 | .750 | 2 | 10 | 12 | 6 | 9 | 0 | 2 | 11 | 0 | 26 | 8. |
| Phillips | 3 | 1 | 76 | 7 | 16 | .438 | 5 | 9 | .556 | 4 | 6 | .667 | 1 | 4 | 5 | 6 | - | 0 | 4 | 4 | 0 | 23 | 7. |
| Douglas | 2 | 2 | 38 | 5 | 13 | .385 | 4 | 11 | .364 | 1 | 1 | 1.000 | 2 | 4 | 6 | 5 | - | 0 | 1 | 3 | 0 | 15 | 7. |
| Jones | 3 | 0 | 60 | 7 | 33 | .212 | 0 | 2 | .000 | 5 | 8 | .625 | 5 | 8 | 13 | 4 | | 0 | 3 | 5 | 2 | 19 | 6. |
| Sales | 3 | 3 | 81 | 5 | 21 | .238 | 2 | 8 | .250 .500 | 7 0 | 8 0 | .875 | 4 0 | 10 0 | 14 0 | 9 1 | - | 0 0 | 2 0 | 2 0 | 1 | 19 5 | 6. 1. |
| | Z | 0 | |) | | | | | | | | - | U | | v | 1 | | | | U | U | | |
| Carey | 3 3 | 0 0 | 22 17 | 2 | 3 5 | .667 .400 | i | ī | | ŏ | ŏ | - | 3 | Ĩ | 4 | 0 | | Ö | ŏ | 1 | 1 | 5 | 1 |
| | | | | 2 2 1 | | | | | 1.000 | | | 2 | 3 0 | | 4 1 | 0 0 | 0 | | | 1 0 | 1 0 | 5 2 | |
| Carey Willingham Summerton Mahoney | 3 2 3 | 0 | 17 7 11 | 2 1 0 | 5 2 4 | .400 .500 .000 | 1 0 0 | 1 0 3 | 1.000 - .000 | 0 0 0 | 0 0 0 | 2 | 0 0 | 1 1 2 | 1 2 | 0 0 | 0 0 2 | 0 0 0 | 0 0 0 | 0 | 0 | 2 0 | 1. 0. |
| Carey Willingham Summerton Mahoney SUN | 3 2 3 3 | 0 0 | 17 7 11 600 | 2 1 0 68 | 5 2 4 200 | .400 .500 .000 .340 | 1 0 0 16 | 1 0 3 50 | 1.000 - .000 .320 | 0 0 0 39 | 0 0 0 51 | - - .765 | 0 0 30 | 1 1 2 68 | 1 2 98 | 0 0 40 | 0 0 2 52 | 0 0 0 0 | 0 0 0 15 | 0 2 42 | 0 0 15 | 2 0 191 | 1. 0. 63 |
| Carey Willingham Summerton Mahoney SUN | 3 2 3 | 0 0 | 17 7 11 | 2 1 0 | 5 2 4 | .400 .500 .000 | 1 0 0 | 1 0 3 | 1.000 - .000 | 0 0 0 | 0 0 0 | 2 | 0 0 | 1 1 2 | 1 2 | 0 0 | 0 0 2 52 | 0 0 0 0 0 | 0 0 15 21 | 0 2 42 37 | 0 0 15 6 | 2 0 | 1. 0. 63 |
| Carey Willingham Summerton Mahoney | 3 2 3 3 | 0 0 - - | 17 7 11 600 600 | 2 1 0 68 85 | 5 2 4 200 208 | .400 .500 .000 .340 .409 | 1 0 0 16 8 | 1 0 3 50 | 1.000 - .000 .320 | 0 0 39 39 | 0 0 51 50 | - .765 .780 | 0 0 30 34 | 1 1 2 68 86 | 1 2 98 | 0 0 40 | 0 0 2 52 58 | 0 0 0 0 0 | 0 0 15 21 | 0 2 42 37 ER HIG | 0 0 15 6 6 | 2 0 191 217 | 1. 0. 63 |
| Carey Willingham Summerton Mahoney SUN | 3 2 3 3 | 0 0 - - | 17 7 11 600 600 — SING | 2 1 0 68 85 | 5 2 4 200 208 | .400 .500 .000 .340 .409 | 1 0 0 16 8 | 1 0 3 50 | 1.000 - .000 .320 .320 | 0 0 39 39 | 0 0 51 50 | - - .765 | 0 0 30 34 | 1 1 2 68 86 | 1 2 98 | 0 0 40 | 0 0 2 52 58 (C= | 0 0 0 0 0 | 0 0 15 21 | 0 2 42 37 ER HIG | 0 0 15 6 | 2 0 191 217 | 1.0 0. 63 72 |
| Carey Willingham Summerton Mahoney SUN SHOCK PLAYER McWilliams- | 3 2 3 3 3 Min | 0 0 - - | 17 7 11 600 600 — Sing B Ast | 2 1 0 68 85 | 5 2 4 200 208 AME HI T 1 | .400 .500 .000 .340 .409 | 1 0 16 8 | 1 0 3 50 25 PTS | 1.000 - .000 .320 .320 MIN | 0 0 39 39 REB | 0 0 51 50 AVERA AST | - .765 .780 GE PER STL | 0 30 34 GAMI TO | 1 1 2 68 86 86 | 1 2 98 120 PTS | 0 40 51 | 0 2 52 58 (C= FGA | 0 0 0 0 :SET, 1 | 0 0 15 21 CAREI T=TII | 0 2 42 37 ER HIG ED TH | 0 0 15 6 5HS — IS SEA REB | 2 0 191 217 SON) AST | 1.0 0.1 63. 72. |
| Carey Willingham Summerton Mahoney SUN SHOCK PLAYER McWilliams- Franklin | 3 2 3 3 3 MIN 35 | 0 0 - - RE 9 | 17 7 11 600 600 — Sing B Ast 3 | 2 1 0 68 85 LE-GA | 5 2 4 200 208 | .400 .500 .000 .340 .409 GHS — FO E 3 | 1 0 16 8 8 | 1 0 3 50 25 PTS 18 | 1.000 - .000 .320 .320 MIN 26.3 | 0 0 39 39 REB 6.3 | 0 0 51 50 AVERA AST 1.7 | - .765 .780 GE PER STL 0.33 | 0 30 34 GAMI TO 2.3 | 1 1 2 68 86 BLK 0.67 | 1 2 98 120 PTS 14.0 | 0 40 51 FG 8 | 0 0 2 52 58 (C= FGA 18C | 0 0 0 0 • SET , 1 F1 9 | 0 0 15 21 CAREI T=TI | 0 2 42 37 ER HIG ED THI FTA 11 | 0 0 15 6 6 6 6 5 6 5 6 7 5 5 6 7 7 6 7 6 | 2 0 191 217 SON) AST 6 | 1. 0. 63 72 PT 24 |
| Carey Willingham Summerton Mahoney SUN SHOCK PLAYER McWilliams- Franklin Dydek | 3 2 3 3 3 MIN 35 32 | 0 0 - - RE 9 9 | 17 7 11 600 600 — SING B AST 3 2 | 2 1 0 68 85 LE-GA 1 1 | 5 2 4 200 208 AME HI T 1 | .400 .500 .000 .340 .409 GHS — FO E 3 2 | 1 0 16 8 ELK 2 4 | 1 0 3 50 25 PTS 18 17 | 1.000 - .000 .320 .320 .320 .320 .320 .320 .320 | 0 0 39 39 REB 6.3 7.3 | 0 0 51 50 AVERA AST 1.7 1.3 | - .765 .780 GE PER STL 0.33 0.67 | 0 30 34 GAMI TO 2.3 1.3 | 1 1 2 68 86 BLK 0.67 3.00 | 1 2 98 120 PTS 14.0 11.7 | 0 40 51 FG 8 6T | 0 0 2 52 58 (C= FGA 18C 13T | 0 0 0 5ET, 1 9 6 | 0 0 15 21 T=TI | 0 2 42 37 ER HIG ED THI FTA 11 7 | 0 0 15 6 6 6 6 6 6 7 7 8 8 8 8 8 8 8 8 8 8 8 8 | 2 0 191 217 SON) AST 6 4 | 1. 0. 63 72 PT 24 17 |
| Carey Willingham Summerton Mahoney SUN SHOCK PLAYER McWilliams- Franklin | 3 2 3 3 3 MIN 35 | 0 0 - - RE 9 | 17 7 11 600 600 — Sing B Ast 3 | 2 1 0 68 85 LE-GA | 5 2 4 200 208 AME HI T 1 | .400 .500 .000 .340 .409 GHS — TO E 3 2 7 | 1 0 16 8 8 | 1 0 3 50 25 PTS 18 | 1.000 - .000 .320 .320 MIN 26.3 | 0 0 39 39 REB 6.3 | 0 0 51 50 AVERA AST 1.7 | - .765 .780 GE PER STL 0.33 | 0 30 34 GAMI TO 2.3 | 1 1 2 68 86 BLK 0.67 | 1 2 98 120 PTS 14.0 | 0 40 51 FG 8 | 0 0 2 52 58 (C= FGA 18C 13T 18 | 0 0 0 0 • SET , 1 F1 9 | 0 0 15 21 CAREI T=TII | 0 2 42 37 ER HIG ED THI FTA 11 | 0 0 15 6 6 6 6 5 6 5 6 7 5 5 6 7 7 6 7 6 | 2 0 191 217 SON) AST 6 | 1.0 0. 63 72 PT 24 170 27 |
| Carey Willingham Summerton SUN SHOCK PLAYER McWilliams- Franklin Dydek Whalen | 3 2 3 3 3 3 MIN 35 32 37 | 0 0 - - RE 9 9 6 | 17 7 11 600 600 — SING B AST 3 2 3 | 2 1 0 68 85 LE-GA 1 1 | 5 2 4 200 208 AME HI T 1 I | .400 .500 .000 .340 .409 GHS — FO E 3 2 7 2 | 1 0 16 8 8 8 8 8 8 8 8 8 8 8 8 8 8 8 8 8 8 | 1 0 3 50 25 PTS 18 17 13 | 1.000 - .000 .320 .320 .320 MIN 26.3 24.7 27.3 | 0 0 39 39 REB 6.3 7.3 4.0 | 0 0 51 50 AVERA AST 1.7 1.3 2.0 | - .765 .780 GE PER STL 0.33 0.67 0.67 | 0 30 34 GAMI TO 2.3 1.3 3.7 | 1 2 68 86 BLK 0.67 3.00 0.00 | 1 2 98 120 PTS 14.0 11.7 8.7 | 0 40 51 FG 8 6T 9 | 0 0 2 52 58 (C= FGA 18C 13T 18 | 0 0 0 0 5 SET , 1 F 1 9 6 15 | 0 0 15 21 CAREI T=TII | 0 2 42 37 ER HIG ED THI FTA 11 7 17 | 0 0 15 6 iHS — IS SEA REB 16 13 7 | 2 0 191 217 SON) AST 6 4 9 | 1. 0. 63 72 PI 24 17 2 13 |
| Carey Willingham Summerton Mahoney SUN SHOCK PLAYER McWilliams- Franklin Dydek Whalen Phillips Douglas Jones | 3 2 3 3 3 3 MIN 35 32 37 39 28 23 | 0 0 - - 9 9 9 6 2 | 17 7 11 600 600 SING B ASI 3 2 3 3 3 3 3 3 3 | 2 1 0 68 85 LE-GA 1 1 1 2 | 5 2 4 200 208 AME HI T 1 I I I | .400 .500 .000 .340 .409 GHS — FO E 3 2 7 2 2 2 | 1 0 0 16 8 8 8 8 8 8 8 8 8 8 8 8 8 8 8 8 8 8 | 1 0 3 50 25 PTS 18 17 13 13 9 9 | 1.000 - .000 .320 .320 MIN 26.3 24.7 27.3 25.3 19.0 20.0 | 0 0 39 39 888 6.3 7.3 4.0 1.7 3.0 4.3 | 0 0 51 50 AVERA AST 1.7 1.3 2.0 2.0 2.5 1.3 | - .765 .780 GE PER STL 0.33 0.67 0.67 1.33 | 0 30 34 CAMI TO 2.3 1.3 3.7 1.3 1.5 1.7 | 1 1 2 68 86 BLK 0.67 3.00 0.00 0.00 0.00 0.00 0.00 0.00 | 1 2 98 120 PTS 14.0 11.7 8.7 7.7 7.5 6.3 | 0 40 51 FG 8 6T 9 4C | 0 0 2 52 58 (C= FGA 18C 13T 18 9C 19 13 | 0 0 0 0 0 0 0 0 0 0 0 0 0 0 0 0 0 0 0 | 0 0 15 21 CARE T=TI | 0 2 42 37 ER HIC ED THI FTA 11 7 17 3C 8 7 | 0 0 15 6 is sea reb 16 13 7 2T 8 8 8C | 2 0 191 217 SON) AST 6 4 9 3C 6 3T | 1. 0. 63 72 PT 24 17/ 27 13 18 21 |
| Carey Willingham Summerton Mahoney SUN SHOCK PLAYER McWilliams- Franklin Dydek Whalen Phillips Douglas Jones Sales | 3 2 3 3 3 3 MIN 35 32 37 39 28 23 34 | 0 0 | 17 7 11 600 600 SING B ASI 3 2 3 3 3 3 3 4 | 2 1 0 68 85 LE-GA 1 1 2 2 1 1 2 2 1 | 5 2 4 200 208 AME HI 1 1 1 1 2 2 1 | .400 .500 .000 .340 .409 GHS — TO E 3 2 7 2 2 2 2 1 | 1 0 16 8 8 8 8 8 8 8 8 8 8 8 8 8 8 8 8 8 8 | 1 0 3 50 25 PTS 18 17 13 13 9 9 15 | 1.000 - .000 .320 .320 MIN 26.3 24.7 27.3 25.3 19.0 20.0 27.0 | 0 0 39 39 REB 6.3 7.3 4.0 1.7 3.0 4.3 4.7 | 0 0 51 50 AVERA AST 1.7 1.3 2.0 2.0 2.5 1.3 3.0 | - .765 .780 GE PER STL 0.33 0.67 1.33 0.50 1.00 0.67 | 0 30 34 GAMI 10 2.3 1.3 3.7 1.3 1.5 1.7 0.7 | 1 2 68 86 BLK 0.67 3.00 0.00 0.00 0.00 0.00 0.00 0.00 0.00 0.00 | 1 2 98 120 PTS 14.0 11.7 8.7 7.7 7.5 6.3 6.3 | 0 0 40 51 FG 8 6T 9 4C 7 8 14 | 0 0 2 52 58 (C= FGA 18C 13T 18 9C 19 13 22 | 0 0 0 0 0 0 0 0 0 0 0 0 0 0 0 0 0 0 0 | 0 0 15 21 CAREI T=TII | 0 2 42 37 ER HIC ED THI FTA 11 7 17 3C 8 7 10 | 0 0 15 6 15 8 8 8 8 8 2 7 2 7 8 8 8 2 12 | 2 0 191 217 SON) AST 6 4 9 3C 6 3T 5 | 1.1 0.63 72 PT 24 17 21 13 18 22 32 |
| Carey Willingham Summerton SUN SHOCK PLAYER McWilliams- Franklin Dydek Whalen Phillips Douglas Jones Sales Carey | 3 2 3 3 3 3 MIN 35 32 37 39 28 23 34 13 | 0 0 9 9 6 2 4 8 6 0 | 17 7 11 600 600 - SING B AST 3 2 3 3 3 3 3 3 3 4 1 | 2 1 0 68 85 1 1 1 2 1 1 2 1 1 2 1 1 2 1 1 2 1 1 1 1 2 1 1 1 1 1 1 1 1 1 1 1 1 1 | 5 2 4 200 208 AME HI 1 1 1 1 1 2 1 2 1 2 1 2 1 2 1 2 1 2 1 | .400 .500 .000 .340 .409 GHS — TO E 3 3 2 7 2 2 2 2 1 0 | 1 0 16 8 8 8 8 8 8 8 8 8 8 8 8 8 8 8 8 8 8 | 1 0 3 50 25 PTS 18 17 13 13 9 9 15 3 | 1.000 .320 .320 .320 .320 .320 MIN 26.3 24.7 27.3 25.3 19.0 20.0 27.0 7.3 | 0 0 39 39 REB 6.3 7.3 4.0 1.7 3.0 4.3 4.7 0.0 | 0 0 51 50 AVERA AST 1.7 1.3 2.0 2.0 2.5 1.3 3.0 0.3 | - .765 .780 GE PER STL 0.33 0.67 1.33 0.50 1.00 0.67 0.00 | 0 30 34 CAMI TO 2.3 1.3 3.7 1.3 1.5 1.7 0.7 0.0 | 1 1 2 68 86 BLK 0.67 3.00 0.00 0.00 0.00 0.00 0.00 0.00 0.0 | 1 2 98 120 PTS 14.0 11.7 8.7 7.7 7.5 6.3 6.3 1.7 | 0 0 40 51 FG 8 6T 9 4C 7 8 14 1T | 0 0 2 52 58 (C= FGA 18C 13T 18 9C 19 13 22 3 | 0 0 0 0 5 SET , 7 F 9 6 155 21 6 5 5 10 0 0 | 0 0 15 21 CAREI T=TII | 0 2 42 37 ER HIC ED THI FTA 11 7 17 3C 8 7 10 0T | 0 0 15 6 15 SEA REB 16 13 7 2T 8 8 C 12 1 | 2 0 191 217 SON) AST 6 4 9 3C 6 3T 5 4 | 1. 0. 63 72 PI 24 17 22 13 18 22 33 33 |
| Carey Willingham Summerton Mahoney SUN SHOCK PLAYER McWilliams- Franklin Dydek Whalen Phillips Douglas Jones Sales Carey Willingham | 3 2 3 3 3 3 MIN 35 32 37 39 28 23 34 13 10 | 0 0 | 17 7 11 600 600 SING B AST 3 3 2 3 3 3 3 3 3 4 1 0 | 2 1 0 68 85 1 1 1 2 1 2 1 1 2 1 1 2 1 1 2 1 1 1 2 1 1 1 1 2 1 1 1 1 1 1 1 1 1 1 1 1 1 | 5 2 4 200 208 AME HI 1 1 1 1 1 2 1 2 1 2 1 2 1 2 1 2 1 2 1 | .400 .500 .000 .340 .409 GHS — TO E 3 3 2 7 2 2 2 2 1 0 1 | 1 0 16 8 8 ELK 2 4 0 0 0 0 1 1 1 0 1 | 1 0 3 50 25 PTS 18 17 13 13 9 9 15 3 3 | 1.000 .320 .320 .320 .320 .320 .320 .320 | 0 0 39 39 REB 6.3 7.3 4.0 1.7 3.0 4.3 4.7 0.0 1.3 | 0 0 51 50 AVERA AST 1.7 1.3 2.0 2.0 2.5 1.3 3.0 0.3 0.0 | - .765 .780 GE PER STL 0.33 0.67 0.67 1.33 0.50 1.00 0.67 0.00 0.00 | 0 0 30 34 CAMI TO 2.3 1.3 3.7 1.3 1.5 1.7 0.7 0.0 0.3 | 1 2 68 86 BLK 0.67 3.00 0.00 0.00 0.00 0.00 0.00 0.00 0.0 | 1 2 98 120 PTS 14.0 11.7 8.7 7.7 7.5 6.3 6.3 1.7 1.7 | 0 0 40 51 FG 8 6T 9 4C 7 8 14 11 2 | 0 0 2 52 58 (C= FGA 18C 13T 18 9C 19 13 22 3 5 | 0 0 0 0 0 0 0 0 5 5 5 5 5 10 0 0 12 2 1 2 1 2 1 2 1 2 1 2 1 2 1 2 | 0 0 15 21 AREI T=TII | 0 2 42 37 ER HIC ED THI FTA 11 7 17 3C 8 7 10 0T 3 | 0 0 15 6 5HS — IS SEA REB 16 13 7 2T 8 8 8 2 1 2 1 6 | 2 0 191 217 SON) AST 6 4 9 3C 6 3T 5 4 1 | 1. 0. 63 72 PI 24 17 2 13 18 2 35 36 |
| Carey Willingham Summerton Mahoney SUN SHOCK PLAYER McWilliams- Franklin Dydek Whalen Phillips Douglas Jones Sales Carey Willingham Summerton | 3 2 3 3 3 3 3 3 3 3 3 3 3 3 2 3 3 3 4 4 13 10 7 | 0 0 | 17 7 11 600 600 8 8 8 3 3 3 3 3 3 3 3 3 3 4 4 1 0 0 | 2 1 0 68 85 1 1 1 2 1 1 2 1 1 2 1 1 2 1 1 2 1 1 2 1 1 2 1 1 1 1 1 1 1 1 1 1 1 1 1 | 5 2 4 200 208 AME HI 1 1 1 1 2 1 2 1 2 1 2 1 2 1 2 1 2 1 2 | .400 .500 .000 .340 .409 GHS — TO E | 1 0 0 16 8 8 8 8 8 8 8 8 8 8 8 8 8 8 8 8 8 8 | 1 0 3 50 25 PTS 18 17 13 13 9 9 15 3 3 2 | 1.000 | 0 0 39 39 REB 6.3 7.3 4.0 1.7 3.0 4.3 4.7 0.0 1.3 0.5 | 0 0 51 50 AVERA AST 1.7 1.3 2.0 2.0 2.5 1.3 3.0 0.3 0.0 0.0 | - .765 .780 GE PER STL 0.33 0.67 0.67 1.33 0.50 1.00 0.67 0.00 0.00 0.00 | 0 30 34 CAMI TO 2.3 1.3 3.7 1.3 1.5 1.7 0.7 0.0 0.3 0.0 | 1 1 2 68 86 BLK 0.67 3.00 0.00 | 1 2 98 120 PTS 14.0 11.7 8.7 7.7 7.5 6.3 6.3 1.7 1.7 1.0 | 0 0 40 51 FG 8 6T 9 4C 7 8 4C 7 8 14 11 12 2 1C | 0 2 55 58 (C= FGA 18C 13T 18 9 19 13 22 3 5 2C | 0 0 0 0 0 0 5 5 5 15 15 10 0 10 0 1 2 10 0 1 2 0 | 0 0 15 21 CAREI T=TII T | 0 2 42 37 ER HIC ED THI FTA 11 7 17 3C 8 7 10 0T 3 0T | 0 0 15 6 5HS — IS SEA REB 16 13 7 2T 8 8 8 2 1 2 1 6 10 | 2 0 191 217 SON) AST 6 4 9 3C 6 3T 5 4 1 0T | 1.(0.) 63 72. PT 24 17/ 27 13/ 18 21 32 31 31 6 20 |
| Carey Willingham Summerton Mahoney SUN SHOCK PLAYER MCWilliams- Franklin Dydek Whalen Phillips Douglas Jones Sales Carey Willingham | 3 2 3 3 3 3 MIN 35 32 37 39 28 23 34 13 10 | 0 0 | 17 7 11 600 600 8 8 3 3 3 3 3 3 3 3 3 3 3 4 4 1 0 0 0 | 2 1 0 68 85 1 1 1 2 1 2 1 1 2 1 1 2 1 1 2 1 1 1 2 1 1 1 1 2 1 1 1 1 1 1 1 1 1 1 1 1 1 | 5 2 4 200 208 AME HI 1 1 1 1 2 1 2 1 2 1 2 1 2 1 2 1 2 1 2 | .400 .500 .000 .340 .409 GHS — TO E 3 2 2 2 2 2 1 0 1 0 1 0 1 | 1 0 16 8 8 ELK 2 4 0 0 0 0 1 1 1 0 1 | 1 0 3 50 25 PTS 18 17 13 13 9 9 15 3 3 | 1.000 | 0 0 39 39 REB 6.3 7.3 4.0 1.7 3.0 4.3 4.7 0.0 1.3 | 0 0 51 50 AVERA AST 1.7 1.3 2.0 2.0 2.5 1.3 3.0 0.3 0.0 | - .765 .780 GE PER STL 0.33 0.67 0.67 1.33 0.50 1.00 0.67 0.00 0.00 | 0 0 30 34 CAMI TO 2.3 1.3 3.7 1.3 1.5 1.7 0.7 0.0 0.3 | 1 2 68 86 BLK 0.67 3.00 0.00 0.00 0.00 0.00 0.00 0.00 0.0 | 1 2 98 120 PTS 14.0 11.7 8.7 7.7 7.5 6.3 6.3 1.7 1.7 | 0 0 40 51 FG 8 6T 9 4C 7 8 14 11 2 | 0 2 52 58 (C= FGA 18C 13T 18 9C 19 13 22 3 5 2C 3C 3C | 0 0 0 0 0 0 0 0 5 5 5 5 5 10 0 0 12 2 1 2 1 2 1 2 1 2 1 2 1 2 1 2 | 0 0 15 21 T=TII T T | 0 2 42 37 ER HIC ED THI FTA 11 7 17 3C 8 7 10 0T 3 | 0 0 15 6 5HS — IS SEA REB 16 13 7 2T 8 8 8 2 1 2 1 6 | 2 0 191 217 SON) AST 6 4 9 3C 6 3T 5 4 1 | 1.1 1.0 0.0 63. 72. PT: 24 170 27 130 18 21 32 31 6 20 01 80 |



ConnecticutSun.com





GAME 1 - AUGUST 24, 2006 - CONNECTICUT SUN VS. SHOCK

| | | | | | | | REBOUNDS | | | | | | | |
|--|----------|-----------------------|--------------------------|-------------------------------|--|-----------------------|-------------------------------|-----------|------------|--------|--------|----|--------|---------|
| SUN | Р | MIN | FGM-A | 3PM-A | FTM-A | OFF | DEF | TOT | AST | PF | ST | TO | BS | PTS |
| Sales | F | 34 | 1-6 | 0-2 | 2-2 | 3 | 3 | 6 | 2 | 2 | 1 | 1 | 0 | 4 |
| McWilliams- | F | 35 | 6-18 | 0-1 | 0-0 | 4 | 5 | 9 | 3 | 2 | 0 | 3 | 2 | 12 |
| Franklin Dydek | c | 32 | 4-13 | 0-0 | 3-4 | 4 | 4 | 8 | 0 | 3 | 1 | 1 | 4 | 11 |
| Phillips | C G | 39 | 4-15 | 3-6 | 2-3 | 0 | 2 | 2 | 3 | 3 | 2 | 1 | 0 | 13 |
| Whalen | G | 37 | 4-13 | 2-5 | 3-3 | 1 | 5 | 6 | 3 | 0 | 0 | Ö | 0 | 13 |
| Carey | U | 4 | 1-2 | 0-1 | 0-0 | 0 | Ő | 0 | 0 | 2 | 0 | Ő | 0 | 2 |
| Jones | | 16 | 1-11 | 0-1 | 0-0 | 1 | 2 | 3 | Ő | 5 | 1 | 2 | ĩ | 2 |
| Willingham | | 1 | 1-1 | 0-0 | 0-0 | i | ō | ĩ | ŏ | Ő | 0 0 | ĩ | Ö | 2 |
| Summerton | | i | 0-0 | 0-0 | 0-0 | 0 0 | ŏ | Ó | ŏ | ŏ | Õ | Ö | ŏ | ō |
| Mahoney | | 1 | 0-0 | 0-0 | 0-0 | 0 | 1 | 1 | 0 | 0 | 0 | 0 | 0 | 0 |
| Douglas | | DNP | - Coach's De | ecision | | | | | | | | | | |
| TOTALS | | 200 | 22-73 | 5-16 | 10-12 | 14 | 22 | 36 | 11 | 17 | 5 | 9 | 1 | 59 |
| | | | | | | | REBOUNDS | | | | | | | |
| SHOCK | Р | MIN | FGM-A | 3PM-A | FTM-A | OFF | DEF | TOT | AST | PF | ST | TO | BS | PTS |
| Cash | F | 24 | 3-8 | 0-0 | 0-0 | 3 | 4 | 7 | 1 | 2 | 1 | 3 | 0 | 6 |
| Ford | F | 36 | 4-10 | 0-0 | 3-5 | 8 | 15 | 23 | i | 5 | i | 2 | 0 | 11 |
| Rilev | Ċ | 24 | 2-5 | 0-0 | 0-0 | Ő | 2 | 2 | i | Ő | ò | Ó | 1 | 4 |
| Smith | Ğ | 38 | 7-12 | 3-5 | 0-0 | Ő | 5 | 5 | 5 | 2 | Ő | ĩ | 0 0 | 17 |
| Nolan | Ğ | 39 | 6-18 | 3-5 | 6-7 | ĩ | 2 | 3 | 7 | 2 | 3 | i | ŏ | 21 |
| Holland-Corn | | 6 | 0-1 | 0-1 | 0-0 | Ó | Ō | Ō | 1 | 1 | Ō | Ó | Ō | 0 |
| Pierson | | 24 | 4-14 | 0-0 | 3-3 | 2 | 5 | 7 | 1 | 2 | 1 | 3 | Ō | 11 |
| Braxton | | 5 | 0-2 | 0-0 | 0-0 | 0 | 1 | 1 | 0 | 2 | 1 | 2 | 0 | 0 |
| Powell | | 4 | 0-0 | 0-0 | 0-0 | 0 | 0 | 0 | 0 | 0 | 0 | 0 | 0 | 0 |
| Batteast | | | - Coach's De | | | | | | | | | | | |
| Williams | | | - Coach's De | | | | | | | | | | | |
| TOTALS | | 200 | 26-70 | 6-11 | 12-15 | 14 | 34 | 48 | 17 | 16 | 7 | 12 | 1 | 70 |
| Connecticut Detriot | ST 26. 2 | 32 36 2006 - CO | 27 34 | 59 70 F Sun Vs . | Site: The Attendan | Palace at | irteau, Lisa I Auburn Hill | | Michael Pr | ice | | | | |
| | , | | | | | | REBOUNDS | | | | | | | |
| SHOCK | Р | MIN | FGM-A | 3PM-A | FTM-A | OFF | DEF | тот | AST | PF | ST | TO | BS | PTS |
| Cash | F | 23 | 2-11 | 0-1 | 0-0 | 3 | 2 | 5 | 1 | 3 | 0 | 1 | 0 | 4 |
| Ford | F | 35 | 4-6 | 0-0 | 7-8 | 2 | 6 | 8 | 1 | 3 | 0 | 2 | 0 | 15 |
| Riley | C | 28 | 3-11 | 0-0 | 0-0 | 1 | 2 | 3 | 0 | 4 | 0 | 1 | 1 | 6 |
| Nolan | G | 37 | 12-17 | 1-2 | 2-2 | 1 | 5 | 6 | 3 | 3 | 1 | 4 | 0 | 27 |
| Smith | G | 38 | 1-9 | 0-4 | 0-2 | 0 | 1 | 1 | 7 | 4 | 1 | 4 | 0 | 2 |
| Pierson | | 21 | 2-6 | 0-0 | 4-6 | 2 | 5 | 7 | 3 | 2 | 1 | 2 | 0 | 8 |
| Powell | | 10 | 2-2 | 0-0 | 0-0 | 0 | 0 | 0 | 1 | 1 | 1 | 0 | 0 | 4 |
| Braxton | | 5 | 1-4 | 0-0 | 0-0 | 1 | 3 | 4 | 1 | 3 | 1 | 1 | 0 | 2 |
| Holland-Corn | | 3 | 0-1 - Coach's De | 0-1 | 0-0 | 0 | 0 | 0 | 0 | 1 | 0 | 0 | 0 | 0 |
| Batteast Williams | | | - Coach's De | | | | | | | | | | | |
| TOTALS | | 200 | 27-67 | 1-8 | 13-18 | 10 | 24 | 34 | 17 | 24 | 5 | 15 | 1 | 68 |
| 101710 | | 200 | 27 07 | | 10 10 | IV | | | | | , | 10 | | 00 |
| | | | | | | | REBOUNDS | | | | | | | |
| SUN | Р | MIN | FGM-A | 3PM-A | FTM-A | OFF | DEF | TOT | AST | PF | ST | TO | BS | PTS |
| Sales | F | 33 | 4-10 | 2-4 | 5-6 | 0 | 4 | 4 | 4 | 0 | 1 | 0 | 1 | 15 |
| McWilliams- | F | 30 | 7-16 | 0-0 | 4-5 | 0 | 3 | 3 | 1 | 5 | 1 | 1 | 0 | 18 |
| Franklin | r | | | | | 1 | | 5 | | | 1 | 1 | | |
| Dydek | C G | 24 29 | 6-9 2-3 | 0-0 1-2 | 5-5 1-1 | 1 | 4 3 | 5 4 | 2 3 | 4 0 | 1 | 2 | 2 | 17 6 |
| Douglas Whalen | G | 29 | 2-5 0-3 | 0-1 | 3-6 | 0 | 2 4 | 4 | 3 | 5 | 1 | 4 | 0 | о 3 |
| Jones | U | 26 | 3-12 | 0-0 | 2-4 | 3 | 5 | 8 | 3 | 3 | 2 | 2 | 0 | 8 |
| Phillips | | 20 | 2-3 | 1-1 | 2-2 | Ő | 1 | 1 | 1 | 1 | 1 | 2 | 0 | 7 |
| Mahoney | | 3 | 0-1 | 0-0 | 0-0 | ŏ | 0 | Ó | Ö | ò | Ö | ĩ | Ő | Ó |
| Willingham | | 3 | 0-1 | 0-0 | 0-0 | Ő | ŏ | Ő | Ő | Ő | Ő | Ö | Ő | Ő |
| Carey | | 7 | 1-1 | 1-1 | 0-0 | Ō | Ō | Ō | 1 | Ō | Ō | Ō | Ō | 3 |
| Summerton | | | IP- Coach's Dec | | | | | | | | | | | |
| TOTALS | | 200 | 25-59 | 5-9 | 22-29 | 5 | 24 | 29 | 18 | 18 | 8 | 13 | 3 | 77 |
| SCORE BY HALF Detroit Connecticut | | 1 38 39 | 2 FIN 30 38 | AL 68 77 | Technical Officials: Site: Moh Attendan | Kurt Wal legan Sur | ker, Roy Gul | beyan, Ba | rb Smith | | | | | |

| | | | | | | | REBOUNDS | | | | | | | |
|--------------------------|-------|----------------|--------------|------------------|-------------------------|------------|----------------------------|------------------------|--------------|--------|-------|--------|--------|-----|
| SHOCK | Р | MIN | FGM-A | 3PM-A | FTM-A | OFF | DEF | TOT | AST | PF | ST | TO | BS | PT |
| Cash | F | 29 | 7-14 | 0-2 | 2-2 | 1 | 7 | 8 | 3 | 3 | 1 | 2 | 0 | 16 |
| Ford | F | 34 | 3-11 | 0-0 | 4-6 | 3 | 5 | 8 | 3 | 2 | 4 | 0 | 3 | 10 |
| Riley | C | 24 | 3-7 | 0-0 | 0-0 | 2 | 5 | 7 | 0 | 3 | 1 | 1 | 0 | 6 |
| Nolan | G | 32 | 4-7 | 0-0 | 1-2 | 0 | 4 | 4 | 5 | 1 | 0 | 1 | 0 | 9 |
| Smith | G | 33 | 5-12 | 1-4 | 5-5 | 0 | 1 | 1 | 3 | 2 | 2 | 1 | 0 | 16 |
| Pierson | | 17 | 3-6 | 0-0 | 2-2 | 1 | 4 | 5 | 1 | 0 | 0 | 0 | 0 | 8 |
| Braxton | | 14 | 6-10 | 0-0 | 0-0 | 2 | 1 | 3 | 1 | 3 | 1 | 2 | 1 | 12 |
| Powell | | 8 | 0-1 | 0-0 | 0-0 | ō | ò | õ | 0 | 3 | Ö | ō | ò | Ö |
| Williams | | 6 | 1-2 | 0-0 | 0-0 | 1 | ĩ | 2 | Ő | 1 | Õ | Õ | õ | 2 |
| Batteast | | 3 | 0-1 | 0-0 | 0-0 | 0 | 0 0 | ō | 1 | 0 0 | Õ | Õ | õ | Ō |
| Holland-Corn | | | - Coach's De | | 00 | Ŭ | ° · | · · | | 0 | • | v | • | |
| TOTALS | | 200 | 32-71 | 1-6 | 14-17 | 10 | 28 | 38 | 17 | 18 | 9 | 7 | 4 | 79 |
| TUIALS | | 200 | <i>JL</i> /1 | 10 | 14 1/ | 10 | 20 | 50 | | 10 | , | 1 | - | |
| | | | | | | | REBOUNDS | | | | | | | |
| SUN | Р | MIN | FGM-A | 3PM-A | FTM-A | OFF | DEF | TOT | AST | PF | ST | TO | BS | PI |
| Sales | F | 23 | 0-5 | 0-2 | 0-0 | 1 | 3 | 4 | 3 | 1 | 0 | 1 | 0 | 0 |
| McWilliams- | ÷. | 70 | | | | | | | | | | - | - | |
| Franklin | F | 30 | 6-8 | 0-0 | 0-0 | 3 | 4 | 7 | 1 | 2 | 0 | 3 | 0 | 12 |
| Dvdek | C | 26 | 3-7 | 0-0 | 1-2 | 1 | 8 | 9 | 2 | 4 | 0 | 2 | 3 | 7 |
| Douglas | G | 28 | 3-10 | 3-9 | 0-0 | 1 | 1 | 2 | 2 | 0 | 0 | 1 | 0 | 9 |
| Whalen | G | 30 | 3-16 | 1-7 | 3-3 | 1 | 1 | 2 | 0 | 4 | 1 | 7 | 0 | 1 |
| Jones | | 23 | 3-10 | 0-1 | 3-4 | 1 | 1 | 2 | 1 | 2 | 0 | 1 | 1 | 9 |
| Mahonev | | 7 | 0-3 | 0-3 | 0-0 | Ó | 1 | 1 | Ó | 2 | Ō | 1 | Ó | (|
| Phillips | | 16 | 1-4 | 1-2 | 0-1 | 1 | 1 | 2 | 2 | 2 | 1 | 1 | Ō | 3 |
| Willingham | | 7 | 1-3 | 1-1 | 0-0 | 2 | 1 | 3 | 0 | 0 | 0 | Ó | 1 | 3 |
| Summerton | | 6 | 1-2 | 0-0 | 0-0 | ō | i | Ĩ | Ő | Õ | Õ | Õ | 0 0 | 2 |
| Carey | | 4 | 0-0 | 0-0 | 0-0 | ŏ | Ó | 0 0 | Ő | ŏ | ŏ | ŏ | ŏ | (|
| TOTALS | | 200 | 21-68 | 6-25 | 7-10 | n | 22 | 33 | n | 17 | 2 | 17 | 5 | 5 |
| | | | | | | | | | | | - | | | |
| SCORE BY HALF Detroit | | 1 46 | 2 FIN 33 | IAL 79 | Iechnical Officials: | S FOUIS: 5 | nock (Laim :h, Bob Trar | Deer) SUN mmall Tir | l (Thibault) | | | | | |
| Connecticut | | 37 | 18 | 55 | Site: Moh | | | minen, m | iu nupici | | | | | |
| connecticut | | | | | Attendan | | | | | | | | | |
| 2006 EASTERN (| ONEED | ENCE SEMI- | FINALS | ONNECTIO | | | | TICS | | | | | | |
| LUUU LAJIERN (| UNFER | LINCE SEPTI- | FIELD GO | | 3-POINT F | | EE THROW | | BOUNDS | | | | | |
| PLAYER | G | GS MIN | | PCT F | | - | | | | AST | PF DQ | STL TO | | PTS |
| | | | | | | | | | | | | | | |

| | | | | FIE | LD GO | ALS | 3- | POINT | FG | FRE | E THR | OWS | R | BOUN | DS | | | | | | | | |
|-------------------------|---|----|-----|-----|-------|------|----|-------|------|-----|-------|-------|-----|------|-----|-----|----|----|-----|----|-----|-----|------|
| PLAYER | G | GS | MIN | FG | FGA | PCT | FG | FGA | PCT | FT | FTA | PCT | OFF | DEF | TOT | AST | PF | DQ | STL | TO | BLK | PTS | AV |
| Whalen | 2 | 2 | 65 | 12 | 24 | .500 | 4 | 8 | .500 | 9 | 13 | .692 | 1 | 6 | 7 | 5 | 2 | 0 | 2 | 7 | 1 | 37 | 18.5 |
| Douglas | 2 | 2 | 67 | 13 | 32 | .406 | 4 | 16 | .250 | 3 | 4 | .750 | 4 | 5 | 9 | 5 | 1 | 0 | 3 | 8 | 1 | 33 | 16.5 |
| McWilliams- Franklin | 2 | 2 | 68 | 8 | 21 | .381 | 0 | 2 | .000 | 6 | 10 | .600 | 9 | 19 | 28 | 6 | 8 | 0 | 1 | 2 | 2 | 22 | 11.0 |
| Dydek | 2 | 2 | 51 | 9 | 19 | .474 | 0 | 1 | .000 | 2 | 2 | 1.000 | 6 | 8 | 14 | 0 | 6 | 0 | 2 | 4 | 5 | 20 | 10.0 |
| Jones | 2 | 0 | 48 | 7 | 18 | .389 | 0 | 0 | - | 2 | 8 | .250 | 5 | 4 | 9 | 6 | 3 | 0 | 0 | 3 | 1 | 16 | 8.0 |
| Phillips | 2 | 0 | 24 | 3 | 6 | .500 | 2 | 4 | .500 | 2 | 2 | 1.000 | 0 | 2 | 2 | 1 | 4 | 0 | 0 | 2 | 1 | 10 | 5.0 |
| Sales | 2 | 2 | 60 | 1 | 17 | .059 | 0 | 7 | .000 | 4 | 6 | .667 | 6 | 10 | 16 | 8 | 6 | 0 | 5 | 3 | 2 | 6 | 3.0 |
| Carey | 2 | 0 | 15 | 0 | 3 | .000 | 0 | 3 | .000 | 0 | 0 | - | 0 | 1 | 1 | 1 | 2 | 0 | 0 | 0 | 0 | 0 | 0.0 |
| Mahoney | 1 | 0 | 2 | 0 | 0 | - | 0 | 0 | - | 0 | 0 | - | 0 | 0 | 0 | 0 | 0 | 0 | 0 | 0 | 0 | 0 | 0.0 |
| SUN | 2 | - | 400 | 53 | 140 | .379 | 10 | 41 | .244 | 28 | 45 | .622 | 31 | 55 | 86 | 32 | 32 | 0 | 13 | 30 | 13 | 144 | 72. |
| MYSTICS | 2 | - | 400 | 48 | 141 | .340 | 8 | 32 | .250 | 22 | 38 | .579 | 30 | 50 | 80 | 27 | 47 | 1 | 15 | 29 | 3 | 126 | 63.0 |

| | | _ | SINGLE | -GAMF | - HIGH | - | | | _ | AVFRA | GE PER | GAMF | _ | | | | | | GHS — IIS SEA: | | |
|-------------------------|-----|-----|--------|-------|--------|-----|-----|-------|------|-------|--------|------|------|------|-----|-----|----|-----|-------------------|-----|-----|
| PLAYER | MIN | REB | AST | ST | TO | BLK | PTS | MIN | REB | AST | STL | TO | BLK | PTS | FG | FGA | FT | FTA | REB | AST | PTS |
| Whalen | 35 | 4 | 3 | 1 | 4 | 1 | 22 | 32.5 | 3.5 | 2.5 | 1.00 | 3.5 | 0.50 | 18.5 | 90 | 18C | 15 | 17 | 7 | 9 | 27 |
| Douglas | 36 | 6 | 4 | 2 | 7 | 1 | 17 | 33.5 | 4.5 | 2.5 | 1.50 | 4.0 | 0.50 | 16.5 | 7T | 19C | 6 | 8 | 8 | 6 | 18 |
| McWilliams- Franklin | 34 | 14 | 6 | 1 | 1 | 1 | 12 | 34.0 | 14.0 | 3.0 | 0.50 | 1.0 | 1.00 | 11.0 | 8 | 18 | 9 | 11 | 16 | 60 | 24 |
| Dydek | 27 | 11 | 0 | 1 | 3 | 3 | 12 | 25.5 | 7.0 | 0.0 | 1.00 | 2.0 | 2.50 | 10.0 | 6T | 13 | 6 | 7 | 13 | 4 | 17 |
| Jones | 26 | 5 | 3 | 0 | 2 | 1 | 11 | 24.0 | 4.5 | 3.0 | 0.00 | 1.5 | 0.50 | 8.0 | 8 | 13 | 5 | 7 | 8 | 3T | 21 |
| Phillips | 13 | 2 | 1 | 0 | 2 | 1 | 7 | 12.0 | 1.0 | 0.5 | 0.00 | 1.0 | 0.50 | 5.0 | 4 | 9 | 2T | 3 | 2T | 3 | 13 |
| Sales | 35 | 10 | 5 | 4 | 2 | 2 | 5 | 30.0 | 8.0 | 4.0 | 2.50 | 1.5 | 1.00 | 3.0 | 14 | 22 | 10 | 10 | 12 | 5C | 32 |
| Carey | 8 | 1 | 1 | 0 | 0 | 0 | 0 | 7.5 | 0.5 | 0.5 | 0.00 | 0.0 | 0.00 | 0.0 | 1 | 3 | 0T | 0T | 1T | 4 | 3 |
| Mahoney | 2 | 0 | 0 | 0 | 0 | 0 | 0 | 2.0 | 0.0 | 0.0 | 0.00 | 0.0 | 0.00 | 0.0 | OT | 3 | 0T | OT | 1 | 0T | 0T |
| SUN | 200 | 46 | 19 | 8 | 17 | 7 | 76 | 200.0 | 43.0 | 16.0 | 6.50 | 15.0 | 6.50 | 72.0 | 33C | 73 | 30 | 38T | 46C | 19T | 80 |
| OPPONENTS | 200 | 48 | 17 | 9 | 18 | 2 | 65 | 200.0 | 40.0 | 13.5 | 7.50 | 14.5 | 1.50 | 63.0 | 32 | 74 | 22 | 27 | 48T | 24 | 79 |







GAME 1 - AUGUST 18, 2006 - CONNECTICUT SUN VS. MYSTICS

| SUN | Р | MIN | FGM-A | 3PM-A | FTM-A | OFF | REBOUNDS DEF | TOT | AST | PF | ST | TO | BS | PTS |
|--------------------------------------|-----------|----------------|---------------------|-----------------------|---------------------|--------|-----------------|-----|--------|----------------|--------|--------|----------------|---------|
| ales | F | 25 | гон-а 0-7 | о рн-а 0-4 | 1-3 | 1 | 5 | 6 | 3 | 3 | 1 | 1 | са 0 | 1 |
| IcWilliams- | | | | | | | | | | | | | | |
| ranklin | F | 34 | 5-8 | 0-1 | 0-1 | 4 | 10 | 14 | 6 | 3 | 0 | 1 | 1 | 10 |
|)ydek | C | 24 | 6-8 | 0-1 | 0-0 | 0 | 3 | 3 | 0 | 4 | 1 | 3 | 2 | 12 |
| Douglas | G | 36 | 7-13 | 3-7 | 0-0 | 2 | 4 | 6 | 4 | 0 | 2 | 7 | 0 | 17 |
| Whalen | G | 35 | 3-6 | 1-1 | 1-1 | 1 | 2 | 3 | 3 | 1 | 1 | 3 | 1 | 22 |
| Phillips | 13 | 1-2 | 1-2 | 0-0 | 0 | 2 | 2 | 0 | 2 | 0 | 0 | 1 | 3 | 11 |
| lones | | 26 7 | 5-11 | 0-0 | 1-2 | 3 | 2 | 5 | 3 0 | 2 | 0 0 | 2 | 1 0 | 11 0 |
| Tarey Mahoney | | | 0-1 • Coach's De | 0-1 | 0-0 | 0 | 1 | 1 | 0 | 0 | 0 | 0 | 0 | U |
| Summerton | | | · Coach's De | | | | | | | | | | | |
| Willingham | | | · Coach's De | | | | | | | | | | | |
| TOTALS | | 200 | 33-68 | 7-22 | 3-7 | 11 | 29 | 40 | 19 | 15 | 5 | 17 | 6 | 76 |
| | | | | | | | | | | | | | | |
| MYSTICS | Р | MIN | FGM-A | 3PM-A | FTM-A | OFF | REBOUNDS DEF | TOT | AST | PF | ST | TO | BS | PTS |
| filton-Jones | F | 37 | 7-14 | эрн-а 1-4 | 0-0 | 3 | 6 | 9 | 3 | РГ 0 | 1 | 2 | 1 | 15 |
| Sanford | F | 28 | 2-6 | 0-1 | 0-0 1-6 | 2 4 | 0 4 | 8 | 2 1 | 2 | 3 | 1 | 0 | 5 |
| Melvin | Ċ | 20 | 4-6 | 0-0 | 0-2 | 1 | 2 | 3 | ò | 5 | 0 | i | 0 | 8 |
| Beard | G | 27 | 3-15 | 0-3 | 3-4 | 1 | 0 | 1 | 1 | 2 | 3 | 2 | 1 | 9 |
| Teasley | G | 33 | 1-9 | 0-6 | 2-2 | ò | 6 | 6 | ż | 1 | ĩ | 2 | Ö | 4 |
| Robinson | 3 | 21 | 3-7 | 2-4 | 0-0 | 1 | 1 | 2 | 4 | 3 | Ö | Õ | Ő | 8 |
| Miller | | 27 | 5-12 | 1-2 | 1-2 | 2 | i | 3 | i | 2 | ĩ | 3 | ŏ | 12 |
| Koehn | | 1 | 0-0 | 0-0 | 0-0 | 0 | 0 | 0 | 0 | 0 | 0 | 0 | 0 | 0 |
| Teilane | | 2 | 0-1 | 0-0 | 0-00 | 0 | 0 | 0 | 0 | 0 | 0 | 0 | 0 | 0 |
| Blue | | | Coach's De | | | | | | | | | | | |
| 3years | | | Coach's De | | | | | | - | - | | | | |
| OTALS | | 200 | 25-70 | 4-20 | 7-16 | 12 | 20 | 32 | 17 | 15 | 9 | 11 | 2 | 61 |
| GAME 2 – AUGU | IST 20, 2 | 006 – CO | NNECTICU | r sun vs. | Attendan MYSTICS | | | | | | | | | |
| NYSTICS | Р | MIN | FGM-A | 3PM-A | FTM-A | OFF | REBOUNDS DEF | TOT | AST | PF | ST | TO | BS | PTS |
| Milton-Jones | Ē | 32 | 4-15 | 3-5 | 2-2 | 4 | 5 | 9 | 2 | 5 | 2 | 4 | 0 | 13 |
| Sanford | Ē | 32 | 3-9 | 0-0 | 2-5 | 3 | 5 | 8 | 0 0 | 3 | Ő | 1 | 0 | 8 |
| Melvin | Ċ | 34 | 1-9 | 0-0 | 1-2 | 9 | 3 | 12 | ŏ | 6 | ŏ | 4 | ŏ | 3 |
| Beard | G | 37 | 7-21 | 1-2 | 6-6 | 1 | 8 | 9 | 1 | 4 | 3 | 2 | 1 | 21 |
| feasley | G | 34 | 6-12 | 0-3 | 4-5 | 1 | 3 | 4 | 1 | 4 | 0 | 5 | 0 | 16 |
| Robinson | | 16 | 0-1 | 0-1 | 0-0 | 0 | 2 | 2 | 5 | 5 | 0 | 1 | 0 | 0 |
| Miller | | 11 | 2-3 | 0-0 | 0-2 | 0 | 3 | 3 | 1 | 5 | 0 | 1 | 0 | 4 |
| Blue | | 3 | 0-1 | 0-1 | 0-0 | 0 | 1 | 1 | 0 | 0 | 1 | 0 | 0 | 0 |
| Teilane Koobp | | 1 | 0-0 | 0-0 | 0-0 | 0 | 0 | 0 | 0 | 0 | 0 | 0 | 0 | 0 |
| Koehn Byears | | 1 DND- | 0-0 • Coach's De | 0-0 | 0-0 | 0 | 0 | 0 | 0 | 0 | 0 | 0 | 0 | 0 |
| TOTALS | | 200 | 23-71 | 4-12 | 15-22 | 19 | 30 | 48 | 10 | 32 | 6 | 18 | 1 | 65 |
| | | 200 | aw 11 | 7 16 | 10 66 | | REBOUNDS | 10 | 10 | | • | 10 | | |
| SUN | Р | MIN | FGM-A | 3PM-A | FTM-A | OFF | DEE | TOT | AST | PF | ST | TO | BS | PTS |
| Sales | Ē | 35 | 1-10 | 0-3 | 3-3 | 5 | 5 | 10 | 5 | 3 | 4 | 2 | 2 | 5 |
| 1cWilliams- | F | | | | | 5 | 9 | | | 5 | | | | |
| ranklin | | 34 | 3-13 | 0-1 | 6-9 | | | 14 | 0 | | 1 | 1 | 1 | 12 |
| Dydek | C | 27 | 3-11 | 0-0 | 2-2 | 6 | 5 | 11 | 0 | 2 | 1 | 1 | 3 | 8 |
| Douglas | G | 32 | 6-19 | 1-9 | 3-4 | 2 | 1 | 3 | 1 | 1 | 1 | 1 | 1 | 16 |
| Nhalen | G | 30 | 3-6 | 1-2 | 8-12 | 0 | 4 | 4 | 2 | 1 | 1 | 4 | 0 | 15 |
| | | 22 | 2-7 | 0-0 | 1-6 | 2 | 2 0 | 4 | 3 1 | 1 | 0 0 | 1 2 | 0 | 5 |
| lones | | 11 | | | | | | | | | | | | |
| ones Phillips | | 11 | 2-4 | 1-2 | 2-2 | | | 0 | | 2 | | | 0 | 7 |
| ones Phillips Aahoney | | 2 | 0-0 | 0-0 | 0-0 | 0 | 0 | 0 | Ö | 0 | 0 | 0 | 0 | 0 |
| ones Phillips Jahoney Tarey | | 2 8 | 0-0 0-2 | 0-0 0-2 | | | | | | | | | | |
| | | 2 8 DNP- | 0-0 | 0-0 0-2 ecision | 0-0 | 0 | 0 | 0 | Ö | 0 | 0 | 0 | 0 | 0 |

200 20-72 3-19 25-38 20 26 46 13

Site: Mohegan Sun Arena Attendance: 7579

Technicals: Mystics (Adubato) Sun (Sales)

Officials: Denise Brooks-Clauser, Bob Trammell, Tina Napier

FINAL

65 68

2

32 34 33 34

17 8 12

7 68

| | | | | FI | ELD G | DALS | 3 | -POIN | T FG | FRE | E THR | OWS | RE | BOUN | DS | | | | | | | | |
|-------------------------|-----|-----|---------|--------|-----------|--------|-----|-------|---------|---------------|-------|-------|------|------|-----|---------|--------|----------|--------|-----|-----|-----|------|
| PLAYER | G | GS | MIN | FG | FGA | PCT | FG | FGA | PCT | FT | FTA | PCT | OFF | DEF | TOT | AST | PF | DQ | STL | TO | BLK | PTS | AVG |
| McWilliams- Franklin | 8 | 8 | 284 | 48 | 94 | 0.511 | 1 | 3 | 0.333 | 30 | 38 | 0.789 | 22 | 53 | 75 | 13 | 23 | 0 | 9 | 16 | 11 | 127 | 15.9 |
| Sales | 8 | 8 | 270 | 37 | 101 | 0.366 | 16 | 38 | 0.421 | 25 | 31 | 0.806 | 10 | 22 | 32 | 19 | 20 | 0 | 16 | 16 | 8 | 115 | 14.4 |
| Douglas | 8 | 8 | 278 | 31 | 67 | 0.463 | 15 | 38 | 0.395 | 19 | 29 | 0.655 | 12 | 25 | 37 | 18 | 17 | 0 | 11 | 8 | 1 | 96 | 12.0 |
| Whalen | 7 | 7 | 220 | 19 | 57 | 0.333 | 3 | 15 | 0.200 | 37 | 48 | 0.771 | 6 | 18 | 24 | 23 | 11 | 0 | 6 | 20 | 1 | 78 | 11.1 |
| Jones | 8 | 0 | 178 | 29 | 60 | 0.483 | 0 | 2 | 0.000 | 13 | 23 | 0.565 | 8 | 20 | 28 | 7 | 23 | 0 | 2 | 11 | 4 | 71 | 8.9 |
| Dydek | 8 | 8 | 146 | 14 | 38 | 0.368 | 1 | 1 | 1.000 | 7 | 11 | 0.636 | 8 | 34 | 42 | 4 | 19 | 0 | 3 | 16 | 13 | 36 | 4.5 |
| Wyckoff | 8 | 0 | 109 | 5 | 12 | 0.417 | 4 | 10 | 0.400 | 4 | 6 | 0.667 | 3 | 12 | 15 | 3 | 13 | 0 | 1 | 5 | 2 | 18 | 2.3 |
| Carey | 6 | 0 | 71 | 2 | 9 | 0.222 | 1 | 6 | 0.167 | 0 | 0 | 0.000 | 0 | 2 | 2 | 7 | 5 | 0 | 1 | 4 | 0 | 5 | 0.8 |
| Summerton | 2 | 0 | 2 | 0 | 0 | 0.000 | 0 | 0 | 0.000 | 0 | 0 | 0.000 | 0 | 0 | 0 | 0 | 0 | 0 | 0 | 0 | 0 | 0 | 0.0 |
| Derevjanik | 8 | 1 | 82 | 2 | 5 | 0.400 | 0 | 1 | 0.000 | 2 | 4 | 0.500 | 1 | 3 | 4 | 14 | 4 | 0 | 5 | 6 | 0 | 6 | 0.8 |
| Willing | 3 | 0 | 10 | 0 | 2 | 0.000 | 0 | 0 | 0.000 | 2 | 2 | 1.000 | 0 | 1 | 1 | 0 | 0 | 0 | 0 | 1 | 1 | 2 | 0.7 |
| SUN | 8 | | 1,650 | 187 | 445 | 0.420 | 41 | 114 | 0.360 | 139 | 192 | 0.724 | 70 | 190 | 260 | 108 | 135 | 0 | 54 | 110 | 41 | 554 | 69.3 |
| OPPONENTS | 8 | | 1,650 | 198 | 524 | 0.378 | 34 | 79 | 0.430 | 101 | 133 | 0.759 | 91 | 166 | 257 | 109 | 168 | 0 | 62 | 89 | 16 | 531 | 66.4 |
| | | | | | | | | | | | | | | | | | | R HIGH | | | | | |
| | | — S | INGLE-(| GAME I | HIGHS | - | | | — AVER/ | IGE PE | R GAM | E — | | | () | =SET, ' | T=TIEC |) THIS (| SEASOI | N) | | | |
| PLAYER | MIN | REB | AST | ST | TO | BLK PT | S M | IN I | REB AS | r sti | . TO | BLK | PTS | FG | FGA | FT | FTA | REB | AST | P | TS | | |
| McWilliams- | 41 | 16 | 3 | 3 | 4 | 4 24 | 3 | 5.5 | 9.4 1.6 | 1.1 | 2.0 | 1.4 | 15.9 | 11 | 23 | 11 | 14 | 16 | 6 | 2 | 8 | | |

| | | - 9 | INGLE | -GAMI | E HIGH | ls — | | | — A' | VERAG | E PER | GAME | _ | | | ((= | | | R HIGHS This : | 5 — Season) |) |
|-------------------------|-----|-----|-------|-------|--------|------|-----|-------|------|-------|-------|------|-----|------|----|-----|----|-----|-------------------|----------------|-----|
| PLAYER | MIN | REB | AST | ST | TO | BLK | PTS | MIN | REB | AST | STL | TO | BLK | PTS | FG | FGA | FT | FTA | REB | AST | PTS |
| McWilliams- Franklin | 41 | 16 | 3 | 3 | 4 | 4 | 24 | 35.5 | 9.4 | 1.6 | 1.1 | 2.0 | 1.4 | 15.9 | 11 | 23 | 11 | 14 | 16 | 6 | 28 |
| Sales | 37 | 12 | 4 | 4 | 3 | 2 | 23 | 33.8 | 4.0 | 2.4 | 2.0 | 2.0 | 1.0 | 14.4 | 14 | 22 | 13 | 16 | 12 | 8 | 32 |
| Douglas | 41 | 8 | 4 | 3 | 2 | 1 | 16 | 34.8 | 4.6 | 2.3 | 1.4 | 1.0 | 0.1 | 12.0 | 11 | 18 | 12 | 14 | 12 | 7 | 28 |
| Whalen | 37 | 7 | 5 | 2 | 5 | 1 | 27 | 31.4 | 3.4 | 3.3 | 0.9 | 2.9 | 0.1 | 11.1 | 9 | 15 | 15 | 17 | 9 | 13 | 28 |
| Jones | 29 | 5 | 2 | 2 | 4 | 2 | 21 | 22.3 | 3.5 | 0.9 | 0.3 | 1.4 | 0.5 | 8.9 | 9 | 18 | 8 | 8 | 12 | 7 | 22 |
| Dydek | 29 | 7 | 2 | 1 | 4 | 4 | 12 | 18.3 | 5.3 | 0.5 | 0.4 | 2.0 | 1.6 | 4.5 | 12 | 20 | 10 | 11 | 14 | 7 | 27 |
| Wyckoff | 27 | 5 | 1 | 1 | 1 | 1 | 9 | 13.6 | 1.9 | 0.4 | 0.1 | 0.6 | 0.3 | 2.3 | 7 | 10 | 3 | 4 | 12 | 3 | 17 |
| Carey | 21 | 1 | 4 | 1 | 2 | 0 | 3 | 11.8 | 0.3 | 1.2 | 0.2 | 0.7 | 0.0 | 0.8 | 2 | 4 | 0 | 0 | 1 | 4 | 5 |
| Summerton | 1 | 0 | 0 | 0 | 0 | 0 | 0 | 1.0 | 0.0 | 0.0 | 0.0 | 0.0 | 0.0 | 0.0 | 4 | 6 | 2 | 6 | 5 | 1 | 9 |
| Derevjanik | 24 | 2 | 4 | 2 | 2 | 0 | 3 | 10.3 | 0.5 | 1.8 | 0.6 | 0.8 | 0.0 | 0.8 | 2 | 7 | 2 | 2 | 5 | 4 | 6 |
| Willing | 7 | 1 | 0 | 0 | 1 | 1 | 2 | 3.3 | 0.3 | 0.0 | 0.0 | 0.3 | 0.3 | 0.7 | 6 | 10 | 6 | 7 | 7 | 3 | 12 |
| SUN | 225 | 36 | 19 | 10 | 16 | 8 | 77 | 206.3 | 32.5 | 13.5 | 6.8 | 13.8 | 5.1 | 69.3 | 37 | 84 | 35 | 47 | 46 | 26 | 103 |
| OPPONENTS | 225 | 36 | 17 | 11 | 15 | 5 | 70 | 206.3 | 32.1 | 13.6 | 7.8 | 11.1 | 2.0 | 66.4 | 38 | 79 | 33 | 44 | 51 | 30 | 103 |

| | | | | FI | ELD GO |)ALS | 3 | -POIN | T FG | FR | EE THR | OWS | RE | BOUN | DS | | | | | | | | |
|-------------------------|---|----|-----|-----|--------|-------|----|-------|-------|----|--------|-------|-----|------|-----|-----|----|----|-----|----|-----|-----|------|
| PLAYER | G | GS | MIN | FG | FGA | PCT | FG | FGA | PCT | FT | FTA | PCT | OFF | DEF | TOT | AST | PF | DQ | STL | TO | BLK | PTS | AVG |
| Sales | 4 | 4 | 140 | 23 | 63 | 0.365 | 10 | 24 | 0.417 | 13 | 17 | 0.765 | 4 | 7 | 11 | 12 | 9 | 0 | 7 | 10 | 3 | 69 | 17.3 |
| McWilliams- Franklin | 4 | 4 | 142 | 24 | 48 | 0.500 | 0 | 1 | 0 | 10 | 15 | 0.667 | 14 | 35 | 49 | 6 | 10 | 0 | 3 | 8 | 6 | 58 | 14.5 |
| Douglas | 4 | 4 | 138 | 19 | 42 | 0.452 | 6 | 19 | 0.316 | 7 | 11 | 0.636 | 5 | 13 | 18 | 9 | 10 | 0 | 7 | 4 | 1 | 51 | 12.8 |
| Jones | 4 | 0 | 92 | 12 | 26 | 0.462 | 0 | 1 | 0 | 9 | 15 | 0.600 | 5 | 9 | 14 | 2 | 14 | 0 | 2 | 8 | 3 | 33 | 8.3 |
| Whalen | 3 | 3 | 74 | 5 | 19 | 0.263 | 0 | 4 | 0 | 2 | 4 | 0.500 | 2 | 4 | 6 | 9 | 3 | 0 | 3 | 9 | 1 | 12 | 4.0 |
| Dydek | 4 | 4 | 63 | 5 | 16 | 0.313 | 0 | 0 | 0 | 1 | 1 | 1.000 | 3 | 17 | 20 | 3 | 9 | 0 | 2 | 8 | 7 | 11 | 2.8 |
| Wyckoff | 4 | 0 | 60 | 4 | 10 | 0.400 | 3 | 8 | 0.375 | 0 | 0 | 0 | 0 | 6 | 6 | 2 | 5 | 0 | 0 | 3 | 2 | 11 | 2.8 |
| Derevjanik | 4 | 1 | 56 | 2 | 4 | 0.500 | 0 | 1 | 0 | 2 | 4 | 0.500 | 0 | 2 | 2 | 5 | 2 | 0 | 4 | 5 | 0 | 6 | 1.5 |
| Willingham | 2 | 0 | 9 | 0 | 2 | 0 | 0 | 0 | 0 | 2 | 2 | 1.000 | 0 | 1 | 1 | 0 | 0 | 0 | 0 | 1 | 0 | 2 | 1.0 |
| Carey | 4 | 0 | 50 | 1 | 7 | 0.143 | 1 | 5 | 0.200 | 0 | 0 | 0 | 0 | 2 | 2 | 7 | 5 | 0 | 1 | 3 | 0 | 3 | 0.8 |
| Summerton | 1 | 0 | 1 | 0 | 0 | 0 | 0 | 0 | 0 | 0 | 0 | 0 | 0 | 0 | 0 | 0 | 0 | 0 | 0 | 0 | 0 | 0 | 0 |
| TEAM TOTALS | 4 | - | 825 | 95 | 237 | 0.401 | 20 | 63 | 0.317 | 46 | 69 | 0.667 | 33 | 96 | 129 | 55 | 67 | 0 | 29 | 61 | 23 | 256 | 64.0 |
| OPPONENTS | 4 | - | 825 | 101 | 256 | 0.395 | 18 | 39 | 0.462 | 47 | 63 | 0.746 | 35 | 93 | 128 | 62 | 66 | 0 | 29 | 43 | 6 | 267 | 66.8 |



TOTALS SCORE BY HALF

Washington Connecticut



| n | MO | MA | DC | 'IIC |
|---|----|----|----|----------|
| | MU | | ĸ | H |
| | | | | |



GAME 1 - SEPTEMBER 14, 2005 - CONNECTICUT SUN VS. SACRAMENTO

| | | - | | | | | REBOUNDS | | | | | | | |
|---|---------------|----------------------|-------------------------|------------------------|--|-----------------------|--------------------------|-------------|-------------|-----|--------|--------|----|---------|
| MONARCHS | Р | MIN | FGM-A | 3PM-A | FTM-A | OFF | DEF | TOT | AST | PF | ST | TO | BS | PTS |
| owell | F | 32 | 4-9 | 2-3 | 0-0 | 1 | 4 | 5 | 2 | 1 | 1 | 0 | 1 | 10 |
| unson | F | 26 | 2-10 | 0-0 | 1-1 | 2 | 4 | 6 | 0 | 2 | 2 | 0 | 0 | 5 |
| iffith | C | 28 | 11-17 | 0-0 | 3-5 | 3 | 6 | 9 | 0 | 2 | 0 | 2 | 0 | 25 |
| ewton | G | 20 | 2-4 | 0-0 | 2-2 | 1 | 1 | 2 | 0 | 1 | 0 | 0 | 0 | 6 |
| nicheiro | G | 21 | 0-1 | 0-0 | 2-2 | 0 | 1 | 1 | 8 | 1 | 1 | 3 | 0 | 2 |
| aiga | | 8 | 1-3 | 0-0 | 0-0 | 2 | 0 | 2 | 0 | 0 | 1 | 0 | 0 | 2 |
| wson | | 24 | 3-9 | 1-4 | 2-2 | 0 | 0 | 0 | 1 | 0 | 1 | 0 | 0 | 9 |
| alker | | 24 | 4-10 | 0-0 | 0-0 | 0 | 1 | 1 | 3 | 2 | 1 | 2 | 0 | 8 |
| aynie | | 15 | 1-4 | 0-0 | 0-0 | 1 | 1 | 2 | 3 | 1 | 1 | 0 | 0 | 2 |
| ott- | | 2 | 0-0 | 0-0 | 0-0 | 0 | 1 | 1 | 0 | 0 | 0 | 0 | 0 | 0 |
| ichardson | | | | | | | | | | | | | | |
| Jescher | | DNP | 20.67 | | 10.12 | 10 | 10 | 20 | 17 | 10 | • | - | | |
| DTALS | | 200 | 28-67 | 3-7 | 10-12 | 10 | 19 | 29 | 17 | 10 | 8 | 1 | 1 | 69 |
| | | | | | | | REBOUNDS | | | | | | | |
| JN | P | MIN | FGM-A | 3PM-A | FTM-A | OFF | DEF | TOT | AST | PF | ST | TO | BS | PTS |
| Williams-Franklin | F | 31 | 4-6 | 0-0 | 0-0 | 3 | 7 | 10 | 2 | 2 | 1 | 3 | 1 | 8 |
| les | F | 33 | 7-17 | 4-7 | 5-5 | 0 | 2 | 2 | 4 | 2 | 1 | 3 | 0 | 23 |
| dek | (| 24 | 2-6 | 0-0 | 1-1 | 3 | 4 | 7 | 2 | 2 | 0 | 3 | 4 | 5 |
| luglas | G | 33 | 6-10 | 2-4 | 0-0 | 0 | 5 | 5 | 2 | 1 | 1 | 1 | 0 | 14 |
| halen | G | 25 | 3-9 | 0-3 | 1-2 | 0 | 0 | 0 | 2 | 1 | 1 | 0 | 0 | 1 |
| nes | | 18 | 1-2 | 0-0 | 0-0 | 1 | 2 | 3 | 2 | 3 | 2 | 1 | 2 | 2 |
| erevjanik | | 11 | 1-1 | 0-0 | 0-0 | 0 | 1 | 1 | 0 | 1 | 0 | 1 | 0 | 2 |
| yckoff | | 12 | 1-3 | 0-2 | 0-0 | 0 | 0 | 0 | 1 | 0 | 0 | 1 | 0 | 2 |
| illingham | | 7 | 0-2 | 0-0 | 2-2 | 0 | 1 | 1 | 0 | 0 | 0 | 1 | 0 | 2 |
| rey | | 6 | 0-0 | 0-0 | 0-0 | 0 | 0 | 0 | 0 | 0 | 0 | 1 | 0 | 0 |
| Immerton | | DNP | | | | | | | | | | | | |
| TALS | | 200 | 25-56 | 6-16 | 9-10 | 1 | 22 | 29 | 15 | 12 | 6 | 15 | 1 | 65 |
| acramento onnecticut | | 27 31 | 42 34 | 69 65 | Officials: Site: Moh Attendan | legan Sur | ier, Daryl Hu n Arena | Imphrey, I | Michael Pri | ice | | | | |
| AME 2 – SEPT | EMBER | 15, 2005 · | - CONNECT | ICUT SUN | VS. SACR | AMENTO | | | | | | | | |
| IONARCHS | Р | MIN | FGM-A | 3PM-A | FTM-A | OFF | REBOUNDS | TOT | AST | PF | ST | TO | BS | PTS |
| owell | Ē | 39 | 5-15 | 4-9 | 2-4 | 0 | 5 | 5 | 2 | 2 | 2 | 1 | 0 | 16 |
| runson | Ē | 16 | 0-3 | 0-0 | 0-0 | 0 | 3 | 3 | 1 | 4 | Ó | i | Ő | 0 |
| riffith | Ċ | 37 | 7-17 | 0-0 | 2-4 | 6 | 3 | 9 | 3 | 4 | 1 | ò | 1 | 16 |
| ewton | G | 23 | 4-8 | 0-2 | 1-2 | 1 | í | 2 | 3 | 4 | ò | 2 | ò | 9 |
| enicheiro | Ğ | 21 | 0-2 | 0-1 | 0-0 | 0 | ż | 2 | 2 | Ö | Ő | 4 | ŏ | Ő |
| awson | U | 29 | 4-7 | 1-2 | 2-2 | Ő | 4 | 4 | 2 | 1 | 2 | 0 | 1 | 11 |
| alker | | 34 | 6-10 | 0-0 | 2-2 | ŏ | 6 | 6 | 2 | 4 | Õ | 4 | ò | 14 |
| aynie | | 15 | 0-2 | 0-0 | 2-2 | 1 | 1 | 2 | 1 | 0 | 2 | 1 | Ő | 2 |
| aiga | | 5 | 0-0 | 0-0 | 0-0 | Ó | Ö | 0 0 | ò | 3 | 0 0 | i | Ő | 0 |
| ott- | | | | | | | | | | | | 1.1 | | |
| chardson | | 4 | 1-3 | 0-0 | 0-0 | 1 | 0 | 1 | 0 | 0 | 0 | 0 | 0 | 2 |
| uescher | | 2 | 0-0 | 0-0 | 0-0 | 0 | 1 | 1 | 0 | 0 | 0 | 0 | 0 | 0 |
| OTALS | | 225 | 27-67 | 5-14 | 11-16 | 9 | 26 | 35 | 16 | 22 | 1 | 14 | 2 | 70 |
| | | | | | | | REBOUNDS | | | | | | | |
| JN | Р | MIN | FGM-A | 3PM-A | FTM-A | OFF | DEF | TOT | AST | PF | ST | TO | BS | PTS |
| cWilliams- | F | 41 | 8-17 | 0-1 | 8-11 | 4 | 12 | 16 | 2 | 2 | 1 | 1 | 1 | 24 |
| anklin | F | | | | | 7 | | | | | 3 | | | 19 |
| ales | | 37 | 7-16 | 3-5 | 2-2 | 3 | 0 | 3 | 4 | 3 | | 2 | 2 | |
| ydek | C | 11 | 0-3 | 0-0 | 0-0 | 0 | 6 | 6 | 1 | 0 | 1 | 1 | 0 | 0 |
| ouglas | G | 41 | 7-15 | 1-5 | 1-4 | 1 | 2 | 3 | 3 | 3 | 3 | 1 | 1 | 16 z |
| erevjanik | G | 24 | 1-2 | 0-1 | 1-2 | 0 | 0 | 0 | 4 | 0 | 2 | 2 4 | 0 | 3 3 |
| nes | | 23 | 1-5 | 0-0 | 1-2 | 1 | 4 | 5 | 0 | 4 | 0 | | 0 | |
| irey | | 21 | 1-3 | 1-2 | 0-0 | 0 | 0 | 0 | 4 | 2 | 0 | 2 | 0 | 3 |
| lyckoff | | 27 | 3-5 | 3-4 | 0-0 | 0 | 2 | 2 | 1 | 0 | 0 | 1 | 0 | 9 |
| ummerton | | DNP | V | | | | | | | | | | | |
| /halen | | DND | | | | | | | | | | | | |
| 'illingham DTALS | | DNP 225 | 28-66 | 8-18 | 13-21 | 9 | 26 | 35 | 19 | 14 | 10 | 14 | 4 | 11 |
| | _ | | | | | | 20 | 33 | 17 | 14 | 10 | 14 | 4 | |
| core by HALF acramento onnecticut | 1 39 38 | 2 31 32 | 10T To 0 7 | tal 70 77 | Technical Officials: Site: Moh Attendan | Sue Blau legan Sur | | tingly, Bry | an Enterlir | ne | | | | |

Attendance: 8,444

McWilliams-7-11 0-0 F 35 2-Franklin Sales 6-16 2-6 3-4 2-7 Dydek 0-0 Douglas 31 1-5 Whalen 1-4 2-7 0-1 0-1 Jones 0-0 0-0 Derevjanik 12 0-0 0-3 0-0 0-2 Wyckoff 0-Carey 0 Summerton DNP DNP Willingham 3-15 10-200 21-52 TOTALS MONARCHS MIN FGM-A 3PM-A FTM 4-14 3-6 7-12 1-3 1-7 4-7 4-8 0-0 0-0 Powell 35 Rrunson 22 Griffith 30 0-0 0-1 2-2 Newton 16 Penicheiro - 31 Lawson 3-11 1-1 0-0 0-0 Walker 28 0-Haynie 0 0-3 0-0 Maiga 5 0-Scott-DNP Richardson DNP Buescher TOTALS 200 24-64 6-11 12-16 <mark>9 23 32</mark> 15 18 7 6 1 SCORE BY HALF 1 2 Total 55 Technicals: None Officials: June Courteau, Bob Trammell, Kurt Walker Connecticut 31 66 Site: ARCO Arena Sacramento 35 Attendance: 14.073 GAME 4 - SEPTEMBER 20, 2005 - CONNECTICUT SUN VS. SACRAMENTO

FGM-A 3PM-A FTM

SUN

| | | 0,2005 | | | 115. Shen | | | | | | | | | |
|------------------|---|--------|-------|-------|-----------|-----|----------|-----|-----|----|----|----|----|-----|
| | | | | | | | REBOUNDS | | | | | | | |
| SUN | Р | MIN | FGM-A | 3PM-A | FTM-A | OFF | DEF | TOT | AST | PF | ST | TO | BS | PTS |
| McWilliams- | F | 35 | 5-14 | 0-0 | 0-0 | 4 | 6 | 10 | 0 | 3 | 1 | 2 | 1 | 10 |
| Franklin | - | 74 | 7.14 | 1.0 | 7.4 | | | 2 | 2 | 2 | 1 | 7 | • | 10 |
| Sales | F | 34 | 3-14 | 1-6 | 3-4 | 1 | | 2 | 2 | 2 | I | 3 | 0 | 10 |
| Dydek | C | 9 | 0-3 | 0-0 | 0-0 | 0 | | 1 | 0 | 3 | 0 | 2 | I | 0 |
| Douglas | G | 33 | 4-10 | 2-5 | 5-6 | 3 | 4 | 1 | 4 | | 3 | 0 | 0 | 15 |
| Whalen | G | 26 | 1-6 | 0-0 | 1-2 | 2 | 4 | 6 | 5 | 1 | | 4 | 0 | 3 |
| lones | | 27 | 8-12 | 0-0 | 5-7 | 2 | 3 | 5 | 0 | 5 | 0 | 2 | 1 | 21 |
| Wyckoff | | 12 | 0-2 | 0-2 | 0-0 | 0 | 3 | 3 | 0 | 4 | 0 | 1 | 1 | 0 |
| Derevjanik | | 9 | 0-1 | 0-0 | 0-0 | 0 | 0 | 0 | 0 | 1 | 1 | 1 | 0 | 0 |
| Carey | | 12 | 0-1 | 0-1 | 0-0 | 0 | 1 | 1 | 3 | 1 | 1 | 0 | 0 | 0 |
| Willingham | | 2 | 0-0 | 0-0 | 0-0 | 0 | 0 | 0 | 0 | 0 | 0 | 0 | 0 | 0 |
| Summerton | | 1 | 0-0 | 0-0 | 0-0 | 0 | 0 | 0 | 0 | 0 | 0 | 0 | 0 | 0 |
| TOTALS | | 200 | 21-63 | 3-14 | 14-19 | 12 | 23 | 35 | 14 | 21 | 8 | 15 | 4 | 59 |
| | | | | | | | REBOUNDS | 5 | | | | | | |
| MONARCHS | Р | MIN | FGM-A | 3PM-A | FTM-A | OFF | DEF | TOT | AST | PF | ST | TO | BS | PTS |
| Powell | F | 30 | 5-10 | 3-5 | 0-0 | 0 | 1 | 1 | 0 | 2 | 0 | 2 | 0 | 13 |
| Brunson | F | 25 | 5-8 | 0-0 | 2-3 | 2 | 4 | 6 | 1 | 3 | 0 | 3 | 1 | 12 |
| Griffith | C | 28 | 3-11 | 0-0 | 8-10 | 3 | 7 | 10 | 0 | 3 | 2 | 2 | 0 | 14 |
| Vewton | G | 16 | 0-3 | 0-0 | 0-0 | 0 | 3 | 3 | 1 | 1 | 0 | 1 | 0 | 0 |
| Penicheiro | G | 25 | 2-8 | 0-0 | 1-2 | Ō | 6 | 6 | 3 | 1 | Ō | 1 | 1 | 5 |
| Walker | | 26 | 4-7 | 0-0 | 1-2 | 1 | Ō | 1 | 5 | 4 | 1 | 4 | Ó | 9 |
| awson | | 26 | 1-6 | 1-2 | 2-2 | Ó | 1 | 1 | 3 | 1 | 1 | 1 | Ō | 5 |
| laynie | | 13 | 0-3 | 0-0 | 0-0 | 1 | i | ż | Ő | i | ż | Ó | ŏ | Ő |
| Maiga | | 10 | 1-1 | 0-0 | 0-0 | ò | 2 | 2 | i | 0 | ī | 1 | Õ | 2 |
| Scott-Richardson | | 10 | 11 | 0-0 | 0-0 | ŏ | Õ | õ | ò | Ő | ò | Ö | Ő | 2 |
| Buescher | | DNP | | | ••• | v | v | v | v | v | · | | v | - |
| TOTALS | | 200 | 22-58 | 4-7 | 14-19 | 7 | 25 | 32 | 14 | 16 | 7 | 15 | 2 | 62 |

| | | | | | | | REBOUNDS | | | | | | | |
|-------------------|---|---------|-------|-------|------------|---------|--------------|-------------|-------------|----|--------|--------|--------|------|
| SUN | Р | MIN | FGM-A | 3PM-A | FTM-A | OFF | DEF | TOT | AST | PF | ST | TO | BS | PTS |
| McWilliams- | F | 35 | 5-14 | 0-0 | 0-0 | 4 | 6 | 10 | 0 | 3 | 1 | 2 | 1 | 10 |
| Franklin Sales | F | 34 | 3-14 | 1-6 | 3-4 | 1 | 1 | 2 | 2 | 2 | 1 | 7 | 0 | 10 |
| Dvdek | | | 0-3 | 0-0 | 5-4 0-0 | 1 | 1 | 2 | 2 | 3 | 1 | 3 2 | 0 | |
| | C | 9 33 | | | | 0 | | | 0 | 5 | 0 3 | | 1 | 0 |
| Douglas | G | | 4-10 | 2-5 | 5-6 | 3 | 4 | 1 | 4 | 1 | 5 | 0 | 0 | 15 |
| Whalen | G | 26 | 1-6 | 0-0 | 1-2 | 2 | 4 | 6 | 5 | ļ | I | 4 | 0 | 3 |
| Jones | | 27 | 8-12 | 0-0 | 5-7 | 2 | 3 | 5 | 0 | 5 | 0 | 2 | 1 | 21 |
| Wyckoff | | 12 | 0-2 | 0-2 | 0-0 | 0 | 3 | 3 | 0 | 4 | 0 | | I | 0 |
| Derevjanik | | 9 | 0-1 | 0-0 | 0-0 | 0 | 0 | 0 | 0 | | | I | 0 | 0 |
| Carey | | 12 | 0-1 | 0-1 | 0-0 | 0 | | 1 | 3 | | | 0 | 0 | 0 |
| Willingham | | 2 | 0-0 | 0-0 | 0-0 | 0 | 0 | 0 | 0 | 0 | 0 | 0 | 0 | 0 |
| Summerton | | 1 | 0-0 | 0-0 | 0-0 | 0 | 0 | 0 | 0 | 0 | 0 | 0 | 0 | 0 |
| TOTALS | | 200 | 21-63 | 3-14 | 14-19 | 12 | 23 | 35 | 14 | 21 | 8 | 15 | 4 | - 59 |
| | | | | | | | REBOUNDS | | | | | | | |
| MONARCHS | Р | MIN | FGM-A | 3PM-A | FTM-A | OFF | DEF | TOT | AST | PF | ST | TO | BS | PT |
| Powell | F | 30 | 5-10 | 3-5 | 0-0 | 0 | 1 | 1 | 0 | 2 | 0 | 2 | 0 | 13 |
| Brunson | F | 25 | 5-8 | 0-0 | 2-3 | 2 | 4 | 6 | 1 | 3 | 0 | 3 | 1 | 12 |
| Griffith | Ċ | 28 | 3-11 | 0-0 | 8-10 | 3 | i | 10 | Ó | 3 | 2 | 2 | 0 | 14 |
| Newton | G | 16 | 0-3 | 0-0 | 0-0 | Ő | 3 | 3 | 1 | 1 | Õ | ī | Ő | 0 |
| Penicheiro | G | 25 | 2-8 | 0-0 | 1-2 | ŏ | 6 | 6 | 3 | i | Ő | i | ĩ | Š |
| Walker | | 26 | 4-7 | 0-0 | 1-2 | 1 | ů | ĩ | 5 | 4 | 1 | Å | 0 0 | 9 |
| Lawson | | 26 | 1-6 | 1-2 | 2-2 | 0 | 1 | i | 3 | 1 | i | i | Ő | 5 |
| Haynie | | 13 | 0-3 | 0-0 | 0-0 | 1 | i | ż | Ő | i | 2 | ò | Ő | Ő |
| Maiga | | 10 | 1-1 | 0-0 | 0-0 | 0 | ż | 2 | 1 | 0 | ĩ | 1 | Ő | 2 |
| Scott-Richardson | | 1 | 1-1 | 0-0 | 0-0 | ő | Õ | Õ | 0 | Ő | ò | ò | 0 | 2 |
| Buescher | | DNP | | 00 | 00 | U | 0 | 0 | J | J | U | U | v | 2 |
| TOTALS | | 200 | 22-58 | 4-7 | 14-19 | 7 | 25 | 32 | 14 | 16 | 1 | 15 | 2 | 67 |
| IVIALJ | | 200 | 22-30 | 4-1 | 14-13 | - 1 | 25 | 31 | 14 | 10 | 1 | IJ | 4 | 0/ |
| SCORE BY HALF | | 1 | | lotal | Technical | | | | | | | | | |
| Connecticut | | | 28 | 59 | | | rice, Tina N | apier, Brya | an Enterlin | е | | | | |
| acramento | | 25 | 37 | 62 | Site: ARC |) Arena | | | | | | | | |



ConnecticutSun.com



GAME 3 – SEPTEMBER 18, 2005 – CONNECTICUT SUN VS, SACRAMENTO

| | | REBOUNDS | | | | | | | |
|--|---|-------------------------------------|---|--------------------------------------|--------------------------------------|--------------------------------------|--------------------------------------|--------------------------------------|---|
| A-P | OFF | DEF | TOT | AST | PF | ST | TO | BS | PTS |
| -4 | 3 | 10 | 13 | 2 | 3 | 0 | 2 | 3 | 16 |
| -6 | 0 | 4 | 4 | 2 | 2 | 2 | 2 | 1 | 17 |
| -0 | Ō | 6 | 6 | Ō | 4 | 1 | 2 | 2 | 6 |
| -1 | 1 | 2 | 3 | 0 | 5 | 0 | 2 | 0 | 6 |
| -0 | 0 | 0 | 0 | 2 | 1 | 1 | 5 | 1 | 2 |
| -6 | 1 | 0 | 1 | 0 | 2 | 0 | 1 | 0 | 7 |
| -2 | 0 | 1 | 1 | 1 | 0 | 1 | 1 | 0 | 1 |
| -0 | 0 | 1 | 1 | 0 | 1 | 0 | 0 | 1 | 0 |
| -0 | 0 | 1 | 1 | 0 | 2 | 0 | 0 | 0 | 0 |
| | | | | | | | | | |
| -19 | 5 | 25 | 30 | 1 | 20 | 5 | 15 | 8 | 55 |
| | | DEDAUUDO | | | | | | | |
| | | REBOUNDS |) | | | | | | |
| A-N | OFF | DEL | TOT | AST | PF | ST | TO | BS | PTS |
| A-N -0 | OFF 0 | DEF 1 | | 1 | PF 0 | ST 1 | TO 0 | BS 0 | 12 |
| -0 -0 | OFF 0 2 | DEF 1 3 | tot 1 5 | 1 3 | 0 5 | 1 0 | 0 0 | 0 0 | 12 6 |
| -0 -0 -8 | OFF 0 2 5 | DEF 1 3 6 | tot 1 5 11 | 1 3 2 | 0 5 2 | 1 0 2 | 0 0 3 | 0 0 1 | 12 6 19 |
| -0 -0 -8 -0 | OFF 0 2 5 0 | DEF 1 3 6 1 | TOT 1 5 11 1 | 1 3 2 0 | 0 5 2 4 | 1 0 2 1 | 0 0 | 0 0 1 0 | 12 6 19 2 |
| -0 -0 -8 -0 -2 | OFF 0 2 5 0 1 | DEF 1 3 6 1 5 | TOT 1 5 11 1 6 | 1 3 2 0 3 | 0 5 2 4 2 | 1 0 2 1 1 | 0 0 3 | 0 0 1 0 0 | 12 6 19 2 3 |
| -0 -0 -8 -0 -2 -6 | OFF 0 2 5 0 1 0 | DEF 1 3 6 1 5 4 | TOT 1 5 11 1 6 4 | 1 3 2 0 3 0 | 0 5 2 4 2 1 | 1 0 2 1 1 0 | 0 0 3 1 1 1 | 0 0 1 0 0 0 | 12 6 19 2 3 16 |
| -0 -0 -8 -0 -2 -6 -0 | OFF 0 2 5 0 1 0 1 | DEF 1 3 6 1 5 4 1 | TOT 1 5 11 1 6 4 2 | 1 3 2 0 3 0 4 | 0 5 2 4 2 1 2 | 1 0 2 1 1 0 1 | 0 0 3 1 1 1 0 | 0 0 1 0 0 0 0 | 12 6 19 2 3 16 6 |
| -0 -0 -8 -0 -2 -6 -0 -0 | 0FF 0 2 5 0 1 0 1 0 | DEF 1 3 6 1 5 4 1 2 | TOT 1 5 11 1 6 4 2 2 | 1 3 2 0 3 0 4 2 | 0 5 2 4 2 1 2 1 | 1 0 2 1 1 0 1 0 | 0 0 3 1 1 1 0 0 | 0 0 1 0 0 0 0 0 | 12 6 19 2 3 16 6 2 |
| -0 -0 -8 -0 -2 -6 -0 | OFF 0 2 5 0 1 0 1 | DEF 1 3 6 1 5 4 1 | TOT 1 5 11 1 6 4 2 | 1 3 2 0 3 0 4 | 0 5 2 4 2 1 2 | 1 0 2 1 1 0 1 | 0 0 3 1 1 1 0 | 0 0 1 0 0 0 | 12 6 19 2 3 16 6 |
| -0 -0 -8 -0 -2 -6 -0 -0 | 0FF 0 2 5 0 1 0 1 0 | DEF 1 3 6 1 5 4 1 2 | TOT 1 5 11 1 6 4 2 2 | 1 3 2 0 3 0 4 2 | 0 5 2 4 2 1 2 1 | 1 0 2 1 1 0 1 0 | 0 0 3 1 1 1 0 0 | 0 0 1 0 0 0 0 0 | 12 6 19 2 3 16 6 2 |
| -0 -0 -8 -0 -2 -6 -0 -0 | 0FF 0 2 5 0 1 0 1 0 | DEF 1 3 6 1 5 4 1 2 | TOT 1 5 11 1 6 4 2 2 | 1 3 2 0 3 0 4 2 | 0 5 2 4 2 1 2 1 | 1 0 2 1 1 0 1 0 | 0 0 3 1 1 1 0 0 | 0 0 1 0 0 0 0 0 | 12 6 19 2 3 16 6 2 |

Attendance: 15,002



66

2005 EASTERN CONFERENCE FINALS — CONNECTICUT SUN VS. INDIANA FEVER

| | | | | FI | ELD GO | ALS | 3 | -POIN | T FG | FRE | E THR | OWS | R | EBOUN | DS | | | | | | | | |
|-------------------------|---|----|-----|----|--------|-------|----|-------|-------|-----|-------|-------|------------|-------|-----|-----|----|----|-----|----|-----|-----|------|
| PLAYER | G | GS | MIN | FG | FGA | PCT | FG | FGA | PCT | FT | FTA | PCT | OFF | DEF | TOT | AST | PF | DQ | STL | TO | BLK | PTS | AVG |
| McWilliams- Franklin | 2 | 2 | 69 | 12 | 25 | 0.480 | 1 | 1 | 1.000 | 14 | 15 | 0.933 | 3 | 6 | 9 | 3 | 9 | 0 | 2 | 4 | 0 | 39 | 19.5 |
| Whalen | 2 | 2 | 73 | 5 | 17 | 0.294 | 1 | 6 | 0.167 | 15 | 20 | 0.750 | 3 | 8 | 11 | 6 | 4 | 0 | 1 | 7 | 0 | 26 | 13.0 |
| Sales | 2 | 2 | 61 | 7 | 18 | 0.389 | 4 | 6 | 0.667 | 4 | 4 | 1.000 | 1 | 4 | 5 | 3 | 6 | 0 | 4 | 3 | 3 | 22 | 11.0 |
| Douglas | 2 | 2 | 69 | 5 | 9 | 0.556 | 3 | 6 | 0.500 | 7 | 11 | 0.636 | 3 | 6 | 9 | 6 | 3 | 0 | 2 | 2 | 0 | 20 | 10.0 |
| Jones | 2 | 0 | 41 | 9 | 16 | 0.563 | 0 | 0 | 0 | 1 | 4 | 0.250 | 3 | 6 | 9 | 3 | 4 | 0 | 0 | 1 | 1 | 19 | 9.5 |
| Dydek | 2 | 2 | 43 | 7 | 11 | 0.636 | 0 | 0 | 0 | 4 | 4 | 1.000 | 3 | 9 | 12 | 1 | 2 | 0 | 1 | 4 | 3 | 18 | 9.0 |
| Wyckoff | 2 | 0 | 34 | 0 | 1 | 0 | 0 | 1 | 0 | 4 | 6 | 0.667 | 2 | 6 | 8 | 1 | 5 | 0 | 1 | 2 | 0 | 4 | 2.0 |
| Carev | 2 | 0 | 21 | 1 | 2 | 0.500 | 0 | 1 | 0 | 0 | 0 | 0 | 0 | 0 | 0 | 0 | 0 | 0 | 0 | 1 | 0 | 2 | 1.0 |
| Summerton | 1 | 0 | 1 | 0 | 0 | 0 | 0 | 0 | 0 | 0 | 0 | 0 | 0 | 0 | 0 | 0 | 0 | 0 | 0 | 0 | 0 | 0 | 0 |
| Willingham | 1 | 0 | 1 | 0 | 0 | 0 | 0 | 0 | 0 | 0 | 0 | 0 | 0 | 0 | 0 | 0 | 0 | 0 | 0 | 0 | 1 | 0 | 0 |
| Derevjanik | 2 | 0 | 12 | 0 | 1 | 0 | 0 | 0 | 0 | 0 | 0 | 0 | 1 | 1 | 2 | 6 | 1 | 0 | 1 | 0 | 0 | 0 | 0 |
| TEAM TOTALS | 2 | 1 | 425 | 46 | 100 | 0.460 | 9 | 21 | 0.429 | 49 | 64 | 0.766 | 19 | 46 | 65 | 29 | 34 | 0 | 12 | 25 | 8 | 150 | 75.0 |
| OPPONENTS | 2 | - | 425 | 49 | 133 | 0.368 | 10 | 22 | 0.455 | 27 | 34 | 0.794 | 29 | 31 | 60 | 23 | 53 | 0 | 20 | 21 | 2 | 135 | 67.5 |

GAME 1 - SEPTEMBER 8, 2005 - CONNECTICUT SUN VS. INDIANA

| | | | | | | | REBOUND | 5 | | | | | | |
|--|---|-----|-------------------------|------------------------|---|--------------------------|----------------------|------------|-------------|------|----|----|----|-----|
| SUN | Р | MIN | FGM-A | 3PM-A | FTM-A | OFF | DEF | TOT | AST | PF | ST | TO | BS | PTS |
| McWilliams- Franklin | F | 32 | 7-14 | 1-1 | 9-9 | 0 | 2 | 2 | 1 | 4 | 1 | 1 | 0 | 24 |
| Sales | F | 28 | 4-8 | 1-3 | 4-4 | 0 | 4 | 4 | 2 | 4 | 2 | 2 | 2 | 13 |
| Dvdek | C | 21 | 2-4 | 0-0 | 2-2 | 2 | 3 | 5 | 1 | 2 | 0 | 4 | 1 | 6 |
| Douglas | G | 31 | 3-4 | 1-2 | 2-3 | 2 | 2 | 4 | 3 | 2 | 0 | 0 | 0 | 9 |
| Whalen | G | 37 | 2-10 | 1-4 | 7-10 | 2 | 5 | 7 | 2 | 0 | 1 | 3 | 0 | 12 |
| Wyckoff | | 18 | 0-0 | 0-0 | 1-2 | 0 | 3 | 3 | 0 | 2 | 1 | 1 | 0 | 1 |
| Jones | | 16 | 3-4 | 0-0 | 0-2 | 3 | 2 | 5 | 2 | 3 | 0 | 0 | 1 | 6 |
| Carey | | 14 | 1-2 | 0-1 | 0-0 | 0 | 0 | 0 | 0 | 0 | 0 | 0 | 0 | 2 |
| Derevjanik | | 3 | 0-0 | 0-0 | 0-0 | 0 | 0 | 0 | 2 | 1 | 0 | 0 | 0 | 0 |
| Summerton | | DNP | | | | | | | | | | | | |
| Willingham | | DNP | | | | | | | | | | | | |
| TOTALS | | 200 | 22-46 | 4-11 | 25-32 | 9 | 21 | 30 | 13 | 18 | 5 | 11 | 4 | 73 |
| | | | | | | | REBOUND | | | | | | | |
| FEVER | Р | MIN | FGM-A | 3PM-A | FTM-A | OFF | DEF | TOT | AST | PF | ST | TO | BS | PTS |
| Streimikyte | F | 15 | 2-7 | 0-0 | 0-0 | 3 | 1 | 4 | 0 | 3 | 0 | 1 | 0 | 4 |
| Catchings | F | 26 | 2-11 | 1-2 | 5-8 | 4 | 4 | 8 | 2 | 2 | 2 | 3 | 0 | 10 |
| Williams | C | 31 | 3-8 | 0-0 | 3-4 | 3 | 2 | 5 | 2 | 5 | 1 | 0 | 0 | 9 |
| Miller | G | 38 | 5-7 | 4-4 | 0-0 | 0 | 0 | 0 | 1 | 4 | 1 | 2 | 0 | 14 |
| Bevilagua | G | 38 | 2-9 | 1-4 | 2-2 | 1 | 1 | 2 | 4 | 3 | 4 | 4 | 0 | 7 |
| Schumacher | | 20 | 6-11 | 0-0 | 0-0 | 3 | 0 | 3 | 0 | 2 | 1 | 0 | 1 | 12 |
| Jackson | | 28 | 3-5 | 0-0 | 6-6 | 0 | 4 | 4 | 2 | 5 | 0 | 0 | 0 | 12 |
| White | | 4 | 0-3 | 0-0 | 0-0 | 0 | 0 | 0 | 0 | 0 | 0 | 0 | 0 | 0 |
| Benningfield | | DNP | | | | | | | | | | | | |
| Brown | | DNP | | | | | | | | | | | | |
| Hoffman | | DNP | | | | | | | | | | | | |
| TOTALS | | 200 | 23-61 | 6-10 | 16-20 | 14 | 12 | 26 | 11 | 24 | 9 | 10 | 1 | 68 |
| SCORE BY HALF Connecticut Indiana | | | 2 To 28 28 | tal 73 68 | Technical Officials: Site: Cons Attendan | Daryl Hun seco Fieldi | nphrey, Jui nouse | ne Courtea | u, Tina Naj | pier | | | | |

| GAME1- | AUGUST 31. | 2005 - | CONNECTIO | 2V NIIZ TII | DF |
|--------|------------|--------|-----------|--------------------|----|
| | | | | | |

| Franklin F 37 6-12 2-5 Sales F 37 4-10 4-8 Whalen G 37 4-11 0-1 Jones 29 5-9 0-1 Wyckoff 7 0-0 0-0 Derevjanik 5 0-0 0-0 Carey DNP Willingham DNP SMOCK P MIN FGM-A 3PM-A F Cash F 29 2-8 0-0 6 Ford F 19 3-6 0-0 6 Stock P MIN FGM-A 3PM-A F Cash F 29 2-8 0-0 6 Stinson DNP 32 4-13 0-4 1 Nolan G 40 6-17 0-2 2 0-0 Braxton 15 3-9 0-0 1 2 0-0 1 2 Total Total GAME 2 SEP HALF 1 2 Total T | SUN | P | MIN | FGM-A | 3PM-A | FT |
|---|---|--|--|--|---|--|
| Franklin F 37 6-12 2-5 Sales F 37 6-12 2-5 Douglas G 36 4-10 4-8 Whalen G 37 4-11 0-1 Jones 29 5-9 0-1 Wyckoff 7 0-0 0-0 Derevjanik 5 0-0 0-0 0-0 Carey DNP Willingham DNP SUMMERTON DNP Willingham DNP 7 1-1 Stock F 29 2-8 0-0 6-0 F 19 3-6 0-0 F 12 0-4 Nolan G 40 6-17 0-2 P Powell 12 0-0 0-0 F F 33 29 0-0 P F 10 2 0-0 0 F F 20 2-6 1 7 1 S T 1 2 Total T 1 2 | | F | 38 | 7-12 | 0-0 | (|
| Dydek C II $0-3$ $0-0$ Douglas G 36 4-10 4-8 Whalen G 37 4-11 0-1 Jones 29 5-9 0-1 Wyckoff 7 0-0 0-0 Derevjanik 5 0-0 0-0 Summerton DNP Summerton DNP Willingham DNP 7 1-1 ShOCK P MIN FGM-A 3PM-A F Cash F 29 2-8 0-0 -0 Ford F 19 3-6 0-0 R Riley C 31 3-7 1-1 S Smith G 32 4-13 0-4 Nolan 6 0-0 R Braxton 15 3-9 0-0 0 Braxton 15 3-9 0-0 Stinson DNP Stinson DNP Stinson < | | | | | | 5 |
| Douglas G 36 4-10 4-8 Whalen G 37 4-11 0-1 Jones 29 5-9 0-1 Wyckoff 7 0-0 0-0 Derevjanik 5 0-0 0-0 Carey DNP DNP 0 Summerton DNP 0 0-0 Villingham DNP 0 0-0 Stock P MIN FGM-A 3PM-A F Stock P MIN FGM-A 3PM-A F Cash F 29 2-8 0-0 F Smith G 32 4-13 0-4 Nolan G Staton T5 3-9 0-0 F | | | | | | 1 |
| Whalen G 37 4-11 0-1 Jones 29 5-9 0-1 Jones 29 5-9 0-0 Derevjanik 5 0-0 0-0 Carey DNP DNP 0-0 0-0 Summerton DNP Villingham DNP 1 SHOCK P MIN FGM-A 3PM-A F Gash F 29 2-8 0-0 6 Ford F 19 3-6 0-0 7 Smith G 32 4-13 0-4 Nolan Gash F 29 2-8 0-0 7 Smith G 32 4-13 0-4 Nolan 6 0-1 0-0 Braxton 15 3-9 0-0 1 20 0 0 1 1 2 Total Te Striston DNP Total Total Total | | | | | | 1 |
| Wyckoff 7 0-0 0-0 0-0 Derevjanik 5 0-0 0-0 0-0 Carey DNP DNP 0-0 0-0 Willingham DNP 0-0 0-0 0-0 TOTALS 200 26-57 6-15 1 SHOCK P MIN FGM-A 3PM-A F Strinth G 32 4-13 0-4 Nolan 6 0-0 Rivy C 31 3-7 1-1 Smith G 32 4-13 0-4 Nolan 6 0-0 0-0 Braxton 15 3-9 0-0 0 DRP Stinson DNP Stinson DNP 5 0-0 1 2 0-0 D Stinson DNP 5 1 2 0 2 Stinson GAME 2 - SEPTEMBER 2, 2005 CONNECTICUT SUN VS. Stinson DNP Stinson 1 2 | Whalen | | | | | 5 |
| Derevjanik 5 0-0 0-0 Garey DNP NP NP Summerton DNP NP NP TOTALS 200 26-57 6-15 1 SHOCK P MIN FGM-A 3PM-A F Cash F 29 2-8 0-0 F Ford F 19 3-6 0-0 F Sitock P MIN FGM-A 3PM-A F Sitiston G 40 6-17 0-2 Powell 12 0-0 0-0 Braxton 15 3-9 0-0 P F P F D < | Jones | | 29 | 5-9 | 0-1 | 3 |
| Carey DNP Summerton DNP Willingham DNP TOTALS 200 26-57 6-15 1 SHOCK P MIN FGM-A 3PM-A F Cash F 29 2-8 0-0 F Ford F 19 3-6 0-0 F Smith G 32 4-13 0-4 Nolan G Molan G 40 6-17 0-2 Powell 12 0-0 0-0 Braxton 15 3-9 0-0 Faris 6 0-1 0-0 Lambert DNP Total Te Connecticut 43 30 73 Of Storson DNP Totals ZOO Z2-66 1-7 1 GAME 2 - SEPTEMBER 2, 2005 | | | | | | 0 |
| Summerton Willingham DNP DNP Sthock P MIN FGM-A 3PM-A F Sthock F 29 2-8 0-0 6 Cash F 29 2-8 0-0 7 Riley C 31 3-7 1-1 5 Smith G 32 4-13 0-4 Nolan G 40 6-17 0-2 Powell 12 0-0 0-0 15 3-9 0-0 16 Parsis 6 0-1 0-0 16 2-5 0-0 16 Cambert DNP Total Tetal Tetal Tetal Tetal Stinson DNP 200 23-66 1-7 1 2 Total Tetal GAME 2 - SEPTEMBER 2, 2005 CONNECTICUT SUN VS. Xat Xat Xat GAME 2 - SEPTEMBER 2, 2005 CONNECTICUT SUN VS. Xat Xat Xat SUOK P <t< td=""><td>Derevjanik</td><td></td><td></td><td>0-0</td><td>0-0</td><td>C</td></t<> | Derevjanik | | | 0-0 | 0-0 | C |
| Willingham DNP TOTALS 200 26-57 6-15 1 SHOCK P MIN FGM-A 3PM-A F Cash F 29 2-8 0-0 F 5 6 0-0 Ford F 19 3-6 0-0 F 3-7 1-1 Smith G 32 4-13 0-4 Nolan 6 40 6-17 0-2 Powell 12 0-0 0-0 Baraton 15 3-9 0-0 Pierson 16 2-5 0-0 F Farris 6 0-1 0-0 Lambert DNP Stinson DNP Total Te Connecticut 43 30 73 07 GAME 2 - SEPTEMBER 2, 2005 | | | | | | |
| TOTALS 200 26-57 6-15 1 SHOCK P MIN FGM-A 3PM-A F Cash F 29 2-8 0-0 Ford F 19 3-6 0-0 Riley C 31 3-7 1-1 Smith G 32 4-13 0-4 Nolan G 40 6-17 0-2 Powell 12 0-0 0-0 Braxton 15 3-9 0-0 Braxton 15 3-9 0-0 16 2-5 0-0 16 Lambert DNP Totals 6 0-1 0-0 16 Connecticut 43 30 73 0f 71 0 GAME 2 - SEPTEMBER 2, 2005 CONNECTICUT SUN VS. Stac Stac Stac Stac GAME 2 - SEPTEMBER 2, 2005 CONNECTICUT SUN VS. Stac Stac Stac Stac Stac Stac Stac | | | | | | |
| Cash F 29 2-8 0-0 Ford F 19 3-6 0-0 Riley C 31 3-7 1-1 Smith G 32 4-13 0-4 Nolan G 40 6-17 0-2 Powell 12 0-0 0-0 Braxton 15 3-9 0-0 Ferson 16 2-5 0-0 Farris 6 0-1 0-0 Lambert DNP 5 50 0-0 Stinson DNP 5 50 0-0 Detroit 33 29 62 Sti GAME 2 - SEPTEMBER 2, 2005 | TOTALS | | | 26-57 | 6-15 | 15 |
| Cash F 29 2-8 0-0 Ford F 19 3-6 0-0 Riley C 31 3-7 1-1 Smith G 32 4-13 0-4 Nolan G 40 6-17 0-2 Powell 12 0-0 0-0 Braxton 15 3-9 0-0 Ferson 16 2-5 0-0 Farris 6 0-1 0-0 Lambert DNP 5 50 0-0 Stinson DNP 5 50 0-0 Detroit 33 29 62 Sti GAME 2 - SEPTEMBER 2, 2005 | | | | | | |
| Ford F 19 3-6 0-0 Riley C 31 3-7 1-1 Smith G 32 4-13 0-4 Nolan G 40 6-17 0-2 Powell 12 0-0 0-0 Braxton 15 3-9 0-0 Braxton 16 2-5 0-0 Earris 6 0-1 0-0 Lambert DNP Total Te Stinson DNP Total Te Connecticut 43 30 73 Of Detroit 33 29 62 Si At GAME 2 - SEPTEMBER 2, 2005 CONNECTICUT SUN VS. Stock P MIN FGM-A 3PM-A F Gash F 22 2-5 0-1 At Gash F 22 2-5 0-1 At Gash F 22 2-5 0-1 F | SHOCK | | | | | FT |
| Riley C 31 3-7 1-1 Smith G 32 4-13 0-4 Nolan G 40 6-17 0-2 Powell 12 0-0 0-0 Braxton 15 3-9 0-0 Pierson 16 2-5 0-0 Lambert DNP 0-0 10 Stinson DNP 0-0 10 Store BY HALF 1 2 Total Te Connecticut 43 30 73 07 Detroit 33 29 62 Sin At GAME 2 - SEPTEMBER 2, 2005 CONNECTICUT SUN VS. SHOCK P MIN FGH-A 3PM-A F Cash F 22 2-5 0-1 F At Game 2 - SEPTEMBER 2, 2005 CONNECTICUT SUN VS. SHOCK P MIN FGH-A 3PM-A F Cash F 22 2-5 0-1 F F F F F F F F F F F </td <td></td> <td></td> <td></td> <td></td> <td></td> <td>-</td> | | | | | | - |
| Smith G 32 4-13 0-4 Nolan G 40 6-17 0-2 Powell 12 0-0 0-0 Braxton 15 3-9 0-0 Pierson 16 2-5 0-0 Farris 6 0-1 0-0 Lambert DNP DNP Total Stinson DNP 530 73 Of Score By HALF 1 2 Total Tetal Gonnecticut 43 30 73 Of Detroit 33 29 62 Si GAME 2 - SEPTEMBER 2, 2005 CONNECTICUT SUN VS. Store Barmis F 22 0-0 Riley C 23 4-10 2-2 Si At Gash F 22 2-5 0-1 F 2-0 0 Rat Riley C 23 4-10 2-2 St St St St St <td></td> <td></td> <td></td> <td></td> <td></td> <td></td> | | | | | | |
| Nolan G 40 6-17 0-2 Powell 12 0-0 0-0 Braxton 15 3-9 0-0 Person 16 2-5 0-0 Farris 6 0-1 0-0 Lambert DNP 0 0 Stinson DNP 0 0 Store BY HALF 1 2 Total Total Gonnecticut 43 30 73 O Detroit 33 29 62 Sti GAME 2 - SEPTEMBER 2, 2005 CONNECTICUT SUN VS. State At GAME 2 - SEPTEMBER 2, 2005 CONNECTICUT SUN VS. State F 20 2-5 0-1 Ford F 30 5-12 0-0 0-0 0-0 0-0 Riley C 23 4-10 2-2 Smith G 35 3-13 2-6 Nolan G 39 9-20 1-2 Powell 20 0- | | | | | | (|
| Powell 12 0-0 0-0 Braxton 15 3-9 0-0 Braxton 15 3-9 0-0 Pierson 16 2-5 0-0 Earris 6 0-1 0-0 Lambert DNP DNP Total Terminic Stinson DNP Totals 200 23-66 1-7 1 SCORE BY HALF 1 2 Total Terminic Term | | | | | | 1 |
| Braxton 15 3-9 0-0 Pierson 16 2-5 0-0 Farris 6 0-1 0-0 Lambert DNP DNP Stinson DNP 10 23-66 1-7 1 SCORE BY HALF 1 2 Total Te Connecticut 43 30 73 07 Detroit 33 29 62 Sti GAME 2 - SEPTEMBER 2, 2005 CONNECTICUT SUN VS. SHOCK P MIN FGM-A 3PM-A F Cash F 22 2-5 0-1 F At Game 2 - SEPTEMBER 2, 2005 CONNECTICUT SUN VS. Stinson Stinson Stinson Stinson F 22 2-5 0-1 Ford F 30 5-12 0-0 0-0 Reston 6 0-0 0-0 Demoticut 20 0-0 0-0 Demoticut 20 0-0 0-0 Demoticut DNP Stinson <td></td> <td>U</td> <td></td> <td></td> <td></td> <td>(</td> | | U | | | | (|
| Pierson 16 2-5 0-0 Farris 6 0-1 0-0 Lambert DNP DNP Stinson DNP TOTALS 200 23-66 1-7 1 SCORE BY HALF 1 2 Total Te Game 2 - SEPTEMBER 2, 2005 CONNECTICUT SUN VS. At GAME 2 - SEPTEMBER 2, 2005 CONNECTICUT SUN VS. SHOCK P MIN FGM-A 3PM-A F Cash F 22 2-5 0-1 connecticut 43 30 73 20 ShOCK P MIN FGM-A 3PM-A F Cash F 22 0-0 R | | | | | | |
| Farris 6 0-1 0-0 Lambert DNP DNP DNP Stinson DNP 200 23-66 1-7 1 SCORE BY HALF 1 2 Total Total </td <td>Pierson</td> <td></td> <td></td> <td></td> <td></td> <td>(</td> | Pierson | | | | | (|
| Stinson DNP TOTALS 200 23-66 1-7 1 SCORE BY HALF 1 2 Total Tetal Tetal SCORE BY HALF 1 2 Total Tetal | Farris | | | 0-1 | 0-0 | (|
| TOTALS 200 23-66 1-7 1 SCORE BY HALF 1 2 Total Teconnecticut 43 30 73 Of Detroit 33 29 62 Si At GAME 2 - SEPTEMBER 2, 2005 CONNECTICUT SUN VS. SHOCK P MIN FGM-A 3PM-A F Cash F 22 2-5 0-1 F C O F ShOCK P MIN FGM-A 3PM-A F C C St At F C O O O F C O F C O <td>Lambert</td> <td></td> <td></td> <td></td> <td></td> <td></td> | Lambert | | | | | |
| Score By HALF 1 2 Total Teconnecticut 43 30 73 01 Detroit 33 29 62 Sil GAME 2 - SEPTEMBER 2, 2005 — CONNECTICUT SUN VS. SHOCK P MIN FGM-A 3PM-A F Gash F 22 2-5 0-1 F F 73 01 Riley C 23 4-10 2-2 Snith G 35 3-13 2-6 Nolan G 39 9-20 1-2 Pierson 4 0-0 0-0 Dowell 20 0-0 0-0 Braxton 21 2-9 0-0 Gaston DNP Stinson DNP Stinson DNP Stinson DNP Stinson DNP Stinson DNP Stinson S 5-9 0-1 S See | Stinson | | | | | |
| Connecticut 43 33 30 29 73 62 Of Si Si Si Mat GAME 2 - SEPTEMBER 2, 2005 CONNECTICUT SUN VS. SHOCK P MIN FGM-A 3PM-A F Cash F 22 2-5 0-1 F Ford F 30 5-12 0-0 F Riley C 23 4-10 2-2 S Nolan G 35 3-13 2-6 Nolan G 39 9-20 1-2 Pierson 4 0-0 0-0 0-0 Partis 6 0-0 0-0 Bratton 21 2-9 0-0 0-0 Earnis 6 0-0 0-0 Brattis DNP Stinson DNP Stinson DNP Stales F 32 1-8 0-3 Stales F 32 1-8 0-3 3-9 0-0 2-5 Williams-Franklin F 35 5-9 0-1 < | | | | | | 1 |
| Detroit 33 29 62 Sit At GAME 2 - SEPTEMBER 2, 2005 CONNECTICUT SUN VS. SHOCK P MIN FGM-A 3PM-A F Cash F 22 2-5 0-1 F Smith G 35 3-13 2-6 Nolan G 39 9-20 1-2 Smith G 35 3-13 2-6 Nolan G 39 9-20 1-2 Pierson 4 0-0 0-0 Powell 20 0-0 0-0 Paxton 21 2-9 0-0 1-2 Pierson DNP Stinson DNP Stinson DNP 5-9 0-1 Stinson Stinson DNP States F 32 1-8 0-3 Stinson DNP States F 32 1-8 0-3 Stinson 2-4 Jones 1 1 1 Jones 16 | SCORE BY HALF Connecticut | | | | | Tec Off |
| GAME 2 - SEPTEMBER 2, 2005 - CONNECTICUT SUN VS. SHOCK P MIN FGM-A 3PM-A F Cash F 22 2-5 0-1 F Ford F 30 5-12 0-0 Riley C 23 4-10 2-2 Smith G 35 3-13 2-6 Nolan G 39 9-20 1-2 Pierson 4 0-0 0-0 Particitation Staton 21 2-9 0-0 Particitation Particitation Farris 6 0-0 0-0 Particitation | Detroit | | | | | Site |
| SHOCK P MIN FGM-A 3PM-A F Cash F 22 2-5 0-1 Ford F 30 5-12 0-0 Riley C 23 4-10 2-2 Smith G 35 3-13 2-6 Nolan G 39 9-20 1-2 Pierson 4 0-0 0-0 Powell 20 0-0 0-0 0-0 Braxton 21 2-9 0-0 Braxton 21 2-9 0-0 Lambert DNP Stinson DNP Stinson DNP 5 5 9 0-1 Sales F 32 1-8 0-3 Stinson DNP Totals 200 25-69 5-11 1 Suber F 32 1-8 0-3 2-5 Whalen 6 35 5-9 0-1 Sales F 32 1-8 0-3 <th>GAME 2 – SEPTEI</th> <th>MRFR</th> <th>7 2005</th> <th>CONNECTI</th> <th></th> <th></th> | GAME 2 – SEPTEI | MRFR | 7 2005 | CONNECTI | | |
| Cash F 22 2-5 0-1 Ford F 30 5-12 0-0 Riley C 23 4-10 2-2 Smith G 35 3-13 2-6 Nolan G 39 9-20 1-2 Pierson 4 0-0 0-0 Powell 20 0-0 0-0 Earton 21 2-9 0-0 Farris 6 0-0 0-0 Earton 20 25-69 5-11 1 Stinson DNP TotALS 200 25-69 5-11 1 Sult P MIN FGM-A 3PM-A F Stales F 32 1-8 0-3 20 Stales F 32 1-8 0-3 20 Douglas G 35 3-6 2-5 Whalen 6 35 3-6 2-5 Winalen G 35 | | | | | | V\ I |
| Ford F 30 5-12 0-0 Riley C 23 4-10 2-2 Smith G 35 3-13 2-6 Nolan G 39 9-20 1-2 Pierson 4 0-0 0-0 Powell 20 0-0 0-0 0-0 Powell 20 0-0 0-0 Braxton Z1 2-9 0-0 1-0 Powell 20 0-0 0-0 Lambert DNP Totals 6 0-0 0-0 Lambert DNP Stinson DNP Totals 200 25-69 5-11 1 SUN P MIN FGM-A 3PM-A F SUN P MIN FGM-A 3PM-A F SUN P MIN FGM-A 3PM-A F Subgits G 35 5-9 0-1 1 Jones G 36 | | | | | | |
| Riley C 23 4-10 2-2 Smith G 35 3-13 2-6 Nolan G 39 9-20 1-2 Pierson 4 0-0 0-0 Powell 20 0-0 0-0 Braxton 21 2-9 0-0 Farris 6 0-0 0-0 Lambert DNP Totals 200 25-69 5-11 1 SUN P MIN FGM-A 3PM-A F McWilliams-Franklin F 35 5-9 0-1 5 Suns DNP Totals 200 25-69 5-11 1 Sunson DNP Totals G 35 3-6 2-5 Whalen G 36 5-10 2-4 Jones 16 3-9 0-0 Derevjanik 9 0-0 0-0 Wickoff 8 1-1 1-1 Carey | SHOCK | Р | MIN | FGM-A | 3PM-A | FT |
| Smith G 35 3-13 2-6 Nolan G 39 9-20 1-2 Pierson 4 0-0 0-0 Powell 20 0-0 0-0 Braxton 21 2-9 0-0 Farris 6 0-0 0-0 Lambert DNP Stinson DNP TOTALS 200 25-69 5-11 1 Sun P MIN FGM-A 3PM-A F McWilliams-Franklin F 35 5-9 0-1 5 Sales F 32 1-8 0-3 5 Dydek C 29 2-8 1-1 1 Douglas G 35 3-6 2-5 5 Whaten G 35 3-9 0-0 0-0 Derevainik 9 0-0 0-0 0-0 0-0 0-0 0-0 0-0 0-0 0-0 0-0 <td>SHOCK Cash</td> <td>P F</td> <td>MIN 22</td> <td>FGM-A 2-5</td> <td>3PM-A 0-1</td> <td>FT 3</td> | SHOCK Cash | P F | MIN 22 | FGM-A 2-5 | 3PM-A 0-1 | FT 3 |
| Pierson 4 0-0 0-0 Powell 20 0-0 0-0 Braxton 21 2-9 0-0 Farris 6 0-0 0-0 Lambert DNP Stinson DNP TOTALS 200 25-69 5-11 1 SUN P MIN FGM-A 3PM-A F MCWilliams-Franklin F 35 5-9 0-1 Sales F 32 1-8 0-3 Dydek C 29 2-8 1-1 Douglas G 35 3-6 2-5 Whalen G 36 5-10 2-4 Jones 16 3-9 0-0 Derevjanik 9 0-0 0-0 Wyckoff 8 1-1 1-1 Garey DNP Summerton DNP Willingham DNP Summerton SCORE BY HALF 1 2 Total Te Detroit 31 36 67 Of SI 36 67 Of SI 36 67 Of SI 36 67 SI | SHOCK Cash Ford | P F F | min 22 30 | FGM-A 2-5 5-12 | 3PM-A 0-1 0-0 | FT 3 3 |
| Powell 20 0-0 0-0 Braxton 21 2-9 0-0 Farris 6 0-0 0-0 Farris 6 0-0 0-0 Lambert DNP DNP 0-0 Stinson DNP 0-0 0-0 TOTALS 200 25-69 5-11 1 Williams-Franklin F 35 5-9 0-1 5 Sales F 32 1-8 0-3 0-3 Dydek C 29 2-8 1-1 0-3 Douglas G 35 3-6 2-5 5 Whalen G 36 5-10 2-4 Jones 16 3-9 0-0 Derevjanik 9 0-0 0-0 Wryckoff 8 1-1 1-1 Garey DNP V DNP V V 20 20-51 6-15 Z SCORE BY HALF <t< td=""><td>SHOCK Cash Ford Riley</td><td>P F F C</td><td>MIN 22 30 23</td><td>FGM-A 2-5 5-12 4-10</td><td>3PM-A 0-1 0-0 2-2</td><td>FT 3</td></t<> | SHOCK Cash Ford Riley | P F F C | MIN 22 30 23 | FGM-A 2-5 5-12 4-10 | 3PM-A 0-1 0-0 2-2 | FT 3 |
| Braxton 21 2-9 0-0 Farris 6 0-0 0-0 Lambert DNP DNP TOTALS 200 25-69 5-11 1 SUN P MIN FGM-A 3PM-A F McWilliams-Franklin F 35 5-9 0-1 5 Sales F 32 1-8 0-3 0-0 Dydek C 29 2-8 1-1 0uglas G 35 3-6 2-5 Whalen G 35 3-6 2-5 Whalen G 36 5-10 2-4 Jones 16 3-9 0-0 0- | SHOCK Cash Ford Riley Smith | P F F C G | MIN 22 30 23 35 | FGM-A 2-5 5-12 4-10 3-13 | 3PM-A 0-1 0-0 2-2 2-6 | FT 3 3 0 |
| Farris 6 0-0 0-0 Lambert DNP DNP DNP Stinson DNP 200 25-69 5-11 1 SUN P MIN FGM-A 3PM-A F MdWilliams-Franklin F 35 5-9 0-1 Sales F 32 1-8 0-3 Dydek C 29 2-8 1-1 Douglas G 35 3-6 2-5 Whalen G 36 5-10 2-4 Jones 16 3-9 0-0 0-0 Derevjanik 9 0-0 0-0 0-0 Wyckoff 8 1-1 1-1 1 Carev DNP VDNP VUP VUP Summerton DNP VDNP VUP 200 20-51 6-15 2 SCORE BY HALF 1 2 Total Te 26-7 SI Detrotit <td>SHOCK Cash Ford Riley Smith Nolan Pierson</td> <td>P F F C G</td> <td>MIN 22 30 23 35 39 4</td> <td>FGM-A 2-5 5-12 4-10 3-13 9-20 0-0</td> <td>3PM-A 0-1 0-0 2-2 2-6 1-2 0-0</td> <td>FT 33 00 4</td> | SHOCK Cash Ford Riley Smith Nolan Pierson | P F F C G | MIN 22 30 23 35 39 4 | FGM-A 2-5 5-12 4-10 3-13 9-20 0-0 | 3PM-A 0-1 0-0 2-2 2-6 1-2 0-0 | FT 33 00 4 |
| Lambert DNP Stinson DNP TOTALS 200 25-69 5-11 1 SUN P MIN FGM-A 3PM-A F MGWIIians-Franklin F 35 5-9 0-1 Sales F 32 1-8 0-3 Oydek C 29 2-8 1-1 Douglas G 35 3-6 2-5 Whalen G 36 5-10 2-4 Jones 16 3-9 0-0 Derevjanik 9 0-0 0-0 Wyckoff 8 1-1 1-1 Garey DNP Summerton DNP Willingham DNP Summerton SCORE BY HALF 1 2 Total Te Detroit 31 36 67 07 | SHOCK Cash Ford Riley Smith Nolan Pierson Powell | P F F C G | MIN 22 30 23 35 39 4 20 | FGM-A 2-5 5-12 4-10 3-13 9-20 0-0 0-0 0-0 | 3PM-A 0-1 0-0 2-2 2-6 1-2 0-0 0-0 | FT 33 00 4 00 4 |
| Stinson DNP TOTALS 200 25-69 5-11 1 SUN P MIN FGM-A 3PM-A F SUN F 35 5-9 0-1 5 Sales F 32 1-8 0-3 Dydek C 29 2-8 1-1 Douglas G 35 5-6 2-5 Whalen G 36 5-10 2-4 Jones 16 3-9 0-0 0-0 Derevjanik 9 0-0 0-0 0-0 Wrichoff 8 1-1 1-1 1 Carey DNP Villimgham DNP Villimgham DNP SCORE BY HALF 1 2 Total Te Te Detroit 31 36 67 07 SI | SHOCK Cash Ford Riley Smith Nolan Pierson Powell Braxton | P F F C G | MIN 22 30 23 35 39 4 20 21 | FGM-A 2-5 5-12 4-10 3-13 9-20 0-0 0-0 0-0 2-9 | 3PM-A 0-1 0-0 2-2 2-6 1-2 0-0 0-0 0-0 | FT 33 00 4 00 2 |
| TOTALS 200 25-69 5-11 1 SUN P MIN FGM-A 3PM-A F SUN F 35 5-9 0-1 5 Sales F 32 1-8 0-3 Dydek C 29 2-8 1-1 Douglas G 35 3-6 2-5 Whalen G 36 5-10 2-4 Jones 16 3-9 0-0 0-0 Derevjanik 9 0-0 0-0 Wyckoff 8 1-1 1-1 Carey DNP Summerton DNP Willingham DNP Supper totals 200 20-51 6-15 2 SCORE BY HALF 1 2 Total Te Detroit 31 36 67 07 Detroit 31 36 67 SI SI 55 SI | SHOCK Cash Ford Riley Smith Nolan Pierson Powell Braxton Farris | P F F C G | MIN 22 30 23 35 39 4 20 21 6 | FGM-A 2-5 5-12 4-10 3-13 9-20 0-0 0-0 0-0 2-9 | 3PM-A 0-1 0-0 2-2 2-6 1-2 0-0 0-0 0-0 | FT 33 00 4 00 4 |
| SUN P MIN FGM-A 3PM-A F McWilliams-Franklin F 35 5-9 0-1 Sales F 32 1-8 0-3 Dydek C 29 2-8 1-1 Douglas G 35 3-6 2-5 Whalen G 36 5-10 2-4 Jones 16 3-9 0-0 Decode Derevjanik 9 0-0 0-0 Decovjanik 9 0-0 0-0 Wyckoff 8 1-1 1-1 Carev DNP Summerton DNP Summerton DNP Summerton DNP Super state 20 20-51 6-15 2 SCORE BY HALF 2 Total Te Detroit 31 36 67 Of DF Sun 51 S1 36 67 S1 S1 S6 57 S1 S1 S1 36 57 S1 S1 | SHOCK Cash Ford Riley Smith Nolan Pierson Powell Braxton Farris Lambert | P F F C G | MIN 22 30 23 35 39 4 20 21 6 DNP | FGM-A 2-5 5-12 4-10 3-13 9-20 0-0 0-0 0-0 2-9 | 3PM-A 0-1 0-0 2-2 2-6 1-2 0-0 0-0 0-0 | FT 33 00 4 00 2 |
| McWilliams-Franklin F 35 5-9 0-1 Sales F 32 1-8 0-3 Dydek C 29 2-8 1-1 Douglas G 35 3-6 2-5 Whalen G 36 5-10 2-4 Jones 16 3-9 0-0 Decevipanik 9 0-0 0-0 Derevjanik 9 0-0 0-0 Wyckoff 8 1-1 1-1 carey DNP Summerton DNP Willingham DNP Stopper total 6-15 2 SCORE BY HALF 1 2 Total Te Detroit 31 36 67 Of Detroit 31 36 67 SI SI SI 75 SI | SHOCK Cash Ford Riley Smith Nolan Pierson Powell Braxton Farris Lambert Stinson TOTALS | P F F C G | MIN 22 30 23 35 39 4 20 21 6 DNP DNP | FGM-A 2-5 5-12 4-10 3-13 9-20 0-0 0-0 2-9 0-0 | 3PM-A 0-1 0-0 2-2 2-6 1-2 0-0 0-0 0-0 0-0 0-0 | FT 33 00 4 00 2 |
| Sales F 32 1-8 0-3 Dydek C 29 2-8 1-1 Douglas G 35 3-6 2-5 Winalen G 35 3-6 2-4 Jones 16 3-9 0-0 0-0 Derevjanik 9 0-0 0-0 0-0 Wyckoff 8 1-1 1-1 carey DNP Summerton DNP DNP TOTALS 200 20-51 6-15 2 SCORE BY HALF 1 2 Total Te Te Detroit 31 36 67 07 Si | SHOCK Cash Ford Riley Smith Nolan Pierson Powell Braxton Farris Lambert Stinson | P F F C G | MIN 22 30 23 35 39 4 20 21 6 DNP DNP | FGM-A 2-5 5-12 4-10 3-13 9-20 0-0 0-0 2-9 0-0 | 3PM-A 0-1 0-0 2-2 2-6 1-2 0-0 0-0 0-0 0-0 0-0 | FT 3 3 0 0 0 0 0 0 0 0 0 0 0 0 |
| Dydek C 29 2-8 1-1 Douglas G 35 3-6 2-5 Whalen G 36 5-10 2-4 Jones 16 3-9 0-0 Develamik Derevjanik 9 0-0 0-0 Wyckoff 8 1-1 1-1 Carey DNP Willingham DNP TOTALS 200 20-51 6-15 2 SCORE BY HALF 1 2 Total Te Te Detroit 31 36 67 Of | SHOCK Cash Ford Riley Smith Nolan Pierson Powell Braxton Farris Lambert Stinson TOTALS SUN | P F C G G | MIN 22 30 23 35 39 4 20 21 6 DNP DNP 200 MIN | FGM-A 2-5 5-12 4-10 3-13 9-20 0-0 0-0 2-9 0-0 2-9 0-0 25-69 FGM-A | 3PM-A 0-1 0-0 2-2 2-6 1-2 0-0 0-0 0-0 0-0 0-0 5-11 3PM-A | FT 3 3 0 0 0 0 0 0 0 0 0 0 0 12 12 |
| Douglas G 35 3-6 2-5 Whalen G 36 5-10 2-4 Jones 16 3-9 0-0 Derevjanik 9 0-0 0-0 Wyckoff 8 1-1 1-1 Carey DNP Villingham DNP Stommerton DNP 500 20-51 6-15 2 SCORE BY HALF 1 2 Total Te Detroit 31 36 67 07 Strometicut 42 33 75 SI | SHOCK Cash Ford Riley Smith Nolan Pierson Powell Braxton Farris Lambert Stinson TOTALS SUN McWilliams-Franklin | P F C G G | MIN 22 30 23 35 39 4 20 21 6 DNP DNP 200 MIN 35 | FGM-A 2-5 5-12 4-10 3-13 9-20 0-0 0-0 2-9 0-0 25-69 FGM-A 5-9 | 3PM-A 0-1 0-0 2-2 2-6 1-2 0-0 0-0 0-0 0-0 0-0 5-11 3PM-A 0-1 | FT 3 3 3 3 0 0 0 0 0 0 0 0 0 0 0 0 0 0 0 |
| Whalen G 36 5-10 2-4 Jones 16 3-9 0-0 Derevjanik 9 0-0 0-0 Wyckoff 8 1-1 1-1 Garey DNP Nummerton DNP Willingham DNP 500 20-51 6-15 2 SCORE BY HALF 1 2 Total Te Detroit 31 36 67 07 Stonnecticut 42 33 75 SI | SHOCK Cash Ford Riley Smith Nolan Pierson Powell Braxton Farris Lambert Stinson TOTALS SUN McWilliams-Franklin Sales | P F C G G G F F | MIN 22 30 23 35 39 4 20 21 6 0 DNP 200 MIN 35 32 | FGM-A 2-5 5-12 4-10 3-13 9-20 0-0 0-0 2-9 0-0 2-9 0-0 25-69 FGM-A 5-9 1-8 | 3PM-A 0-1 0-0 2-2 2-6 1-2 0-0 0-0 0-0 0-0 0-0 0-0 5-11 3PM-A 0-1 0-3 | FT 3 3 3 0 0 0 0 0 0 12 FT 6 6 5 5 7 12 12 12 12 12 12 12 12 12 12 |
| Jones 16 3-9 0-0 Derevjanik 9 0-0 0-0 Wyckoff 8 1-1 1-1 Garey DNP 1000 1000 Willingham DNP 1000 200 20-51 6-15 2 Score By HALF 1 2 Total Te Detroit 31 36 67 07 Strometicut 42 33 75 Sil | SHOCK Cash Ford Riley Smith Nolan Pierson Powell Braxton Farris Lambert Stinson TOTALS SUN McWilliams-Franklin Sales Dydek | P F C G G G F F C | MIN 22 30 23 35 39 4 20 21 6 DNP 200 20 20 0 MIN 35 22 29 | FGM-A 2-5 5-12 4-10 3-13 9-20 0-0 0-0 2-9 0-0 2-9 0-0 25-69 FGM-A 5-9 1-8 2-8 | 3PM-A 0-1 0-0 2-2 2-6 1-2 0-0 0-0 0-0 0-0 0-0 0-0 5-11 3PM-A 0-1 0-3 1-1 | FT 3 3 3 0 0 0 0 0 0 0 12 FT 6 6 1 1 1 1 1 1 1 1 1 1 1 1 1 |
| Derevjanik 9 0-0 0-0 Wyckoff 8 1-1 1-1 Carey DNP NP Nillingham DNP Willingham DNP 200 20-51 6-15 2 SCORE BY HALF 1 2 Total Te Detroit 31 36 67 OF Detroit 31 36 67 OF SI Si 57 SI | SHOCK Cash Ford Riley Smith Nolan Pierson Powell Braxton Farris Lambert Stinson TOTALS SUN McWilliams-Franklin Sales Dydek Duoglas | P F F C G G F F C G | MIN 22 30 23 35 39 4 20 21 6 DNP DNP 200 MIN 35 32 29 9 35 | FGM-A 2-5 5-12 4-10 3-13 9-20 0-0 2-9 0-0 2-9 0-0 25-69 FGM-A 5-9 1-8 2-8 3-6 | 3PM-A 0-1 0-0 2-2 2-6 1-2 0-0 0-0 0-0 0-0 0-0 5-11 3PM-A 0-1 0-3 1-1 2-5 | FT 3 3 3 0 0 0 0 0 0 0 12 FT 6 1 2 2 12 12 12 12 12 12 12 1 |
| Wyckoff 8 1-1 1-1 Carey DNP Summerton DNP Willingham DNP 200 20-51 6-15 2 SCORE BY HALF 1 2 Total Te Detroit 31 36 67 Of Connecticut 42 33 75 SII | SHOCK Cash Ford Riley Smith Nolan Pierson Powell Braxton Farris Lambert Stinson TOTALS SUN McWilliams-Franklin Sales Dydek Douglas Whalen | P F F C G G F F C G | MIN 22 30 23 35 39 4 20 21 6 DNP 200 20 20 20 0 0 NP 200 0 NP 200 20 35 32 29 5 35 36 | FGM-A 2-5 5-12 4-10 3-13 9-20 0-0 2-9 0-0 2-9 0-0 25-69 FGM-A 5-9 1-8 2-8 3-6 5-10 | 3PM-A 0-1 0-0 2-2 2-6 1-2 0-0 0-0 0-0 0-0 0-0 5-11 3PM-A 0-1 0-3 1-1 2-5 2-4 | FT 3 3 0 0 0 0 0 0 0 12 FT 6 6 1 2 1 1 1 1 1 1 1 1 1 1 1 1 1 |
| Carey DNP Summerton DNP Willingham DNP TOTALS 200 20-51 6-15 2 SCORE BY HALF 1 2 Total Te Detroit 31 36 67 Of Connecticut 42 33 75 SI | SHOCK Cash Ford Riley Smith Nolan Pierson Powell Braxton Farris Lambert Stinson TOTALS SUN McWilliams-Franklin Sales Dydek Douglas Whalen Jones | P F F C G G F F C G | MIN 22 30 23 35 39 4 20 21 6 DNP 200 21 6 DNP 200 20 20 20 35 32 29 35 36 6 16 | FGM-A 2-5 5-12 4-10 3-13 9-20 0-0 0-0 2-9 0-0 2-9 0-0 25-69 FGM-A 5-9 1-8 2-8 3-6 5-10 3-9 | 3PM-A 0-1 0-0 2-2 2-6 1-2 0-0 0-0 0-0 0-0 0-0 0-0 5-11 3PM-A 0-1 0-3 1-1 2-5 2-4 0-0 | FT 3 3 0 0 0 0 0 0 0 0 0 0 0 0 0 |
| Summerton DNP Willingham DNP TOTALS 200 20-51 6-15 2 Score By HALF 1 2 Total Te Detroit 31 36 67 Of Connecticut 42 33 75 Si | SHOCK Cash Ford Riley Smith Nolan Pierson Powell Braxton Farris Lambert Stinson TOTALS SUN McWilliams-Franklin Sales Dydek Douglas Whalen Jones Derevjanik | P F F C G G F F C G | MIN 22 30 23 35 39 4 20 21 6 DNP DNP 200 MIN 35 32 29 35 36 6 9 | FGM-A 2-5 5-12 4-10 0-0 0-0 2-9 0-0 2-9 0-0 25-69 FGM-A 5-9 1-8 2-8 3-6 5-10 3-9 0-0 | 3PM-A 0-1 0-0 2-2 2-6 1-2 0-0 0-0 0-0 0-0 0-0 5-11 3PM-A 0-1 0-3 1-1 2-5 2-4 0-0 0-0 | FT 3 3 0 0 0 0 0 0 0 0 0 0 0 0 0 |
| ZOO 20-51 6-15 2 SCORE BY HALF 1 2 Total Te Detroit 31 36 67 Of Connecticut 42 33 75 SI | SHOCK Cash Ford Riley Smith Nolan Pierson Powell Braxton Farris Lambert Stinson TOTALS SUN McWilliams-Franklin Sales Dydek Douglas Whalen Jones Derevjanik Wyckoff | P F F C G G F F C G | MIN 22 30 23 35 39 4 20 21 6 DNP 200 21 0 DNP 200 200 21 35 32 29 35 36 16 9 8 | FGM-A 2-5 5-12 4-10 0-0 0-0 2-9 0-0 2-9 0-0 25-69 FGM-A 5-9 1-8 2-8 3-6 5-10 3-9 0-0 | 3PM-A 0-1 0-0 2-2 2-6 1-2 0-0 0-0 0-0 0-0 0-0 5-11 3PM-A 0-1 0-3 1-1 2-5 2-4 0-0 0-0 | FT 3 3 0 0 0 0 0 0 0 0 0 0 0 0 0 |
| SCORE BY HALF 1 2 Total Te Detroit 31 36 67 Of Connecticut 42 33 75 SI | SHOCK Cash Ford Riley Smith Nolan Pierson Powell Braxton Farris Lambert Stinson TOTALS SUN McWilliams-Franklin Sales Dydek Douglas Whalen Jones Derevjanik Wyckoff Carey Summerton | P F F C G G F F C G | MIN 22 30 23 35 39 4 20 21 6 DNP DNP 200 MIN 35 32 29 35 36 16 9 8 8 DNP 9 8 8 DNP 200 | FGM-A 2-5 5-12 4-10 0-0 0-0 2-9 0-0 2-9 0-0 25-69 FGM-A 5-9 1-8 2-8 3-6 5-10 3-9 0-0 | 3PM-A 0-1 0-0 2-2 2-6 1-2 0-0 0-0 0-0 0-0 0-0 5-11 3PM-A 0-1 0-3 1-1 2-5 2-4 0-0 0-0 | FT 3 3 0 0 0 0 0 0 0 0 0 0 0 0 0 |
| Detroit 31 36 67 Of Connecticut 42 33 75 Si | SHOCK Cash Ford Riley Smith Nolan Pierson Powell Braxton Farris Lambert Stinson TOTALS SUN MtWilliams-Franklin Sales Dydek Douglas Whalen Jones Derevjanik Wyckoff Carey Summerton Willingham | P F F C G G F F C G | MIN 22 30 23 35 39 4 20 21 6 DNP DNP 200 MIN 35 32 29 35 36 16 9 8 8 DNP 9 8 8 DNP 9 0 16 9 9 8 16 9 9 16 16 9 9 16 16 16 16 16 16 16 16 16 16 16 16 16 | FGM-A 2-5 5-12 4-10 0-0 0-0 2-9 0-0 2-9 0-0 25-69 FGM-A 5-9 1-8 2-8 3-6 5-10 3-9 0-0 1-1 | 3PM-A 0-1 0-0 2-2 2-6 1-2 0-0 0-0 0-0 0-0 0-0 5-11 3PM-A 0-3 1-1 2-5 2-4 0-0 0-0 1-1 | FT 3 3 0 0 0 2 0 0 12 12 12 12 12 12 12 12 12 12 |
| Connecticut 42 33 75 Si | SHOCK Cash Ford Riley Smith Nolan Pierson Powell Braxton Farris Lambert Stinson TOTALS SUN McWilliams-Franklin Sales Dydek Douglas Whalen Jones Derevjanik Wyckoff Carey Summerton Willingham TOTALS | P F F C G G F F C G | MIN 22 30 23 35 39 4 20 21 6 DNP DNP 200 200 21 6 0 NP 200 200 200 200 200 200 200 200 200 20 | FGM-A 2-5 5-12 4-10 3-13 9-20 0-0 2-9 0-0 2-9 0-0 25-69 75-69 1-8 2-8 3-6 5-10 3-9 0-0 1-1 1 20-51 | 3PM-A 0-1 0-0 2-2 2-6 1-2 0-0 0-0 0-0 0-0 5-11 3PM-A 0-1 0-3 1-1 2-5 2-4 0-0 0-0 1-1 | FT 3 3 3 0 0 0 0 0 0 0 12 12 12 12 12 12 12 12 12 12 |
| Δt | SHOCK Cash Ford Riley Smith Nolan Pierson Powell Braxton Farris Lambert Stinson TOTALS SUN MtWilliams-Franklin Sales Dydek Douglas Whalen Jones Derevjanik Wyckoff Carey Summerton Willingham | P F F C G G F F C G | MIN 22 30 23 35 39 4 20 21 6 DNP DNP 200 MIN 35 32 29 35 36 16 9 8 8 DNP DNP 200 21 29 35 36 16 9 20 20 20 20 21 20 20 21 20 20 21 20 20 21 20 20 21 20 20 21 20 20 21 20 20 21 20 20 21 20 20 20 20 20 20 20 20 20 20 20 20 20 | FGM-A 2-5 5-12 4-10 0-0 0-0 2-9 0-0 2-9 0-0 25-69 FGM-A 5-9 1-8 2-8 3-6 5-10 3-9 0-0 1-1 1-1 20-51 2 To | 3PM-A 0-1 0-0 2-2 2-6 1-2 0-0 0-0 0-0 0-0 0-0 5-11 3PM-A 0-1 0-3 1-1 2-5 2-4 0-0 0-0 1-1 1 5-15 | FT 3 3 0 0 0 2 0 0 12 12 12 12 12 12 12 12 12 12 |



ConnecticutSun.com

ConnecticutSun.com



| DETROIT | | | | | | | | | |
|---|---------------------------------|---------------------------------|---------------------------------|---------------------------------|----------------------------|---------------------------------|----------------------------|----------------------------|-------------------------------------|
| FTM-A | OFF | REBOUNDS DEF | TOT | AST | PF | ST | TO | BS | PTS |
| 0-0 | 2 | 7 | 9 | 3 | 3 | 3 | 0 | 4 | 14 |
| 5-6 1-2 1-2 5-7 3-4 0-0 0-0 | 0 0 3 1 0 0 0 | 4 3 5 2 3 0 0 | 4 3 8 3 3 0 0 | 3 0 1 5 0 0 1 | 4 3 3 2 2 0 | 1 0 2 0 0 0 0 | 1 1 0 1 0 0 | 1 0 0 0 0 0 | 19 1 13 13 13 0 0 |
| 15-21 | 6 | 24 | 30 | 13 | 21 | 6 | 4 | 5 | 73 |
| | | REBOUNDS | 5 | | | | | | |
| FTM-A | OFF | DEF | TOT | AST | PF | ST | TO | BS | PTS |
| 5-6 | 2 | 3 | 5 | 4 | 3 | 0 | 1 | 2 | 9 |
| 0-1 | 2 | 4 | 6 | 1 | 5 | 0 | 1 | 1 | 6 |
| 0-0 | 3 | 5 | 8 | 0 | 4 | 1 | 4 | 2 | 7 |
| 5-5 | 0 | 3 | 3 | 0 | 2 | 0 | 2 | 0 | 13 |
| 2-3 | 0 | 4 | 4 | 5 | 2 | 0 | 3 | 0 | 14 |
| 0-0 | 0 | 2 | 2 | 0 | 1 | 0 | 0 | 0 | 0 |
| 3-4 | 2 | 1 | 3 | 0 | 3 | 0 | 1 | 0 | 9 |
| 0-0 | 3 | 1 | 4 | 0 | 2 | 1 | 0 | 0 | 4 |
| 0-0 15-19 | 0 | 1 24 | 1 36 | 0 10 | 0 22 | 0 2 | 0 | 0 | 0 62 |

chnicals: None

fficials: Barb Smith, Lisa Mattingly, Lamont Simpson te: The Palace of Auburn Hills

tendance: 5.930

| DETRO | TI | | | | | | | | |
|-------|-----|----------|-----|--------|----|----|----|----|-----|
| | | REBOUNDS | | | | | | | |
| TM-A | OFF | DEF | TOT | AST | PF | ST | TO | BS | PTS |
| 3-5 | 3 | 1 | 4 | 3 | 1 | 3 | 3 | 0 | 7 |
| 3-4 | 5 | 3 | 8 | 1 | 6 | 1 | 2 | 1 | 13 |
| 0-0 | 0 | 3 | 3 | 0 | 6 | 0 | 1 | 0 | 10 |
| 0-0 | 2 | 1 | 3 | 1 | 3 | 2 | 0 | 0 | 8 |
| 4-4 | 1 | 3 | 4 | 2 | 2 | 2 | 3 | 2 | 23 |
| 0-2 | 0 | 2 | 2 | 0 | 3 | 0 | 0 | 0 | 0 |
| 0-0 | 2 | 3 | 5 | 5 | 4 | 3 | 2 | 0 | 0 |
| 2-2 | 2 | 2 | 4 | 2 | 2 | 0 | 2 | 0 | 6 |
| 0-0 | 0 | 0 | 0 | 0 | 0 | 0 | 0 | 0 | 0 |
| | | | | | | | | | |
| | | | | | | | | _ | |
| 12-17 | 15 | 18 | 33 | 14 | 27 | 11 | 13 | 3 | 67 |
| | | REBOUNDS | | | | | | | |
| TM-A | OFF | DEF | TOT | AST | PF | ST | TO | BS | PTS |
| 6-8 | 3 | 5 | 8 | 1 | 1 | 1 | 4 | 1 | 16 |
| 3-4 | 5 | 7 | 12 | 1 | 1 | 4 | 2 | 1 | 5 |
| 1-4 | 2 | 5 | 7 | 0 | 4 | 0 | 3 | 3 | 6 |
| 4-5 | 1 | 1 | 2 | 2 3 | 1 | 0 | 1 | 0 | 12 |
| 15-17 | 0 | 4 | 4 | 3 | 1 | 2 | 4 | 0 | 27 |
| 0-0 | 0 | 2 | 2 | 2 | 3 | 0 | 1 | 0 | 6 |
| 0-0 | 0 | 0 | 0 | | 1 | 0 | 1 | 0 | 0 |
| 0-0 | 1 | 0 | 1 | 0 | 1 | 0 | 0 | 0 | 3 |
| | | | | | | | | | |
| | | | | | | | | | |
| 9-38 | 12 | 24 | 36 | 11 | 13 | 1 | 16 | 5 | 75 |

chnicals: Laimbeer

Officials: Sue Blauch, June Courteau, Eric Brewton ite: Mohegan Sun Arena

Attendance: 8,167



ALL ROUNDS COMBINED

2004 PLAYOFF STATISTICS

| | _ | | | | LD GO | | | POIN | | | EE THR | | | BOUND | | | | | | | | |
|---|--|--|---|---|---|---|--------------------|---|--|--|---|---|---|--|---|---|---|---|--|---|---|--|
| PLAYER | G | GS | MIN | FG | FGA | PCT | FG | FG/ | | FT | FTA | PCT | OFF | DEF | | AST | | | | O BLI | | AVG |
| Sales Whalen | 8 | 8 8 | 260 255 | 44 30 | 102 | .431 .462 | 15 4 | 29 11 | .517 .364 | 15 43 | 22 53 | .682 .811 | 12 5 | 31 13 | 43 18 | 11 41 | 22 23 | | | 0 6 7 3 | 118 107 | 14.8 |
| McWilliams- | 8 | 0 | 200 | 50 | 65 | .402 | 4 | | .304 | 45 | 22 | .011 | С | D | 10 | 41 | 25 | 0 | | 0 | 107 | 13.4 |
| Franklin | 8 | 8 | 252 | 35 | 87 | .402 | 1 | 2 | .500 | 12 | 18 | .667 | 19 | 40 | 59 | 15 | 22 | 0 | 12 1 | 36 | 83 | 10.4 |
| Douglas | 8 | 8 | 268 | 23 | 66 | .348 | 11 | 37 | .297 | 25 | 27 | .926 | 9 | 23 | 32 | 22 | 19 | 0 | 10 1 | 6 0 | 82 | 10.3 |
| Jones | 8 | Õ | 171 | 26 | 53 | .491 | 0 | 0 | _ | 7 | 11 | .636 | 8 | 13 | 21 | 11 | 10 | | | 8 1 | 59 | 7.4 |
| Palmer | 8 | 8 | 156 | 18 | 49 | .367 | 3 | 12 | .250 | 5 | 8 | .625 | 10 | 25 | 35 | 1 | 11 | 0 | 3 | 8 3 | 44 | 5.5 |
| Willingham | 8 | 0 | 60 | 7 | 18 | .389 | 0 | 0 | - | 3 | 4 | .750 | 8 | 11 | 19 | 1 | 4 | 0 | 0 3 | 31 | 17 | 2.1 |
| Black | 8 | 0 | 73 | 4 | 14 | .286 | 1 | 1 | 1.000 | 0 | 0 | - | 2 | 9 | 11 | 7 | 12 | 0 | 4 (| 60 | 9 | 1.1 |
| Brungo | 8 | 0 | 101 | 3 | 15 | .200 | 2 | 10 | .200 | 0 | 0 | - | 5 | 8 | 13 | 5 | 5 | 0 | 1 2 | 20 | 8 | 1.0 |
| Futrell | 2 | 0 | 3 | 1 | 1 | 1.000 | 0 | 0 | - | 0 | 0 | - | 0 | 0 | 0 | 0 | 0 | | - | 0 0 | 2 | 1.0 |
| Derevjanik | 1 | 0 | 1 | 0 | 0 | - | 0 | 0 | _ | 0 | 0 | - | 0 | 0 | 0 | 0 | 0 | | | 0 0 | 0 | 0.0 |
| SUN | 8 | | 1,600 | 191 | 470 | .406 | 37 | 102 | | 110 | 143 | .769 | 78 | 173 | | 114 | 128 | | 71 10 | | 529 | 66.1 |
| OPPONENTS | 8 | | 1,600 | 186 | 477 | .390 | 26 | 82 | .317 | 108 | 137 | .788 | 86 | 176 | 262 | 92 | 147 | 0 | 58 11 | 12 34 | 506 | 63.3 |
| | | | - SINGI | E-GA | ME HIG | — 2Hi | | | | _ | AVED A | ige per | GAME | _ | | | ((: | | | HIGHS — This sea | | |
| PLAYER | MIN | REB | | ST | | | ĸ | PTS | MIN | REB | AST | STL | TO | BLK | PTS | FG | FGA | FT | FTA | | AST | PTS |
| Sales | 35 | 9 | 2 | 7 | 4 | | | 32 | 32.5 | 5.4 | 1.4 | 3.13 | 2.5 | 0.75 | 14.8 | 140 | 220 | 10 | 10 | 90 | 4 | 320 |
| Whalen | 37 | 5 | 9 | 3 | 3 | | | 21 | 31.9 | 2.3 | 5.1 | 1.38 | 2.5 | 0.75 | 13.4 | 50 | 110 | 150 | | 50 | 9C | 210 |
| McWilliams- | | | | | | | | | | | | | | | | | | | | | | |
| Franklin | 38 | 11 | 3 | 4 | 3 | 2 | | 18 | 31.5 | 7.4 | 1.9 | 1.50 | 1.6 | 0.75 | 10.4 | 8T | 17 | 6 | 6 | 13 | 3C | 20 |
| Douglas | 37 | 6 | 6 | 3 | 4 | 0 | | 18 | 33.5 | 4.0 | 2.8 | 1.25 | 2.0 | 0.00 | 10.3 | 60 | 130 | 60 | 60 | 6C | 6C | 18C |
| Jones | 27 | 5 | 3 | 2 | 4 | 1 | | 14 | 21.4 | 2.6 | 1.4 | 0.63 | 2.3 | 0.13 | 7.4 | 60 | 130 | 4C | 5C | 5C | 3C | 14C |
| Palmer | 30 | 10 | 1 | 1 | 2 | | | 16 | 19.5 | 4.4 | 0.1 | 0.38 | 1.0 | 0.38 | 5.5 | 70 | 13C | 30 | 4C | 10C | 2 | 16C |
| Willingham | 14 | 6 | 1 | 0 | 1 | | | 6 | 7.5 | 2.4 | 0.1 | 0.00 | 0.4 | 0.13 | 2.1 | 20 | 50 | 20 | 30 | 60 | 10 | 60 |
| Black | 13 | 3 | 2 | 2 | 2 | | | 5 | 9.1 | 1.4 | 0.9 | 0.50 | 0.8 | 0.00 | 1.1 | 3 | 8 | OT | OT | 8 | 5 | 6 |
| Brungo | 17 | 3 | 2 | 1 | 1 | | | 6 | 12.6 | 1.6 | 0.6 | 0.13 | 0.3 | 0.00 | 1.0 | 20 | 40 | 00 | 00 | 30 | 20 | 60 |
| Futrell | 2 | 0 | 0 | 0 | 0 | | | 2 | 1.5 | 0.0 | 0.0 | 0.00 | 0.0 | 0.00 | 1.0 | 10 | 10 | 00 | 00 | 00 | 00 | 20 |
| Derevjanik SUN | 1 200 | 0 39 | 0 19 | 0 15 | 0 17 | | | 0 80 | 1.0 200.0 | 0.0 31.4 | 0.0 14.3 | 0.00 8.88 | 0.0 13.1 | 0.00 2.50 | 0.0 66.1 | 0C 30 | 0C 660 | 0C 30C | 0C 32C | 0C 39C | 0C 19C | 0C 80C |
| SUN OPPONENTS | | 59 44 | 19 14 | 10 10 | | | | | | | | | | | | 30 30 | 740 | | | 39C | | |
| ULL LUNCHIN | 200 | 44 | 14 | 10 | 18 | ו כ | | /4 | 200.0 | 32.8 | 11.5 | 7.25 | 14.0 | 4.25 | 63.3 | JU | /4U | 220 | 27T | 440 | 24 | 79 |
| 2004 WNBA F | INALS | - CO | NNECT | | SUN V | | | POIN | T FG | EDI | EE THR | owc | DC | BOUND | S | | | | | | | |
| PLAYER | G | GS | MIN | FG | FGA | PCT | FG | FG/ | | FT | FTA | PCT | OFF | DEF | | AST | PF | DQ S | STL T | O BL | (PTS | AVG |
| Sales | 3 | 3 | 100 | 22 | 41 | .537 | 7 | 11 | .636 | 6 | 7 | .857 | 6 | 14 | 20 | 2 | 9 | | | 8 4 | 57 | 19.0 |
| Douglas | 3 | 3 | 102 | 11 | 32 | .344 | 5 | 16 | .313 | 11 | 13 | .846 | 3 | 10 | 13 | 4 | 6 | | | 6 0 | 38 | 12.7 |
| Whalen | 3 | 3 | 97 | 10 | 27 | .370 | 1 | 6 | .167 | 9 | 15 | .600 | Ő | 5 | 5 | 18 | 9 | | | 6 2 | 30 | 10.0 |
| McWilliams- | 3 | 3 | | | | | | | | | | | | | | | | | | | | |
| Franklin | | | 98 | 10 | 32 | .313 | 0 | 0 | _ | 2 | 4 | .500 | 7 | 12 | 19 | 6 | 8 | | - | | 22 | 7.3 |
| Jones | 3 | 0 | 59 | 9 | 17 | .529 | 0 | 0 | _ | 1 | 4 | .250 | 3 | 3 | 6 | 3 | 4 | | | 90 | 19 | 6.3 |
| Palmer | 3 | 3 | 53 | 7 | 17 | .412 | 1 | 6 | .167 | 1 | 2 | .500 | 3 | 7 | 10 | 0 | 5 | 0 | 1 3 | 32 | 16 | 5.3 |
| Willingham | 3 | | 2.5 | - | ~ | | | | | | | | | ~ | 10 | | - | | • | | | 17 |
| Frank II | | 0 | 26 | 3 | 9 | .333 | 0 | 0 | - | 1 | 1 | 1.000 | 4 | 6 | 10 | 0 | 0 | | 0 | 1 0 | 7 | 2.3 |
| | 1 | 0 | 2 | 1 | 1 | 1.000 | 0 | 0 | _ | 0 | 0 | 1.000 | 0 | 0 | 0 | 0 0 | 0 0 | 0 | 0 (| 0 0 | 2 | 2.0 |
| Black | 1 3 | 0 | 2 27 | 1 1 | 1 5 | 1.000 .200 | 0 0 | 0 | | 0 | 0 0 | _ | 0 | 0 4 | 0 4 | 0 0 1 | 0 0 6 | 0 0 | 0 0 | 0 0 3 0 | 2 2 | 2.0 0.7 |
| Black Brungo | 1 3 3 | 0 0 0 | 2 | 1 1 0 | 1 5 5 | 1.000 .200 .000 | 0 0 0 | 0 0 3 | | 0 0 0 | 0 0 0 | | 0 0 1 | 0 4 3 | 0 4 4 | 0 0 1 2 | 0 0 6 3 | 0 0 0 | 0 0 | 0 0 3 0 1 0 | 2 2 0 | 2.0 0.7 0.0 |
| Black Brungo S UN | 1 3 3 3 | 0 0 0 600 | 2 27 | 1 1 0 74 | 1 5 5 186 | 1.000 .200 .000 .398 | 0 0 0 14 | 0 0 3 42 | .333 | 0 0 0 31 | 0 0 0 46 | 674 | 0 0 1 27 | 0 4 3 64 | 0 4 4 91 | 0 0 1 2 36 | 0 0 6 3 50 | 0 0 0 0 | 0 (2 : 0 31 4 | 0 0 3 0 1 0 2 11 | 2 2 0 193 | 2.0 0.7 0.0 64.3 |
| Black Brungo SUN | 1 3 3 | 0 0 0 | 2 27 | 1 1 0 | 1 5 5 | 1.000 .200 .000 | 0 0 0 | 0 0 3 | | 0 0 0 | 0 0 0 | | 0 0 1 | 0 4 3 | 0 4 4 | 0 0 1 2 | 0 0 6 3 | 0 0 0 0 | 0 (2 3 0 31 4 22 4 | 0 0 3 0 1 0 2 11 47 10 | 2 2 0 193 205 | 2.0 0.7 0.0 |
| Black Brungo SUN | 1 3 3 3 | 0 0 0 600 | 2 27 36 | 1 1 74 77 | 1 5 5 186 | 1.000 .200 .000 .398 .391 | 0 0 0 14 | 0 0 3 42 | .333 | 0 0 0 31 41 | 0 0 0 46 52 | 674 | 0 0 1 27 36 | 0 4 3 64 74 | 0 4 4 91 | 0 0 1 2 36 | 0 0 6 3 50 53 | 0 0 0 0 0 0 0 0 0 | 0 (2 3 0 3 1 4 22 4 | 0 0 3 0 1 0 2 11 | 2 2 0 193 205 | 2.0 0.7 0.0 64.3 |
| Black Brungo SUN STORM | 1 3 3 3 | 0 0 0 600 | 2 27 36 - SINGI | 1 1 74 77 | 1 5 186 197 ME HIG | 1.000 .200 .000 .398 .391 | 0 0 14 10 | 0 0 3 42 | .333 | 0 0 0 31 41 | 0 0 0 46 52 | 674 .788 | 0 0 1 27 36 | 0 4 3 64 74 | 0 4 4 91 | 0 0 1 2 36 | 0 0 6 3 50 53 | 0 0 0 0 0 0 0 0 0 | 0 (2 3 0 3 1 4 22 4 | 0 0 3 0 1 0 12 11 17 10 HIGHS — FIIGHS SEA | 2 2 0 193 205 | 2.0 0.7 0.0 64.3 |
| Black Brungo SUN STORM | 1 3 3 3 3 | 0 0 600 600 | 2 27 36 - SINGI | 1 0 74 77 E-GA | 1 5 186 197 ME HIG | 1.000 .200 .000 .398 .391 | 0 0 14 10 | 0 0 3 42 27 | .333 .370 | 0 0 31 41 | 0 0 46 52 | .674 .788 | 0 0 1 27 36 | 0 4 3 64 74 | 0 4 91 110 | 0 1 2 36 37 | 0 0 6 3 50 53 | 0 0 0 0 | 0 (2 3 31 4 22 4 Areer H =TIED 1 | 0 0 3 0 1 0 12 11 17 10 HIGHS — | 2 2 0 193 205 | 2.0 0.7 0.0 64.3 68.3 |
| Black Brungo SUN STORM PLAYER Sales | 1 3 3 3 MIN 35 37 | 0 0 600 600 REB 9 6 | 2 27 36 - SINGI AST 2 2 | 1 0 74 77 E-GAI ST 4 3 | 1 5 186 197 ME HIG 4 4 | 1.000 .200 .000 .398 .391 HS — 2 2 2 0 0 | 0 0 14 10 | 0 0 3 42 27 PTS 32 18 | .333 .370 | 0 0 31 41 REB | 0 0 46 52 AVERA AST | .674 .788 .GE PER STL | 0 0 1 27 36 GAME TO 2.7 2.0 | 0 4 3 64 74 BLK 1.33 0.00 | 0 4 91 110 PTS 19.0 12.7 | 0 1 2 36 37 FG 14C 6C | 0 0 5 50 53 (C= FGA 22C 13 | 0 0 0 0 | 0 (2 3 31 4 22 4 AREER H =TIED 1 FTA | 0 0 3 0 1 0 12 11 17 10 HIGHS — HIS SEA REB 9C 6C | 2 2 0 193 205 | 2.0 0.7 0.0 64.3 68.3 PTS 32C 18C |
| Black Brungo SUN STORM PLAYER Sales Douglas Whalen | 1 3 3 3 MIN 35 | 0 0 600 600 REB 9 | 2 27 36 - SINGI AST | 1 0 74 77 E-GAI ST | 1 5 186 197 ME HIG | 1.000 .200 .000 .398 .391 HS — 2 2 2 0 0 | 0 0 14 10 | 0 0 3 42 27 PTS 32 | .333 .370 MIN 33.3 | 0 0 31 41 REB 6.7 | 0 0 46 52 AVERA AST 0.7 | .674 .788 GE PEF STL 3.33 | 0 0 1 27 36 GAME TO 2.7 | 0 4 3 64 74 BLK 1.33 | 0 4 91 110 PTS 19.0 | 0 1 2 36 37 FG 14C | 0 0 6 3 50 53 (C= FGA 22C | 0 0 0 0 = C4 = SET, T FT 10 | 0 0 2 3 31 4 22 4 AREER H =TIED 1 FTA 10 | 0 0 3 0 1 0 12 11 17 10 HIGHS — THIS SEA REB 9C | 2 2 0 193 205 | 2.0 0.7 0.0 64.3 68.3 PTS 32C |
| Black Brungo SUN STORM PLAYER Sales Douglas Whalen McWilliams- | 1 3 3 3 3 MIN 35 37 35 | 0 0 600 600 REB 9 6 3 | 2 27 36 - SINGI AST 2 2 9 | 1 0 74 77 E-GAI ST 4 3 2 | 1 5 5 186 197 ME HIG 4 4 4 2 | 1.000 .200 .000 .398 .391 HS — 2 .2 .2 .2 .2 .2 .2 | 0 0 14 10 | 0 0 3 42 27 PTS 32 18 11 | .333 .370 MIN 33.3 34.0 32.3 | 0 0 31 41 REB 6.7 4.3 1.7 | 0 0 46 52 AVERA AST 0.7 1.3 6.0 | .674 .788 GE PEF STL 3.33 2.33 1.33 | 0 0 1 27 36 GAME TO 2.7 2.0 2.0 | 0 4 3 64 74 BLK 1.33 0.00 0.67 | 0 4 91 110 PTS 19.0 12.7 10.0 | 0 1 2 36 37 FG 14C 6C 5 | 0 0 50 53 (C= FGA 22C 13 11 | 0 0 0 | 0 0 2 3 31 4 22 4 AREER H =TIED 1 FTA 10 6T 16 | 0 0 3 0 1 0 12 11 17 10 HIGHS — HIS SEA PC 6C 5 | 2 2 0 193 205 SON) AST 4 6 9C | 2.0 0.7 0.0 64.3 68.3 PTS 32C 18C 21 |
| Black Brungo SUN STORM PLAYER Sales Douglas Whalen McWilliams- Franklin | 1 3 3 3 3 3 MIN 35 37 35 33 | 0 0 600 600 REB 9 6 3 7 | 2 27 36 - SINGI AST 2 9 3 | 1 0 74 77 E-GAI ST 4 3 2 4 | 1 5 5 186 197 ME HIG 4 4 2 3 | 1.000 .200 .000 .398 .391 HS — 2 5 8 2 2 2 2 2 2 2 2 2 2 | 0 0 14 10 | 0 0 3 42 27 PTS 32 18 11 10 | .333 .370 MIN 33.3 34.0 32.3 32.7 | 0 0 31 41 REB 6.7 4.3 1.7 6.3 | 0 0 46 52 AVERA AST 0.7 1.3 6.0 2.0 | | 0 0 1 27 36 GAME TO 2.7 2.0 2.0 1.7 | 0 4 3 64 74 BLK 1.33 0.00 0.67 1.00 | 0 4 91 110 PTS 19.0 12.7 10.0 7.3 | 0 0 1 2 36 37 FG 14C 6C 5 8 | 0 0 50 53 (C= FGA 22C 13 11 17 | 0 0 0 | 0 (0 2 3 31 4 22 4 AREER H =TIED 1 FTA 10 6T 16 6 | 0 0 3 0 1 0 12 11 17 10 HIGHS — HIS SEA REB 9C 6C 5 13 | 2 0 193 205 • • • • • • • • • • • • • • • • • • • | 2.0 0.7 0.0 64.3 68.3 PTS 32C 18C 21 20 |
| Futrell Black Brungo SUN STORM PLAYER Sales Douglas Whalen McWilliams- Franklin Jones | 1 3 3 3 3 3 MIN 35 37 35 33 25 | 0 0 600 600 REB 9 6 3 7 7 3 | 2 27 36 - SINGI AST 2 9 3 2 | 1 1 0 74 77 EE-GAI ST 4 3 2 4 1 | 1 5 186 197 ME HIG 4 4 2 3 3 | 1.000 .200 .000 .398 .391 HS — 2 D BL 2 2 2 2 2 2 2 2 2 2 2 2 2 2 2 2 2 2 2 | 0 0 14 10 | 0 0 3 42 27 PTS 32 18 11 10 12 | .333 .370 MIN 33.3 34.0 32.3 32.7 19.7 | 0 0 31 41 REB 6.7 4.3 1.7 6.3 2.0 | 0 0 46 52 AVERA AST 0.7 1.3 6.0 2.0 1.0 | .674 .788 GE PEF STL 3.33 2.33 1.33 1.67 0.67 | 0 0 1 27 36 GAME TO 2.7 2.0 2.0 1.7 3.0 | 0 4 3 64 74 BLK 1.33 0.00 0.67 1.00 0.00 | 0 4 91 110 PTS 19.0 12.7 10.0 7.3 6.3 | 0 0 1 2 36 37 FG 14C 6C 5 8 6C | 0 0 6 3 50 53 (C= FGA 22C 13 11 17 17 13 | 0 0 0 0 = SET, T FT 10 6T 15 6 4 | 0 (0 2 31 4 22 4 AREER H =TIED 1 FTA 10 6T 16 6 5 | 0 0 3 0 1 0 12 11 17 10 HIGHS HIG SEA REB 9C 6C 5 13 5 | 2 2 0 193 205 | 2.0 0.7 0.0 64.3 68.3 PTS 32C 18C 21 20 14 |
| Black Brungo SUN STORM PLAYER Sales Douglas Whalen McWilliams- Franklin Jones Palmer | 1 3 3 3 3 3 MIN 35 37 35 33 25 30 | 0 0 600 600 600 8 8 8 9 6 3 7 7 3 7 | 2 27 36 - SINGI AST 2 9 3 2 0 | 1 1 0 74 77 E-GAI ST 4 3 2 4 3 2 4 1 1 | 1 5 5 186 197 ME HIG 4 4 2 3 3 3 2 | 1.000 .200 .398 .391 HS — 2 5 6 7 8 7 8 7 7 7 7 7 7 7 7 7 7 7 7 7 7 7 | 0 0 14 10 | 0 0 3 42 27 PTS 32 18 11 10 12 16 | .333 .370 MIN 33.3 34.0 32.3 32.7 19.7 17.7 | 0 0 31 41 REB 6.7 4.3 1.7 6.3 2.0 3.3 | 0 0 46 52 AVERA AST 0.7 1.3 6.0 2.0 1.0 0.0 | | 0 0 1 27 36 GAME 70 2.7 2.0 2.0 1.7 3.0 1.0 | 0 4 3 64 74 BLK 1.33 0.00 0.67 1.00 0.00 0.67 | 0 4 4 91 110 PTS 19.0 12.7 10.0 7.3 6.3 5.3 | 0 0 1 2 36 37 FG 14C 6C 5 8 6C 7C | 0 0 5 50 53 (C= FGA 22CC 13 11 11 17 13 13CC | 0 0 0 0 | 0 0 2 3 31 4 22 4 AREER H =TIED 1 FTA 10 6T 16 6 5 4 | 0 0 3 0 1 0 12 11 17 10 HIGHS — HIGHS — HIGHS — REB 9C 6C 5 13 5 10 | 2 2 0 193 205 | 2.0 0.7 0.0 64.3 68.3 PTS 32C 18C 21 20 14 16C |
| Black Brungo SUN STORM PLAYER Sales Douglas Whalen McWilliams- Franklin Jones Palmer Willingham | 1 3 3 3 3 3 MIN 35 37 35 33 25 30 12 | 0 0 600 600 600 8 8 8 9 6 3 7 7 5 | 2 27 36 - SINGI AST 2 2 9 3 2 0 0 | 1 1 0 74 77 EE-GAI ST 4 3 2 4 1 1 0 | 1 5 5 186 197 ME HIG 4 4 2 3 3 2 1 | 1.000 .200 .000 .398 .391 HS — C 2 2 2 2 2 2 2 2 2 2 2 2 2 2 2 2 2 2 | 0 0 14 10 | 0 0 3 42 27 PTS 32 18 11 10 12 16 5 | .333 .370 MIN 33.3 34.0 32.3 32.7 19.7 17.7 8.7 | 0 0 31 41 REB 6.7 4.3 1.7 6.3 2.0 3.3 3.3 | 0 0 46 52 AVERA AST 0.7 1.3 6.0 2.0 1.0 0.0 0.0 | GE PEF 3.33 1.33 1.67 0.67 0.67 0.00 | 0 0 1 27 36 CAME 0 2.7 2.0 2.0 1.7 3.0 1.0 0.3 | 0 4 3 64 74 BLK 1.33 0.00 0.67 1.00 0.00 0.67 0.00 | 0 4 91 110 PTS 19.0 12.7 10.0 7.3 6.3 5.3 2.3 | 0 0 1 2 36 37 FG 14C 6C 5 8 6C 7C 2T | 0 0 5 5 5 6 3 5 5 5 5 5 5 5 5 5 5 5 5 5 | 0 0 0 0 0 0 0 0 0 0 0 0 0 0 0 0 0 0 0 | 0 0 2 3 31 4 22 4 AREER H =TIED 1 FTA 10 6T 16 6 5 4 3 | 0 0 3 0 1 0 1 0 1 0 1 0 1 0 1 0 1 0 1 | 2 2 0 193 205 | 2.0 0.7 0.0 64.3 68.3 320 180 21 20 14 160 6 |
| Black Brungo SUN STORM PLAYER Sales Douglas Whalen McWilliams- Franklin Jones Palmer Willingham Futrell | 1 3 3 3 3 3 3 3 3 3 3 3 3 3 3 3 2 5 30 12 2 2 | 0 0 600 600 600 REB 9 6 3 7 7 5 0 | 2 27 36 - SINGI AST 2 9 3 2 0 0 0 0 0 | 1 1 0 74 77 EE-GAI ST 4 3 2 4 1 1 0 0 0 | 1 5 5 186 197 ME HIG 4 4 4 2 3 3 2 2 1 0 | 1,000 ,200 ,398 ,391 HS — C C C C C C C C C C C C C C C C C C C | 0 0 14 10 | 0 0 3 42 27 PTS 32 18 11 10 12 16 5 2 | .333 .370 MIN 33.3 34.0 32.3 32.7 19.7 17.7 8.7 2.0 | 0 0 31 41 REB 6.7 4.3 1.7 6.3 2.0 3.3 3.3 0.0 | 0 0 46 52 AVERA AST 0.7 1.3 6.0 2.0 1.0 0.0 0.0 0.0 | | 0 0 1 27 36 CAME 0 2.7 2.0 2.0 1.7 3.0 1.0 0.3 0.0 | 0 4 3 64 74 BLK 1.33 0.00 0.67 1.00 0.00 0.00 0.00 | 0 4 9 1110 PTS 19.0 12.7 10.0 7.3 6.3 5.3 2.3 2.0 | 0 0 1 2 36 37 FG 14C 6C 5 8 6C 7C 2T 1C | 0 0 5 5 5 6 3 5 5 5 5 5 5 5 5 5 5 5 5 5 | 0 0 0 | 0 (2 3 31 4 22 4 RREER H =TIED 1 1 10 6T 16 6 5 4 3 0T | 0 0 3 0 1 0 1 0 1 0 1 0 1 0 1 0 1 0 1 | 2 2 0 193 205 | 2.0 0.7 0.0 64.3 68.3 7 20 14 16C 6 2C |
| Black Brungo SUN STORM PLAYER Sales Douglas Whalen McWilliams- Franklin Jones Palmer Willingham Futrell Black | 1 3 3 3 3 3 3 3 3 3 3 3 3 3 3 3 3 3 2 5 30 12 2 12 | 0 0 600 600 600 REB 9 6 3 7 7 5 0 3 | 2 27 36 - SINGI AST 2 9 3 2 0 0 0 0 1 | 1 1 0 74 77 EE-GAI ST 4 3 2 4 1 1 0 0 2 2 | 1 5 5 186 197 ME HIG 4 4 2 3 3 3 2 2 1 0 0 2 | 1,000 ,200 ,398 ,391 HS — C C C C C C C C C C C C C C C C C C C | 0 0 14 10 | 0 0 3 42 27 PTS 32 18 11 10 12 16 5 2 2 2 | .333 .370 MIN 33.3 34.0 32.3 32.7 19.7 17.7 8.7 2.0 9.0 | 0 0 31 41 REB 6.7 4.3 1.7 6.3 2.0 3.3 3.3 0.0 1.3 | 0 0 46 52 AVERA AST 0.7 1.3 6.0 2.0 1.0 0.0 0.0 0.0 0.3 | | 0 0 1 27 36 GAME 2,7 2,0 2,0 1,7 3,0 1,0 0,3 0,0 1,0 | 0 4 3 64 74 BLK 1.33 0.00 0.67 1.00 0.00 0.00 0.00 0.00 0.00 | 0 4 9 1110 PTS 19.0 12.7 10.0 7.3 6.3 5.3 2.3 2.0 0.7 | 0 0 1 2 36 37 FG 14C 6C 5 8 6C 7C 2T 1C 3 | 0 0 53 50 53 (Ce FGA 22C 13 11 17 13 13C 5C 1C 8 | 0 0 0 | 0 0 0 2 3 0 3 31 4 22 4 FTA FTA 10 6 5 4 3 0T 0T | 0 0 3 0 1 0 12 11 17 10 11GHS 11GHS 11GHS 11GHS 11GHS 10 6 01 8 | 2 2 0 193 205 5 SON) AST 4 6 9C 3C 3 C 3 2 1 0T 5 | 2.0 0.7 0.0 64.3 68.3 7 20 14 16C 6 2C 6 |
| Black Brungo SUN STORM PLAYER Sales Douglas Whalen McWilliams- Franklin Jones Palmer Willingham Futrell Black Brungo | 1 3 3 3 3 3 3 3 3 3 5 3 3 3 3 5 3 3 3 2 5 3 3 2 5 3 0 12 2 12 17 | 0 0 600 600 600 8 8 8 9 6 3 7 7 5 0 3 3 3 | 2 27 36 - SINGI AST 2 9 3 2 0 0 0 0 1 2 | 1 1 0 74 77 ST 4 3 2 4 4 3 2 4 1 1 0 0 0 2 0 | 1 5 5 186 197 ME HIG 4 4 2 3 3 2 2 3 3 2 1 0 0 2 1 1 | 1,000 ,200 ,000 ,398 ,391 HS — 2 2 2 2 2 2 2 2 2 2 2 2 2 2 2 2 2 2 2 | 0 0 14 10 | 0 0 3 42 27 PTS 32 18 11 10 12 16 5 2 2 0 | .333 .370 MIN 33.3 34.0 32.3 32.7 19.7 17.7 8.7 2.0 9.0 12.0 | 0 0 31 41 REB 6.7 4.3 1.7 6.3 2.0 3.3 3.3 0.0 1.3 1.3 | 0 0 46 52 AVERA AST 0.7 1.3 6.0 2.0 1.0 0.0 0.0 0.0 0.0 0.0 0.3 0.7 | | 0 0 1 27 36 GAME 2,7 2,0 2,0 1,7 3,0 1,0 0,3 0,0 1,0 0,3 | 0 4 3 64 74 BLK 1.33 0.00 0.67 1.00 0.00 0.00 0.00 0.00 0.00 | 0 4 4 91 110 PTS 19.0 12.7 10.0 7.3 6.3 5.3 2.0 0.7 0.0 | 0 0 1 2 36 37 FG 14C 6C 5 8 6C 7C 2T 1C 3 2 | 0 0 53 50 53 (Ce FGA 220 13 11 17 13 13C 50 10 10 8 40 | 0 0 0 0 | 0 0 0 2 3 0 3 31 4 22 4 FTA FTA 10 6 5 4 3 0T 0T 0T | 0 0 0 3 0 1 0 12 11 17 10 16 5 16 6 17 18 18 10 6 07 8 37 10 10 10 10 10 10 10 10 10 10 | 2 2 0 193 205 SON) AST 4 6 9C 3C 3 C 3 2 1 0T 5 2C | 2.0 0.7 0.0 64.3 68.3 7 7 8 8 7 8 7 8 7 7 8 7 8 7 8 7 8 7 8 |
| Black Brungo SUN STORM PLAYER Sales Douglas Whalen McWilliams- Franklin Jones Palmer Willingham Futrell Black | 1 3 3 3 3 3 3 3 3 3 3 3 3 3 3 3 3 3 2 5 30 12 2 12 | 0 0 600 600 600 REB 9 6 3 7 7 5 0 3 | 2 27 36 - SINGI AST 2 9 3 2 0 0 0 0 1 | 1 1 0 74 77 EE-GAI ST 4 3 2 4 1 1 0 0 2 2 | 1 5 5 186 197 ME HIG 4 4 2 3 3 3 2 2 1 0 0 2 1 1 6 | 1,000 ,200 ,000 ,398 ,391 ,391 ,20 ,20 ,20 ,20 ,20 ,20 ,20 ,20 ,20 ,20 | 0 0 14 10 | 0 0 3 42 27 PTS 32 18 11 10 12 16 5 2 2 0 68 | .333 .370 MIN 33.3 34.0 32.3 32.7 19.7 17.7 8.7 2.0 9.0 | 0 0 31 41 REB 6.7 4.3 1.7 6.3 2.0 3.3 3.3 0.0 1.3 1.3 30.3 | 0 0 46 52 AVERA AST 0.7 1.3 6.0 2.0 1.0 0.0 0.0 0.0 0.0 0.0 0.0 7 12.0 | | 0 0 1 27 36 CAME 0 2.7 2.0 2.0 1.7 3.0 1.0 0.3 0.0 1.0 0.3 14.0 | 0 4 3 64 74 BLK 1.33 0.00 0.67 1.00 0.00 0.00 0.00 0.00 0.00 0.00 0.0 | 0 4 91 110 PTS 19.0 12.7 10.0 7.3 6.3 5.3 2.0 0.7 0.0 64.3 | 0 0 1 2 36 37 FG 14C 6C 5 8 6C 7C 2T 1C 3 | 0 0 53 50 53 (Ce FGA 22C 13 11 17 13 13C 5C 1C 8 | 0 0 0 | 0 0 0 2 3 0 3 31 4 22 4 FTA FTA 10 6 5 4 3 0T 0T | 0 0 3 0 1 0 12 11 17 10 11GHS 11GHS 11GHS 11GHS 11GHS 10 6 01 8 | 2 2 0 193 205 5 SON) AST 4 6 9C 3C 3 C 3 2 1 0T 5 | 2.0 0.7 0.0 64.3 68.3 7 20 14 16C 6 2C 6 |

14 10 18 4 74 <mark>200.0 36.7 12.3 7.33 15.7 3.33 68.3</mark> 30 74C 22 27T 44 24 79

| | | | | | | | REBOUNDS | | | | | | | |
|---|---|--|---|---|---|--|---|--|---|--|--|---|---|---|
| STORM | P | MIN | FGM-A | 3PM-A | FTM-A | OFF | DEF | TOT | AST | PF | ST | TO | BS | PI |
| Jackson | F | 40 | 6-19 | 2-4 | 2-2 | 5 | 1 | 6 | 1 | 1 | 2 | 3 | 1 | 1 |
| Sam | F | 24 | 2-7 | 0-2 | 1-1 | 2 | 1 | 3 | 2 | 2 | 2 | 2 | 0 | 5 |
| Vodichkova | C | 21 | 1-4 | 0-0 | 0-0 | 0 | 6 | 6 | 0 | 0 | 1 | 3 | 0 | 2 |
| Bird | G | 32 | 4-11 | 1-4 | 3-4 | 3 | 3 | 6 | 4 | 5 | 0 | 6 | 0 | 1 |
| Lennox | G | 38 | 7-17 | 3-4 | 0-0 | 2 | 6 | 8 | 3 | 3 | 1 | 1 | 0 | 1 |
| Burse | | 11 | 2-5 | 0-0 | 0-0 | 0 | 2 | 2 | 0 | 2 | 0 | 0 | 2 | 4 |
| Thompson | | 16 | 1-7 | 0-3 | 0-0 | 3 | 0 | 3 | 2 | 1 | 0 | 2 | 0 | 2 |
| Bevilaqua Edwards | | 10 8 | 2-2 1-2 | 0-0 0-0 | 0-0 0-0 | 0 5 | 0 | 0 8 | 0 1 | 3 0 | 0 0 | 0 0 | 0 | 4 |
| Barnes | | o DNP | 1-2 | 0-0 | 0-0 | 2 | 2 | 0 | 1 | U | U | U | 0 | 2 |
| Greco | | DNP | | | | | | | | | | | | |
| TOTALS | | 200 | 26-74 | 6-16 | 6-7 | 20 | 22 | 42 | 13 | 17 | 6 | 17 | 3 | 6 |
| | | | | | | | REBOUNDS | | | | | | | |
| SUN | Р | MIN | FGM-A | 3PM-A | FTM-A | OFF | DEE | TOT | AST | PF | ST | TO | BS | PI |
| Palmer-Daniel | Ē | 30 | 7-13 | 1-3 | 1-2 | 3 | 4 | 7 | 0 | 2 | 1 | 1 | 1 | 16 |
| Sales | Ē | 32 | 3-7 | 0-0 | 1-2 | 4 | 5 | 9 | 2 | 1 | 4 | 4 | i | 7 |
| McWilliams- | | | | | | | | | | | | | | |
| Franklin | C | 33 | 5-12 | 0-0 | 0-1 | 1 | 6 | 7 | 3 | 3 | 4 | 0 | 2 | 1(|
| Whalen | G | 32 | 4-9 | 1-2 | 2-4 | 0 | 3 | 3 | 9 | 2 | 2 | 2 | 2 | 1 |
| Douglas | Ğ | 31 | 6-11 | 3-6 | 3-4 | Ő | 2 | 2 | 2 | ĩ | 2 | 4 | ō | 1 |
| Jones | | 13 | 3-4 | 0-0 | 0-1 | 0 | 1 | 1 | 0 | 1 | 0 | 3 | 0 | 6 |
| Brungo | | 17 | 0-4 | 0-2 | 0-0 | 1 | 2 | 3 | 2 | 1 | 0 | 0 | 0 | (|
| Willingham | | 4 | 0-0 | 0-0 | 0-0 | 0 | 1 | 1 | 0 | 0 | 0 | 0 | 0 | (|
| Black | | 8 | 0-1 | 0-0 | 0-0 | 0 | 0 | 0 | 1 | 3 | 2 | 1 | 0 | 0 |
| Derevjanik | | DNP | | | | | | | | | | | | |
| Futrell | | DNP | | | | | | | | | | | | |
| TOTALS | | 200 | 28-61 | 5-13 | 7-14 | 9 | 24 | 33 | 19 | 14 | 15 | 15 | 6 | 6 |
| SCORE BY HALF Seattle Connecticut | | 1 29 33 | 35 | tal 64 68 | Technical Officials: Site: Moh Attendan | June Cou egan Sur | | attingly, | Michael Pri | се | | | | |
| Seattle | BER 10, | 29 33 | 35 35 | 64 68 | Officials: Site: Moh Attendan | June Cou egan Sur ce: 9,341 | n Arena (sellout) | attingly, | Michael Pri | се | | | | |
| Seattle Connecticut GAME 2 – OCTO | | 29 33 , 2004 — (| 35 35 | 64 68 Ut sun v | Officials: Site: Moh Attendan S. SEATTL | June Cou egan Sur ce: 9,341 E | Arena (sellout) REBOUNDS | | | | 51 | то | BS | PI |
| Seattle Connecticut GAME 2 – OCTO SUN | P | 29 33 , 2004 — (MIN | 35 35 CONNECTIC FGM-A | 64 68 UT SUN V 3PM-A | Officials: Site: Moh Attendan S. SEATTL FTM-A | June Cou egan Sur ce: 9,341 E OFF | Arena (sellout) REBOUNDS DEF | TOT | AST | PF | ST | TO 7 | BS 1 | PI |
| Seattle Connecticut GAME 2 – OCTO SUN Palmer-Daniel | P F | 29 33 , 2004 — (MIN 14 | 35 35 CONNECTIC FGM-A 0-2 | 64 68 UT SUN V 3PM-A 0-1 | Officials: Site: Moh Attendan S. SEATTL | June Cou egan Sur ce: 9,341 E OFF 0 | Arena (sellout) REBOUNDS DEF 2 | TOT 2 | | PF 1 | ST 0 4 | 2 | 1 | C |
| Seattle Connecticut GAME 2 – OCTO SUN | P F F | 29 33 , 2004 — (MIN 14 35 | 35 35 CONNECTIC FGM-A 0-2 14-22 | 64 68 UT SUN V 3PM-A 0-1 4-6 | Officials: Site: Moh Attendan S. SEATTL FTM-A 0-0 0-0 | June Cou egan Sur ce: 9,341 E OFF 0 0 | REBOUNDS DEF 2 5 | TOT 2 5 | AST 0 0 | PF 1 3 | 0 4 | 2 2 | 1 2 | (3 |
| Seattle Connecticut GAME 2 – OCTO SUN Palmer-Daniel Sales | P F | 29 33 , 2004 — (MIN 14 | 35 35 CONNECTIC FGM-A 0-2 | 64 68 UT SUN V 3PM-A 0-1 | Officials: Site: Moh Attendan S. SEATTL FTM-A 0-0 | June Cou egan Sur ce: 9,341 E OFF 0 | REBOUNDS DEF 2 5 3 | TOT 2 5 7 | AST 0 | PF 1 | 0 4 0 | 2 2 3 | 1 | (3 |
| Seattle Connecticut GAME 2 – OCTO SUN Palmer-Daniel Sales McWilliams- | P F F C G | 29 33 , 2004 — (MIN 14 35 32 37 | 35 35 CONNECTIC FGM-A 0-2 14-22 1-11 5-10 | 64 68 UT SUN V 3PM-A 0-1 4-6 0-0 2-4 | Officials: Site: Moh Attendan S. SEATTL FTM-A 0-0 0-0 0-0 0-0 2-3 | June Cou egan Sur ce: 9,341 E OFF 0 0 4 2 | REBOUNDS DEF 2 5 | TOT 2 5 7 5 | AST 0 0 1 0 | PF 1 3 | 0 4 0 3 | 2 2 3 2 | 1 2 1 0 | (3. 2 1, |
| Seattle Connecticut GAME 2 – OCTO SUN Palmer-Daniel Sales McWilliams- Franklin Douglas Whalen | P F F C | 29 33 2004 — (MIN 14 35 32 37 30 | 35 35 FGM-A 0-2 14-22 1-11 5-10 3-9 | 64 68 UT SUN V 3PM-A 0-1 4-6 0-0 2-4 0-2 | Officials: Site: Moh Attendan S. SEATTL FTM-A 0-0 0-0 0-0 0-0 2-3 3-4 | June Cou egan Sur ce: 9,341 E OFF 0 0 4 2 0 | REBOUNDS DEF 2 5 3 3 1 | TOT 2 5 7 5 1 | AST 0 0 1 0 7 | PF 1 3 2 1 4 | 0 4 0 3 1 | 2 2 3 2 2 | 1 2 1 0 0 | (3 1 1 |
| Seattle Connecticut GAME 2 – OCTO SUN Palmer-Daniel Sales McWilliams- Franklin Douglas Whalen Brungo | P F F C G | 29 33 ,2004 — (MIN 14 35 32 37 30 7 | 35 35 FGM-A 0-2 14-22 1-11 5-10 3-9 0-0 | 64 68 UT SUN V 3PM-A 0-1 4-6 0-0 2-4 0-2 0-0 | Officials: Site: Moh Attendan S. SEATTL FTM-A 0-0 0-0 0-0 0-0 0-0 2-3 3-4 0-0 | June Cou egan Sur ce: 9,341 E OFF 0 0 4 2 0 0 0 | REBOUNDS DEF 2 5 3 3 1 0 | TOT 2 5 7 5 1 0 | AST 0 0 1 0 7 0 | PF 1 3 2 1 4 1 | 0 4 0 3 1 0 | 2 2 3 2 2 0 | 1 2 1 0 0 0 | (3 1 1 0 0 0 |
| Seattle Connecticut GAME 2 – OCTO SUN Palmer-Daniel Sales McWilliams- Franklin Douglas Whalen Brungo Jones | P F F C G | 29 33 ,2004 — (MIN 14 35 32 37 30 7 21 | 35 35 FGM-A 0-2 14-22 1-11 5-10 3-9 0-0 0-2 | 64 68 UT SUN V 3PM-A 0-1 4-6 0-0 2-4 0-2 0-0 0-0 0-0 | Officials: Site: Moh Attendan S. SEATTL FTM-A 0-0 0-0 0-0 0-0 2-3 3-4 0-0 1-2 | June Cou egan Sur ce: 9,341 E OFF 0 0 4 2 0 0 0 1 | REBOUNDS DEF 2 5 3 3 1 0 1 | TOT 2 5 7 5 1 0 2 | AST 0 0 1 0 7 0 2 | PF 1 3 2 1 4 1 1 | 0 4 0 3 1 0 1 | 2 2 3 2 2 0 3 | 1 2 1 0 0 0 0 | (3 1, 0 (1 |
| Seattle Connecticut GAME 2 – OCTOI SUN Palmer-Daniel Sales McWilliams- Franklin Douglas Whalen Brungo Jones Black | P F F C G | 29 33 2004 — (MIN 14 35 32 37 30 7 21 12 | 35 35 FGM-A 0-2 14-22 1-11 5-10 3-9 0-0 0-2 1-3 | 64 68 UT SUN V 3PM-A 0-1 4-6 0-0 2-4 0-2 0-0 0-0 0-0 0-0 0-0 | Officials: Site: Moh Attendan S. SEATTL FTM-A 0-0 0-0 0-0 0-0 2-3 3-4 0-0 1-2 0-0 | June Cou egan Sur ce: 9,341 E OFF 0 0 4 2 0 0 4 2 0 0 1 0 | Rebounds REBOUNDS DEF 2 5 3 3 3 1 0 0 1 3 | TOT 2 5 7 5 1 0 2 3 | AST 0 0 1 0 7 0 2 0 | PF 1 3 2 1 4 1 1 2 | 0 4 0 3 1 0 1 0 | 2 2 3 2 2 0 3 2 | 1 2 1 0 0 0 0 0 | 0 3: 14 9 0 1 2 |
| Seattle Connecticut GAME 2 – OCTO SUN Palmer-Daniel Sales McWilliams- Franklin Douglas Whalen Brungo Jones Black Willingham | P F F C G | 29 33 2004 — (MIN 14 35 32 37 30 7 21 12 12 | 35 35 FGM-A 0-2 14-22 1-11 5-10 3-9 0-0 0-2 | 64 68 UT SUN V 3PM-A 0-1 4-6 0-0 2-4 0-2 0-0 0-0 0-0 | Officials: Site: Moh Attendan S. SEATTL FTM-A 0-0 0-0 0-0 0-0 2-3 3-4 0-0 1-2 | June Cou egan Sur ce: 9,341 E OFF 0 0 4 2 0 0 0 1 | REBOUNDS DEF 2 5 3 3 1 0 1 | TOT 2 5 7 5 1 0 2 | AST 0 0 1 0 7 0 2 | PF 1 3 2 1 4 1 1 | 0 4 0 3 1 0 1 | 2 2 3 2 2 0 3 | 1 2 1 0 0 0 0 | (3 1, 0 (1 |
| Seattle Connecticut GAME 2 – OCTO SUN Palmer-Daniel Sales McWilliams- Franklin Douglas Whalen Brungo Jones Black Willingham Derevjanik | P F F C G | 29 33 MIN 14 35 32 37 30 7 21 12 12 12 DNP | 35 35 FGM-A 0-2 14-22 1-11 5-10 3-9 0-0 0-2 1-3 | 64 68 UT SUN V 3PM-A 0-1 4-6 0-0 2-4 0-2 0-0 0-0 0-0 0-0 0-0 | Officials: Site: Moh Attendan S. SEATTL FTM-A 0-0 0-0 0-0 0-0 2-3 3-4 0-0 1-2 0-0 | June Cou egan Sur ce: 9,341 E OFF 0 0 4 2 0 0 4 2 0 0 1 0 | Rebounds REBOUNDS DEF 2 5 3 3 3 1 0 0 1 3 | TOT 2 5 7 5 1 0 2 3 | AST 0 0 1 0 7 0 2 0 | PF 1 3 2 1 4 1 1 2 | 0 4 0 3 1 0 1 0 | 2 2 3 2 2 0 3 2 | 1 2 1 0 0 0 0 0 | |
| Seattle Connecticut GAME 2 – OCTO SUN Palmer-Daniel Sales McWilliams- Franklin Douglas Whalen Brungo Jones Black Willingham | P F F C G | 29 33 2004 — (MIN 14 35 32 37 30 7 21 12 12 | 35 35 FGM-A 0-2 14-22 1-11 5-10 3-9 0-0 0-2 1-3 | 64 68 UT SUN V 3PM-A 0-1 4-6 0-0 2-4 0-2 0-0 0-0 0-0 0-0 0-0 | Officials: Site: Moh Attendan S. SEATTL FTM-A 0-0 0-0 0-0 0-0 2-3 3-4 0-0 1-2 0-0 | June Cou egan Sur ce: 9,341 E OFF 0 0 4 2 0 0 4 2 0 0 1 0 | Rebounds REBOUNDS DEF 2 5 3 3 3 1 0 0 1 3 | TOT 2 5 7 5 1 0 2 3 | AST 0 0 1 0 7 0 2 0 | PF 1 3 2 1 4 1 1 2 | 0 4 0 3 1 0 1 0 | 2 2 3 2 2 0 3 2 | 1 2 1 0 0 0 0 0 | |
| Seattle Connecticut GAME 2 – OCTO SUN Palmer-Daniel Sales McWilliams- Franklin Douglas Whalen Brungo Jones Black Willingham Derevjanik Futrell | P F F C G | 29 33 2004 — (14 35 32 37 30 7 21 12 12 DNP DNP | 35 35 FGM-A 0-2 14-22 1-11 5-10 3-9 0-0 0-2 1-3 2-5 | 64 68 3PM-A 0-1 4-6 0-0 2-4 0-2 0-0 0-0 0-0 0-0 0-0 | Officials: Site: Moh Attendan S. SEATTL FTM-A 0-0 0-0 0-0 2-3 3-4 0-0 1-2 0-0 1-1 | June Cou egan Sur ce: 9,341 E OFF 0 0 4 2 0 0 4 2 0 0 1 0 1 | REBOUNDS DEF 2 5 3 3 1 0 1 3 3 3 3 3 | TOT 2 5 7 5 1 0 2 3 4 | AST 0 0 1 0 7 0 2 0 0 0 | PF 1 3 2 1 4 1 1 2 0 | 0 4 0 3 1 0 1 0 0 | 2 3 2 2 0 3 2 0 | 1 2 1 0 0 0 0 0 0 | |
| Seattle Connecticut GAME 2 – OCTO SUN Palmer-Daniel Sales McWilliams- Franklin Douglas Whalen Brungo Jones Black Willingham Derevjanik Futrell | P F F C G | 29 33 2004 — (14 35 32 37 30 7 21 12 12 DNP DNP | 35 35 FGM-A 0-2 14-22 1-11 5-10 3-9 0-0 0-2 1-3 2-5 | 64 68 3PM-A 0-1 4-6 0-0 2-4 0-2 0-0 0-0 0-0 0-0 0-0 | Officials: Site: Moh Attendan S. SEATTL FTM-A 0-0 0-0 0-0 2-3 3-4 0-0 1-2 0-0 1-1 | June Cou egan Sur ce: 9,341 E OFF 0 0 4 2 0 0 4 2 0 0 1 0 1 | Arena (sellout) REBOUINDS DEF 2 5 3 3 3 1 0 1 0 1 3 3 3 2 1 | TOT 2 5 7 5 1 0 2 3 4 | AST 0 0 1 0 7 0 2 0 0 0 | PF 1 3 2 1 4 1 1 2 0 | 0 4 0 3 1 0 1 0 0 | 2 3 2 2 0 3 2 0 | 1 2 1 0 0 0 0 0 0 | (3 1 ((1 (1 ((1) (1))))))))))))) |
| Seattle Connecticut GAME 2 – OCTOI SUN Palmer-Daniel Sales McWilliams- Franklin Douglas Whalen Brungo Jones Black Willingham Derevjanik Futrell TOTALS STORM Jackson | P F G G G F | 29 33 2004 — (MIN 14 35 32 37 30 7 21 12 12 12 12 DNP 200 MIN 37 | 35 35 FGM-A 0-2 14-22 1-11 5-10 3-9 0-0 0-2 1-3 2-5 26-64 | 64 68 UT SUN V 3PM-A 0-1 4-6 0-0 2-4 0-0 2-4 0-0 0-0 0-0 0-0 0-0 0-0 0-0 0-0 6-13 3PM-A 1-1 | Officials: Site: Moh Attendan S. SEATTL FTM-A 0-0 0-0 2-3 3-4 0-0 1-2 0-0 1-1 1-1 7-10 FTM-A 4-4 | June Cou egan Sur ce: 9,341 OFF 0 0 4 2 0 0 0 4 2 0 0 0 1 1 0 1 8 8 | Arena (seliout) DEF 2 5 3 3 1 0 1 3 3 1 0 1 3 3 2 1 2 1 2 1 8 REBOUINDS 2 2 1 8 REBOUINDS 2 9 | TOT 2 5 7 5 1 0 2 3 4 29 TOT 11 | AST 0 0 1 0 7 0 2 0 0 0 0 10 10 | PF 1 3 2 1 4 1 1 2 0 15 PF 1 | 0 4 0 3 1 0 1 0 0 9 9 5 1 | 2 2 3 2 0 3 2 0 16 T0 2 | 1 2 1 0 0 0 0 0 0 0 0 0 4 BS 1 | (3 1 ((1 2 2 2 2 2 2 2 2 2 2 2 2 2 2 2 2 |
| Seattle Connecticut GAME 2 – OCTO SUN Palmer-Daniel Sales McWilliams- Franklin Douglas Whalen Brungo Jones Black Willingham Derevjanik Futrell TOTALS STORM Jackson Sam | P F G G G F F | 29 33 2004 — (MIN 14 35 32 37 30 7 21 12 12 12 12 DNP DNP 200 MIN 37 29 | 35 35 FGM-A 0-2 14-22 1-11 5-10 3-9 0-0 0-2 1-3 2-5 Z6-64 FGM-A 5-15 1-6 | 64 68 UT SUN V 3PM-A 0-1 4-6 0-0 2-4 0-2 0-0 0-0 0-0 0-0 0-0 0-0 0-0 0-0 6-13 3PM-A 1-1 0-0 | 0fficials: Site: Moh Attendan S. SEATTL FTM-A 0-0 0-0 0-0 2-3 3-4 0-0 1-2 0-0 1-1 7-10 FTM-A 4-4 0-0 | June Cou egan Sur ce: 9,341 OFF 0 0 4 2 2 0 0 4 2 2 0 0 1 1 0 1 1 8 8 | Arena (sellout) DEF 2 5 3 3 3 1 0 1 3 3 3 1 0 1 3 3 3 2 1 8 8 8 9 8 8 8 9 3 | TOT 2 5 7 5 1 0 2 3 4 29 TOT 11 4 | AST 0 0 1 0 7 0 2 0 0 0 10 10 | PF 1 3 2 1 4 1 2 0 15 PF 1 4 | 0 4 0 3 1 0 1 0 0 9 9 5 7 1 2 | 2 2 3 2 0 3 2 0 0 16 T0 2 2 | 1 2 1 0 0 0 0 0 0 0 0 0 0 0 0 0 0 0 0 0 | () 3 1. () () () () 1 2 2 5 6 6 9 1 1. 2 2 5 |
| Seattle Connecticut GAME 2 – OCTO SUN Palmer-Daniel Sales McWilliams- Franklin Douglas Whalen Brungo Jones Black Willingham Derevjanik Futrell TOTALS STORM Jackson Sam Vodichkova | P F G G G F F C | 29 33 2004 — (MIN 14 35 32 37 30 7 21 12 12 DNP DNP 200 MIN 37 29 22 | 35 35 FGM-A 0-2 14-22 1-11 5-10 3-9 0-0 0-2 1-3 2-5 26-64 FGM-A 5-15 1-6 2-9 | 64 68 UT SUN V 3PM-A 0-1 4-6 0-0 2-4 0-0 2-4 0-0 0-0 0-0 0-0 0-0 6-13 3PM-A 1-1 0-0 0-0 | Officials: Site: Moh Attendan S. SEATTL FTM-A 0-0 0-0 0-0 2-3 3-4 0-0 1-2 0-0 1-1 1-1 7-10 FTM-A 4-4 0-0 1-2 | June Cou egan Sur ce: 9,341 OFF 0 0 4 2 0 0 4 2 0 0 1 1 0 1 8 0 FF 2 1 4 | Arena (sellout) DEF 2 5 3 3 3 1 0 1 3 3 3 1 0 1 3 3 3 21 REBOUNDS DEF 9 3 3 1 | TOT 2 5 7 5 1 0 2 3 4 29 TOT 11 4 5 | AST 0 0 1 0 7 0 2 0 0 0 10 10 | PF 1 3 2 1 4 1 1 2 0 15 PF 1 4 2 0 PF 1 3 2 1 4 1 1 2 0 PF 1 3 2 1 4 1 2 1 4 1 2 1 4 1 2 1 4 1 2 1 4 1 2 1 4 1 2 1 4 1 2 1 4 1 2 1 4 1 2 1 4 1 2 0 PF PF PF PF PF PF PF PF PF PF PF PF PF PF PF PF PF PF PF PF PF PF PF PF PF PF PF PF PF PF PF PF PF PF PF PF PF PF PF PF PF PF PF PF PF PF PF PF PF PF PF PF PF PF PF PF PF PF PF PF PF PF PF PF PF PF PF PF PF PF PF PF PF PF PF PF PF PF PF PF PF PF PF PF PF PF PF PF PF PF PF PF PF PF PF PF PF PF PF PF PF PF PF PF PF PF PF PF PF PF PF PF PF PF PF PF PF PF PF PF PF PF PF PF PF PF PF PF PF PF PF PF PF PF PF PF PF PF PF PF PF PF PF PF PF PF PF PF PF PF PF PF PF PF PF PF PF PF PF PF PF PF PF PF PF PF PF PF PF PF PF PF PF PF PF PF PF PF PF PF PF PF PF PF PF PF PF PF PF PF PF PF PF PF PF PF PF PF PF PF PF PF PF PF PF PF PF PF PF PF PF PF PF PF PF PF PF PF PF PF PF PF PF PF PF PF PF PF PF PF PF PF PF PF PF PF PF PF PF PF PF PF PF PF PF PF PF PF PF PF PF PF PF PF PF PF PF PF PF PF PF PF PF PF PF PF PF PF PF PF PF PF PF PF PF PF PF PF PF PF PF PF PF PF PF PF PF PF PF PF PF PF PF PF PF PF PF PF PF PF PF PF PF | 0 4 0 3 1 0 1 0 0 9 9 | 2 2 3 2 2 0 3 2 0 16 T0 2 2 2 2 | 1 2 1 0 0 0 0 0 0 0 0 0 0 0 0 0 0 0 0 0 | () 3 1. () () () () () () () () () () () () () |
| Seattle Connecticut GAME 2 – OCTO SUN Palmer-Daniel Sales McWilliams- Franklin Douglas Whalen Brungo Jones Black Willingham Derevjanik Futrell TOTALS STORM Jackson Sam Vodichkova Bird | P F F G G F F C G | 29 33 2004 — (MIN 14 35 32 37 30 7 21 12 12 20 NP 200 MIN 37 29 20 31 | 35 35 CONNECTIC FGM-A 0-2 14-22 1-11 5-10 3-9 0-0 0-2 1-3 2-5 26-64 FGM-A 5-15 1-6 2-9 2-6 | 64 68 UT SUN V 3PM-A 0-1 4-6 0-0 2-4 0-2 0-0 0-0 0-0 0-0 0-0 0-0 6-13 3PM-A 1-1 0-0 0-0 0-3 | Officials: Site: Moh Attendan S. SEATTL FTM-A 0-0 0-0 0-0 2-3 3-4 0-0 1-2 0-0 1-1 1-1 7-10 FTM-A 4-4 0-0 1-2 6-7 | June Cou egan Sur ce: 9,341 OFF 0 0 4 2 0 0 0 1 1 0 1 8 0 0 7 1 8 0 0 7 1 0 0 1 1 0 0 0 1 1 0 0 1 1 0 0 1 1 0 0 7 4 1 1 0 7 4 1 1 0 7 8 1 1 1 1 1 1 1 1 1 1 1 1 1 1 1 1 1 1 | Arena (sellout) DEF 2 5 3 3 3 1 0 1 3 3 1 0 1 3 3 7 21 REBOUNDS DEF 9 3 1 3 8 1 8 1 9 3 3 | TOT 2 5 7 7 5 1 0 2 3 4 29 TOT 11 4 5 3 | AST 0 1 0 7 0 2 0 0 0 0 10 10 | PF 1 3 2 1 4 1 1 2 0 15 PF 1 4 2 0 | 0 4 0 3 1 0 1 0 0 9 9 5 7 1 2 0 3 | 2 2 3 2 2 0 3 2 0 0 16 10 2 2 2 2 2 | 1 2 1 0 0 0 0 0 0 0 0 0 0 0 0 0 0 0 0 0 | () 3 2 2 1 1 2 2 5 5 6 6 9 1 1 2 2 5 5 7 1 1 2 2 5 1 1 1 2 2 5 1 1 2 2 5 1 1 1 2 2 5 1 1 1 1 |
| Seattle Connecticut GAME 2 – OCTOI SUN Palmer-Daniel Sales McWilliams- Franklin Douglas Whalen Brungo Jones Black Willingham Derevjanik Futrell TOTALS STORM Jackson Sam Vodichkova Bird Lennox | P F G G G F F C | 29 33 2004 — (MIN 14 35 32 37 30 7 21 12 12 12 12 DNP 200 MIN 37 29 22 31 31 | 35 35 FGM-A 0-2 14-22 1-11 5-10 3-9 0-0 0-2 1-3 2-5 26-64 FGM-A 5-15 1-6 2-9 2-6 2-9 2-6 11-16 | 64 68 UT SUN V 3PM-A 0-1 4-6 0-0 2-4 0-0 0-0 0-0 0-0 0-0 0-0 0-0 0-0 6-13 3PM-A 1-1 0-0 0-3 0-0 | Officials: Site: Moh Attendan S. SEATTL FTM-A 0-0 0-0 2-3 3-4 0-0 1-2 0-0 1-1 1-1 7-10 FTM-A 4-4 0-0 1-2 6-7 5-5 | June Cou egan Sur ce: 9,341 OFF 0 0 4 2 0 0 4 2 0 0 1 0 1 1 8 8 0 FF 2 1 4 4 0 0 | Arena (seliout) DEF 2 5 3 3 3 1 0 1 3 3 7 2 1 REBOUNDS DEF 9 3 1 1 3 2 | TOT 2 5 7 5 1 0 2 3 4 29 TOT 11 4 5 3 2 | AST 0 0 1 0 2 0 0 0 0 0 0 0 0 0 0 0 0 0 0 0 | PF 1 3 2 1 4 1 1 2 0 15 PF 1 4 2 0 3 | 0 4 0 3 1 0 1 0 0 9 9 5T 1 2 0 3 1 | 2 2 3 2 2 0 3 2 0 0 16 TO 2 2 2 2 2 2 4 | 1 2 1 0 0 0 0 0 0 0 0 0 0 4 BS 1 0 2 0 0 | () 3 2 2 1 1 2 2 5 5 6 6 9 1 1 2 2 5 5 6 9 1 1 2 2 5 1 1 2 2 5 1 1 2 2 5 5 1 1 1 2 2 5 5 1 1 1 2 5 5 1 1 1 1 |
| Seattle Connecticut GAME 2 – OCTO SUN Palmer-Daniel Sales McWilliams- Franklin Douglas Whalen Brungo Jones Black Willingham Derevjanik Futrell TOTALS STORM Jackson Sam Vodichkova Bird Lennox Burse | P F F G G F F C G | 29 33 2004 — (MIN 14 35 32 37 30 7 21 12 12 12 12 DNP 200 20 0 7 7 21 12 12 20 20 20 20 31 31 12 | 35 35 FGM-A 0-2 14-22 1-11 5-10 3-9 0-0 0-2 1-3 2-5 26-64 FGM-A 5-15 1-6 2-9 2-6 11-16 2-9 2-6 11-16 2-9 2-6 11-16 | 64 68 UT SUN V 3PM-A 0-1 4-6 0-0 2-4 0-2 0-0 0-0 0-0 0-0 0-0 0-0 0-0 6-13 3PM-A 1-1 0-0 0-0 0-0 0-0 0-0 | Officials: Site: Moh Attendan S. SEATTL FTM-A 0-0 0-0 2-3 3-4 0-0 1-2 0-0 1-1 7-10 FTM-A 4-4 0-0 1-2 6-7 5-5 0-0 | June Cou egan Sur ce: 9,341 OFF 0 0 0 4 2 0 0 0 4 2 0 0 0 1 1 8 OFF 2 1 4 0 0 1 | Arena (sellout) DEF 2 5 3 3 3 3 1 0 1 3 3 3 2 1 REBOUNDS DEF 9 9 3 1 3 2 1 3 2 2 2 | TOT 2 5 7 5 1 0 2 3 4 29 TOT 11 4 5 3 2 2 3 | AST 0 0 1 0 7 0 2 0 0 0 10 10 10 2 3 2 1 1 0 | PF 1 3 2 1 4 1 2 0 15 PF 1 4 2 0 S PF 1 4 2 0 S S S S S S S S | 0 4 0 3 1 0 1 0 0 9 9 5 7 1 2 0 3 1 2 | 2 2 3 2 2 0 3 2 0 0 16 T0 2 2 2 2 2 2 4 1 | 1 2 1 0 0 0 0 0 0 0 0 0 0 0 8 5 1 0 2 0 0 1 | () 3 2 2 2 2 2 2 2 2 2 2 2 2 2 2 2 2 2 2 |
| Seattle Connecticut GAME 2 – OCTO SUN Palmer-Daniel Sales McWilliams- Franklin Douglas Whalen Brungo Jones Black Willingham Derevjanik Futrell TOTALS STORM Jackson Sam Vodichkova Bird Lennox Burse Thompson | P F F G G F F C G | 29 33 2004 — (MIN 14 35 32 37 30 7 21 12 12 DNP DNP 200 X NP 200 X X 13 12 22 31 31 12 13 | 35 35 FGM-A 0-2 14-22 1-11 5-10 3-9 0-0 0-2 1-3 2-5 26-64 FGM-A 5-15 1-6 2-9 2-6 11-16 0-4 3-3 | 64 68 UT SUN V 3PM-A 0-1 4-6 0-0 2-4 0-2 0-0 0-0 0-0 0-0 0-0 0-0 6-13 3PM-A 1-1 0-0 0-0 0-0 0-0 0-0 0-0 0-0 0-0 2-2 | Officials: Site: Moh Attendan S. SEATTL FTM-A 0-0 0-0 2-3 3-4 0-0 1-2 0-0 1-2 0-0 1-1 1-1 7-10 FTM-A 4-4 0-0 1-2 6-7 5-5 0-0 0-0 0-0 | June Cou egan Sur ce: 9,341 OFF 0 0 4 2 0 0 0 4 2 0 0 0 1 1 0 0 1 1 8 OFF 2 1 4 0 0 0 1 1 | Arena (sellout) REBOUNDS DEF 2 3 1 0 1 3 3 2 3 1 0 1 3 21 REBOUNDS DEF 9 3 1 3 2 2 2 2 | TOT 2 5 7 5 1 0 2 3 4 29 TOT 11 4 5 3 2 2 3 3 | AST 0 0 1 0 7 0 2 0 0 0 0 10 10 10 | PF 1 3 2 1 4 1 1 2 0 15 PF 1 4 2 0 3 0 2 | 0 4 0 3 1 0 0 0 9 9 9 5 7 1 2 0 3 1 2 1 2 1 | 2 2 3 2 2 0 3 2 0 0 16 T0 2 2 2 2 2 2 2 2 4 1 2 | 1 2 1 0 0 0 0 0 0 0 0 0 0 4 BS 1 0 2 0 0 1 0 | () 3 2 2 2 3 2 2 3 2 2 5 6 6 6 7 7 2 5 5 6 6 7 7 7 7 7 7 7 7 7 7 7 7 7 7 7 7 |
| Seattle Connecticut GAME 2 – OCTO SUN Palmer-Daniel Sales McWilliams- Franklin Douglas Whalen Brungo Jones Black Willingham Derevjanik Futrell TOTALS STORM Jackson Sam Vodichkova Bird Lennox Burse Thompson Bevilaqua | P F F G G F F C G | 29 33 2004 — (MIN 14 35 32 37 30 7 21 12 12 12 12 22 200 MIN 37 29 200 MIN 37 29 22 31 31 12 31 21 31 23 31 | 35 35 FGM-A 0-2 14-22 1-11 5-10 3-9 0-0 0-2 1-3 2-5 26-64 FGM-A 5-15 1-6 2-9 2-6 11-16 0-4 3-3 0-2 | 64 68 UT SUN V 3PM-A 0-1 4-6 0-0 2-4 0-2 0-0 0-0 0-0 0-0 0-0 0-0 6-13 3PM-A 1-1 0-0 0-0 0-3 0-0 0-3 0-0 0-2-2 0-0 | Officials: Site: Moh Attendan S. SEATTL FTM-A 0-0 0-0 0-0 2-3 3-4 0-0 1-2 0-0 1-1 1-1 7-10 FTM-A 4-4 0-0 1-2 6-7 5-5 0-0 0-0 0-0 0-0 | June Cou egan Sur ce: 9,341 OFF 0 0 4 2 0 0 4 2 0 0 1 1 0 1 8 0 FFF 2 1 4 0 0 1 1 0 0 1 | Arena (sellout) DEF 2 5 3 3 3 1 0 1 3 3 7 2 1 8 REBOUNDS DEF 9 3 3 1 3 2 2 1 3 2 2 2 2 2 1 | TOT 2 5 7 5 1 0 2 3 4 29 TOT 11 4 5 3 2 2 3 3 1 | AST 0 1 0 7 0 2 0 0 0 0 0 0 0 0 0 0 0 0 0 0 0 0 | PF 1 3 2 1 4 1 1 2 0 15 PF 1 4 2 0 3 0 2 2 | 0 4 0 3 1 0 0 9 9 5 7 1 2 0 3 1 2 1 0 | 2 2 3 2 2 0 3 2 0 0 16 10 2 2 2 2 2 4 1 2 1 | 1 2 1 0 0 0 0 0 0 0 0 0 0 4 BS 1 0 0 0 0 1 0 0 0 | () 3 2 2 2 2 2 2 2 2 2 2 2 2 2 2 2 2 2 2 |
| Seattle Connecticut GAME 2 – OCTO SUN Palmer-Daniel Sales Franklin Douglas Whalen Brungo Jones Black Willingham Derevjanik Futrell TOTALS STORM Jackson Sam Vodichkova Bird Lennox Burse Thompson Bevilaqua Edwards | P F F G G F F C G | 29 33 2004 — (MIN 14 35 32 37 30 7 21 12 12 12 12 12 200 MIN 200 MIN 37 29 22 31 31 12 13 31 12 13 4 8 | 35 35 FGM-A 0-2 14-22 1-11 5-10 3-9 0-0 0-2 1-3 2-5 26-64 FGM-A 5-15 1-6 2-9 2-6 11-16 0-4 3-3 0-2 0-0 | 64 68 UT SUN V 3PM-A 0-1 4-6 0-0 2-4 0-0 0-0 0-0 0-0 0-0 0-0 0-0 0-0 6-13 3PM-A 1-1 0-0 0-3 0-0 0-0 0-0 0-0 0-0 0-0 0-0 0-0 | Officials: Site: Moh Attendan S. SEATTL FTM-A 0-0 0-0 2-3 3-4 0-0 1-2 0-0 1-1 1-1 7-10 FTM-A 4-4 0-0 1-2 6-7 5-5 0-0 0-0 0-0 0-0 0-0 | June Cou egan Sur ce: 9,341 OFFF 0 0 0 4 2 0 0 0 4 2 0 0 1 0 1 1 8 OFF 2 1 1 4 0 0 1 1 0 1 1 0 1 1 0 0 1 1 0 0 1 1 | Arena (seliout) DEF 2 5 3 3 1 0 1 3 3 7 2 1 8 REBOUNDS DEF 9 3 1 3 2 2 2 2 2 2 1 0 | TOT 2 5 7 5 1 0 2 3 4 29 TOT 11 4 5 3 2 3 3 1 0 | AST 0 0 1 0 2 0 0 0 0 0 0 0 0 0 0 0 0 0 0 0 | PF 1 3 2 1 4 1 1 2 0 15 PF 1 4 2 0 3 0 2 2 2 2 | 0 4 0 3 1 0 0 0 9 9 5 7 1 2 0 3 1 2 1 0 0 0 | 2 2 3 2 2 0 16 10 2 2 2 2 2 2 4 1 2 2 4 1 0 | 1 2 1 0 0 0 0 0 0 4 BS 1 0 2 0 0 1 0 0 0 0 0 0 0 0 0 0 0 0 0 | () 3 2 2 2 2 0 0 0 0 0 0 0 0 0 0 0 0 0 0 0 |
| Seattle Connecticut GAME 2 – OCTO SUN Palmer-Daniel Sales McWilliams- Franklin Douglas Whalen Brungo Jones Black Willingham Derevjanik Futrell TOTALS STORM Jackson Sam Vodichkova Bird Lennox Burse Thompson Bevilaqua Edwards Barnes | P F F G G F F C G | 29 33 2004 — (MIN 14 35 32 37 30 7 21 12 12 DNP 200 MIN 37 29 22 31 31 12 12 12 12 12 DNP 200 4 4 37 30 7 21 12 12 12 12 20 20 20 20 4 4 37 30 7 21 12 12 12 20 20 20 20 20 20 20 20 20 2 | 35 35 FGM-A 0-2 14-22 1-11 5-10 3-9 0-0 0-2 1-3 2-5 26-64 FGM-A 5-15 1-6 2-9 2-6 11-16 0-4 3-3 0-2 | 64 68 UT SUN V 3PM-A 0-1 4-6 0-0 2-4 0-2 0-0 0-0 0-0 0-0 0-0 0-0 6-13 3PM-A 1-1 0-0 0-0 0-3 0-0 0-3 0-0 0-2-2 0-0 | Officials: Site: Moh Attendan S. SEATTL FTM-A 0-0 0-0 0-0 2-3 3-4 0-0 1-2 0-0 1-1 1-1 7-10 FTM-A 4-4 0-0 1-2 6-7 5-5 0-0 0-0 0-0 0-0 | June Cou egan Sur ce: 9,341 OFF 0 0 4 2 0 0 4 2 0 0 1 1 0 1 8 0 FFF 2 1 4 0 0 1 1 0 0 1 | Arena (sellout) DEF 2 5 3 3 3 1 0 1 3 3 7 2 1 8 REBOUNDS DEF 9 3 3 1 3 2 2 1 3 2 2 2 2 2 1 | TOT 2 5 7 5 1 0 2 3 4 29 TOT 11 4 5 3 2 2 3 3 1 | AST 0 1 0 7 0 2 0 0 0 0 0 0 0 0 0 0 0 0 0 0 0 0 | PF 1 3 2 1 4 1 1 2 0 15 PF 1 4 2 0 3 0 2 2 | 0 4 0 3 1 0 0 9 9 5 7 1 2 0 3 1 2 1 0 | 2 2 3 2 2 0 3 2 0 0 16 10 2 2 2 2 2 4 1 2 1 | 1 2 1 0 0 0 0 0 0 0 0 0 0 4 BS 1 0 0 0 0 1 0 0 0 | () 3 2 2 2 2 0 0 0 0 0 0 0 0 0 0 0 0 0 0 0 |
| Seattle Connecticut GAME 2 – OCTO SUN Palmer-Daniel Sales McWilliams- Franklin Douglas Whalen Brungo Jones Black Willingham Derevjanik Futreli Black Willingham Derevjanik Futreli Jackson Storm Jackson Sam Vodichkova Bird Lennox Burse Thompson Bevilaqua Edwards Barnes Greco | P F F G G F F C G | 29 33 2004 — (MIN 14 35 32 37 30 7 21 12 12 12 12 DNP DNP 200 | 35 35 FGM-A 0-2 14-22 1-11 5-10 3-9 0-0 0-2 1-3 2-5 26-64 FGM-A 5-15 1-6 2-9 2-6 11-16 2-9 2-6 11-16 2-9 2-6 11-16 2-9 2-6 11-6 1-6 1-6 1-6 1-6 1-6 1-6 1-6 1-6 | 64 68 3PM-A 0-1 4-6 0-0 2-4 0-2 0-0 0-0 0-0 0-0 0-0 0-0 6-13 3PM-A 1-1 0-0 0-0 0-0 0-3 3 0-0 0-0 0-2 2-2 0-0 0-0 0-0 0-0 2-2 0-0 0-0 | Officials: Site: Moh Attendan S. SEATTL FTM-A 0-0 0-0 2-3 3-4 0-0 1-2 0-0 1-2 0-0 1-1 7-10 FTM-A 4-4 0-0 1-2 6-7 5-5 0-0 0-0 1-2 6-7 5-5 0-0 0-0 0-0 0-0 0-0 0-0 0-0 0-0 0-0 | June Cou egan Sur ce: 9,341 OFF 0 0 4 2 0 0 0 4 2 0 0 0 1 1 0 0 1 1 8 OFF 2 1 4 0 0 0 1 1 1 0 0 0 | Arena (sellout) DEF 2 5 3 3 3 1 0 1 3 3 3 1 0 1 3 3 3 2 2 2 2 1 3 2 2 2 2 1 0 0 0 | TOT 2 5 7 5 1 0 2 3 4 29 7 5 1 0 2 3 4 29 7 7 5 1 0 2 3 4 4 29 | AST 0 0 1 0 7 0 2 0 0 0 0 10 10 1 0 0 1 0 0 0 | PF 1 3 2 1 4 1 1 2 0 15 PF 1 4 2 0 3 0 2 2 2 0 | 0 4 0 3 1 0 0 0 9 9 9 5 7 1 2 0 3 1 2 0 3 1 2 1 0 0 3 1 0 0 0 0 | 2 2 3 2 2 0 16 T0 2 2 2 2 2 2 4 1 2 1 0 0 | 1 2 1 0 0 0 0 0 0 4 BS 1 0 2 0 0 1 0 0 0 0 0 0 0 0 0 0 0 0 0 | () 33 2 2 () () () () () () () () () () () () () |
| Seattle Connecticut GAME 2 – OCTO SUN Palmer-Daniel Sales McWilliams- Franklin Douglas Whalen Brungo Jones Black Willingham Derevjanik Futrell TOTALS STORM Jackson Sam Vodichkova Bird Lennox Burse Thompson Bevilaqua Edwards Barnes | P F F G G F F C G | 29 33 2004 — (MIN 14 35 32 37 30 7 21 12 12 DNP 200 MIN 37 29 22 31 31 12 12 12 12 12 DNP 200 4 4 37 30 7 21 12 12 12 12 20 20 20 20 37 30 7 21 12 12 12 12 12 20 20 20 20 20 20 20 20 20 2 | 35 35 FGM-A 0-2 14-22 1-11 5-10 3-9 0-0 0-2 1-3 2-5 26-64 FGM-A 5-15 1-6 2-9 2-6 11-16 0-4 3-3 0-2 0-0 | 64 68 UT SUN V 3PM-A 0-1 4-6 0-0 2-4 0-0 0-0 0-0 0-0 0-0 0-0 0-0 0-0 6-13 3PM-A 1-1 0-0 0-3 0-0 0-0 0-3 0-0 0-0 0-0 2-2 0-0 0-0 | Officials: Site: Moh Attendan S. SEATTL FTM-A 0-0 0-0 2-3 3-4 0-0 1-2 0-0 1-1 1-1 7-10 FTM-A 4-4 0-0 1-2 6-7 5-5 0-0 0-0 0-0 0-0 0-0 | June Cou egan Sur ce: 9,341 OFFF 0 0 0 4 2 0 0 0 4 2 0 0 1 0 1 1 8 OFF 2 1 1 4 0 0 1 1 0 1 1 0 1 1 0 0 1 1 0 0 1 1 | Arena (seliout) DEF 2 5 3 3 1 0 1 3 3 7 2 1 8 REBOUNDS DEF 9 3 1 3 2 2 2 2 2 2 1 0 | TOT 2 5 7 5 1 0 2 3 4 29 TOT 11 4 5 3 2 3 3 1 0 | AST 0 0 1 0 2 0 0 0 0 0 0 0 0 0 0 0 0 0 0 0 | PF 1 3 2 1 4 1 1 2 0 15 PF 1 4 2 0 3 0 2 2 2 2 | 0 4 0 3 1 0 0 0 9 9 5 7 1 2 0 3 1 2 1 0 0 0 | 2 2 3 2 2 0 16 10 2 2 2 2 2 2 4 1 2 2 4 1 0 | 1 2 1 0 0 0 0 0 0 4 BS 1 0 2 0 0 1 0 0 0 0 0 0 0 0 0 0 0 0 0 | |



SUN **OPPONENTS**

200 42

ConnecticutSun.com





GAME 3 - OCTOBER 12, 2004 - CONNECTICUT SUN VS. SEATTLE

| Seattle 37 37 74 Site: Key Arena Attendance: T/072 (sellout) Site: Key Arena Attendance: T/072 (sellout) Site: Key Arena Attendance: T/072 (sellout) 2004 EASTERN CONFERENCE FINALS CONNECTICUT SUN VS. NEW VORK FIELD GOALS FIELD GOALS 3-POINT FG FG FREE THROWS FG REBUINDS OF AST PF DQ SIL TO BLK PTS AVG McWilliams- Franklin 2 2 72 13 27 481 1 1 1000 5 7 7/14 8 11 19 4 3 0 3 6 1 32 16.0 Sales 2 2 71 6 19 316 2 11 182 100 10 1000 3 6 9 3 5 0 4 5 12 26 13.0 24 12.0 10 10.000 3 6 9 3 5 0 4 5 12.6 13.0 2 10 10 10.00 3 6 9 3 5 0 4 5 12.6 | | | | | | | | | | | | REBOU | | | | | | | | | | | | |
|--|---|------|------|---------|----|-------|------|---|-----------------------|-------------------|-----------|---------|---------|-----|----|----|-----|----|-----|-----|----|---|-----|------|
| Sales F 33 542 3-5 5-5 2 4 6 0 5 2 2 1 18 MCWIIIams- Daugias G 33 4-9 0-0 2-3 2 3 5 2 3 1 2 0 0 0 Daugias G 34 0-11 0-6 6-6 1 5 6 2 4 2 0 <td></td> <td>F</td> <td></td> <td></td> <td></td> <td></td> <td></td> <td></td> <td></td> <td>)</td> <td></td> <td></td> <td></td> | | | | | | | | | | | | | F | | | | | | | |) | | | |
| Willingtom- franklin C 33 4-9 0.0 2-3 2 3 1 2 0 10 Minifians- franklin G 34 0-11 0-6 6-66 1 5 2 2 3 1 2 0 0 0 Minifians- franklin G 35 3-9 0-2 4-7 0 1 1 2 3 1 2 0 0 6 Bungo 12 0-1 0-1 0-0 0 1 1 0 1 0 1 0 1 0 <t< td=""><td></td><td></td><td></td><td></td><td></td><td></td><td></td><td></td><td></td><td></td><td></td><td></td><td></td><td></td><td></td><td></td><td></td><td></td><td></td><td></td><td></td><td></td><td></td><td></td></t<> | | | | | | | | | | | | | | | | | | | | | | | | |
| Franklin C 35 4-9 0-0 6-5 2 5 2 3 5 2 3 1 2 0 0 0 Malen G 34 0-11 0-6 6-66 1 5 6 2 4 2 0 <td< td=""><td></td><td>F</td><td></td><td>33</td><td></td><td>5-12</td><td>3-5</td><td></td><td>5-5</td><td>2</td><td>2</td><td>4</td><td></td><td>6</td><td>(</td><td>0</td><td>5</td><td></td><td>2</td><td>2</td><td></td><td>1</td><td></td><td>18</td></td<> | | F | | 33 | | 5-12 | 3-5 | | 5-5 | 2 | 2 | 4 | | 6 | (| 0 | 5 | | 2 | 2 | | 1 | | 18 |
| Minalen G 35 5-9 0-2 4-7 0 1 1 2 3 1 2 0 10 Jones 25 6-11 0-0 1 1 0 1 0 1 0 1 0 0 1 0 <th< td=""><td></td><td>C</td><td></td><td>33</td><td></td><td>4-9</td><td>0-0</td><td></td><td>2-3</td><td>2</td><td>2</td><td>3</td><td></td><td>5</td><td>1</td><td>2</td><td>3</td><td></td><td>1</td><td>2</td><td></td><td>0</td><td></td><td>10</td></th<> | | C | | 33 | | 4-9 | 0-0 | | 2-3 | 2 | 2 | 3 | | 5 | 1 | 2 | 3 | | 1 | 2 | | 0 | | 10 |
| Jones 25 6-11 0-0 0-1 2 1 3 1 2 1 3 0 12 0 10 1 0 1 0 1 0 1 0 1 0 1 0 1 0 1 0 1 0 1 0 | | | | | | | | | | | | | | | | | | | 2 | | | | | |
| Brango I2 0-1 0-1 0-0 3 2 5 0 0 1 0 1 0 2 0 0 1 0 2 0 0 1 0 2 0 0 1 0 2 0 0 0 1 0 2 0 | Whalen | G | | 35 | | 3-9 | 0-2 | | 4-7 | (|) | 1 | | 1 | 1 | 2 | 3 | | 1 | | | 0 | | 10 |
| Willingham 10 1-4 0-0 0-0 3 2 5 0 0 0 1 0 2 Back 7 0-1 0-1 0-0 0 1 0 1 0 </td <td>Jones</td> <td></td> <td></td> <td></td> <td></td> <td>6-11</td> <td>0-0</td> <td></td> <td>0-1</td> <td></td> <td></td> <td>1</td> <td></td> <td>3</td> <td></td> <td></td> <td>2</td> <td></td> <td>1</td> <td>3</td> <td></td> <td>0</td> <td></td> <td>12</td> | Jones | | | | | 6-11 | 0-0 | | 0-1 | | | 1 | | 3 | | | 2 | | 1 | 3 | | 0 | | 12 |
| Black 7 0-1 0-1 0-0 0 1 1 0 1 0 </td <td></td> | | | | | | | | | | | | | | | | | | | | | | | | |
| Futnell 2 1-1 0-0 0-0 < | | | | | | | | | | | | | | | | | | | - | | | | | |
| Derevalarik TOTALS DNP DV DV <td></td> <td>-</td> <td></td> <td></td> <td></td> <td></td> <td></td> | | | | | | | | | | | | | | | | | | | - | | | | | |
| TOTALS 200 20-61 3-16 17-22 10 19 29 7 21 7 11 1 60 STORM P MIN FGM-A 3PM-A FTM-A OFF DEF TOT AST PF SI TO BS PTS Jackson F 34 5-11 0-0 3-5 0 7 7 3 4 1 1 2 35 Sam F 29 2-6 0-1 1-2 2 3 5 2 1 0 1 3 4 0 4 0 2 0 1 3 0 0 2 0 0 0 0 2 0 <td></td> <td></td> <td></td> <td>_</td> <td></td> <td>1-1</td> <td>0-0</td> <td></td> <td>0-0</td> <td>(</td> <td>)</td> <td>0</td> <td></td> <td>0</td> <td>(</td> <td>0</td> <td>0</td> <td></td> <td>0</td> <td>0</td> <td></td> <td>0</td> <td></td> <td>2</td> | | | | _ | | 1-1 | 0-0 | | 0-0 | (|) | 0 | | 0 | (| 0 | 0 | | 0 | 0 | | 0 | | 2 |
| STORM P MIN FGM-A 3PM-A FITA-A OFF DEF TOT AST PF ST TO BS PTS Jackson F 34 5-11 0-0 3-5 0 7 7 3 4 1 1 2 13 Sam F 29 2-6 0-1 1-2 2 3 5 2 1 0 1 0 5 Voidichkova C 21 5-8 0-0 4.7 1 3 4 0 4 0 2 0 14 Bird G 31 3-6 0-0 0-0 1 2 0 | | | | | | | | | | | | | | | | | | | | | | | | |
| STORM P MIN FGH-A 3PH-A FTH-A OFF DEF TOT AST PF ST TO BS PTS Jackson F 34 5-11 0-0 3-5 0 7 7 3 4 1 1 2 3 Sam F 29 2-6 0-1 1-2 2 3 5 2 1 0 1 0 5 6 2 1 2 0 3 Bird G 31 3-6 0-1 2-2 0 5 5 6 2 1 2 0 2 0 2 0 | TOTALS | | | 200 | 2 | 0-61 | 3-16 | | 17-22 | 1 | 0 | 19 | | 29 | | 1 | 21 | | 1 | 11 | | 1 | | 60 |
| Jackson F 34 5-11 0-0 3-5 0 7 7 3 4 1 1 2 13 Sam F 29 2-6 0-1 1-2 2 3 5 2 1 0 1 0 5 5 2 1 0 1 0 5 5 2 1 0 2 0 8 Bird G 34 7-17 0-1 9-11 0 3 3 2 4 2 3 0 2 3 0 2 3 0 2 3 0 2 2 0 <td< td=""><td></td><td></td><td></td><td></td><td></td><td></td><td></td><td></td><td></td><td></td><td></td><td>REBOU</td><td>NDS</td><td></td><td></td><td></td><td></td><td></td><td></td><td></td><td></td><td></td><td></td><td></td></td<> | | | | | | | | | | | | REBOU | NDS | | | | | | | | | | | |
| Sam F 29 2-6 0-1 1-2 2 3 5 2 1 0 1 0 5 Vodichkova C 21 5-8 0-0 4-7 1 3 4 0 4 0 2 0 14 Bird G 31 3-6 0-1 2-2 0 5 5 6 2 1 2 0 8 Burse 10 1-3 0-0 0-0 1 1 2 0 0 0 0 0 0 2 2 1 0 0 0 0 0 2 2 0 | | | | | F | GM-A | 3PM- | A | | | | DE | F | TOT | | | | | | TC |) | | | |
| Vodichkova C 21 5-8 0-0 4-7 1 3 4 0 4 0 2 0 1 Bird 6 31 3-6 0-1 2-2 0 5 5 6 2 1 2 0 8 Lennox 6 34 747 0-1 9-11 0 3 3 2 4 2 3 0 0 0 2 1 0 0 0 0 2 4 0 1 0 | | | | | | | | | | | | | | | | | | | | | | | | |
| Bird G 31 3-6 0-1 2-2 0 5 5 6 2 1 2 0 8 Lennox G 34 747 0-1 9-11 0 3 3 2 4 2 3 0 23 Burse 10 1-3 0-0 0-0 1 1 2 0 0 0 0 0 2 3 0 2 2 1 0 <td></td> | | | | | | | | | | | | | | | | | | | | | | | | |
| Lennox G 34 7-17 0-1 9-11 0 3 3 2 4 2 3 0 23 Burse 10 1-3 0-0 0-0 1 1 2 0 0 0 0 0 2 2 1 0 <t< td=""><td></td><td></td><td></td><td></td><td></td><td></td><td></td><td></td><td></td><td></td><td></td><td></td><td></td><td></td><td></td><td>-</td><td></td><td></td><td>-</td><td></td><td></td><td>-</td><td></td><td></td></t<> | | | | | | | | | | | | | | | | - | | | - | | | - | | |
| Burse 10 1-3 0-0 0-0 1 1 2 0 0 0 0 2 2 Thompson 9 0-1 0-1 0-0 0 2 2 1 0 <th< td=""><td></td><td>-</td><td></td><td></td><td></td><td></td><td></td><td></td><td></td><td></td><td>-</td><td></td><td></td><td></td><td></td><td></td><td></td><td></td><td></td><td></td><td></td><td>-</td><td></td><td></td></th<> | | - | | | | | | | | | - | | | | | | | | | | | - | | |
| Thompson 9 0-1 0-1 0-0 0 2 2 1 0 | | G | | | | | | | | | - | | | | | | | | | | | | | |
| Bevilagua 13 1-3 1-1 0-0 1 2 3 0 2 2 2 0 3 Edwards 14 3-5 0-0 0-0 1 3 4 0 1 0 2 2 2 0 0 0 Barnes 4 0-1 0-0 0-0 1 0 1 0 2 0 <th0< td=""><td></td><td></td><td></td><td></td><td></td><td></td><td></td><td></td><td></td><td></td><td></td><td></td><td></td><td></td><td></td><td>-</td><td></td><td></td><td>-</td><td></td><td></td><td>-</td><td></td><td></td></th0<> | | | | | | | | | | | | | | | | - | | | - | | | - | | |
| Edwards 14 3-5 0-0 0-0 1 3 4 0 1 0 2 1 6 Barnes 4 0-1 0-0 0-0 1 0 1 0 2 0 | | | | | | | | | | | - | | | | | | | | - | | | | | |
| Barnes Greco 4 0-1 0-0 0-0 1 0 1 0 2 0 0 0 0 Greco 1 0-0 0-0 0-0 0-0 | | | | | | | | | | | | | | - | | | | | | | | - | | |
| Greeo. TOTALS 1 0-0 0-0 0-0 | | | | | | | | | | | | | | | | - | | | - | | | | | |
| TOTALS 200 27-61 1-5 19-27 7 29 36 14 20 6 13 3 74 SCORE BY HALF Seattle 1 2 Total 37 Total 74 Total 60 Technicals: Sun (McWilliams-Franklin) Storm (Jackson) Stor | | | | | | • • | | | | | | - | | | | · | | | · · | - | | - | | - |
| Store By HALF Scante U 1 2 Total 60 Total 60 Technicals: Sun (McWilliams-Franklin) Storm (Jackson) Officials: Sun (McWilliams-Franklin) Storm (Jackson) Site: Key Arena Attendance: 17,072 (sellout) New York New York 2004 EASTERN CONFERENCE FINALS — CONNECTICUT SUN VS. NEW YORK PLAYER G GS NI Fethicals: Sun (McWilliams- Site: Key Arena Attendance: 17,072 (sellout) 2004 EASTERN CONFERENCE FINALS — CONNECTICUT SUN VS. NEW YORK PLAYER G GS NIN FG FGA PCT FG FA PCT OFF DEF TO AST PF DQ STL TO BLK PTS AVG McWilliams- Franklin 2 2 72 13 27 .481 1 1 1.000 5 7 .714 8 11 19 4 3 0 3 6 1 32 16.0 Sales 2 2 71 6 19 .316 2 11 .82 10 | | | | | | | | | | | | | | - | | - | | | - | | | | | - |
| Connecticut Seattle 36 37 24 37 60 74 Officials: June Courteau, Lisa Mattingly, Roy Gulbeyan Ster: Key Arena Attendance: 17,072 (sellout) Ster: Key Arena Attendance: 17,072 (sellout) Ster: Key Arena Attendance: 17,072 (sellout) ZOO4 EASTERN CONFERENCE FINALS – CONVECTICUT SUN VS. NEW YORK FIELD GOALS 3-POINT F6 FG FGA PCT FREE THROWS REBUINDS OFF AST PF DQ STL TO BLK PTS AVG McWilliams- Franklin 2 2 72 13 27 481 1 1 1.000 5 7 7/14 8 11 19 4 3 0 3 6 1 32 16.0 Sales 2 2 63 10 26 335 1 8 10 10 10.00 3 6 9 3 5 0 4 5 12.6 13.0 12.6 13.0 13.0 10 10.00 3 6 9 5 0 4 5 12.6 13.0 12.6 13.0 13.0 13.0 13.0 13.0 13.0 13.0 <td></td> <td></td> <td></td> <td></td> <td></td> <td>./-01</td> <td>1-0</td> <td></td> <td></td> <td></td> <td></td> <td></td> <td></td> <td></td> <td></td> <td>-</td> <td></td> <td></td> <td>0</td> <td>CI</td> <td></td> <td>)</td> <td></td> <td>14</td> | | | | | | ./-01 | 1-0 | | | | | | | | | - | | | 0 | CI | |) | | 14 |
| PLAYER G GS MIN FG FGA PCI PCI PCI DEF DEF DEF TOT AST PF DQ STL TO BLK PTS AVG McWilliams- Franklin 2 2 63 10 26 385 4 8 500 2 4 500 3 6 9 3 5 0 4 5 12 6 13.0 Douglas 2 2 71 6 19 316 2 11 182 10 10 10.00 3 5 8 5 0 4 5 0 25 15 15 33 1 <td>SCORE BY HALF Connecticut Seattle</td> <td></td> <td>3</td> <td>6</td> <td>24</td> <td></td> <td>60</td> <td>9</td> <td>Officials Site: Ke</td> <td>s: June y Aren</td> <td>Còur a</td> <td>teau, L</td> <td>isa Mat</td> <td></td> | SCORE BY HALF Connecticut Seattle | | 3 | 6 | 24 | | 60 | 9 | Officials Site: Ke | s: June y Aren | Còur a | teau, L | isa Mat | | | | | | | | | | | |
| PLAYER G G S His F F F F F F F F D SI T B F F AVG F F F D SI T B F F F D SI T B F F F D SI T B T T B T T B T T B T T B T T B T T B T T B T <tht< th=""> <tht< th=""> <tht< th=""></tht<></tht<></tht<> | 2004 EASTERN | CONF | EREN | ICE FIN | | | | | | | | _ | | | | | | | | | | | | |
| McWilliams- Franklin 2 2 72 13 27 .481 1 1 1.000 5 7 .714 8 11 19 4 3 0 3 6 1 32 16.00 Sales 2 2 63 10 26 .385 4 8 .500 2 4 .500 3 6 9 3 5 0 4 5 1 26 .630 Douglas 2 2 71 6 19 .316 2 11 .182 10 10 10 10 10 10 0 3 6 9 3 5 0 4 5 0 24 12.00 Mohalen 2 2 6 8 75 7 71 0 0 - 3 2 5 3 1 0 1 5 0 8 4 0 1 1 0 0 - 3 2 5 3 1 1 | DI AVED | 6 | 65 | MIN | | | | | | | | | | | | | АСТ | DE | DO | сті | то | | DTC | AVG |
| Frainking 2 2 63 10 26 386 4 8 500 2 4 500 3 6 9 3 5 0 4 5 1 26 130 Sales 2 2 63 10 26 385 4 8 500 2 4 500 3 6 9 3 5 0 4 5 1 26 18.0 Douglas 2 2 68 8 15 .533 1 2 .500 6 8 .50 8 8 5 0 4 5 0 24 12.0 Malen 2 2 68 8 15 .533 1 2 .500 6 8 .750 3 5 8 8 5 0 4 5 0 23 1 5 0 8 4 .00 0 | McWilliams- | - | | | | | | | | | | | | | | | | | | | | | | |
| Douglas 2 2 71 6 19 .316 2 11 .182 10 10 1.000 3 6 9 6 2 0 1 3 0 24 12.0 Whalen 2 2 68 8 15 .533 1 2 .500 6 8 .750 3 5 8 8 5 0 4 5 0 23 11.5 Jones 2 0 43 4 7 .571 0 0 - 3 2 5 3 1 0 1 5 0 8 4.0 Palmer 2 2 37 2 9 .222 0 2 .000 0 - 3 10 13 1 1 0 2 3 1 4 2.00 Black 2 0 14 1 1 00 0 - 0 0 1 1 1 0 0 1 1 0 | | | | | | | | | | | | | | | | | | | | | | | | |
| Whalen 2 2 68 8 15 .533 1 2 .500 6 8 .750 3 5 8 8 5 0 4 5 0 23 11.5 Jones 2 0 43 4 7 .571 0 0 - 3 2 5 3 1 0 1 5 0 8 4.00 Palmer 2 2 37 2 9 .222 0 2 .000 0 - 3 10 13 1 1 0 2 3 1 4 2.00 Black 2 0 1 1 1 1 000 - 0 - 0 2 2 2 2 2 1 0 2 1 0 2 1 0 2 1 0 2 1 0 0 0 1 0 0 0 1 0 0 0 0 0 0 | | | | | | | | | | | | | | | | | | | | | | | | |
| Jones 2 0 45 4 7 .571 0 0 - 3 2 5 3 1 0 1 5 0 8 4.0 Palmer 2 2 37 2 9 .222 0 2 .000 0 - 3 10 13 1 1 0 2 3 1 4 2.0 Black 2 0 14 1 1 1000 0 - 0 0 2 2 2 2 2 1 0 2 3 1 4 2.0 Black 2 0 14 1 1 1000 0 - 0 0 2 2 2 2 2 1 0 2 1 0 2 1 0 2 1 0 0 1 1 0 0 0 1 0 0 0 0 0 0 0 0 0 0 0 0 | | | | | - | | | | | | | | | | | | | | - | | | - | | |
| Palmer 2 2 37 2 9 .222 0 2 .000 0 3 10 13 1 1 0 2 3 1 4 2.00 Black 2 0 14 1 1 1000 0 0 0 2 2 2 2 0 2 1 0 2 1 0 2 1 0 2 1 0 2 1 0 2 1 0 2 1 0 2 1 0 2 1 0 2 1 0 2 1 0 2 1 0 2 1 0 2 1 0 0 1 1 1 0 0 0 1 1 1 0 < | | | | | | | | | | | | | | | | | | | | | | | | |
| Black 2 0 14 1 1 1.000 0 0 - 0 0 2 2 2 2 0 2 1 0 2 1.0 2 | | | - | | | | | - | - | | - | - | | | | | | | · · | | | - | - | |
| Willingham 2 0 8 1 3 333 0 0 - 0 0 - 0 1 1 1 0 0 0 1 2 1.0 Brungo 2 0 24 0 2 .000 0 0 - 0 0 - 1 1 2 1 1 0< | | | | | | | | - | | | - | | | | | | | | - | | | | | |
| Brungo 2 0 24 0 2 .000 0 0 - 0 0 - 1 1 2 1 1 0 0 0 0 0 0 0.0 SUN 2 400 45 109 .413 8 24 .333 23 29 .793 24 44 68 29 20 0 17 29 4 121 60.5 | | | | | | | | | | | | | | | | | | | | | | | | |
| SUN 2 400 45 109 .413 8 24 .333 23 29 .793 24 44 68 29 20 0 17 29 4 121 60.5 | | | - | | | | | | | | | | | | | | | - | | | | | | |
| | | | v | | | | | | | | | | 793 | | | | | | | | | | | |
| | LIBERTY | 2 | | 400 | 42 | 110 | .382 | 9 | 32 | .281 | 15 | 19 | .789 | 16 | 32 | 48 | 24 | 36 | 0 | 19 | 25 | 9 | 108 | 54.0 |

| | | _ | SINGLE | -GAMF | HIGHS | _ | | | _ | AVFR | ige per | GAME | _ | | | | | REER HI TIED TH | | | |
|-------------------------|-----|-----|--------|-------|-------|-----|-----|-------|------|-------------|---------|------|------|------|----|-----|----|--------------------|-----|-----|-----|
| PLAYER | MIN | REB | AST | ST | TO | BLK | PTS | MIN | REB | AST | STL | TO | BLK | PTS | FG | FGA | FT | FTA | REB | AST | PTS |
| McWilliams- Franklin | 38 | 10 | 2 | 2 | 3 | 1 | 18 | 36.0 | 9.5 | 2.0 | 1.50 | 3.0 | 0.50 | 16.0 | 8T | 17 | 6 | 6 | 13 | 3 | 20 |
| Sales | 34 | 5 | 2 | 2 | 3 | 1 | 15 | 31.5 | 4.5 | 1.5 | 2.00 | 2.5 | 0.50 | 13.0 | 14 | 22 | 10 | 10 | 9 | 4 | 32 |
| Douglas | 37 | 5 | 4 | 1 | 2 | 0 | 14 | 35.5 | 4.5 | 3.0 | 0.50 | 1.5 | 0.00 | 12.0 | 6 | 13C | 6T | 6T | 6 | 6 | 18 |
| Whalen | 37 | 5 | 5 | 3 | 3 | 0 | 12 | 34.0 | 4.0 | 4.0 | 2.00 | 2.5 | 0.00 | 11.5 | 5T | 11 | 15 | 16 | 5C | 9 | 21 |
| Jones | 24 | 4 | 2 | 1 | 4 | 0 | 6 | 21.5 | 2.5 | 1.5 | 0.50 | 2.5 | 0.00 | 4.0 | 6 | 13 | 4 | 5 | 5 | 3 | 14 |
| Palmer | 21 | 10 | 1 | 1 | 2 | 1 | 4 | 18.5 | 6.5 | 0.5 | 1.00 | 1.5 | 0.50 | 2.0 | 7 | 13 | 3 | 4 | 10C | 2 | 16 |
| Black | 9 | 1 | 1 | 1 | 1 | 0 | 2 | 7.0 | 1.0 | 1.0 | 1.00 | 0.5 | 0.00 | 1.0 | 3 | 8 | 0T | 0T | 8 | 5 | 6 |
| Willingham | 6 | 1 | 1 | 0 | 0 | 1 | 2 | 4.0 | 0.5 | 0.5 | 0.00 | 0.0 | 0.50 | 1.0 | 2 | 5 | 2 | 3 | 6 | 10 | 6 |
| Brungo | 12 | 1 | 1 | Ō | Ō | Ó | Ō | 12.0 | 1.0 | 0.5 | 0.00 | 0.0 | 0.00 | 0.0 | 2 | 4 | ŌT | ŌT | 3 | 2 | 6 |
| SUN | 200 | 39 | 15 | 9 | 17 | 2 | 61 | 200.0 | 34.0 | 14.5 | 8.50 | 14.5 | 2.00 | 60.5 | 30 | 66 | 30 | 32 | 39C | 19 | 80 |
| OPPONENTS | 200 | 25 | 13 | 10 | 15 | 7 | 57 | 200.0 | 24.0 | 12.0 | 9.50 | 12.5 | 4.50 | 54.0 | 30 | 74 | 22 | 27 | 44 | 24 | 79 |

| GAME 1 – OCTOBER 1, 2004 – (| CONNECTICUT SU | N VS. N | ۱Ŀ١ |
|------------------------------|----------------|---------|-----|
|------------------------------|----------------|---------|-----|

| SUN Palmer-Daniel | P F | MIN 21 | FGM-A 0-5 | 3PM-A 0-2 | FTM-A 0-0 |
|--|--------|----------------------|----------------------|--------------------------|--|
| Sales McWilliams- | F | 29 34 | 7-14 5-12 | 1-2 0-0 | 0-2 4-5 |
| Franklin Douglas | G | 37 | 2-6 | 2-5 | 4-4 |
| Whalen Black | G | 37 5 | 5-10 1-1 | 1-2 0-0 | 1-1 0-0 |
| Jones | | 19 | 3-4 | 0-0 | 0-0 |
| Brungo | | 12 | 0-2 | 0-0 | 0-0 |
| Willingham | | 6 | 1-3 | 0-0 | 0-0 |
| Derevjanik Futrell | | DNP DNP | | | |
| TOTALS | | 200 | 24-57 | 4-11 | 9-12 |
| LIBERTY | Р | MIN | FGM-A | 3PM-A | FTM-A |
| Baranova | F | 31 | 3-7 | 0-2 | 1-1 |
| Robinson | F | 33 | 7-14 | 3-7 | 0-0 |
| Donaphin | (| 19 | 1-3 | 0-0 | 0-2 |
| Hammon Johnson | G G | 37 34 | 3-11 2-7 | 1-5 0-2 | 2-3 2-2 |
| Frett | U | 24 | 3-10 | 0-2 | 0-0 |
| Christon | | 15 | 1-3 | 1-2 | 1-2 |
| Sharp | | 3 | 0-1 | 0-0 | 0-0 |
| White Thorn | | 4 DNP | 0-0 | 0-0 | 0-0 |
| TOTALS | | 200 | 20-56 | 5-18 | 6-10 |
| SCORE BY HALF Connecticut New York | | 1 29 17 | 2 32 34 | fotal 61 51 | Technica Officials Site: Ma Attenda |
| GAME 2 – OCTOR | 3ER 3, | 2004 — C | ONNECTICU | JT SUN VS | . NEW YO |
| LIBERTY | P F | MIN 31 | FGM-A | 3PM-A | FTM-A |
| Baranova Robinson | F | 31 32 | 2-7 4-11 | 1-3 1-5 | 2-2 2-2 |
| Donaphin | Ċ | 21 | 2-7 | 0-0 | 0-0 |
| Hammon | G | 34 | 1-5 | 0-2 | 0-0 |
| Johnson | G | 35 23 | 7-13 3-6 | 1-2 0-0 | 4-4 0-0 |
| Frett Christon | | 12 | 5-0 2-4 | 0-0 | 0-0 1-1 |
| Sharp | | 5 | 0-0 | 0-0 | 0-0 |
| White | | 5 | 0-0 | 0-0 | 0-0 |
| Thorn TOTALS | | 2 200 | 1-1 22-54 | 1-1 4-14 | 0-0 9-9 |
| SUN | Р | мім | ICM A | 7DM A | |
| Palmer-Daniel | F | MIN 16 | FGM-A 2-4 | 3PM-A 0-0 | FTM-A 0-0 |
| Sales McWilliams- | F | 34 | 3-12 | 3-6 | 2-2 |
| Franklin | C | 38 | 8-15 | 1-1 | 1-2 |
| Whalen Douglas | G G | 31 34 | 3-5 4-13 | 0-0 0-6 | 5-7 6-6 |
| Jones | U | 54 24 | 4-15 | 0-0 | 0-0 |
| Black | | 9 | 0-0 | 0-0 | 0-0 |
| Brungo | | 12 | 0-0 | 0-0 | 0-0 |
| Willingham Derevjanik Futroll | | 2 DNP | 0-0 | 0-0 | 0-0 |
| Futrell TOTALS | | DNP 200 | 21-52 | 4-13 | 14-17 |
| SCORE BY HALF New York Connecticut | | 1 25 26 | 2 32 34 | Total 57 60 | Technica Officials Site: Mo |



ConnecticutSun.com



EW YORK

| | REBOUNDS | | | | | | | |
|-----|---|--|---|---|--|--|--|---|
| OFF | DEF | TOT | AST | PF | ST | TO | BS | PTS |
| 3 | 7 | 10 | 1 | 0 | 1 | 2 | 1 | 0 |
| 1 | 4 | 5 | 1 | 1 | 2 | 2 | 0 | 15 |
| 6 | 4 | 10 | 2 | 3 | 1 | 3 | 0 | 14 |
| 2 | 3 | 5 | 2 | 1 | 0 | 1 | 0 | 10 |
| 2 | 3 | 5 | 5 | 2 | ž | ż | ŏ | 12 |
| 0 | 1 | 1 | 1 | 0 | 1 | 1 | 0 | 2 |
| 1 | 0 | 1 | 1 | 0 | 0 | 1 | 0 | 6 |
| 0 | 1 | 1 | 1 | 0 | 0 | 0 | 0 | 0 |
| 0 | 1 | 1 | 1 | 0 | 0 | 0 | 1 | 2 |
| | | | | | | | | |
| 15 | 24 | 39 | 15 | 7 | 8 | 12 | 2 | 61 |
| | | | | | - | | | |
| | | | | | | | | |
| | | | | | | | | PTS |
| | | | | | | | | 7 |
| | | _ | | | | | | 17 |
| | | | | | | | - | 2 |
| | | • | | | | | 0 | 9 6 |
| | | | | | | | 1 | 6 |
| | | | | | | • | 1 | 0 4 |
| | | | | | | • | | 4 |
| | | | | | | 1 | | 0 |
| 0 | 0 | 0 | U | U | U | 1 | U | U |
| 8 | 17 | 25 | 13 | 16 | 9 | 9 | 7 | 51 |
| | 3 1 6 2 2 0 0 1 0 0 1 0 0 1 5 OFF 1 0 1 0 3 0 0 3 0 0 | OFF DEF 3 7 1 4 6 4 2 3 2 3 0 1 1 0 0 1 1 0 0 1 0 1 0 1 0 1 0 1 0 1 0 1 0 2 1 10 0 2 1 0 0 0 3 3 0 0 3 2 0 0 3 2 0 0 0 0 3 2 0 0 1 0 | 3 7 10 1 4 5 6 4 10 2 3 5 2 3 5 2 3 5 0 1 1 0 1 1 0 1 1 0 1 1 0 1 1 0 1 1 0 1 1 0 1 1 0 1 1 0 1 1 0 1 1 0 2 2 1 0 1 0 2 2 1 0 1 0 0 0 3 3 6 0 0 0 3 2 5 0 0 0 0 0 0 | OFF DEF TOT AST 3 7 10 1 1 4 5 1 6 4 10 2 2 3 5 2 2 3 5 2 0 1 1 1 0 1 1 1 0 1 1 1 0 1 1 1 0 1 1 1 0 1 1 1 0 1 1 1 0 1 1 1 0 1 1 1 0 2 3 5 0 0 1 1 1 10 1 1 0 2 2 1 1 0 1 4 0 0 4 4 0 <t< th=""><th>OFF DEF TOT AST PF 3 7 10 1 0 1 4 5 1 1 6 4 10 2 3 2 3 5 2 1 2 3 5 5 2 0 1 1 1 0 0 1 1 1 0 0 1 1 1 0 0 1 1 1 0 0 1 1 1 0 0 1 1 1 0 0 1 1 1 0 0 1 1 1 0 0 2 2 1 2 1 0 1 1 2 1 0 1 2 3 0 0 0 3 <t< th=""><th>OFF DEF TOT AST PF ST 3 7 10 1 0 1 1 4 5 1 1 2 3 6 4 10 2 3 1 2 3 5 2 1 0 2 3 5 5 2 3 0 1 1 1 0 1 10 1 1 0 0 0 0 1 1 0 0 0 0 1 1 0 0 0 0 1 1 0 0 0 0 1 1 0 0 0 0 1 1 1 0 0 0 2 2 1 2 3 1 0 1 1 4 1</th><th>OFF DEF TOT AST PF ST TO 3 7 10 1 0 1 2 2 1 4 5 1 1 2 2 2 6 4 10 2 3 1 3 3 2 3 5 2 1 0 1 2 0 1 1 0 1 1 3 2 3 5 5 2 3 2 3 2 0 1 1 0 0 1 1 0 1 1 0 0 0 0 0 1 1 1 0 0 0 0 0 1 1 1 0 0 0 0 0 2 2 1 2 3 2 2 2 2</th><th>OFF DEF TOT AST PF ST TO BS 3 7 10 1 0 1 2 1 1 4 5 1 1 2 2 0 6 4 10 2 3 1 3 0 2 3 5 2 1 0 1 0 1 0 2 3 5 2 1 0 1 0</th></t<></th></t<> | OFF DEF TOT AST PF 3 7 10 1 0 1 4 5 1 1 6 4 10 2 3 2 3 5 2 1 2 3 5 5 2 0 1 1 1 0 0 1 1 1 0 0 1 1 1 0 0 1 1 1 0 0 1 1 1 0 0 1 1 1 0 0 1 1 1 0 0 1 1 1 0 0 2 2 1 2 1 0 1 1 2 1 0 1 2 3 0 0 0 3 <t< th=""><th>OFF DEF TOT AST PF ST 3 7 10 1 0 1 1 4 5 1 1 2 3 6 4 10 2 3 1 2 3 5 2 1 0 2 3 5 5 2 3 0 1 1 1 0 1 10 1 1 0 0 0 0 1 1 0 0 0 0 1 1 0 0 0 0 1 1 0 0 0 0 1 1 0 0 0 0 1 1 1 0 0 0 2 2 1 2 3 1 0 1 1 4 1</th><th>OFF DEF TOT AST PF ST TO 3 7 10 1 0 1 2 2 1 4 5 1 1 2 2 2 6 4 10 2 3 1 3 3 2 3 5 2 1 0 1 2 0 1 1 0 1 1 3 2 3 5 5 2 3 2 3 2 0 1 1 0 0 1 1 0 1 1 0 0 0 0 0 1 1 1 0 0 0 0 0 1 1 1 0 0 0 0 0 2 2 1 2 3 2 2 2 2</th><th>OFF DEF TOT AST PF ST TO BS 3 7 10 1 0 1 2 1 1 4 5 1 1 2 2 0 6 4 10 2 3 1 3 0 2 3 5 2 1 0 1 0 1 0 2 3 5 2 1 0 1 0</th></t<> | OFF DEF TOT AST PF ST 3 7 10 1 0 1 1 4 5 1 1 2 3 6 4 10 2 3 1 2 3 5 2 1 0 2 3 5 5 2 3 0 1 1 1 0 1 10 1 1 0 0 0 0 1 1 0 0 0 0 1 1 0 0 0 0 1 1 0 0 0 0 1 1 0 0 0 0 1 1 1 0 0 0 2 2 1 2 3 1 0 1 1 4 1 | OFF DEF TOT AST PF ST TO 3 7 10 1 0 1 2 2 1 4 5 1 1 2 2 2 6 4 10 2 3 1 3 3 2 3 5 2 1 0 1 2 0 1 1 0 1 1 3 2 3 5 5 2 3 2 3 2 0 1 1 0 0 1 1 0 1 1 0 0 0 0 0 1 1 1 0 0 0 0 0 1 1 1 0 0 0 0 0 2 2 1 2 3 2 2 2 2 | OFF DEF TOT AST PF ST TO BS 3 7 10 1 0 1 2 1 1 4 5 1 1 2 2 0 6 4 10 2 3 1 3 0 2 3 5 2 1 0 1 0 1 0 2 3 5 2 1 0 1 0 |

hnicals: None

cials: June Courteau, Barb Smith, Bob Trammell : Madison Square Garden endance: 12,146

| 101 | (A | | | | | | | | | _ |
|-----------------|-----|----------|-----|-----|----|----|----|----|-----|---|
| | | REBOUNDS | | | | | | | | |
| -A | OFF | DEF | TOT | AST | PF | ST | TO | BS | PTS | |
| 2 | 1 | 5 | 6 | 2 | 3 | 2 | 3 | 1 | 7 | |
| 2 0 | 1 | 2 | 3 | 4 | 4 | 2 | 2 | 0 | 11 | |
| | 0 | 0 | 0 | 0 | 0 | 3 | 0 | 0 | 4 | |
| 0 | 2 | 3 | 5 | 2 | 3 | 1 | 5 | 0 | 2 | |
| 4 | 3 | 1 | 4 | 1 | 4 | 1 | 1 | 0 | 19 | |
| 0 | 0 | 4 | 4 | 0 | 2 | 1 | 2 | 1 | 6 | |
| | 1 | 0 | 1 | 1 | 1 | 0 | 1 | 0 | 5 | |
| 0 | 0 | 0 | 0 | 1 | 1 | 0 | 0 | 0 | 0 | |
| 0 | 0 | 0 | 0 | 0 | 2 | 0 | 0 | 0 | 0 | |
| 0 | 0 | 0 | 0 | 0 | 0 | 0 | 0 | 0 | 3 | |
| 9 | 8 | 15 | 23 | 11 | 20 | 10 | 14 | 2 | 57 | |
| | | REBOUNDS | | | | | | | | 1 |
| -A | OFF | DEF | TOT | AST | PF | ST | TO | BS | PTS | |
| - m 0 | 0 | 3 | 3 | 0 | 1 | 1 | 1 | 0 | 4 | |
| 2 | 2 | 2 | 4 | 2 | 4 | 2 | 3 | 1 | 11 | |
| | | | | | | - | | | | |
| 2 | 2 | 7 | 9 | 2 | 0 | 2 | 3 | 1 | 18 | |
| 7 | 1 | 2 | 3 | 3 | 3 | 1 | 3 | 0 | 11 | |
| 6 | 1 | 3 | 4 | 4 | 1 | 1 | 2 | 0 | 14 | |
| 0 | 2 | 2 | 4 | 2 | 1 | 1 | 4 | 0 | 2 | |
| 0 | 0 | 1 | 1 | 1 | 2 | 1 | 0 | 0 | 0 | |
| 0 | 1 | 0 | 1 | 0 | 1 | 0 | 0 | 0 | 0 | |
| 0 | 0 | 0 | 0 | 0 | 0 | 0 | 0 | 0 | 0 | |
| | | | | | | | | | | |
| | | | | | | | | | | |
| 17 | 9 | 20 | 29 | 14 | 13 | 9 | 16 | 2 | 60 | |

hnicals: None icials: Sally Bell, Lamont Simpson, Roy Gulbeyan

ite: Mohegan Sun Arena Ittendance: 6.734



2004 EASTERN CONFERENCE SEMI-FINALS - CONNECTICUT SUN VS. WASHINGTON MYSTICS

2004 PLAYOFF STATISTICS

GAME 2 - SEPTEMBER 27, 2004 - CONNECTICUT SUN VS. WASHINGTON

| PLAYER | G | GS | MIN | FG | FGA | PCT | FG | FGA | PCT | FT | FTA | PCT | OFF | DEF | TOT | AST | PF | DQ | ST | L TO | BLK | PTS | AVG |
|--|--|---|---|---|--|--|--|--|--|--|--|--|--|---|---|--|--|--|--|--|---|--|--|
| Whalen | 3 | 3 | 90 | 12 | 23 | .522 | 2 | 3 | .667 | 28 | 30 | .933 | 2 | 3 | 5 | 15 | 9 | 0 | 3 | 6 | 1 | 54 | 18.0 |
| Sales | 3 | 3 | 97 | 12 | 35 | .343 | 4 | 10 | .400 | 7 | 11 | .636 | 3 | 11 | 14 | 6 | 8 | 0 | 11 | 7 | 1 | 35 | 11.7 |
| Jones | 3 | 0 | 69 | 13 | 29 | .448 | 0 | 0 | - | 6 | 7 | .857 | 2 | 8 | 10 | 5 | 5 | 0 | 2 | 4 | 1 | 32 | 10.7 |
| McWilliams- Franklin | 3 | 3 | 82 | 12 | 28 | .429 | 0 | 1 | .000 | 5 | 7 | .714 | 4 | 17 | 21 | 5 | 11 | 0 | 4 | 2 | 2 | 29 | 9.7 |
| Palmer | 3 | 3 | 66 | 9 | 23 | .391 | 2 | 4 | .500 | 4 | 6 | .667 | 4 | 8 | 12 | 0 | 5 | 0 | 0 | 2 | 0 | 24 | 8.0 |
| Douglas | 3 | 3 | 95 | 6 | 15 | .400 | 4 | 10 | .400 | 4 | 4 | 1.000 | 3 | 7 | 10 | 12 | 11 | 0 | 2 | 7 | 0 | 20 | 6.7 |
| Brungo | 3 | 0 | 41 | 3 | 8 | .375 | 2 | 7 | .286 | 0 | 0 | - | 3 | 4 | 7 | 2 | 1 | 0 | 1 | 1 | 0 | 8 | 2.7 |
| Willingham | 3 | 0 | 26 | 3 | 6 | .500 | 0 | 0 | - | 2 | 3 | .667 | 4 | 4 | 8 | 0 | 4 | 0 | 0 | 2 | 0 | 8 | 2.7 |
| Black | 3 | 0 | 32 | 2 | 8 | .250 | 1 | 1 | 1.000 | 0 | 0 | - | 2 | 3 | 5 | 4 | 4 | 0 | 0 | 2 | 0 | 5 | 1.7 |
| Derevjanik | 1 | 0 | 1 | 0 | 0 | _ | 0 | 0 | _ | 0 | 0 | - | 0 | 0 | 0 | 0 | 0 | 0 | 0 | 0 | 0 | 0 | 0.0 |
| Futrell | 1 | 0 | 1 | 0 | 0 | - | 0 | 0 | - | 0 | 0 | - | 0 | 0 | 0 | 0 | 0 | 0 | 0 | 0 | 0 | 0 | 0.0 |
| SUN | 3 | | 600 | 72 | 175 | .411 | 15 | 36 | .417 | 56 | 68 | .824 | 27 | 65 | 92 | 49 | 58 | 0 | 23 | 34 | 5 | 215 | 71.7 |
| MYSTICS | 3 | | 600 | 67 | 170. | 394 | 7 | 23 | .304 | 52 | 66 | .788 | 34 | 70 | 104 | 31 | 58 | 0 | 17 | 40 | 15 | 193 | 64.3 |
| | | _ | - SINGI | E-GA | ME HIG | GHS — | | | | - | AVERA | GE PER | R GAMI | E | | | | | - CAR [, T=] | FIED TH | IS SEAS | ON) | |
| | | | CINC | | ME 107 | | | | | | - | | | - | | | | | | | | | |
| DI AVER | MIN | | | | | | K | DIC | MIN | | | | | | DTC | FI | | C=SEI | I, T=1 | | | | DTC |
| PLAYER Whaten | MIN | REB | AST | ST | T | O BI | L K | PTS | | REB | AST | STL | TO | BLK | | | G FÖ | C=SEI GA | I, T=1 FT | FTA | REB | AST | PTS |
| Whalen | 31 | | AST 6 | | I | 0 B 3 | L K 1 | 21 | 30.0 | REB 1.7 | AST 5.0 | STL 1.00 | TO 2.0 | BLK 0.33 | 18.0 | 5 | g f ö T 11 | C =SE T G A IC | I, T= FT 15C | FTA 16C | REB 5 | AST 9 | 210 |
| Whalen Sales | 31 34 | REB 2 7 | AST 6 2 | ST 2 7 | | 0 Bi 3 | L K 1 1 | 21 18 | 30.0 32.3 | REB 1.7 4.7 | AST 5.0 2.0 | STL 1.00 3.67 | TO 2.0 2.3 | BLK 0.33 0.33 | 18.0 11.7 | 5 | G FG T 11 4 2 | C=SE T G A IC 2 | FT 15C | FTA 16C 10 | REB 5 9 | AST 9 4 | 21C 32 |
| Whalen Sales Jones McWilliams- | 31 | REB | AST 6 | ST | | O BI 3 4 2 | L K 1 1 2 | 21 18 | 30.0 | REB 1.7 | AST 5.0 | STL 1.00 | TO 2.0 | BLK 0.33 | 18.0 11.7 10.7 | 5 | G FG T 11 4 2 5 13 | C=SE JA JC 2 SC | FT 15C | FTA 16C | REB 5 | AST 9 | 210 |
| Whalen Sales Jones McWilliams- Franklin | 31 34 27 36 | REB 2 7 5 11 | AST 6 2 3 2 | ST 2 7 2 2 2 | 1 T 2 2 | 0 B 3 1 2 2 | 1 1 1 2 | 21 18 14 11 | 30.0 32.3 23.0 27.3 | REB 1.7 4.7 3.3 7.0 | AST 5.0 2.0 1.7 1.7 | STL 1.00 3.67 0.67 1.33 | TO 2.0 2.3 1.3 0.7 | BLK 0.33 0.33 0.33 0.33 | 18.0 11.7 10.7 9.7 | 5 14 6 | G FG T 11 4 2 5 13 1 | C=SE FA IC 2 SC 7 | FT FT 15C 10 4C 6 | FTA 16C 10 5C 5 6 | REB 5 9 C 13 | AST 9 4 3C 3 | 21C 32 14C 20 |
| Whalen Sales Jones McWilliams- Franklin Palmer | 31 34 27 36 30 | REB 2 7 5 11 6 | AST 6 2 3 2 0 | S 2 7 2 | 1 T 2 2 2 1 | 0 Bi 3 2 2 1 (| 1 1 1 2) | 21 18 14 11 12 | 30.0 32.3 23.0 27.3 22.0 | REB 1.7 4.7 3.3 7.0 4.0 | AST 5.0 2.0 1.7 1.7 0.0 | STL 1.00 3.67 0.67 1.33 0.00 | T0 2.0 2.3 1.3 0.7 0.7 | BLK 0.33 0.33 0.33 0.67 0.00 | 18.0 11.7 10.7 9.7 8.0 | 5 14 6 8 7 | G FG T 11 4 2 5 13 1 1 | C=SE JA IC 2 3C 7 3 | FT FT 15C 10 4C 6 3C | FTA 16C 10 5C 5 6 4C | REB 5 9 C 13 10 | AST 9 4 3C 3 2 | 21C 32 14C 20 16 |
| Whalen Sales Jones McWilliams- Franklin Palmer Douglas | 31 34 27 36 30 35 | REB 2 7 5 11 6 5 | AST 6 2 3 2 | ST 2 7 2 2 2 | 1 T 2 2 | 0 Bi 3 2 2 2 2 2 2 2 2 2 2 2 2 2 2 2 2 2 3 2 - - - | 1 1 2)) | 21 18 14 11 12 8 | 30.0 32.3 23.0 27.3 22.0 31.7 | REB 1.7 4.7 3.3 7.0 4.0 3.3 | AST 5.0 2.0 1.7 1.7 0.0 4.0 | STL 1.00 3.67 0.67 1.33 0.00 0.67 | T0 2.0 2.3 1.3 0.7 0.7 2.3 | BLK 0.33 0.33 0.33 0.67 0.00 0.00 | 18.0 11.7 10.7 9.7 8.0 6.7 | 5 14 6 8 7 6 | 5 FG T 11 4 2 5 13 5 1 1 5 1 | C=SE JA IC 2 3C 7 3 3 3 | F , T =1 FT 15C 10 4C 6 3C 6 | FTA 16C 10 5C 5 6 4C 6 | REB 5 9 C 13 10 6 | AST 9 4 3C 3 2 6C | 21C 32 14C 20 16 18 |
| Whalen Sales Jones McWilliams- Franklin Palmer Douglas Brungo | 31 34 27 36 30 35 14 | REB 2 7 5 11 6 5 3 | AST 6 2 3 2 0 6 1 | ST 2 7 2 2 0 1 | 1 T 2 2 1 3 1 | 0 Bi 3 2 2 2 1 (3 (1 (| 1 1 2))) | 21 18 14 11 12 8 6 | 30.0 32.3 23.0 27.3 22.0 31.7 13.7 | REB 1.7 4.7 3.3 7.0 4.0 3.3 2.3 | AST 5.0 2.0 1.7 1.7 0.0 4.0 0.7 | STL 1.00 3.67 0.67 1.33 0.00 0.67 0.33 | T0 2.0 2.3 1.3 0.7 0.7 2.3 0.3 | BLK 0.33 0.33 0.33 0.67 0.00 0.00 | 5 18.0 5 11.7 5 10.7 7 9.7 9.7 9.7 9.7 9.7 0 8.0 0 6.7 0 2.7 | 5 14 6 8 7 6 2 | G FG T 11 4 2 5 13 5 13 1 1 1 1 1 1 1 1 1 2 1 2 2 | C=SE JA IC 2 3C 7 3 3 4 | FT FT 15C 10 4C 6 3C 6 0T | FTA 16C 10 5C 5 6 4C 6 0T | REB 5 9 C 13 10 6 3T | AST 9 4 3C 3 2 | 21C 32 14C 20 16 18 6C |
| Whalen Sales Jones McWilliams- Franklin Palmer Douglas Brungo Willingham | 31 34 27 36 30 35 14 14 | REB 2 7 5 11 6 5 3 6 | AST 6 2 3 2 0 6 1 0 | ST 2 7 2 2 0 1 1 0 | 1 T 2 2 1 3 1 1 | 0 Bi 3 2 2 2 1 (3 (1 (1 (| 1 1 2 0 0 0 | 21 18 14 11 12 8 6 6 | 30.0 32.3 23.0 27.3 22.0 31.7 13.7 8.7 | REB 1.7 4.7 3.3 7.0 4.0 3.3 2.3 2.7 | AST 5.0 2.0 1.7 1.7 0.0 4.0 0.7 0.0 | STL 1.00 3.67 0.67 1.33 0.00 0.67 0.33 0.00 | T0 2.0 2.3 1.3 0.7 0.7 2.3 0.3 0.7 | BLK 0.33 0.33 0.67 0.00 0.00 0.00 0.00 | 18.0 11.7 10.7 9.7 8.0 6.7 2.7 2.7 | 5 14 6 8 7 6 20 2 | G FG T 11 4 2 5 13 5 13 6 13 7 13 7 13 7 13 7 13 7 13 7 13 7 13 7 | C=SE JA IC 2 3C 7 3 4 5 | I, T=1 FT 15C 10 4C 6 3C 6 0T 2C | FTA 16C 10 5C 5 6 4C 6 0T 3C | REB 5 9 C 13 10 6 3T 6C | AST 9 4 3C 3 2 6C 2 1 | 21C 32 14C 20 16 18 6C 6C |
| Whalen Sales Jones McWilliams- Franklin Palmer Douglas Brungo Willingham Black | 31 34 27 36 30 35 14 | REB 2 7 5 11 6 5 3 6 3 | AST 6 2 3 2 0 6 1 0 2 | ST 2 7 2 2 0 1 1 0 0 0 | 1 T 2 2 1 1 1 1 | O BI 3 | 1 1 2 0 0 0 0 | 21 18 14 11 12 8 6 6 5 | 30.0 32.3 23.0 27.3 22.0 31.7 13.7 8.7 10.7 | REB 1.7 4.7 3.3 7.0 4.0 3.3 2.3 2.7 1.7 | AST 5.0 2.0 1.7 1.7 0.0 4.0 0.7 0.0 1.3 | STL 1.00 3.67 0.67 1.33 0.00 0.67 0.33 0.00 0.00 | T0 2.0 2.3 1.3 0.7 0.7 2.3 0.7 0.7 0.7 | BLK 0.33 0.33 0.67 0.00 0.00 0.00 0.00 0.00 | 18.0 11.7 10.7 9.7 8.0 6.7 2.7 2.7 1.7 | 5 14 6 8 7 6 2 2 2 3 | G FG T 11 4 2 5 13 6 11 7 11 7 11 7 11 7 11 7 11 7 11 7 11 | C=SE JA IC 2 3 3 4 5 3 4 5 3 | I, T=1 FT 15C 10 4C 6 3C 6 0T 2C 0T | FTA 16C 10 5C 5 6 4C 6 0T 3C 0T | REB 5 9 C 13 10 6 3T 6C 8 | AST 9 4 3C 3 2 6C 2 1 5 | 21C 32 14C 20 16 18 6C 6C 6 6 |
| Whalen Sales Jones McWilliams- Franklin Palmer Douglas Brungo Willingham Black Derevjanik | 31 34 27 36 30 35 14 14 | REB 2 7 5 11 6 5 3 6 3 0 | AST 6 2 3 2 0 6 1 0 2 0 | ST 2 7 2 2 0 1 1 0 0 0 0 0 | 1 T 2 2 1 3 1 1 1 0 | O BI 3 |))))))) | 21 18 14 11 12 8 6 6 5 0 | 30.0 32.3 23.0 27.3 22.0 31.7 13.7 8.7 10.7 1.0 | REB 1.7 4.7 3.3 7.0 4.0 3.3 2.3 2.7 1.7 0.0 | AST 5.0 2.0 1.7 1.7 0.0 4.0 0.7 0.0 1.3 0.0 | STL 1.00 3.67 0.67 1.33 0.00 0.67 0.33 0.00 0.00 0.00 | TO 2.0 2.3 1.3 0.7 0.7 2.3 0.7 0.7 0.7 0.7 0.0 | BLK 0.33 0.33 0.67 0.00 0.00 0.00 0.00 0.00 0.00 0.00 | 18.0 11.7 10.7 9.7 8.0 6.7 2.7 2.7 1.7 0.0 | 5 14 6 8 7 6 2 2 2 3 | G FG T 11 4 2 5 13 6 11 7 11 7 11 7 11 7 11 7 11 7 11 7 11 | C=SE JA IC 2 3 3 4 5 3 4 5 3 | F , T = 7 F 1 5C 10 4 C 6 3 C 6 3 C 6 0 T 2 C 0 T 0 C | FTA 16C 10 5C 5 6 4C 6 0T 3C 0T 0C | REB 5 9 C 13 10 6 3T 6C 8 0C | AST 9 4 3C 3 2 6C 2 1 5 0C | 21C 32 14C 20 16 18 6C 6C 6 6 0C |
| Whalen Sales Jones McWilliams- Franklin Palmer Douglas Brungo Willingham Black Derevjanik Futrell | 31 34 27 36 30 35 14 14 13 1 1 | REB 2 7 5 11 6 5 3 6 3 0 0 0 | AST 6 2 3 2 0 6 1 0 2 0 0 0 | ST 2 7 2 2 0 1 1 0 0 0 0 0 0 | | O BI 3 | 1 1 2 2 0 0 0 0 0 0 0 0 0 0 | 21 18 14 11 12 8 6 6 5 0 0 | 30.0 32.3 23.0 27.3 22.0 31.7 13.7 8.7 10.7 1.0 1.0 | REB 1.7 4.7 3.3 7.0 4.0 3.3 2.3 2.7 1.7 0.0 0.0 | AST 5.0 2.0 1.7 1.7 0.0 4.0 0.7 0.0 1.3 0.0 0.0 | STL 1.00 3.67 0.67 1.33 0.00 0.67 0.33 0.00 0.00 0.00 0.00 | TO 2.0 2.3 1.3 0.7 0.7 2.3 0.3 0.7 0.7 0.0 0.0 | BLK 0.33 0.33 0.67 0.00 0.00 0.00 0.00 0.00 0.00 0.00 | 18.0 11.7 10.7 9.7 8.0 6.7 2.7 2.7 2.7 1.7 0.0 0.0 | 5 14 6 8 7 6 2 2 2 3 0 1 | G FG T 11 4 2 5 13 6 13 11 11 11 11 11 12 11 12 11 12 13 12 14 11 12 14 12 14 12 14 14 12 14 14 14 14 14 14 14 14 14 14 14 14 14 | C=SE JA IC 2 3C 7 3 3 4 5 3 1 1 | I, T=1 FT 15C 10 4C 6 3C 6 0T 2C 0T 0C 0T | FTA 16C 10 5C 5 6 4C 6 0T 3C 0T 0C 0T | REB 5 9 C 13 10 6 3T 6C 8 0C 0T | AST 9 4 3C 3 2 6C 2 1 5 0C 0T | 21C 32 14C 20 16 18 6C 6C 6 0C 2 |
| Whalen Sales Jones McWilliams- Franklin Palmer Douglas Brungo Willingham Black Derevjanik | 31 34 27 36 30 35 14 14 | REB 2 7 5 11 6 5 3 6 3 0 | AST 6 2 3 2 0 6 1 0 2 0 | ST 2 7 2 2 0 1 1 0 0 0 0 0 | 1 T 2 2 1 3 1 1 1 1 1 0 (0 0 1 | O BI 3 |))))))) | 21 18 14 11 12 8 6 6 5 0 0 80 | 30.0 32.3 23.0 27.3 22.0 31.7 13.7 8.7 10.7 1.0 1.0 200.0 | REB 1.7 4.7 3.3 7.0 4.0 3.3 2.3 2.7 1.7 0.0 | AST 5.0 2.0 1.7 1.7 0.0 4.0 0.7 0.0 1.3 0.0 | STL 1.00 3.67 0.67 1.33 0.00 0.67 0.33 0.00 0.00 0.00 | TO 2.0 2.3 1.3 0.7 0.7 2.3 0.7 0.7 0.7 0.7 0.0 | BLK 0.33 0.33 0.67 0.00 0.00 0.00 0.00 0.00 0.00 0.00 | 18.0 11.7 10.7 9.7 8.0 6.7 2.7 2.7 1.7 0.0.0 1.7 | 5 14 6 8 7 6 20 2 2 3 0 1 1 3 | 5 FG 1 11 4 2 5 13 5 13 1 1 1 1 1 1 1 1 | C=SET JA IC 2 3 3 4 5 3 1 1 1 1 1 1 1 1 1 1 1 1 1 | F , T = 7 F 1 5C 10 4 C 6 3 C 6 3 C 6 0 T 2 C 0 T 0 C | FTA 16C 10 5C 5 6 4C 6 0T 3C 0T 0C | REB 5 9 C 13 10 6 3T 6C 8 0C | AST 9 4 3C 3 2 6C 2 1 5 0C | 21C 32 14C 20 16 18 6C 6C 6 6 0C |

FIELD GOALS 3-POINT FG FREE THROWS REBOUNDS

| | | | | | | | REBOUNDS | | | | | | | |
|---|---|---------------|----------------------|--------------------------|--|----------------------|-------------|------------|--------|--------|----|----|----|-----|
| SUN | Р | MIN | FGM-A | 3PM-A | FTM-A | OFF | DEF | TOT | AST | PF | ST | TO | BS | PTS |
| Sales | F | 33 | 1-9 | 0-3 | 2-6 | 2 | 2 | 4 | 2 | 3 | 2 | 2 | 0 | 4 |
| Palmer-Daniel | Ē | 13 | 1-6 | 0-0 | 1-2 | 1 | ī | 2 | Ō | Ō | ō | ī | Ō | 3 |
| McWilliams- Franklin | С | 29 | 5-10 | 0-1 | 1-2 | 0 | 9 | 9 | 1 | 4 | 1 | 0 | 0 | 11 |
| Douglas | G | 31 | 2-8 | 1-5 | 0-0 | 1 | 1 | 2 | 4 | 5 | 1 | 1 | 0 | 5 |
| Whalen | G | 30 | 5-9 | 2-2 | 4-4 | i | 0 | ĩ | 3 | 3 | 2 | 3 | 1 | 16 |
| Jones | u | 27 | 5-9 | 0-0 | 4-5 | 0 | 4 | 4 | 3 | 2 | Õ | Ő | Ö | 14 |
| Brungo | | 13 | 0-3 | 0-3 | 0-0 | 0 | 2 | 2 | Ő | Õ | Ő | Ő | Ő | 0 |
| Black | | 10 | 0-2 | 0-0 | 0-0 | ŏ | 2 | 2 | 1 | 2 | Ő | 1 | ŏ | ŏ |
| Willingham | | 14 | 2-3 | 0-0 | 2-3 | 4 | 2 | 6 | 0 0 | ĩ | Ő | i | ŏ | 6 |
| Derevjanik Futrell | | DNP DNP | 25 | 00 | 2.5 | 1 | - | Ŭ | Ŭ | | • | | v | Ŭ |
| TOTALS | | 200 | 21-59 | 3-14 | 14-22 | 9 | 23 | 32 | 14 | 20 | 6 | 9 | 1 | 59 |
| | | | | | | | REBOUNDS | | | | | | | |
| MYSTICS | Р | MIN | FGM-A | 3PM-A | FTM-A | OFF | DEF | тот | AST | PF | ST | TO | BS | PTS |
| Page | F | 35 | 4-6 | 0-0 | 1-2 | 1 | 6 | 7 | 3 | 1 | 0 | 0 | 1 | 9 |
| Melvin | È | 37 | 5-12 | 0-0 | 7-10 | 4 | 7 | íi | 4 | 3 | 1 | 0 | i | 17 |
| Sanford | Ċ | 22 | 1-7 | 0-0 | 0-0 | 4 | 5 | 9 | 0 | 3 | 1 | 1 | 0 | 2 |
| Dales-Schuman | G | 30 | 4-6 | 0-0 | 2-7 | 2 | 1 | 3 | 2 | 1 | 1 | 4 | 0 | 10 |
| Beard | G | 35 | 5-13 | 0-1 | 3-3 | 0 0 | 8 | 8 | 5 | 3 | 2 | 3 | 1 | 13 |
| Smith | U | 19 | 4-4 | 1-1 | 1-2 | 0 | 2 | 2 | 0 | 2 | 0 | 0 | Ö | 10 |
| Miller | | 16 | 2-9 | 0-0 | 2-2 | 2 | 2 | 4 | 0 | 0 0 | 1 | Ő | 0 | 6 |
| Jackson | | 6 | 0-1 | 0-0 | 0-0 | Ó | Ó | 0 | Ő | 1 | ò | 1 | ŏ | Ő |
| Brown | | DNP | 01 | 00 | 00 | U | U | U | U | | U | | v | U |
| Chones | | DNP | | | | | | | | | | | | |
| Gortman | | DNP | | | | | | | | | | | | |
| TOTALS | | 200 | 25-58 | 1-3 | 16-26 | 13 | 31 | 44 | 14 | 13 | 6 | 9 | 3 | 67 |
| TUTALS | | 200 | 2J-30 | 1-5 | 10-20 | IJ | JI | 44 | 14 | D | U | 3 | 5 | 07 |
| SCORE BY HALF Connecticut Washington | | 1 27 30 | 2 32 37 | fotal 59 67 | Technical Officials: Site: MCI Attendan | Sally Bell Center | l, Tom Maue | r, Kurt Wa | lker | | | | | |

| MYSTICS Page | Р | MIN | FGM-A | 3PM-A | FTM-A | OFF | REBOUNDS DEF | TOT | AST | PF | ST | TO | BS | P |
|--|---|--|--|--|--|--|---|--|--|--|--|--|---|--------|
| | | | | | | | | | | | | | 65 | |
| aye | F | 23 | 0-1 | 0-0 | 0-0 | 0 | 3 | 3 | 0 | 2 | 0 | 3 | 0 | |
| Melvin | Ē | 32 | 4-8 | 0-0 | 4-6 | 1 | 4 | 5 | 0 | 4 | Ő | 0 | 2 | |
| | | | | | 4-0 3-3 | | 4 | | 0 | | | | | |
| Sanford | C | 14 | 1-1 | 0-0 | | 1 | | 2 | | 5 | 0 | 0 | 1 | |
| Dales-Schuman | G | 28 | 2-8 | 1-5 | 5-5 | 3 | 4 | 7 | 0 | 4 | 0 | 2 | 0 | 1 |
| Beard | G | 31 | 4-13 | 0-0 | 7-7 | 2 | 2 | 4 | 2 | 3 | 0 | 3 | 3 | 1 |
| Smith | | 22 | 1-9 | 0-3 | 1-1 | 4 | 1 | 5 | 1 | 1 | 1 | 4 | 0 | |
| Miller | | 20 | 4-6 | 0-0 | 0-0 | 1 | 1 | 2 | 0 | 0 | 4 | 2 | 0 | |
| lackson | | 28 | 6-10 | 3-4 | 2-2 | 0 | 1 | 1 | 3 | 4 | 0 | 1 | 0 | |
| Brown | | 1 | 0-0 | 0-0 | 0-0 | ŏ | 0 0 | Ó | Ő | 0 0 | Õ | Ö | Ő | |
| Chones | | i | 0-0 | 0-0 | 0-0 | ŏ | ŏ | ŏ | Ő | ŏ | ŏ | ŏ | ŏ | |
| Gortman | | DNP | 00 | 00 | 00 | v | v | v | U | U | U | U | U | |
| | | | | | | | | | | | | | | |
| TOTALS | | 200 | 22-56 | 4-12 | 22-24 | 12 | 17 | 29 | 6 | 23 | 5 | 15 | 6 | 1 |
| | | | | | | | REBOUNDS | | | | | | | |
| SUN | P | MIN | FGM-A | 3PM-A | FTM-A | OFF | DEF | TOT | AST | PF | ST | TO | BS | P |
| Palmer-Daniel | F | 30 | 4-8 | 1-3 | 3-4 | 1 | 3 | 4 | 0 | 2 | 0 | 1 | 0 | |
| Sales | F | 34 | 4-11 | 1-1 | 4-4 | 1 | 6 | 7 | 2 | 3 | 7 | 4 | 1 | i |
| McWilliams- Franklin | C | 17 | 3-7 | 0-0 | 2-2 | 0 | 1 | 1 | 2 | 5 | 1 | 0 | 0 | |
| Whalen | G | 29 | 3-3 | 0-0 | 15-16 | 0 | 2 | 2 | 6 | 2 | 0 | 0 | 0 | |
| Douglas | G | 29 | 1-2 | 1-1 | 4-4 | Ő | 3 | 3 | 2 | 4 | Ő | 3 | ŏ | |
| Brungo | U | 14 | 1-2 | 0-1 | 0-0 | 0 | 2 | 2 | 1 | 1 | Ő | 1 | 0 | |
| lones | | 26 | 5-13 | 0-0 | 2-2 | 1 | 0 | 1 | 1 | 1 | 2 | 2 | 0 | |
| | | | | | 0-0 | | - | 3 | 2 | 1 | | | 0 | |
| Black | | 13 | 2-3 | 1-1 | | 2 | 1 | | 2 | | 0 | 1 | - | |
| Willingham | | 8 | 0-1 | 0-0 | 0-0 | 0 | 1 | 1 | U | 1 | 0 | 0 | 0 | |
| Derevjanik | | DNP | | | | | | | | | | | | |
| | | DNP | | | | | | | | | | | | |
| Futrell | | | | | | | | | 10 | 20 | 10 | 12 | 1 | - 8 |
| Futrell TOTALS SCORE BY HALF Washington Connecticut | | 200 | 23-50 2 T 36 38 | 4-7 otal 70 80 | 30-32 Technical Officials: Site: Moh Attendan | Sue Blau egan Sur | | 24 nmell, Joh | 16 In Fullilove | 20 | 10 | 12 | | |
| TOTALS CORE BY HALF Washington | 1 BER 2 | 200 1 34 42 | 2 T 36 38 | otal 70 80 | Technical Officials: Site: Moh Attendan | s: None Sue Blau egan Sur ce: 5,760 | ch, Bob Tram 1 Arena N | nmell, Joh | | 20 | 10 | 12 | | |
| TOTALS CORE BY HALF Vashington Connecticut GAME 3 - SEPTEM | | 200 1 34 42 9, 2004 - | 2 T 36 38 - Connec | otal 70 80 Ticut sun | Technical Officials: Site: Moh Attendan | s: None Sue Blau egan Sur ce: 5,760 HINGTOI | ch, Bob Tran 1 Arena N REBOUNDS | nmell, Joh | ın Fullilove | | | | | |
| TOTALS CORE BY HALF Vashington Connecticut GAME 3 - SEPTEM MySTICS | P | 200 1 34 42 9, 2004 - MIN | 2 T 36 38 - Connec Fgm-A | otal 70 80 TICUT SUN 3PM-A | Technical Officials: Site: Moh Attendan I VS. WAS | s: None Sue Blau egan Sur ce: 5,760 HINGTOI OFF | ch, Bob Tram n Arena N REBOUNDS DEF | nmell, Joh TOT | ın Fullilove AST | PF | ST | ТО | BS | P |
| TOTALS CORE BY HALF Vashington Jonnecticut GAME 3 – SEPTEM MYSTICS Page | P F | 200 1 34 42 9, 2004 - MIN 32 | 2 T 36 38 - CONNEC FGM-A 1-9 | otal 70 80 TICUT SUN 3PM-A 0-0 | Technical Officials: Site: Moh Attendan I VS. WASI FTM-A 0-0 | s: None Sue Blau egan Sur ce: 5,760 HINGTOI OFF 2 | ch, Bob Tram Arena N REBOUNDS DEF 2 | nmell, Joh TOT 4 | ın Fullilove AST 1 | PF 2 | ST 0 | TO 0 | BS 0 | P |
| TOTALS CORE BY HALF Vashington onnecticut GAME 3 – SEPTEM MYSTICS Page Melvin | P F F | 200 1 34 42 9, 2004 - MIN 32 35 | 2 T 36 38 - CONNEC FGM-A 1-9 4-11 | otal 70 80 TICUT SUN 3PM-A 0-0 0-0 | Technical Officials: Site: Moh Attendan I VS. WASI FTM-A 0-0 4-5 | s: None Sue Blau egan Sur ce: 5,760 HINGTOI OFF 2 2 2 | ch, Bob Tram 1 Arena N REBOUNDS DEF 2 7 | nmell, Joh TOT 4 9 | n Fullilove AST 1 2 | PF 2 3 | ST 0 0 | TO 0 2 | BS 0 1 | P |
| TOTALS CORE BY HALF Vashington ionnecticut GAME 3 – SEPTEM MYSTICS Page Page Valvin Sanford | P F F C | 200 1 34 42 9, 2004 - MIN 32 35 26 | 2 T <u>36</u> <u>38</u> - CONNEC FGM-A 1-9 4-11 2-4 | otal 70 80 TICUT SUN 3PM-A 0-0 0-0 0-0 0-0 | Technical Officials: Site: Moh Attendan I VS. WASI FTM-A 0-0 4-5 2-3 | s: None Sue Blau egan Sur ce: 5,760 HINGTOI OFF 2 2 2 3 | ch, Bob Tram 1 Arena N REBOUNDS DEF 2 7 5 | nmell, Joh TOT 4 9 8 | n Fullilove AST 1 2 0 | PF 2 3 4 | ST 0 0 1 | TO 0 2 6 | BS 0 1 0 | P |
| TOTALS CORE BY HALF Vashington ionnecticut GAME 3 – SEPTEM MYSTICS Page Melvin Sanford Dales-Schuman | P F C G | 200 1 34 42 9, 2004 - MIN 32 35 26 29 | 2 T 36 38 - CONNEC FGM-A 1-9 4-11 2-4 2-6 | otal 70 80 TICUT SUN 3PM-A 0-0 0-0 0-0 0-0 0-3 | Technical Officials: Site: Moh Attendan I VS. WASI FTM-A 0-0 4-5 2-3 3-3 | s: None Sue Blau egan Sur ce: 5,760 HINGTOI OFF 2 2 2 3 1 | ch, Bob Tram Arena N REBOUNDS DEF 2 7 5 4 | nmell, Joh TOT 4 9 8 5 | AST 1 2 0 3 | PF 2 3 4 3 | ST 0 0 1 1 | TO 0 2 6 2 | BS 0 1 0 0 | P |
| TOTALS CORE BY HALF Vashington ionnecticut GAME 3 – SEPTEM MYSTICS Page Velvin Sanford Jales-Schuman Beard | P F F C | 200 1 34 42 9, 2004 - MIN 32 35 26 29 36 | 2 T 36 38 - CONNEC FGM-A 1-9 4-11 2-4 2-6 9-15 | otal 70 80 TICUT SUN 3PM-A 0-0 0-0 0-0 0-0 0-3 1-3 | Technical Officials: Site: Moh Attendan I VS. WASI FTM-A 0-0 4-5 2-3 3-3 3-3 | s: None Sue Blau egan Sur ce: 5,760 HINGTOI OFF 2 2 2 3 1 0 | ch, Bob Tram Arena N REBOUNDS DEF 2 7 5 4 3 | TOT 4 9 8 5 3 | AST 1 2 0 3 2 | PF 2 3 4 3 2 | ST 0 0 1 1 4 | TO 0 2 6 2 4 | BS 0 1 0 0 4 | F |
| TOTALS CORE BY HALF Vashington onnecticut GAME 3 – SEPTEM MYSTICS Page Melvin Sanford Dales-Schuman Beard Smith | P F C G | 200 1 34 42 9, 2004 - MIN 32 35 26 29 36 12 | 2 T 36 38 - CONNEC FGM-A 1-9 4-11 2-4 2-6 | otal 70 80 TICUT SUN 3PM-A 0-0 0-0 0-0 0-0 0-3 1-3 0-0 | Technical Officials: Site: Moh Attendan I VS. WASI FTM-A 0-0 4-5 2-3 3-3 3-3 2-2 | s: None Sue Blau egan Sur ce: 5,760 HINGTOI OFF 2 2 3 1 0 1 | ch, Bob Tram Arena N REBOUNDS DEF 2 7 5 4 | nmell, Joh TOT 4 9 8 5 | AST 1 2 0 3 2 0 | PF 2 3 4 3 2 2 | ST 0 0 1 1 4 0 | TO 0 2 6 2 4 0 | BS 0 1 0 0 4 0 | F |
| TOTALS CORE BY HALF Vashington ionnecticut GAME 3 – SEPTEM MYSTICS Page Velvin Sanford Jales-Schuman Beard | P F C G | 200 1 34 42 9,2004 - MIN 32 35 26 29 36 12 15 | 2 T 36 38 - CONNEC FGM-A 1-9 4-11 2-4 2-6 9-15 | otal 70 80 TICUT SUN 3PM-A 0-0 0-0 0-0 0-0 0-3 1-3 | Technical Officials: Site: Moh Attendan I VS. WASI FTM-A 0-0 4-5 2-3 3-3 3-3 | s: None Sue Blau egan Sur ce: 5,760 HINGTOI OFF 2 2 2 3 1 0 | ch, Bob Tram Arena N REBOUNDS DEF 2 7 5 4 3 | TOT 4 9 8 5 3 | AST 1 2 0 3 2 | PF 2 3 4 3 2 2 2 | ST 0 0 1 1 4 | TO 0 2 6 2 4 | BS 0 1 0 0 4 | F |
| TOTALS CORE BY HALF Vashington onnecticut GAME 3 – SEPTEM MYSTICS Page Melvin Sanford Dales-Schuman Beard Smith | P F C G | 200 1 34 42 9, 2004 - MIN 32 35 26 29 36 12 | 2 T 36 38 - CONNEC FGM-A 1-9 4-11 2-4 2-6 9-15 0-2 | otal 70 80 TICUT SUN 3PM-A 0-0 0-0 0-0 0-0 0-3 1-3 0-0 | Technical Officials: Site: Moh Attendan I VS. WASI FTM-A 0-0 4-5 2-3 3-3 3-3 2-2 | s: None Sue Blau egan Sur ce: 5,760 HINGTOI OFF 2 2 3 1 0 1 | ch, Bob Tram Arena N REBOUNDS DEF 2 7 5 4 3 0 | TOT 4 9 8 5 3 1 | AST 1 2 0 3 2 0 | PF 2 3 4 3 2 2 | ST 0 0 1 1 4 0 | TO 0 2 6 2 4 0 | BS 0 1 0 0 4 0 | F |
| TOTALS CORE BY HALF Vashington ionnecticut GAME 3 – SEPTEM MYSTICS Page Velvin Sanford Dales-Schuman Beard Smith Miller | P F C G | 200 1 34 42 9,2004 - MIN 32 35 26 29 36 12 15 | 2 T 36 38 - CONNEC FGM-A 1-9 4-11 2-4 2-6 9-15 0-2 1-4 | otal 70 80 TICUT SUN 3PM-A 0-0 0-0 0-0 0-3 1-3 0-0 0-0 0-0 | Technical Officials: Site: Moh Attendan I VS. WASI FTM-A 0-0 4-5 2-3 3-3 3-3 3-3 2-2 0-0 | s: None Sue Blau egan Sur ce: 5,760 HINGTOI OFF 2 2 3 1 0 1 0 | ch, Bob Tran Arena N REBOUNDS DEF 2 7 5 4 3 0 1 | TOT 4 9 8 5 3 1 1 | AST 1 2 0 3 2 0 2 | PF 2 3 4 3 2 2 2 | ST 0 0 1 1 4 0 0 | TO 0 2 6 2 4 0 0 | BS 0 1 0 0 4 0 0 | F |
| TOTALS CORE BY HALF Vashington ionnecticut GAME 3 – SEPTEM MYSTICS Page Melvin Sanford Dales-Schuman Beard Smith Miller lackson | P F C G | 200 1 34 42 9,2004 - MIN 32 35 26 29 36 29 36 12 15 8 | 2 T 36 38 - CONNEC FGM-A 1-9 4-11 2-4 2-6 9-15 0-2 1-4 0-2 | otal 70 80 TICUT SUN 3PM-A 0-0 0-0 0-0 0-3 1-3 0-0 0-0 0-0 0-1 | Technical Officials: Site: Moh Attendan I VS. WASI FTM-A 0-0 4-5 2-3 3-3 3-3 2-2 0-0 0-0 0-0 | s: None Sue Blau egan Sur ce: 5,760 HINGTOI OFF 2 2 3 1 0 1 0 0 1 0 0 | ch, Bob Tran Arena N REBOUNDS DEF 2 7 5 4 3 0 1 0 | TOT 4 9 8 5 3 1 1 0 | AST 1 2 0 3 2 0 2 1 | PF 2 3 4 3 2 2 3 | ST 0 0 1 1 4 0 0 0 | TO 0 2 6 2 4 0 0 0 | BS 0 1 0 4 0 0 0 | F |
| TOTALS CORE BY HALF Vashington onnecticut GAME 3 – SEPTEM MYSTICS Page Melvin Sanford Dales-Schuman Beard Smith Miller Jackson Srown Chones | P F C G | 200 1 34 42 9, 2004 - MIN 32 35 26 29 36 12 15 8 2 3 3 3 3 3 3 3 3 3 3 3 3 3 | 2 T 36 38 - CONNEC FGM-A 1-9 4-11 2-4 2-6 9-15 0-2 1-4 0-2 1-4 0-2 1-1 0-1 | otal 70 80 TICUT SUN 3PM-A 0-0 0-0 0-0 0-3 1-3 0-0 0-0 0-0 0-1 1-1 0-0 | Technical Officials: Site: Moh Attendan I VS. WASI FTM-A 0-0 4-5 2-3 3-3 3-3 3-3 3-3 2-2 0-0 0-0 0-0 0-0 0-0 0-0 | s: None Sue Blau egan Sur ce: 5,760 HINGTOI OFF 2 2 3 1 0 1 0 0 0 0 0 0 | ch, Bob Tram h Arena REBOUNDS DEF 2 7 5 4 3 0 1 0 0 0 0 | TOT 4 9 8 5 3 1 1 0 0 0 | AST 1 2 0 3 2 0 2 1 0 0 0 | PF 2 3 4 3 2 2 3 0 1 | ST 0 1 1 4 0 0 0 0 0 | TO 0 2 6 2 4 0 0 0 0 0 0 | BS 0 1 0 4 0 0 0 0 0 1 | F |
| TOTALS CORE BY HALF Vashington ionnecticut GAME 3 – SEPTEM MYSTICS Page Velvin Sanford Dales-Schuman Beard Miller Iackson Brown Srown Sortman | P F C G | 200 1 34 42 9, 2004 - MIN 32 35 26 29 36 12 15 8 2 3 2 3 2 3 2 3 2 3 2 3 2 3 2 3 2 3 2 3 2 3 3 2 3 3 2 3 3 3 3 3 3 3 3 3 3 3 3 3 | 2 T 36 38 - CONNEC FGM-A 1-9 4-11 2-4 2-6 9-15 0-2 1-4 0-2 1-4 0-2 1-4 0-1 0-1 0-1 | otal 70 80 TICUT SUN 0-0 0-0 0-0 0-0 0-3 1-3 0-0 0-0 0-0 0-1 1-1 0-0 0-0 0-0 | Technical Officials: Site: Moh Attendan I VS. WASI FTM-A 0-0 4-5 2-3 3-3 3-3 2-2 0-0 0-0 0-0 0-0 0-0 0-0 0-0 | s: None Sue Blau egan Sur ce: 5,760 HINGTOI OFF 2 2 3 1 0 1 0 1 0 0 0 0 0 0 0 | ch, Bob Tram h Arena REBOUNDS DEF 2 7 5 4 3 0 1 0 0 1 0 0 0 0 0 0 | TOT 4 9 8 5 3 1 1 0 0 0 0 0 | AST 1 2 0 3 2 0 2 1 0 0 0 0 0 | PF 2 3 4 3 2 2 2 3 0 1 0 | ST 0 0 1 1 4 0 0 0 0 0 0 0 | TO 0 2 6 2 4 0 0 0 0 0 0 0 | BS 0 1 0 4 0 0 0 0 0 1 0 | F |
| TOTALS CORE BY HALF Vashington onnecticut GAME 3 – SEPTEM MYSTICS Page Melvin Sanford Dales-Schuman Beard Smith Miller Jackson Srown Chones | P F C G | 200 1 34 42 9, 2004 - MIN 32 35 26 29 36 12 15 8 2 3 3 3 3 3 3 3 3 3 3 3 3 3 | 2 T 36 38 - CONNEC FGM-A 1-9 4-11 2-4 2-6 9-15 0-2 1-4 0-2 1-4 0-2 1-1 0-1 | otal 70 80 TICUT SUN 3PM-A 0-0 0-0 0-0 0-3 1-3 0-0 0-0 0-0 0-1 1-1 0-0 | Technical Officials: Site: Moh Attendan I VS. WASI FTM-A 0-0 4-5 2-3 3-3 3-3 3-3 3-3 2-2 0-0 0-0 0-0 0-0 0-0 0-0 | s: None Sue Blau egan Sur ce: 5,760 HINGTOI OFF 2 2 3 1 0 1 0 0 0 0 0 0 | ch, Bob Tram h Arena N REBOUNDS DEF 2 7 5 4 3 0 1 0 0 0 0 0 0 0 0 0 22 | TOT 4 9 8 5 3 1 1 0 0 0 0 0 3 1 | AST 1 2 0 3 2 0 2 1 0 0 0 | PF 2 3 4 3 2 2 3 0 1 | ST 0 1 1 4 0 0 0 0 0 | TO 0 2 6 2 4 0 0 0 0 0 0 | BS 0 1 0 4 0 0 0 0 0 1 | F |
| TOTALS CORE BY HALF Vashington onnecticut GAME 3 – SEPTEM WYSTICS Page Melvin Sanford Dales-Schuman Baeard Willer Jackson Srown Chones Sortman Totals | P F C G G | 200 1 34 42 9,2004 - MIN 32 35 26 29 36 29 36 12 15 8 2 3 2 200 20 0 3 2 2 200 3 2 2 2 2 2 2 2 2 2 2 2 2 2 | 2 T 36 38 - CONNECC FGM-A 1-9 4-11 2-4 2-6 9-15 0-2 1-4 0-2 1-4 0-2 1-4 0-1 0-1 20-56 | otal 70 80 3PM-A 0-0 0-0 0-0 0-0 0-3 1-3 0-0 0-0 0-0 0-1 1-1 0-0 0-0 2-8 | Technical Officials: Site: Moh Attendan I VS. WASI FTM-A 0-0 4-5 2-3 3-3 3-3 2-2 0-0 0-0 0-0 0-0 0-0 0-0 14-16 | s: None Sue Blau gean Sur ce: 5,760 OFF 2 2 3 1 0 0 1 0 0 0 0 0 0 0 0 9 | ch, Bob Tram Arena REBOUNDS DEF 2 7 5 4 3 0 1 0 0 0 0 0 2 2 REBOUNDS | TOT 4 9 8 5 3 1 1 0 0 0 0 0 3 1 | AST 1 2 0 3 2 0 2 1 0 0 0 1 | PF 2 3 4 3 2 2 3 0 1 0 22 | ST 0 0 1 1 1 4 0 0 0 0 0 0 0 0 0 6 | TO 0 2 6 2 4 0 0 0 0 0 0 0 1 1 | BS 0 1 0 0 4 0 0 0 0 1 0 6 | F |
| TOTALS CORE BY HALF Vashington connecticut GAME 3 – SEPTEM WYSTICS Page Velvin Sanford Jales-Schuman Beard Willer Jackson Brown Chones Sortman Totals SUN | P F G G | 200 1 34 42 9,2004 - MIN 32 35 26 29 36 12 15 8 2 3 2 200 MIN 12 15 8 2 3 2 200 MIN 12 15 8 2 3 2 200 MIN 12 15 15 15 16 10 10 10 10 10 10 10 10 10 10 | 2 T 36 38 FGM-A 1-9 4-11 2-4 2-6 9-15 0-2 1-4 0-2 1-4 0-2 1-4 0-2 1-4 0-2 1-4 0-2 1-4 0-2 1-4 0-2 1-4 0-2 1-4 0-2 1-4 0-1 2-4 2-6 9-5 FGM-A 1-9 -2 1-4 0-1 0-1 0-2 1-4 0-1 0-1 0-1 0-1 0-1 0-1 0-1 0-1 | otal 70 80 3PM-A 0-0 0-0 0-0 0-0 0-0 0-0 0-1 1-1 0-0 0-0 | Technical Officials: Site: Moh Attendan I VS. WASI FTM-A 0-0 4-5 2-3 3-3 3-3 2-2 0-0 0-0 0-0 0-0 0-0 0-0 14-16 FTM-A | s: None S: None egan Sur ce: 5,760 HINGTO1 2 2 2 3 1 0 0 1 0 0 0 0 0 0 0 9 9 | ch, Bob Tram Arena REBOUNDS DEF 2 7 5 4 3 0 1 0 0 0 0 0 0 0 22 REBOUNDS DEF | TOT 4 9 8 5 3 1 1 0 0 0 0 3 1 1 7 0 0 0 3 1 | AST 1 2 0 3 2 1 0 0 2 1 0 0 11 AST | PF 2 3 4 3 2 2 2 3 0 1 0 22 PF | ST 0 1 1 4 0 0 0 0 0 0 0 6 ST | TO 0 2 6 2 4 0 0 0 0 0 0 0 1 4 TO | BS 0 1 0 0 4 0 0 0 0 0 1 0 6 BS | F |
| TOTALS CORE BY HALF Vashington ionnecticut GAME 3 – SEPTEM MYSTICS Page Velvin Sanford Jales-Schuman Beard Miller Viller Viller Iackson Brown ToTALS SUN Palmer-Daniel | P F G G F | 200 1 34 42 9,2004 - MIN 32 35 26 29 36 29 36 12 15 8 2 20 29 36 29 36 29 36 29 36 29 36 20 29 36 20 29 36 20 29 36 20 29 36 20 29 36 20 20 20 20 20 20 20 20 20 20 | 2 T 36 38 - CONNEC FGM-A 1-9 4-11 2-4 2-6 9-15 0-2 1-4 0-2 1-4 0-2 1-1 0-1 20-56 FGM-A 4-9 | otal 70 80 SPM-A 0-0 0-0 0-0 0-0 0-3 1-3 0-0 0-1 1-1 0-0 0-1 1-1 0-0 2-8 3PM-A 1-1 | Technical Officials: Site: Moh Attendan I VS. WASI FTM-A 0-0 0-5 2-3 3-3 3-3 3-2 0-0 0-0 0-0 0-0 0-0 0-0 14-16 FTM-A 0-0 | s: None Sue Blau egan Sur ce: 5,760 OFF 2 2 3 1 0 0 0 0 0 0 0 0 0 0 0 0 0 0 0 0 0 0 | ch, Bob Tram h Arena REBOUNDS DEF 2 7 5 4 3 0 1 0 0 0 0 0 0 0 22 REBOUNDS DEF 4 | TOT 4 9 8 5 3 1 1 0 0 0 0 31 TOT 6 | AST 1 2 0 3 2 1 0 0 2 1 0 0 11 AST 0 | PF 2 3 4 3 2 2 3 0 1 0 22 PF 3 | ST 0 0 1 1 1 4 0 0 0 0 0 0 0 0 0 0 0 6 ST 5 7 0 | TO 0 2 6 2 4 0 0 0 0 0 0 1 1 4 TO 0 0 | BS 0 1 0 0 4 0 0 0 0 0 0 0 0 0 0 0 0 0 0 0 | P |
| TOTALS CORE BY HALF Vashington ionnecticut GAME 3 – SEPTEM WYSTICS Page Velvin Sanford Dales-Schuman Seard Smith Willer lackson Brown Chones Sortman Stortal Sales SUN Palmer-Daniel Sales | P F G G | 200 1 34 42 9,2004 - MIN 32 35 26 29 36 12 15 8 2 3 2 200 MIN 12 15 8 2 3 2 200 MIN 12 15 8 2 3 2 200 MIN 12 15 15 15 16 10 10 10 10 10 10 10 10 10 10 | 2 T 36 38 FGM-A 1-9 4-11 2-4 2-6 9-15 0-2 1-4 0-2 1-4 0-2 1-4 0-2 1-4 0-2 1-4 0-2 1-4 0-2 1-4 0-2 1-4 0-2 1-4 0-2 1-4 0-1 2-4 2-6 9-5 FGM-A 1-9 -2 1-4 0-1 0-1 0-2 1-4 0-1 0-1 0-1 0-1 0-1 0-1 0-1 0-1 | otal 70 80 3PM-A 0-0 0-0 0-0 0-0 0-0 0-0 0-1 1-1 0-0 0-0 | Technical Officials: Site: Moh Attendan I VS. WASI FTM-A 0-0 4-5 2-3 3-3 3-3 2-2 0-0 0-0 0-0 0-0 0-0 0-0 14-16 FTM-A | s: None S: None egan Sur ce: 5,760 HINGTO1 2 2 2 3 1 0 0 1 0 0 0 0 0 0 0 9 9 | ch, Bob Tram Arena REBOUNDS DEF 2 7 5 4 3 0 1 0 0 0 0 0 0 0 22 REBOUNDS DEF | TOT 4 9 8 5 3 1 1 0 0 0 0 3 1 1 7 0 0 0 3 1 | AST 1 2 0 3 2 1 0 0 2 1 0 0 11 AST | PF 2 3 4 3 2 2 2 3 0 1 0 22 PF | ST 0 1 1 4 0 0 0 0 0 0 0 0 6 ST | TO 0 2 6 2 4 0 0 0 0 0 0 0 1 4 TO | BS 0 1 0 0 4 0 0 0 0 0 1 0 6 BS | F |
| TOTALS CORE BY HALF Vashington onnecticut GAME 3 – SEPTEM WYSTICS Page Melvin Sanford Dales-Schuman Baeard Smith Willer Jackson Stortman Chones Sortman TOTALS SUN Palmer-Daniel Sales K-Williams- | P F G G F | 200 1 34 42 9,2004 - MIN 32 35 26 29 36 12 15 8 2 200 MIN 23 30 | 2 T 36 38 - CONNEC FGM-A 1-9 4-11 2-4 2-6 9-15 0-2 1-4 0-2 1-4 0-2 1-1 0-1 20-56 FGM-A 4-9 7-15 | 3PM-A 0-0 0-0 0-0 0-0 0-3 1-3 0-0 0-0 0-1 1-1 0-0 0-0 0-1 1-1 0-0 2-8 3PM-A 1-1 3-6 | Technical Officials: Site: Moh Attendan IVS. WASI FTM-A 0-0 4-5 2-3 3-3 3-2 0-0 0-0 0-0 0-0 0-0 0-0 14-16 FTM-A 0-0 1-1 | s: None Sue Blau egan Sur ce: 5,760 OFF 2 2 3 1 0 0 0 0 0 0 0 0 0 0 0 0 0 0 0 0 0 0 | ch, Bob Tram h Arena REBOUNDS DEF 2 7 5 4 3 0 1 0 0 0 0 0 0 0 22 REBOUNDS DEF 4 3 3 0 7 5 4 3 7 7 5 4 3 7 7 7 5 4 3 7 7 7 7 7 7 7 7 7 7 7 7 7 7 7 7 7 7 | TOT 4 9 8 5 3 1 1 0 0 0 3 1 TOT 6 3 | AST 1 2 0 3 2 1 0 0 2 1 0 0 0 11 AST 0 2 0 1 0 0 2 1 0 0 2 1 0 0 2 1 0 3 2 0 0 3 2 0 0 3 2 0 0 3 2 0 0 3 2 0 0 0 1 0 0 0 1 0 0 0 0 0 0 0 0 0 0 0 0 0 | PF 2 3 4 3 2 2 3 0 1 0 22 7 8 7 8 7 8 7 8 7 8 7 8 7 8 7 8 7 8 | ST 0 0 1 1 4 0 0 0 0 0 0 0 0 0 0 0 6 ST 5 7 0 2 | TO 0 2 6 2 4 0 0 0 0 0 0 0 1 1 | BS 0 1 0 0 0 0 0 0 0 0 0 0 0 0 6 BS 0 0 | F |
| TOTALS CORE BY HALF Vashington connecticut GAME 3 – SEPTEM WYSTICS Page Velvin Sanford Jales-Schuman Beard Willer Jackson Brown Stroman Totals SUN Palmer-Daniel Sales Fanklin | P F G G G F F C | 200 1 34 42 9,2004 - MIN 32 35 26 29 36 12 15 8 2 200 MIN 23 30 36 | 2 T 36 37 56 57 57 57 57 57 57 57 57 57 57 | otal 70 80 3PM-A 0-0 0-0 0-0 0-0 0-3 1-3 0-0 0-0 0-1 1-1 0-0 0-0 0-1 1-1 0-0 1-1 3-6 0-0 | Technical Officials: Site: Moh Attendan IVS. WASI FTM-A 0-0 0-4-5 2-3 2-3 3-3 3-2 0-0 0-0 0-0 0-0 0-0 0-0 0-0 14-16 FTM-A 0-0 1-1 2-3 3-3 | s: None Sue Blau egan Sur ce: 5,760 OFF 2 2 3 1 0 0 0 0 0 0 0 0 0 0 0 0 9 9 0 0 FF 2 0 0 4 | ch, Bob Tram Arena REBOUNDS DEF 2 7 5 4 3 0 1 0 0 0 0 0 0 0 22 REBOUNDS DEF 4 3 7 | TOT 4 9 8 5 3 1 1 0 0 0 3 1 TOT 6 3 11 | AST 1 2 0 3 2 1 0 0 2 1 0 0 0 11 AST 0 2 2 2 2 2 2 2 2 2 2 2 2 2 | PF 2 3 4 3 2 2 2 3 0 1 0 22 7 8 7 8 2 2 2 2 | ST 0 0 1 1 4 0 0 0 0 0 0 0 0 0 0 0 0 0 0 5 5 7 0 2 2 2 | TO 0 2 6 2 4 0 0 0 0 0 0 0 1 1 2 | BS 0 1 0 0 4 0 0 0 0 0 1 0 6 BS 0 0 2 | F |
| TOTALS CORE BY HALF Vashington ionnecticut GAME 3 – SEPTEM WYSTICS Page Welvin Sanford Jales-Schuman Beard mith Willer Iackson Stortman Totals SUN Palmer-Daniel Sales McWilliams- Fanklin Whalen | P F F G G G F F F C G | 200 1 34 42 9,2004 - MIN 32 35 26 29 36 12 15 8 2 200 MIN 23 30 36 31 | 2 T 36 38 - CONNECC FGM-A 1-9 4-11 2-4 2-6 9-15 0-2 1-4 0-1 20-56 FGM-A 4-9 7-15 4-11 4-11 | otal 70 80 3PM-A 0-0 0-0 0-0 0-0 0-3 1-3 0-0 0-1 1-1 0-0 2-8 3PM-A 1-1 3-6 0-0 0-1 | Technical Officials: Site: Moh Attendan I VS. WASI FTM-A 0-0 4-5 2-3 3-3 3-3 3-3 2-2 0-0 0-0 0-0 0-0 0-0 0-0 0-0 14-16 FTM-A 0-0 1-1 2-3 9-10 | s: None Sue Blau egan Sur ce: 5,760 OFF 2 2 3 1 0 0 0 0 0 0 0 0 0 0 0 0 0 0 0 0 0 0 | ch, Bob Tram h Arena REBOUNDS DEF 2 7 5 4 3 0 1 0 0 0 0 0 22 REBOUNDS DEF 4 3 0 0 0 0 22 REBOUNDS 7 1 | TOT 4 9 8 5 3 1 1 0 0 0 3 TOT 6 3 11 2 | AST 1 2 0 3 2 1 0 0 2 1 0 0 11 AST 0 2 2 6 | PF 2343 2223 010 22 PF 322 24 | ST 0 1 1 4 0 0 0 0 0 0 0 0 0 0 0 6 ST 0 2 2 2 1 | TO 0 2 6 2 4 0 0 0 0 0 0 14 TO 0 1 2 3 | BS 0 1 0 0 4 0 0 0 0 0 0 0 0 6 BS 0 0 0 2 0 | F |
| TOTALS CORE BY HALF Vashington onnecticut GAME 3 – SEPTEM WYSTICS Page Melvin Sanford Dales-Schuman Beard Smith Hiller Iackson Sortman TOTALS SUN Palmer-Daniel Sales McWilliams- Taranklin Whalen Douglas | P F G G G F F C | 200 1 34 42 9,2004 - MIN 32 35 26 29 36 12 15 8 2 36 12 15 8 2 20 MIN 23 36 12 15 8 2 200 36 12 15 8 2 200 36 37 200 200 36 37 200 36 37 200 36 37 200 36 37 200 36 37 200 36 37 200 36 37 200 36 37 200 37 37 200 36 37 200 37 200 37 200 37 200 30 37 200 30 30 30 30 30 30 30 30 30 | 2 T 36 38 FGM-A 1-9 4-11 2-4 2-6 9-15 0-2 1-4 0-1 0-1 0-2 1-4 0-2 1-4 0-1 0-1 0-1 0-1 0-1 0-1 0-1 0-1 | otal 70 80 SPM-A 0-0 0-0 0-0 0-0 0-3 1-3 0-0 0-1 1-1 0-0 2-8 SPM-A 1-1 3-6 0-0 0-1 2-4 | Technical Officials: Site: Moh Attendan I VS. WASI FTM-A 0-0 4-5 2-3 3-3 3-3 3-3 2-2 0-0 0-0 0-0 0-0 0-0 0-0 0-0 14-16 FTM-A 0-0 1-1 2-3 9-10 0-0 | s: None Sue Blau egan Sur ce: 5,760 OFF 2 2 3 1 0 0 7 9 0 9 0 0 0 0 0 0 0 0 0 0 9 9 0 7 7 2 0 0 4 1 2 | ch, Bob Tram h Arena REBOUNDS DEF 2 7 5 4 3 0 0 1 0 0 0 0 0 0 0 2 2 REBOUNDS DEF 4 3 0 0 0 0 2 2 REBOUNDS 7 1 3 7 1 3 | TOT 4 9 8 5 3 1 1 0 0 0 0 3 1 7 0 0 0 3 1 7 0 0 0 3 1 1 2 5 | AST 1 2 0 3 2 0 0 2 1 0 0 11 AST 0 2 2 1 0 0 1 0 0 1 1 0 0 2 1 0 0 3 2 0 0 3 2 0 0 3 2 0 0 3 2 0 0 3 2 0 0 3 2 0 0 3 2 0 0 3 2 0 0 1 0 0 0 1 0 0 0 1 0 0 0 0 0 0 0 0 0 0 0 0 0 | PF 234 322 230 10 22 24 2 2 4 2 | ST 0 1 1 4 0 0 0 0 0 0 6 ST 0 2 2 1 1 | TO 0 2 6 2 4 0 0 0 0 0 0 0 1 1 2 3 3 | BS 0 1 0 0 4 0 0 0 0 1 0 6 BS 0 0 0 2 0 0 | F |
| TOTALS CORE BY HALF Vashington onnecticut GAME 3 – SEPTEM WYSTICS Page Melvin Sanford Dales-Schuman Baeard Smith Willer Jackson Sfortman Chones Sortman Chones Sortman Solum Sales K-KWilliams- ranklin Whalen Douglas Solugas Solugas Solugas Solugas Solues Solum Solugas Solues Solum Solugas Solues Solum Solues Solum Solues Solum So | P F F G G G F F F C G | 200 1 34 42 9,2004 - MIN 32 5 26 29 36 12 15 8 2 3 2 200 MIN 23 3 0 36 31 35 16 | 2 T 36 38 FGM-A 1-9 4-11 2-4 2-6 9-15 0-2 1-4 0-2 1-4 0-2 1-4 0-1 0-1 20-56 FGM-A 4-9 7-15 4-11 4-11 3-55 3-7 | otal 70 80 3PM-A 0-0 0-0 0-0 0-0 0-1 2-8 | Technical Officials: Site: Moh Attendan I VS. WASI FTM-A 0-0 4-5 2-3 3-3 3-3 2-2 0-0 0-0 0-0 0-0 0-0 0-0 0-0 0-0 14-16 FTM-A 0-0 1-1 2-3 9-10 0-0 0-0 0-0 | s: None Sue Blau egan Surves (es 5,760 OFF 2 2 2 3 1 0 0 1 0 0 0 0 0 0 0 0 0 9 0 0 9 0 0 0 9 0 0 9 0 0 4 1 2 0 0 4 1 2 2 3 1 1 0 0 0 9 0 0 1 1 1 1 1 1 1 1 1 1 1 1 | ch, Bob Tram Arena REBOUNDS DEF 2 7 5 4 3 0 1 0 0 0 0 22 REBOUNDS DEF 4 3 7 7 1 3 4 | TOT 4 9 8 5 3 1 1 0 0 0 0 3 1 7 0 6 3 1 1 2 5 5 | AST 1 2 0 3 2 0 2 1 0 0 0 1 1 2 0 2 1 0 0 2 1 0 0 2 1 0 0 2 1 0 2 0 0 2 1 0 3 2 0 0 2 1 0 3 2 0 0 2 0 0 2 0 0 2 1 0 0 2 0 0 2 0 0 1 2 0 0 2 0 0 0 1 0 0 0 1 0 0 0 0 0 0 0 0 0 0 0 0 0 | PF 2 3 4 3 2 2 2 3 0 1 0 22 PF 3 2 2 4 2 2 | ST 0 1 1 4 0 0 0 0 0 0 0 0 0 0 0 0 0 0 0 5 T 2 2 2 1 1 0 | TO 0 2 6 2 4 0 0 0 0 0 0 0 1 1 2 3 3 2 | BS 0 1 0 0 0 0 0 0 1 0 6 BS 0 0 0 2 0 0 0 1 | F |
| TOTALS CORE BY HALF Vashington onnecticut GAME 3 – SEPTEM WYSTICS Page Melvin Sanford Dales-Schuman Beard Smith Hiller Iackson Sortman TOTALS SUN Palmer-Daniel Sales McWilliams- Taranklin Whalen Douglas | P F F G G G F F F C G | 200 1 34 42 9,2004 - MIN 32 25 26 29 36 12 15 8 2 3 2 200 MIN 23 30 36 31 35 19 9 | 2 T 36 37 56 57 57 57 57 57 57 57 57 57 57 | otal 70 80 SPM-A 0-0 0-0 0-0 0-0 0-3 1-3 0-0 0-0 0-1 1-1 0-0 0-0 0-0 0-1 2-4 0-0 0-0 0-1 2-4 0-0 0-0 | Technical Officials: Site: Moh Attendan I VS. WASI FTM-A 0-0 4-5 2-3 3-3 3-3 2-2 0-0 0-0 0-0 0-0 0-0 0-0 0-0 14-16 FTM-A 0-0 1-1 2-3 9-10 0-0 0-0 0-0 0-0 0-0 | s: None Sue Blau egan Sur ce: 5,760 OFF 2 2 3 1 0 0 0 0 0 0 0 0 0 0 0 0 0 0 9 9 0 0 FF 2 0 0 4 1 2 0 0 4 1 2 0 0 1 0 0 0 9 | ch, Bob Tram Arena REBOUNDS DEF 2 7 5 4 3 0 1 0 0 0 0 0 22 REBOUNDS DEF 4 3 7 7 1 3 4 0 | TOT 4 9 8 5 3 1 1 0 0 0 0 3 1 TOT 6 3 11 2 5 0 0 | AST 1 2 0 3 2 1 0 0 2 1 0 0 0 11 AST 0 2 2 6 6 1 1 1 | PF 2 3 4 3 2 2 2 3 0 1 0 22 PF 3 2 2 4 2 2 4 2 2 1 | ST 0 0 1 1 4 0 0 0 0 0 0 0 0 0 0 0 0 0 6 ST 0 2 2 1 1 0 0 0 | TO 0 2 6 2 4 0 0 0 0 0 0 0 0 1 1 2 3 3 2 0 | BS 0 1 0 0 4 0 0 0 0 1 0 6 BS 0 0 0 2 0 0 1 0 | F F |
| TOTALS CORE BY HALF Vashington onnecticut GAME 3 – SEPTEM WYSTICS Page Melvin Sanford Dales-Schuman Baeard Smith Willer Jackson Sfortman Chones Sortman Chones Sortman Solum Sales K-KWilliams- ranklin Whalen Douglas Solugas Solugas Solugas Solugas Solues Solum Solugas Solues Solum Solugas Solues Solum Solues Solum Solues Solum So | P F F G G G F F F C G | 200 1 34 42 9,2004 - MIN 32 5 26 29 36 12 15 8 2 3 2 200 MIN 23 3 0 36 31 35 16 | 2 T 36 38 FGM-A 1-9 4-11 2-4 2-6 9-15 0-2 1-4 0-2 1-4 0-2 1-4 0-1 0-1 20-56 FGM-A 4-9 7-15 4-11 4-11 3-55 3-7 | otal 70 80 3PM-A 0-0 0-0 0-0 0-0 0-1 2-8 | Technical Officials: Site: Moh Attendan I VS. WASI FTM-A 0-0 4-5 2-3 3-3 3-3 2-2 0-0 0-0 0-0 0-0 0-0 0-0 0-0 0-0 14-16 FTM-A 0-0 1-1 2-3 9-10 0-0 0-0 0-0 | s: None Sue Blau egan Surves (es 5,760 OFF 2 2 2 3 1 0 0 1 0 0 0 0 0 0 0 0 0 9 0 0 9 0 0 0 9 0 0 9 0 0 4 1 2 0 0 4 1 2 2 3 1 1 0 0 0 9 0 0 1 1 1 1 1 1 1 1 1 1 1 1 | ch, Bob Tram Arena REBOUNDS DEF 2 7 5 4 3 0 1 0 0 0 0 22 REBOUNDS DEF 4 3 7 7 1 3 4 | TOT 4 9 8 5 3 1 1 0 0 0 0 3 1 7 0 6 3 1 1 2 5 5 | AST 1 2 0 3 2 0 2 1 0 0 0 1 1 2 0 2 1 0 0 2 1 0 0 2 1 0 0 2 1 0 2 0 0 2 1 0 3 2 0 0 2 1 0 3 2 0 0 2 0 0 2 0 0 2 1 0 0 2 0 0 2 0 0 1 2 0 0 2 0 0 0 1 0 0 0 1 0 0 0 0 0 0 0 0 0 0 0 0 0 | PF 2 3 4 3 2 2 2 3 0 1 0 22 PF 3 2 2 4 2 2 | ST 0 1 1 4 0 0 0 0 0 0 0 0 0 0 0 0 0 0 0 5 T 2 2 2 1 1 0 | TO 0 2 6 2 4 0 0 0 0 0 0 0 1 1 2 3 3 2 | BS 0 1 0 0 0 0 0 0 1 0 6 BS 0 0 0 2 0 0 0 1 | F F |
| TOTALS CORE BY HALF Vashington connecticut GAME 3 – SEPTEM WYSTICS Page Velvin Sanford Jales-Schuman Beard Willer Jackson Stortman Totals SUN Palmer-Daniel Sales Sun Whalen Douglas Jones Black | P F F G G G F F F C G | 200 1 34 42 9,2004 - MIN 32 25 26 29 36 12 15 8 2 3 2 200 MIN 23 30 36 31 35 19 9 | 2 T 36 37 56 57 57 57 57 57 57 57 57 57 57 | otal 70 80 3PM-A 0-0 0-0 0-0 0-0 0-1 1-1 0-0 0-0 0-1 1-1 0-0 0-0 0-1 2-8 3PM-A 1-1 3-6 0-0 0-1 2-4 0-0 0-0 0-0 | Technical Officials: Site: Moh Attendan I VS. WASI FTM-A 0-0 4-5 2-3 3-3 3-3 2-2 0-0 0-0 0-0 0-0 0-0 0-0 0-0 14-16 FTM-A 0-0 1-1 2-3 9-10 0-0 0-0 0-0 0-0 0-0 | s: None Sue Blau egan Sur ce: 5,760 OFF 2 2 3 1 0 0 0 0 0 0 0 0 0 0 0 0 0 0 9 9 0 0 FF 2 0 0 4 1 2 0 0 4 1 2 0 0 1 0 0 0 9 | ch, Bob Tram Arena REBOUNDS DEF 2 7 5 4 3 0 1 0 0 0 0 0 22 REBOUNDS DEF 4 3 7 7 1 3 4 0 | TOT 4 9 8 5 3 1 1 0 0 0 0 3 1 TOT 6 3 11 2 5 0 0 | AST 1 2 0 3 2 1 0 0 2 1 0 0 0 11 AST 0 2 2 6 6 1 1 1 | PF 2 3 4 3 2 2 2 3 0 1 0 22 PF 3 2 2 4 2 2 4 2 2 1 | ST 0 0 1 1 4 0 0 0 0 0 0 0 0 0 0 0 0 0 6 ST 0 2 2 1 1 0 0 0 | TO 0 2 6 2 4 0 0 0 0 0 0 0 0 1 1 2 3 3 2 0 | BS 0 1 0 0 4 0 0 0 0 1 0 6 BS 0 0 0 2 0 0 1 0 | F |
| TOTALS CORE BY HALF Vashington onnecticut GAME 3 – SEPTEM WYSTICS Page Melvin Sanford Dales-Schuman Beard Smith Hiller lackson Sortman TOTALS SUN Palmer-Daniel Sales McWilliams- Franklin Whalen Douglas Iones Slack Sunngo Willingham | P F F G G G F F F C G | 200 1 34 42 9,2004 - MIN 32 35 26 29 36 12 15 8 2 36 12 15 8 2 20 MIN 23 36 12 15 8 2 20 0 36 12 15 8 2 20 0 36 31 35 16 9 14 4 4 4 4 4 4 4 4 4 4 4 4 4 | 2 T 36 38 FGM-A 1-9 4-11 2-4 2-6 9-15 0-2 1-4 0-2 1-4 0-2 1-4 0-2 1-4 0-1 20-56 FGM-A 4-9 7-15 4-11 4-11 3-5 3-7 0-3 2-3 1-2 | otal 70 80 SPM-A 0-0 0-3 1-3 0-0 0-1 1-1 3-6 0-0 0-1 2-8 | Technical Officials: Site: Moh Attendan IVS. WASI FTM-A 0-0 4-55 2-3 3-3 2-2 0-0 0-0 0-0 0-0 0-0 0-0 0-0 0-0 0-0 0-0 0-0 0-0 0-0 14-16 FTM-A 0-0 1-1 2-3 9-10 0-0 0-0 0-0 0-0 0-0 0-0 0-0 0-0 0-0 0-0 0-0 0-0 0-0 0-0 0-0 | s: None Sue Blau egan Sur ce: 5,760 OFF 2 3 3 1 0 0 5 7 7 8 7 8 7 8 7 8 7 8 7 8 7 8 7 8 7 8 | ch, Bob Tram h Arena REBOUNDS DEF 2 7 5 4 3 0 1 0 0 0 0 22 REBOUNDS DEF 4 3 0 0 0 0 22 REBOUNDS DE 4 3 7 1 3 4 0 0 0 0 0 1 3 1 3 4 0 0 0 0 0 1 1 1 3 1 1 3 1 1 3 1 1 1 1 1 | mell, Joh TOT 4 9 8 5 3 1 1 0 0 0 0 3 1 1 2 5 0 3 1 1 2 5 0 3 1 1 2 5 0 3 1 1 0 0 0 0 3 1 1 0 0 0 0 1 1 1 1 1 1 1 1 1 1 1 1 1 | AST 1 2 0 3 2 0 2 1 0 0 1 1 0 0 1 1 0 2 2 6 6 6 1 1 0 2 2 1 0 0 3 2 0 1 0 0 1 0 1 0 0 1 0 0 1 0 0 0 1 0 0 0 1 0 0 0 0 1 0 0 0 0 0 1 0 0 0 0 0 0 0 0 0 0 0 0 0 | PF 234 322 230 10 22 PF 322 242 224 221 1022 | ST 0 0 1 1 4 0 0 0 0 0 0 0 0 0 0 0 0 0 0 0 | TO 0 2 6 2 4 0 0 0 0 0 1 TO 0 1 2 3 3 2 0 0 1 | BS 0 1 0 0 4 0 0 0 0 1 0 6 BS 0 0 0 2 0 0 1 0 0 0 1 0 0 0 | F |
| ToTALS CORE BY HALF Vashington ionnecticut GAME 3 – SEPTEM WYSTICS Page Velvin Sanford Jales-Schuman Beard mith Willer Vackson Bortman ToTALS SUN Palmer-Daniel Sales KUWIlliams- Fanklin Whalen Douglas Iones Black Stungo | P F F G G G F F F C G | 200 1 34 42 9,2004 - MIN 32 35 26 29 36 29 36 12 15 8 2 200 MIN 23 30 36 31 35 16 9 14 | 2 T 36 38 FGM-A 1-9 4-11 2-4 2-6 9-15 0-2 1-4 0-2 1-4 0-2 1-4 0-2 1-1 0-1 20-56 FGM-A 4-9 7-15 4-11 4-11 3-5 3-7 0-3 2-3 | otal 70 80 3PM-A 0-0 0-0 0-0 0-0 0-3 1-3 0-0 0-1 1-1 0-0 2-8 3PM-A 1-1 3-6 0-0 0-1 2-4 0-0 2-3 | Technical Officials: Site: Moh Attendan IVS. WASI FTM-A 0-0 4-5 2-3 3-3 2-2 0-0 0-0 0-0 0-0 0-0 0-0 0-0 14-16 FTM-A 0-0 1-1 2-3 9-10 0-0 0-0 0-0 | s: None Sue Blau egan Sur ce: 5,760 OFF 2 2 3 1 0 0 0 0 0 0 0 0 0 0 0 0 0 0 0 0 0 0 | ch, Bob Tram h Arena REBOUNDS DEF 2 7 5 4 3 0 1 0 0 0 0 0 0 22 REBOUNDS DEF 4 3 7 REBOUNDS DEF 4 3 7 1 1 3 4 0 0 0 0 0 0 0 0 0 0 2 2 REBOUNDS 1 1 0 0 0 0 0 0 0 0 0 0 2 REBOUNDS 1 1 0 0 0 0 0 0 0 0 0 0 0 0 0 0 0 0 0 | TOT 4 9 8 5 3 1 1 0 0 0 3 1 1 0 0 3 1 1 2 5 5 0 3 3 1 1 0 0 0 3 1 1 0 0 0 3 1 1 0 0 0 3 1 1 0 0 0 3 1 1 0 0 0 3 1 1 0 0 0 3 1 1 0 0 0 3 1 1 0 0 0 3 1 1 0 0 0 0 0 3 1 1 0 0 0 0 0 0 0 0 0 0 0 0 0 | AST 1 2 0 3 2 0 0 2 1 0 0 0 11 AST 0 2 2 6 6 1 1 1 1 1 1 1 1 1 1 1 1 1 | PF 2343 22230 100 22 PF 322 2422 2422 2100 | ST 0 0 1 1 4 0 0 0 0 0 0 0 0 0 0 0 0 0 0 0 | TO 0 2 6 2 4 0 0 0 0 0 0 0 14 TO 0 1 2 3 3 2 0 0 0 | BS 0 1 0 0 4 0 0 0 0 1 0 0 6 BS 0 0 0 2 0 0 0 1 0 0 0 | P |



ConnecticutSun.com

ConnecticutSun.com

SCORE BY HALF

Washington Connecticut

1 2

25 31 41 35

Total

56 76



Technicals: None

Officials: June Courteau, Barb Smith, Mark Ayotte Site: Mohegan Sun Arena Attendance: 5,514



| | ROUNDS | |
|--|--------|--|
| | | |

| | | | | FIE | LD GO | ALS | 3- | POINT | FG | FRE | E THR | DWS | R | BOUN | DS | | | | | | | | |
|-------------------------|---|-----|-----|-----|-------|------|----|-------|------|-----|-------|------|-----|------|-----|-----|----|----|-------|-------|------|------|------|
| PLAYER | G | GS | MIN | FG | FGA | PCT | FG | FGA | PCT | FT | FTA | PCT | OFF | DEF | TOT | AST | PF | DQ | STL | TO | BLK | PTS | AVG |
| McWilliams- Franklin | 4 | 4 | 122 | 24 | 47 | .511 | 1 | 5 | .200 | 16 | 17 | .941 | 9 | 21 | 30 | 5 | 10 | 0 | 6 | 6 | 2 | 65 | 16.3 |
| Sales | 4 | 4 | 131 | 17 | 40 | .425 | 0 | 6 | .000 | 13 | 18 | .722 | 1 | 12 | 13 | 9 | 12 | 0 | 5 | 7 | 3 | 47 | 11.8 |
| S. Johnson | 4 | 4 | 131 | 13 | 29 | .448 | 5 | 10 | .500 | 14 | 18 | .778 | 3 | 9 | 12 | 19 | 11 | 0 | 7 | 11 | 1 | 45 | 11.3 |
| Douglas | 4 | 4 | 126 | 10 | 30 | .333 | 3 | 12 | .250 | 6 | 7 | .857 | 2 | 8 | 10 | 12 | 9 | 0 | 3 | 1 | 1 | 29 | 7.3 |
| Palmer | 4 | 0 | 64 | 13 | 22 | .591 | 1 | 4 | .250 | 2 | 3 | .667 | 1 | 11 | 12 | 3 | 9 | 0 | 0 | 7 | 0 | 29 | 7.3 |
| Lobo | 2 | 1 | 38 | 4 | 10 | .400 | 1 | 4 | .250 | 0 | 0 | - | 3 | 5 | 8 | 5 | 4 | 0 | 0 | 2 | 4 | 9 | 4.5 |
| Wyckoff | 4 | 3 | 89 | 7 | 16 | .438 | 1 | 6 | .167 | 3 | 4 | .750 | 3 | 9 | 12 | 5 | 11 | 0 | 2 | 2 | 1 | 18 | 4.5 |
| A. Johnson | 3 | 0 | 43 | 6 | 9 | .667 | 0 | 1 | .000 | 0 | 0 | - | 0 | 4 | 4 | 4 | 2 | 0 | 1 | 0 | 0 | 12 | 4.0 |
| Hicks | 4 | 0 | 27 | 5 | 8 | .625 | 0 | 0 | - | 0 | 0 | - | 3 | 3 | 6 | 1 | 5 | 0 | 0 | 2 | 1 | 10 | 2.5 |
| Black | 4 | 0 | 29 | 4 | 10 | .400 | 0 | 0 | - | 0 | 0 | - | 1 | 1 | 2 | 2 | 2 | 0 | 2 | 0 | 0 | 8 | 2.0 |
| TEAM | 4 | | 800 | 103 | 221 | .466 | 12 | 48 | .250 | 54 | 67 | .806 | 26 | 83 | 109 | 65 | 75 | 0 | 26 | 38 | 13 | 272 | 68.0 |
| OPPONENTS | 4 | 800 | 98 | 238 | .412 | 27 | 57 | .474 | 57 | 76 | .750 | 48 | 78 | 126 | 64 | 71 | 1 | 24 | 49 | 10 | 280 | 70.0 | |
| | | | | | | | | | | | | | | | | | | - | CAREE | R HIG | HS — | | |

| | | | CINCLE | CAM | | | | | | | | CAME | | | | 10-0 | TT T_ | | | 010 | | |
|-------------------------|-----|-----|--------|-------|-------|-----|-----|-------|------|-------|--------|------|------|------|-----|------|---------|---------|---------|------|-----|--|
| | | _ | SINGLE | -GAME | HIGHS | — | | | - | AVERA | GE PER | GAME | - | | | ((=) |)EI, I= | IIED IH | IS SEAS | SUN) | | |
| PLAYER | MIN | REB | AST | ST | TO | BLK | PTS | MIN | REB | AST | STL | TO | BLK | PTS | FG | FGA | FT | FTA | REB | AST | PTS | |
| McWilliams- Franklin | 37 | 13 | 2 | 3 | 3 | 1 | 20 | 30.5 | 7.5 | 1.3 | 1.50 | 1.5 | 0.50 | 16.3 | 80 | 17 | 6C | 6C | 13C | 2T | 20C | |
| Sales | 35 | 5 | 4 | 4 | 2 | 2 | 22 | 32.8 | 3.3 | 2.3 | 1.25 | 1.8 | 0.75 | 11.8 | 7 | 15C | 10C | 10C | 5C | 4T | 22C | |
| S. Johnson | 37 | 3 | 8 | 3 | 5 | 1 | 16 | 32.8 | 3.0 | 4.8 | 1.75 | 2.8 | 0.25 | 11.3 | 5C | 12C | 6C | 10C | 9 | 8C | 16C | |
| Douglas | 34 | 5 | 5 | 2 | 1 | 1 | 13 | 31.5 | 2.5 | 3.0 | 0.75 | 0.3 | 0.25 | 7.3 | 5C | 10C | 20 | 3C | 5C | 5C | 13C | |
| Palmer | 25 | 5 | 1 | 0 | 5 | 0 | 13 | 16.0 | 3.0 | 0.8 | 0.00 | 1.8 | 0.00 | 7.3 | 5C | 11T | 2T | 3T | 9 | 2 | 13C | |
| Lobo | 31 | 6 | 4 | 0 | 2 | 3 | 9 | 19.0 | 4.0 | 2.5 | 0.00 | 1.0 | 2.00 | 4.5 | 6 | 13 | 4 | 8 | 9 | 4T | 16 | |
| Wyckoff | 33 | 6 | 2 | 1 | 2 | 1 | 9 | 22.3 | 3.0 | 1.3 | 0.50 | 0.5 | 0.25 | 4.5 | 30 | 6C | 20 | 20 | 6C | 2C | 9C | |
| A. Johnson | 22 | 2 | 2 | 1 | 0 | 0 | 10 | 14.3 | 1.3 | 1.3 | 0.33 | 0.0 | 0.00 | 4.0 | 8 | 21 | 3 | 4 | 3 | 4 | 17 | |
| Hicks | 12 | 4 | 1 | 0 | 1 | 1 | 4 | 6.8 | 1.5 | 0.3 | 0.00 | 0.5 | 0.25 | 2.5 | 20 | 4C | 0C | 00 | 4C | 10 | 4C | |
| Black | 13 | 1 | 1 | 1 | 0 | 0 | 6 | 7.3 | 0.5 | 0.5 | 0.50 | 0.0 | 0.00 | 2.0 | 3T | 8 | OT | OT | 8 | 5 | 6T | |
| TEAM | 200 | 30 | 17 | 9 | 12 | 4 | 73 | 200.0 | 27.3 | 16.3 | 6.50 | 9.5 | 3.25 | 68.0 | 30C | 61T | 18C | 24C | 30C | 17C | 73C | |
| OPPONENTS | 200 | 39 | 18 | 7 | 14 | 4 | 79 | 200.0 | 31.5 | 16.0 | 6.00 | 12.3 | 2.50 | 70.0 | 30 | 65C | 18C | 27C | 39T | 24 | 79C | |

| 2003 EASTERI | N CONF | EREN | CE FIN | ALS – | - CON | NECTIO | CUT SI | UN VS | . DETR | OIT | | | | | | | | | | | | | |
|-------------------------|--------|------|--------|-------|-------|--------|--------|-------|--------|-----|-------|-------|-----|-------|-----|-----|----|----|-----|----|-----|-----|------|
| | | | | FIE | LD GO | ALS | 3- | POINT | FG | FRE | E THR | OWS | R | EBOUN | DS | | | | | | | | |
| PLAYER | G | GS | MIN | FG | FGA | PCT | FG | FGA | PCT | FT | FTA | PCT | OFF | DEF | TOT | AST | PF | DQ | STL | T0 | BLK | PTS | AVG |
| McWilliams- Franklin | 2 | 2 | 60 | 12 | 28 | .429 | 0 | 4 | .000 | 5 | 6 | .833 | 3 | 14 | 17 | 3 | 6 | 0 | 4 | 4 | 2 | 29 | 14.5 |
| Sales | 2 | 2 | 68 | 9 | 23 | .391 | 0 | 5 | .000 | 11 | 12 | .917 | 0 | 6 | 6 | 1 | 6 | 0 | 0 | 3 | 0 | 29 | 14.5 |
| S. Johnson | 2 | 2 | 72 | 7 | 16 | .438 | 4 | 7 | .571 | 4 | 4 | 1.000 | 2 | 4 | 6 | 10 | 7 | 0 | 4 | 2 | 0 | 22 | 11.0 |
| Palmer | 2 | 0 | 31 | 8 | 14 | .571 | 1 | 3 | .333 | 2 | 3 | .667 | 0 | 4 | 4 | 1 | 5 | 0 | 0 | 6 | 0 | 19 | 9.5 |
| Douglas | 2 | 2 | 64 | 3 | 12 | .250 | 1 | 8 | .125 | 2 | 2 | 1.000 | 2 | 5 | 7 | 5 | 5 | 0 | 3 | 1 | 0 | 9 | 4.5 |
| Lobo | 2 | 1 | 38 | 4 | 10 | .400 | 1 | 4 | .250 | 0 | 0 | _ | 3 | 5 | 8 | 5 | 4 | 0 | 0 | 2 | 4 | 9 | 4.5 |
| Wyckoff | 2 | 1 | 34 | 4 | 6 | .667 | 0 | 1 | .000 | 1 | 2 | .500 | 0 | 3 | 3 | 4 | 5 | 0 | 1 | 0 | 0 | 9 | 4.5 |
| Hicks | 2 | 0 | 17 | 3 | 3 | 1.000 | 0 | 0 | - | 0 | 0 | - | 2 | 2 | 4 | 1 | 1 | 0 | 0 | 2 | 1 | 6 | 3.0 |
| A. Johnson | 1 | 0 | 8 | 1 | 3 | .333 | 0 | 0 | _ | 0 | 0 | _ | 0 | 0 | 0 | 0 | 0 | 0 | 0 | 0 | 0 | 2 | 2.0 |
| Black | 2 | 0 | 8 | 1 | 3 | .333 | 0 | 0 | _ | 0 | 0 | _ | 0 | 0 | 0 | 1 | 0 | 0 | 1 | 0 | 0 | 2 | 1.0 |
| SUN | 2 | | 400 | 52 | 118 | .441 | 7 | 32 | .219 | 25 | 29 | .862 | 12 | 43 | 55 | 31 | 39 | 0 | 13 | 20 | 7 | 136 | 68.0 |
| SHOCK | 2 | | 400 | 54 | 126 | .429 | 14 | 26 | .538 | 30 | 42 | .714 | 27 | 47 | 74 | 36 | 31 | 0 | 12 | 27 | 3 | 152 | 76.0 |

| | | | | | | | | | | | | | | | | | - CAF | REER HI | GHS — | | | |
|-------------------------|-----|-----|--------|-------|-------|-----|-----|-------|------|-------|--------|------|------|------|-----|------|--------|---------|---------|------|-----|--|
| | | - | SINGLE | -GAMI | HIGHS | i — | | | - | AVER/ | GE PER | GAME | - | | | (C=S | ET, T= | TIED TH | IS SEAS | 50N) | | |
| PLAYER | MIN | REB | AST | ST | TO | BLK | PTS | MIN | REB | AST | STL | TO | BLK | PTS | FG | FGA | FT | FTA | REB | AST | PTS | |
| McWilliams- Franklin | 37 | 13 | 2 | 3 | 3 | 1 | 17 | 30.0 | 8.5 | 1.5 | 2.00 | 2.0 | 1.00 | 14.5 | 80 | 17 | 6 | 6 | 130 | 2T | 20 | |
| Sales | 35 | 5 | 1 | 0 | 2 | 0 | 22 | 34.0 | 3.0 | 0.5 | 0.00 | 1.5 | 0.00 | 14.5 | 7 | 15C | 10C | 10C | 5T | 4 | 22C | |
| S. Johnson | 37 | 3 | 5 | 3 | 1 | 0 | 16 | 36.0 | 3.0 | 5.0 | 2.00 | 1.0 | 0.00 | 11.0 | 5C | 12C | 6 | 10 | 9 | 8 | 16C | |
| Palmer | 25 | 4 | 1 | 0 | 5 | 0 | 13 | 15.5 | 2.0 | 0.5 | 0.00 | 3.0 | 0.00 | 9.5 | 5C | 11T | 2T | 3T | 9 | 2 | 13C | |
| Douglas | 33 | 5 | 4 | 2 | 1 | 0 | 9 | 32.0 | 3.5 | 2.5 | 1.50 | 0.5 | 0.00 | 4.5 | 5 | 10 | 2T | 3 | 5C | 5 | 13 | |
| Lobo | 31 | 6 | 4 | 0 | 2 | 3 | 9 | 19.0 | 4.0 | 2.5 | 0.00 | 1.0 | 2.00 | 4.5 | 6 | 13 | 4 | 8 | 9 | 4T | 16 | |
| Wyckoff | 21 | 2 | 2 | 1 | 0 | 0 | 5 | 17.0 | 1.5 | 2.0 | 0.50 | 0.0 | 0.00 | 4.5 | 3 | 6 | 2 | 2T | 6 | 20 | 9 | |
| Hicks | 12 | 4 | 1 | 0 | 1 | 1 | 4 | 8.5 | 2.0 | 0.5 | 0.00 | 1.0 | 0.50 | 3.0 | 20 | 4 | 0T | OT | 4C | 10 | 4C | |
| A. Johnson | 8 | 0 | 0 | 0 | 0 | 0 | 2 | 8.0 | 0.0 | 0.0 | 0.00 | 0.0 | 0.00 | 2.0 | 8 | 21 | 3 | 4 | 3 | 4 | 17 | |
| Black | 5 | 0 | 1 | 1 | 0 | 0 | 2 | 4.0 | 0.0 | 0.5 | 0.50 | 0.0 | 0.00 | 1.0 | 3 | 8 | 0T | OT | 8 | 5 | 6 | |
| SUN | 200 | 29 | 16 | 7 | 12 | 4 | 73 | 200.0 | 27.5 | 15.5 | 6.50 | 10.0 | 3.50 | 68.0 | 30C | 61T | 18C | 24 | 30 | 17 | 73C | |
| OPPONENTS | 200 | 39 | 18 | 7 | 14 | 2 | 79 | 200.0 | 37.0 | 18.0 | 6.00 | 13.5 | 1.50 | 76.0 | 30 | 65C | 18C | 27C | 39T | 24 | 79C | |

| | | | | | | | REBOUNDS | | | | | | | |
|--|---|---|---|---|---|--|---|--|--|--|--|---|--|--|
| SHOCK | P | MIN | FGM-A | 3PM-A | FTM-A | OFF | DEF | TOT | AST | PF | ST | TO | BS | PT |
| Cash | F | 27 | 5-12 | 0-1 | 5-6 | 1 | 4 | 5 | 2 | 4 | 1 | 3 | 0 | 15 |
| Ford | F | 25 | 2-7 | 0-0 | 0-0 | 1 | 5 | 6 | 0 | 5 | 1 | 2 | 1 | 4 |
| Riley | C | 34 | 7-13 | 0-0 | 3-4 | 1 | 7 | 8 | 2 | 1 | 1 | 1 | 0 | 17 |
| Powell | Ğ | 33 | 2-8 | 0-0 | 0-0 | i | 3 | 4 | 7 | 0 | i | 2 | ŏ | 4 |
| Nolan | G | 26 | 5-11 | 3-6 | 0-0 | i | 5 | 6 | 3 | 3 | 0 | Ó | 0 | 13 |
| | U | | | | | | | | | | | | - | |
| Walker | | 13 | 1-3 | 0-0 | 1-1 | 1 | 2 | 3 | 0 | 0 | 2 | 1 | 0 | 3 |
| Farris | | 21 | 1-3 | 0-0 | 3-4 | 0 | 3 | 3 | 0 | 2 | 0 | 3 | 0 | 5 |
| Hollan-Corn | | 19 | 4-4 | 4-4 | 0-0 | 0 | 0 | 0 | 3 | 0 | 1 | 0 | 0 | 12 |
| Lamber | | 2 | 0-0 | 0-0 | 0-0 | 0 | 0 | 0 | 1 | 1 | 0 | 2 | 0 | 0 |
| Ndiaye-Diatta | | DNP | | | | | | | | | | | | |
| Thomas | | DNP | | | | | | | | | | | | |
| TOTALS | | 200 | 27-61 | 7-11 | 12-15 | 6 | 29 | 35 | 18 | 16 | 7 | 14 | 1 | - 73 |
| | | | | | | | REBOUNDS | | | | | | | |
| SUN | Р | MIN | FGM-A | 3PM-A | FTM-A | OFF | DEF | TOT | AST | PF | ST | TO | BS | PT |
| | | | | | | | | | | | | | | |
| Wyckoff | F | 21 | 2-3 | 0-0 | 0-0 | 0 | 2 | 2 | 2 | 3 | 1 | 0 | 0 | 4 |
| Sales | F | 33 | 6-15 | 0-3 | 10-10 | 0 | 5 | 5 | 0 | 2 | 0 | 2 | 0 | 22 |
| McWilliams- | C | 23 | 4-12 | 0-2 | 4-5 | 0 | 4 | 4 | 1 | 4 | 3 | 3 | 1 | 12 |
| Franklin | | | | | | | | | | | | | | |
| S. Johnson | G | 35 | 2-4 | 0-0 | 2-2 | 1 | 2 | 3 | 5 | 2 | 1 | 1 | 0 | 6 |
| Douglas | G | 31 | 0-5 | 0-4 | 0-0 | 1 | 4 | 5 | 4 | 1 | 1 | 0 | 0 | 0 |
| A. Johnson | | 8 | 1-3 | 0-0 | 0-0 | 0 | 0 | 0 | 0 | 0 | 0 | 0 | 0 | 2 |
| Hicks | | 12 | 2-2 | 0-0 | 0-0 | 2 | 2 | 4 | 1 | 1 | 0 | 1 | 1 | 4 |
| Palmer | | 25 | 5-11 | 1-3 | 2-3 | 0 | 4 | 4 | 0 | 2 | 0 | 5 | 0 | 13 |
| Black | | 5 | 0-1 | 0-0 | 0-0 | Ō | Ó | 0 | 1 | Ō | i | Ō | Ō | 0 |
| Lobo | | 7 | 0-1 | 0-0 | 0-0 | 0 | 2 | 2 | 1 | 0 | 0 | 0 | 1 | 0 |
| Coleman | | DNP | • • | | | | - | - | 1 | | | | 1.1 | |
| TOTALS | | 200 | 22-57 | 1-12 | 18-20 | 4 | 25 | 29 | 15 | 15 | 7 | 12 | 3 | 63 |
| SCORE BY HALF | | 1 | | tal | Technical | | nd lune Cou | urtaass M | ishaal Drise | | | | | |
| Detroit Connecticut | | 44 31 | 29 32 | 73 63 | Officials: Site: Moh Attendan | Matt Bola egan Sun ce: 7,101 | ind, June Cou Arena | ırteau, M | ichael Price | 2 | | | | |
| Detroit | MBER | 44 31 | 29 32 | 73 63 | Officials: Site: Moh Attendan | Matt Bola egan Sun ce: 7,101 | Arena | ırteau, M | ichael Price | ē | | | | |
| Detroit Connecticut GAME 2 – SEPTE | | 44 31 7, 2003 — | 29 32 CONNECTI | 73 63 Cut sun V | Officials: Site: Moh Attendan /S. DETRO | Matt Bola egan Sun ce: 7,101 IT | Arena REBOUNDS | - | | | | | | |
| Detroit Connecticut GAME 2 – SEPTE I S UN | Р | 44 31 7, 2003 — MIN | 29 32 CONNECTI FGM-A | 73 63 Cut sun V 3pm-a | Officials: Site: Moh Attendan /S. DETRO FTM-A | Matt Bola egan Sun ce: 7,101 IT OFF | Arena REBOUNDS DEF | TOT | AST | PF | ST | TO | BS | PT |
| Detroit Connecticut GAME 2 – SEPTE S UN Sales | | 44 31 7, 2003 — | 29 32 CONNECTI | 73 63 Cut sun V | Officials: Site: Moh Attendan /S. DETRO | Matt Bola egan Sun ce: 7,101 IT | Arena REBOUNDS | - | | | ST 0 | TO 1 | BS 0 | |
| Detroit Connecticut GAME 2 – SEPTE SUN Sales McWilliams- | P F | 44 31 7, 2003 — MIN 35 | 29 32 CONNECTI FGM-A 3-8 | 73 63 CUT SUN N 3PM-A 0-2 | Officials: Site: Moh Attendan /S. DETRO FTM-A 1-2 | Matt Bola egan Sun ce: 7,101 IT OFF 0 | Arena REBOUNDS DEF 1 | TOT 1 | AST 1 | PF 4 | 0 | 1 | 0 | 7 |
| Detroit Connecticut GAME 2 – SEPTE I SUN Sales McWilliarns- Franklin | P F | 44 31 7, 2003 — MIN 35 37 | 29 32 CONNECTI FGM-A 3-8 8-16 | 73 63 CUT SUN V 3PM-A 0-2 0-2 | Officials: Site: Moh Attendan /S. DETRO FTM-A 1-2 1-1 | Matt Bola egan Sun ce: 7,101 IT OFF 0 3 | Arena REBOUNDS DEF 1 10 | TOT 1 13 | AST 1 2 | PF 4 2 | 0 1 | 1 1 | 0 1 | 7 12 |
| Detroit Connecticut GAME 2 – SEPTEI SUN Sales McWilliams- Franklin Lobo | P F F | 44 31 7, 2003 — MIN 35 37 31 | 29 32 CONNECTI FGM-A 3-8 8-16 4-9 | 73 63 CUT SUN V 3PM-A 0-2 0-2 1-4 | Officials: Site: Moh Attendan /S. DETRO FTM-A 1-2 1-1 0-0 | Matt Bola egan Sun ce: 7,101 IT OFF 0 3 3 3 | Arena REBOUNDS DEF 1 10 3 | TOT 1 13 6 | AST 1 2 4 | PF 4 2 4 | 0 1 0 | 1 1 2 | 0 1 3 | 7 17 9 |
| Detroit Connecticut GAME 2 – SEPTEI SUN Sales McWilliams- Franklin Lobo Douglas | P F F C G | 44 31 7, 2003 — MIN 35 37 31 33 | 29 32 CONNECTI FGM-A 3-8 8-16 4-9 3-7 | 73 63 CUT SUN N 3PM-A 0-2 0-2 0-2 1-4 1-4 | Officials: Site: Moh Attendan /S. DETRO FTM-A 1-2 1-1 0-0 2-2 | Matt Bola egan Sun ce: 7,101 IT OFF 0 3 3 1 | Arena REBOUNDS DEF 1 10 3 1 | TOT 1 13 6 2 | AST 1 2 4 1 | PF 4 2 4 4 | 0 1 0 2 | 1 1 2 1 | 0 1 3 0 | 7 17 9 9 |
| Detroit Connecticut GAME 2 – SEPTEI SUN Sales McWilliams- Franklin Lobo | P F F | 44 31 7, 2003 — MIN 35 37 31 33 37 | 29 32 CONNECTI FGM-A 3-8 8-16 4-9 | 73 63 CUT SUN V 3PM-A 0-2 0-2 1-4 | Officials: Site: Moh Attendan /S. DETRO FTM-A 1-2 1-1 0-0 | Matt Bola egan Sun ce: 7,101 IT OFF 0 3 3 1 1 1 | Arena REBOUNDS DEF 1 10 3 1 2 | TOT 1 13 6 | AST 1 2 4 1 5 | PF 4 2 4 4 5 | 0 1 0 2 3 | 1 1 2 1 1 | 0 1 3 0 0 | 7 17 9 9 16 |
| Detroit Connecticut GAME 2 – SEPTEI SUN Sales McWilliams- Franklin Lobo Douglas | P F F C G | 44 31 7, 2003 — MIN 35 37 31 33 | 29 32 CONNECTI FGM-A 3-8 8-16 4-9 3-7 | 73 63 CUT SUN N 3PM-A 0-2 0-2 0-2 1-4 1-4 | Officials: Site: Moh Attendan /S. DETRO FTM-A 1-2 1-1 0-0 2-2 | Matt Bola egan Sun ce: 7,101 IT OFF 0 3 3 1 | Arena REBOUNDS DEF 1 10 3 1 | TOT 1 13 6 2 | AST 1 2 4 1 | PF 4 2 4 4 | 0 1 0 2 | 1 1 2 1 | 0 1 3 0 | 7 17 9 9 16 |
| Detroit Connecticut GAME 2 – SEPTE SUN Sales McWilliams- Franklin Lobo Douglas S. Johnson | P F F C G | 44 31 7, 2003 — MIN 35 37 31 33 37 | 29 32 CONNECTI FGM-A 3-8 8-16 4-9 3-7 5-12 | 73 63 CUT SUN V 3PM-A 0-2 0-2 0-2 1-4 1-4 1-4 4-7 | Officials: site: Moh Attendan /S. DETRO FTM-A 1-2 1-1 0-0 2-2 2-2 2-2 | Matt Bola egan Sun ce: 7,101 IT OFF 0 3 3 1 1 1 | Arena REBOUNDS DEF 1 10 3 1 2 | TOT 1 13 6 2 3 | AST 1 2 4 1 5 | PF 4 2 4 4 5 | 0 1 0 2 3 | 1 1 2 1 1 | 0 1 3 0 0 | 7 17 9 9 16 5 |
| Detroit Connecticut GAME 2 – SEPTE SUN Sales McWilliams- Franklin Lobo Douglas S. Johnson Wyckoff | P F F C G | 44 31 7, 2003 — MIN 35 37 31 33 37 13 | 29 32 CONNECTI FGM-A 3-8 8-16 4-9 3-7 5-12 2-3 | 73 63 CUT SUN V 3PM-A 0-2 0-2 0-2 1-4 1-4 1-4 4-7 0-1 | Officials: Site: Moh Attendan /S. DETRO FTM-A 1-2 1-1 0-0 2-2 2-2 2-2 1-2 | Matt Bola egan Sun ce: 7,101 IT OFF 0 3 3 1 1 1 0 | Arena REBOUNDS DEF 1 10 3 1 2 1 | TOT 1 13 6 2 3 1 | AST 1 2 4 1 5 2 | PF 4 2 4 4 5 2 | 0 1 0 2 3 0 | 1 1 2 1 1 0 | 0 1 3 0 0 0 | 7 17 9 9 16 5 6 |
| Detroit Connecticut GAME 2 – SEPTEI SUN Sales McWilliams- Franklin Lobo Douglas S. Johnson Wyckoff Palmer | P F F C G | 44 31 7, 2003 — MIN 35 37 31 33 37 13 6 | 29 32 CONNECTI FGM-A 3-8 8-16 4-9 3-7 5-12 2-3 3-3 | 73 63 CUT SUN V 3PM-A 0-2 0-2 0-2 1-4 1-4 4-7 0-1 0-0 | Officials: Site: Moh Attendan /S. DETRO FTM-A 1-2 1-1 0-0 2-2 2-2 1-2 0-0 | Matt Bola egan Sun ce: 7,101 IT OFF 0 3 3 1 1 1 0 0 0 | Arena REBOUNDS DEF 1 10 3 1 2 2 1 0 | TOT 1 13 6 2 3 1 0 | AST 1 2 4 1 5 2 1 | PF 4 2 4 4 5 2 3 | 0 1 2 3 0 0 | 1 2 1 1 0 1 | 0 1 3 0 0 0 0 0 | 7 17 9 16 5 6 2 |
| Detroit Connecticut GAME 2 – SEPTE SUN Sales McWilliams- Franklin Lobo Douglas S. Johnson Wyckoff Palmer Black Hicks | P F F C G | 44 31 7, 2003 — MIN 35 37 31 33 37 13 6 3 | 29 32 CONNECTI FGM-A 3-8 8-16 4-9 3-7 5-12 2-3 3-3 1-2 | 73 63 CUT SUN V 3PM-A 0-2 0-2 1-4 1-4 1-4 4-7 0-1 0-0 0-0 0-0 | Officials: Site: Moh Attendan /S. DETRO FTM-A 1-2 1-1 0-0 2-2 1-2 0-0 0-0 0-0 | Matt Bola egan Sun ce: 7,101 IT OFF 0 3 3 1 1 1 0 0 0 0 | Arena REBOUNDS DEF 1 10 3 1 2 1 0 0 0 | TOT 1 13 6 2 3 1 0 0 | AST 1 2 4 1 5 2 1 0 | PF 4 2 4 4 5 2 3 0 | 0 1 2 3 0 0 0 | 1 2 1 1 0 1 0 | 0 1 3 0 0 0 0 0 0 | PT 7 9 9 9 16 5 6 2 2 2 |
| Detroit Connecticut GAME 2 – SEPTE SUN Sales McWilliams- Franklin Lobo Douglas S. Johnson Wyckoff Palmer Black Hicks A. Johnson | P F F C G | 44 31 7, 2003 — MIN 35 37 31 33 37 13 6 3 5 DNP | 29 32 CONNECTI FGM-A 3-8 8-16 4-9 3-7 5-12 2-3 3-3 1-2 | 73 63 CUT SUN V 3PM-A 0-2 0-2 1-4 1-4 1-4 4-7 0-1 0-0 0-0 0-0 | Officials: Site: Moh Attendan /S. DETRO FTM-A 1-2 1-1 0-0 2-2 1-2 0-0 0-0 0-0 | Matt Bola egan Sun ce: 7,101 IT OFF 0 3 3 1 1 1 0 0 0 0 | Arena REBOUNDS DEF 1 10 3 1 2 1 0 0 0 | TOT 1 13 6 2 3 1 0 0 | AST 1 2 4 1 5 2 1 0 | PF 4 2 4 4 5 2 3 0 | 0 1 2 3 0 0 0 | 1 2 1 1 0 1 0 | 0 1 3 0 0 0 0 0 0 | 7 17 9 16 5 6 2 |
| Detroit Connecticut GAME 2 – SEPTE SUN Sales McWilliams- Franklin Lobo Douglas S. Johnson Wyckoff Palmer Black Hicks | P F F C G | 44 31 7, 2003 — MIN 35 37 31 33 37 13 6 3 5 | 29 32 CONNECTI FGM-A 3-8 8-16 4-9 3-7 5-12 2-3 3-3 1-2 | 73 63 CUT SUN V 3PM-A 0-2 0-2 1-4 1-4 1-4 4-7 0-1 0-0 0-0 0-0 | Officials: Site: Moh Attendan /S. DETRO FTM-A 1-2 1-1 0-0 2-2 1-2 0-0 0-0 0-0 | Matt Bola egan Sun ce: 7,101 IT OFF 0 3 3 1 1 1 0 0 0 0 | Arena REBOUNDS DEF 1 10 3 1 2 1 0 0 0 | TOT 1 13 6 2 3 1 0 0 | AST 1 2 4 1 5 2 1 0 | PF 4 2 4 4 5 2 3 0 | 0 1 2 3 0 0 0 | 1 2 1 1 0 1 0 | 0 1 3 0 0 0 0 0 0 | 7 17 9 16 5 6 2 |
| Detroit Connecticut GAME 2 – SEPTE SUN Sales McWilliams- Franklin Lobo Douglas S. Johnson Wyckoff Palmer Black Hicks A. Johnson Coleman | P F F C G | 44 31 7, 2003 — MIN 35 37 31 33 37 13 6 3 5 DNP DNP | 29 32 CONNECTI FGM-A 3-8 8-16 4-9 3-7 5-12 2-3 3-3 1-2 1-1 | 73 63 3PM-A 0-2 0-2 1-4 1-4 4-7 0-1 0-0 0-0 0-0 0-0 | Officials: Site: Moh Attendan /S. DETRO FTM-A 1-2 1-1 0-0 2-2 2-2 1-2 0-0 0-0 0-0 0-0 | Matt Bola egan Sun ce: 7,101 IT OFF 0 3 3 1 1 0 0 0 0 0 0 0 | Arena REBOUNDS DEF 1 10 3 1 2 1 0 0 0 0 18 | TOT 1 13 6 2 3 1 0 0 0 | AST 1 2 4 1 5 2 1 0 0 | PF 4 2 4 4 5 2 3 0 0 | 0 1 2 3 0 0 0 0 | 1 2 1 1 0 1 0 1 | 0 1 3 0 0 0 0 0 0 0 | 7 17 9 9 16 5 6 2 2 2 |
| Detroit Connecticut GAME 2 – SEPTEI SUN Sales McWilliams- Franklin Lobo Douglas S. Johnson Wyckoff Palmer Black Hicks A. Johnson Coleman TOTALS | P F C G G | 44 31 7, 2003 — MIN 35 37 31 33 37 13 6 3 5 DNP DNP 200 | 29 32 CONNECTI FGM-A 3-8 8-16 4-9 3-7 5-12 2-3 3-3 1-2 1-1 1-1 30-61 | 73 63 3PM-A 0-2 0-2 1-4 1-4 1-4 4-7 0-1 0-0 0-0 0-0 0-0 6-20 | Officials: Site: Moh Attendan /S. DETRO FTM-A 1-2 1-1 0-0 2-2 2-2 1-2 0-0 0-0 0-0 0-0 7-9 | Matt Bola egan Sun ce: 7,101 IT OFF 0 3 3 1 1 1 0 0 0 0 0 0 0 0 8 | Arena REBOUNDS DEF 1 1 10 3 1 2 1 0 0 0 0 0 18 REBOUNDS | TOT 1 13 6 2 3 1 0 0 0 0 2 6 | AST 1 2 4 1 5 2 1 0 0 0 16 | PF 4 2 4 4 5 2 3 0 0 24 | 0 1 2 3 0 0 0 0 0 0 | 1 2 1 1 0 1 0 1 8 | 0 1 3 0 0 0 0 0 0 0 4 | 7 9 9 16 5 6 6 2 2 2 2 7 |
| Detroit Connecticut SUN SUN Sales McWilliams- Franklin Lobo Douglas S. Johnson Wyckoff Palmer Black Hicks A. Johnson Coleman TOTALS SHOCK | P F C G G | 44 31 7, 2003 — MIN 35 37 31 33 37 13 6 3 37 13 6 3 5 DNP DNP 200 MIN | 29 32 CONNECTI FGM-A 3-8 8-16 4-9 3-7 5-12 2-3 3-3 1-2 1-1 1-1 30-61 FGM-A | 73 63 3PM-A 0-2 0-2 1-4 1-4 4-7 0-1 0-0 0-0 0-0 0-0 6-20 3PM-A | Officials: Site: Moh Attendan /S. DETRO FTM-A 1-2 1-1 0-0 2-2 2-2 1-2 0-0 0-0 0-0 0-0 0-0 0-0 7-9 FTM-A | Matt Bola egan Sun ce: 7,101 IT OFF 0 3 3 1 1 1 0 0 0 0 0 0 0 0 0 0 0 0 0 0 | Arena REBOUNDS DEF 1 1 10 3 1 2 1 0 0 0 0 0 0 8 REBOUNDS DEF REBOUNDS | TOT 1 13 6 2 3 1 0 0 0 0 0 26 TOT | AST 1 2 4 1 5 2 1 0 0 0 16 AST | PF 4 2 4 4 5 2 3 0 0 0 24 | 0 1 0 2 3 0 0 0 0 0 0 0 0 5 T | 1 1 2 1 1 0 1 0 1 8 8 | 0 1 3 0 0 0 0 0 0 0 0 0 4 85 | 7 9 9 16 5 5 6 6 2 2 2 2 7 5 7 5 7 5 7 5 7 5 7 5 7 5 7 7 7 7 |
| Detroit Connecticut GAME 2 – SEPTEL SUN Sales McWilliams- Franklin Lobo Douglas S. Johnson Wyckoff Palmer Black Hicks A. Johnson Coleman TOTALS SHOCK Cash | P F C G G F | 44 31 7, 2003 — MIN 35 37 31 33 37 13 6 3 37 13 6 3 5 DNP 200 MIN 37 | 29 32 CONNECTI FGM-A 3-8 8-16 4-9 3-7 5-12 2-3 3-3 1-2 1-1 1-1 30-61 FGM-A 6-13 | 73 63 3PM-A 0-2 0-2 1-4 1-4 4-7 0-1 0-0 0-0 0-0 0-0 6-20 3PM-A 1-1 | Officials: Site: Moh Attendan /S. DETRO FTM-A 1-2 1-1 0-0 2-2 2-2 1-2 0-0 0-0 0-0 0-0 0-0 0-0 0-0 0-0 0-0 0 | Matt Bola egan Sun re: 7,101 IT OFF 0 3 3 3 1 1 0 0 0 0 0 0 0 0 0 0 8 8 | Arena REBOUNDS DEF 1 10 3 1 2 1 0 0 0 0 0 18 REBOUNDS DEF 2 | TOT 1 13 6 2 3 1 0 0 0 0 0 26 TOT 10 | AST 1 2 4 1 5 2 1 0 0 0 16 AST 6 | PF 4 2 4 4 5 2 3 0 0 0 24 | 0 1 0 2 3 0 0 0 0 0 0 0 0 0 0 0 5 T 1 | 1 1 2 1 1 0 1 0 1 8 8 | 0 1 3 0 0 0 0 0 0 0 0 0 0 4 8 5 0 | 7 9 9 16 5 5 6 6 2 2 2 2 2 7 2 7 2 7 2 7 2 7 2 7 2 |
| Detroit Connecticut GAME 2 – SEPTEI SUN Sales McWilliams- Franklin Lobo Douglas S. Johnson Wyckoff Palmer Black Hicks A. Johnson Coleman TOTALS SHOCK Cash Ford | P F G G G F F | 44 31 7, 2003 — MIN 35 37 31 33 37 13 6 3 37 13 6 3 5 DNP DNP 200 MIN 37 28 | 29 32 CONNECTI FGM-A 3-8 8-16 4-9 3-7 5-12 2-3 3-3 1-2 1-1 1-1 30-61 FGM-A | 73 63 3PM-A 0-2 0-2 1-4 1-4 4-7 0-1 0-0 0-0 0-0 0-0 6-20 3PM-A 1-1 0-0 | Officials: Site: Moh Attendan /S. DETRO FTM-A 1-2 1-1 0-0 2-2 2-2 1-2 0-0 0-0 0-0 0-0 0-0 0-0 7-9 FTM-A | Matt Bola egan Sun ree: 7,101 IT OFF 0 3 3 1 1 0 0 0 0 0 0 0 0 0 0 0 0 0 0 0 | Arena REBOUNDS DEF 1 1 10 3 1 2 1 0 0 0 0 0 18 REBOUNDS DEF 2 9 | TOT 1 13 6 2 3 1 0 0 0 0 0 26 TOT 10 14 | AST 1 2 4 1 5 2 1 0 0 0 16 | PF 4 2 4 4 5 2 3 0 0 0 24 | 0 1 0 2 3 0 0 0 0 0 0 0 0 0 0 0 0 0 0 0 0 0 | 1 1 2 1 1 0 1 0 1 1 8 7 0 4 1 | 0 1 3 0 0 0 0 0 0 0 0 0 4 8 5 0 0 | 7 17 9 9 9 9 9 9 9 9 9 16 5 5 6 2 2 2 2 2 2 7 3 7 5 7 5 7 5 7 5 7 5 7 5 7 7 7 7 9 9 9 9 |
| Detroit Connecticut GAME 2 – SEPTEL SUN Sales McWilliams- Franklin Lobo Douglas S. Johnson Wyckoff Palmer Black Hicks A. Johnson Coleman TOTALS SHOCK Cash | P F C G G F | 44 31 7, 2003 — MIN 35 37 31 33 37 13 6 3 37 13 6 3 5 DNP 200 MIN 37 | 29 32 CONNECTI FGM-A 3-8 8-16 4-9 3-7 5-12 2-3 3-3 1-2 1-1 1-1 30-61 FGM-A 6-13 | 73 63 3PM-A 0-2 0-2 1-4 1-4 4-7 0-1 0-0 0-0 0-0 0-0 6-20 3PM-A 1-1 | Officials: Site: Moh Attendan /S. DETRO FTM-A 1-2 1-1 0-0 2-2 2-2 1-2 0-0 0-0 0-0 0-0 0-0 0-0 0-0 0-0 0-0 0 | Matt Bola egan Sun re: 7,101 IT OFF 0 3 3 3 1 1 0 0 0 0 0 0 0 0 0 0 8 8 | Arena REBOUNDS DEF 1 10 3 1 2 1 0 0 0 0 0 18 REBOUNDS DEF 2 | TOT 1 13 6 2 3 1 0 0 0 0 0 26 TOT 10 | AST 1 2 4 1 5 2 1 0 0 0 16 AST 6 | PF 4 2 4 4 5 2 3 0 0 0 24 | 0 1 0 2 3 0 0 0 0 0 0 0 0 0 0 0 5 T 1 | 1 1 2 1 1 0 1 0 1 8 8 | 0 1 3 0 0 0 0 0 0 0 0 0 0 4 8 5 0 | 7 17 9 9 16 5 5 6 6 2 2 2 2 7 3 7 7 7 7 7 7 7 7 7 7 7 7 7 7 |
| Detroit Connecticut GAME 2 – SEPTEI SUN Sales McWilliams- Franklin Lobo Douglas S. Johnson Wyckoff Palmer Black Hicks A. Johnson Coleman TOTALS SHOCK Cash Ford | P F G G G F F | 44 31 7, 2003 — MIN 35 37 31 33 37 13 6 3 37 13 6 3 5 DNP DNP 200 MIN 37 28 | 29 32 CONNECTI FGM-A 3-8 8-16 4-9 3-7 5-12 2-3 3-3 1-2 1-1 30-61 FGM-A 6-13 6-13 | 73 63 3PM-A 0-2 0-2 1-4 1-4 4-7 0-1 0-0 0-0 0-0 0-0 6-20 3PM-A 1-1 0-0 | Officials: Site: Moh Attendan /S. DETRO FTM-A 1-2 1-1 0-0 2-2 2-2 1-2 0-0 0-0 0-0 0-0 0-0 0-0 0-0 0-0 0-0 0 | Matt Bola egan Sun ree: 7,101 IT OFF 0 3 3 1 1 0 0 0 0 0 0 0 0 0 0 0 0 0 0 0 | Arena REBOUNDS DEF 1 1 10 3 1 2 1 0 0 0 0 0 18 REBOUNDS DEF 2 9 | TOT 1 13 6 2 3 1 0 0 0 0 0 26 TOT 10 14 | AST 1 2 4 1 5 2 1 0 0 16 AST 6 1 | PF 4 2 4 4 5 2 3 0 0 0 24 | 0 1 0 2 3 0 0 0 0 0 0 0 0 0 0 0 0 0 0 0 0 0 | 1 1 2 1 1 0 1 0 1 1 8 7 0 4 1 | 0 1 3 0 0 0 0 0 0 0 0 0 4 8 5 0 0 | 7 11 9 9 9 16 5 5 6 2 2 2 2 2 7 5 7 5 6 7 5 7 5 7 5 7 5 7 5 7 5 7 5 7 |
| Detroit Connecticut GAME 2 – SEPTEL SUN Sales McWilliams- Franklin Lobo Douglas S. Johnson Wyckoff Palmer Black Hicks A. Johnson Coleman TOTALS SHOCK Cash Ford Riley | P F G G G F F C | 44 31 7, 2003 — MIN 35 37 31 33 37 13 6 3 37 13 6 3 5 DNP DNP 200 MIN 37 28 31 | 29 32 CONNECTI FGM-A 3-8 8-16 4-9 3-7 5-12 2-3 3-3 1-2 1-1 1-1 30-61 FGM-A 6-13 6-13 6-13 2-11 | 73 63 3PM-A 0-2 0-2 1-4 1-4 4-7 0-1 0-0 0-0 0-0 0-0 6-20 3PM-A 1-1 0-0 0-0 0-0 | Officials: Site: Moh Attendan /S. DETRO FTM-A 1-2 1-1 0-0 2-2 2-2 1-2 0-0 0-0 0-0 0-0 0-0 0-0 0-0 0-0 FTM-A 7-9 FTM-A 7-9 5-7 2-3 | Matt Bola egan Sun re: 7,101 IT OFF 0 3 3 1 1 1 0 0 0 0 0 0 0 0 8 8 5 3 3 | Arena REBOUNDS DEF 1 10 3 1 2 1 0 0 0 0 0 18 REBOUNDS DEF 2 9 2 8 2 | TOT 1 13 6 2 3 1 0 0 0 0 26 TOT 10 14 5 | AST 1 2 4 1 5 2 1 0 0 0 16 1 1 | PF 4 2 4 4 5 2 3 0 0 0 24 PF 2 3 2 | 0 1 2 3 0 0 0 0 0 0 0 0 0 0 0 0 0 0 0 0 0 0 | 1 1 2 1 1 0 1 0 1 0 1 8 8 70 4 1 3 | 0 1 3 0 0 0 0 0 0 0 0 4 8 5 0 0 2 | 7 17 9 16 5 6 2 2 |
| Detroit Connecticut GAME 2 – SEPTEL SUN Sales McWilliams- Franklin Lobo Douglas S. Johnson Wyckoff Palmer Black Hicks A. Johnson Coleman TOTALS SHOCK Cash Ford Riley Nolan Powell | P F C G G F F C G | 44 31 7, 2003 — MIN 35 37 31 33 37 13 33 37 13 6 6 3 5 DNP 200 MIN 37 28 31 228 | 29 32 CONNECTI FGM-A 3-8 8-16 4-9 3-7 5-12 2-3 3-3 1-2 1-1 1-1 30-61 FGM-A 6-13 6-13 6-13 2-11 6-9 3-10 | 73 63 3PM-A 0-2 0-2 1-4 1-4 4-7 0-1 0-0 0-0 0-0 0-0 0-0 6-20 3PM-A 1-1 0-0 0-0 4-6 1-4 | Officials: Site: Moh Attendan /S. DETRO FTM-A 1-2 1-1 0-0 2-2 2-2 1-2 0-0 0-0 0-0 0-0 0-0 0-0 0-0 0-0 0-0 0 | Matt Bola egan Sun ere: 7,101 IT OFF 0 3 3 1 1 0 0 0 0 0 0 0 0 0 0 0 0 0 0 0 | Arena REBOUNDS DEF 1 10 3 1 2 1 0 0 0 0 0 18 REBOUNDS DEF 2 9 2 1 2 1 2 1 2 1 0 0 0 0 1 1 2 2 1 2 1 2 1 2 2 1 2 1 2 2 1 2 2 2 2 2 2 2 2 2 2 2 2 2 | TOT 1 1 1 6 2 3 1 0 0 0 0 0 2 6 2 3 1 0 0 0 0 2 5 1 1 0 0 0 0 1 1 1 1 1 1 1 1 1 1 1 1 1 | AST 1 2 4 1 5 2 1 0 0 0 16 AST 6 1 1 3 5 | PF 4 2 4 4 5 2 3 0 0 24 PF 2 3 2 3 2 3 2 | 0 1 0 2 3 0 0 0 0 0 0 0 0 0 0 0 5 T 1 1 0 0 0 1 | 1 2 1 1 0 1 0 1 8 70 4 1 3 1 1 | 0 1 3 0 0 0 0 0 0 0 0 0 4 8 5 0 0 0 2 0 0 0 | 7 7 17 9 9 9 16 5 5 6 6 2 2 2 2 2 2 7 3 7 3 7 3 7 1 7 17 6 17 8 |
| Detroit Connecticut GAME 2 – SEPTEI SUN Sales McWilliams- Franklin Lobo Douglas S. Johnson Wyckoff Palmer Black Hicks A. Johnson Coleman TOTALS SHOCK Cash Ford Kiley Nolan Powell Holland-Corn | P F C G G F F C G | 44 31 7, 2003 — MIN 35 37 31 33 37 13 6 3 37 13 6 3 35 DNP 200 MIN 37 28 31 32 28 31 32 28 21 | 29 32 CONNECTI FGM-A 3-8 8-16 4-9 3-7 5-12 2-3 3-3 1-2 1-1 30-61 5000000000000000000000000000000000000 | 73 63 3PM-A 0-2 0-2 1-4 1-4 4-7 0-1 0-0 0-0 0-0 0-0 6-20 3PM-A 1-1 0-0 0-0 6-20 | Officials: Site: Moh Attendan /S. DETRO FTM-A 1-2 1-1 0-0 2-2 2-2 1-2 0-0 0-0 0-0 0-0 0-0 0-0 0-0 0-0 0-0 0 | Matt Bola egan Sun re: 7,101 IT OFF 0 3 3 1 1 0 0 0 0 0 0 0 0 0 0 0 0 0 0 0 | Arena REBOUNDS DEF 1 1 10 3 1 2 1 0 0 0 0 18 REBOUNDS DEF 2 9 2 1 2 1 1 0 0 0 0 1 1 1 1 1 1 1 1 1 1 1 1 1 | TOT 1 13 6 2 3 1 0 0 0 0 0 26 70 10 14 5 1 4 2 2 | AST 1 2 4 1 5 2 1 0 0 16 AST 6 1 1 3 5 2 | PF 4 4 5 2 3 0 0 24 PF 2 3 2 3 2 2 2 | 0 1 2 3 0 0 0 0 0 0 0 0 0 0 0 0 0 0 0 0 0 0 | 1 1 2 1 1 0 1 1 0 1 1 0 1 0 1 1 1 1 1 1 1 1 1 1 1 1 1 | 0 1 3 0 0 0 0 0 0 0 0 4 8 5 0 0 2 0 0 0 0 | 7 17 9 9 9 9 9 9 9 9 9 9 9 5 5 6 6 2 2 2 2 2 7 3 7 5 7 5 6 6 7 17 7 5 5 6 6 7 2 2 2 2 2 7 3 7 5 5 6 6 7 7 7 7 7 7 7 7 7 9 9 9 9 9 9 9 9 9 |
| Detroit Connecticut GAME 2 – SEPTEL SUN Sales McWilliams- Franklin Lobo Douglas S. Johnson Wyckoff Palmer Black Hicks A. Johnson Coleman TOTALS SHOCK Cash Ford Riley Nolan Powell Holland-Corn Farris | P F C G G F F C G | 44 31 7, 2003 — MIN 35 37 31 33 37 13 6 3 37 13 6 3 5 DNP DNP 200 MIN 37 28 31 32 28 31 32 28 19 | 29 32 CONNECTI FGM-A 3-8 8-16 4-9 3-7 5-12 2-3 3-3 3-3 1-2 1-1 1-1 30-61 FGM-A 6-13 2-11 6-9 3-10 2-5 2-3 | 73 63 3PM-A 0-2 0-2 1-4 1-4 4-7 0-0 0-0 0-0 0-0 0-0 6-20 3PM-A 1-1 0-0 0-0 0-0 0-0 6-20 | Officials: Site: Moh Attendan /S. DETRO FTM-A 1-2 1-1 0-0 2-2 2-2 1-2 0-0 0-0 0-0 0-0 0-0 0-0 0-0 0-0 0-0 0 | Matt Bola egan Sun re: 7,101 IT OFF 0 3 3 1 1 0 0 0 0 0 0 0 0 0 8 0 FF 8 5 3 0 0 2 2 1 2 | Arena REBOUNDS DEF 1 10 3 1 2 1 0 0 0 0 18 REBOUNDS DEF 2 9 2 1 2 1 2 1 0 0 0 0 0 0 0 0 0 0 0 0 0 | TOT 1 1 3 6 2 3 1 0 0 0 0 2 6 2 3 1 0 0 0 0 2 2 3 1 0 0 0 0 0 2 2 3 1 1 0 0 0 0 0 0 0 0 0 0 0 0 0 | AST 1 2 4 1 5 2 1 0 0 0 16 1 3 5 2 0 0 0 16 1 3 5 2 0 0 0 0 0 1 1 1 1 1 1 1 1 1 1 1 1 1 | PF 4 2 4 4 5 2 3 0 0 0 24 PF 2 3 2 2 3 2 2 1 | 0 1 0 2 3 0 0 0 0 0 0 0 0 5 T 1 1 0 0 0 1 0 0 | 1 1 2 1 1 0 1 0 1 0 1 8 7 8 7 7 8 7 7 8 7 7 7 7 7 7 7 7 | 0 1 3 0 0 0 0 0 0 0 4 BS 0 0 2 0 0 0 0 0 0 0 0 | 7 11 9 9 9 9 9 9 9 9 9 9 2 2 2 2 2 2 2 2 |
| Detroit Connecticut GAME 2 – SEPTEL SUN Sun Sales McWilliams- Franklin Lobo Douglas S. Johnson Wyckoff Palmer Black Hicks A. Johnson Coleman TOTALS SHOCK Cash Ford Riley Nolan Powell Holland-Corn Farris Lambert | P F C G G F F C G | 44 31 7, 2003 — MIN 35 37 31 33 37 13 33 37 13 36 3 5 DNP 200 MIN 37 28 31 32 28 21 9 1 | 29 32 CONNECTI FGM-A 3-8 8-16 4-9 3-7 5-12 2-3 3-3 1-2 1-1 1-1 30-61 FGM-A 6-13 6-13 2-11 6-9 3-10 2-5 2-3 0-1 | 73 63 3PM-A 0-2 0-2 1-4 1-4 4-7 0-1 0-0 0-0 0-0 0-0 0-0 0-0 0-0 6-20 3PM-A 1-1 0-0 0-0 0-0 0-0 0-0 0-0 | Officials: Site: Moh Attendan /S. DETRO FTM-A 1-2 1-1 0-0 2-2 2-2 1-2 0-0 0-0 0-0 0-0 0-0 0-0 0-0 0-0 0-0 0 | Matt Bola egan Sun TT OFF 0 3 3 1 1 0 0 0 0 0 0 0 0 0 0 0 0 0 0 0 | Arena REBOUNDS DEF 1 1 10 3 1 2 1 0 0 0 0 0 18 REBOUNDS DEF 2 9 2 1 2 1 2 1 0 0 0 0 0 0 0 0 0 0 0 0 0 | TOT 1 1 1 3 6 2 3 1 0 0 0 0 0 2 6 2 3 1 0 0 0 0 2 2 3 1 0 0 0 0 0 2 2 3 1 0 0 0 0 0 0 0 0 0 0 0 0 0 | AST 1 2 4 1 5 2 1 0 0 16 1 3 5 2 0 0 0 | PF 4 2 4 4 5 2 3 0 0 0 24 PF 2 3 2 2 3 2 2 1 0 | 0 1 0 2 3 0 0 0 0 0 0 5 T 1 1 0 0 1 0 1 0 1 0 | 1 1 2 1 1 0 1 0 1 8 7 0 4 1 3 1 1 2 0 0 0 0 0 0 0 0 0 0 0 0 0 | 0 1 3 0 0 0 0 0 0 0 4 BS 0 0 0 2 0 0 0 0 0 0 0 0 0 0 0 0 0 0 0 | 7 17 9 9 9 16 5 5 6 6 2 2 2 2 2 2 7 3 7 5 6 6 17 17 6 6 17 17 8 8 8 6 5 5 0 0 |
| Detroit Connecticut GAME 2 – SEPTEL SUN Sales McWilliams- Franklin Lobo Douglas S. Johnson Wyckoff Palmer Black Hicks A. Johnson Coleman TOTALS SHOCK Cash Ford Riley Nolan Powell Holland-Corn Farris Lambert Thomas | P F C G G F F C G | 44 31 7, 2003 — MIN 35 37 31 33 37 13 6 6 3 5 DNP 200 MIN 37 28 31 228 21 19 1 3 3 | 29 32 CONNECTI FGM-A 3-8 8-16 4-9 3-7 5-12 2-3 3-3 3-3 1-2 1-1 1-1 30-61 FGM-A 6-13 2-11 6-9 3-10 2-5 2-3 | 73 63 3PM-A 0-2 0-2 1-4 1-4 4-7 0-0 0-0 0-0 0-0 0-0 6-20 3PM-A 1-1 0-0 0-0 0-0 0-0 6-20 | Officials: Site: Moh Attendan /S. DETRO FTM-A 1-2 1-1 0-0 2-2 2-2 1-2 0-0 0-0 0-0 0-0 0-0 0-0 0-0 0-0 0-0 0 | Matt Bola egan Sun re: 7,101 IT OFF 0 3 3 1 1 0 0 0 0 0 0 0 0 0 8 0 FF 8 5 3 0 0 2 2 1 2 | Arena REBOUNDS DEF 1 10 3 1 2 1 0 0 0 0 18 REBOUNDS DEF 2 9 2 1 2 1 2 1 0 0 0 0 0 0 0 0 0 0 0 0 0 | TOT 1 1 3 6 2 3 1 0 0 0 0 2 6 2 3 1 0 0 0 0 2 2 3 1 0 0 0 0 0 2 2 3 1 1 0 0 0 0 0 0 0 0 0 0 0 0 0 | AST 1 2 4 1 5 2 1 0 0 0 16 1 3 5 2 0 0 0 16 1 3 5 2 0 0 0 0 0 1 1 1 1 1 1 1 1 1 1 1 1 1 | PF 4 2 4 4 5 2 3 0 0 0 24 PF 2 3 2 2 3 2 2 1 | 0 1 0 2 3 0 0 0 0 0 0 0 0 5 T 1 1 0 0 0 1 0 0 | 1 1 2 1 1 0 1 0 1 0 1 8 7 8 7 7 8 7 7 8 7 7 7 7 7 7 7 7 | 0 1 3 0 0 0 0 0 0 0 4 BS 0 0 2 0 0 0 0 0 0 0 0 | 7 9 9 9 16 5 5 6 6 2 2 2 2 2 7 3 7 5 7 5 7 5 7 5 7 5 7 5 5 5 5 5 5 5 |
| Detroit Connecticut GAME 2 – SEPTEL SUN Sales McWilliams- Franklin Lobo Douglas S. Johnson Wyckoff Palmer Black Hicks A. Johnson Coleman TOTALS SHOCK Cash Ford Kiley Nolan Powell Holland-Corn Farris Lambert Thomas Ndiaye-Diatta | P F C G G F F C G | 44 31 7, 2003 — MIN 35 37 31 33 37 13 6 3 37 13 6 3 35 DNP 200 200 200 200 200 200 200 200 200 20 | 29 32 CONNECTI FGM-A 3-8 8-16 4-9 3-7 5-12 2-3 3-3 1-2 1-1 1-1 30-61 FGM-A 6-13 6-13 2-11 6-9 3-10 2-5 2-3 0-1 | 73 63 3PM-A 0-2 0-2 1-4 1-4 4-7 0-1 0-0 0-0 0-0 0-0 0-0 0-0 0-0 6-20 3PM-A 1-1 0-0 0-0 0-0 0-0 0-0 0-0 | Officials: Site: Moh Attendan /S. DETRO FTM-A 1-2 1-1 0-0 2-2 2-2 1-2 0-0 0-0 0-0 0-0 0-0 0-0 0-0 0-0 0-0 0 | Matt Bola egan Sun TT OFF 0 3 3 1 1 0 0 0 0 0 0 0 0 0 0 0 0 0 0 0 | Arena REBOUNDS DEF 1 1 10 3 1 2 1 0 0 0 0 0 18 REBOUNDS DEF 2 9 2 1 2 1 2 1 0 0 0 0 0 0 0 0 0 0 0 0 0 | TOT 1 1 1 3 6 2 3 1 0 0 0 0 0 2 6 2 3 1 0 0 0 0 2 2 3 1 0 0 0 0 0 2 2 3 1 0 0 0 0 0 0 0 0 0 0 0 0 0 | AST 1 2 4 1 5 2 1 0 0 16 1 3 5 2 0 0 0 | PF 4 2 4 4 5 2 3 0 0 0 24 PF 2 3 2 2 3 2 2 1 0 | 0 1 0 2 3 0 0 0 0 0 0 5 T 1 1 0 0 1 0 1 0 1 0 | 1 1 2 1 1 0 1 0 1 8 7 0 4 1 3 1 1 2 0 0 0 0 0 0 0 0 0 0 0 0 0 | 0 1 3 0 0 0 0 0 0 0 4 BS 0 0 0 2 0 0 0 0 0 0 0 0 0 0 0 0 0 0 0 | 7 11 9 9 9 9 9 9 9 9 9 9 9 7 5 5 6 6 2 2 2 2 2 2 2 2 2 2 2 2 2 2 2 11 1 5 5 6 6 2 2 2 2 2 2 2 2 2 5 5 6 6 6 2 2 2 2 |
| Detroit Connecticut GAME 2 – SEPTEL SUN Sales McWilliams- Franklin Lobo Douglas S. Johnson Wyckoff Palmer Black Hicks A. Johnson Coleman TOTALS SHOCK Cash Ford Riley Nolan Powell Holland-Corn Farris Lambert Thomas | P F C G G F F C G | 44 31 7, 2003 — MIN 35 37 31 33 37 13 6 6 3 5 DNP 200 MIN 37 28 31 228 21 19 1 3 3 | 29 32 CONNECTI FGM-A 3-8 8-16 4-9 3-7 5-12 2-3 3-3 1-2 1-1 1-1 30-61 FGM-A 6-13 6-13 2-11 6-9 3-10 2-5 2-3 0-1 | 73 63 3PM-A 0-2 0-2 1-4 1-4 4-7 0-1 0-0 0-0 0-0 0-0 0-0 0-0 0-0 6-20 3PM-A 1-1 0-0 0-0 0-0 0-0 0-0 0-0 | Officials: Site: Moh Attendan /S. DETRO FTM-A 1-2 1-1 0-0 2-2 2-2 1-2 0-0 0-0 0-0 0-0 0-0 0-0 0-0 0-0 0-0 0 | Matt Bola egan Sun TT OFF 0 3 3 1 1 0 0 0 0 0 0 0 0 0 0 0 0 0 0 0 | Arena REBOUNDS DEF 1 1 10 3 1 2 1 0 0 0 0 0 18 REBOUNDS DEF 2 9 2 1 2 1 2 1 0 0 0 0 0 0 0 0 0 0 0 0 0 | TOT 1 1 1 3 6 2 3 1 0 0 0 0 0 2 6 2 3 1 0 0 0 0 2 2 3 1 0 0 0 0 0 2 2 3 1 0 0 0 0 0 0 0 0 0 0 0 0 0 | AST 1 2 4 1 5 2 1 0 0 16 1 3 5 2 0 0 0 | PF 4 2 4 4 5 2 3 0 0 0 24 PF 2 3 2 2 3 2 2 1 0 | 0 1 0 2 3 0 0 0 0 0 0 5 T 1 1 0 0 1 0 1 0 1 0 | 1 1 2 1 1 0 1 0 1 8 7 0 4 1 3 1 1 2 0 0 0 0 0 0 0 0 0 0 0 0 0 | 0 1 3 0 0 0 0 0 0 0 4 BS 0 0 0 2 0 0 0 0 0 0 0 0 0 0 0 0 0 0 0 | 7 11 9 9 9 9 9 9 9 9 9 9 9 7 5 5 6 6 2 2 2 2 2 2 2 2 2 2 2 2 2 2 2 11 1 5 5 6 6 2 2 2 2 2 2 2 2 2 5 5 6 6 6 2 2 2 2 |



Detroit



48 31 79 **Site:** The Palace of Auburn Hills

Attendance: 13.635



2003 EASTERN CONFERENCE SEMI-FINALS — CONNECTICUT SUN VS. CHARLOTTE STING

2003 PLAYOFF STATISTICS

GAME 2 - AUGUST 30, 2003 - CONNECTICUT SUN VS. CHARLOTTE REBOUNDS OFF DEF AST TOT PTS 0 0 0 -24 <mark>6 18 24</mark> 17 24 9 68 10 3 REBOUINDS OFF DEF TOT AST PTS ST BS 5-17 13 14 27 62

| | | | | FIE | LD GO | | 3-1 | POINT | | FR | EE THR | | | BOUND | | | | | | | | | |
|--|----------|----------------------|----------|----------------------|------------|-------------------------|----------|-----------------|--------------|------------|--------------|--------------|------------|--------|-------------|---------|-----------|--------|--------|----------|----------------|----------|------------|
| PLAYER | G | GS | MIN | FG | FGA | PCT | FG | FGA | PCT | FT | FTA | PCT | OFF | DEF | TOT | AST | PF | DQ | STL | TO | BLK | PTS | AV |
| AcWilliams- | 2 | 2 | 62 | 12 | 19 | .632 | 1 | 1 | 1.000 | 11 | 11 | 1.000 | 6 | 7 | 13 | 2 | 4 | 0 | 2 | 2 | 0 | 36 | 18. |
| ranklin | | | | | | | | | | | | | | | | 9 | | | | | | | |
| Johnson | 2 | 2 | 59 62 | 6 7 | 13 18 | .462 | 1 2 | 3 4 | .333 .500 | 10 4 | 14 5 | .714 .800 | 1 0 | 5 3 | 6 3 | 9 | 4 | 0 0 | 3 0 | 9 0 | 1 | 23 20 | 11. 10. |
| ouglas ales | 2 | 2 | 63 | 8 | 10 | .309 | 0 | 4 | .000 | 2 | 6 | .000 | 1 | 6 | , 1 | 8 | 6 | 0 | 5 | 4 | 3 | 18 | 9. |
| . Johnson | 2 | 0 | 35 | 5 | 6 | .833 | 0 | 1 | .000 | 0 | 0 | | 0 | 4 | 4 | o 4 | 2 | 0 | 1 | 0 | 0 | 10 | 9. 5. |
| almer | 2 | 0 | 33 | 5 | 8 | .625 | 0 | 1 | .000 | 0 | 0 | Ξ. | 1 | 7 | 8 | 2 | 4 | 0 | 0 | 1 | 0 | 10 | 5. |
| Vyckoff | 2 | 2 | 55 | 3 | 10 | .025 | 1 | 5 | .200 | 2 | 2 | 1.000 | 3 | 6 | 9 | 1 | 6 | 0 | 1 | 2 | 1 | 9 | J. 4 |
| lack | 2 | 0 | 21 | 3 | 7 | .429 | 0 | 0 | .200 | 0 | Ó | | 1 | 1 | 2 | 1 | 2 | 0 | i | 0 | 0 | 6 | 3. |
| licks | 2 | 0 | 10 | 2 | 5 | .400 | 0 | Ő | _ | Ő | 0 | _ | i | 1 | 2 | Ó | 4 | 0 | 0 | 0 | Ő | 4 | 2 |
| SUN | 2 | 400 | 51 | 103 | .495 | 5 | 16 | .313 | 29 | 38 | .763 | 14 | 40 | 54 | 34 | 36 | 0 | 13 | 18 | 6 | 136 | 68.0 | |
| STING | 2 | 400 | 44 | 112 | .393 | 13 | 31 | .419 | | 34 | .794 | 21 | 31 | 52 | 28 | 40 | ĩ | 12 | 22 | 7 | 128 | 64.0 | |
| | | | | | | | | - | | | | | | | | | | | | R HIG | 110 | | |
| | | _ | - SING | LE-GAI | ME HIG | HS — | | | | _ | AVERA | GE PER | GAME | _ | | | ((= | | | | ns — S SEAS | ON) | |
| PLAYER | MIN | REB | | | | | K P | TS | MIN | REB | AST | STL | TO | BLK | PTS | FG | FGA | | | FTA | REB | AST | PT |
| AcWilliams- | 33 | 9 | 2 | 1 | 1 | 0 | 2 | 0 | 31.0 | 6.5 | 1.0 | 1.00 | 1.0 | 0.00 | 18.0 | 8 | 17 | 6 | С | 6C | 13 | 2T | 20 |
| ranklin | | | | | | | | | | | | | | | | | | | | | | | |
| S. Johnson | 32 | 3 | 8 | 2 | 5 | | | | 29.5 | 3.0 | 4.5 | 1.50 | 4.5 | 0.50 | 11.5 | 5 | 12 | 6 | | 100 | 9 | 8C | 1 13 |
| ouglas ales | 34 33 | 2 5 | 5 4 | 0 4 | 0 2 | | | 3 | 31.0 31.5 | 1.5 3.5 | 3.5 4.0 | 0.00 2.50 | 0.0 2.0 | 0.50 | 10.0 9.0 | 5C 7 | 10C 15 | 2 | | 3C 10 | 5 5T | 5C 4T | 13 |
| A. Johnson | 22 | 2 | 2 | 4 | 2 | | | 0 | 17.5 | 2.0 | 2.0 | 0.50 | 0.0 | 0.00 | 5.0 | 8 | 21 | 3 | | 4 | 3 | 41 | 1 |
| almer | 18 | 5 | 1 | 0 | 1 | - | | 5 | 16.5 | 4.0 | 1.0 | 0.00 | 0.0 | 0.00 | 5.0 | 5 | 11 | | 2 | 3 | 9 | 2 | 1 |
| Vvckoff | 33 | 6 | 1 | 1 | 2 | | | 9 | 27.5 | 4.0 | 0.5 | 0.00 | 1.0 | 0.00 | 4.5 | 30 | 60 | 2 | | 2T | 6C | 2 | 9 |
| Black | 13 | 1 | i | 1 | ĺ | | | | 10.5 | 1.0 | 0.5 | 0.50 | 0.0 | 0.00 | 3.0 | 31 | 8 | 0 | | 0T | 8 | 5 | 6 |
| licks | 7 | i | ò | Ó | C | | | 2 | 5.0 | 1.0 | 0.0 | 0.00 | 0.0 | 0.00 | 2.0 | 2 | 40 | Ő | | OT | 4 | ĩ | 1 |
| SUN | 200 | 30 | 17 | 9 | 10 | | | | | 27.0 | 17.0 | 6.50 | 9.0 | 3.00 | 68.0 | | 61 | 1 | | 240 | 30C | 17C | 7 |
| OPPONENTS | 200 | 27 | 16 | 7 | 14 | | | | | 26.0 | 14.0 | 6.00 | 11.0 | 3.50 | 64.0 | | 65 | 1 | | 27 | 39 | 24 | 7 |
| TING | Р | | MIN | | M-A | 3PM- | A F | TM-A | | FF | REBOU Def | | TOT | AS | r | PF | S | | T | | BS | | PTS |
| nis | F | | 30 | | 1-3 | 0-1 | | 4-4 | | 1 | 5 | | 6 | 0 | | 3 | 1 | | 2 | | 1 | | 4 |
| Feaster | F | | 27 | | -9 | 3-5 | | 1-2 | | 1 1 | 3 | | 4 | 1 | | 2 | (| | 0 | | 0 | | 12 |
| Sutton-Brown | C G | | 15 33 | | -6 -11 | 0-0 3-5 | | 0-0 2-5 | | 1 | 2 | | 2 3 | 05 | | 3 3 | (| | 1 | | 0 | | 4 |
| Staley Stinson | G | | 29 | - | -11 -10 | 1-2 | | 2-2 | | 1 | 4 | | 5 5 | 5 | | נ 1 | 3 | | 2 | | 0 | | 15 11 |
| Brown | U | | 29 | | -4 | 0-0 | | 0-0 | | 0 | 4 | | 1 | 2 | | 3 | 2 | | 0 | | 0 | | 6 |
| lewis | | | 18 | | -5 | 1-1 | | 2-2 | | 1 | i | | 2 | 1 | | 0 | (| | 0 | | Ő | | 9 |
| Miller | | | 13 | | -6 | 0-2 | | 0-0 | | 0 | 0 | | Ō | i | | Õ | Č | | 1 | | Ő | | 2 |
| McKiver | | | 8 | | -0 | 0-0 | | 0-0 | | ĩ | Ő | | 1 | Ó | | Ĩ | Ì | | Ó | | Ĩ | | Ō |
| Smith-Taylor | | | 4 | 0 | -0 | 0-0 | | 0-0 | | 1 | 0 | | 1 | 1 | | 0 | (|) | 0 | | 0 | | 0 |
| Brumfield | | | 3 | 1 | -1 | 0-0 | | 1-2 | | 0 | 0 | | 0 | 0 | | 0 | (|) | 0 | | 0 | | 3 |
| TOTALS | | | 200 | 23 | -55 | 8-16 | 1 | 2-17 | | 8 | 17 | | 25 | 16 | | 16 | 1 | | 8 | | 3 | | 66 |
| | | | | | | | | | | | REBOU | NDS | | | | | | | | | | | |
| UN | P | | MIN | | M-A | 3PM-/ | | TM-A | | FF | DEF | | TOT | AS | ſ | PF | S | | T | | BS | | PTS |
| Wyckoff | F | | 22 | - | -4 | 0-2 | | 0-0 | | 2 | 4 | | 6 | 1 | | 2 | 1 | | 0 | | 1 | | 0 |
| ales | F | | 30 | 5 | -8 | 0-1 | | 1-2 | | 0 | 2 | | 2 | 4 | | 1 | 1 | | 2 | | 2 | | 11 |
| McWilliams- Franklin | C | | 33 | 7 | -11 | 1-1 | | 5-5 | | 4 | 5 | | 9 | 2 | | 2 | 1 | | 1 | | 0 | | 20 |
| S. Johnson | G | | 27 | 2 | -5 | 0-2 | | 4-4 | | 0 | 3 | | 3 | 1 | | 1 | 1 | | 4 | | 0 | | 8 |
|)ouglas | G | | 28 | | -10 | 1-3 | | 2-3 | | 0 | 1 | | 1 | 5 | | 0 | (| | 0 | | 0 | | 7 |
| Palmer | U | | 18 | | -2 | 0-0 | | 0-0 | | 0 | 5 | | 5 | 1 | | 2 | (| | 1 | | 0 | | 4 |
| A. Johnson | | | 22 | _ | -6 | 0-1 | | 0-0 | | 0 | 2 | | 2 | 2 | | ĩ | 0 | | Ó | | Ő | | 10 |
| licks | | | 7 | | -4 | 0-0 | | 0-0 | | 1 | Ō | | 1 | Ő | | i | 0 | | Ő | | Ő | | 2 |
| Black | | | 13 | | -5 | 0-0 | | 0-0 | | i | Ő | | i | 1 | | 2 | Ó | | Ő | | Ő | | 6 |
| Coleman | | | DNP | | ÷ | | | | | | | | | | | - | | | | | - | | - |
| Lobo | | | DNP | | | | | | | | | | | | | | | | | | | | |
| TOTALS | | | 200 | 27 | -55 | 2-10 | 1 | 2-14 | | 8 | 22 | | 30 | 17 | | 12 | 4 | L. | 8 | 1 | 3 | | 68 |
| CORE BY HALF Charlotte Connecticut | | 1 33 28 | | 2 33 40 | To | otal 66 68 | Te Of | chnio ficial | cals: No | arb | a, Mich | | | n Maue | | | | | | | | | |

| UNITE 2 AUG | 51 50, | 2005 0 | UNALCHICU | 1 3011 13 | |
|--|-----------------------|--|--|---|---|
| SUN | P | MIN | FGM-A | 3PM-A | FTM |
| Wyckoff | F | 33 | 3-6 | 1-3 | 2- |
| Sales | F | 33 | 3-9 | 0-0 | 1- |
| McWilliams- Franklin | C | 29 | 5-8 | 0-0 | 6- |
| S. Johnson | G | 32 | 4-8 | 1-1 | 6- |
| Douglas | G | 34 | 5-8 | 1-1 | 2- |
| Hicks | U U | 3 | 1-1 | 0-0 | 0- |
| Black | | 8 | 0-2 | 0-0 | 0- |
| A. Johnson | | 13 | 0-0 | 0-0 | Ŭ- |
| Palmer | | 15 | 3-6 | 0-1 | Ŭ- |
| Coleman | | DNP | | • • | Ŭ |
| Lobo | | DNP | | | |
| TOTALS | | 200 | 24-48 | 3-6 | 17- |
| STING Enis Feaster Brown Staley Stinson Smith-Taylor Sutton-Brown Lewis Brumfield Miller MKKver | P F C G G | MIN 28 36 26 25 35 3 17 11 4 10 5 | FGM-A 4-7 3-11 0-3 1-6 8-18 1-1 0-1 1-3 0-1 3-4 0-2 | 3PM-A 1-2 1-5 0-0 1-3 2-5 0-0 0-0 0-0 0-0 0-0 0-0 0-0 0 | FTN 2- 2- 1- 0- 7- 0- 3- 0- 0- 0- 0- 0- |
| | | - | | | |
| TOTALS | | 200 | 21-57 | 5-15 | 15- |
| SCORE BY HALF Connecticut Charlotte | | 1 40 23 | 2 28 39 | fotal 68 62 | Tech Offic Site: |





hnicals: None

icials: Lisa Mattingly, Bonita Spence, Roy Gulbeyan

Site: Charlotte Coliseum Attendance: 6.066



2000 EASTERN CONFERENCE SEMI-FINALS — MIRACLE VS. CLEVELAND ROCKERS

2000 PLAYOFF STATISTICS

GAME 2 - AUGUST 13, 2000 - MIRACLE VS. CLEVELAND

| | i comi | | | | | | | | | | | | | | | | | | |
|---------------|-----------|-------|----------|--------|---------|-------|-------|-------|-------|---------|------|------|------|-----|-----|---------|---------|----------|------|
| PLAYER | G | MIN | FGM-A | PCT | 3FGM-A | PCT | FTM-A | PCT | OFF | DEF | TOT | AST | PF | | ST | TO | BS | PTS | AVG |
| McWilliams | 3 | 107 | 18-38 | .474 | 0-2 | .000 | 7-9 | .778 | 6 | 17 | 23 | 5 | 8 | | 2 | 5 | 3 | 43 | 14.3 |
| A. Johnson | 3 | 111 | 14-42 | .333 | 3-10 | .300 | 3-4 | .750 | 3 | 1 | 4 | 8 | 7 | | 1 | 7 | 1 | 34 | 11.3 |
| Sales | 3 | 106 | 15-31 | .484 | 3-10 | .300 | 0-2 | .000 | 1 | 8 | 9 | 4 | 9 | | 3 | 8 | 0 | 33 | 11.0 |
| Dos Santos | 3 | 82 | 8-16 | .500 | 0-0 | - | 2-2 | 1.000 | 3 | 5 | 8 | 3 | 9 | | 2 | 5 | 7 | 18 | 6.0 |
| S. Johnson | 3 | 119 | 6-27 | .222 | 2-13 | .154 | 4-8 | .500 | 4 | 17 | 21 | 14 | 9 | | 5 | 7 | 2 | 18 | 6.0 |
| Wait | 2 | 11 | 2-3 | .667 | 2-3 | .667 | 0-0 | - | 0 | 1 | 1 | 1 | 4 | | 0 | 1 | 0 | 6 | 3.0 |
| McGhee | 3 | 37 | 1-7 | .143 | 0-0 | - | 3-3 | 1.000 | 4 | 1 | 5 | 1 | 3 | | 4 | 3 | 0 | 5 | 1.7 |
| Roland | 3 | 26 | 0-5 | .000 | 0-1 | .000 | 2-2 | 1.000 | 1 | 3 | 4 | 1 | 0 | | 1 | 0 | 1 | 2 | 0.7 |
| Smith | 1 | 1 | 0-0 | - | 0-0 | - | 0-0 | - | 0 | 0 | 0 | 0 | 0 | | 0 | 0 | 0 | 0 | 0.0 |
| MIRACLE | 3 | 600 | 64-169 | .379 | 10-39 | .256 | 21-30 | .700 | 22 | 53 | 75 | 37 | 49 | | 18 | 36 | 14 | 159 | 53.0 |
| ROCKERS | 3 | 600 | 76-179 | .425 | 12-47 | .255 | 26-42 | .619 | 36 | 70 | 106 | 54 | 45 | | 21 | 38 | 4 | 190 | 63.3 |
| | | | Single G | ame H | ighs | | | | Avera | age Per | Game | | | | Ca | reer Hi | ghs (C= | Set) | |
| PLAYER | MIN | REB | AST | ST | TO B | S PTS | MIN | REB | AST | ST | TO | BS | PTS | FG | FGA | FT | REB | AST | PTS |
| McWilliams | 38 | 10 | 2 | 1 | 2 2 | . 16 | 35.7 | 7.7 | 1.7 | 0.67 | 1.7 | 1.00 | 14.3 | 7c | 17c | 4c | 10c | 2c | 16c |
| A. Johnson | 37 | 3 | 4 | 1 | 4 1 | 17 | 37.0 | 1.3 | 2.7 | 0.33 | 2.3 | 0.33 | 11.3 | 8c | 21c | 3c | 3c | 4c | 17c |
| Sales | 38 | 4 | 4 | 1 | 4 (|) 15 | 35.3 | 3.0 | 1.3 | 1.00 | 3.0 | 0.00 | 11.0 | 7c | 13c | 0c | 4c | 4c | 15c |
| Dos Santos | 38 | 4 | 2 | 1 | 3 4 | | 27.3 | 2.7 | 1.0 | 0.67 | 1.7 | 2.33 | 6.0 | 6c | 8c | 2c | 4c | 2c | 120 |
| S. Johnson | 40 | 9 | 7 | 2 | 4 1 | 7 | 39.7 | 7.0 | 4.7 | 1.67 | 2.3 | 0.67 | 6.0 | 2c | 10c | 3c | 9c | 7c | 7c |
| Wait | 7 | 1 | 1 | 0 | 1 (| | 5.5 | 0.5 | 0.5 | 0.00 | 0.5 | 0.00 | 3.0 | 1c | 2c | 0c | 1c | 1c | 3c |
| McGhee | 15 | 3 | 1 | 2 | 3 (| | 12.3 | 0.3 | 1.7 | 1.33 | 1.0 | 0.00 | 1.7 | 1c | 3c | 2c | 3c | 1c | 3c |
| Roland | 15 | 2 | 1 | 1 | 0 1 | 2 | 8.7 | 0.3 | 1.3 | 0.33 | 0.0 | 0.33 | 0.7 | 0c | 4c | 2c | 2c | 1c | 2c |
| Smith | 1 | 0 | 0 | 0 | 0 0 | - | 1.0 | 0.0 | 0.0 | 0.00 | 0.0 | 0.00 | 0.0 | 0c | 0c | 0c | 0c | 0c | 0c |
| MIRACLE | 200 | 25 | 16 | 7 | 18 5 | | 200.0 | | 12.3 | 6.00 | 13.0 | 4.67 | 53.0 | 26c | 61c | 9c | 25c | 16c | 620 |
| OPPONENTS | 200 | 39 | 24 | 9 | 15 3 | 72 | 200.0 | 35.3 | 18.0 | 7.00 | 12.7 | 1.33 | 63.0 | 30c | 62c | 11c | 39c | 24c | 720 |
| GAME 1 – AUGL | IST 11, 2 | 000 — | MIRACLE | VS. CL | EVELAND | | | | | | | | | | | | | | |
| | | | | | | | | RE | BOUND | S | | | | | | | | | |
| ROCKERS | P | M | IN FO | GM-A | 3PM-A | FTM-/ | 0 | FF | DEF | TOT | | AST | PF | | ST | TO | B | S | PTS |
| Hall | F | | 8 | 0-2 | 0-2 | 0-0 | | | 1 | 2 | | 0 | 2 | | 0 | 0 | (|) | 0 |
| Brown | F | 1 | 27 | 3-8 | 0-0 | 2-2 | | 5 | 0 | 6 | | 4 | 2 | | 3 | 6 | (|) | 8 |
| Melvin | C | 3 | 32 | 6-8 | 0-0 | 2-4 | | 2 | 2 | 4 | | 3 | 3 | | 0 | 0 | 1 | | 14 |
| McConnell- | 6 | | 24 | 1_/ | 0-3 | 0-0 | | h | 2 | 2 | | τ | 1 | | 0 | 0 | (| ` | 2 |

| Hall | F | 8 27 | 0-2 3-8 | 0-2 | 0-0 | | I | 2 | 0 | 2 | 0 | 0 | 0 | 0 |
|----------------------------|--------|----------------|------------|--------------------|-------------------------|------------|-------------|-----------|-----------|--------|--------|--------|----|---------|
| Brown Melvin | F C | 32 | 5-8 6-8 | 0-0 0-0 | 2-2 2-4 | 6 2 | 0 | 6 4 | 4 | 2 | 3 0 | 6 0 | 0 | 8 14 |
| McConnell- | - | | | | | | _ | 1.1 | - | ر ۱ | | - | | |
| Serio | G | 24 | 1-4 | 0-3 | 0-0 | 0 | 2 | 2 | 3 | 1 | 0 | 0 | 0 | 2 |
| Jones | G | 35 | 8-24 | 1-4 | 1-2 | 2 | 4 | 6 | 0 | 2 | 1 | 2 | 0 | 18 |
| Andrade | | 25 | 2-5 | 0-1 | 0-0 | 0 | 5 | 5 | 0 | 0 | 1 | 2 | 0 | 4 |
| Wauters | | 21 | 2-5 | 0-1 | 0-0 | 0 | 5 | 5 | 0 | 0 | 1 | 2 | 0 | 4 |
| Darling | | 16 | 1-3 | 1-2 | 2-2 | 1 | 1 | 2 | 1 | 1 | 2 | 1 | 0 | 5 |
| Bader | | 12 | 0-3 | 0-1 | 0-0 | 0 | 0 | 0 | 0 | 0 | 0 | 0 | 0 | 0 |
| Barnes | | DNP | | | | | | | | | | | | |
| Johns | | DNP | | | | | | | | | | | | |
| TOTALS | | 200 | 23-62 | 2-14 | 7-10 | 13 | 18 | 31 | 13 | 13 | 8 | 12 | 1 | 55 |
| | | | | | | | REBOUNDS | 5 | | | | | | |
| SUN | Р | MIN | FGM-A | 3PM-A | FTM-A | OFF | DEF | TOT | AST | PF | ST | TO | BS | PTS |
| Sales | F | 38 | 7-13 | 1-4 | 0-2 | 0 | 2 | 2 | 0 | 3 | 1 | 3 | 0 | 15 |
| McWilliams | F | 34 | 7-7 | 0-0 | 2-2 | 2 | 8 | 10 | 2 | 1 | 0 | 2 | 2 | 16 |
| Dos Santos | C | 38 | 6-8 | 0-0 | 0-0 | 2 | 2 | 4 | 1 | 3 | 1 | 3 | 2 | 12 |
| A. Johnson | G | 37 | 4-9 | 2-4 | 3-4 | 0 | 0 | 0 | 4 | 2 | 0 | 4 | 0 | 13 |
| S. Johnson | G | 40 | 2-9 | 1-3 | 1-2 | 0 | 8 | 8 | 5 | 3 | 2 | 2 | 1 | 6 |
| McGhee | | 8 | 0-3 | 0-0 | 0-0 | 0 | 0 | 0 | 0 | 2 | 1 | 0 | 0 | 0 |
| Roland | | 5 | 0-1 | 0-0 | 0-0 | 0 | 1 | 1 | 0 | 0 | 1 | 0 | 0 | 0 |
| Hamzova | | DNP | | | | | | | | | | | | |
| Hicks | | DNP | | | | | | | | | | | | |
| Smith | | DNP | | | | | | | | | | | | |
| Wait | | DNP | 20.00 | 4 11 | C 10 | | 21 | 25 | 12 | 14 | | 14 | | ~ |
| TOTALS | | 200 | 26-50 | 4-11 | 6-10 | 4 | | 25 | 12 | 14 | 6 | 14 | 5 | 62 |
| SCORE BY HALF Cleveland | | 1 29 | 26 | Total 55 | Technical Officials: | Sally Bell | , Michael H | enderson, | Barb Smit | h | | | | |
| Orlando | | 28 | 34 | 62 | Site: TD V Attendan | | se Centre | | | | | | | |

| | | , | | | | | REBOUNDS | | | | | | | |
|--|---|-----|--------------|-------|--------------|------------|------------------|-----------|--------------|----|----|----|----|-----|
| SUN | Р | MIN | FGM-A | 3PM-A | FTM-A | OFF | DEF | TOT | AST | PF | ST | TO | BS | PTS |
| Sales | F | 34 | 2-5 | 1-1 | 0-0 | 0 | 3 | 3 | 4 | 3 | 1 | 2 | 0 | 5 |
| AcWilliams | F | 38 | 7-17 | 0-1 | 1-2 | 1 | 4 | 5 | 1 | 3 | 1 | 2 | 0 | 15 |
| Dos Santos | C | 26 | 1-4 | 0-0 | 2-2 | 0 | 1 | 1 | 0 | 3 | 1 | 0 | 4 | 4 |
| A. Johnson | G | 37 | 8-21 | 1-5 | 0-0 | 1 | 0 | 1 | 2 | 2 | 0 | 1 | 0 | 17 |
| S. Johnson | G | 39 | 2-10 | 1-5 | 0-1 | 3 | 6 | 9 | 7 | 4 | 2 | 1 | 0 | 5 |
| McGhee | | 15 | 1-2 | 0-0 | 1-1 | 3 | 0 | 3 | 1 | 0 | 2 | 0 | 0 | 3 |
| Roland | | 6 | 0-0 | 0-0 | 2-2 | 0 | 2 | 2 | 0 | 0 | 0 | 0 | 0 | 2 |
| Wait | | 4 | 1-2 | 1-2 | 0-0 | 0 | 1 | 1 | 1 | 1 | 0 | 0 | 0 | 3 |
| Smith | | 1 | 0-0 | 0-0 | 0-0 | 0 | 0 | 0 | 0 | 0 | 0 | 0 | 0 | 0 |
| Hamzova | | DNP | | | | | | | | | | | | |
| Hicks | | DNP | | | | | | | | | | | | |
| TOTALS | | 200 | 22-61 | 4-14 | 6-8 | 8 | 17 | 25 | 16 | 16 | 7 | 6 | 4 | 54 |
| i i i i i i i i i i i i i i i i i i i | | 200 | | | | - | | | 10 | 10 | | • | | |
| | | | | | | | REBOUNDS | | | | | | | |
| ROCKERS | Р | MIN | FGM-A | 3PM-A | FTM-A | OFF | DEF | TOT | AST | PF | ST | TO | BS | PTS |
| Andrade | F | 28 | 1-4 | 0-0 | 2-3 | 2 | 3 | 5 | 4 | 4 | 0 | 2 | 0 | 4 |
| Brown | F | 28 | 5-8 | 0-0 | 2-2 | 4 | 5 | 9 | 2 | 5 | 2 | 2 | 0 | 12 |
| Melvin | C | 35 | 4-12 | 0-1 | 4-5 | 5 | 5 | 10 | 2 | 3 | 0 | 1 | 0 | 12 |
| McConnell-Serio | G | 25 | 1-9 | 1-8 | 0-0 | 0 | 4 | 4 | 6 | 0 | 0 | 1 | 0 | 3 |
| Jones | G | 36 | 6-13 | 2-3 | 1-2 | 3 | 3 | 6 | 2 | 2 | 1 | 2 | 0 | 15 |
| Darling | | 26 | 5-9 | 3-5 | 2-2 | 0 | 3 | 3 | 1 | 0 | 0 | 1 | 0 | 15 |
| Wauters | | 13 | 1-2 | 0-0 | 0-0 | 0 | 2 | 2 | 0 | 0 | 1 | 0 | 0 | 2 |
| Hall | | 4 | 0-1 | 0-0 | 0-0 | 0 | 0 | 0 | 0 | 1 | 0 | 0 | 0 | 0 |
| Bader | | 3 | 0-0 | 0-0 | 0-0 | 0 | 0 | 0 | 0 | 0 | 0 | 0 | 0 | 0 |
| Johns | | 1 | 0-0 | 0-0 | 0-0 | 0 | Ō | 0 | Ō | Ō | Ō | Ō | Ō | Ō |
| Barnes | | 1 | 0-0 | 0-0 | 0-0 | 0 | 0 | 0 | 0 | 0 | 0 | 0 | 0 | 0 |
| TOTALS | | 200 | 23-58 | 6-17 | 11-14 | 14 | 25 | 39 | 17 | 15 | 4 | 9 | Ō | 63 |
| CORE BY HALF | | 1 | 2 To | tal | Technicals | : Rocker | s (Dan Hughe | oc) | | | | | | |
| Orlando | | | 39 | 54 | Officials: | Patty Bro | derick, Pat Fi | raher Gai | rv 7ielinski | | | | | |
| Cleveland | | | 27 | 63 | Site: Gund | | activity i activ | unen, eu | 1 210111311 | | | | | |
| GAME 3 – AUGUST 15, 2000 — MIRACLE VS. CLEVELAND | | | | | | | | | | | | | | |
| CUM | | ми | TCH A | 7044 | FTM A | 0.55 | REBOUNDS | TOT | 107 | DE | | то | DC | DTC |
| SUN | P | MIN | FGM-A | 3PM-A | FTM-A | OFF | DEF | TOT | AST | PF | ST | TO | BS | PTS |
| Sales | F | 34 | 6-13 | 1-5 | 0-0 | 1 | 3 | 4 | 0 | 3 | 1 | 3 | 0 | 13 |
| McWilliams | F | 35 | 4-14 | 0-1 | 4-5 | 3 | 5 | 8 | 2 | 4 | 1 | 1 | 1 | 12 |
| Dos Santos | C | 18 | 1-4 | 0-0 | 0-0 | 1 | 2 | 3 | 2 | 3 | 0 | 2 | 1 | 2 |
| A. Johnson | G | 37 | 2-12 | 0-1 | 0-0 | 2 | 1 | 3 | 2 | 3 | 1 | 2 | 1 | 4 |
| S. Johnson | G | 40 | 2-8 | 0-5 | 3-5 | 1 | 3 | 4 | 2 | 2 | 1 | 4 | 1 | 7 |
| McGhee | | 14 | 0-2 | 0-0 | 2-2 | 1 | 1 | 2 | 0 | 1 | 1 | 3 | 0 | 2 |
| Roland | | 15 | 0-4 | 0-1 | 0-0 | 1 | 0 | 1 | 1 | 0 | 0 | 0 | 1 | 0 |
| Wait | | 7 | 1-1 | 1-1 | 0-0 | 0 | 0 | 0 | 0 | 3 | 0 | 1 | 0 | 3 |
| lamzova | | DNP | | | | | | | | | | | | |
| licks | | DNP | | | | | | | | | | | | |
| Smith | | DNP | | | | | | | | | | | | |
| TOTALS | | 200 | 16-58 | 2-14 | 9-12 | 10 | 15 | 25 | 9 | 19 | 5 | 16 | 5 | 43 |
| | | | | | | | REBOUNDS | | | | | | | |
| ROCKERS | Р | MIN | FGM-A | 3PM-A | FTM-A | OFF | DEF | TOT | AST | PF | ST | TO | BS | PTS |
| | F | | | | | | | | | | | | | |
| Andrade Brown | | 30 | 3-7 5 0 | 0-1 | 1-2 | 0 | 1 | 1 | 2 | 3 | 1 | 3 | 0 | 7 |
| | F | 24 | 5-8 | 0-0 | 0-0 | 2 | 4 | 6 | 0 | 2 | 3 | 4 | 0 | 10 |
| Melvin McConnoll Corio | C | 27 | 2-2 | 0-0 | 2-2 | 1 | 5 | 6 | 3 7 | 3 | 2 | 2 | 1 | 6 |
| McConnell-Serio | G | 20 | 2-7 | 2-6 | 0-0 | 0 | 1 | 1 | | 0 | 0 | 2 | 0 | 6 |
| Jones | G | 28 | 3-9 | 1-2 | 0-1 | 1 | 6 | 7 | 4 | 2 | 3 | 1 | 0 | 7 |
| Darling | | 17 | 2-6 | 1-4 | 2-6 | 0 | 2 | 2 | 3 | 3 | 0 | 1 | 0 | 7 |
| Wauters | | 25 | 5-7 | 0-1 | 2-4 | 1 | 2 | 3 | 1 | 2 | 0 | 2 | 1 | 12 |
| Hall | | 19 | 4-8 | 0-1 | 0-0 | 3 | 4 | 7 | 1 | 1 | 0 | 0 | 1 | 8 |
| Bader | | 4 | 0-0 | 0-0 | 0-1 | 0 | 0 | 0 | 0 | 1 | 0 | 0 | 0 | 0 |
| Johns | | 3 | 3-3 | 0-0 | 1-2 | 1 | 1 | 2 | 1 | 0 | 0 | 0 | 0 | 7 |
| Barnes | | 3 | 1-2 | 0-1 | 0-0 | 0 | 1 | 1 | 2 | 0 | 0 | 0 | 0 | 2 |
| TOTALS | | 200 | 30-59 | 4-16 | 8-18 | 9 | 27 | 36 | 24 | 17 | 9 | 15 | 3 | 72 |
| SCORE BY HALF | | 1 | 2 To | tal | Technical | s: Miracle | (McWilliam | r) | | | | | | |











ATLANTA - CHICAGO

ATLANTA DREAM



ATLANTA DREAM TEAM DIRECTORY **Owners:** Dream Too LLC (Mary Brock and Kelly Loeffler) Chief Executive Officer: Ashley G. Preisinger General Manager & Head Coach: Fred Williams Assistant Coaches: Joe Ciampi and Julie Plank Director of Basketball Operations/Athletic Trainer: Kim Moseley Senior Director of Marking & Communications: Tonya Alleyne

| SERIES | FACTS | | | | | | | | |
|-----------|---------------------|---------------------------|------|---------------------|-----------------------------|-----------------------|------|--------------------|-----|
| Sun vs. E | Dream overall | | 10- | -11 | | Regular season series | 10-9 | Postseason | 0-2 |
| Sun vs. E | Dream home | | 8-3 | 3 | | Sun vs. Dream away | 2-8 | | |
| Sun larg | est margin of vi | ctory | 33 | at Connecticut (10 | 00-67, 5/17/08) | | | | |
| Sun high | est point total | | 109 | 9 at Connecticut (1 | 109-101, OT, 6/27/08) | | | | |
| Sun lowe | est point total | | 62 | at Connecticut (62 | 2-67, 6/14/09) | | | | |
| | st win at home | | | 23/12 (92-72) | | | | | |
| | st loss at home | | | 16/11 (89-84) | | | | | |
| | st win on the roa | | | 17/12 (75-73) | | | | | |
| | st loss on the roa | | | 2/12 (87-80) | | | | | |
| | largest margin | | | at Connecticut (94 | | | | | |
| | highest point to | | | 3 at Atlanta (108-1 | | | | | |
| Dream's | lowest point to | tal | 67, | twice (most recei | ntly at Connecticut (67-62, | 6/14/09)) | | | |
| ALL-TIM | 1E SERIES RE | SULTS | | | | | | | |
| HOME TEA | M IN BOLD | | 2010 | 5/21 | Atlanta, 97–82 | 2012 | 6/10 | Connecticut, 92-73 | |
| 2008 | 5/17 | Connecticut,100-67 | | 7/7 | Atlanta, 108-103 (01 |) | 6/17 | Connecticut, 75-73 | |
| | 6/27 | Connecticut, 109-101 (OT) | | 7/17 | Connecticut, 96-80 | | 9/2 | Atlanta, 87-80 | |
| | 8/29 | Connecticut, 98-72 | | 7/30 | Atlanta, 94-62 | | 9/23 | Connecticut, 92-72 | |
| 2009 | 6/14 | Atlanta, 67-62 | 2011 | 7/31 | Connecticut, 99-92 | | | | |
| | 6/27 | Connecticut, 82-68 | | 8/19 | Atlanta, 94-88 (OT) | | | | |
| | 7/7 | Atlanta, 72–67 | | 8/21 | Connecticut, 96-87 | | | | |
| | 9/11 | Atlanta, 88–64 | | 9/6 | Atlanta, 85-74 | | | | |
| | | | | 9/16 | Atlanta, 89-84* | | | | |
| | | | | 9/18 | Atlanta, 69-64* | | | | |
| | | | | | | | | | |

CHICAGO SKY



SKY TEAM DIRECTORY Principal Owner: Michael Alter Chairman and Minority Owner: Margaret Stender President & CEO: Adam Fox General Manager & Head Coach: Pokey Chatman Assistant Coaches: Jeff House and Christie Sides Athletic Trainer: Natalie Meckstroth Director of Media Relations: Will Steinberg

| Sun vs. Sky overall 18-9 Regular season series 18-9 Sun vs. Sky home 9-3 Sun vs. Sky away 9-6 Sun largest margin of victory 30 at Connecticut (91-61, 6/19/09) Sun vs. Sky away 9-6 Sun highest point total 102 at Chicago (102-97 (0T), 5/31/07) Sun lowest point total 65 at Chicago (73-65, 7/18/08) - Sun's last win at home 9/9/12 (82-77) - - - Sun's last win on the road 8/26/12 (83-72) - - | |
|--|---|
| Sun largest margin of victory 30 at Connecticut (91-61, 6/19/09) Sun highest point total 102 at Chicago (102-97 (0T), 5/31/07) Sun lowest point total 65 at Chicago (73-65, 7/18/08) Sun's last win at home 9/9/12 (82-77) Sun's last loss at home 8/26/12 (82-70) | |
| Sun highest point total 102 at Chicago (102-97 (0T), 5/31/07) Sun lowest point total 65 at Chicago (73-65, 7/18/08) Sun's last win at home 9/9/12 (82-77) Sun's last loss at home 8/26/12 (82-70) | |
| Sun lowest point total 65 at Chicago (73-65, 7/18/08) Sun's last win at home 9/9/12 (82-77) Sun's last loss at home 8/26/12 (82-70) | |
| Sun's last win at home 9/9/12 (82-77) Sun's last loss at home 8/26/12 (82-70) | |
| Sun's last loss at home 8/26/12 (82-70) | |
| | |
| Sun's last win on the road 8/28/12 (83-72) | |
| | |
| Sun's last loss on the road 6/25/11 (107-101 (20T) | |
| Sky largest margin of victory 13 at Connecticut (87-74, 6/17/07) | |
| Sky highest point total 107 at Chicago (107-101 (2 0T), 6/23/11) | |
| Sky lowest point total 56 at Connecticut (14-56, 7/31/07) | |
| ALL-TIME SERIES RESULTS | |
| HOME TEAM IN BOLD 2009 6/16 Chicago, 78-75 2012 7/13 Connecticut, 80-78 (0 |) |
| 2006 6/23 Connecticut, 84-79 6/19 Connecticut, 91-61 8/26 Chicago, 82-70 | |
| 7/20 Connecticut, 86-72 8/1 Chicago, 84-72 8/28 Connecticut, 83-72 | |
| 8/8 Connecticut, 85-59 2010 5/15 Connecticut, 74-61 9/9 Connecticut, 82-77 | |
| 2007 5/31 Connecticut, 102-97 (OT) 6/22 Chicago, 86-77 6/17 Chicago, 87-74 7/1 Chicago, 92-80 | |
| 7/31 Connecticut, 74-56 8/20 Connecticut, 78-71 | |
| 8/11 Connecticut, 88-66 2011 6/10 Chicago, 78-75 | |
| 2008 6/1 Connecticut, 75-73 6/19 Connecticut, 83-68 | |
| 7/18 Chicago, 73-65 6/23 Chicago, 107-101 (20T) | |
| 7/20 Connecticut, 74-67 7/26 Connecticut, 77-66 | |
| 9/5 Connecticut, 80-75 8/9 Connecticut, 69-58 | |

ConnecticutSun.com

QUICK FACTS

Arena: Phillips Arena (10,160) TV: FOX Sports South/SportsSouth www.AtlantaDream.net

OFFICE

225 Peachtree Street NE Peachtree Center-South Tower Suite 2400 Atlanta, GA 30303 Tel: 877-977-7729 Fax: 678-510-7489

| | cv | E A | СТ | C |
|-----|----|-----|----|---|
| uui | CK | FA | U | 3 |

Arena: Allstate Arena (7,000) TV · CN 1000 www.chicagosky.com

OFFICE

5500 W Howard St. Skokie, IL 60077 Tel: 312-828-9550 Fax: 312-828-9979



INDIANA

| INDIANA FEVER | | | | | |
|---|---|--|-------------------------------|--|--|
| Head Coach: Lin Di Assistant Coaches: Athletic Trainer: To | i i cer/General Manager: Kelly Krausł nn Mickie DeMoss and Stephanie Whit | TV: FOX Sports Indiana | dhouse (9,210) 12 Ir Te | DFFICE 25 S. Pennsylvania Street ndianapolis, IN 46204 el: 317-917-2500 ax: 317-917-2599 | |
| SERIES FACTS Sun vs. Fever overall Sun vs. Fever home Sun largest margin of victory Sun highest point total Sun's last win at home Sun's last win at home Sun's last win at home Sun's last loss at home Sun's last loss on the road Fever largest margin of victory Fever highest point total Fever lowest point total | 33-23 19-8 28 at Connecticut (8 46 at Connecticut (9 46 at Connecticut (7 10/5/12 (76-64) 10/1/12 (87-71) 6/8/12 (89-81) 10/8/12 (78-76) 34, at Indiana (95-6 95, at Indiana (95-6 55 twice, most rece | 5-85, 9/13/09) 5-46, 5/27/08) 1, 6/21/12) | s 29-19 14-15 | Postseason 4-4 | |
| ALL-TIME SERIES RESULTS HOME TEAM IN BOLD 2000 6/3 Orlando, 88-82 6/17 Indiana, 79-54 7/6 Orlando, 72-60 2001 6/18 Orlando, 72-60 2001 6/18 Orlando, 72-60 2001 6/18 Orlando, 72-60 2001 6/18 Orlando, 72-60 2002 6/11 Indiana, 74-60 8/14 Orlando, 78-72 2002 6/11 Indiana, 70-63 2003 6/20 Indiana, 70-63 2003 6/20 Indiana, 94-90 (201) 8/3 Connecticut, 72-52 2004 6/22 Connecticut, 65-58 8/25 Connecticut, 65-51 9/19 Connecticut, 65-61 9/19 Connecticut, 63-55 8/6 Connecticut, 64-53 8/25 Indiana, 64-53 8/25 Indiana, 64-53 | 2006 7/1 8/9 2007 6/22 6/25 8/4 8/15 8/23 8/25 2008 5/27 7/5 8/28 2009 7/2 7/19 7/19 7/19 7/30 9/13 2010 6/11 6/13 7/14 8/15 2011 6/25 | Connecticut, 76-66 Connecticut, 76-63 Indiana, 87-68 Connecticut, 78-74 Connecticut, 78-74 Connecticut, 77-74 Connecticut, 93-88 (307)* Indiana, 78-59* Indiana, 78-59* Indiana, 78-60 Indiana, 81-74 Connecticut, 84-58 Indiana, 81-74 Connecticut, 67-61 Indiana, 94-85 (0T) Connecticut, 67-61 Indiana, 77-67 Connecticut, 76-68 Indiana, 77-60 Indiana, 77-60 | 6/ 9/ 10 10 | /8 Connecticut, 89-81 /19 Connecticut, 88-85 (0T) /21 Indiana, 95-61 /19 Connecticut, 73-67 //5 Connecticut, 76-64* 0/8 Indiana, 78-76* //11 Indiana, 87-71* | |

LOS ANGELES SPARKS

SPARKS TEAM DIRECTORY Majority Investor: Williams Group Holdings LLC Executive Vice President and General Manager: Penny Toler Head Coach: Carol Ross Assistant Coaches: Sandy Brondello and Jim Lewis Athletic Trainer: Courtney Watson Director of Communications: Stacey Mitch

| Sun's last win at home Sun's last loss at home Sun's last win on the road Sun's last loss on the road Sparks' largest margin of Sparks' highest point tota Sparks' lowest point tota | t victory al | 6/28/11 (79-76) 6/13/12 (87-81) 8/3/11 (79-70) 9/14/12 (93-82) 21 at Los Angeles | s (98-93 OT, 6/13/08) | | | | |
|--|---|---|--|---|---|--|--|
| ALL-TIMESERIES RES HOME TEAM IN BOLD 1999 6/15 7/27 2000 7/25 2001 6/1 6/14 2002 7/22 2003 5/24 7/20 2004 5/27 6/14 | ULTS Orlando, 88-86 Los Angeles, 81-60 Los Angeles, 78-63 Los Angeles, 68-62 Los Angeles, 84-68 Los Angeles, 92-84 Los Angeles, 82-73 Connecticut, 76-73 Connecticut, 82-73 Los Angeles, 76-74 (OT) | 2005 6/20 8/9 2006 2007 5/26 7/7 2008 2009 7/14 2009 7/14 8/30 2010 2010 6/17 | Connecticut, 90-70 Connecticut, 64-51 Los Angeles, 82-70 Connecticut, 72-63 Los Angeles, 88-68 Connecticut, 110-89 Los Angeles, 98-93 (OT) Connecticut, 82-71 Los Angeles, 91-81 Connecticut, 78-75 Los Angeles, 89-80 | 2011 2012 | 6/28 8/3 6/13 9/14 | Connecticut, 79-76 Connecticut, 79-70 Los Angeles, 87-81 Los Angeles, 93-81 | |
| MINNESOTA LY | LYNX TEAM DIRECT Owner: Glen Taylor Executive Vice Presiden Head Coach: Cheryl Ree | t: Roger Griffith ve Petersen and Shelley Patterson huck Barta | Radio: KI TV: Fox S | FACTS rget Center (9,181) CI 106.1 FM ports North xbasketball.com | , | OFFICE 600 First Avenue North Minneapolis, MN 55403 Tel: 612-673-1600 Fax: 612-673-8367 | |
| SERIES FACTS Sun vs. Lynx overall Sun vs. Lynx home Sun largest margin of victor Sun highest point total Sun's last win at home Sun's last win at home Sun's last loss at home Sun's last loss on the road Lynx largest margin of victor Lynx highest point total Lynx lowest point total | | 14-12 9-4 29 at Connecticut (108 at Connecticut 52 at Connecticut (8/16/11 (108-79) 6/1/12 (86-80) 7/9/11 (90-67) 23 at Minnesota (11 49 at Orlando (71-4 | Sun vs. (108-79, 8/16/11) (108-79, 8/16/11) (68-52, 7/22/04) 0-67, 7/9/11) 11-103 (017), 8/3/10) | r season series Lynx away | 14-12 5-8 | | |
| ALL-TIME SERIES RESU HOME TEAM IN BOLD 1999 7/7 8/20 2000 6/8 6/15 2001 7/21 2002 6/29 2003 7/10 7/23 | Minnesota, 71-66 Orlando, 83-80 (0T) Minnesota, 71-57 Minnesota, 72-66 Orlando, 71-49 Minnesota, 83-75 Connecticut, 84-70 | 2005 6/30 7/17 2006 5/23 6/22 2007 6/13 7/17 2008 6/6 6/10 2009 8/7 | Connecticut, 71-56 Connecticut, 72-53 Connecticut, 81-69 Connecticut, 79-62 Minnesota, 77-73 (OT) Connecticut, 78-77 Connecticut, 75-66 Minnesota, 95-88 | 2011 2012 | 7/9 8/16 6/1 7/7 | Minnesota, 90–67 Connecticut, 108–79 Minnesota, 85–72 Connecticut, 86–80 | |



| | | 12.14 | | | | | |
|--|---|---|---|---|---|---|-----|
| erall home n of victo total total nome nome the road the road argin of v point total | ictory | 110 at Los Ange 60 at Los Ange 6/28/11 (79-76) 6/13/12 (87-81) 8/3/11 (79-70) 9/14/12 (93-82) 21 at Los Ange 98 at Los Ange | ut (87-61, 7/24/08) les (110-89, 7/7/07) les (81-60, 7/27/99) es (81-60, 7/27/99) es (98-93 OT, 6/13/08) ut (64-51, 8/9/05) | Sun vs. Sparks away | 5-9 | | |
| S RESUL | .TS | | | | | | |
|) | Orlando, 88-86 Los Angeles, 81-60 Los Angeles, 78-63 Los Angeles, 68-62 Los Angeles, 84-68 Los Angeles, 92-84 Los Angeles, 82-73 Connecticut, 76-73 Connecticut, 82-73 Los Angeles, 76-74 (OT) | 2005 6/20 8/9 2006 2007 5/26 7/7 2008 2009 7/14 2009 7/14 8/30 2010 2010 6/17 7/24 2010 | Connecticut, 90-7 Connecticut, 64- Los Angeles, 82-7 Connecticut, 72-6 Los Angeles, 88-6 Connecticut, 710-6 Los Angeles, 98-7 Connecticut, 87-7 Los Angeles, 91-8 Connecticut, 78-75 Los Angeles, 89-8 | 51 70 2012 53 88 89 99 (0T) 61 71 81 5 | 6/28 8/3 6/13 9/14 | Connecticut, 79-76 Connecticut, 79-70 Los Angeles, 87-81 Los Angeles, 93-81 | |
| A LYN | X | | | | | | |
| Y | LYNX TEAM DIRECTOF Owner: Glen Taylor Executive Vice President: R Head Coach: Cheryl Reeve Assistant Coaches: Jim Pete Head Athletic Trainer: Chuc Public Relations Manager: / | oger Griffith ersen and Shelley Patters k Barta | | QUICK FACTS Arena: Target Center (9,181) Radio: KLCI 106.1 FM TV: Fox Sports North www.lynxbasketball.com | | OFFICE 600 First Avenue North Minneapolis, MN 55403 Tel: 612-673-1600 Fax: 612-673-8367 | |
| of victory otal tal me me road road n of victory total otal | , | 108 at Connectic 52 at Connecticu 8/16/11 (108-79) 6/1/12 (85-72) 7/7/12 (86-80) 7/9/11 (90-67) 23 at Minnesota | (111-103 (OT), 8/3/10) | Regular season series Sun vs. Lynx away | 14-12 5-8 | | |
| S RESUL | TS | | | | | | |
| 1 | Minnesota, 71-66 Orlando, 83-80 (OT) Minnesota, 71-57 Minnesota, 72-66 Orlando, 71-49 Minnesota, 67-59 Minnesota, 83-75 Connecticut, 84-70 Minnesota, 66-63 Minnesota, 68-52 | 2005 6/30 7/17 7/17 2006 5/23 6/22 6/13 7/17 2008 2009 8/7 8/72 2010 2010 5/27 8/3 8/3 | Connecticut, 71-5 Connecticut, 72-53 Connecticut, 81-65 Minnesota, 77-73 Connecticut, 78-7 Connecticut, 78-7 Connecticut, 75-61 Minnesota, 95-88 Connecticut, 95-98 Connecticut, 105- Minnesota, 111-10 | 3 2012 52 (0T) 19 77 6 4 - 79 | 7/9 8/16 6/1 7/7 | Minnesota, 90-67 Connecticut, 108-79 Minnesota, 85-72 Connecticut, 86-80 | |
| itS | un.com | | | | | 2013 MEDIA GUIDE | 199 |

| | 1.1 | | |
|--|---------|------|--|
| | | RESU | |
| | | | |
| | | | |

| | 110 at Los Angele 60 at Los Angele 6/28/11 (79-76) 6/13/12 (87-81) 8/3/11 (79-70) 9/14/12 (93-82) 21 at Los Angele 98 at Los Angele | t (87-61, 7/24/08) 25 (110-89, 7/7/07) 25 (81-60, 7/27/99) 26 (81-60, 7/27/99) 26 (98-93 07, 6/13/08) | . Sparks away | 5-9 | | |
|---|---|--|---|---|--|--|
| IS Orlando, 88-86 Los Angeles, 81-60 Los Angeles, 78-63 Los Angeles, 68-62 Los Angeles, 84-68 Los Angeles, 92-84 Los Angeles, 82-73 Connecticut, 76-73 Connecticut, 76-73 Los Angeles, 76-74 (OT) | 2005 6/20 8/9 2006 2007 5/26 7/7 2008 2009 7/14 8/50 2010 2010 6/17 7/24 8/50 | Connecticut, 90-70 Connecticut, 64-51 Los Angeles, 82-70 Connecticut, 72-63 Los Angeles, 88-68 Connecticut, 110-89 Los Angeles, 98-93 (OT) Connecticut, 82-71 Los Angeles, 91-81 Connecticut, 78-75 Los Angeles, 89-80 | 2011 2012 | 6/28 8/3 6/13 9/14 | Connecticut, 79-76 Connecticut, 79-70 Los Angeles, 87-81 Los Angeles, 93-81 | |
| LYNX TEAM DIRECT Owner: Glen Taylor Executive Vice President Head Coach: Cheryl Reev Assistant Coaches: Jim P Head Athletic Trainer: Cf | : Roger Griffith re etersen and Shelley Pattersc nuck Barta | Arena: Ta Radio: KI TV: Fox S | irget Center (9,181) .Cl 106.1 FM ports North | | OFFICE 600 First Avenue North Minneapolis, MN 55403 Tei: 612-673-600 Fax: 612-673-8367 | |
| , | 108 at Connecticul 52 at Connecticut 8/16/11 (108-79) 6/1/12 (85-72) 7/7/12 (86-80) 7/9/11 (90-67) 23 at Minnesota (1 111 at Minnesota (1 | Sun vs. (108-79, 8/16/11) (108-79, 8/16/11) (68-52, 7/22/04) 90-67, 7/9/11) 111-103 (0T), 8/3/10) | | 14-12 5-8 | | |
| TS Minnesota, 71-66 Orlando, 83-80 (OT) Minnesota, 71-57 Minnesota, 72-66 Orlando, 71-49 Minnesota, 67-59 Minnesota, 83-75 Connecticut, 84-70 Minnesota, 66-63 Minnesota, 68-52 | 2005 6/30 7/17 2006 5/23 6/22 2007 6/13 7/17 2008 6/6 6/10 2009 8/7 8/22 2010 5/27 8/3 | Connecticut, 71-56 Connecticut, 72-53 Connecticut, 81-69 Connecticut, 81-69 Connecticut, 84-79 Connecticut, 82-77 Connecticut, 75-66 Minnesota, 95-88 Connecticut, 98-94 Connecticut, 98-94 Connecticut, 105-79 Minnesota, 111-103 (01) | 2011 2012 | 7/9 8/16 6/1 7/7 | Minnesola, 90-67 Connecticut, 108-79 Minnesota, 85-72 Connecticut, 86-80 | |
| | Los Angeles, 81-60 Los Angeles, 78-63 Los Angeles, 68-62 Los Angeles, 84-68 Los Angeles, 84-68 Los Angeles, 82-73 Connecticut, 76-73 Connecticut, 82-73 Los Angeles, 76-74 (OT) | ry 7-5 26 at Connecticu. 110 at Los Angele 60 at Los Angele 60 at Los Angele 60 at Los Angele 613/12 (87-81) 8/3/11 (79-70) 9/14/12 (93-82) ictory 21 at Los Angele 98 at Los Angeles 98 at Los Angeles 97 at Connecticu. Us Angeles, 81-60 Los Angeles, 84-68 Los Angeles, 84-68 Los Angeles, 84-68 Los Angeles, 82-73 Los Angeles, 82-73 Los Angeles, 82-73 Los Angeles, 82-73 Los Angeles, 76-74 (OT) 2006 7/7 2010 7/74 Connecticut. 76-73 2010 7/74 Connecticut. 76-73 2010 6/17 Los Angeles, 76-74 (OT) VX I LYNX TEAM DIRECTORY Angeles, 76-74 (OT) 2010 2010 6/17 7/24 VX I I I V I < | ry 7-5 26 at Connecticut (87-61, 7/24/08) 10 at Los Angeles (81-60, 7/27/99) 6/28/11 (97-6) 6/13/12 (87-80) 8/3/11 (79-70) 9/4/12 (87-82) 21 at Los Angeles (81-60, 7/27/99) 9/8 at Los Angeles (81-60) Los Angeles, 81-60 Los Angeles, 81-60 Los Angeles, 81-60 Los Angeles, 82-70 Los Angeles, 82-70 Los Angeles, 92-84 Los Angeles, 92-84 Los Angeles, 92-84 Los Angeles, 92-84 Connecticut, 76-73 Los Angeles, 92-94 Los Angeles, 93-90 I/14 Connecticut, 76-73 Los Angeles, 93-90 I/14 Connecticut, 76-73 Los Angeles, 93-90 I/14 Connecticut, 72-73 Los Angeles, 93-90 I/14 Los Angeles, 93-90 I/14 Connecticut, 72-73 Los Angeles, 93-90 I/14 Connecticut, 72-73 Los Angeles, 93-90 I/12 Los Angeles, 93-90 I/12 Los Angeles, 93-90 I/12 Los Angeles, 93-90 I/12 Connecticut, 72-73 Connecticut, 72-50 Connecticut, 72-50 Connect | ry 7-5 26 at Connecticut (87-61, 7/24/08) ID at Los Angeles (10-89, 7/707) 60 at Los Angeles (10-80, 7/709) 67/2712 (87-87) 8/3/17 (79-70) 9/14/12 (93-82) 21 at Los Angeles (88-60, 7/27/99) 9/4/12 (93-82) 21 at Los Angeles (88-70, 7/27/99) 9/4/12 (93-82) 21 at Los Angeles (88-70, 7/27/99) 9/4/12 (93-82) 21 at Los Angeles (88-70, 7/27/99) 9/4/12 (93-82) 21 at Los Angeles (83-70, 2011 Los Angeles, 87-60 Los Angeles, 87-60 Los Angeles, 87-60 Los Angeles, 87-60 Los Angeles, 87-60 Los Angeles, 87-61 Los Angeles, 87-62 Los Angeles, 87-73 Los Angeles, 87-73 Los Angeles, 76-74 (017) 2010 6/17 Los Angeles, 97-81 Los Angeles, 76-74 (017) 2010 6/17 Los Angeles, 97-80 Los Angeles, 98-90 Connecticut, 78-75 Los Angeles, 97-91 Los Angeles, 97-91 Los Angeles, 76-74 (017) 2010 6/17 Los Angeles, 98-90 Cull (K FACTS Arena: Target Center (9,180) Resolution, 78-75 Los Angeles, 76-74 (017) 2010 6/17 Los Angeles, 87-81 Los Angeles, 76-74 (017) 2010 6/17 Los Angeles, 76-74 (017) 2010 6/17 Los Angeles, 87-80 Cull (K FACTS Arena: Target Center (9,180) Resolution, 78-75 Los Angeles, 76-74 (017) 2010 6/17 Los Angeles, 77-70 6/17 Los Angeles, 77-70 6/17 Los Angeles, 77-70 6/17 Los Angeles, 77-70 6/17 Los Angeles, 77-70 6/17 Los Angeles, 77-75 2010 7/77 Lonnecticut, 77-75 2010 7/77 Lonnecticut, 77-75 2011 7/77 Lonnecticut, 77-75 2011 7/77 Lonnecticut, 77-75 2012 7/77 Lonnecticut, 77-75 2014 7/77 Lonnecticut, 77-75 2015 7/77 Lonnecticut, 77-75 2017 7/77 Lonnecticut, 77-75 2018 7/77 Lonnecticut, 77-75 2019 7/77 Lonnecticut, 77-75 2019 7/77 Lonnecticut, 78-75 2010 7/77 Lonnecticut, 78-75 2010 7/77 Lonnecticut, 78-75 2010 7/77 Lonnecticut, 78-75 2011 7/77 Lonnecticut, 78-75 2011 7/77 Lonnecticut, 78-75 2011 7/77 Lonnecticut, 78-75 2011 7/77 Lonnecticut, 78-75 2011 7/77 Lonnecticut, 78-75 2011 7/77 Lonnecticu | ry 7-5 E at Connecticut (87-61, 17/4/08) 5 at Connecticut (87-61, 17/4/08) 5 at Connecticut (87-61, 17/4/08) 5 at Connecticut (87-61, 17/4/09) 60 at Los Angeles (87-60, 17/27/99) 90 at Los Angeles (87-60, 17/27/99) 97/4 2011 6/28 8/3 6/3 9/14 Los Angeles, 87-60 Los Angeles, 87-63 Los Angeles, 87-63 Los Angeles, 87-63 Los Angeles, 87-73 Los Angeles, 87-73 Los Angeles, 87-73 Los Angeles, 87-73 Los Angeles, 87-73 Los Angeles, 87-73 Los Angeles, 87-74 (07) 2010 6/71 Connecticut, 77-75 R0 at Los Angeles, 87-70 R0 at Los Angeles, 87-80 R0 at Los Angeles, 8 | Y Zo at Connection (27-6), 7/24/08) IVI at Los Angeles (216-90, 7/27/99) 6/28/11 (29-70) 9/44/12 (29-842) 9/44/12 (29-842) 9/44/14 (29-84) 9/44/14 |



ConnecticutSun.com

Con



QUICK FACTS

Arena: STAPLES Center (13,154) TV: Time Warner Cable SportsNet www.lasparks.com

OFFICE 865 S. Figueroa St. #104 Los Angeles, CA 90017 Tel: 213-929-1300 Fax: 213-929-1325

NEW YORK

| NEV | YORK LIB | ERTY | | | | | | | | |
|--|--|---|---|--|---|--------------|----------------------------------|--|--|--|
| | EFER. | LIBERTY TEAM DIRE Owner: James Dolan Head Coach and General N Assistant Coaches: Taj McV Athletic Trainer: Laura Rar Manager, Communication | lanager: Bill Laimbeer Villiams-Franklin and Bar nus | bara Farris | QUICK FACTS Arena: Prudential Cen TV: MSG Network www.nyliberty.com | ter (18,500) | Two Pen New Yor Tel: 212-5 | Square Garden nsylvania Plaza, 14 k, NY 10121-0091 564-9622 465-6250 | th floor | |
| SERIES | FACTS | | | | | | | | | |
| Regular 5-2Sun Ii Sun high Sun lowe Sun's las Sun's las Sun's las Liberty I Liberty I Liberty I | iberty overall season series argest margin of vi est point total t sip point total t win at home t loss at home t loss at home t loss on the road t loss on the road regest margin of vi ighest point total | ictory | 97 at Connecticu 51 at Orlando (55 9/27/12 (65-60) 7/20/10 (82-74) 9/29/12 (75-62) 8/16/12 (79-66) 26 at New York (90 at New York (| 90-64, 7/1/03) | Home 19-9 | Away 11-15 | | Post season series | 5-2 | |
| | IE SERIES RESU M in Bold | LIS | | | | | | | | |
| 1999 | 7/20 | New York. 61–56 | 2005 | 7/7 7/28 | New York, 89–79 Connecticut, 73–70 | | 2010 | 6/4 6/27 | Connecticut, 75–68 New York, 77–68 | |
| 2000 | 7/29 8/1 8/9 7/1 7/14 8/4 | New York, 37-55 (OT) New York, 73-65 (OT) New York, 80-75 Orlando, 69-57 New York, 55-51 New York, 70-57 | 2006 | 8/2 8/20 5/20 6/7 7/24 8/1 | Connecticut, 72-70 Connecticut, 72-65 New York, 64-58 Connecticut, 91-74 Connecticut, 75-60 Connecticut, 89-71 Connecticut, 66-52 | | 2011 | 7/20 8/1 8/22 7/15 7/19 8/18 | New York, 82-74 (OT) New York, 82-74 (OT) New York, 82-87 (OT) Connecticut, 68-59 Connecticut, 85-79 New York, 84-81 (OT) | |
| 2001 2002 | 6/25 6/30 8/10 6/18 | Orlando, 67-54 New York, 72-60 New York, 77-67 Orlando, 71-62 | 2007 | 6/20 7/26 7/29 8/17 | New York, 76-73 Connecticut, 79-75 Connecticut, 67-61 New York, 74-66 | | 2012 | 9/11 5/19 5/20 6/15 | Connecticut, 69–63 Connecticut, 78–73 Connecticut, 78–73 Connecticut, 92–77 Connecticut, 97–55 | |
| 2003 | 6/23 8/13 7/1 7/6 8/12 | Orlando, 77-65 Orlando, 70-63 New York, 90-64 Connecticut, 62-58 New York, 74-73 | 2008 | 5/18 5/30 7/15 9/18 9/20 | Connecticut, 77-63 Connecticut, 89-84 New York, 77-71 New York, 72-63* Connecticut, 73-70* | | | 8/16 8/18 9/27 9/29 | New York, 79-66 Connecticut, 85-74 Connecticut, 65-60* Connecticut, 75-62* | |
| 2004 | 8/16 7/31 9/3 9/10 9/17 10/1 10/3 | Connecticut, 84-71 New York, 80-66 Connecticut, 61-43 Connecticut, 77-66 New York, 69-66 Connecticut, 61-51* Connecticut, 60-57* | 2009 | 9/22 6/7 8/19 8/21 9/4 | New York, 66-62* Connecticut, 66-57 Connecticut, 74-69 New York, 85-83 (OT) Connecticut, 88-85 (OT) | | | | | |

PHOENIX MERCURY

| Medianti | Vice President: Ann Mey Head Coach and Genera Assistant Coaches: Julie Athletic Trainer: Tamara | rating Officer: Amber Cox rers Drysdale I Manager: Corey Gaines Hairgrove and Earl Cureton | QUICK FACTS Arena: US Airways Center (10,746) TV: Fox Sports Arizona www.phoenixmercury.com | 2 P T | DFFICE 01 East Jefferson Street thoenix, AZ 85004 el: 602-379-7900 ax: 602-379-7540 | |
|--|---|---|---|----------------------|---|---|
| SERIES FACTS | | 17.12 | Cup us Marsury hama | 0.4 | Cup up Mangung | |
| Regular season series: Sun largest margin of vi Sun highest point total Sun lowest point total Sun's last win at home Sun's last loss at home Sun's last loss on the ro Sun's last loss on the ro Mercury largest margin Mercury highest point to | ad ad of victory otal tal | 13-12 22 at Phoenix (100-78, 9/12/12) 109 at Phoenix (111-109 201, 7/6/07) 58 at Connecticut (65-58, 5/22/04) 8/26/11 (95-92) 9/12/12 (100-78) 9/12/12 (100-78) 8/29/09 (95-84) 21 at Phoenix (102-81, 6/18/08) 111 at Phoenix (111-109, 7/6/07) 65 at Connecticut (5/22/04, 65-58) | Sun vs. Mercury home | 8-4 | Sun vs. Mercury | away 5-8 |
| ALL-TIME SERIES RE | ESULTS | 2005 5/20 | Connecticut OF CO | 2010 |) 6/20 | Connecticut, 96-94 |
| HOME TEAM IN BOLD 1999 6/21 7/23 2000 8/1 2001 6/16 8/5 2002 7/6 2003 7/19 | Orlando, 80-76 Phoenix, 73-67 Phoenix, 84-77 Phoenix, 72-68 Orlando, 78-69 Orlando, 72-70 Connecticut, 75-67 | 2005 5/28 6/25 2006 6/16 7/8 2007 6/2 7/6 2008 6/18 6/29 | Connecticut, 85-68 Connecticut, 77-69 Phoenix, 91-86 Connecticut, 82-77 Connecticut, 76-67 Phoenix, 111-109 (20T) Phoenix, 102-81 Phoenix, 87-80 | 2011 2011 2012 | 6/25 8/7 8/26 | Connecticut, 96-95 (OT) Connecticut, 96-95 (OT) Connecticut, 95-92 Phoenix, 91-82 Connecticut, 100-78 |
| 2004 5/22 6/9 | Phoenix, 65-58 Phoenix, 75-59 | 2009 7/28 8/29 | Phoenix, 95-80 Phoenix, 95-84 | | | |
| SAW AWLUW | O SILVER STARS | | | | | |
| SAW ANTONI | O SILVER STARS SILVER STARS TEAL Owner: Spurts Sports & Head Coach and Genera Assistant Coaches: Stew Athletic Trainer: LaTonya Public Relations Manage | Entertainment I Manager: Dan Hughes 2 Shuman and Vickie Johnson a Holley | QUICK FACTS Arena: AT&T Center (18,797) Radio: Ticket 760 AM TV: KABB (Fox, Channel 29) www.sasilverstars.com | C S T | DFFICE Ine AT&T Center an Antonio, TX 78219 el: 210-444-5000 ax: 210-444-5699 | |
| SAN ANTONI | SILVER STARS TEAL Owner: Spurts Sports & Head Coach and Genera Assistant Coaches: Stew Athletic Trainer: LaTonya | Entertainment I Manager: Dan Hughes 2 Shuman and Vickie Johnson a Holley | Arena: AT&T Center (18,797) Radio: Ticket 760 AM TV: KABB (Fox, Channel 29) | C S T | one AT&T Center an Antonio, TX 78219 el: 210-444-5000 | |
| States | SILVER STARS TEAL Owner: Spurts Sports & Head Coach and Genera Assistant Coaches: Stev Athletic Trainer: LaTony; Public Relations Managu all: e: ictory | Entertainment I Manager: Dan Hughes 2 Shuman and Vickie Johnson a Holley | Arena: AT&T Center (18,797) Radio: Ticket 760 AM TV: KABB (Fox, Channel 29) www.sasilverstars.com | C S T | one AT&T Center an Antonio, TX 78219 el: 210-444-5000 | |
| SUP Stars over Superson of the stars over Sun vs. Silver Stars over Sun vs. Silver Stars over Sun s. Silver Stars hom Sun largest margin of vi Sun highest point total Sun lowest point total Sun's last win at home Sun's last win at home Sun's last win at home Sun's last win on the roo Sun's last win on the roo Sun's last surgest marging Silver Stars largest marging Silver Stars highest point | SILVER STARS TEAL Owner: Spurts Sports & Head Coach and Genera Assistant Coaches: Stev Athletic Trainer: LaTony; Public Relations Manage | Entertainment I Manager: Dan Hughes 2 Shuman and Vickie Johnson 3 Holley er: Lindsey Campbell 14-11 8-4 19 at San Antonio (83-64, 6/1/03) 88 at Utah (88-80, 6/13/00) 58 at Connecticut (6/23/07) 5/25/12 (83-79) 8/11/11 (72-59) 8/30/12 (84-73) 8/30/12 (84- | Arena: AT&T Center (18,797) Radio: Ticket 760 AM TV: KABB (Fox, Channel 29) www.sasilverstars.com | C S T F | one AT&T Center an Antonio, TX 78219 el: 210-444-5000 | |



| Marshus | MERCURY TEAM DIRECTO President and Chief Operating O Vice President: Ann Meyers Drys Head Coach and General Manage Assistant Coaches: Julie Hairgrow Athletic Trainer: Tamara Poole Communications and Operations | fficer: Amber Cox Iale r: Corey Gaines e and Earl Cureton | QUICK FACTS Arena: US Airways Center (10,7 TV: Fox Sports Arizona www.phoenixmercury.com | Phoe Tel: 6 | CE sst Jefferson Street nix, AZ 85004 02-379-7900 002-379-7540 | |
|--|--|---|---|---------------------------|--|--|
| SERIES FACTS Regular season series: Sun largest margin of victory Sun highest point total Sun lowest point total Sun's last win at home Sun's last win at home Sun's last loss on the road Mercury largest margin of vi Mercury highest point total Mercury lowest point total | | 13-12 22 at Phoenix (100-78, 9/12/12) 109 at Phoenix (111-109 20T, 7/6/07) 58 at Connecticut (65-58, 5/22/04) 8/26/11 (95-92) 9/1/12 (91-82) 9/12/12 (100-78) 8/29/09 (95-84) 21 at Phoenix (102-81, 6/18/08) 111 at Phoenix (111-109, 7/6/07) 65 at Connecticut (5/22/04, 65-58) | Sun vs. Mercury home | 8-4 | Sun vs. Mercury aw | yay 5-8 |
| ALL-TIME SERIES RESUI HOME TEAM IN BOLD 1/23 2000 8/1 2001 6/16 8/5 2002 7/6 2003 7/19 2004 5/22 6/9 | Orlando, 80-76 Phoenix, 73-67 Phoenix, 73-67 Phoenix, 72-68 Orlando, 78-69 Orlando, 72-70 Connecticut, 75-67 Phoenix, 65-58 Phoenix, 75-59 | 2005 5/28 6/25 2006 6/16 7/8 2007 6/2 7/6 2008 6/18 6/29 2009 7 /28 8/29 | Connecticut, 85-68 Connecticut, 77-69 Phoenix, 91-86 Connecticut, 82-77 Connecticut, 76-67 Phoenix, 111-109 (20T) Phoenix, 102-81 Phoenix, 95-80 Phoenix, 95-84 | 2010 2011 2012 | 6/20 6/25 8/7 8/26 9/7 9/12 | Connecticut, 96-94 Connecticut, 82-79 Connecticut, 96-95 (OT) Connecticut, 95-92 Phoenix, 91-82 Connecticut, 100-78 |
| SAN ANTONIO S | SILVER STARS TEAM DIRE | CTORY | QUICK FACTS | OFFI | Œ | |
| States and the second s | Owner: Spurts Sports & Entertain Head Coach and General Manage Assistant Coaches: Steve Shuma Athletic Trainer: LaTonya Holley Public Relations Manager: Lindso | rr: Dan Hughes n and Vickie Johnson | Arena: AT&T Center (18,797) Radio: Ticket 760 AM TV: KABB (Fox, Channel 29) www.sasilverstars.com | One A San A Tel: 21 | T&T Center ntonio, TX 78219 10-444-5000 10-444-5699 | |
| Sur vs. Silver Stars overall: Sun vs. Silver Stars overall: Sun vs. Silver Stars home: Sun largest margin of victory Sun highest point total Sun's last win at home Sun's last win at home Sun's last win at home Sun's last win on the road Sur's last win on the road Sur's last stars at argest margin of Silver Stars largest margin of Silver Stars largest margin of Silver Stars lowest point tota | Head Coach and General Manage Assistant Coaches: Steve Shuma Athletic Trainer: LaTonya Holley Public Relations Manager: Linds di Steter State St | rr: Dan Hughes n and Vickie Johnson | Radio: Ticket 760 AM TV: KABB (Fox, Channel 29) www.sasilverstars.com | One A San A Tel: 21 | ntonio, TX 78219 10-444-5000 | |



ConnecticutSun.com

ConnecticutSun.com

PHOENIX - SAN ANTONIO



SEATTLE

| SE/ | TTLE STOR | Μ | | | | | | | | |
|---|--|--|---|--|--|-------------|----------------------|---|---|---------------------------------------|
| Ś | | STORM TEAM DIRECT Owner: Force 10 Hoops, LLC President & CED: Karen Bry Head Coach & General Man Assistant Coaches: Jenny B Athletic Trainer: Tom Spen Manager, Media Relations: | ant ager: Brian Agler oucek and Nancy Darsch :er | | QUICK FACTS Arena: KeyArena at Seattle Cente Radio: KPTK 1090 AM TV: KONG 6/16 www.stormbasketball.com | er (9,686) | Seattle, W | 7-WNBA (5622) | | |
| Sun vs. Sun vs. Sun larg Sun higi Sun low Sun's la Sun's la Sun's la Storm la Storm la | Storm overall: Storm home:. Jest margin of victory hest point total est point total st win at home st loss at home st loss on the road st loss on the road argest margin of victi ighest point total | Dry | 92 at Seattle (92 60 at Seattle (60 7/1/11 (75-70) 7/1/12 (89-83) 9/16/12 (60-58) 8/5/11 (81-79) 12 at Seattle (85 95 at Seattle (95 | -58, 9/16/12) -74, 8/27/09) -86, 6/22/05) | Regular season: Sun vs. Storm away: sut (64-53, 8/13/09) | 13-1 4-9 |) | | Postseason | 1-2 |
| | <mark>ME SERIES RESUI</mark> Am in Bold | <u>.TS</u> | | | | | | | | |
| 2000 2001 2002 2003 2004 | 7/8 6/12 6/27 7/125 7/17 6/11 9/12 10/8 10/10 10/12 | Orlando, 64-53 Seattle, 70-63 Seattle, 73-71 Seattle, 67-65 Seattle, 67-65 Connecticut, 71-64 Connecticut, 68-64* Seattle, 67-65* Seattle, 74-60* | 2005 2006 2007 2008 2009 | 6/7 6/22 6/9 7/16 7/11 7/20 6/16 8/31 8/13 8/13 8/27 | Connecticut, 81-69 Seattle, 95-86 Connecticut, 85-81 Connecticut, 92-83 Connecticut, 76-63 Connecticut, 76-63 Connecticut, 74-67 Connecticut, 80-76 Connecticut, 80-76 Seattle, 86-74 | | 2010 2011 2012 | 8/5 8/13 7/1 8/5 7/1 9/16 | Seattle, 8 Connectic Connectic Seattle, 8 Seattle, 8 Connectic | ut, 88-68 ut, 75-70 I-79 -83 |

TULSA SHOCK



SHOCK TEAM DIRECTORY Majority Owners: Bill Cameron and David Box President: Steve Swetoha Head Coach: Gary Kloppenburg Assistant Coaches: Kathy McConnell-Miller and Jason Glover Athletic Trainer: Allison Russell Director of Media and Community Relations: Aimee Cooper

| SERIE | S FACTS | | | | | | | |
|---|------------------------------------|--|---|---|---|--------------|------------------------------|--|
| Sun vs. Shock overall Sun vs. Shock home Sun largest margin of victory Sun highest point total Sun lowest point total Sun's last win at home Sun's last win at home Sun's last loss at home Sun's last loss on the road Shock largest margin of victory Shock highest point total Shock lowest point total | | 24-28 14-13 29 at Orlando (9 101 at Tulsa (101 50 at Detroit (6 8/21/12 (82-80 (8/25/09 (90-70) 7/6/12 (86-75) 8/28/11 (83-72) 28 at Connecticu 103 at Detroit (1 58 at Orlando (7 | -89, 6/29/10) 5-50, 7/8/03) 0T)) it (90-62, 8/17/1 03-89, 6/5/03) | Regular Season Series Sun vs. Shock away 0) | 21-24 10-15 | | Postseason 3-4 | |
| | AM IN BOLD | | | | | | | |
| 1999 | 6/17 7/12 8/18 8/21 | Detroit, 79-74 Detroit, 76-67 Orlando, 93-81 Detroit, 74-68 | 2004 | 6/6 6/25 6/27 7/21 | Detroit, 74-73 Connecticut, 71-67 (OT) Connecticut, 74-72 Connecticut, 78-68 | 2007 | 6/10 6/15 6/27 7/24 | Detroit, 79-74 Detroit, 75-72 Detroit, 77-74 Detroit, 92-88 |
| 2000 | 7/9 7/19 8/6 | Orlando, 68-62 Orlando, 88-78 Orlando, 92-63 | 2005 | 5/21 6/18 7/20 | Detroit, 78-67 Connecticut, 73-63 Detroit, 66-57 | 2008 | 6/24 6/27 7/8 | Connecticut, 85-68 Detroit, 70-61 Detroit, 88-82 |
| 2001 | 6/5 7/8 7/29 | Orlando, 92-71 Orlando, 73-67 Detroit, 64-62 | | 7/30 8/31 9/2 | Detroit, 75-66 Connecticut, 73-62* Connecticut, 75-67* | 2009 | 7/5 7/11 8/2 | Connecticut, 95-92 (C Detroit, 79-77 (OT) Connecticut, 83-65 |
| 2002 | 5/30 6/21 8/11 | Orlando, 80-66 Orlando, 80-59 Orlando, 71-58 | 2006 | 5/27 6/30 8/13 | Detroit, 77-73 (OT) Detroit, 70-64 Detroit, 88-65 | 2010 | 8/25 6/29 8/17 | Detroit, 90-70 Connecticut, 101-89 Connecticut, 90-62 |
| 2003 | 6/5 6/22 7/8 | Detroit, 103-89 Detroit, 82-73 (OT) Detroit, 66-50 | | 8/24 8/26 8/27 | Detroit, 70-59* Connecticut, 77-68* Detroit, 79-55* | 2011 2012 | 6/12 8/28 7/6 | Connecticut, 90-79 Tulsa, 83-72 Connecticut, 86-75 |
| | 8/5 | Detroit, 78-61 | | | | | 8/21 | Connecticut, 82-80 (|

| 1/19 | Ulidiiu0, 00-70 | |
|------|---------------------|------|
| 8/6 | Orlando, 92–63 | |
| 6/5 | Orlando, 92-71 | |
| 7/8 | Orlando, 73–67 | |
| 7/29 | Detroit, 64–62 | |
| 5/30 | Orlando, 80-66 | 2006 |
| 6/21 | Orlando, 80-59 | |
| 8/11 | Orlando, 71–58 | |
| 6/5 | Detroit, 103-89 | |
| 6/22 | Detroit, 82-73 (OT) | |
| 7/8 | Detroit, 66-50 | |
| 8/5 | Detroit, 78-61 | |
| 9/5 | Detroit, 73-63* | |
| 9/7 | Detroit, 79-73* | |
| | | |





QUICK FACTS

Arena: BOK Center (19,199) www.tulsashock.net

OFFICE

1 West 3rd Street, Suite 1100 Tulsa, OK 74103 Tel: 918-949-9700



WASHINGTON

WASHINGTON MYSTICS



MYSTICS TEAM DIRECTORY Owner: Monumental Sports and Entertainment Head Coach and General Manager: Mike Thibault Assistant Coaches: Marianne Stanley and Eric Thibault Athletic Trainer: Navin Hettiarachchi

QUICK FACTS Arena: Verizon Center 20,000 TV: Comcast SportsNet www.washingtonmystics.com Director of Corporate and Mystics Communication: Ketsia Colimon

OFFICE 601 F Street NW Washington, DC 20004 Tel: 202-527-7540 Fax: 202-527-7539

SERIES FACTS

| iun vs. Mystics overall40-18iun vs. Mystics home25-5iun's largest margin of victory34 at Connecticut (81-iun's highest point total96 at Connecticut (48-iun's last point total45 at Connecticut (48-iun's last loss at home6/6/09 (82-70)iun's last loss at home6/6/09 (82-70)iun's last loss on the road8/10/10 (84-74)Mystics largest margin of victory26 at Washington (92fystics highest point total93 at Washington (93fystics lowest point total47 at Connecticut (81- | 6-67, 8/9/09) 3-45, 8/1/03) 2-66, 5/31/00) 3-82, 6/1/02) | 36-17 15-13 | Postseason | 4-1 |
|--|---|----------------|------------|-----|
|--|---|----------------|------------|-----|

| HOME TE | AM IN BOLD | | 2004 | <i>c</i> // | 6 II I 70 67 | 2000 | | |
|---------|------------|--------------------|------|-------------|---------------------|------|------|-----------------------|
| | | | 2004 | 6/4 | Connecticut, 72-63 | 2008 | 6/8 | Connecticut, 87–79 |
| 999 | 6/19 | Orlando, 73-68 | | 6/20 | Connecticut, 75–65 | | 7/13 | Washington, 69–64 |
| | 7/19 | Orlando, 77-52 | | 6/30 | Connecticut, 78–69 | | 7/27 | Connecticut, 82-60 |
| | 8/5 | Washington, 72–68 | | 7/30 | Washington, 69–68 | | 9/13 | Connecticut, 87-81 |
| | 8/15 | Orlando, 81–54 | | 9/25 | Washington, 67–59* | 2009 | 6/6 | Washington. 82-70 |
| 000 | 5/31 | Washington, 92–66 | | 9/27 | Connecticut, 80-70* | | 8/9 | Connecticut, 96-67 |
| | 7/21 | Washington, 61–59 | | 9/29 | Connecticut, 76–56* | | 8/14 | Washington, 91-89 (20 |
| | 8/7 | Orlando, 65-57 | 2005 | 5/22 | Connecticut, 69-67 | 2010 | 5/23 | Connecticut, 80-65 |
| 001 | 6/23 | Orlando, 67-59 | | 8/11 | Connecticut, 80-65 | | 5/30 | Washington, 69-65 |
| | 7/1 | Washington, 76–64 | | 8/14 | Connecticut, 80-77 | | 1/27 | Connecticut, 88-78 |
| | 7/24 | Orlando, 71-63 | | 8/26 | Connecticut, 81-47 | | 8/8 | Connecticut, 76-67 |
| 002 | 6/1 | Washington, 93–82 | 2006 | 6/11 | Connecticut, 85-71 | | 8/10 | Washington, 84-74 |
| | 7/8 | Washington, 63-51 | | 6/25 | Washington, 87–80 | 2011 | 6/4 | Connecticut, 89-73 |
| | 7/30 | Orlando, 70-55 | | 7/25 | Connecticut, 86-73 | | 6/16 | Connecticut, 79-71 |
|)03 | 6/13 | Connecticut, 84–70 | | 8/18 | Connecticut, 76-61* | | 8/13 | Connecticut, 82-75 |
| | 6/24 | Connecticut, 65-63 | | 8/20 | Connecticut. 68-65* | | 9/4 | Connecticut, 79-48 |
| | 8/1 | Washington, 48-45 | 2007 | 5/19 | Connecticut, 89-80 | 2012 | 6/3 | Connecticut, 94-86 |
| | 8/23 | Connecticut, 74-67 | | 6/29 | Washington, 91-75 | | 6/29 | Connecticut, 77-64 |
| | -, -> | , , | | 8/14 | Washington, 65–64 | | 7/10 | Connecticut, 77-70 |
| | | | | 8/19 | Washington, 76-74 | | 7/11 | Connecticut, 85-73 |
| | | | | 0/15 | Washington, 70 74 | | 9/4 | Connecticut, 77-70 |

2013 MEDIA GUIDE | 204

ConnecticutSun.com



ConnecticutSun.com



KELSEY GRIFFIN



| 1996 | | 2000 | |
|------------------------------------|---|-----------------|--|
| APRIL 24, 1996 | Women's basketball announces "We Got Next" as the NBA Board of Governors approves the concept of a WNBA. | JUNE 7, 2000 | Cleveland Rockers forward Eva Nemcova ends her record-streak of 66 or Nemcova did not miss from the foul line from June 14, 1999 to June 5, |
| AUGUST 7, 1996 October 23, 1996 | Val Ackerman is named first president of the WNBA. Houston Comets forward Sheryl Swoopes becomes the first player signed by the WNBA. | JULY 17, 2000 | The West defeats the East 73-61 at the 2000 WNBA All-Star Game, host Thompson captures MVP honors. |
| OCTOBER 30, 1996 | WNBA announces eight teams to compete in the inaugural season – Charlotte, Cleveland, Houston, Los Angeles, New York, Phoenix, Sacramento and Utah. | AUGUST 25, 2000 | Cleveland Rockers guard Suzie McConnell Serio is named the recipient named in honor of Houston's Kim Perrot, who died of cancer in 1999. |
| 1997 | | AUGUST 26, 2000 | Cynthia Cooper turns in a clutch performance to earn her fourth WNBA In Game 1 at Madison Square Garden, Cooper converts a crucial three-p of her 25 points in overtime and nine of Houston's final 18 points. It ma |

| APRIL 19, 1997 | WNBA and Spalding introduce the league's official orange-and-oatmeal game ball during WNBA Pre-Draft Camp at Disney's Wide World of Sports complex in Orlando. | 2001 | |
|-----------------|--|-------------------|--|
| APRIL 28, 1997 | Tina Thompson is the first No. 1 draft pick, selected by the Houston Comets in the inaugural WNBA Draft. | | |
| JUNE 21, 1997 | The New York Liberty and the Los Angeles Sparks tip-off the first WNBA game at the Great Western Forum in Los Angeles. | JUNE 2, 2001 | Houston's Van Chancellor becomes first WNBA coach to record 100 vic |
| | Sparks guard Penny Toler scores the league's first basket at 19:01. New York wins 67–57. | JUNE 7, 2001 | Utah Starzz center Margo Dydek records the WNBA's second triple-do 11 rebounds and 10 blocks leads Utah to an 82-79 win over Orlando. |
| JUNE 23, 1997 | Utah Starzz becomes first team to pass the 100-point mark in a 102-89 victory over the Los Angeles Sparks. | | |
| JULY 2, 1997 | New York Liberty center Rebecca Lobo wins her 100th consecutive personal victory when the Liberty defeat the Houston Comets 70-67. | JULY 3, 2001 | Washington and Seattle battle through quadruple overtime – the lon |
| | Winning streak comprises Lobo's 35-0 senior season at the University of Connecticut, 60-0 as member of U.S. Olympic Team and 5-0 as a member of the Liberty. The streak ends at 102. | JULY 7, 2001 | Minnesota Lynx guard Katie Smith sets the WNBA single-game scorin |
| AUGUST 30, 1997 | The Houston Comets become the first WNBA Champions, employing the unstoppable Cynthia Cooper and a suffocating defense for a 65-51 victory over the New York Liberty at The Summit. | JULY 14, 2001 | The West wins the 2001 WNBA All-Star Game in Orlando, defeating th |
| | | JULY 30, 2001 | Lisa Leslie scores her 2,538th point to become the WNBA's career score |
| OCTOBER 1, 1997 | The WNBA announces that franchises in Detroit and Washington will join the fold as expansion teams for the 1998 season. | AUGUST 10, 2001 | Katie Smith scores 22 points in Minnesota's 65-51 win over Seattle to I |
| | | AUGUST 11, 2001 | Los Angeles becomes the first team to go undefeated at home for an |
| 1998 | | AUGUST 27, 2001 | The Charlotte Sting, after dropping the opener of the Eastern Confere |
| APRIL 22, 1998 | The league announces the addition of expansion teams in Orlando and Minnesota for the 1999 season, bringing the total number of teams to 12. | | New York's hopes of making a third consecutive trip to the WNBA Fin |
| · | | SEPTEMBER 1, 2001 | The Los Angeles Sparks claim their first WNBA Championship to give |
| JUNE 19, 1998 | Los Angeles Sparks center Lisa Leslie sets a WNBA record by pulling down 21 rebounds in the Sparks' victory over the New York Liberty. | | WNBA player to capture all three MVP awards in the same season, joi accomplish this feat. Sparks coach Michael Cooper becomes the first p |
| JUNE 21, 1998 | Lisa Leslie notches her seventh-straight double-double, setting a WNBA record. | | |
| JULY 18, 1998 | HOUSTON'S CYNTHIA COOPER BECOMES THE FIRST PLAYER TO REACH 1,000 POINTS DURING COMETS' 75-44 ROUT OF THE SACRAMENTO MONARCHS. | SEPTEMBER 1, 2001 | The WNBA welcomes its 10 millionth fan prior to Game 2 of the WNBA |
| JULY 29, 1998 | SACRAMENTO MONARCHS GUARD TICHA PENICHEIRO DISHES OUT 16 ASSISTS IN A 75-67 LOSS VS. THE CLEVELAND ROCKERS TO SET A WNBA RECORD. | NOVEMBER 13, 2001 | The Seattle Storm win the first pick in the 2002 WNBA Draft in the ina |
| AUGUST 29, 1998 | IN GAME 2 OF THE WNBA FINALS, THE HOUSTON COMETS, TRAILING THE PHOENIX MERCURY 1-0 IN THE BEST-OF-THREE SERIES, ERASES A 12-POINT DEFICIT IN THE FINAL 7:24 TO FORCE OVERTIME. | | |

HOUSTON WINS THE SERIES AND CLAIMS ITS SECOND OF FOUR TITLES.

The league's first 16 players are allocated to teams, an elite group comprised of Olympians and collegiate stars.

IP 7 7 7APRIL 29, 1999The WNBA and WNBPA reaches final accord as the league's first Collective Bargaining Agreement is signed.JUNE 7, 1999WNBA announces the addition of four expansion teams for the 2000 season – Indiana, Miami, Portland and Seattle. The WNBA family now includes 16 teams.JUNE 29, 1999The Sacramento Monarchs and the Minnesota Lynx combine for a WNBA-record 21 three-pointers (10 by Sacramento, 11 by Minnesota) in the Monarchs' 86-72 victory over the Lynx.JULY 14, 1999Whitney Houston sings the National Anthem in front of an electrified crowd on hand at Madison Square Garden to witness the Inaugural WNBA All-Star Game.JULY 27, 1999Sheryl Swoopes records the WNBA's first triple-double with 15 points, 14 rebounds and 10 assists in an 85-46 win over Detroit at the Compaq Center.SEPTEMBER 4, 1999New York Liberty quard Teresa Weatherspoon nails a shot from beyond the midcourt line with 2.4 seconds remaining to give the Liberty a 68-67 victory

SEPTEMBER 4, 1999 New York Liberty guard letes a weatherspoon hals a shot from beyond the midcourt line with 2.4 seconds remaining to give the Liberty a 68-67 victory over the Houston Comets in Game 2 of the WNBA Finals. The shot sends the series to a decisive Game 3, which the Comets win to daim their third straight WNBA title.



JANUARY 22, 1997

ConnecticutSun.com

ConnecticutSun.com

WNBA TIMELINE

f 66 consecutive free throws with a miss against Orlando. e 5, 2000.

hosted by the Phoenix Mercury at America West Arena. Houston's Tina

ient of the first Kim Perrot Sportsmanship Award presented by American General, 99.

NBA Finals MVP as the Houston Comets claim fourth straight title by defeating the New York Liberty. ee-point play with 25.4 seconds remaining to push the Comets' lead to five. In Game 2, she scores six It marks Cooper's last appearance in the WNBA Finals. She retires as the WNBA's all-time scoring leader.

victories as the Comets defeat the Detroit Shock 74-73.

-double, setting a league record for blocked shots in the process as her 12 points,

longest game in WNBA history – before the Mystics edge the Storm 72-69.

coring record with a 46-point performance, including six three-pointers, in a 100-95 overtime loss to Los Angeles.

ng the East 80-72. Lisa Leslie earns her second All-Star MVP award.

scoring leader, surpassing Cynthia Cooper.

e to break the WNBA single-season scoring record of 686 points set by Cynthia Cooper in 1999.

an entire season, finishing 16-0 at the STAPLES Center.

ference Finals at home, go into Madison Square Garden and take both games against the Liberty to derail I Finals. Charlotte advances to the Finals after a 1-10 season start.

give the city of Los Angeles a sweep of professional basketball titles in 2001. Lisa Leslie becomes the first n, joining NBA greats Shaquille O'Neal, Michael Jordan and Willis Reed as the only pro hoopsters to irst person to claim NBA and WNBA titles, having won five championships as a player with the Lakers.

/NBA Finals at the STAPLES Center.

inaugural WNBA Draft Lottery.



WNBA TIMELINE

| 2002 | | 2003 | |
|-------------------|--|--------------------|---|
| JUNE 4, 2002 | Katie Smith becomes the WNBA's all-time career leader for three-pointers (233), surpassing Cynthia Cooper (232). | JANUARY 10, 2003 | San Antonio announces "Silver Stars" as its official team name. |
| JUNE 5, 2002 | Teresa Weatherspoon becomes the first WNBA player to record 1,000 assists during the Liberty's 60-59 victory over the Detroit Shock at Madison Square Garden. | JANUARY 28, 2003 | The Connecticut Sun join the WNBA for 2003, as the Mohegan Tribe of India |
| JUNE 8, 2002 | The Orlando Miracle and the Cleveland Rockers square off for the longest game in WNBA history. The Miracle claims a 103-99 victory in the 2:57 contest that spans three overtime periods. | APRIL 24, 2003 | The WNBA holds the second annual Draft Lottery and a Dispersal Draft to d while the Detroit Shock make Ruth Riley, formerly of the Sol, the first select |
| JUNE 22, 2002 | Utah Starzz forward Natalie Williams records the first 20/20 performance in WNBA history when she scores 22 points and grabs 20 rebounds in Utah's 77-61 win over the Sacramento Monarchs at ARCO Arena. | APRIL 25, 2003 | At 3 a.m., the WNBA and the WNBAPA sign the league's second Collective I WNBA players the first free agency rights in the history of women's profes |
| JULY 15, 2002 | The West earns its fourth straight victory in the 2002 WNBA All-Star Game in Washington, D.C., edging the East 81-76. Lisa Leslie takes All-Star MVP honors for the second | APRIL 25, 2003 | The league holds the 2003 WNBA Draft, and Cleveland takes Mississippi Sta |
| JULY 22, 2002 | straight year and third time in her career. Lisa Leslie becomes the first WNBA player to record 3,000 points during the Sparks' 92-84 victory over Orlando at the STAPLES Center. Leslie records 24 points | MAY 23, 2003 | Chamique Holdsclaw breaks the WNBA record for rebounds in a game grat 22 points and become the first WNBA player to record two 20-point, 20-rel |
| UUV 70, 2002 | and 21 rebounds (tying the league record she set on 6/19/98) in the victory. | JUNE 7, 2003 | Seattle Storm center Lauren Jackson becomes the youngest player in WNB |
| JULY 30, 2002 | Lisa Leslie becomes the first WNBA player to dunk in a game when she throws down a one-handed breakaway layup with 4:44 remaining in the first half in Los Angeles' 82-73 loss to Miami at the STAPLES Center. | JUNE 10, 2003 | Minnesota's Katie Smith becomes the first WNBA player to record 300 three |
| AUGUST 9, 2002 | Margo Dydek becomes the first WNBA player to record 500 career blocks. | JULY 12, 2003 | The West captures its fifth straight WNBA All-Star victory at New York's Ma |
| AUGUST 15, 2002 | Washington Mystics forward Chamique Holdsclaw becomes the first player to lead the league in both scoring (19.9 ppg) and rebounding (11.6 rpg) in a single season. | | earns MVP honors. |
| AUGUST 29, 2002 | Los Angeles Sparks rookie guard Nikki Teasley nails the game-winning shot in the waning seconds of Game 2 of the WNBA Finals to give the Sparks their second consecutive WNBA Championship, defeating the New York Liberty. Lisa Leslie earns WNBA Finals MVP honors for the second straight year. | AUGUST 25, 2003 | Nikki Teasley finishes the year averaging 11.5 points, 6.3 assists, and 5.1 reb five assists, and five rebounds in a season. |
| OCTOBER 8, 2002 | The NBA Board of Governors votes to restructure the WNBA to allow individual team ownership, to allow teams to be owned by non-NBA owners and to be located | SEPTEMBER 14, 2003 | Seattle's Lauren Jackson becomes the first international player to win the |
| UCIUDER 0, 2002 | in non-NBA markets. | SEPTEMBER 16, 2003 | The Detroit Shock win their first WNBA title against the Los Angeles Sparks Detroit's Ruth Riley records a career high 27 points in Game Three and earr |
| OCTOBER 21, 2002 | The WNBA announces that the Miracle will be relocated from Orlando to a city to be designated by the WNBA. | | |
| NOVEMBER 27, 2002 | The Miami Heat organization elects not to assume ownership of the Sol. | SEPTEMBER 23, 2003 | Rebecca Lobo, one of three original WNBA players, (together with Sheryl S |
| DECEMBER 5, 2002 | The WNBA announces that the Utah Starzz will relocate to San Antonio for the 2003 season. | DECEMBER 3, 2003 | The Phoenix Mercury win the first pick in the WNBA Draft in the 2004 WNB |
| DECEMBER 30, 2002 | The Portland Trailblazers organization elects not to assume ownership of the Fire. | DECEMBER 17, 2003 | The Board of Governors announces three rules changes. The three-point lin The 30-second shot clock resets to 20 seconds (as opposed to 30 seconds u less than 20 seconds remaining on the shot clock. |
| | | | |

| 2004 | |
|--------------------|---|
| JANUARY 6, 2004 | The WNBA holds a Dispersal Draft to disseminate the players from the |
| APRIL 17, 2004 | The league holds the 2004 WNBA Draft, and Phoenix takes the University |
| JUNE 17, 2004 | TICHA PENICHEIRO PASSES TERESA WEATHERSPOON TO TAKE OVER THE |
| JULY 29, 2004 | Lisa Leslie scores her 4,000th career point and becomes the first WNB |
| AUGUST 2-31, 2004 | The WNBA stops play to give players the opportunity to compete in the |
| AUGUST 5, 2004 | USA Basketball defeats the WNBA All-Stars 74-58 as the two teams fac Women's National Team as they prepared to compete in the 2004 Oly |
| SEPTEMBER 10, 2004 | Lisa Leslie records the WNBA's third triple-double, tying Margo Dydek' Los Angeles to an 81-63 victory over the Detroit Shock. |
| OCTOBER 12, 2004 | The Seattle Storm win their first WNBA title against the Connecticut St Finals were sell-outs. Seattle guard Betty Lennox averaged 22.3 points |
| DECEMBER 1, 2004 | The Charlotte Sting beat the odds to win the first pick in the 2005 WN |



ConnecticutSun.com

ConnecticutSun.com

WNBA TIMELINE



- Indians become the first non-NBA owner in league history. The Orlando Miracle become the Connecticut Sun.
- to disseminate players from the Miami Sol and Portland Fire. The Cleveland Rockers win the lottery, selection in the Dispersal Draft.
- tive Bargaining Agreement. The agreement is for four years, with a league option for a fifth, and gives ofessional team sports.
- i State's LaToya Thomas as the first overall pick.
- grabbing 24 in the Washington Mystics season-opening win over the Charlotte Sting. She also added)-rebound performances in a career.
- WNBA history to reach the 1,000 point milestone at age 22.
- three-point field goals in her career.
- s Madison Square Garden by defeating the East All-Stars 84-75, while Los Angeles's Nikki Teasley
- rebounds becoming the first player in WNBA history to average more than ten points,
- the WNBA's Most Valuable Player award.
- parks in front of a sell-out crowd and record attendance of 22,076. earns the series MVP.
- eryl Swoopes and Lisa Leslie) signed by the league, retires after a seven-year career.
- WNBA Draft Lottery.
- int line moves from 19' 9" to 20' 6Đ", and the lane is widened from 12' to the NBA width of 16'. nds under the previous rule) when a defensive foul or other defensive violation occurs with
- ne Cleveland Rockers. The Phoenix Mercury select forward Penny Taylor with the first overall selection.
- ersity of Connecticut's Diana Taurasi as the #1 overall pick.
- E NUMBER ONE SPOT IN CAREER ASSISTS.
- BA player to reach the milestone.
- the 2004 Olympic Games in Athens, Greece.
- ace-off in the historic game at Radio City Music Hall in New York City. The game was a send off for the US lympic Games in Athens.
- k's record for blocked shots in the process as her 29 points, 15 rebounds and 10 blocked shots leads
- Sun before a sell-out crowd of 17,072. For the first time in WNBA history, all three games of the WNBA nts for the three games on her way to earning the series MVP.
- NBA Draft in the fourth annual WNBA Draft Lottery. Charlotte had only a 9.7 percent chance of capturing the first pick.



WNBA TIMELINE

| 2005 | | 2007 | |
|--------------------|--|---|--|
| FEBRUARY 8, 2005 | NBA Commissioner David Stern announces that the WNBA will be expanding to Chicago for the 2006 season. The Chicago Sky becomes the second WNBA team to be owned and run by an entity outside of the NBA. In 2003, the Connecticut Sun became the first independently owned and operated WNBA team. | JANUARY 8, 2007 | The WNBA holds a Dispersal Draft to disseminate the players from the |
| FEBRUARY 15, 2005 | Donna Orender is appointed by David Stern as the second president of the WNBA. | JANUARY 30, 2007 | Rule changes are announced for the 2007 season and include the fo 10 seconds; the timeout rule requires that officials grant requests fo players and up to two inactive players on player fractors, with the a |
| APRIL 16, 2005 | The league holds the 2005 WNBA Draft, and Charlotte takes the University of Minnesota center Janel McCarville as the #1 overall pick. | | players and up to two inactive players on playoff rosters, with the a |
| MAY 24, 2005 | Sheila Johnson, co-founder of Black Entertainment Television, becomes the WNBA's first African-American female owner when she joined Ted Leonsis' Lincoln Holdings LLC, which in turn purchased the Washington Mystics from Washington Wizards' owner Abe Pollin. | JANUARY 31, 2007 February 16, 2007 | The WNBA Board of Governors approves the sale of the Houston Cor Electronic Arts announces that six WNBA players are featured in a n |
| JULY 13, 2005 | Katie Smith becomes the first woman in U.S. basketball history to score 5,000 points in her professional career (WNBA and ABL). | | are the first female professional athletes to ever be featured and go |
| AUGUST 18, 2005 | Anne Donovan becomes the first female WNBA coach – and fourth overall in the league – to win 100 games. | MARCH 31, 2007 | Former University of Texas Head Coach Jody Conradt becomes the ir |
| SEPTEMBER 18, 2005 | Sheryl Swoopes becomes the first three-time WNBA Most Valuable Player in league history. | APRIL 4, 2007 The 2007 WNBA Draft presented by adidas takes place in Cleveland, Game and conducted in the same city as the Final Four. The Phoeni: The Fast-paced draft earned a place in league history when Jessica I | |
| SEPTEMBER 20, 2005 | The Sacramento Monarchs clinch the 2005 WNBA Championship, bringing the city of Sacramento their first basketball title. | | Hammon and a future selection. It marked the first time in WNBA h |
| OCTOBER 24, 2005 | The Minnesota Lynx beat the odds to win the first pick in the 2006 WNBA Draft in the fifth annual WNBA Draft Lottery. Minnesota had only a 16.7 percent chance of capturing the first pick. | JULY 15, 2007 | The 2007 WNBA All-Star Game, the league's eighth such contest, is East defeat the West, 103-99, as Cheryl Ford of the Detroit Shock clir Luncheon, featuring keynote speaker and Secretary of State Dr. Con |
| 2006 | | JULY 15, 2007 | Signaling a major milestone in its second decade, the WNBA reache announced in conjunction with the 2007 WNBA All-Star Game by Dc relationship with ESPN, which began with the league's inaugural se |
| FEBRUARY 1, 2006 | The WNBA announces the 2006 WNBA Draft and Pre-Draft Camp will be held in Boston, site of the NCAA Women's Final Four. The WNBA events will conclude a week-long celebration of women's basketball emanating from Boston. | JULY 24, 2007 | Seattle's Lauren Jackson scores 47 points in a 97-96 overtime loss to |
| APRIL 5, 2006 | The league holds the 2006 WNBA Draft, and Minnesota takes the Louisiana State University's Seimone Augustus as the #1 overall pick. | JULY 27, 2007 | Lauren Jackson scores her 4,000th career point during a 89-75 win o milestone in 209 games. |
| JUNE 13, 2006 | The WNBA All-Decade Team is selected by fans, a panel of national and WNBA-market media and the league's current players and coaches. The team is comprised of the 10 best and most influential players from its first 10 years of play. Players named were: Sue Bird, Tamika Catchings, Cynthia Cooper, Yolanda Griffith, Lauren Jackson, Lisa Leslie, Katie Smith, Dawn Staley. Shervi Swoopes and Tina Thompson. Van Chancellor, who led the Houston Comets to consecutive WNBA championships in the league's first four seasons. | SEPTEMBER 5, 2007 | Lauren Jackson is named MVP of the league for the second time in h was also named the WNBA's Player of the Week on five occasions. |
| | was named the WNBA's Coach of Decade. | SEPTEMBER 16, 2007 | The 2007 WNBA Finals see the Phoenix Mercury win their first-ever |
| JUNE 23, 2006 | In a game against the San Antonio, Los Angeles Sparks center Lisa Leslie scores the 5,000th point in her WNBA career and becomes the first player in WNBA history to reach that milestone. | | The Mercury capped the most exciting WNBA season ever by defeat has been won on the road, and Mercury head coach Paul Westhead |
| JULY 12, 2006 | The 2006 WNBA All-Star Game takes place at New York City's Madison Square Garden. Four rookies – Seimone Augustus, Cappie Pondexter, Sophia Young and Candice | | dance for the 2007 WNBA Finals between the Phoenix Mercury and 22,076 at The Palace of Auburn Hills tied the all-time, single-game a |
| | Dupree – are named All-Stars. The East squad, led by All-Star MVP Katie Douglas of the Connecticut Sun, earns its first—ever victory with a 98-82 decision. Off the court, the inaugural All-Star Salute: Celebrating Inspiration Luncheon is a key highlight of the festivities as former Secretary of State Madeleine Albright is the keynote speaker. | OCTOBER 17, 2007 | WNBA President Donna Orender announces that the City of Atlanta |
| AUGUST 10, 2006 | Diana Taurasi scores a WNBA single-game record 47 points in a triple-overtime game against Houston. Taurasi would also finish the 2006 season with new WNBA records for most points in a | | operated by Atlanta businessman J. Ronald Terwilliger. |
| | single-season (860) and highest scoring average in a single season (25.3). | OCTOBER 23, 2007 | The Los Angeles Sparks win the seventh annual Draft Lottery and ea after tying the Minnesota Lynx for fewest wins in 2007. |
| AUGUST 30, 2006 | As part of the League's 10th Anniversary season, the WNBA Greatest Moment presented by AOL.com is unveiled during Game 1 of the 2006 WNBA Finals. Fans, who were able to log on to www.aol.com/wnba, voted Teresa Weatherspoon's half-court, buzzer-beater – a shot that propelled the New York Liberty to victory in Game 2 of the 1999 WNBA Finals and on to a deciding Game 3 against the Houston Comets – as their favorite moment in the WNBA's 10-year history. | | |
| SEPTEMBER 3, 2006 | Lisa Leslie of the Los Angeles Sparks is named MVP for the third time in her career after having also earned the honor in 2001 and 2004. Leslie joined the Houston Comets' Sheryl Swoopes as the only players in WNBA history to capture MVP honors three times. | | |
| SEPTEMBER 9, 2006 | The 2006 WNBA Finals see the Detroit Shock earn their second league championship when they topped the Sacramento Monarchs in the first WNBA Finals match up ever to reach a fifth and deciding game. The historic game featured a sellout crowd of 19,671 at Joe Louis Arena in Detroit, the second highest Finals crowd in WNBA history. Detroit's Deanna Nolan is named Finals MVP. | | |
| OCTOBER 26, 2006 | The Phoenix Mercury wins the sixth annual Draft Lottery and earns the top pick in the 2007 WNBA Draft. It marks the first time that the team whose odds of winning the top pick were mathematically the smallest actually came away with the #1 pick. | | |
| NOVEMBER 7, 2006 | The WNBA announces the creation of the Dawn Staley Community Leadership Award. The award will be presented to the player who best exemplifies the characteristics of a leader in the | | |

DECEMBER 7, 2006 The WNBA Board of Governors approves the sale of the Los Angeles Sparks to an investment group led by Katherine E. Goodman and Carla J. Christofferson.

community and will reflect Staley's contagious leadership, spirit, charitable efforts and love for the game.

DECEMBER 13, 2006 The Charlotte Bobcats Organization announces that it will no longer operate the Charlotte Sting.

2013 media guide | 210

ConnecticutSun.com



WNBA TIMELINE

om the Charlotte Sting. The Chicago Sky select guard Monigue Currie with the first overall selection.

he following: the backcourt rule requires offensive teams to bring the ball across the mid-court line within eight seconds rather than sts for a timeout (full or 20-second) by a player in the game or the head coach; and the teams will now be able to designate 11 active he ability to activate any inactive players on a game-by-game basis.

Comets to Hilton Koch/Hilton Acquisitions. LLC.

a new videogame NBA STREET Homecourt. Sue Bird, Tamika Catchings, Lauren Jackson, Lisa Leslie, Sheryl Swoopes and Diana Taurasi nd go head-to-head with their male counterparts in a videogame.

the inaugural recipient of the WNBA Inspiring Coach Award.

and, marking the second straight year that the draft was held immediately following the NCAA Women's Division I Championship oenix Mercury make Lindsey Harding the top overall pick before trading her to the Minnesota Lynx in exchange for Tangela Smith. sica Davenport, the second overall pick, was subsequently traded from San Antonio to New York in exchange for all-star guard Becky BA history that the top two picks were traded on Draft Day.

, is played in front of a sellout audience on July 15 at the Verizon Center in Washington, D.C. A crowd of 19,487 fans witnessed the clinched the MVP honors. A key highlight of the All-Star festivities in 2007 was the second annuaLAll-Star Salute: Inspiring Women Condoleezza Rice.

aches an eight-year agreement with ESPN to have ABC, ESPN and ESPN2 televise games through the 2016 season. The agreement was y Donna Orender, WNBA President, and John Skipper, ESPN Executive Vice President, Content. The agreement extends the WNBA's al season in 1997. to 20 seasons.

oss to the Washington Mystics, tying Diana Taurasi for the WNBA record for most points in a single game.

win over the Indiana Fever, becoming the youngest and fastest player in league history to reach the milestone. Jackson reaches the

e in her career after having also earned the honor in 2003. Jackson led the WNBA in scoring, rebounding and double-doubles and ons. Jackson joined Lisa Leslie, Sheryl Swoopes and Cynthia Cooper as the only players in WNBA history to capture multiple MVP honors.

ver championship behind the play of Diana Taurasi, Penny Taylor and Cappie Pondexter, who was named Finals MVP. feating the defending champion Detroit Shock in five games. It marked the first time that a the WNBA Championship ead became the first head coach to win both a WNBA title and an NBA title (1980. Los Angeles Lakers). Total atten and the Detroit Shock was 74,178, establishing a new all-time WNBA Finals record. In addition, Game 5's crowd of me attendance record for the WNBA Finals (also set on Sept. 16 2003 of the 2003 WNBA Finals, Los Angeles at Detroit).

nta was awarded a WNBA expansion team for the 2008 season. The new team will be owned and

nd earned the top pick in the 2008 WNBA Draft. The Sparks won the lottery for the first time in franchise history,



| 2008 | | 2009 | |
|-----------------------|--|-------------------------|--|
| JANUARY 23, 2008 | The Atlanta expansion franchise unveils their team name, logo and colors. The Atlanta Dream's color scheme will consist of sky blue and red. | FEBRUARY 5, 2009 | The WNBA Board of Governors votes to allow the expanded use of i |
| JANUARY 28, 2008 | The WNBA and the WNBAPA sign the league's third collective bargaining agreement covering six seasons, commencing with the 2008 season and continuing through 2013. | | to determine at any point during a game whether a field goal was of free throws, whether a shooter was fouled while taking a two- o the clock (0:00) at the end of any quarter or overtime period. |
| JANUARY 29, 2008 | Rule changes are announced for the 2008 season and include the following: the inbounding rule will permit a player to pass the ball anywhere (frontcourt or backcourt) on the court during the final minute of the fourth period and the final minute of any overtime period; players not occupying lane spaces shall now remain behind the three-point line (above the free-throw line extended) during free-throws; and instant-replay rules will now require automatic video reviews by the officiating crew in the case of flagrant foult the three-point state result in ejections and other player altercations. | APRIL 7, 2009 | University of Tennessee head coach Pat Summit is named the recipi |
| | | APRIL 9, 2009 | The 2009 WNBA Draft presented by adidas takes place at the NBA E |
| FEBRUARY 6, 2008 | The WNBA holds an Expansion Draft to build the inaugural roster of the Atlanta Dream. The Dream selected one player from each team, including Betty Lennox, Katie Feenstra, | AI NE 3, 2003 | the top three overall picks. |
| , | Erika DeSouza and Kristin Haynie. The Dream also orchestrated trades for Iziane Castro Marques and Ivory Latta. | MAY 13, 2009 | WNBA LiveAccess, a new feature on WNBA.com that provides fans v live game Webcasts on individual team Web sites. |
| FEBRUARY 28, 2008 | Force 10 Hoops, L.L.C., the entity owned by Seattle businesswomen and civic leaders Anne Levinson, Ginny Gilder, Lisa Brummel and Dawn Trudeau, purchases the Seattle Storm. Seven WNBA teams now fall under the independent ownership model: the Atlanta Dream, Chicago Sky, Connecticut Sun, Houston Comets, Los Angeles Sparks, Seattle Storm and Washington Mystics. | JUNE 1, 2009 | THE PHOENIX MERCURY ANNOUNCES A GROUNDBREAKING MARQUEE APPEAR ON THE FRONT OF PHOENIX MERCURY PLAYER JERSEYS AND (|
| APRIL 4, 2008 | North Carolina State Head Coach Kay Yow is honored with the WNBA's Inspiring Coach Award during the Women's Final Four activities in Tampa, Florida. | JUNE 5, 2009 | The Los Angeles Sparks reach an agreement with the Farmer's Insu |
| APRIL 9, 2008 | The 2008 WNBA Draft presented by adidas takes place in Tampa, marking the third year that the draft was held immediately following the NCAA Women's Division I Championship Game and conducted in the same city as the Final Four. Candace Parker, Sylvia Fowles and Candice Wiggins were selected as the top three overall picks. | JUNE 14, 2009 | The Farmer's Insurance Group of Companies name and logo will ap Tamika Raymond is named the recipient of the 2009 Dawn Staley C |
| MAY 17, 2008 | Candace Parker of the Los Angeles Sparks nearly posts a triple-double in her pro debut on vs. Phoenix. She had 34 points, 12 rebounds and 8 assists. Her 34 points broke the record for a rookie in a debut game. | JULY 17, 2009 | Sue Bird of the Seattle Storm reaches the 3,000-point plateau, beco (Shannon Johnson and Vickie Johnson) |
| MAY 29, 2008 | On May 29 in a double-overtime loss at Indiana, Candace Parker becomes the first player in WNBA history to record a 5x5, which is total of five or more in five different categories. Parker had 16 points, 16 rebounds, six blocks, five assists and five steals. | JULY 29, 2009 | Cokie Roberts, political commentator for ABC News, senior news an Roberts served as the keynote speaker at the WNBA Inspiring Wom |
| JUNE 6, 2008 | Tina Thompson of the Houston Comets becomes just the second player in WNBA history to reach the 5,000 point milestone, joining Lisa Leslie. | AUGUST 10, 2009 | Lisa Leslie of the Los Angeles Sparks becomes the first player in WN |
| JUNE 22& 24, 2008 | Candace Parker dunks in back-to-back games, joining Lisa Leslie as the only players to have dunked in a WNBA game. | AUGUST 15, 2009 | Lauren Jackson of the Seattle Storm scores her 5,000th point again: |
| UNE 28, 2008 | Lisa Leslie of the Los Angeles Sparks becomes the first WNBA player to record 3,000 career rebounds. | SEPTEMBER 5, 2009 | Jackson joins Lisa Leslie, Tina Thompson and Katie Smith as the WN Diana Taurasi of the Phoenix Mercury scores her 4.000th point, eclip |
| ULY 30, 2008 | Robin Roberts, co-anchor of ABC News' Good Morning America, is honored as the recipient of the 2008 WNBA Inspiration Award. Roberts is the keynote speaker at the WNBA Inspiring Women Luncheon in San Francisco, an event that also honored the U.S. Olympic Women's Basketball Team and served as a final send-off to the Beijing for the | SEPTEMBER 3, 2009 | Taurasi accomplishes the feat in 197 games. |
| | Olympic Games. | SEPTEMBER 26, 2009 | Lisa Leslie tallies 22 points and 9 rebounds in the final game of her Leslie had previously announced that 2009 would be her final seaso |
| JULY 28-AUG. 27, 2008 | The WNBA stops play to give players the opportunity to compete in the 2008 Olympic Games in Beijing, China. The U.S. Olympic Women's Basketball Team defeated Australia in the gold medal game, while Russia defeated China for the bronze. The United States has now won four consecutive Olympic gold medals. | SEPTEMBER 29, 2009 | The Mercury's Diana Taurasi wins the WNBA Most Valuable Player Av points per game and recorded 20+ points in 20 games in 2009. |
| AUGUST 31, 2008 | Katie Smith of the Detroit Shock reaches the 5,000 career point milestone, joining Lisa Leslie and Tina Thompson. | OCTOBER 9, 2009 | The Phoenix Mercury defeats the Indiana Fever to clinch the WNBA |
| SEPTEMBER 5, 2008 | Ticha Penicheiro of the Sacramento Monarchs becomes the first player in WNBA history to record 2,000 career assists. | 00100ER 3, 2003 | led the Mercury and held off a late rally by the tenacious Indiana Fe highest total attendance figure (82,018) in WNBA Finals history. Ow |
| OCTOBER 3, 2008 | Los Angeles Sparks forward Candace Parker is named the Hanns-G 'Go Beyond' Rookie of the Year as well as the WNBA Most Valuable Player presented by T-Mobile. It marks the first time a rookie won both awards in the same year. The top overall pick in the 2008 WNBA Draft, Parker capped a season in which she also earned All-WNBA First Team honors, two Hanns-G 'Go Beyond' Rookie of the Month Awards (May and July), one Player of the Week Award (Aug. 31) and the Peak Performer Rebounding Award. | OCTOBER 20, 2009 | The Detroit Shock relocates to Tulsa, Oklahoma under the ownership manager and head coach. |
| OCTOBER 5, 2008 | The 2008 WNBA Finals see the Detroit Shock sweep the San Antonio Silver Stars in three games. The Shock earned their third championship in six years. Detroit's Katie Smith was named Finals MVP | OCTOBER 29, 2009 | Kathy Betty becomes managing partner of the Atlanta Dream after |
| DECEMBER 2, 2008 | The League announces that the Houston Comets, an original member of the WNBA, would suspend operations. | NOVEMBER 5, 2009 | The Minnesota Lynx win the ninth annual WNBA Draft Lottery and e selection by virtue of owning New York's combinations (261) in add |
| DECEMBER 9, 2008 | The WNBA holds a Dispersal Draft of the Houston Comets players. Teams drafted in inverse order of their regular-season finish in 2008. The Atlanta Dream selected Sancho Lyttle with the first pick, the Washington Mystics chose Matee Ajavon with the second selection and the Chicago Sky took Mistie | NOVEMBER 20, 2009 | The Maloof Family announces that they will no longer operate the S |
| | Williams with the third pick. | DECEMBER 4, 2009 | The WNBA Competition Committee and Board of Governors approve during the game whether a 24-second shot clock violation occurrec |
| DECEMBER 9, 2008 | The Atlanta Dream win the eighth annual WNBA Draft Lottery and earned the top pick in the 2009 WNBA Draft. The winning team had 420 chances out of 1,000 to receive the first overall selection. The lottery went exactly according to odds for the first time in WNBA history. | | To determine during the last minute of regulation play and the last the ball was last touched simultaneously by two opponents. |
| | | DECEMBER 14, 2009 | The WNBA holds a Dispersal Draft of the Sacramento Monarchs play Brunson second and the Connecticut Sun took DeMya Walker with t round out the top five picks. Teams drafted in inverse order of their |

2013 MEDIA GUIDE | 212

ConnecticutSun.com

ConnecticutSun.com

WNBA TIMELINE

e of instant replay by game officials. The two modifications will allow referees to use instant replay 1.) was correctly scored as a two- or three-point field goal, and, for the purposes of awarding the correct number wo- or three-point attempt and 2.) when the game clock malfunctions during a play concluding with no time remaining on

ecipient of the WNBA's Inspiring Coach Award.

IBA Entertainment studios in Secaucus, NJ. Angel McCoughtry, Marissa Coleman and Kristi Toliver were selected as

fans with free access to more than 200 live game Webcasts, is launched and allows fans around the world to access

DUEE PARTNERSHIP WITH LIFELOCK TO LAUNCH THE FIRST-EVER BRANDED JERSEY IN WNBA OR NBA HISTORY. THE LIFELOCK NAME WILL AND ON WARM-UP SUITS THROUGH THE 2011 SEASON.

Insurance Group of Companies to become the second team to secure a marquee partnership and wear branded jerseys. I appear on player jerseys.

ley Community Leadership Award.

becoming just the third player in league history to score 3,000 points and hand out 1,000 career assists.

s analyst for NPR News, and bestselling author, is honored as the recipient of the 2009 WNBA Inspiration Award. Vomen Luncheon in Chicago.

WNBA history to record 6,000 career points.

gainst the Atlanta Dream, becoming the youngest and fastest player in league history to reach the milestone. e WNBA's 5,000 point scorers.

eclipsing Lauren Jackson as the youngest and fastest player in league history to reach the milestone.

f her WNBA career as the Los Angeles Sparks are defeated by the Phoenix Mercury in the Western Conference Finals. season, and retires as the all-time WNBA leader in points (6,263) and rebounds (3,307).

ver Award presented by Kia Motors, marking the first MVP honor of her professional career. Taurasi tallied 20.4

NBA Championship for the second time in three years. Finals MVP Diana Taurasi, Cappie Pondexter and Penny Taylor na Fever for a 94-86 victory in the deciding Game 5. The 2009 WNBA Finals also featured three sellouts plus the v. Overall, average attendance for the 2009 WNBA Playoffs increased 18.5% over 2008 (9,979 vs. 8,420).

rship of Bill Cameron, David Box and Tulsa Pro Hoops, LLC. Nolan Richardson is named the team's general

after the investment group Dream Too, LLC purchases the team from Terwilliger.

and earned the top pick in the 2010 WNBA Draft. Minnesota had 428 chances out of 1,000 to receive the first overall a addition to its own (167).

the Sacramento Monarchs.

proves the expanded use of instant replay by game officials in the following situations: 1.) To determine at any point urred prior to the release of a successful field goal attempt or prior to a foul being committed and 2.) e last minute of any overtime period which player last touched the ball prior to it going out-of-bounds or whether

The WNBA holds a Dispersal Draft of the Sacramento Monarchs players. The New York Liberty selected Nicole Powell with the first pick while the Minnesota Lynx chose Rebekkah Brunson second and the Connecticut Sun took DeMya Walker with the third selection. The Chicago Sky selected Courtney Paris and the San Antonio Silver Stars took Laura Harper to round out the top five picks. Teams drafted in inverse order of their regular-season finish in 2009.



WNBA TIMELINE

| NUARY 23, 2010 | The Tulsa franchise, with new ownership that brought the team from its former home in Detroit, announces it will keep the name "Shock," and unveils a new logo and color scheme featuring black, red and gold. |
|-------------------|--|
| PRIL 8, 2010 | The 2010 WNBA Draft presented by adidas takes place at the NBA Entertainment studios in Secaucus, NJ. Tina Charles, Monica Wright, Kelsey Griffin, Epiphanny Prince and Jayne Appel, respectively, were the top five selections. |
| AY 15, 2010 | The newly relocated Shock – complete with new ownership, a new head coach in Nolan Richardson, new colors and a new logo – tip-off their first game in Tulsa, Oklahoma. |
| AUGUST 8, 2010 | Tina Thompson surpasses Lisa Leslie's WNBA career scoring mark of 6,263, making her the highest scoring player in league history. |
| AUGUST 13, 2010 | Phoenix's Tangela Smith plays in her 411th career game, breaking Vickie Johnson's previous record for most career games played. |
| AUGUST 15, 2010 | In a game against Indiana, rookie Tina Charles of the Connecticut Sun sets WNBA single-season records for most double-doubles and total rebounds in a single season. |
| EPTEMBER 7, 2010 | Atlanta's Angel McCoughtry scores a WNBA Playoffs record 42 points in Game Two of the Eastern Conference Finals, a 105-93 victory over the New York Liberty. In that same game, New York's Cappie Pondexter tallies 36 points. Their combined total of 78 points set a WNBA record for most total points by two players in the same post-season game. |
| EPTEMBER 16, 2010 | The Seattle Storm won the 2010 WNBA championship by defeating the Atlanta Dream 87-84 in Game 3 of the WNBA Finals in Atlanta's Philips Arena. The Storm swept the Dream 3-0 in the best-of-five series and Seattle center Lauren Jackson, the league's regular season MVP, was named MVP of The Finals. It is the Storm's second championship and first since 2004. |
| ECEMBER 3, 2010 | Donna Orender steps down as WNBA President to launch her own marketing, media and strategy company. |

| | Evening news Arena. The partnership will promote women in sport of |
|-----------------|---|
| MARCH 3, 2011 | At a press conference at the AT&T Center in San Antonio, the WNBA ar contest, set for Saturday, July 23, is to be the second WNBA All-Star G |
| MARCH 8, 2011 | In honor of Women's History Month and International Women's Day, Top 15 Players and the Top 15 Moments in league history. Key among visit the Los Angeles Sparks on June 21, fifteen years to the date of th |
| MARCH 28, 2011 | Sheryl Swoopes, 40, returns to the WNBA, signing to play with the Tu cade Team selected in 2006, Swoopes resume includes four WNBA ch Defensive Player of the Year honors (2000, '02, '03). |
| APRIL 7, 2011 | The Washington Mystics sign a marquee partnership with Inova Healt and logo on the front of their home and away jerseys during the 2011 |
| APRIL 7, 2011 | The WNBA and partner adidas unveiled new uniforms for all 12 teams |
| APRIL 11, 2011 | The WNBA becomes the first professional sports league to conduct its selection of the 2011 WNBA Draft presented by adidas. Australian nati Chicago Sky, rounded out the top three picks. |
| APRIL 21, 2011 | Laurel J. Richie, a veteran of more than three decades in consumer m WNBA, NBA Commissioner David Stern announced. Laurel leaves her |
| JUNE 21, 2011 | The Los Angeles Sparks host the New York Liberty at STAPLES Center in same two teams in LA. The Sparks win, 96-91. |
| JULY 23, 2011 | In honor of the WNBA's 15th season, the league unveiled its "Top 15 P With consideration given to on-court performance and ability, leader basketball, voting was conducted by fans, select national and WNBA- Cynthia Cooper, Yolanda Griffith, Becky Hammon, Lauren Jackson, Lisa Tima Thompson, and Teresa Weatherspoon. |
| AUGUST 9, 2011 | In a road game at the Phoenix Mercury, Minnesota Lynx all-stars Lind their respective careers, but the first pair of teammates to eclipse the in WNBA history to reach 3,000 (151 games). |
| AUGUST 22, 2011 | The WNBA and Boost Mobile, an industry leader in no-contract wirele league-wide marquee partner of the WNBA. As part of the deal, the teams. It marked the first time the WNBA had a league partner with j |
| OCTOBER 2, 2011 | Despite falling to the host Minnesota Lynx in Game 1 of the WNBA Fin points in a half (27 in the second), and consecutive points (14 from la |
| OCTOBER 5, 2011 | The Atlanta Dream's Angel McCoughtry surpasses the WNBA Finals re |
| OCTOBER 7, 2011 | In a celebration of its 15th season, the WNBA and partner Boost Mobil half-court shot at the buzzer to win Game 2 of the 1999 WNBA Finals ever game (NY Liberty at LA Sparks, June 21, 1997); third was Sparks' of |
| OCTOBER 7, 2011 | The Minnesota Lynx captured their first WNBA title with a 73-67 win o to a sweep in the best-of-five series. Augustus posted 22 points and s |

2011

FEBRUARY 28, 2011





WNBA TIMELINE



- As part of WNBA Live Manchester 2011 a new, multivear partnership between the Manchester (Eng.) City Council and the NBA, WNBA and USA Basketball it is announced that the Atlanta Dream will participate in the first WNBA game played in Europe. The game is set for May 29, 2011 vs. Standard Life Team GB (Great Britain's national team) at Manchester Evening News Arena. The partnership will promote women in sport and encourage participation in team sports.
 - announces that the Silver Stars will host the 2011 All-Star Game for the first time in franchise history. The Game played in a Western Conference venue and the first since the 2000 game was held in Phoenix.
 - , the WNBA officially announced plans to celebrate its 15th season. Among those would be the selection of the g other planned celebrations would be a nationally televised game (ESPN2) in which the New York Liberty would he league's inaugural game in 1997 featuring those same two teams.
 - ulsa Shock after a two-year hiatus. An inaugural member of the WNBA and a member of the league's All-De hampionships as a member of the Houston Comets (1997-2000), three league MVP awards (2000, '02, '05) and three
 - Ith System, becoming the fifth WNBA team to have such a partnership. Players will wear Inova Hospital System's name 11 WNBA season.
 - ns featuring Revolution 30 technology and women's basketball specific TECHFIT base layers.
 - its annual Draft at ESPN headquarters in Bristol, Conn. The Minnesota Lynx made Maya Moore the top overall tive Elizabeth Cambage, selected second by the Tulsa Shock, and Courtney Vandersloot, tapped third by the
 - narketing, corporate branding, public relations and corporate management, is appointed President of the er post as Senior Vice President and Chief Marketing Officer for Girl Scouts of the USA to join the WNBA.
 - r in the WNBA's 15th Anniversary Game, played 15 years to the day of the league's inaugural matchup between the
 - Players of All Time" during a halftime ceremony live on ABC at the 2011 WNBA All-Star Game presented by adidas. ership, sportsmanship, and community service, as well as to contributions to team success and women's A-market media, and by current players and coaches. The players named were: Sue Bird, Tamika Catchings, isa Leslie, Ticha Penicheiro, Cappie Pondexter, Katie Smith, Dawn Staley, Sheryl Swoopes, Diana Taurasi,
 - dsay Whalen and Seimone Augustus become the 35th and 36th players to to surpass the 3.000-point mark for ne mark in the same game. In the process, Augustus also tied the Mercury's Diana Taurasi as the fastest player
 - less service, announced a landmark multiyear marketing partnership that made Boost Mobile the first e Boost Mobile brand logo was subsequently featured on the front of the game jerseys of 10 of the WNBA's 12 n jersey branding for multiple teams throughout the season other than adidas, the league's official outfitter.
 - nals, Atlanta Dream forward Angel McCoughtry set Finals records for points in a quarter (19 in the third), late in the first half into the third quarter).
 - record (set by her in 2010) for most points in a single game with 38 in a loss to the host Minnesota Lynx.
 - pile unveiled the Top 15 Moments in league history as voted by fans. The top moment was Teresa Weatherspoon's s for the New York Liberty and send that series to a decisive third game. Ranking second was the WNBA's first ' center Lisa Leslie throwing down the first dunk in WNBA history in the first half of a game vs. the Miami Sol.
- over the Atlanta Dream. Lvnx guard/forward Seimone Augustus was named Finals MVP after leading the Lvnx to a sweep in the best-of-five series. Augustus posted 22 points and seven assists in Game 1 and had a franchise-playoff record 36 points in Game 2, including 15 in the fourth quarter.





WNBA TIMELINE

2012

| APRIL 16, 2012 | The 2008 WNBA Draft presented by Boost Mobile took place at ESPN headquarters in Bristol, CT, marking the second straight year that the draft was held on the campus of the league's broadcast partner. Stanford's Nnemkadi Ogwumike (Sparks), Tennessee's Shekinna Stricklen (Storm), Notre Dame's Devereaux Peters (Lynx), Tennessee's Glory Johnson (Shock), and Miami's Shenise Johnson (Silver Stars) were the top five picks. |
|-----------------------|---|
| JUNE 3, 2012 | Angel McCoughtry of the Atlanta Dream sets the WNBA's single-game mark for most successful free throws without a miss, going 17-for-17 vs. Chicago. |
| JUNE 15, 2012 | With a win over Phoenix on June 15, the defending champion Minnesota Lynx set a WNBA record for the best start to a season, going 10-0 out of the gate before being upended by Seattle. |
| JUNE 16, 2012 | Already the WNBA's career steals leader, Tamika Catchings also took over the top spot in league history for career free throws made when she hit six of eight from the charity stripe against Chicago. |
| JUNE 17, 2012 | Connecticut's Tina Charles, with 23 points and 22 rebounds at Atlanta, became the first player in WNBA history to log three 20-20 games in a career. |
| JULY 14-AUG. 15, 2012 | The WNBA temporarily stops play to give players the opportunity to compete in the 2012 Olympic Games in London. The U.S. Olympic Women's Basketball Team – comprised of 12 WNBA players – defeated France in the gold medal game. The win gave the United States women their fifth consecutive Olympic gold medal and, dating back to the bronze medal game in 1992, stretched the team's winning streak to 41 games. |
| SEPT. 18, 2012 | Aready the WNBA's all-time leading scorer, Tina Thompson (Seattle) became the first player in the history of the league to surpass 7,000 career points with her jump shot at the 9:03 mark of the second quarter of the Storm's victory over visiting Chicago at KeyArena. The milestone capped a season in which Thompson also became the first WNBA player to top 15,000 minutes played and 2,450 field goals made. |
| AUG. 28, 2012 | A put-back basket against San Antonio by Minnesota Lynx center McWilliams-Franklin, moved the 14-year veteran and six-time All-Star into first place on the WNBA's career list for offensive rebounds, surpassing the 1,049 of Yolanda Griffith. |
| SEPT. 22, 2012 | Temeka Johnson of the Tulsa Shock finished the regular season with the league's best single-season mark in history for three-point FG percentage (.531, 34 of 64). On the same day, Ticha Penicheiro of the Chicago Sky plays the final game of her career and, with two assists, increases her WNBA career record to 2,599. |
| SEPT. 26, 2012 | The WNBA Draft Lottery (to determine the order of selection of the 2013 WNBA Draft) was held for the first time at ESPN's studios in Bristol, Conn., live during the 6 p.m. ET edition of SportsCenter. The Phoenix Mercury ultimately won the top pick, followed in succession by the Chicago Sky, Tulsa Shock, and Washington Mystics. |
| OCT. 21, 2012 | Indiana defeated the defending champion Minnesota Lynx 3-games-to-1, giving the Fever its first WNBA championship in franchise history. Following Game 4, an 87-78 home win at Indianapolis' Bankers Life Fieldhouse, Indiana forward Tamika Catchings was named MVP of the WNBA Finals presented by Boost Mobile. Catchings, a three-time Olympic gold medalist and the league's 2011 MVP, averaged 22.3 points, 6 rebounds, and 2 steals during the Finals. |
| DEC. 13, 2012 | Following the league's Board of Governor's Meeting, the WNBA announces it will implement new rules regarding flopping and defensive three-seconds, while also extending the three-point line from 20 feet, 6 1/4 inches to 22 feet, 1 3/4 inches, consistent with the distance inherent in all FIBA competitions. The rules will go into effect beginning with the 2013 season |

2013

- MARCH 28, 2013 The WNBA and ESPN announce an extension of their partnership for another six years, paving the way for WNBA games to be televised on ABC, ESPN, and ESPN2 through 2022. The announcement, made by John Skipper, President of ESPN, Inc. and Co-Chairman of the Disney Media Networks, and Laurel J. Richie, WNBA President, extends the WNBA's television relationship with ESPN to 26 years. With the deal, up to 30 live games will be televised on ABC, ESPN or ESPN2 each season, including exclusive telecasts of the WNBA Finals presented by Boost Mobile.
- MARCH 28, 2013 On the same day as the WNBA and ESPN announce an extension of their partnership, the league also introduced a new brand identity. The refreshed identity reflects how far the level of play has come in 16 years as stronger, more agile players have made the game more competitive. The cornerstone of the new WNBA visual identity is a more modern "Logowoman" -- the player silhouette within the logo -- that better embodies the athleticism and diversity of current WNBA players while leveraging the distinctive orange-and-oatmeal color scheme of the league's iconic game ball.
- APRIL 15, 2013 For the first time in the WNBA's 17 seasons, the league's Draft is televised live in primetime. The 2013 WNBA Draft presented by State Farm takes place for the third straight year at ESPN headquarters in Bristol, Conn., this time airing live at 8 p.m. ET on ESPN2. One of the most anticipated draft classes in league history is led by the "3 to See" -- Brittney Griner of Baylor, Elena Delle Donne of Delaware, and Notre Dame's Skylar Diggins. The Phoenix Mercury select Griner with the No. 1 overall pick; the Chicago Sky then take Delle Donne with the No. 2 selection, and the Tulsa Shock claim Diggins third.



ConnecticutSun.com



boost

KALANA GREENE

Mohegan Sun Arena

COMMUNITY RELATIONS

DONATION & PLAYER APPEARANCE REQUESTS

The Connecticut Sun is committed to partnering with the community in order to enhance the lives of families and youth. Through these partnerships, we provide support in the areas of youth education, fitness and basketball outreach. We strongly believe community involvement is not only the responsibility of our team, but also an opportunity to show our support for the great number of organizations which work tirelessly to help those in need.

Our Community Relations department handles all requests for community donations and appearances (including player, coach, mascot and dance team.) All requests must be received in writing at least 60 days prior to the scheduled event date and must be on organization/company letterhead. Requests should be sent to:

Connecticut Sun, c/o Community Relations Reguests 1 Mohegan Sun Blvd. Uncasville, CT, 06382. Requests can also be faxed to: (860) 862-4010.

WEEK OF SERVICE

One of the main initiatives for both the Connecticut Sun and the WNBA is Week of Service. Part of the WNBA Cares platform, the league and its teams give back to their communities with special events and services throughout the country during the first week of the season. The teams join community members and partners in an effort to support health, education, and environmental awareness programs through various projects. Last May 23rd, Connecticut Sun players, coaches and front office staff served a full meal to visitors at the New London Community Meal Center. The team also delivered canned goods collected during a Food Drive conducted prior to a preseason game earlier in May. Two years ago, the entire Sun roster and coaching staff spent part of a day with Habitat for Humanity of Southeastern Connecticut working on a house in New London, Conn. The players painted, removed siding, moved bricks and prepared the house for further work.

WNBA FIT

The WNBA embraces its responsibility as the preeminent women's professional sports league with powerful role models to continue to deliver important messages and programming related to the areas of health, fitness, nutrition and self-esteem. WNBA Fit will encourage teens and women of all ages to learn more about their bodies and the importance of physical fitness. Programming has been developed to encourage teens and women to get started on "being fit" through small changes in their daily regimen. Connecticut Sun players will be out in the community this summer conducting clinics that will encourage healthy living.

READ TO ACHIEVE

Read to Achieve is a year-round, league-wide initiative supported by all 30 NBA teams, 12 WNBA teams, and NBADL teams that promotes the value of reading and on-line literacy and encourages families and adults to read regularly with young children. It is the most extensive educational outreach initiative in the history of professional sports. The program includes the annual donation of more than 200,000 books through a variety of reading events and book fairs, as well as the development of essay contests and on-line programs and the creation of Reading and Learning centers throughout North America. Connecticut Sun players will visit locations around the state this summer, reading and speaking to children about the importance of literacy.



PACK THE PLACE PINK

The Connecticut Sun supports the WNBA's Breast Health Awareness initiative, and will host "Pack The Place Pink" night again this season. Sun players will wear special pink uniforms that will be auctioned after the game, and the team will once-again conduct a silent auction on the concourse to raise money in the fight against breast cancer. A group of breast cancer survivors will be presented with pink and white basketballs. The WNBA will celebrate Breast Health Awareness during the week of August 18-24th. The Sun will host "Pack The Place Pink" on August 22nd during the game against the Minnesota Lynx.



In 2007, the Connecticut Sun established the Connecticut Sun Foundation, a charitable organization dedicated to improving the lives of Connecticut's youth by supporting athletic and educational endeavors. Interests include providing educational scholarships to high school seniors, and grants for the refurbishment of basketball courts and equipment. The Sun takes pride in giving back to the community where our fans live, work and play. We are committed to using our resources to leave a lasting legacy in Connecticut, supporting fitness and education programs that will help to create the foundation for healthy and rewarding lives.

CSF SCHOLARSHIP

On April 26, 2012, the Connecticut Sun Foundation announced it would donate \$20,000 over the next two years to Goodwin College, establishing a scholarship fund to support adult students returning to school to complete a degree. A total of eight adult students will receive awards of \$2,500 each for the next two years. The median age for Goodwin College students is 28 years old. The college specializes in offering educational opportunities to non-traditional students with flexible programming that makes it convenient for working adults to attend classes.



ConnecticutSun.com

ConnecticutSun.com

COMMUNITY RELATIONS











TIR

)A

100% Farmer Owned



1 (800) 832-8929 SUPERCOW.COM



MATIO



INFORMATION

ABOUT MOHEGAN SUN ARENA

Home to the WNBA's Connecticut Sun, the 10,000-seat, state-of-the-art Mohegan Sun Arena opened in November of 2002, and is now internationally recognized as a premier entertainment facility. It is ranked third in the United States and fourth in the world by Billboard Magazine. It was the 2008 and 2010 recipient of a Country Music Award for "Casino of The Year." Venues Today also ranked Mohegan Sun Arena #4 in 2011, and ranked it in the top six of "Top Stops of The Decade" in 2012. The arena has hosted championship boxing, college and professional men's and women's basketball, Davis Cup tennis, professional bull riding and professional bowling. This year, the WNBA All Star Game returns to Mohegan Sun for the third time since. World-renowned performers who have played at the arena include Billy Joel, Fleetwood Mac, Britany Spears, Kenny Chesney, Elton John, Michael Buble, Neil Diamond, Jimmy Buffett, Cher, Rascal Flatts, Bon Jovi, Keith Urban, Carrie Underwood, Phil Collins, Shania Twain, Janet Jackson, Aerosmith, Rod Stewart and Justin Timberlake.

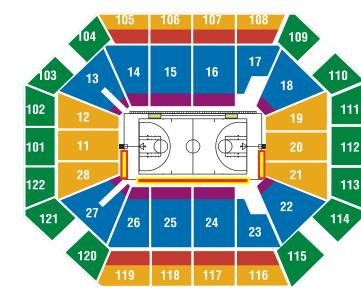


\$56 \$36 \$31

\$26 \$22

ABOUT MOHEGAN SUN AND THE MOHEGAN TRIBE

Mohegan Sun, owned by the Mohegan Tribe, is one of the largest, most distinctive and spectacular entertainment, gaming, shopping and meeting destinations in the United States. Situated on 185 acres along the Thames River in scenic southeastern Connecticut, Mohegan Sun is within easy access of New York, Boston, Hartford and Providence and located 15 minutes from the museums, antique shops and waterfront of Mystic Country. What began with Casino of the Earth in 1996 has evolved into a legendary destination that now includes Casino of the Sky and Casino of the Wind, with nearly 350,000 square feet of total gaming space; The Shops at Mohegan Sun, featuring more than 60 retail shops and dining venues ranging from food court-style to gourmet; the 10,000-seat Mohegan Sun Arena for world-class sporting events and concerts; and a 34-story luxury hotel, featuring 1,200 guest rooms and suites, premier meeting and convention space and a world-class spa. In 2007, Mohegan Sun added Mohegan Sun Country Club at Pautipaug – an 18-hole private course – to its list of amenities. More information is available by calling 1.888.226.7711 or visiting mohegansun.com.







ConnecticutSun.com

ConnecticutSun.com

INFORMATION



SOLAR POWER

In its ninth season, the Solar Power Dance Team is comprised of energetic and spirited dancers that will be sure to keep Sun fans on their feet!

Directed by Rachel Pirie with assistance from Shana Pirie, Solar Power performs at all Sun home games. Solar Power will also join the Sun players, coaches and front office staff on various community events throughout the year.

CONNECTICUT SUN KIDS

The Connecticut Sun Kids returns for its seventh season! This hip hop team comprised of kids ages 7-15 brings a new level of energy to the Mohegan Sun Arena. Watch for them at various games throughout the season!





2013 MEDIA GUIDE | 223

INFORMATION



BLAZE

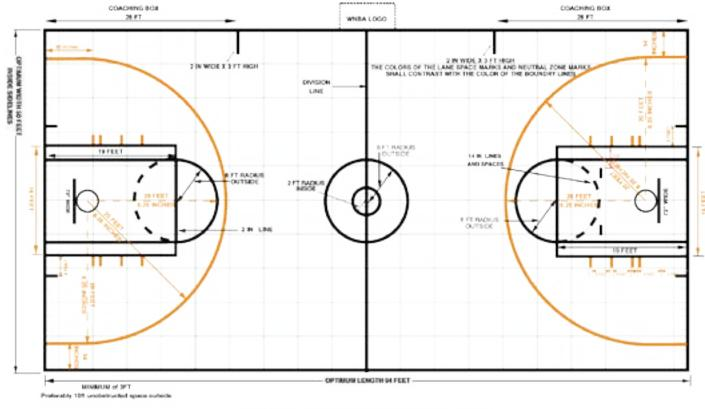
Blaze is the official mascot of the Sun. Blaze's sunny disposition has warmed the hearts of thousands. Bright and full of energy, Blaze is up every day at dawn getting ready to entertain fans and cheer on our favorite WNBA team.

SENIOR SUN

The Senior Sun Dance Team is back for its five season. This group of women and men ages 50 and above is eager to show their stuff! Get ready for the hippest group in town!

APPEARANCES

To schedule Solar Power or Blaze for an upcoming event, contact the Sun at 860.862.4000.



OFFICIAL WNBA COURT DIAGRAM

