

ConnecticutSun.com | 877–SUN–TIXX | 1 Mohegan Sun Boulevard, Uncasville, CT 06382

2010 SCHEDULE

MAY

SUN	MON	TUE	WED	THU	FRI	SAT
2	3	4 11:00 AM vs. ATL	5	6	7 7:30 PM vs. Poland	8
9	10	11 11:00 AM @ NY	12	13	14	¹⁵ 3:30 PM vs. CHI
16	17	18	19	20	21 7:00 PM @ ATL	22
23 3:00 PM Vs. WAS	24	25	26	27 7:30 PM vs. MIN	28	29
30 4:00 PM @ WAS	31					

JUNE

JOHL						
SUN	MON	TUE	WED	THU	FRI	SAT
		1	2	3	4 7:30 PM vs. NY	5
⁶ 1:00 PM vs. SAN	7	8	9	10	11 7:30 PM vs. IND	12
¹³ 6:00 PM @ IND	14	15	16	17	18 10:30 PM @ LA	19
20 6:00 PM @ PHO	21	22 7:30 PM vs. CHI	23	24	25 7:30 PM vs. PHO	26
27 4:00 PM @ Ny	28	29 8:00 PM @ TUL	30			





JULY

SUN	MON	TUE	WED	THU	FRI	SAT
				1 8:00 PM @ Chi	2	3
4	5	6 8:00 PM @ SAN	7 7:00 PM @ Atl	8	9	10 3:30 PM All star
11	12	13	14 1:00 PM @ IND	15	16	¹⁷ 7:00 PM vs. ATL
18	19	20 8:00 PM vs. NY	21	22	23	24 7:00 PM vs. LA
25	26	27 7:30 PM vs. WAS	28	29	³⁰ 7:30 PM vs. ATL	31

AUGUST

SUN	MON	TUE	WED	THU	FRI	SAT
1 4:00 PM @ NY	2	3 8:00 PM @ MIN	4	5 10:30 PM @ SEA	6	7
8 5:00 PM vs. WAS	9	10 7:00 PM @ WAS	11	12	¹³ 7:30 PM vs. SEA	14
15 5:00 PM vs. IND	16	17 7:30 PM vs. TUL	18	19	20 8:30 PM @ Chi	21
22 4:00 PM @ NY	23	24	25	26	27	28
29	30	31				

ConnecticutSun.com

Game times are Eastern Daylight Time.

TABLE OF CONTENTS

Connecticut Sun Roster 3
Media Information
Front Office7Staff Directory8Mitchell Etess9Jeffrey Hartmann9Chris Sienko9Mike Thibault10Scott Hawk11Bernadette Mattox11Jeremy Norman12Joanna (Jodi) Hopkins12Sun Business Operations Staff13-14
Sun Players 14
Sun History 32 Notable Dates. 33 All-Time Rosters 38 All-Time College/Country Roster 44 Sun By The Numbers. 44 Sun By The Numbers. 44 All-Time Coaching Records, 4ssistant Coaches Assistant Coaches 45 All-Time Draft Picks. 46 All-Time Trades 47 2009 Results 50 2007 Results 52 2006 Results 54 2005 Results 54 2003 Results 58 2003 Results 60 2002 Results 62 2001 Results 62 2001 Results 64 2000 Results 64 2000 Results 68 999 Results 68 Records 70
Regular Season Records71Career Leaders72Sun Records73Opponent Records77Mohegan Sun Arena Records79Miscellaneous Records82

Playoff Records84Career Leaders85Sun Records85Opponent Records87All Time Playoff Results91Year-by-Year Playoff Statistics92
Opponents 105 Atlanta Dream 106 Chicago Sky 106 Indiana Fever 107 Los Angeles Sparks 107 Minnesota Lynx 108 New York Liberty 108 Phoenix Mercury 109 San Antonio Silver Stars 109 Seattle Storm 110 Tulsa Shock 110 Washington Mystics 111
WNBA History
Community Relations 122
Information125Mohegan Sun.126Arena Seating Chart.126Dance Team and Mascot127WNBA Court Diagram127

CONTACT INFORMATION 1 Mohegan Sun Boulevard Uncasville, CT 06382 Phone: (860) 862-4000 Fax: (860) 862-4010 www.connecticutsun.com Ticket Information: 1-877-SUN-TIXX Media Relations Manager, Bill Tavares: Office (860) 862-4073 Cell (860) 961-0240 btavares@connecticutsun.com

2010 CONNECTICUT SUN ROSTER

No.	Player	Pos.	Ht.	Wt.	Birthday	School/Country	WNBA
3	Sha Brooks	G	5-7	145	11/10/86	Florida	R
31	Tina Charles	С	6-4	198	12/5/88	Connecticut	R
41	Kerri Gardin	F	6-1	168	5/19/84	Virginia Tech	2
5	Kelsey Griffin	F	6-2	179	7/2/87	Nebraska	R
7	Sandrine Gruda	F-C	6-4	185	6/25/87	France	2
23	Allison Hightower	G	5-10	139	4/6/88	Louisiana State	R
10	Anete Jekabsone-Zogot	a G	5-9	167	8/12/83	Latvia	1
15	Asjha Jones	F	6-3	196	8/1/80	Connecticut	8
1	Kailey Klein	G	5-11		5/29/88	Cleveland State	R
25	May Kotsopoulos	G	5-10	162	8/23/88	Vermont	R
20	Kara Lawson	G	5-9	169	2/14/81	Tennessee	7
13	Johannah Leedham	G-F	5-11		12/5/87	Franklin Pierce College	R
88	Judie Lomax	F	5-11		8/11/88	Columbia	R
55	Pauline Love	F	6-1	158	4/5/87	Southern Mississippi	R
4	Danielle McCray	G-F	5-11		10/8/87	Kansas	R
21	Renee Montgomery	G	5-7	143	12/2/86	Connecticut	1
00	Kaitlin Sowinski	С	6-4	185	1/21/86	Sacred Heart	R
22	DeMya Walker	F	6-3	200	11/28/77	Virginia	10
14	Tan White	G	5-7	154	9/27/82	Mississippi State	5

Head Coach	Mike Thibault (St. Martin's '79)
Assistant Coaches	Scott Hawk (Nebraska-Omaha)
	Bernadette Mattox (Georgia)
Athletic Trainer	Jeremy Norman
Strength & Conditioning Coach	Jodi Hopkins
Equipment Manager	Abby Gordon
Video Coordinator	Jon Whitkin

Pronunciation Guide

Sha Brooks	Shay
Kerri Gardin	Garden
Asjha Jones	Asia
Anete Jekabsone-Zogota	Ah-net-uh Yake-ab-sone Zuh-go-tuh
Sandrine Gruda	San-dreen Grooda
May Kotsopoulos	Kot-SOP-O-Lus
Kaitlin Sowinski	SO-Win-Ski
DeMya Walker	de-My-a
Mike Thibault	TEE-bo

ConnecticutSun.com



2010 Media Guide 5

DIRECTIONS TO MOHEGAN SUN ARENA

From New York

From I-95 North to Exit 76/I-395 North. Take Exit 79A (Route 2A) East and follow to Mohegan Sun Boulevard.

From Boston

Take I-90 (Mass. Pike) West to I-395 South. Take Exit 79A (Route 2A) East and follow to Mohegan Sun Boulevard.

From Hartford

Take I-84 East to Route 2 East to I-395 South. Take Exit 79A (Route 2A) East and follow to Mohegan Sun Boulevard.

From Providence_

From I-95 South to Exit 84N (Route 32 North). Take Route 32 North to I-395 North. Take Exit 79A (Route 2A) East and follow to Mohegan Sun Boulevard.

Unless otherwise specified, the Sun will practice at the Charles B. Luce Field House at Connecticut College.

Charles B. Luce Field House, Connecticut College 270 Mohegan Ave., New London, Ct., 06320-4196 Main switchboard: 860-447-1911

DIRECTIONS TO THE CHARLES B. LUCE FIELD HOUSE

From New York

From I-95 North take exit 83. Make a left at the light at the end of the exit. Go to the next light, and turn right past the entrance to the Coast Guard Academy onto Route 32 North. Turn right at the third stoplight, you will see a sign for the complex.

From Boston

Take I-90 (Mass. Pike) West to I-395 South. Take exit 78 (left exit) and get onto Route 32 South. Continue on Route 32 South, under the pedestrian bridge and make a left at the light into the complex.

From Hartford

Take Route 2 East to the end onto Route 395 South (Exit 28S). Travel approximately eight miles to exit 78 (left exit) and get onto Route 32 South. Continue on Route 32 South, under the pedestrian bridge and make a left at the light into the complex.

From Providence

From I-95 South take exit 84 N. This will bring you onto Route 32 North. At the third stoplight, turn right. You will see a sign for the complex.

TRAINING CAMP/PRACTICE INFORMATION

- The last 30 minutes of each practice will be open to the media, unless otherwise posted by the Sun Media Relations Department. Media planning to attend a practice should call that morning to check that practice times have not been changed, or that practice has not been canceled.
- All interviews will be conducted after practice sessions. The only exceptions will be after prior clearance has been received from the Sun Media Relations Department. Players and coach are both available after the morning session, while only the coach will be available after the evening session.
- At right please find the Sun policies and procedures that will assist you in your coverage of Sun basketball.

If you have any questions, please contact the Sun Media Relations Department at (860) 862-4073.

ConnecticutSun.com

WNBA MEDIA ACCESS POLICIES

DAY OF GAME_

Shootarounds: All shootarounds will be closed to the media, but all players and the head coach will be available for a 15-minute interview session in a designated interview area. For home games, the Sun usually shoot at 10:00 a.m. at Mohegan Sun Arena. There will be a 15-minute media access period following shootaround. As with all home games, interviews will take place in the gym area. There is no locker room access at the practice facility. For road games, media should contact the Sun Media Relations Department to verify shootaround times and media access periods. Should the team not have a shootaround, it is not required to have a media "shootaround" interview session.

Pre-Game: The league will retain the policy of a 30-minute open locker room beginning 90 minutes before the game. All head coaches must make themselves available for a minimum of 15 minutes beginning anywhere from 15 minutes prior to the open locker room period through the end of the open locker room period.

Post-Game: No later than 10 minutes following the game, all coaches must make themselves available to the media. Following a five-minute window for coaches, all locker rooms will be open to the media.

OFF DAY ACCESS _

Practice: The Sun will follow WNBA guidelines regarding coach and player availability. Please check with the media relations department regarding open practice times for that day. No interviews will take place prior to practice without advance arrangements being made through the media relations department. All interviews will take place on the court at the Sun's practice facility (No Locker Room Access).

CREDENTIALS

PRESEASON / REGULAR SEASON GAMES

Media credentials are issued to working media only. Media will-call is located at Window #1 of the Mohegan Sun Arena Box Office. Media will-call opens two hours prior to game time. All credentials are non-transferable and any unauthorized use will subject bearer to ejection from Mohegan Sun Arena and confiscation of the pass. NOTE: All personal items are subject to search upon entering Mohegan Sun Arena. Individual game credentials should be requested through the Sun Media Relations Department a minimum of 24 hours prior to game time or by 3:00 p.m. Friday for all Saturday, Sunday and Monday contests.

Single game credentials will be issued on a space available basis. Members of the media that have a WNBA pass, please check in at the will-call window to pick up a single game credential. WNBA-issued passes will not be accepted at security checkpoints. Credentials are good for admittance to the arena, press working area, media seating and both locker rooms. Media access to the locker rooms will follow the guidelines stated above.

ABSOLUTELY NO AUTOGRAPHS DURING THE MEDIA ACCESS PERIOD.

Interviews that need advance preparation or special accommodation should be arranged by contacting the Sun's Media Relations Department. This includes all live television interviews for pre- and post-game. Photo credentials will be issued in the same manner as other passes. Newspapers and magazines on assignment may obtain passes by having the photo editor request a single game credential. No freelance photographer credentials are issued without an assignment sheet from an accredited publication.

PLEASE CONTACT THE SUN MEDIA RELATIONS DEPARTMENT TO VERIFY PRACTICE TIMES, AS SESSIONS ARE ALWAYS SUBJECT TO CHANGE!

For more information, call the Sun Media Relations Department:Bill TavaresJennifer HildebrandMedia Relations ManagerPublicist(860) 862-4073(860) 862-4087

MEDIA PERSONNEL PHOTOS



Ned Griffen New London Day







Hartford Courant



Rich Zalusky

Willimantic Chronicle

Roger Cleaveland Waterbury Republican-American



Jonathan Hamilton Tribal Publications



Chris Elsberry **Connecticut Post**



Jim Clark Full Court Press





Mike Gorman

TV Play by Play

Pat Eaton-Robb

Associated Press

Jim Fuller New Haven Register

Mike DiMauro

New London Day



Mike D'Avino Sports Page Magazine



Rebecca Lobo **TV Color Analyst**



BOB HEUSSLER

Bob Heussler returns for his eighth season handling play-byplay broadcasts for Connecticut Sun games.

An anchor for the country's first all-sports radio station - New York City's WFAN - Heussler has over 25 years of experience as a basketball play-by-play announcer. He is the radio voice of Fairfield University basketball, a backup playby-play radio announcer for the New Jersey Nets, and is a former radio play-by-play announcer for UConn basketball and football.

Heussler has also anchored the Connecticut Radio Network's

coverage of the Buick Open golf tournament, and the Volvo International and Pilot Pen Tennis tournaments and does assignment work for Westwood One Radio.

A former sports director at WICC in Bridgeport, and sports anchor at WELI in New Haven, Heussler joined WFAN in New York as an update anchor in 1993. He has worked as a network anchor for ESPN Radio, and currently serves as an instructor of student broadcasters at both Yale and Fairfield University.

A graduate of the University of Bridgeport, Heussler lives in Hamden with his wife Marcia. They have two sons, Stephen and Gary.



2010 Media Guide | 6





BUSINESS OFFICE

1 Mohegan Sun Blvd. Uncasville, CT 06382 **Tel:** 860-862-4000 **Fax:** 860-862-4010

TRAINING FACILITY

Charles B. Luce Fieldhouse Connecticut College 270 Mohegan Ave. New London, CT 06320 **Tel:** 860-447-1911

FieldhouseMohegan Sun Arena (9,518)egeRadio: Webcaste.TV: TBD06320www.connecticutsun.com

Owner	
Chief Executive Officer/Governor	Mitchell Etess
Chief Operating Officer	Jeffrey Hartmann
Alternate Governor	Raymond Pineault
Vice President and General Manager	Christopher Sienko
Head Coach	Mike Thibault
Assistant Coach	Scott Hawk
Assistant Coach	Bernadette Mattox
Head Athletic Trainer	Jeremy Norman
Strength and Conditioning Coach	-
Video Coordinator	Jon Whitkin
Equipment Manager/ Travel Coordinator	Abby Gordon
Director of Marketing	Gwendolyn Pointer
Director of Business Operations	
Media Relations Manager	Bill Tavares
Community Relations Manager	Dallas Pride
Game Operations Manager	
Sales Manager	
Account Executive	
Account Executive	
Account Executive	Katie Berube
Account Executive	Louis Nuzzo, Jr.
Account Executive	
Account Executive	
Publicist	
Administrative Assistant	Bill Tinnel
Team Physician	
Team Physician	
Director of Box Office Operations	
Vice President Sponsorship/Sales	
Event Production Supervisor	
Radio Play-by-Play	
TV Play-by-Play	
TV Color Analyst	
TBD	

ConnecticutSun.com

2010 Media Guide | 8

QUICK FACTS



MITCHELL ETESS

CHIEF EXECUTIVE OFFICER

In his eighth year as CEO of the Connecticut Sun, Mitchell Grossinger Etess oversees team operations on behalf of the Mohegan Tribe, representing the ownership in all matters pertaining to the day-to-day functioning of the franchise on both the administrative and basketball sides of the organization.

Born into a family of hoteliers, Etess brings literally a lifetime of experience in the hospitality industry to his role as Chief Executive Officer of the Mohegan Tribal Gaming Authority (MTGA) and President and CEO of Mohegan Sun. Etess joined Mohegan Sun as a member of the casino's pre-opening team in 1996 as Senior Vice President of Marketing, and was responsible for marketing, food and beverage, sports and entertainment and hotel operations.

In 2004, Etess was promoted to President and CEO to oversee the overall management and operation of Mohegan Sun, the Northeast's premier entertainment destination. In 2006, Etess was appointed CEO of the MTGA, assuming responsibility of the overall management and operation of Mohegan Sun and its sister entities, including Mohegan Sun at Pocono Downs – Pennsylvania's first slots casino and harness race track in Wilkes-Barre – and five off-track wagering facilities in Pennsylvania.

Prior to his position at Mohegan Sun, he served as Vice President of Marketing at Players Island Resort-Casino-Spa in Nevada. From 1988 to 1994, Etess was employed at Trump Plaza Hotel & Casino in Atlantic City, rising through the ranks from Public Relations Manager to Senior Vice President of Marketing. Before that, Etess was a partner in the advertising and public relations firm of Gordon Etess Associates in Pinehurst, N.C., working there after serving as General Manager at CCA/Holly Inn in Pinehurst.

Before 1985, Etess worked in virtually every capacity at his family-owned Grossinger's Hotel in Grossinger, N.Y. It was here that Etess, raised at the hotel, received his early training in the hospitality industry.

A graduate of Columbia University, Etess resides in East Lyme with his wife Karen. They have two daughters, Piper and Maxie.



JEFF HARTMANN CHIEF OPERATING OFFICER

In his eighth year as COO of the Connecticut Sun, Jeffrey E. Hartmann is responsible for overseeing the team's finance department, monitoring all aspects of team finances and ensuring that all WNBA league financial reporting requirements are met.

Hartmann is also the Executive Vice President and Chief Operating Officer of the Mohegan Tribal Gaming Authority and Mohegan Sun, where he has been employed since December of 1996. In this position, Hartmann oversees External Development, Construction Management, Information Technology, MTGA Corporate finance and SEC reporting. In addition, he is responsible for daily operations of Mohegan Sun at Pocono Downs, located in Wilkes Barre, Penn.

Prior to his most recent promotion, Hartmann was the Executive Vice President of Finance and Chief Financial Officer of Mohegan Sun from 1996-2004, supervising day-to-day management of the accounting, financial reporting to the Securities Exchange Commission and bondholder and bank relations.

Hartmann has 18 years of experience in the casino and hotel industry. Prior to joining the Mohegan Tribal Gaming Authority, he served as Vice President of Finance at Foxwoods Management Company from August 1991 until December of 1996. A certified public accountant, Hartmann was employed by PricewaterhouseCoopers, LLP, as an Audit Manager, from 1984 to 1991.

A graduate of Rutgers University, Hartmann resides in Old Lyme, Connecticut with his wife Marisa and their four children.



RAYMOND PINEAULT

ALTERNATE GOVERNOR

In his five years with Mohegan Sun, Raymond Pineault, Senior Vice President of Casino Operations, has been responsible for overseeing areas varying from the legal department, risk management, human resources, supply chain management, and security and surveillance and his current responsibilities include oversight and management of Mohegan Sun gaming operations including table games management, slot, racebook and keno operations as well as poker operations. In his current position, Pineault is a member of the senior Executive Committee and duties including department budget approval, staffing, business planning and strategic plan development. He is in his first season as an alternate governor for the Connecticut Sun.

Prior to joining the Mohegan Sun in 2005, Pineault was Senior Staff Attorney for the Mohegan Tribe where he was responsible for reporting to the Tribal Council on all matters related to business development, financial reporting, debt structure, as well as bond and bank financing. In addition, in his role with the Tribe, Pineault provided legal services to several of the Tribes departments, including, the Housing Authority, Planning and Development Department and the Tribal Employment Rights Office. From August 1999 to March 2001 Pineault worked in the financial services industry providing legal advice on regulatory compliance and mortgage finance.

A graduate of the University of Connecticut with a Bachelor of Arts and Quinnipiac College School of Law, Pineault resides in Glastonbury, Conn. with his wife Allyson and three children Ashley, Ryan and Morgan.





CHRIS SIENKO VICE PRESIDENT AND GENERAL MANAGER

Entering his eighth season with the Connecticut Sun, Chris Sienko is the Vice President and General Manager, directing the business and basketball operations for one of the most successful franchises in the WNBA. As part of his day-to-day responsibilities Sienko also oversees Sponsorship and Regional Marketing on behalf of Mohegan Sun.

Working closely with Sun coach Mike Thibault, Sienko has been extremely aggressive during each off-season, using trades and free agent signings to build a team that has been a perennial contender, qualifying for the playoffs in six of its first seven seasons since relocating from Orlando following the 2002 WNBA season.

Missing the post-season in 2009 was unfamiliar territory and drastic changes were made to bring a new direction to the team, including the blockbuster trade in January that brought Renee Montgomery and the No. 1 pick in the 2010 WNBA Draft to Connecticut in exchange for Lindsay Whalen and the No. 2 pick. The Sun used their No. 1 pick to select UConn star Tina Charles. Unrestricted free agent Kara Lawson was also added in the off-season to help solidify the backcourt along with DeMya Walker, who was picked in the Sacramento dispersal draft.

Twelve of the 14 trades in franchise history have happened while Sienko has been the GM of the Sun. Previous trades have netted Margo Dydek, Asjha Jones and Whalen.

Sienko was charged with overseeing a hectic transition period that began when the Mohegan Tribe purchased the Orlando Miracle on Jan. 28, 2003. In the days between that announcement and the Sun's first preseason game against the New York Liberty, Sienko traded for Connecticut icon Rebecca Lobo, hired coach Mike Thibault and the rest of the Sun front office staff, helped negotiate the team's radio and television contracts and managed all of the other day-to-day business functions of the franchise, including player contracts and personnel moves for the team. In addition to his role as GM for the Sun at that time, Sienko was concurrently directing all sporting events for the property, including boxing, wrestling, college and professional basketball, bowling, billiards and more.

Sienko was the impetus behind the creation of the Connecticut Sun Foundation, a not-for-profit founded in 2007. The Foundation awards an annual Bright Horizons Scholarship to one deserving Connecticut high school senior, and it helps high-risk individuals in our community. He has served on the board of the Foundation since its inception.

Sienko sits on several different committees for the WNBA including the Competition Committee, Rules and Regulations, Marketing, Advertising and Sponsorship committees. He is also on an advisory committee, made up of all the COOs in the league. Outside of the league, Sienko also sits on the Board of Directors for the not-for-profit Channel 3 Kids Camp based in Andover, CT.

This summer, Chris will be overseeing his third All-Star game – this year versus the United States National Team (core players who will make up the 2012 Olympic team) – to be hosted at Mohegan Sun Arena in July.

Prior to joining Mohegan Sun, Sienko was an integral part in the start up of another professional sports team, the ABL's New England Blizzard, where he served as vice president of marketing, then general manager. He also was president of the Arthur Robert Group, a small advertising agency in Connecticut for eight years, as well as vice president of marketing for thePit.com, which was successfully sold to Topps, Inc. in 2000.

Sienko is a graduate of the University of Connecticut.



MIKE THIBAULT

HEAD COACH

Returning for his eighth season with the Connecticut Sun, Mike Thibault is firmly established as one of the premier coaches in the WNBA.

Currently the longest-serving coach in the league, Thibault is a two-time WNBA Coach of the Year who has compiled a 143-95 regular season record. His .601 winning percentage is first among active coaches, and fifth all time. On July 22, 2007, Thibault became the third fastest coach in league history to win 100 games, reaching the milestone in just 159 games.

Last year, Connecticut's bid for a seventh straight trip to the playoffs unraveled late in the season as the Sun struggled without All Star forward

and leading scorer Asjha Jones, who missed the final 11 games with a strained Achilles tendon. The Sun also lost Tamika Whitmore for 10 games midway through the season because of a knee injury, and Amber Holt for eight games at the start of the season with a broken right hand. The Sun were not eliminated until the second to last game of the year, a loss at Atlanta on Sept. 11th, finishing with a 16-18 record.

In the off-season, Thibault began planning an overhaul that would eventually lead to a blockbuster trade that sent veteran point guard Lindsay Whalen and the No. 2 pick in the 2010 WNBA Draft to Minnesota in exchange for second-year guard Renee Montgomery and the No. 1 pick in 2010. The Sun used that pick to select UConn star Tina Charles, and also executed a draft day trade with Minnesota that netted Nebraska star Kelsey Griffin with the No. 3 pick in the draft. Additionally, Connecticut signed veteran free agent Kara Lawson and selected veteran forward DeMya Walker in the dispersal draft for the Sacramento Monarchs.

The decision to trade Whalen was a typically bold move for Thibault. Twelve of the 14 trades in franchise history have been made during his tenure, including the deal that originally enabled the Sun to draft Whalen with the fourth overall pick in the 2004 WNBA Draft. Asjha Jones and Margo Dydek are other notable players brought to Connecticut through trades.

Named WNBA Coach of the Year for the second time in his career in 2008, Thibault led the third-youngest team in the league to 21 victories, a sixth straight winning season and a sixth straight berth in the playoffs.

Connecticut's youth, combined with the offseason departure of veteran All Stars Katie Douglas, Nykesha Sales and Margo Dydek led to predictions the Sun would struggle in 2008. Instead, the team jumped out to an 8-1 start, matching its best record over the first nine games of a season in franchise history. Connecticut was the last team in the league to lose on the road, the last to lose two games in a row, and the first to qualify for the playoffs, earning a spot in the postseason with a win at Atlanta on August 29th.

Despite starting two rookies in 28 of 34 games in 2008, the Sun established new records for total points (2,690), scoring average (79.1 ppg.), made threes (221) and three-point shooting percentage (33.0) while becoming the third team in franchise history to win more than 20 games in a season.

Eleven different players, including five rookies, started at least one game for the Sun in 2008. A total of 14 players – Connecticut added Erin Phillips and Svetlana Abrosimova to the roster following the Olympic break – logged minutes.

Thibault's accomplishments were particularly impressive considering he was in the midst of completing a commitment to USA Basketball that began in February of 2006, when he was named an assistant coach on the staff of Anne Donovan. Thibault helped the USA Women's Basketball team win the bronze medal at the World Championships in Sao Paolo, Brazil in September of 2007, and the gold medal at the Summer Olympic Games in Beijing in August of 2008.

Named head coach of the Connecticut Sun on March 7, 2003 – following a four-year stint with the Milwaukee Bucks – Thibault inherited a squad that had never finished above .500. He guided his first team, picked to finish last in the Eastern Conference by many pundits, to an 18-16 record and the first playoff series win in franchise history, a sweep of the favored Charlotte Sting.

From 2003 through 2008, Connecticut won 127 regular season games, tied with Detroit for the most victories in that six-year span. Connecticut and Sacramento were the only teams to have six straight winning seasons during that time while Connecticut, Sacramento and Detroit were the only teams to reach every postseason.

In 2006, Thibault earned his first Coach of the Year Award after leading Connecticut to its second straight 26-8 season, its third straight Eastern Conference regular season title and its fourth straight trip to the Eastern Conference Finals. No other Eastern Conference team has ever won 26 games in a season.

During the 2005 and 2006 seasons, Connecticut was 52-16 (.764) in the regular season. Only Los Angeles and Houston have ever won more games in consecutive seasons. The Sun won 12 straight games from July 16-August 9 of 2006, the third longest winning streak in league history. Ten of those wins came without Nykesha Sales, who was out with an Achilles tendon injury. The Sun were 11-1 overall without Sales, and also went 2-0 without Taj McWilliams-Franklin.

In 2005, Thibault guided the Sun to the best regular season record ever posted by an Eastern Conference team, a 26-8 mark that included a remarkable 13-1 record against the Western Conference. Connecticut's 12-2 start over 14 games was one of the quickest in WNBA history, topped only by Houston's 13-1 start in 1998. The Sun clinched their second straight Eastern Conference regular season title with five games remaining on their schedule. Not since 2001 had a team won as many regular season games as Connecticut did in 2005.

Connecticut went on to repeat as Eastern Conference Champions, sweeping Detroit and Indiana before falling to Sacramento in the WNBA Finals, the first playoff series in league history played under a best-of-five format.

In 2004, Thibault led a Sun team that was a near-unanimous preseason pick to finish last to within one made basket of a WNBA championship. After finishing first in the Eastern Conference during the regular season for the first time in franchise history, the Sun beat Washington and New York on the way to their first Eastern Conference Championship. Connecticut won the first game of the WNBA Championship series with Seattle before eventually falling in three games.

Connecticut's 2004 run was surprising to some because Thibault had rebuilt the team following a 2003 run to the Eastern Conference Finals. Concluding the Sun needed to get younger and more athletic, Thibault risked taking a temporary step back to get better. He carried five rookies on the 2004 roster, lowering the average age of his team from 28.4 to 24.2. Among those rookies was Whalen, who averaged more than 30 minutes per game as the starting point guard.

The Sun also excelled despite losing starting forward Brooke Wyckoff to a season-ending knee injury on May 3, 2004. Wyckoff and the five other veterans who did not return to the team averaged a combined 30 points, 13.5 rebounds and 7.6 assists per game in 2003.

Thibault entered the NBA ranks in 1978 as a scout for the Los Angeles Lakers, and was promoted to director of scouting and assistant coach in 1980. The Lakers won two World Championships (1980, 1982) during his tenure. From 1982-1986, he was an assistant coach and director of scouting for the Chicago Bulls during a period when the franchise drafted Michael Jordan and Charles Oakley, while also acquiring John Paxson.

From 1987-88 Thibault was the general manager and head coach of the Calgary 88's of the World Basketball League (WBL), earning WBL Coach of the Year honors in 1988.

In 1989, Thibault began a remarkable eight-year run as general manager and head coach of CBA's Omaha Racers. The Racers made the playoffs each season (1989-97) under his watch, bringing home a CBA title in 1993, and a return to the finals in 1994. Thibault was named 1993 Sportsman of the Year by the Omaha sportscasters, and ranks sixth on the CBA all-time coaching victory list (236).

In March of 1995, he coached the silver medal winning USA National Team at the Pan American Games, and in August of 1993, he served as head coach of the gold medal-winning USA National Team at the World Championship Qualifying Tournament in Puerto Rico.

He spent the 1997-98 season as a scout for the Seattle Sonics.

Mike and his wife Nanci are active participants in the community, and have been staunch supporters of the Cystic Fibrosis Foundation since Mike's days with the Omaha Racers. In 2007, the Thibaults were co-chairs of GREAT STRIDES, the primary fundraiser of the CF Foundation's Connecticut Chapter. Mike and Nanci have two children. Eric is a graduate of the University of Missouri, and a graduate assistant coach for the women's basketball team. He has also been a member of the Sun coaching staff. Carly will be a sophomore at Monmouth University next fall, attending on a basketball scholarship.

ConnecticutSun.com



SCOTT HAWK ASSISTANT COACH

Returning for his eighth season as an assistant coach with the Connecticut Sun, Scott Hawk works primarily with the team's post players, and is also responsible for preparing game plans, and scouting opponents and college players.

In 2009, second-year center Sandrine Gruda doubled her rebound (6.3 rpg) and scoring averages (13.5 ppg) while center Chante Black led all WNBA rookies in average blocks per game, finishing second on the team with a total of 27. Before she was forced to miss the final 11 games of the season with an injury, Asjha Jones was on track to surpass her single-season career high for

rebounds (201), a mark she set in 2008.

Ranked 13th in rebound percentage, 14th in total rebounds, 14th in total defensive rebounds and 11th in total offensive rebounds in 2003, Connecticut steadily improved under Hawk's guidance, finishing the 2006 season ranked first in total defensive rebounds and second in total rebounds. Connecticut has continued to be one of the top rebounding teams in the league, even as new players have been rotated into the starting frontcourt.

Hired on March 27, 2003, Hawk brought more than 20 years of experience coaching men's and women's basketball to the Sun staff. Beginning in 1980, Hawk worked as a teacher, head coach and assistant in some of Nebraska's top high school programs, including Omaha Cathedral, Bellevue West, Plattsmouth and his alma mater, Omaha Creighton Prep. Hawk guided his teams to a pair of Nebraska state championships, and he was twice named Coach of the Year.

Hawk also served as a Director of the Omaha Crusaders, a 501 C3 non-profit corporation created to benefit young people in Nebraska and western lowa that also happens to be the parent organization of one of the largest high school summer basketball programs in Nebraska. Hawk earned a Bachelor of Science degree from the University of Nebraska (Omaha).

He lives in Connecticut with his daughters Maggie and Clare.



BERNADETTE MATTOX ASSISTANT COACH

In her eighth season as an assistant coach with the Connecticut Sun, Bernadette Mattox works primarily with the team's wing players, and is also responsible for preparing game plans as well as scouting opponents and college players.

Connecticut led the WNBA in assist-per-turnover ratio (1.34) for the second straight season and the fourth time since 2005. The Sun have not ranked lower than third in this category since the 2003 season. Connecticut also topped 600 assists for the fourth straight season, finishing with 608. The Sun ranked second in the league in assists per game.

Lindsay Whalen emerged as an All Star under the tutelage of Mattox, collecting a franchise-record 964 career assists at Connecticut with a lofty 2.1 assist-to-turnover average during that time. She was just the second player in WNBA history to average at least 10 points, five assists and five rebounds in a season, accomplishing that in 2008.

In 2007, Whalen and Katie Douglas became the first backcourt tandem in franchise history to each compile 100 assists in a season.

Hired by head coach Mike Thibault on March 27, 2003, Mattox brought 18 years of Division I and international coaching experience with her when she accepted an assistant coaching position with the Connecticut Sun. Prior to her arrival in Connecticut, Mattox made NCAA history when she became the first female to serve as a Division I assistant for a men's team, beginning a four-year stint under coach Rick Pitino at Kentucky in 1990. During the four seasons Mattox was on Pitino's staff, the Wildcats were 108-24 with a Final Four appearance in 1993. She also served as an assistant athletic director at UK from 1994-95.

In 1995, Mattox became the first African American to coach the Kentucky Women's basketball program, guiding the Wildcats for eight seasons. During her tenure as UK's head coach, she led the Wildcats to an NCAA Tournament berth in 1999. She also served as an assistant coach on the 1998 USA Basketball Women's World Championship team, which posted a 9-0 record on the way to winning the Gold Medal in Germany.

Mattox graduated from the University of Georgia, where she was a standout women's basketball player, earning the program's first All-American designation in 1979-80, when she averaged 20.6 points, 4.6 assists and 4.2 steals per game as a junior. Mattox was also the first player in Georgia women's basketball history to earn Academic All-American honors, and she finished her career averaging 15 points per game. She went on to work as an assistant to Georgia head coach Andy Landers for five years.

Mattox lives in Lexington, Ky. with her husband Vince and son Vincent.



JEREMY NORMAN

ATC/L, CES, HFI, HEAD ATHLETIC TRAINER

Jeremy Norman returns for his fifth season as Head Athletic Trainer of the Connecticut Sun. His duties include evaluation and treatment of injuries, and formulating rehabilitation programs specific to each athlete. He manages the Connecticut Sun Medical Staff.

Prior to joining the Sun, Jeremy worked at Procare Physical Therapy, while also serving as the Head Athletic Trainer at Mitchell College. In 2004, he served as the volunteer assistant athletic trainer with the Connecticut Sun. From 1999-2003.

Jeremy was a Shift Manager at Mohegan Sun Employee Center where he supervised members of the employee Fitness Center.

During the off season Jeremy assists the Mohegan Sun Arena medical staff and the Department of Athletic Regulations at various sporting events, including the CT High School basketball championships, WWE, Mixed Martial Arts, AVP beach volleyball, and National Women's Basketball League events.

Jeremy is a certified member of the National Athletic Trainers' Association, the National Academy of Sports Medicine and the American College of Sports Medicine.

A 1988 Ledyard High School graduate, Jeremy completed a bachelor in sports medicine from Keene State College in 1992. He resides in New London with his wife Julie.



JOANNA (JODI) HOPKINS STRENGTH & CONDITIONING COACH

Jodi Hopkins returns for her fourth season with the Connecticut Sun after spending four seasons in the same position with the Charlotte Sting. She develops and oversees programs for the players that will improve their speed, strength, agility and quickness.

Prior to the WNBA, Hopkins worked at the University of North Carolina for six years, overseeing a year-round training program as the strength and conditioning coach for the women's basketball team. Hopkins also worked closely with the Olympic sports programs of field hockey, women's golf, gymnastics, women's lacrosse,

softball, tennis and track. She also assisted with the strength and conditioning program for the football team from 1996-00.

Hopkins was an intern with the Charlotte Sting in 2001, and she also worked for the Greater Charlotte YMCA, designing workouts for members. Additionally, Hopkins runs her own personal athletic training company, J-Hop Fitness, which includes fitness training along with life management services. Many of her clients include Olympic athletes and many NBA and NFL players.

A Columbus, Ohio native, Hopkins graduated from Ohio University in 1997 with a degree in sports psychology. She is certified by the International Sports Science Association and the USA Weightlifting Club, and she serves as a member of the National Strength Coaches Association and the Collegiate Strength and Conditioning Association. Additionally, Hopkins is the Executive Director of the Gerald Wallace Foundation.

ERIC THIBAULT

ASSISTANT TO THE COACHING STAFF

Returning for his fourth season on the Connecticut Sun coaching staff, Thibault is responsible for preparing scouting reports on personnel, working as a practice player, participating in individual workouts with players and charting game statistics.

The son of Connecticut head coach Mike Thibault, he graduated Cum Laude in English from the University of Missouri. Thibault was a graduate assistant for the Missouri women's basketball program this past season.

A 2006 graduate of East Lyme High School, Thibault was a co-captain of both the basketball and golf teams. He helped East Lyme reach the semifinals of the CIAC Class M state basketball tournament as a senior, and was also the individual medalist for the ECC Large School Golf Tournament.

JON WHITKIN



VIDEO COORDINATOR

Jon Whitkin returns for his fifth season with the Connecticut Sun. His duties include breaking down game film, helping the coaching staff game plan, organizing and updating the team's DVD library, and coordinating video exchange with other WNBA teams.

Whitkin breaks down Sun games live, providing various edits for players and coaches at halftime, and will also supply customized edits for Sun players. In addition, Whitkin assembles and organizes game footage of college players to help the Sun coaching staff prepare for the WNBA Draft.

Whitkin has worked with the New Jersey Nets as a part time statistical analyst focusing on defense, and he has also served as a regional NBA scout for Marty Blake.

Prior to joining the Sun, Whitkin worked in the basketball operations department at Harvard for both the men's and women's programs. He oversaw the breaking down of opponent film, the updating of the recruiting data base, organizing team travel and marketing efforts.

Whitkin was also an assistant video coordinator with the Philadelphia 76ers during the 2004-05 season, coordinating video research of high school, college and international players for the 2005 NBA Draft. Additionally, he helped with video breakdown of opposing teams for scouting purposes.

Whitkin worked as an associate baseball scout in the northeast region for the Toronto Blue Jays from 2003 to 2004, aiding with statistical analysis and player evaluation.

A Swampscott, Mass. native, Whitkin graduated cum laude from Elon University in 2002 with degrees in sports management and business.

ABBY GORDON

EQUIPMENT MANAGER & TRAVEL COORDINATOR

Abby Gordon returns for her fourth season as the equipment manager and travel coordinator for the Connecticut Sun. She is responsible for team travel arrangements involving team practices, flights, hotels, and buses as well as all team equipment needs.

Gordon graduated from the University of Connecticut in May of 2007 with a degree in Exercise Science. While at UConn, Gordon served as team manager for the women's basketball, softball and soccer programs.

She also worked in the athletic communications and athletic facilities and operations departments.

STAFF PHOTOS





David Martinelli, Director of Business Operations

Account Executive

James Cali,

Account Executive

Bill Tavares, Media Relations Manager



Manager





Sales Manager



Chris Sommer, Account Executive

Katie Berube,

Louis Nuzzo, Jr., Account Executive Account Executive



Lauren Plante, Account Executive



Jennifer Hildebrand, Publicist



Diana Heiman, MD Team Physician



Ammar Anbari, MD Team Physician



April Paris, Director of Box Office Operations



Frank Pavlich, Supervisor

Event Production









ConnecticutSun.com



LAYERS

KERRI GARDIN - #41

2009 SEASON HIGHS

2005 SLASON MIGHS						
Category	Number	Date/Opponent				
MINUTES	29	TWICE				
FGM	9	9/13 VS. INDIANA				
FGA	13	9/13 VS. INDIANA				
3FGM	2	TWICE				
3FGA	5	6/21 VS. SAN ANTONIO				
FTM	6	8/29 @ PHOENIX				
FTA	10	9/13 VS. INDIANA				
OFF. REB.	6	8/29 @ PHOENIX				
DEF. REB.	9	6/19 VS. CHICAGO				
REBOUNDS	13	8/29 @ PHOENIX				
ASSISTS	7	6/19 VS. CHICAGO				
STEALS	2	SEVEN TIMES				
BLOCKS	4	8/19 VS. NEW YORK				
POINTS	23	9/13 VS. INDIANA				

CAREER HIGHS

Category	Number	Date/Opponent
MINUTES	29	TWICE
FGM	9	9/13 VS. INDIANA
FGA	13	9/13 VS. INDIANA
3FGM	3	6/24/08 VS. DETROIT
3FGA	5	TWICE
FTM	6	8/29 @ PHOENIX
FTA	10	9/13 VS. INDIANA
OFF. REB.	7	9/11/08 @ SAN ANTONIO
DEF. REB.	9	6/19 VS. CHICAGO
REBOUNDS	14	9/11/08 @ SAN ANTONIO
ASSISTS	7	6/19 VS. CHICAGO
STEALS	3	THREE TIMES
BLOCKS	4	8/19 VS. NEW YORK
POINTS	23	9/13 VS. INDIANA



PLAYOFF CAREER HIGHS Category Number Date/Opponent MINUTES 24 9/22/08 VS. NEW YORK

MINUTES	24	9/22/08 VS. NEW YORK	
GM	2	TWICE	
GA	4	9/20/08 VS. NEW YORK	
BFGM	1	9/20/08 VS. NEW YORK	
BFGA	1	THREE TIMES	
TM	2	9/18/08 @ NEW YORK	
TA	4	9/18/08 @ NEW YORK	
)FF. REB.	3	9/22/08 VS. NEW YORK	
DEF. REB.	3	9/20/08 VS. NEW YORK	
REBOUNDS	4	9/20/08 VS. NEW YORK	
SSISTS	2	9/20/08 VS. NEW YORK	
STEALS	2	TWICE	0
BLOCKS	1	9/18/08 @ NEW YORK	-
POINTS	5	9/20/08 VS. NEW YORK	E

WNBA REGULAR SEASON STATISTICS

Season G-GS M FG-FGA PCT 3FG-FGA PCT FT-FTA PCT OR/DR REB A PF ST TO BK PTS/AVG 2008-CON 34-15 540 47-133 .353 21-56 .375 22-41 .536 38/73 111 41 56 29 45 7 137/4.0 2009-CON 33-23 596 58-159 .365 10-39 .256 54-89 .607 54/89 143 39 57 25 38 24 180/5.5 TOTALS 67-38 1136 105-292 .360 31-95 .326 76-130 .585 92/162 254 80 113 54 83 31 317/4.7

WNBA PLAYOFF STATISTICS

Season	G-GS	Μ	FG-FGA	PCT	3FG-FGA	PCT	FT-FTA	PCT	OR/DR	REB	A	PF	ST	TO	BK	PTS/AVG
2008-CON	3-3	57	4-10	.400	1-3	.333	2-4	.500	4/3	7	3	6	5	1	1	11/3.5
TOTALS	3-3	57	4-10	.400	1-3	.333	2-4	.500	4/3	7	3	6	5	1	1	11/3.5



Height: 6-1 Weight: 168 Date of Birth: May 19, 1984 College: Virginia Tech '06 High School: Freedom (Morgantown, N.C.) Contract Status: Signed to a training camp contract for 2010

Transactions: Selected by the Chicago Sky in the third round (34th overall) of the 2006 WNBA Draft...Waived by the Sky on May 16, 2006...Signed a training camp contract with the Seattle Storm in 2007...Waived by the Storm on April 25, 2007... Signed as a free agent with the Connecticut Sun on March 3, 2008.

Career: Rangy and versatile forward...Quick enough to defend guards on the perimeter, but also possesses the size and strength to be productive inside...Excellent rebounder with a knack for pulling balls down in traffic...Slasher who can get to the basket.

2009 WNBA Season: Started 23 of 33 games in her second full season...Established new single-season highs in 10 statistical categories, including scoring and rebounding...Set new career highs with 23 points and nine made field goals in season-ending win over Indiana (9/13)...Narrowly missed a triple double against Chicago (6/19), finishing with 12 points, 11 rebounds and a career-high seven assists...Finished third on the team in total rebounds (143), second in offensive rebounds (54) and fourth in defensive rebounds (89)...Had the first three double-doubles of her career...Pulled down career-high nine defensive rebounds (89)...Pulled for the first three double against chicago (6/19) first against Chicago (6/19)...Pulled down career-high nine defensive rebounds (89)...Pulled for the first three doubles of her career...Pulled down career-high nine defensive rebounds (81)...Pulled for the first three doubles against Chicago (6/19)...Pulled for the first three doubles against Chicago (6/19)...Pulled for the first three doubles against Chicago (19)...Pulled for the first three doubles against Chicago (19

eight-game stretch (8/14-8/30) late in the year.

2008 WNBA Season: Rookie forward appeared in 34 games with 15 starts...Fell three rebounds short of the single-game franchise record with 14 at San Antonio (9/11)...Tied for sixth on the team in made field goals (47)...Sixth on the team in made threes (21)...Fourth on the team in total rebounds (111)...Reached double figures in four games...Dished out a career-best five assists against Minnesota (6/6)...Led the team in rebounding once and assists twice.

Position: Forward

In The Playoffs: Gardin had nine points and seven rebounds in the final two games of the first-round playoff series with the New York Liberty...Made 4 of 7 shots in those two games.

Other Professional Experience: Averaged 8.6 points and 4.8 rebounds in 13 games for Cadi la Seu D'Urgell of Spain during the winter of 2009, then signed with Elizur MacLaren Holon of Israel in January of 2010, averaging 18.4 points and 10.1 rebounds per game for her new team...Played in Croatia for Jolly JBS Sibenik during the 2008-09, averaging 14.6 points and 8.5 rebounds with three double-doubles in 10 FIBA Euroleague Women games...Spent part of the 2007-08 season with CAB Maderia in the Portuguese League...Played for Migros in the Turkish First Division for the remainder of 2007-08 season...Averaged 12.1 points, 8.5 rebounds and 1.6 assists in eight Turkish League games for Migros...Spent the 2006-07 season with Portuguese League Champion ESSA/Barreiro ... Was named both the Import and Defensive Player of the Year while also earning All-First Team honors in the Portuguese League that season.



College: Named third-team All-ACC as a senior...Was an honorable mention All-ACC as a junior in 2004-05...Led the Hokies to four consecutive NCAA appearances during her career...As a senior in 2005-06, averaged a double-double with 12.7 points and 10 rebounds...Was the ACC leader in rebounding average as a senior...Finished her career with 1,061 points...Averaged 12.4 points, 7.1 rebounds and three assists per game in seven career NCAA Tournament appearances...Had 24 career double-doubles at Virginia Tech.

Personal: Born in Burke County, N.C...Daughter of Thelma Gardin... Majored in consumer studies... Averaged 18.4 points, 13.1 rebounds, 4.4 assists, 3.9 steals and 2.0 blocks for coach Jamie Smith at Freedom High School... Named The Associated Press North Carolina Girls' Player of the Year in 2002...Scored 25 points with 19 rebounds and six assists while leading her team to a 68-52 win over Lumberton in the Class 4A title game... Was MVP of championship game...Class 4A Northwestern Conference Player of the Year...Led team to 2001 National AAU Junior Olympics title and was named MVP...Was a middle-hitter on the Freedom High vollevball team.


SANDRINE GRUDA - #7

2009 SEASON HIGHS

Category	Number	Date/Opponent
MINUTES	41	8/14 @ WASHINGTON (20T)
FGM	12	8/21 @ NEW YORK (OT)
FGA	21	8/21 @ NEW YORK (OT)
3FGM	-	-
3FGA	-	-
FTM	5	8/25 VS. DETROIT
FTA	8	8/25 VS. DETROIT
OFF. REB.	5	TWICE
DEF. REB.	9	8/29 @ PHOENIX
REBOUNDS	12	8/21 @ NEW YORK (OT)
ASSISTS	4	TWICE
STEALS	3	7/30 @ INDIANA (OT)
BLOCKS	4	8/19 VS. NEW YORK
POINTS	24	8/21 @ NEW YORK (OT)

CAREER HIGHS

Category	Number	Date/Opponent
MINUTES	41	8/14 @ WASHINGTON (20T)
FGM	12	8/21 @ NEW YORK (OT)
FGA	21	8/21 @ NEW YORK (OT)
3FGM	-	-
3FGA	-	-
FTM	6	7/24/08 VS. LOS ANGELES
FTA	8	8/25 VS. DETROIT
OFF. REB.	6	7/18/08 @ CHICAGO
DEF. REB.	9	8/29 @ PHOENIX
REBOUNDS	12	8/21 @ NEW YORK (OT)
ASSISTS	4	THREE TIMES
STEALS	4	7/1/08 VS. HOUSTON
BLOCKS	4	8/19 VS. NEW YORK
POINTS	24	8/21 @ NEW YORK (OT)



PLAYOFF CAREER HIGHS

		TICHTIC THE MAN
Category	Number	Date/Opponent
/INUTES	13	9/20/08 VS. NEW YORK
GM	2	9/20/08 VS. NEW YORK
GA	3	9/20/08 VS. NEW YORK
FGM		
FGA	-	-
TM	- /	-
TA	-	-
)FF. REB.	-	-
)ef. Reb.	3	9/20/08 VS. NEW YORK
REBOUNDS	3	9/20/08 VS. NEW YORK
SSISTS	1	9/18/08 @ NEW YORK
TEALS	1	9/18/08 @ NEW YORK
LOCKS	-	-
POINTS	4	9/20/08 VS. NEW YORK

WNBA REGULAR SEASON STATISTICS

Season G-GS M FG-FGA PCT 3FG-FGA PCT FT-FTA PCT OR/DR REB A PF ST TO BK PTS/AVG 44/66 110 28 56 19 41 26 193/6.2 2008-CON 31-1 476 81-178 455 31-57 544 2009-CON 26-25 810 151-323 .467 48-86 .558 66/99 165 35 86 23 68 41 350/13.5 --- 79-143 .552 110/165 275 63 142 42 109 67 543/9.5 TOTALS 57-26 1,286 232-501 .463

WNBA PLAYOFF STATISTICS

Season	G-GS	М	FG-FGA	PCT	3FG-FGA	PCT	FT-FTA	PCT	OR/DR	REB	Α	PF	ST	TO	BK	PTS/AVG
2008-CON	3-0	27	4-7	.571	0-0		0-0		0/4	4	1	2	1	4	0	8/2.7
TOTALS	3-0	27	4-7	.571	0-0		0-0		0/4	4	1	2	1	4	0	8/2.7



Transactions: Selected by the Sun in the first round (10th overall) of the 2009 WNBA Draft.

Career: Lanky center with explosive first step to basket...Showed major improvement in second season with Sun...Possesses combination of agility and strength...Extensive reach makes her an effective rebounder and shot-blocker...Dependable shooter with a soft touch and range out to the three-point line.

2009 WNBA Season: Missed first eight games of the season while leading France to the European Women Basketball Tournament championship in Latvia... Started 25 of 26 games...Led the Sun in rebounding (6.3 per game)...Was second on the Sun in scoring average (13.5 ppg)...Reached double figures in 20 games...Scored more than 20 points five times...Had 10 or more rebounds four times...Had two double-doubles...Set career marks for points (24) and rebounds (12) against New York (8/21)...Led the Sun in offensive rebounds (66) and blocks (41)...Was second on the team in made field goals (151)...Shot .467 from the field (151 of 323).

2008 WNBA Season: Rookie forward/center appeared in 31 games with one start...Had six double-figure games...Scored a career-high 16 points in 18 minutes at Los Angeles (7/24)...Had her first double-double at Chicago (7/18), finishing with 10 points and 11 rebounds...Tied for the team lead in blocked shots (26)...Was fifth on the team in total rebounds (110) and made field goals (79), sixth in scoring average (6.2).

In The Playoffs: Saw limited action in three games against New York...Played a season-high 12:36 in Game 2...Had four points and three rebounds in Game 2.

Other Professional Experience: Honored as the FIBA Europe Women's Player of the Year in 2010... Averaged 15 points and seven rebounds while leading France to the gold medal at the 2009 European Women Basketball Tournament in Latvia...Has played professionally in Europe since 2002...Is the starting center for the French National Team...Returned to FIBA Euroleague power UMMC Ekaterinburg in Russia for the third straight year during the 2009/10 offseason, averaging 10.3 points and 4.6 rebounds...She averaged 14 points and five rebounds through 16 games during the 2008/09 season, and 14.3 points and 5.3 rebounds per game in 2007/08...Spent the previous two seasons playing with US Valenciennes Olympic in France...Averaged 17.3 points and 5.8 rebounds during first 12 games of the year...Named the 2006 FIBA Europe Young Women's Player of the Year...Selected to the 2007 FIBA Euroleague All-Star Game in Valencia, Spain, where she had 10 points, eight rebounds and two blocked shots in 24 minutes... Named best French player and best rookie of the French Championship in 2006...Played with Pôle France (INSEP) from 2003-05...Won a bronze medal in the 2005 U18 European Championship, where she averaged 20.6 points and 8.1 rebounds...Was also named to the All-Star Five during the U18

European Championship. ..Also participated in the 2004 U18 European Championship, where she was named to the alltournament team...Played with Federal Centre of Toulouse during the 2002/03 season...First basketball clubs were Golden Lion Basket and Pôle Espoirs in Martinique.

Personal: Born in Cannes, France...Is the daughter of Ulysse Gruda, a former center for France who was a National Team selection seven times.



ANETE JEKABSONE-ZOGOTA – #10

2009 SEASON HIGHS

Category	Number	Date/Opponent
MINUTES	37	9/4 VS. NEW YORK (OT)
FGM	9	8/29 @ PHOENIX
FGA	17	8/29 @ PHOENIX
3FGM	6	9/4 VS. NEW YORK (OT)
3FGA	11	9/4 VS. NEW YORK (OT)
FTM	3	TWICE
FTA	7	8/7 @ MINNESOTA
OFF. REB.	3	7/30 @ INDIANA (OT)
DEF. REB.	7	9/4 VS. NEW YORK (OT)
REBOUNDS	7	9/4 VS. NEW YORK (OT)
ASSISTS	7	8/7 @ MINNESOTA
STEALS	1	EIGHT TIMES
BLOCKS		
POINTS	23	TWICE

CAREER HIGHS

Category	Number	Date/Opponent
MINUTES	37	9/4 VS. NEW YORK (OT)
FGM	9	8/29 @ PHOENIX
FGA	17	8/29 @ PHOENIX
3FGM	6	9/4 VS. NEW YORK (OT)
3FGA	11	9/4 VS. NEW YORK (OT)
FTM	3	TWICE
FTA	7	8/7 @ MINNESOTA
OFF. REB.	3	7/30 @ INDIANA (OT)
DEF. REB.	7	9/4 VS. NEW YORK (OT)
REBOUNDS	7	9/4 VS. NEW YORK (OT)
ASSISTS	7	8/7 @ MINNESOTA
STEALS	1	EIGHT TIMES
BLOCKS		
POINTS	23	TWICE



WNBA REGULAR SEASON STATISTICS

Season	G-GS M	FG-FGA	PCT	3FG-FGA	PCT	FT-FTA	PCT	OR/DR	REB	А	PF	ST	TO	BK	PTS/AVG
2009-CON	24-7 644	97-234	.415	39-99	.394	22-28	.786	12/66	78	59	61	9	48	0	255/9.4
TOTALS	24-7 64	4 97-234	.415	39-99	.394	22-28	.786	12/66	78	59	61	9	48	0	255/9.4



Position: Guard Height: 5-9 Weight: 160 Date of Birth: August 12, 1983 Country: Latvia Contract Status: Signed through 2011

Career: Well-rounded guard possesses excellent skills...Tremendous three-point shooter who can also drive to the basket... Outstanding passer who excels at finding teammates in transition...Good ball handler and defender...Solid rebounder... Unselfish player with great court vision.

2009 WNBA Season: Missed first seven games of the season while competing for Latvia in the European Women Basketball Tournament Championship...Started 16 of 27 games...Struggled early, then emerged as a consistent scoring threat...Averaged 11.8 points over the last 19 games of the season... Reached double figures 11 times in that span...Made a career-high six threes against New York (9/4)...Scored more than 20 points three times in four games (8/29-9/4), averaging 18.5 points per game in that span...Made multiple threes in 11 games...Made 12 of 22 threes in a three-game span (8/30-9/4)...Led the Sun in three-point shooting percentage (.394)...Led the team in scoring four times, assists three times and rebounding once.

Professional Experience: Has played internationally since 1998...Joined three-time FIBA EuroLeague Womens Champion Spartak Moscow Region during 2009-10 season...Averaged nine points per game in 14 EuroLeague contests, making 20 of 45 three-point attempts while playing with Sue Bird, Diana Taurasi, Janel McCarville, Sylvia Fowles and an array of other talented players... In Russian League action, averaged 8.7 points, 2.0 rebounds and 2.1 assists in 15 games... Averaged 22 points per game to lead Moscow Dynamo in FIBA Europe during 2008-09 season...Averaged 25 points in two playoff games against Lotos PKO BP...Missed quarterfinal series against Spartak Moscow Region with shoulder injury...Named second best basketball player in Europe in 2008 by FIBA Europe, behind Maria Stepanova...Named best female basketball player in Europe in 2007...Averaged 15.3 points per game for Dynamo in 2007...Averaged 13.1 points per game for Bourges in 2006...Scored 13.5 points per game for Bourges in 2005...Was the FIBA Europe Young Women's Player of the Year in 2005.

Personal: Born in Riga, Latvia...The daughter of former Latvian basketball star Andris Jekabsonse... Averaged 15.8 points, four assists and 3.6 rebounds for Latvia's

first Ólympic team, which finished ninth at the 2008 Summer Games in Beijing...Scored 34 points to help Latvia upset Russia in the pre-Olympic FIBA Diamond Ball Tournament...Averaged 19 points for Latvia in the Olympic Qualifying Tournament.



LAYERS

ASJHA JONES - #15

2009 SEASON HIGHS

Number	Date/Opponent
39	7/11 VS. DETROIT (OT)
13	7/22 VS. SACRAMENTO
22	7/22 VS. SACRAMENTO
1	FIVE TIMES
2	TWICE
8	6/6 VS. WASHINGTON
10	6/6 VS. WASHINGTON
5	7/22 VS. SACRAMENTO
9	6/27 VS. ATLANTA
12	6/27 VS. ATLANTA
5	THREE TIMES
3	7/2 @ INDIANA
2	TWICE
28	7/22 VS. SACRAMENTO
	39 13 22 1 2 8 10 5 9 12 5 3 2

CAREER HIGHS

Category	Number	Date/Opponent
MINUTES	42	7/6/07 @ PHOENIX
FGM	13	TWICE
FGA	22	7/22 VS. SACRAMENTO
3FGM	2	8/25/03 @ DETROIT
3FGA	4	8/25/03 @ DETROIT
FTM	9	TWICE
FTA	13	7/7/07 @ LOS ANGELES
OFF. REB.	6	FOUR TIMES
DEF. REB.	9	6/27 VS. ATLANTA
REBOUNDS	12	THREE TIMES
ASSISTS	7	7/24/04 VS. SAN ANTONIO
STEALS	3	SEVEN TIMES
BLOCKS	4	6/20/08 @ SACRAMENTO
POINTS	31	5/31/07 @ CHICAGO

WNBA REGULAR SEASON STATISTICS

Season	G-GS	Μ	FG-FGA	PCT	3FG-FGA	PCT	FT-FTA	PCT	OR/DR	REB	Α	PF	ST	TO	BK	PTS/AVG
2002-WAS	32-5	612	93-233	.399	2-10	.200	20-33	.606	39/50	89	28	88	13	39	17	208/6.5
2003-WAS	34-10	748	121-279	.434	7-17	.412	41-55	.745	62/73	135	52	109	16	63	25	290/8.5
2004-CON	34-1	699	96-239	.402	2-6	.333	41-48	.854	51/67	118	39	82	20	53	18	235/6.9
2005-CON	33-4	705	133-275	.484	2-5	.400	33-56	.589	54/67	121	40	70	10	51	7	301/9.1
2006-CON	34-2	777	155-334	.464	5-19	.263	62-79	.785	59/124	183	46	74	23	60	20	377/11.1
2007-CON	30-30	942	193-430	.449	1-12	.083	72-94	.766	65/118	183	75	90	25	91	23	459/15.3
2008-CON	33-33	963	223-461	.484	5-23	.217	110-139	.791	73/128	201	81	85	20	74	26	561/17.0
2009-CON	23-23	727	159-339	.469	5-16	.313	61-80	.763	43/93	136	56	79	20	49	13	384/16.7
TOTALS	253-108	6.174	1.173-2.590	.453	29-108	.269	440-584	.753	446/720	1.166	417	677	147	480	149	2.815/11.1

WNBA PLAYOFF STATISTICS

Season	G-GS	Μ	FG-FGA	PCT	3FG-FGA	PCT	FT-FTA	PCT	OR/DR	REB	Α	PF	ST	TO	BK	PTS/AVG	
2002-WAS	5-0	63	8-19	.421	1-2	.500	1-2	.500	3/5	8	3	13	0	1	1	18/3.6	
2004-CON	8-0	171	26-53	.491	0-0		7-11	.636	8/13	21	11	10	5	18	1	59/7.4	
2005-CON	8-0	178	29-60	.483	0-2	.000	13-23	.565	8/20	28	7	23	2	11	3	71/8.9	
2006-CON	5-0	113	14-51	.275	0-2	.000	7-16	.438	10/12	22	10	13	3	8	3	35/7.0	
2007-CON	3-3	116	22-44	.500	1-1	1.000	2-3	.667	7/17	24	10	11	3	5	2	47/15.7	
2008-CON	3-3	98	17-47	.362	0-2		11-12	.917	9/13	22	4	9	2	7	1	45/15.0	
TOTALS	32-6	739	116-274	.423	2-9	.222	41-67	.612	45/80	125	45	79	15	50	12	275/8.6	

WNBA ALL STAR GAME STATISTICS

Season	М	FG-FGA	PCT	3FG-3FGA	PCT	FT-FTA	PCT	OR/DR	REB	Α	ST	BK	PTS/AVG
2007-CON	18	5-5	1.000	0-0		0-0		1/6	7	2	0	1	10/10.0
2009-CON	18	3-7	.429	0-1	.000	0-0		1/3	4	6	1	0	6/6.0
TOTALS	36	8-12	.667	0-1	.000	0-0		2/9	11	8	1	1	16/8.0

ConnecticutSun.com



PLAYOFF CAREER HIGHS

Category	Number	Date/Opponent	
MINUTES	47	8/23/07 VS. INDIANA	10
FGM	10	8/27/07 @ INDIANA	
FGA	22	8/23/07 VS. INDIANA	
3FGM	1	TWICE	
3FGA	2	8/25/02 @ NEW YORK	A.
FTM	5	9/20/05 @ SACRAMENTO	0
FTA	7	9/20/05 @ SACRAMENTO	
OFF. REB.	3	EIGHT TIMES	18
DEF. REB.	8	TWICE	
REBOUNDS	11	9/22/08 VS. NEW YORK	1
ASSISTS	5	TWICE	1
STEALS	3	8/27/07 @ INDIANA	
BLOCKS	2	9/14/05 VS. SACRAMENTO	And I
POINTS	21	TWICE	11



Height: 6-3 Weight: 196 Date of Birth: August 1, 1980 College: UConn '02 High School: Piscataway, N.J. Contract Status: Signed through 2011

Transactions: Selected by the Washington Mystics in the first round (4th overall) of the 2002 WNBA Draft...Acquired from the Washington Mystics in exchange for a first round pick in the 2004 WNBA Draft (8th overall) in a three-team trade that also included the Phoenix Mercury.

Career: Athletic power forward combines grace and toughness...Possesses variety of offensive skills...Consistent mid-range jump shooter with ability to score from difficult positions...Excellent passer topped 400 career assists last year...Clutch playoff performer averaged 15.3 points and 7.6 rebounds per game the last two postseasons...Has reached double figures in 50 of last 57 games.

2009 WNBA Season: Promising season was cut short by strained left Achilles...Played just 23 games...Named to WNBA Eastern Conference All Star team for the second time in her career...Led the team in scoring (16.7 ppg)... Set new team record for consecutive double-figure scoring games with 18 (6/16-8/9)...Reached double figures 21 times in 23 games overall...Led the Sun in scoring 12 times, and in rebounding seven times...Had eight games of 20 or more points...Reached 2,500 career points during victory over Chicago (6/19)...Tied her career high with 12 rebounds against Atlanta (6/27)...Had three double-doubles...Had a career-high 13 made field goals against Sacramento (7/22)...Made 10 or more shots from the field four times.

2008 WNBA Season: Put together MVP-caliber season... Named to All-WNBA Second Team...Finished ninth in MVP vote...Set a new single-season franchise record for made field goals (223)...Tied the franchise single-season record for scoring average (17 ppg.)...Established single-season career highs for total rebounds (201), defensive rebounds (128), offensive rebounds (73), assists (81), blocks (26) and free throws (110)...Led the Sun in scoring for 10 straight games from June 16th at Seattle until July 8th at Detroit, the longest such streak in franchise history and one of the longest in league history...Led the Sun in scoring 20 times overall...Reached double figures in 28 games, surpassing her previous single-season best of 25...Had 12 games with 20 or more points, three more than her previous single-season best...Scored 30 points for the second time in her career against Atlanta (6/27). tying the single-game franchise record for made field goals (13) that same night...Had seven games with 10 or more made field goals...Had two double-doubles...Led or



tied for the lead in rebounding 10 times...Scored her 2,000th career point at Minnesota (6/10)...Became the sixth player to reach 1,500 points in a Sun uniform the same night...Started 33 games before sitting out the season finale against Washington (9/13).

In The Playoffs: Led the Sun in scoring and rebounding during first round series with New York... Averaged 15 points and 7.3 rebounds per game...Had 18 points and a playoff career-high 11 rebounds in Game 3 loss to Liberty (9/22)...Made 11 of 12 free throw attempts in the series. **2007 WNBA Season:** Veteran forward had a breakout season in first year as a full-time starter...Named to the WNBA Eastern Conference All Star team for the first time...Set then single-season career highs in numerous categories, including scoring average (15.5 ppg), points (434), offensive rebounds (65), field goals (193), assists (75) and minutes (942)... Scored in double figures 25 times...Scored 20 or more points nine times, five more times than in her previous three seasons combined...Had a career-high 31 points in a win at Chicago (5/31)...Led the Sun in rebounding 10 times...Led the Sun in scoring eight times...Missed final three games of regular season with ankle injury.

In The Playoffs: Averaged 15.7 points and eight rebounds per game in the playoffs...Notched first career playoff doubledouble with 20 points and 10 rebounds in triple-overtime victory over Indiana in Game 1 (8/23)...Tied her playoff career-high with 21 points in Game 3 loss at Indiana (8/27)...Established a career-best for the playoffs with six assists in Game 3.



2006 WNBA Season: Among the top sixth women in the league again this year, she had the best season of her career...One of three Sun players to appear in all 34 games...Established then career highs for scoring average (11.1 ppg.), total rebounds (183), defensive rebounds (124), offensive rebounds (59), assists (46), made free throws (62), free throw attempts (79), made field goals (155), field goal attempts (334) and minutes (777)...Became one of just six players in franchise history to score 20 or more points in consecutive games (7/30 and 8/1)...Tied a franchise record for rebounds in a half with 11 against Phoenix (7/8)...Reached double figures in 20 games.

In The Playoffs: Averaged two assists per game in the playoffs...Had 11 points, five rebounds and three assists in Game 1 win at Washington (8/18)...Grabbed a postseason career-high eight rebounds and five defensive rebounds in Game 2 victory over Detroit (8/26).

2005 WNBA Season: One of the premier sixth women in the WNBA...Averaged a career-high 9.1 points per game...Closed out regular season with a then career-high 22 points at Charlotte...Had nine made field goals in that same game...Scored in double figures 17 times, including five of the last six games she played...Surpassed 1,000 points and 400 rebounds for her career...Averaged 12 points per game in three starts while Margo Dydek competed for the national team in her native Poland....Had 40 assists, the most since joining Connecticut.

In the Playoffs: Scored a postseason high 21 points at Sacramento (9/21)...Played a postseason-high 29 minutes against Detroit (8/31) totaling 13 points and three rebounds in the victory.

2004 WNBA Season: Was productive as the first player off the bench in 33 of the 34 games during regular season...Had career-high seven assists and nine rebounds in only start of year vs. San Antonio (7/24)...Scored season-high 16 points on 8-for-8 shooting from the free throw line in season finale vs. Indiana (9/19) to help Sun clinch Eastern Conference regular season title...Led or tied for the team-high in rebounds four times, including a season-high 10 rebounds against Washington (6/30)...Set a then career high with seven defensive rebounds vs. Washington (6/30)...Shot a team-high 85.4 percent (41-48) from the free throw line ...Did not miss a free throw until second half of 16th game of the season (Washington, 6/30), making 16 of 16 to start the year.

In The Playoffs: Scored in double figures three times, including 14 points on 5-of-9 shooting in Game 1 loss at Washington (9/25)...Averaged 7.4 points per game...Averaged 27 minutes...Scored 12 points in Game 3 of WNBA Finals on 6-of-11 shooting.

2003 WNBA Season: Scored a then career-high 21 points vs. Indiana (7/29)...Had first career double-double with a then career-high 12 rebounds and a team-high 14 points at Connecticut (8/1)...Played a then career-high 42 minutes vs. Phoenix (8/3)...Finished in the top 20 in the WNBA in field goals per 40 minutes (16th at 6.5), blocks (18th with 25), field goal attempts per 40 minutes (18th at 14.9) and offensive rebounds (19th with 62).

2002 WNBA Season: Had 12 points and three rebounds at Phoenix (6/3)...Scored 11 points on 5-of-7 shooting with five rebounds and two blocks vs. Indiana (8/6)...Finished the season ranked sixth among rookies in rebounding per game and seventh in scoring average.

Other Professional Experience: Played in the EuroLeague powerhouser UMMC Ekaterinburg in Russia during the 2007/08, 2008/09 and 2009/10 offseasons... Played 6 EuroLeague games for Ekaterinburg in 2009/10, averaging 7.0 points and 4.5 rebounds...Also saw time in six Russian League contests that year with averages of 9.8 points and 4.2 rebounds per game... Spent two seasons (2005-06; 2006-07) with Dynamo Energiya in Russia...Played in China in 2004-05...Played for Delta Basket Allessandria in Italy in 2003-04...Played in Russia during the 2002-03 offseason.

College: Graduated from UConn as an all-time Top 10 leader in games played and blocks...Helped lead UConn to 39-0 season culminating with the 2002 NCAA Championship... Named to the NCAA Final Four All-Tournament Team in 2002 and 2000...Named to the 2002 NCAA Regional All-Tournament Team...Named to the 2002 Associated Press Third Team All-America... Named 2002 BIG EAST Tournament Most Outstanding Player... Led the BIG EAST Conference by shooting 55 percent from the floor (247-445) in 2002...Named to the 2002 All-BIG EAST Tist Team...Named to the CoSIDA District I All-Academic First Team in 2002...Named UConn Club Outstanding Senior Scholar-Athlete in 2002...Named to the BIG EAST Championship All-Tournament Team three times (2002, 2001, 1999)...Named to the 1999 NCAA Final Four All-Tournament Team...Scored 28 points in two Final Four games...Named to the 1999 BIG EAST All Tournament Team and the All-BIG EAST Rookie Team... Dean's List Student...Was a four-time BIG EAST Academic All-Star.

Personal: Born Asjha Taker Jones on August 1, 1980...Majored in Business...A Parade, USA Today and Street & Smith First Team All-American at Piscataway High School, averaging 22.2 points, 11.1 rebounds, 3.6 assists, 2.5 blocks and 2.9 steals...Scored a school-record 2,266 points and had 1,256 rebounds during her career.

ConnecticutSun.com

LAYERS

KARA LAWSON - #20

2009 SEASON HIGHS

LUUSK		
Category	Number	Date/Opponent
MINUTES	35	6/13/09 @ PHOENIX
FGM	6	TWICE
FGA	13	7/22/09 @ CONNECTICUT
3FGM	4	6/13/09 @ PHOENIX
3FGA	8	6/12/09 VS. PHOENIX
FTM	6	7/26/09 @ WASHINGTON
FTA	6	7/26/09 @ WASHINGTON
OFF. REB.	2	TWICE
DEF. REB.	7	6/7/09 @ SEATTLE
REBOUNDS	7	6/7/09 @ SEATTLE
ASSISTS	8	6/13/09 @ PHOENIX
STEALS	2	FIVE TIMES
BLOCKS	1	6/21/09 @ LOS ANGELES
POINTS	17	6/7/09 @ SEATTLE

CAREER HIGHS

Category	Number	Date/Opponent
MINUTES	39	8/5/06 VS. WASHINGTON
FGM	9	THREE TIMES
FGA	17	THREE TIMES
3FGM	6	TWICE
3FGA	9	TWICE
FTM	9	9/19/04 VS. MINNESOTA
FTA	9	TWICE
OFF. REB.	4	FOUR TIMES
DEF. REB.	8	8/5/03 @ HOUSTON
REBOUNDS	11	8/5/03 @ HOUSTON
ASSISTS	8	TWICE
STEALS	3	SEVEN TIMES
BLOCKS	2	FOUR TIMES
POINTS	24	TWICE

PLAYOFF CAREER HIGHS MINUTES 35 8/24/06 VS. LOS ANGELES FGM 7 TWICE FGA 13 TWICE SFGM 6 8/30/06 @ DETROIT 3FGA 8 SEVERAL TIMES FTM 5 9/28/04 @ LOS ANGELES

MINUTES FGM FGA 3FGM 3FGA FTM FTA 5 TWICE OFF RFB 8/26/06 @ LOS ANGELES DEF. REB. 8/29/03 VS. HOUSTON 8 REBOUNDS 10 8/26/06 @ LOS ANGELES ASSISTS 9/22/08 @ SAN ANTONIO STEALS 3 9/28/04 @ LOS ANGELES BI OCKS 2 8/23/07 VS. SAN ANTONIO POINTS 22 8/30/06 @ DETROIT

WNBA REGULAR SEASON STATISTICS

Season	G-GS	Μ	FG-FGA	PCT	3FG-FGA	PCT	FT-FTA	PCT	OR/DR	REB	Α	PF	ST	TO	BK	PTS/AVG
2003-SAC	34-0	769	89-227	.392	54-135	.400	31-40	.775	30/77	107	56	45	15	42	5	263/7.7
2004-SAC	34-10	827	103-245	.420	51-134	.381	37-44	.841	12/65	77	68	41	21	53	8	294/8.6
2005-SAC	24-1	508	65-148	.439	36-81	.444	26-31	.839	7/26	33	37	28	13	22	3	192/8.0
2006-SAC	34-6	749	96-242	.397	49-123	.398	36-39	.923	11/54	65	56	37	20	43	4	277/8.1
2007-SAC	34-0	774	128-340	.376	45-133	.338	74-88	.841	24/56	80	67	49	29	49	8	375/11.0
2008-SAC	32-32	189	139-343	.405	60-139	.432	53-58	.914	16/66	82	67	41	28	48	2	391/12.2
2009-SAC	25-5	604	76-200	.380	37-110	.336	31-33	.939	11/42	53	63	24	16	35	1	220/8.8
TOTALS	217-54	5.061	696-1.745	.399	332-855	.388	288-333	.865	111/386	497	414	265	142	292	31	2.012/9.3

WNBA PLAYOFF STATISTICS

ConnecticutSun com

Season	G-GS	М	FG-FGA	PCT	3FG-FGA	PCT	FT-FTA	PCT	OR/DR	REB	Α	PF	ST	TO	BK	PTS/AVG	
2003-SAC	6-0	154	9-42	.214	7-23	.304	7-8	.847	2/21	23	16	8	1	4	2	32/5.3	
2004-SAC	6-0	153	20-54	.370	10-24	.417	8-9	.889	3/12	15	11	10	8	5	1	58/9.7	
2005-SAC	8-2	208	29-67	.433	15-29	.517	17-18	.944	2/27	29	18	9	8	11	1	90/11.3	
2006-SAC	9-9	289	39-87	.448	21-48	.438	11-14	.786	14/17	31	14	14	9	12	1	110/12.2	
2007-SAC	3-0	75	13-26	.500	5-13	.385	6-7	.857	1/6	7	9	5	3	2	2	37/12.3	
2008-SAC	3-3	81	11-23	.478	3-8	.375	4-5	.800	1/14	15	13	5	2	7	0	29/9.7	
TOTALS	35-14	959	121-299	.405	61-145	.421	53-61	.869	23/97	120	81	51	31	41	7	356/10.2	

WNBA ALL STAR GAME STATISTICS

Season	Μ	FG-FGA	PCT	3FG-3FGA	PCT	FT-FTA	PCT	OR/DR	REB	Α	ST	BK	PTS/AVG
2007-SAC	10	0-5	.000	0-2	.000			0/1	1	0	0	0	0/0.0
2007-SAC	10	0-5	.000	0-2	.000			0/1	1	0	0	0	0/0.0



Height: 5-9 Weight: 165 Date of Birth: February 14, 1981 College: Tennessee '03 High School: West Springfield (Springfield, Va.) Contract Status: Signed through 2012

Transactions: Signed as a free agent with the Sun on February 2, 2010...Traded by Detroit to Sacramento for Kedra Holland-Corn and a 2004 second round draft pick on April 29, 2003...Selected by Detroit in the first round (fifth overall) of the 2003 WNBA Draft.

Career: Smart veteran guard with good all-around skills...Excellent threepoint shooter is already 17th all-time in WNBA history with 332 made threes... Has extensive experience in pressure games at every level, winning an Olympic Gold Medal, a WNBA title and two high school state championships while also competing in the NCAA Final Four.

Position: Guard

2009 WNBA Season: Appeared in 25 games for the Monarchs, averaging 8.8 points 2.5 assists and 2.1 rebounds per game...Had a season-high 17 points against Seattle on June 7...Tied a career-best with eight assists at Phoenix on June 13...Missed the final nine games of the season with a right knee injury... Received the 2009 Kim Perrot Sportsmanship Award.

2008 WNBA Season: Averaged a career-best 12.2 points, 2.6 rebounds and 2.1 assists in 32 games played with 31 starts...Scored in double figures in 24 games...Led Sacramento in free throw percentage (.914).

In The Playoffs: Averaged 9.7 points, 5.0 rebounds and 4.3 assists per game through three playoff games.

2007 WNBA Season: Averaged 11.0 points, 2.4 rebounds and 2.0 assists per game in 34 games played...Named as a replacement player for the 2007 All-Star Game...Scored in double figures in 17 games...Tied a career-high 24 points at Houston (6/11)...Grabbed a season-high eight rebounds at Los Angeles (6/22)...Dished out a season-high six assists at Los Angeles (6/27).

In The Playoffs: Averaged 12.3 points on 50.0% shooting, 2.3 rebounds and 3.0 assists in three playoff games.

2006 WNBA Season: Averaged 8.1 points, 1.9 rebounds and 1.6 assists per game in 34 games played...Had six starts...Finished seventh in the WNBA in three-point field goal percentage...Scored a season-high 19 points at Phoenix (8/13)...Pulled down a season-high six rebounds at San Antonio (8/3).

In The Playoffs: Averaged 12.2 points and 3.4 rebounds in nine playoff games, all starts...Recorded a post-season career-high 22 points at Detroit (8/30), 10 rebounds at Los Angeles (8/26) and a WNBA Finals record six three-pointers at Detroit (8/30).

2005 WNBA Season: Averaged 8.0 points and 1.5 assists per game in 24 games played with one start...Sat out seven games at the beginning of season (5/27-6/11) due to an ankle sprain and also sat out the final two games of the

regular season (8/25-8/27) due to a left shoulder subluxation...Finished third in the WNBA in three-point field goal percentage...Scored a season-high 18 points vs. Seattle (8/20)...Pulled down a season-high six rebounds at Los Angeles (8/16).

In The Playoffs: Averaged 11.3 points, 3.6 rebounds and 2.3 assists per game in eight playoff games... Recorded a then post-season-high 18 points and then post-season-high nine rebounds and seven assists vs. Houston (9/10).





2004 WNBA Season: Averaged 8.6 points, 2.3 rebounds and 2.0 assists per game in 34 games played with 10 starts...Tied a franchise-high and a career-high twice, most recently when she netted six, three-pointers (6-of-9) in the double overtime loss to Los Angeles (7/29)...Had a perfect game at Connecticut (7/9) as she shot 8-of-8 from the floor and 5-of-5 from behind the arc, scoring a season-high 21 points...Grabbed a season-high seven rebounds vs. New York (7/1)...Dished out a career-high eight assists vs. Minnesota (9/19).

In The Playoffs: Averaged 9.7 points, 2.5 rebounds and 1.8 assists per game in six playoff contests...Scored a then postseason-high 17 points at Los Angeles (9/28) and dished out a post-season-high five assists at Seattle (10/3).

2003 WNBA Season: Averaged 7.7 points in 34 games...Tied a franchise-high and set a career-high when she scored six three-pointers (6-of-8) in the win over Los Angeles (7/31) and also scored a career-high 24 points...Grabbed a career-high 11 rebounds at Houston (8/5).

In The Playoffs: Averaged 5.3 points per game in six playoff games...Scored a post-season-high 12 points and grabbed a post-season-high eight boards vs. Houston (8/29).

College: Ranks second all-time at Tennessee in career three-pointers made (256) and three-point field goal percentage (.415) and also ranks third all-time in career free throw percentage (.847)...Averaged 13.6 and 4.3 rebounds per game during her four-year college career, appearing in all 143 games and making 137 starts...Led the SEC in three-point field-goal percentage (43.6%) her freshman year...Scored a career-high 32 points vs. Mississippi State (3/8/03)...Pulled down a career-high 12 rebounds versus DePaul (12/19/01)...Recorded a career-high nine assists against ODU...Snagged a career-high tive steals against LSU...Led the Lady Vols from the charity stripe for three seasons (2000-2002) and was among the team's top three scorers all four years...2003 Kodak All-America, Associated Press All-America Second Team and Arthur Ashe Jr. Female Student-Athlete of the Year...Four-time All-SEC first team honoree (2000-203)...Two-time Naismith Player of the Year finalist (2002-03)...Two-time U.S. Basketball Writers of America All-America honoree (2002-03)...2003 CoSIDA/ Verizon first team Academic All-America neelection (Tennessee's first representative since 1984)...2002 AP All-America third team, Kodak All-America nominee and District Finalist...2001 AP Honorable Mention All-America and CoSIDA/Verizon Academic All-District honoree...2000 Women's Basketball Journal Freshman All-America selection and SEC All-Freshman Team.

Personal: Full name is Kara Marie Lawson...Married Damien Barling on April 12, 2008...Daughter of William and Kathleen Lawson, and is the middle child: her two sisters are Susan and Mary Catherine...Inducted into the Tennessee Sports Hall of Fame in 2006... Was a member of the Sacramento Kings broadcasting team for three seasons working as an analyst for the Kings House Party Live warm-up show, as well as the Kings half-time and wrap-up shows...In late 2006, expanded her role with ESPN as a sideline reporter for the NBA while continuing her role with ESPN as a studio analyst for the NCAA Women's Basketball Championship as well as the regular season ... Worked for ESPN as a color analyst during the 2004 and 2005 NCAA Division I women's basketball tournament and also was a member of the broadcast team for the 2004 and 2005 WNBA Draft...In 2003, one of seven recipients of the prestigious Torchbearer Award given by the University of Tennessee... Is very active in community service and has received numerous awards for her efforts...Also active in Race for the Cure and various activities of the American Cancer Society...Plays piano...Named the 1999 Naismith High School Player of the Year as a senior...Also in 1999, was an All-America selection with USA TODAY. Parade and the WBCA...Earned MVP honors at the Virginia and WBCA All-Star games...Was named the 1998 and 1999 Gatorade Player of the Year for Virginia...Entered kindergarten reading at the fourth grade level. ... Was a standout youth football player as a running back and a linebacker for the Fairfax County Football League, leading her team in three categories: rushing, scoring and interceptions. Named to the 2008 U.S. Women's Olympic Basketball Team...Led the team with 15 points (5-of-5 shooting from the field; 4-of-4 shooting from the free throw line) off the bench as the U.S. beat Australia, 92-65, in the gold medal game in Beijing, China...Helped the team to an unbeaten 8-0 record in the 2008 Olympics by finishing with 56 points (7.0 ppg), a team-high 24 assists (3.0 app), 16 rebounds (2.0 rpg), eight steals (1.0 spg) and one block (0.1 spg)...Participated with the 2007-08 USA Basketball Women's National Team and was a member of the 2007 FIBA Americas Championship Team...Invited to play with the 2006 USA Basketball Women's National Team during their Spring Training...Played five games with the 2003 WNBA Select Team that participated in the FIBA Women's World Cup where they finished second...Captain of the gold-medal winning U.S. World University Games Team in 2001...Member of bronze-medal winning U.S. Women's World Youth Games Team (1998).


RENEE MONTGOMERY - #21

2009 SEASON HIGHS

LUUS N	JEAN	
Category	Number	Date/Opponent
MINUTES	41	9/1/09 @ SAN ANTONIO
FGM	9	8/7/09 VS. CONNECTICUT
FGA	16	9/1/09 @ SAN ANTONIO
3FGM	4	9/9/09 VS. DETROIT
3FGA	9	9/1/09 @ SAN ANTONIO
FTM	9	7/7/09 VS. WASHINGTON
FTA	11	7/7/09 VS. WASHINGTON
OFF. REB.	2	THREE TIMES
DEF. REB.	5	7/15/09 VS. ATLANTA
REBOUNDS	6	TWICE
ASSISTS	7	7/15/09 VS. ATLANTA
STEALS	4	8/1/09 VS. PHOENIX
BLOCKS	1	NINE TIMES
POINTS	24	8/7/09 VS. CONNECTICUT

CAREER HIGHS

Category	Number	Date/Opponent
MINUTES	41	9/1/09 @ SAN ANTONIO
FGM	9	8/7/09 VS. CONNECTICUT
FGA	16	9/1/09 @ SAN ANTONIO
3FGM	4	9/9/09 VS. DETROIT
3FGA	9	9/1/09 @ SAN ANTONIO
FTM	9	7/7/09 VS. WASHINGTON
FTA	11	7/7/09 VS. WASHINGTON
OFF. REB.	2	THREE TIMES
DEF. REB.	5	7/15/09 VS. ATLANTA
REBOUNDS	6	TWICE
ASSISTS	7	7/15/09 VS. ATLANTA
STEALS	4	8/1/09 VS. PHOENIX
BLOCKS	1	NINE TIMES
POINTS	24	8/7/09 VS. CONNECTICUT



WNBA REGULAR SEASON STATISTICS

Season	G-GS M	FG-FGA	PCT	3FG-FGA	PCT	FT-FTA	PCT	OR/DR	REB	Α	PF	ST	TO	BK	PTS/AVG
2009-MN	34-9 764	102-250	.408	42-121	.347	60-72	.833	15/51	66	72	37	25	66	9	306/9.0
TOTALS	34-9 764	102-250	.408	42-121	.347	60-72	.833	15/51	66	72	37	25	66	9	306/9.0



Position: Guard Height: 5-7 Weight: 139 Date of Birth: Dec. 2, 1986 College: Connecticut '09 High School: South Charleston (Charleston, W.Va.) Contract Status: Signed through 2012

Transactions: Acquired by the Sun on January 12, 2010 via trade from the Minnesota Lynx... Drafted fourth overall in the 2009 WNBA Draft by the Minnesota Lynx.

Career: Quick point guard with ability to push tempo...Strong defender who can apply full court pressure...Proven leadership skills...Versatile offensive threat.

2009 WNBA Season: Named to 2009 adidas All-Rookie Team...Averaged 9.0 points, 2.1 assists and 1.9 rebounds per game as a rookie with Minnesota...Ranked fifth among all WNBA rookies in scoring average, fourth in assists per game and fifth in steals per game...Scored a career-high 24 points against Connecticut on August 7, 2009...Also had a career-best nine made field goals in that game...

Other Professional Experience: Played eight games for TEO Vilnius in Lithuania during the first half of the 2009-10 offseason, averaging 17.6 points, 3.9 assists, 3.1 rebounds and 1.8 steals in those contests.

College: Led Connecticut to a 138-11 record in her four-year career that included two trips to the NCAA Women's Final Four, four NCAA Regionals, four BIG EAST regular season titles and three BIG EAST Tournament crowns...Registered 147 career starts, 139 of which were consecutive, the most by any player in UConn program history and the most nationally... Left Connecticut as the only player in program history to rank in the top-10 in points (1.977), assists (626), steals (266) and three-pointers (251)...Finished her four-year career at Connecticut third all-time in assists (626), fourth all-time in three-pointers made (251) and sixth on the alltime scoring list (1.977 points)...2009 Nancy Lieberman Award winner... Established career-highs her senior year in scoring (16.5 ppg), assists (5.1 apg), field-goal accuracy (.448 percent) and three-point accuracy (.381 percent)...Led Connecticut to a perfect 39-0 record, just the fifth perfect season in NCAA history... Senior year culminated in a National Championship...Inducted into the "Huskies of Honor" on Feb. 15, 2009, becoming the first "active" player and the 11th player overall to receive the honor... Selected as an All-BIG EAST First Team choice for the third consecutive year...2008 State Farm First Team All-America....2008 Associated Press Third Team All-America choice... Recorded 400th career assist vs. St. John's on Feb. 23, 2008...Dropped a career-best 27 points while hitting seven 3-point field goals (tied for second-best single game effort in UConn history), while shooting 10-of-17 overall from the field in win over Cincinnati on January 19. 2008. Appeared and started in all 36 games as the Huskies' point guard as a sophomore... Tallied double-figure points in 29 games, including four 20-point plus scoring efforts that year ...Led the team with a 13.3 scoring average and 163 assists and tied for the team lead with 70 steals in her second year as a Husky...Named first team All-BIG EAST...Was an honorable mention Associated Press All-America... Her team-leading 479 points in 2006-07 ranks as the eighth-highest scoring total ever by a UConn sophomore...Her team-best 163 assists ranked as the second-best total posted by a UConn sophomore...Named 2006 BIG EAST Freshman of the Year...Tied the UConn freshman assist record with 123...Averaged 8.9 points, 3.3 assists and 1.7 steals during freshman season...Started 35 of the Huskies 37 games at point guard...Named to BIG EAST All- Freshman Team.

Personal: Born Renee Danielle Montgomery on December 2, 1986...Parents are Ron and Bertlela Montgomery... Communications major...Spent part of the 2009-10 offseason working for ESPN as a color commentator during NCAA Women's Basketball games...Led the USA U-20 National Team to a gold medal during the summer prior to the start of the season at the FIBA U-20 Championship for Women in Mexico City...Averaged 22.5 points, six assists, five rebounds and five steals while leading South Charleston High School to the West Virginia Class AAA Final as a senior...guided South Charleston H.S. to three consecutive state championships from 2002-04...2005 McDonald's All-America...2005 Gatorade West Virginia High School Player of the Year...2005 Street & Smith Third Team All-America...Associated Press West Virginia Player of the Year as a senior...2005 WBCA Honorable Mention All-America...three-time first-team all-state selection (2003-05)... three-time all-conference choice (2003-05)...averaged 20.7 points, eight assists, seven rebounds and five steals as a junior...posted double-figure points in all four years of prep career...member of four straight 20-plus win teams...three-time selection to the West Virginia State All-Tournament Team...broke the West Virginia State Tournament single-game steals record with nine thefts in 2003...2004 Street & Smith Third Team All-America...2003 Street & Smith Honorable Mention All-America...was a captain each year of her high school career...also lettered in soccer.

DEMYA WALKER – #22

2009 SEASON HIGHS

2003 N	JEAN	
Category	Number	Date/Opponent
MINUTES	37	8/29/09 @ INDIANA
FGM	9	9/1/09 VS. CONNECTICUT
FGA	14	9/4/09 VS. ATLANTA
3FGM		
3FGA	1	8/11/09 @ SAN ANTONIO
FTM	5	TWICE
FTA	6	TWICE
OFF. REB.	4	THREE TIMES
DEF. REB.	7	TWICE
REBOUNDS	9	TWICE
ASSISTS	5	8/15/09 VS. LOS ANGELES
STEALS	3	TWICE
BLOCKS	3	9/13/09 VS. MINNESOTA
POINTS	19	TWICE

CAREER HIGHS

Category	Number	Date/Opponent
MINUTES	39	7/12/02 VS. LOS ANGELES
FGM	11	6/26/05 @ WASHINGTON
FGA	18	TWICE
3FGM	1	SEVEN TIMES
3FGA	2	SIX TIMES
FTM	8	6/10/05 VS. PHOENIX
FTA	12	TWICE
OFF. REB.	7	TWICE
DEF. REB.	12	6/26/02 VS. ORLANDO
REBOUNDS	14	6/26/02 VS. ORLANDO
ASSISTS	7	7/18/04 VS. WASHINGTON
STEALS	4	7/26/03 VS. SEATTLE
BLOCKS	4	7/21/02 @ PHOENIX
POINTS	24	6/26/05 @ WASHINGTON



outogory	Humbor	Duto/opponont	
MINUTES	34	9/15/05 @ CONNECTICUT	1.0
FGM	27	TWICE	1
FGA	12	8/30/06 @ DETROIT	14
3FGM	07	201	
3FGA			
FTM	6	9/8/04 @ LOS ANGELES	
FTA	9	9/8/04 @ LOS ANGELES	
OFF. REB.	5	8/24/06 VS. LOS ANGELES	1
DEF. REB.	6	9/15/05 @ CONNECTICUT	
REBOUNDS	7	TWICE	
ASSISTS	6	9/8/05 @ HOUSTON	1
STEALS	2	9/20/08 @ SAN ANTONIO	
BLOCKS	3	9/6/06 VS. DETROIT	
POINTS	17	8/30/06 @ DETROIT	

WNBA REGULAR SEASON STATISTICS

Season	G-GS	M	FG-FGA	PCT	3FG-FGA	PCT	FT-FTA	PCT	OR/DR	REB	Α	PF	ST	TO	BK	PTS/AVG
2000-POR	30-1	311	35-88	.398	0-2	.000	22-47	.468	29/18	47	19	69	17	35	7	92/3.1
2001-POR	21-0	297	44-100	.440	2-3	.667	23-40	.575	29/29	58	10	51	7	35	12	113/5.4
2002-POR	31-29	848	139-287	.484	2-12	.167	59-95	.621	55/99	154	51	97	26	90	33	339/10.9
2003-SAC	34-21	737	111-242	.459	2-15	.133	83-143	.580	61/88	149	47	95	25	69	23	307/9.0
2004-SAC	34-34	884	111-267	.416	0-10	.000	62-103	.602	72/71	143	86	109	26	86	13	284/8.4
2005-SAC	22-19	598	125-234	.534	1-1	1.000	60-93	.645	47/70	117	48	66	28	69	13	311/14.1
2006-SAC	23-8	438	79-181	.436			55-84	.655	55/37	92	32	53	15	36	7	213/9.3
2007-SAC	5-5	105	17-42	.405			10-14	.714	17/8	25	6	11	3	15	3	44/8.8
2008-SAC	7-0	52	5-11	.455			1-2	.500	4/2	6	1	10	5	10	0	11/1.6
2009-SAC	34-30	821	119-250	.476	0-1	.000	53-73	.726	54/103	157	65	112	27	92	16	291/8.6
TOTALS	241-147	5090	785-1.702	.461	7-44	.159	428-694	.617	423/525	948	365	673	179	537	127	2.005/8.3

WNBA PLAYOFF STATISTICS

Season	G-GS	Μ	FG-FGA	PCT	3FG-FGA	PCT	FT-FTA	PCT	OR/DR	REB	Α	PF	ST	TO	BK	PTS/AVG
2003-SAC	6-6	168	24-55	.436			11-20	.555	14/13	27	10	17	1	21	3	58/9.8
2004-SAC	6-6	173	30-54	.556			11-17	.647	11/9	20	14	12	6	18	8	71/11.8
2005-SAC	6-0	165	26/52	.500			9-12	.750	7/11	18	21	19	3	17	0	61/10.2
2006-SAC	9-9	220	41-93	.441			13-23	.565	22/15	37	23	24	6	20	5	95/10.6
2007-SAC	DNP															
2008-SAC	3-0	47	8-16	.500			4-5	.800	4/10	14	1	8	2	6	0	20/6.7
TOTALS	3021	776	129-270	.478			48-77	.623	58/58	116	69	80	18	82	16	306/10.2



Position: Forward Height: 6-3 Weight: 170 Date of Birth: November 28, 1977 **College:** Virginia '99 High School: Rancocas Valley (Mt. Holly, N.J.) Contract Status: Signed through 2011

Transactions: Acquired by the Sun with the third pick in the 2009 WNBA Dispersal Draft...Selected by Sacramento as the fifth overall pick in the 2003 WNBA Dispersal Draft...Assigned to the Portland Fire as a free agent in 2000...Waived by the Minnesota Lynx on May 18, 1999... Assigned to the Minnesota Lynx on May 14, 1999.

Career: Athletic forward with a variety of post moves...Difficult to defend one-on-one due to versatility...Is a tough, physical presence on both ends of the floor.

2009 WNBA Season: Appeared in all 34 games for the Monarchs... Averaged 8.6 points and 4.6 rebounds while making 30 starts...Scored in double-figures in 14 games...Had a season-high nine made field goals against Connecticut (9/1)...

Dished out a season-best five assists against Los Angeles (8/15) and blocked a season-high three shots against Minnesota (8/13).

2008 WNBA Season: Played in her first game of the season on Aug. 28th at Los Angeles after undergoing successful right knee surgery... Averaged 1.6 points in seven games...Had a season-high four points twice.

2007 WNBA Season: Averaged 8.8 points and 5.0 rebounds through five regular season games played...Started only five games before ending her season with a torn patellar tendon.

In The Playoffs: Did not play due to injury.

2006 WNBA Season: Averaged 9.3, points, 4.0 rebounds and 1.4 assists per game through 23 games played with eight starts...Sat out 11 games after giving birth to her daughter in April (5/20-6/21)...Recorded a season-high 16 points vs. Houston (8/1) and nine rebounds at Seattle (7/18).


In The Playoffs: Averaged 10.6 points, 4.1 rebounds and 2.6 assists per game in nine playoff games...Started all nine games...Tied a playoff career-high with 17 points at Detroit (8/30) and seven rebounds vs. Los Angeles (8/24)

2005 WNBA Season: Averaged 14.1 points on 53.4% shooting from the field, 5.3 rebounds and

2.2 assists in 22 games played with 19 starts...Sat out 12 games due to a right knee injury (7/22-8/7 and 8/20-27)...Scored a career-high 24 points and made a career-high 11 field goals at Washington (6/26)...Recorded a season-high 12 rebounds and six assists at Connecticut (6/28)...Named as a reserve for the 2005 WNBA All-Star Game.

In The Playoffs: Averaged 10.2 on 50% shooting, 3.0 rebounds and 3.5 assists per game in six playoff games...Missed two playoff games due to a right knee injury (8/31-9/2)...Scored a playoff-high 14 points at Connecticut (9/15).





2004 WNBA Season: Averaged 8.4 points, 4.2 rebounds and 2.5 assists per game in 34 games played, all started...Dished out a career-high seven assists against Washington (7/18/04) and vs. Washington (7/18)...Scored a season-high 19 points vs. Minnesota (5/22)...Grabbed a season-high eight rebounds on three occasions...Recipient of the 2003 WNBA Off Season Community Assist Award.

In The Playoffs: Averaged 11.8 points while shooting 55.6% from the field to go along with 3.3 rebounds, 2.3 assists, 1.0 steal and 1.3 blocks per game in six playoff games started...Scored a playoff career-high 17 points at Los Angeles (9/28)... Blocked a playoff career-high five shots vs. Seattle (10/1).

2003 WNBA Season: Averaged 9.0 points and 4.4 rebounds in 34 games played with 21 starts...One double-double... Scored in double figures in 15 games...Scored a season-high 21 points against Seattle (7/26)...Grabbed a season-high 12 rebounds vs. Minnesota (8/9).

In The Playoffs: Averaged 9.8 points and 4.5 rebounds in six playoff games started...Scored a then playoff-high 15 points at Houston (9/2).

2002 WNBA Season: Averaged 10.9 points and 5.0 rebounds in 31 games with 29 starts...Led team in both scoring and rebounding...Ranked 10th in the WNBA in field goal percentage, 12th in blocks per game and 13th in total blocks (154)... Recorded three double-doubles and scored in double figures 19 times...Scored a season-high 21 points against Minnesota (7/10)...Candidate for the WNBA's Most Improved Player Award.

2001 WNBA Season: Played in 21 games while averaging 5.4 points and 2.8 rebounds per game...Missed 11 games with a torn left Medial Collateral Ligament (MCL)...Shot .440 from the field...Didn't miss a shot in a loss to Sacramento on 8/8 (3-3 FG, 1-1 3FG, 2-2 FT)...Scored a season-high 12 points versus Phoenix (6/4).

2000 WNBA Season: Appeared in 30 of 32 games, averaging 3.1 points and 1.6 rebounds per game. Totaled seven blocks, 17 steals and 19 assists on the season...Started one game for the Fire at Los Angeles (7/11), scoring three points and grabbing one rebound in seven minutes of play due to foul trouble...Dished out a season-high five assists against Washington (7/9).

Other Professional Experience: Spent the 2009-10 off-season in China...Played for CCC Polkowice in Poland during the 2008-09 off-season...In three games and 55 minutes played, Walker tallied 15 points, nine rebounds, six steals and two assists...Played for Nadezhda in Russia during the 2007-08 off-season, averaging 8.4 points and 3.4 rebounds per game...Played with CSKA in Samara, Russia for the third off-season in 2006-07, averaging 8.2 points and 4.8 rebounds...Played seven games with VBM-SGAU during the 2005-06 off-season, averaging 11.3 points on 56.1% shooting and 3.7 rebounds per game...Played for two different teams during the 2004 off-season, first for Shougang in Beijing, China, where she averaged 20.6 points and 10.4 rebounds, and was also named a WCBLA All-Star, then for VBM-SGAU in Samara, Russia, during the latter part of the 2004 off-season...Earned MVP honors as she helped her team win the 2004 FIBA Europe Cup and helped her team take third place in the Russian Basketball Championship...Averaged 17.6 points while shooting 51.8% from the floor and averaged 8.6 rebounds, 3.3 assists and 1.6 steals through 30 games...Also during the 2003 off-season, played four games with Wooribank Hansae in Seoul, Korea, for the 2003 FIBA Women's World Cup and averaged 25 points, 15 rebounds and 4.3 assists per game... In addition, during the 2003-04 off season, played four games with Houston-based Everyone's Internet, a college exhibition team, averaging 14 points and seven rebounds.

College: Holds the top four spots in the Virginia record books for blocked shots in a season, including 95 in 1998 to place her in the No. 1 spot...Also is Virginia's all-time leader with 330 career blocks which currently ranks 20th in the NCAA record books...Averaged 13.0 points and 6.9 rebounds per game for her career...Virginia's all-time leader in career field goal percentage (.557)...Her 1,583 points ranks her ninth in school history...Currently ranked among the ACC's all-time career leaders in three statistical categories: blocks (first), rebounds (21st) and field goal percentage (17th)...Named the Cavalier of the Year in her senior year (1998-99 season) after leading the team in scoring, rebounding, field goal percentage and blocked shots...Named an Honorable Mention All-American by the Associated Press (1999)...Kodak District All-America (1998 and 1999)...All-State selection by VaSID (1998) and Richmond Times-Dispatch (1998 and 1999)...Selected to the All-ACC First Team (1998 and 1999)...Named to the All-ACC Second Team (1997)...An ACC All-Freshman team honoree (1996).

Personal: Full name is DeMya (de-My-a) Chakheia Walker...Her daughter, Zachara Catherine, was born on April 11, 2006... Earned her degree from Virginia in government...Named to the 1995 All-American first team by Street & Smith's, New Jersey High School Female Athlete of the Year, and Parade Magazine All-America Second Team as a high school senior...Established a Rancocas Valley High School record for career rebounds (851), rebound average (14.2 per game), most rebounds in a game (29), points in a season (675), and career points (1,546)...Daughter of Karolyn Charisse Sheppard and Reginald Walker, Sr...Has four brothers and one sister: Raason, Eddie, Reggie, Sheldon and Jena...Also has seven nieces (Keya, Taejah, Ayodele, Taeha, Kemi, Laila, & Olivia), and three nephews (Raason, Reggie Jr., & El)...Member of Zeta Phi Beta Sorority, Inc....Wants to be an attorney in mergers & acquisitions after her playing days are over.

TAN WHITE - #14

2009 SEASON HIGHS

Category	Number	Date/Opponent
MINUTES	33	TWICE
FGM	8	8/30/09 @ LOS ANGELES
FGA	16	8/30/09 @ LOS ANGELES
3FGM	4	TWICE
3FGA	9	TWICE
FTM	6	7/5/09 @ DETROIT
FTA	6	FOUR TIMES
OFF. REB.	3	8/30/09 @ LOS ANGELES
DEF. REB.	8	8/19/09 VS. NEW YORK
REBOUNDS	8	8/19/09 VS. NEW YORK
ASSISTS	6	8/19/09 VS. NEW YORK
STEALS	5	8/22/09 VS. MINNESOTA
BLOCKS	1	NINE TIMES
POINTS	20	8/30/09 @ LOS ANGELES



PLAYOFF CAREER HIGHS

Category	Number	Date/Opponent
MINUTES	23	8/19/06 @ DETROIT
FGM	4	TWICE
FGA	12	9/19/08 VS. DETROIT
3FGM	1	TWICE
3FGA	4	TWICE
FTM	2	9/19/08 VS. DETROIT
FTA	2	9/19/08 VS. DETROIT
OFF. REB.	2	TWICE
DEF. REB.	2	9/19/06 @ DETROIT
REBOUNDS	2	THREE TIMES
ASSISTS	2	FOUR TIMES
STEALS	2	9/21/08 @ DETROIT
BLOCKS		
POINTS	11	9/19/08 VS. DETROIT



WNBA REGULAR SEASON STATISTICS

Season	G-GS	М	FG-FGA	PCT	3FG-FGA	PCT	FT-FTA	PCT	OR/DR	REB	Α	PF	ST	TO	BK	PTS/AVG
2005-IND	34-3	693	85-254	.355	25-81	.309	47-58	.810	21/32	53	53	62	30	70	7	242/7.1
2006-IND	34-0	736	113-304	.372	19-88	.216	57-76	.750	32/50	82	52	66	27	51	9	302/8.9
2007-IND	34-9	841	136-352	.386	43-127	.339	53-63	.841	25/65	90	65	76	36	100	10	368/10.8
2008-IND	33-22	894	119-325	.366	39-120	.325	51-60	.850	27/74	101	80	88	43	85	14	328/9.9
2009-CONN	30-15	659	97-247	.393	49-130	.377	42-50	.840	21/61	82	66	73	35	37	9	285/9.5
TOTALS	165-49	3,823	550-1,482	.371	175-546	.321	250-307	.814	126/282	408	316	365	171	343	49	1,525/9.2



Position: Guard Height: 5-7 Weight: 154 Date of Birth: June 25, 1987 College: Mississippi State '05 High School: Tupelo (Tupelo, Miss.) Contract Status: Signed through the 2010 season

Transactions: Drafted by Indiana with the No. 2 overall pick in the 2005 WNBA Draft...Waived by the Fever in June of 2009... Signed to a free agent contract on June 19, 2009.

Career: Quick and athletic guard...Tenacious defender who has a knack for timely steals...Shooter with deep range who can string together threes...Good free throw shooter...Thrives in transition.

2009 WNBA Season: Appeared in 30 games with 15 starts...Led the Sun with 49 made threes, a career-best...Tied for second on the team with 66 assists...Fourth on the team in scoring (9.5 ppg)...Reached double figures in 13 games... Ranked 18th in the league with a 1.78 assist-to-turnover ratio...Had a single-game career high eight defensive rebounds against New York (8/19).

2008 WNBA Season: Appeared in 33 of 34 games with 22 starts...Averaged 9.9 points per game...Reached double figures in 15 games...She scored 20 or more points four times...She had a season-high 24 at Atlanta (9/8)...Posted her first career double-double against Los Angeles (5/29), collecting 20 points and 10 rebounds...Second on the team with 39 made threes...One of five Indiana players with at least 40 steals (43).

In The Playoffs: Averaged 5.3 points during three playoff games.

2007 WNBA Season: Appeared in all 34 games with nine starts...Averaged a career-high 10.8 points per game, fourth best on the team...Had 17 double-figure scoring games...Scored 20 or more points four times...Scored 16 points in one quarter against Washington (6/3)...Led the team in scoring 10 times...Tied a career high with five assists against Detroit (8/19)... Ranked third on the team with a single-season career high 65 assists...Led the team in assists three times...Ranked 17th in free throw percentage (84.1)...Tied for the team lead with 43 made threes.

In The Playoffs: Appeared in five of six playoff games and earned her first postseason start against Connecticut (8/23)... Averaged 1.8 points and 1.8 rebounds...Missed last playoff game with a thumb injury.

2006 WNBA Season: Appeared in all 34 games with no starts...Averaged 8.9 points and 2.4 rebounds per game...She had the third highest scoring average among players who started less than half the games their team played...Scored a season-high 25 points against New York (5/30)...Had 27 steals, the most by any Fever player coming off the bench.

In The Playoffs: Averaged 4.5 points in two Eastern Conference playoff games against Detroit...Had nine points in Game 2.

2005 WNBA Season: Played in all 34 games during rookie season for Indiana...Averaged 7.1 points per game...Scored a careerbest 26 points at Seattle (6/4)...Only rookie to score 20 or more points in a game...Her 25 made threes were second best among rookies...Started three games in place of an injured Tully Bevilaqua from 6/4-6/10...Finished fifth on the team with 30 steals... Had a season-high six rebounds against Los Angeles (6/28)...Only rookie to make more than 80 percent of her free throws.

In The Playoffs: Played just 16 minutes in four playoff games...Finished with two rebounds and one assist.

Other Professional Experience: Competed for TTT Riga of Latvia beginning in January of 2010, averaging 16.3 points, 6.1 rebounds and 4.1 assists...Collected a triple double with 20 points, 15 rebounds and 11 assists in a game on Feb. 27th...Played for TTT Riga from January to April of 2008...During the 2006/07 season, averaged 14.6 points per game for Lotos Gydnia of the FIBA EuroLeague Women. Her team reached the final of the Polish League...In 2005/06, she played for Fenerbahce in Istanbul, Turkey, averaging 9.8 points, 4.4 rebounds and 3.1 assists in Turkish League play.

College: The top scorer in NCAA Division I, averaging 23.5 points per game as a senior at Mississippi State...Second player in program history to reach 2,000 career points...Ranked among the top 50 in scoring and steals in each of her four seasons...Had 114 double-figure scoring games and 23 double-doubles...Finished her career as the SEC's all-time career steals leader (372)...Scored a career-high 47 points against Vanderbilt, the most points scored by any player in Division I in 2004-05.

Personal: Daughter of Ronnie and Kathy White...Full name is LaTanya Chantella White...Purchased a home in Indianapolis in December of 2007...A Parade Magazine All-American as a senior at Tupelo High School in Mississippi, where she averaged 24.4 points, 7.8 rebounds and 5.6 assists her senior year...Was the 2001 Mississippi Gatorade Player of the Year after leading Tupelo to the 5A state title...Also played softball for two years...Played in the Mississippi-Alabama All Star game.

ConnecticutSun.com

2010 DRAFT PICKS



TINA CHARLES

Position: Center Height: 6-4 Weight: N/A Date of Birth: December 5, 1988 College: UConn, '10 High School: Christ The King (Queens, N.Y.) **Contract Status:** Signed through 2013

Transactions: Selected by the Sun in the No. 1 pick in the 2010 WNBA Draft.

College: All-time leading scorer (2,346 points) and rebounder (1,367) in UConn history...Ranks third all-time with 304 career blocks...Scored in double figures 120 times, including 36 times in 39 games as a senior...Had 59 double-figure rebounding games, 15 as a senior...Scored 20 or more points 33 times in her career...Averaged 18.1 points and 9.5 rebounds per game in 2009-10...Recorded 52 career double-doubles, including 14 as a senior...Fourth fastest player to reach 1,000 points at UConn...Anchored back-to-back undefeated National Championship teams...Received almost universal recognition as the dominant women's college basketball player in 2009-10...Received the John R. Wooden Award and the 2010 Naismith Trophy...Also honored as the Associated Press Player of the Year and the USBWA Player of the Year...Named 2010 BIG EAST Player of the Year...Posted top freshman totals ever at UConn with 81 blocks and 296 rebounds...Also had a UConn freshman record 11 double-doubles. Named USBWA National Freshman of the Year Also the BIG FAST Freshman of the Year

Personal: Full name is Tina Charles...Daughter of Angella Holgate and Rawiston Charles...Majored in psychology... Consensus High School Player of the Year in 2006...Racked up 1.750 points, 1.224 rebounds, 440 assists and 432 blocks in three seasons at Christ The King... Awards in 2006 included Parade Magazine Plaver of the Year. Gatorade National Plaver of the Year, WBCA National Player of the Year, McDonald's Player of the Year, USA Today National Player of the Year and EA Sports National Player of the Year. Averaged 26.5 points, 14.8 rebounds, 5.5 assists, 5.2 blocks and 3.5 assists per game while leading Christ The King to a 30-0 record, a second straight state title, and a second straight No. 1 ranking in USA Today...As a junior in 2004-05, averaged 21.2 points, 13.8 rebounds and 6.2 blocks as Christ The King went 27-0, winning the state title while finishing No. 1 in the final USA Today poll...Charles led her junior varsity team to a 22-0 mark as a freshman.

COLLEGE STATISTICS

GP Min FG-FGA Pct 3FG-3FGA Pct FT-FTA Pct OR-DR TOT PF A TO Blk Stl Pts/Ava TOTAL 152 3.869 968-1.588 .609 0-1 .000 410-644 .637 498-869 1,367 279 183 303 304 98 2,346/15.4



Position: Forward Height: 6-2 Weight: N/A Date of Birth: July 2, 1987 College: Nebraska '10 High School: Chugiak High (Eagle River, Alaska) Contract Status: Signed through 2013

Transactions: Selected by the Minnesota Lynx in the first round (3rd overall) of the 2010 WNBA Draft, then traded the same day to the Sun in exchange for Connecticut's first and second round picks in the 2011 WNBA Draft.

College: Big 12 Player of the Year as a senior... A finalist for the Naismith Trophy, Wade Trophy and Wooden Award in 2009-10...Recognized as the most outstanding student-athlete with the 2010 Lowe's Senior CLASS Award...Led the Cornhuskers in scoring (20.1 points per game) and rebounds (10.4 per game) in her senior season...Led the Big 12 with 18 double-doubles as a senior...Led Nebraska to the first perfect season in Big 12 history in 2009-10...Three-time First Team All Big 12... Named to the 2009-10 Big 12 All-Defensive Team after collecting 60 steals, 26 blocks and 29 charges drawn...Second all-time on the Nebraska career double-doubles list (38)...Third in career scoring (2,000 points) and rebounding (993)... Seventh at Nebraska in career scoring average (16 ppg.)... Seventh in career blocks (90)... Named Big 12 Player of the Week six times as a senior...Posted 101 career double-figure scoring games...Holds the Nebraska record for career starts (124)... Big 12 Freshman of the Year...Big 12 All-Rookie Team...Redshirted in 2008-09 season because of a foot injury that required surgery...Played the entire 2007-08 season wearing a protective vest after cracking a rib in Nebraska's final exhibition game.

Personal: Daughter of Jim and Jan Griffin... Has one older brother. Geoff. and a younger sister. Jayme...Biological science major had a 3.41 GPA...Was a two-time first-team academic All Big 12 selection...An eight-time member of the Big 12 Commissioner's Honor Roll...Selected to the 2006-07 Big 12 Winter Good Works Team for her community relations service... Alaska Gatorade Player of the Year as a senior at Chugiak High in 2004-05... Averaged 19.4 points, 11.2 rebounds, 4.4 assists, 4.3 steals and 2.1 blocks per game...Had 10 points and 13 rebounds in the Class 4A state title game as a sophomore, leading Chugiak over Wasilla...Also played varsity volleyball, and was an honor roll student...Nickname is Mo (short for Eskimo).

COLLEGE STATISTICS

GP MIN FG-FGA PCT 3FG-3FGA PCT FT-FTA PCT OR-DR TOT PF A TO BLK STL PTS/AVG **TOTAL** 127 3.271 731-1.309 .558 9-44 .205 562-773 .727 355-664 1.019 287 158 239 94 176 2.033/16.0

ConnecticutSun com

2010 DRAFT PICKS



ALLISON HIGHTOWER

Position: Guard Height: 5-10 Weight: N/A Date of Birth: April 6, 1988 College: LSU '10 High School: Juan Seguin High (Arlington, Tex.) Contract Status: Signed through 2013

Transactions: Selected by the Sun in the second round (15th overall) of the 2010 WNBA Draft.

College: Finished with 1,509 career points, 13th best in LSU program history...Ranked sixth all-time with 89 career blocks... Seventh all-time in made threes (108)...First LSU player since Sylvia Fowles to reach 1,500 career points...Played in 136 games, fourth best all-time...Played in the NCAA Tournament all four years, with two appearances in the NCAA Final Four... Played a total of 13 NCAA Tournament games...Reached double figures 70 times...Scored 20 or more points 18 times... Named LSU's MVP two years in a row...Led LSU in scoring as a junior and senior...Averaged 18.2 ppg. as a senior...Led the Tigers in three-point field goals (45) and made field goals (215)...Reached double figures in 29 of 31 games as a senior, with 11 games of 20 or more points...2010 John Wooden Award finalist...Two-time All-SEC First Team selection...Two-time SEC All-Defensive Team selection...State Farm Coaches' Honorable Mention All American...Lowe's Senior CLASS Second Team All American...LSWA Louisiana Player of the Year...

Personal: Full name is Allison Kina Hightower...Daughter of David and Regina Hightower...Has one older brother, Tony... Majored in general studies with concentrations in communications studies, sports studies and African-American studies... Averaged 21.6 points, 8.9 rebounds, six steals and five assists per game at Juan Seguin...Led Cougars to a 28-0 District 7-4 A record in her last two seasons, with one trip to the state regional finals...Earned WBCA and McDonald's All American honors as a senior...Finished as Juan Seguin's all-time leading scorer with 2,182 points.

COLLEGE STATISTICS

 GP
 MIN
 FG-FGA
 PCT
 3FG-3FGA
 PCT
 FT-FTA
 PCT
 OR-DR
 TOT
 PF
 A
 TO
 BLK
 STL
 PTS/AVG

 TOTAL
 136
 3.540
 601-1.410
 .426
 108-313
 .345
 198-280
 .707
 154-266
 420
 197
 269
 184
 89
 185
 1.508/11.1



JOHANNAH LEEDHAM

Position: Guard Height: 5-11 Weight: N/A Date of Birth: December 5, 1987 College: Franklin Pierce '10 High School: Cheshire Academy (Cheshire, CT)

Transactions: Selected by the Sun in the third round (27th overall) of the 2010 WNBA Draft.

College: All-time leading scorer in the history of NCAA Division II women's basketball with 3,050 points...Her career point total is the fifth highest all-time across all divisions...Led Division II by scoring an average of 26.9 points per game in 2009-10...Ranked second in Division II with 4.2 steals per game...Her 459 career steals are seventh most in Division II history.... She is the only player in Division II to rank in the top 10 all-time for scoring and steals...Named State Farm/WBCA Division II National Player of the Year as a senior and as a sophomore...Also the Women's Division II Bulletin Player of the Year and the Daktronics East Region Player of the Year...Set 24 new school records...As a senior, led Franklin Pierce to a 32-2 record and a berth in the Division II Final Four...The Ravens were ranked No. 1 for the first time in school history on Jan. 5, 2010...The 32 wins were a program record.

Personal: Hometown is Ellesmere Port, England...Daughter of Sue and Kim Leedham...Has two sisters, Jennifer and Kirsty... Jennifer is a former member of the women's basketball program at Franklin Pierce and currently an assistant coach for the program...Johannah is sports and recreation management major...Supports the Chicago Bulls and Everton Football Club... Lists Lebron James as her favorite athlete...Spent two years at Cheshire Academy after graduating from Ellesmere Port Catholic High in 2004...Named the New England Prep School Player of the Year and MVP of the Class C Tournament in 2005 and was a McDonalds All-Star nominee...Boston Globe Prep All-Scholastic honoree...A two-time selection to the Class A All-Star team...In England, played for the three-time national champion Ellesmere Port Panthers.

COLLEGE STATISTICS

 GP
 MIN
 FG-FGA
 PCT
 3FG-3FGA
 PCT
 FT-FTA
 PCT
 OR-DR
 TOT
 PF
 A
 TO
 BLK
 STL
 PTS/AVG

 TOTAL
 126
 4,172
 1,023-2,084
 .491
 262-710
 .369
 742-905
 .820
 148-759
 907
 271
 472
 491
 143
 459
 3,050/24.2



Delicious. Easy to prepare. Easy on the planet.

Green Cuisine is ready in under IO minutes. So it takes less energy to prepare. And since Green Cuisine comes from the world's first green^{*} frozen-food manufacturing plant, it also takes less energy to produce.



Green Cuisine is produced in a manufacturing plant that reduces its energy use and CO_2 (carbon dioxide) emissions by more than 65% daily," equivalent to a savings of I3 billion BTUs. It's not just *what* manufacturers produce, but *how* they produce that impacts our environment.

*Certified by the U.S. Green Building Council (USGBC) Leadership in Energy and Environmental Design (LEED) Green Building Rating System.^{1M} **Relative to 1990 Kyoto Protocol baseline standards. Design trademarks and all core V2008 Contess Premum Ends. Inc. (M09-I8)



2010 DRAFT PICKS



Position: Guard Height: 5-11 Weight: N/A Date of Birth: October 8, 1987 College: Kansas '10 High School: Olathe East High (Olathe, Kan.)

DANIELLE MCCRAY

Transactions: Selected by the Sun in the first round (7th overall) of the 2010 WNBA Draft.

College: Was averaging a team-high 19.8 points per game when she suffered a season-ending torn anterior cruciate ligament in her left knee during a practice on Feb. 4, 2010...Finished third all-time with 1,934 career points at Kansas... Led the Jayhawks in scoring as a junior (21.6 ppg.) and a sophomore (14.9 ppg.)...Ranked second in the Big 12 in scoring as a junior...Despite injury, still led the team in made field goals (145) and made threes (48) as a senior...2009-10 Preseason Big 12 Player of the Year candidate...One of 12 players on the Team USA squad that won the Gold Medal at the 2009 World University Games in Serbia.

Personal: Daughter of Ellareese and Dennis Tillman...Has a brother, Brandon Willingham, and a stepbrother, Shamar Tillman...Majored in communication studies...Plans to eventually pursue a career in computer programming...Named KC Metro and Kansas City Star High School Girls' Player of the Year as a senior...All-time leading scorer in Olathe East High history with 1,234 points...Also finished with all-time program record for steals (221)...Averaged 23.2 points, 9.6 rebounds, 2.9 steals and 2.1 assists per game as a senior...Three year varsity letterwinner was the KC Star Track Athlete of the Year in 2006...Won state titles in shot and triple jump as a junior and senior...Ranked sixth in the nation in shot...An honor roll student who was named to the Academic All-State team for basketball.

COLLEGE STATISTICS

 GP
 MIN
 FG-FGA
 PCT
 3FG-3FG
 APCT
 FT-FTA
 PCT
 OR-DR
 TOT
 PF
 A
 TO
 BLK
 STL
 PTS/AVG

 TOTAL
 116
 3,446
 710-1,654
 .429
 205-544
 .377
 309-392
 .788
 219-559
 778
 326
 208
 335
 69
 164
 1,934/16.7

ConnecticutSun.com

contessa.com

PLAYERS

OTHER CAMP INVITEES



SHA BROOKS

Position: Guard Height: 5-7 Weight: N/A Date of Birth: November 10, 1986 College: Florida High School: Jackson North Side High (Jackson, Tenn.) Contract Status: Signed to a training camp contract

Transactions: Selected in the third round (31st overall) of the 2009 WNBA Draft by the Phoenix Mercury...Waived by the Mercury on June 5, 2009...Signed by the Sun as a free agent.

College: Led the Gators in scoring as a senior (16.4 ppg)...Unanimous 2009 First Team All-SEC...Played in every game at Florida, starting all but one game...Finished her career No. 1 in consecutive starts (123), total starts (125), made free throws (430) and free throw attempts (550)...Fifth all-time at Florida in scoring (1,820)...Third all-time in steals (242) and three-pointers (212)...One of 40 national finalists for the 2009 State Farm Coaches' All America basketball team...Became the 19th Gator in program history to top 1,000 points...Reached that milestone during junior season in 72nd game, seventh fastest in program history...Reached double figures in 94 games, scoring 20 or more points in 28 games...Set program record with 18 free throw attempts against Tennessee (Feb. 8, 2009)...Made seven threes at Tennessee (Feb. 28, 2008)...Set a single-season record for made free throws (135) during the 2008-09 year.

Personal: Hometown is Jackson, Tenn...Collected 2,030 points, 593 rebounds and 487 assists at Jackson North Side...Paced Indians to a 25-2 record and the quarterfinals of the 2005 TSSAA Class AAA Tournament as a senior...Voted to the 2005 Associated Press All-State Class AAA First Team...Two-time District 13-AAA MVP...Named All-Region 7-AAA in 2005.

COLLEGE STATISTICS

	GP	MIN	FG-FGA	PCT	3FG-3FGA	PCT	FT-FTA	PCT	TOT	Α	BLK	STL	PTS/AVG
TOTAL	124	3,882	581-1,591	.365	209-693	.302	423-542	.780	396	345	20	242	1,794/14.5



Position: Guard Height: 5-11 Weight: N/A Date of Birth: May 29, 1988 College: Cleveland State High School: Hall High (Cherry, III.) Contract Status: Signed to a training camp contract

Transactions: Invited to camp as a free agent.

College: Averaged team-high 18.6 points per game as a senior...Also pulled down an average of 7.3 rebounds...Three-time Horizon League First Team selection...MVP of the 2010 Horizon League Tournament after scoring 80 points in three games... Finished career with a program record 2,140 points...Averaged 16.7 points for her career...Scored 31 of Cleveland State's 58 points in an 86-58 loss at Notre Dame in the first round of the 2010 NCAA Tournament...Started 114 of 127 games for the Vikings...One of just three players in Horizon League history to reach 2,000 points.

Personal: Hometown is Cherry, III...Daughter of Mike and Lynn Klein...Has a younger sister, Brigitte...Member of the National Honor Roll...Majored in Finance...Scored 2,496 career points at Hall High, the most ever by a male of female basketball player at the school...Also had 1,188 career rebounds at Hall...Averaged 24 points per game as a senior...Was the third runner-up for Illinois Ms. Basketball...Scored 58 points in a game as a sophomore...Named Peoria Journal Star Player of the Year as a junior and senior.

COLLEGE STATISTICS

	GP	MIN	FG-FGA	PCT	3FG-3FGA	PCT	FT-FTA	PCT	OR-DR	TOT	PF	Α	TO	BLK STL	PTS/AVG
TOTAL	127	4,097	686-1,591	.431	163-490	.333	605-763	.793	733	310	171	388	50	2,140/16.8	2,140/16.8

OTHER CAMP INVITEES



MAY KOTSOPOULOS

Position: Guard Height: 5-10 Weight: N/A Date of Birth: August 23, 1988 College: University of Vermont '10 High School: Waterloo Collegiate Institute (Waterloo, Ontario) Contract Status: Signed to a training camp contract

Transactions: Invited to camp as an un-drafted free agent.

College: Led America East in scoring average (17.1 ppg.) as a senior...Scored in double figures 98 times in her career...Scored 20 or more points 20 times at UVM...Led Vermont to its second straight America East Conference Championship, and its second straight NCAA Tournament in 2009-10...Scored 14 points in Vermont's upset of No. 7 seed Wisconsin in the first round of the NCAA tournament...Finished her career ranked fifth all-time in scoring at UVM (1,722 points)...Also top five all-time at UVM in games played (second, 129), minutes (second, 4,316), steals (third, 243), three-point field goals (third, 187) and free throws (fifth, 385)...Was 2010 America East Fan's Choice Player of the Year...Was a four-time All-America East selection...Also a four-time All-Defensive team pick...Became the third player in women's basketball history to earn ESPN The Magazine Academic All-America honors...Owns a 3.66 GPA as a business administration major with a minor in marketing.

Personal: Daughter of Jim and Frieda Kotsopoulos...Older sister, Sophie, played lacrosse at Wilfrid Laurier University in Waterloo...Also has an older brother, Gary...Spent the summer of 2009 interning with the Connecticut Sun...Averaged 20 points, eight rebounds, eight assists and two steals as a senior at Waterloo Collegiate Institute, the same school that produced former UVM men's basketball standout Aaron Yantzi...Named "Miss Ontario Basketball," and Waterloo Collegiate Athlete of the Year in 2006...Won a gold medal with the Ontario under-17 team at the 2005 Canadian Summer Games... Wrote a letter to the editor that was featured in the Burlington Free Press about UVM's "Think Pink" game that was part of the WBCA's initiative to raise breast cancer awareness. UVM raised \$3,500 from the game, donating the proceeds to the Vermont Cancer Center.

COLLEGE STATISTICS

 GP
 MIN
 FG-FGA
 PCT
 3FG-3FGA
 PCT
 FT-FTA
 PCT
 OR-DR
 TOT
 PF
 A
 TO
 BLK
 STL
 PTS/AVG

 TOTAL
 129
 4,262
 600-1,509
 .398
 187-542
 .345
 385-512
 .752
 114-217
 331
 278
 288
 291
 29
 243
 1,772/13.7



Position: Forward Height: 5-11 Weight: N/A Date of Birth: August 11, 1988 College: Columbia High School: The Bullis School (Washington, D.C.) Contract Status: Signed to a training camp contract

Transactions: Invited to camp as a free agent.

College: Named to the All-Metropolitan Basketball Writer's Association Team, honorable mention Associated Press All-American and Ivy League Player of the Year in 2009-10...Led Ivy League in scoring (18.6 ppg), rebounds (14.2 rpg), steals (2.6 spg) and minutes played (37.6 mpg) in her final season...First player in NCAA history to lead the nation in rebounding in back-to-back seasons (2008-09 and 2009-10)...Helped the Lions to a program-best 18 wins in 2009-10...Had 42 doubledoubles in just two seasons with the Lions...In her first season at Columbia, became first player in Columbia history to break 400-rebound mark in single season, pulling down 401 boards...Only third player in Ivy League history to reach mark... Sat out the 2007-08 season due to NCAA transfer requirements...As a freshman at Oregon State, started in all 28 games she played...Named to the Pac-10 All-Freshman team ...Second on the team with 10.9 points per game...Led team with 7.7 rebounds per game...Led Pac-10 in field goal percentage (.645) and was fifth in the Pac-10 in rebounding...Tallied seven double-doubles on the season, doing so in each of her first three collegiate games

Personal: Majored in psychology and plans on becoming a child psychologist...Brother, Ernie, plays football at Hampton... Has four siblings...Member of the National Honor Society and High Honor Roll...President of high school's Multicultural Student Union...Born August 11, 1988 in Washington, D.C....Three-year captain at The Bullis School...Four-time all-league selection... Earned multiple All-County/Gazette honors...Was a third team All-Met selection by the *Washington Post.*..Two-time team MVP...Coaches Award winner...Led team to three ISL championships...Participated in the Adidas Top 100 Invitational Camp... Four-year soccer letterwinner ... served one season as soccer team captain and was named Offensive Player of the Year...Also lettered one season in both softball and track and field.

COLLEGE STATISTICS

	GP	MIN	FG-FGA	PCT	3FG-3FGA	PCT	FT-FTA	PCT	OR-DR	TOT	Α	TO	BLK	STL	PTS/AVG
TOTAL	84	3,053	476-846	.563	272-433	.628	0-1	.000	430-585	,1015	146	270	7	134	1,224/14.6

ConnecticutSun.com

LAYERS

OTHER CAMP INVITEES



PAULINE LOVE

Position: Forward Height: 6-1 Weight: N/A Date of Birth: April 5, 1987 College: University of Southern Mississippi High School: Rivercrest High (Wilson, Ark.) Contract Status: Signed to a training camp contract

Transactions: Invited to camp as an un-drafted free agent.

College: Averaged 18.3 points and 12.8 rebounds per game for Southern Miss as a senior...Led the team in both categories... Ranked second in Division I in rebound average in 2009-10...Finished career ranked fourth in program history in all-time scoring average (16.6 ppg), sixth in total points (1,576)...She is second all-time in career rebound average (11.1 rpg) and third in total rebounds (1,051)...Collected 21 double-doubles as a senior, 60 for her career...Set a career-high with 32 points in final game, a loss to East Carolina in the Conference USA Tournament...Had 25 double-figure scoring games as a senior, 22 games with 10 or more rebounds...Three-time All-Conference USA performer...Three-time finalist for the Gillom Trophy, awarded to the top collegiate women's basketball player in Mississippi...Made 94 three-pointers in her career, 94 games.

Personal: Hometown is Luxora, Arkansas...Daughter of Annie and Ben Clark...A four-year letterwinner at Rivercrest High, averaging 21 points and 15.3 rebounds as a senior...Named 2005 Arkansas Player of the Year...Played one season for Jones County Junior College in Ellisville, Miss...Averaged a double-double, 15.2 points and 13.6 rebounds per game...Lists her hidden talent as the ability to imitate anybody.

COLLEGE STATISTICS

 GP
 MIN
 FG-FGA
 PCT
 3FG-3FGA
 PCT
 FT-FTA
 PCT
 OR-DR
 TOT
 PF
 A
 TO
 BLK
 STL
 PTS/AVG

 TOTAL
 95
 3.188
 648-1.436
 .451
 94-307
 .306
 186-285
 .652
 336-715
 1.051
 190
 185
 218
 29
 87
 1.576/16.6



KAITLIN SOWINSKI

Position: Center Height: 6-4 Weight: N/A Date of Birth: January 21, 1986 College: Sacred Heart High School: Tabor Academy (Marion, Mass.) Contract Status: Signed to a training camp contract

Transactions: Invited to camp as a free agent.

Other Professional Experience: Spent the 2009-10 season playing for CAB Madeira in Portugal...Averaged 14.4 points and 9.8 rebounds in 17 Portuguese League games and 11.5 points and 7.3 rebounds in six EuroCup contests...Had a season-high 23 points against Viagem on January 31, 2010.

College: Closed out a stellar career at Sacred Heart by guiding the Pioneers to the Northeast Conference Championship in 2006 and 2009...Two-time All-NEC center helped SHU to a 92-34 record during her four year career, the best four-year stretch in school history...Finished out her career third in scoring on the all-time list at Sacred Heart with 1,541 points, sixth all-time in rebounds with 768 and holds the school records for career blocked shots (326), blocked shots in a season (101) and blocked shots in a game (9 vs. Mount St. Mary's 2/19/07)... Named to the All-Northeast Conference First Team, just the second player in school history to earn first team honors, as a junior and as a senior...Just the sixth player in school history to score v700 rebounds for a career.

Personal: Born on January 21, 1986...Daughter of Allan and Patricia Sowinski...Has one sister, Alexandra, and one brother, Matthew...majored in Business...Favorite professional athletes are Kevin Garnett and Dywane Wade...Favorite book is Kite Runner...Graduated from Tabor Academy in Marion, Massachusetts...A three-year letterwinner on the basketball team under head coach Will Becker...Team Captain as a senior...A three-time NEPSAC All-Star...A two-time Team MVP...Led her team to the NEPSAC Class A Basketball Championship all three-years...First Team All-State D-2 and All-State D-2 South...Named to the All-Tournament Teams of the Worcester Academy and Tabor Academy Invitationals...Named to the Academic Commended List as a senior.

COLLEGE STATISTICS

 GP
 MIN
 FG-FGA
 PCT
 3FG-3FGA
 PCT
 FT-FTA
 PCT
 OR-DR
 TOT
 PF
 A
 TO
 BLK
 STL
 PTS/AVG

 TOTAL
 125
 3,340
 593-1,123
 .528
 0-1
 .000
 355-544
 .653
 266-502
 768
 344
 121
 156
 326
 68
 1,541/12.3

ConnecticutSun.com



2010

APRIL 8, 2010 – With the No. 1 pick in the 2010 WNBA Draft, the Connecticut Sun select Tina Charles from Connecticut. The Sun also select Danielle McCray of Kansas in the first round (7th overall), Allison Hightower of LSU in the second round (15th overall) and Johannah Leedham from Franklin Pierce in the third round (27th overall). Connecticut also trades its first round pick in the 2011 WNBA Draft and Tulsa's second round pick in 2011, received in a trade the previous day, to the Minnesota Lynx for Kelsey Griffin. Griffin was selected by the Lynx with the No. 3 pick in the 2010 WNBA Draft.

APRIL 7, 2010 – The Sun trade guard/forward Amber Holt and center Chante Black to the Tulsa Shock for the Shock's first round selection (7th overall) in the 2010 WNBA Draft and Tulsa's second round selection in the 2011 WNBA Draft.

FEBRUARY 2, **2010** – Connecticut signs former Sacramento Monarchs guard Kara Lawson to a three-year contract.

JANUARY 27, 2010 – WNBA President Donna Orender announces that Connecticut will host the 2010 WNBA All-Star Game against the USA Women's National Team on July 10th. It is the second consecutive year that Connecticut will host the All-Star Game and the third overall.

JANUARY 12, 2010 – The Sun complete one of the biggest trades in WNBA history, sending All-Star point guard Lindsay Whalen and the second overall pick in the 2010 WNBA Draft to the Minnesota Lynx in exchange for Renee Montgomery and the No. 1 pick in 2010.

2009

DECEMBER 14, 2009 — The Connecticut Sun pick veteran Monarchs forward DeMya Walker with the third overall pick in the 2009 Dispersal Draft.

SEPTEMBER 11, 2009 – The Sun are eliminated from the playoffs with a loss at Atlanta. It's the first time the franchise fails to earn a postseason berth since relocation.

SEPTEMBER 1, 2009 – The Sun lose their 17th game of the season at Sacramento, meaning that for the first time since the team relocated to Connecticut prior to the 2003 season, it will not have a winning season.

JULY 25, 2009 — Connecticut hosts the WNBA All-Star Game for the second time in its history. Asjha Jones represents the Sun on the Eastern Conference team.

JUNE 6, 2009 – The Sun open their seventh season at home against Washington, falling 82-70 to the Mystics.

APRIL 9, 2009 – The Sun select Chante Black of Duke with their first round pick (10th overall) in the 2009 WNBA Draft. In the second round (17th overall) Connecticut selects Virginia's Lyndra Littles. Also selected was Alba Torrens of Spain in the third round (36th overall).

FEBRUARY 3, 2009 – WNBA President Donna Orender announces that Connecticut will host the 2009 WNBA All-Star Game on July 25th.

2008

OCTOBER 3, 2008 – Lindsay Whalen is named to the All-WNBA First Team, finishing second in the MVP voting. She is joined by Asjha Jones, who earned All-WNBA Second Team honors and Amber Holt, who earned a spot on the All-Rookie Team.

AUGUST 31, 2008 – The Sun registered their third sellout of the season in an 80-76 victory over Seattle, marking the first time that the team has filled Mohegan Sun Arena more than twice in one season. It was the 12th sellout since moving to Connecticut in 2003.

AUGUST 29, 2008 – Connecticut clinches its sixth consecutive trip to the WNBA Playoffs with a 98-72 victory in Atlanta.

JULY 1, 2008 – Lindsay Whalen becomes Connecticut's all-time assist leader during a 78-68 victory over the Houston Comets.

MAY 17, 2008 – Connecticut opens its sixth season of play with a 100-67 victory over the expansion Atlanta Dream in Mohegan Sun Arena.

APRIL 9, 2008 – With two picks in the first round of the 2008 WNBA Draft, the Sun choose Amber Holt from Middle Tennessee State (9th overall) and UConn guard Ketia Swanier (12th). Also selected was Jolene Anderson of the University of Wisconsin in the second round (23rd overall) and Lauren Ervin of the University of Arkansas in the third round (37th overall).

MARCH 14, 2008 – The Sun trade forward Kristen Rasmussen to the Minnesota Lynx for forward Tamika Raymond as well as the option to trade second round picks in the 2009 WNBA Draft. MARCH 12, 2008 – The Sun announce a multi-year partnership to broadcast games throughout Connecticut on WCTX/MyTV9.

MARCH 11, 2008 – Veteran guard/forward Nykesha Sales announces she will take a oneyear hiatus from WNBA play.

MARCH 7, 2008 – The Connecticut Sun host the CIAC Girls Basketball Tournament Luncheon for the third consecutive year at the Aqua Turf Club in Plantsville, Conn.

MARCH 6, 2008 – Connecticut trades guard Megan Mahoney to the Houston Comets for guard/forward Barbara Turner.

FEBRUARY 19, 2008 – The Sun trade veteran guard Katie Douglas to the Indiana Fever for forward Tamika Whitmore, the rights to guard Jessica Foley and the Fever's first round selection (12th overall) in the 2008 WNBA Draft.

FEBRUARY 6, 2008 – The Sun lose forward Erika de Souza to the Atlanta Dream in the Expansion Draft.

2007

SEPTEMBER 5, 2007 – Katie Douglas is named to the All-WNBA Second Team.

AUGUST 24, 2007 – Katie Douglas is named to the WNBA AII-Defensive First Team for the third consecutive year. She was joined by Margo Dydek, who earned a spot on the AII-Defensive Second Team for the second straight year. AUGUST 23, 2007 – The Sun made their fifth consecutive trip to the playoffs with a 93-88 triple overtime victory over the Indiana Fever in Mohegan Sun Arena.

AUGUST 19, 2007 – The Sun close out the 2007 regular season in front of a sellout crowd in Mohegan Sun Arena. It is the 10th sellout in team history.

JULY 26, 2007 – Rebecca Wilcox received the first Bright Horizons scholarship awarded through the Connecticut Sun Foundation.

JULY 22, 2007 – With an 81-79 victory over Houston, Head Coach Mike Thibault became the third-fastest coach in WNBA history to reach 100 career regular season wins. He achieved the milestone in just 159 games.

JULY 15, 2007 – Katie Douglas and Asjha Jones were Eastern Conference reserves at the 2007 WNBA All-Star Game.

MAY 19, 2007 — The Sun open their fifth season of play with an 89-80 victory at Washington.

APRIL 4, 2007 — With consecutive picks in the first round of the 2007 WNBA Draft, the Sun chose Temple forward Kamesha Hairston (12th overall) and French center Sandrine Gruda (13th). The Sun completed their day by taking Georgia guard Cori Chambers in the second round (26th overall) and Nebraska guard Kiera Hardy in the third round with the 39th overall pick.

FEBRUARY 21, 2007 – The Sun trade veteran Taj McWilliams-Franklin to the Los Angeles Sparks for center Erika de Souza and the Sparks' first selection (12th overall) in the 2007 WNBA Draft. **FEBRUARY 8, 2007** – USA Basketball announces that Mike Thibault will remain assistant coach for the Women's Senior National Team program through the 2008 Olympics.

2006

AUGUST 30, 2006 – Sun guard Katie Douglas is named to the All-WNBA First Team. It is the first time in franchise history that a player has received the honor. Sun forward Taj McWilliams-Franklin is named to the second team.

AUGUST 27, 2006 – The Sun lose to the Detroit Shock, 79-55, in Game 3 of the Eastern Conference Finals and fail to reach the WNBA Finals for the first time in three years.

AUGUST 20, 2006 – Sun Head Coach Mike Thibault is named the WNBA Coach of the Year prior to Game 2 of the Eastern Conference Semifinals. The Sun go on to defeat the Washington Mystics, 68-65, at Mohegan Sun Arena and advance to the Eastern Conference Finals for the fourth straight year.

AUGUST 17, 2006 – Katie Douglas is named to the WNBA's All-Defensive first team for the second straight year. Margo Dydek is also named to the second team.

AUGUST 13, 2006 – The Sun set a league record for defensive rebounds in a season with 926. The previous record was 851, set by the Detroit Shock in 2003.

AUGUST 11, 2006 – The Sun close out the 2006 home schedule in front of a sellout crowd at Mohegan Sun Arena. It is the eighth sellout in franchise history. AUGUST 9, 2006 – The Sun establish a team record with their 12th consecutive victory, a 71-63 win at Indiana. The 12-game winning streak is the third longest in WNBA history.

JULY 22, 2006 – With a win at San Antonio, the Sun clinch the Eastern Conference regular season title for a third consecutive season.

JULY 12, 2006 – The Sun have a WNBA-record five players named to the All-Star Team. Nykesha Sales, Lindsay Whalen, Katie Douglas, Taj McWilliams-Franklin and Margo Dydek are selected to represent the Eastern Conference in the seventh annual All-Star Game, held this year at Madison Square Garden. The East, coached by Head Coach Mike Thibault, win for the first time ever, 98-82. Katie Douglas takes home the MVP award.

JULY 8, 2006 – In front of a sellout crowd at Mohegan Sun Arena, the Sun bounce back from a 17-point first half deficit to defeat the Phoenix Mercury 82-77. The sellout crowd is the seventh in Sun history.

MAY 20, 2006 – The Sun tip off their fourth season with a win against the New York Liberty at Mohegan Sun Arena. It marks the first time in franchise history that the team has won its season opener.

FEBRUARY 16, 2006 – Head Coach Mike Thibault is named to the coaching staff of the 2006 USA Women's World Championship team that will compete for a gold medal at the FIBA Women's World Championship in September 2006 in Sao Paulo, Brazil. The team will be led under the direction of Head Coach Anne Donovan.

2005

NOVEMBER 16, 2005 – The Sun lose veteran forward Brooke Wyckoff to the Chicago Sky in the Expansion Draft.

SEPTEMBER 20, 2005 – The Sun fall to Sacramento, 62-59, in Game 4 of the WNBA Finals.

SEPTEMBER 14, 2005 – The Connecticut Sun play in the WNBA Finals for the second consecutive year, competing in the league's first-ever best-of-five postseason series.

SEPTEMBER 10, 2005 – The Sun win the Eastern Conference Championship for the second consecutive year with a sweep of the Indiana Fever.

SEPTEMBER 2, 2005 – Taj McWilliams-Franklin is awarded with the Kim Perrot Sportsmanship Award for her commitment to the community and her sportsmanship on the basketball court.

AUGUST 27, 2005 – The Sun complete the regular season with a record of 26-8, the best mark ever by an Eastern Conference team.

JULY 19, 2005 – Sun forward Nykesha Sales becomes the second player in league history to amass more than 3,000 points, 500 assists and 400 steals.

JULY 9, 2005 – The Connecticut Sun host the 2005 WNBA All-Star game at Mohegan Sun Arena. Mike Thibault is the coach for the Eastern Conference team that includes Nykesha Sales and Taj McWilliams-Franklin.

ConnecticutSun.com

MAY 21, 2005 – The 2004 Eastern Conference Champion Connecticut Sun hold a bannerraising ceremony prior to the home opener against the Phoenix Mercury. A sellout crowd watches the Sun defeat the Mercury, 85-68.

APRIL 16, 2005 – In a Draft Day trade, the Sun acquire Margo Dydek from the San Antonio Silver Stars in exchange for Katie Feenstra and the Sun's first pick in the 2006 WNBA Draft.

2004

OCTOBER 12, 2004 – The Sun fall to the Seattle Storm, 74-60, in Game 3 of the WNBA Finals.

OCTOBER 8, 2004 – The Sun make their first appearance in the WNBA Finals, defeating the Seattle Storm, 68-64, before a sellout crowd at Mohegan Sun Arena.

OCTOBER 3. 2004 – The Sun win the first Eastern Conference Championship in franchise history with a sweep of the New York Liberty.

SEPTEMBER 29, 2004 – The Sun rally from a game down against the Washington Mystics in the opening round of the Eastern Conference playoffs, earning their second straight trip to the conference championship series with a 76-56 win in Game 3 at Mohegan Sun Arena.

SEPTEMBER 19, 2004 – The Sun clinch their first ever regular season Eastern Conference title with a win at home versus the Indiana Fever.

SEPTEMBER 12, 2004 – The Sun announce that the 2005 WNBA All-Star game will be played at 4 pm on July 9th at the Mohegan Sun Arena and broadcast nationally on ABC. AUGUST 5, 2004 – Taj McWilliams-Franklin, Nykesha Sales and rookie Lindsay Whalen are selected to play on the WNBA All-Star team that faced the U.S. Olympic Team in a tune-up game at Radio City Music Hall in New York.

MAY 22, 2004 — For the second straight season, the Sun open at home with a sellout crowd of 9,341, hosting Phoenix in a nationally televised game at Mohegan Sun Arena.

APRIL 17, 2004 – The Connecticut Sun use their first pick in the 2004 WNBA Draft, fourth overall, to select Minnesota guard Lindsay Whalen.

MARCH 25, 2004 – The Connecticut Sun acquire former UConn star Asjha Jones for the eighth pick in the 2004 WNBA Draft from the Phoenix Mercury in a three-team deal that also involves the Washington Mystics.

JANUARY 28, 2004 – The Sun trade four-time WNBA All-Star point guard Shannon Johnson along with their second- and third-round picks (21 and 34, respectively) in the 2004 WNBA Draft to San Antonio for the Silver Stars' 4th, 16th and 29th picks.

JANUARY 6, 2004 – The Sun trade their eighth pick in the WNBA Dispersal Draft to the Houston Comets in exchange for Houston's second-round pick (24th overall) in the collegiate draft.

2003

SEPTEMBER 7, 2003 – The Sun are eliminated from the Eastern Conference Finals by the eventual WNBA champion Detroit Shock.

AUGUST 30, 2003 – The Sun win their first postseason series, defeating the Sting 68-62 at the Charlotte Coliseum to complete a two-game sweep.

AUGUST 25, 2003 – The Sun clinch a playoff berth with a win over the Indiana Fever in the final game of the regular season.

JULY 12, 2003 – Nykesha Sales and Shannon Johnson represent the Connecticut Sun at the WNBA All-Star Game in New York City.

JUNE 7, 2003 – The Sun win their first regularseason home game, defeating Houston 65-58 at Mohegan Sun Arena.

JUNE 1, 2003 – The Sun win the first game in team history, defeating the Houston Comets, 91-83, on the road.

MAY 24, 2003 — The Sun host their first regular season game at Mohegan Sun Arena, falling 82-71 to the two-time defending champion Los Angeles Sparks before a sellout crowd of 9,341.

MAY 13, 2003 – The Sun win their first-ever preseason game, pulling out a 65-64 victory over the Charlotte Sting on a last-second shot by Taj McWilliams-Franklin.

MARCH 27, 2003 – The Sun reveal new logo and colors featuring a fiery orange sunburst, a WNBA basketball and a blue ribbon with four white semicircular domes, which is a modern interpretation of an ancient Mohegan symbol and represents the four corners of the earth under the sky dome. Assistant coaches Bernadette Mattox and Scott Hawk are hired.

MARCH 7, 2003 – General Manager Chris Sienko names Mike Thibault, a 34-year coaching veteran with two NBA titles as an assistant coach/director of scouting (1980 and '82) for the Los Angeles Lakers, as the first head coach for the franchise. Thibault has coached the 1995 silver medal Pan American Games team, served as head coach for the Omaha Racers, spent four years as an assistant coach under George Karl in Milwaukee, and was a scout for the Atlanta Hawks and the New York Knicks.

FEBRUARY 14, 2003 – Connecticut Sun acquire former UConn star Rebecca Lobo from the Houston Comets in exchange for its secondround (23rd overall) draft pick.

JANUARY 30, 2003 – The Sun announce their 2003 regular season schedule, which includes a nationally broadcast season opener on ABC against two-time defending WNBA champion Los Angeles Sparks.

JANUARY 28, 2003 — Mohegan Sun hosts a fan festival to announce Connecticut as the new destination for the former Orlando Miracle franchise. The team will be named the Sun, a reference to the team's new owners — Mohegan Sun. This is the first franchise in league history to be owned independently.

2002

OCTOBER 21, 2002 – Orlando Miracle announce that the team will relocate to a city to be announced for the 2003 season.

JULY 15, 2002 – Shannon Johnson and Nykesha Sales are named reserves for the Eastern Conference at the 2002 WNBA All-Star game in Washington, D.C.

JULY 8, 2002 – The Orlando Miracle trade Elaine Powell and their first-round pick in the 2003 WNBA Draft to the Detroit Shock in exchange for Wendy Palmer and the Shock's second-round pick in the 2003 Draft. JUNE 8, 2002 – The Orlando Miracle and the Cleveland Rockers square off for the longest game in WNBA history. The Miracle win, 103-99, in triple overtime in a game that lasted 2 hours, 57 minutes.

APRIL 19, 2002 – The Orlando Miracle select Davalyn Cunningham from Rutgers in the second round (23rd overall) with their first pick in the 2002 WNBA Draft.

The Miracle hire two assistant coaches, Vonn Read and Valerie Still.

APRIL 18, 2002 – Dee Brown makes the first trade in franchise history, sending the Miracle's first round selection in the 2002 Draft to the Charlotte Sting in exchange for Clarisse Machanguana.

APRIL 5, 2002 – Former Orlando Magic guard Dee Brown was named as the Miracle's new head coach/director of player personnel. Brown retired after 12 NBA seasons and served as Special Assistant to Orlando Magic Operations. The NBA veteran, who has played for Boston, Toronto and Orlando, averaged 11.2 ppg and 2.6 rpg throughout his career. In addition, he led the NBA in three-point field goals made (135) and attempted (349) in 1998-99. Brown also won the Slam Dunk Championship at the 1991 NBA All-Star Weekend in Charlotte.

APRIL 3, 2002 — Miracle GM/Head Coach Carolyn Peck resigned and accepted the women's basketball head coaching position at the University of Florida. Peck served as the Miracle's GM/Head Coach since April 1, 1999, and compiled a 44-52 record over three seasons, including a trip to the 2000 WNBA Playoffs. MARCH 6, 2002 – Shannon Johnson was one of six athletes chosen to train with the 2002 USA Basketball Women's World Championship Team in hopes of securing one of the remaining six roster spots.

2001

JULY 16, 2001 – The Orlando Miracle host the third annual WNBA All-Star Game. Nykesha Sales and Taj McWilliams-Franklin are selected as reserves for the Eastern Conference Team.

JUNE 23, 2001 – The Miracle Makers, the team charity of the Orlando Miracle, makes the largest donation in franchise history by awarding more than \$70,000 to local non-profit agencies. Recipients include Harbor House, Good Shepard Services of Orlando, Inc., Center for Independence, Technology and Education and Mustard Seed of Central Florida, Inc.

JUNE 20, 2001 – Adrienne Johnson was named the WNBA's first-ever Hometown Hero for her outstanding efforts in the Orlando community during the off-season. The award recognizes a WNBA player who demonstrates excellent community service.

JUNE 17, 2001 – Miracle veterans Nykesha Sales and Taj McWilliams-Franklin both eclipsed the 1,000 point mark in the June 16 game versus Phoenix.

MAY 7, 2001 – Miracle guard Adrienne Johnson suffered a season-ending Achilles tendon tear in her right leg.

APRIL 20, 2001 – The Orlando Miracle select Katie Douglas in the first round (10th overall), Brooke Wyckoff in the second round (26th overall), Jaclyn Johnson in the third round (42nd overall) and Anne Thorius in the fourth round (58th overall) of the 2001 WNBA Draft.

MARCH 28, 2001 – Michael Peck, younger brother of Carolyn Peck, was named as the Miracle's newest assistant coach. Prior to joining the Miracle, Peck served as the assistant women's basketball coach at Penn State University for three seasons.

JANUARY 31, 2001 – Nykesha Sales and Tracy McGrady were selected to compete in the 2ball competition at the 2001 NBA All-Star Game in Washington, D.C. on February 9. This marks the first time Orlando has been selected to participate in the event.

2000

OCTOBER 17, 2000 – The WNBA announces that the 2001 All-Star Game will be hosted by the Orlando Miracle.

AUGUST 24, 2000 – The WNBA announced that it will conduct a postseason tour in four U.S. cities – Des Moines, Iowa; St. Louis, Missouri; Little Rock, Arkansas and New Orleans, Louisiana. Miracle GM/Head Coach Carolyn Peck will coach the Eastern team while Minnesota's Brian Agler will coach the Western team. Nykesha Sales and Shannon Johnson will be among the players to compete in the postseason tour.

AUGUST 15, 2000 – The Cleveland Rockers defeat the Miracle, 72-43, in Game 3 of the Eastern Conference Semifinals.

AUGUST 11, 2000 – The Orlando Miracle win the first postseason game in franchise history, defeating the Cleveland Rockers, 62-55, at home in Game 1 of the Eastern Conference Semifinals. JULY 17, 2000 – Taj McWilliams, Shannon Johnson and Nykesha Sales are selected to represent the East in the 2000 WNBA All-Star Team in Phoenix.

JULY 12, 2000 – Shannon Johnson, Taj McWilliams and Nykesha Sales were named to the 2000 Eastern Conference All-Star team for the second consecutive year. McWilliams was voted in as a starter by the fans, while Johnson and Sales were named as reserves.

APRIL 25, 2000 – The Miracle select Brazil's Cintia dos Santos with their first selection (4th overall) in the 2000 WNBA Draft.

1999

DECEMBER 15, 1999 – The Miracle lose center Tari Phillips to the Portland Fire and forward/ center Yolanda Moore to the Miami Sol in the Expansion Draft.

SEPTEMBER 2, **1999** – Shannon Johnson is named to the AII-WNBA Second Team.

JULY 14, 1999 – The inaugural WNBA All-Star Game is played at Madison Square Garden in front of a sellout crowd of 18,649. Three Miracle players, Shannon Johnson, Nykesha Sales and Taj McWilliams represent the Eastern Conference.

JUNE 15, 1999 – The Miracle win the first regular season game in franchise history, defeating the Los Angeles Sparks, 88-86, at home.

JUNE 10, 1999 — The Miracle tip-off its first-ever regular season game versus the two-time defending WNBA Champion Houston Comets. MAY 11, 1999 – Charlene Thomas-Swinson was named as an assistant coach for the Miracle. Prior to joining the Miracle, Thomas-Swinson served as the head coach at St. John's University for three years.

MAY 4, 1999 – The Orlando Miracle select Tari Phillips from the University of Central Florida with their first pick (8th overall) in the 1999 WNBA Draft.

MAY 3, 1999 – Shannon Johnson, a 5'6" guard, was allocated to the Orlando Miracle. Johnson was a member of the two-time defending American Basketball League (ABL) champion Columbus Quest. She averaged 11.0 ppg and 4.9 apg during the 1997-98 ABL season.The South Carolina graduate is a three-time All-SEC First Team selection and is ranked second in school history in points scored (2,230).

APRIL 12, 1999 — The Miracle unveiled its new uniforms at the Magic FanAttic. On hand to help present the uniforms were Carolyn Peck, GM/Head Coach, Nykesha Sales, Mary Lou Johnston, Seminole County Player of the Year and 10 youth from Eccleston Elementary. The front of the jersey features the stylized "Miracle" name and player number while the back has player name and number.The uniform consists of micro-mesh and the dazzle material.

APRIL 6, 1999 – In the 1999 WNBA Expansion Draft the Miracle added four more players to its roster. In the first round, the Miracle selected Andrea Congreaves, a 6'2" forward, from the Charlotte Sting. New York Liberty's Kisha Ford, a 5'10" guard, was picked up in the second round. Yolanda Moore, a 6'0" forward, from the two-time defending WNBA Champion Houston Comets was chosen in the third round. In the fourth and final round, the Miracle selected Adrienne Johnson, a 5'10" guard, from the Cleveland Rockers. MARCH 25, 1999 – A coin toss was held by the league to determine who would receive the option of having the first choice of an allocated player or selecting first in the WNBA Expansion Draft. The Miracle won the coin toss and elected to take the first choice of an allocated player.

1998

DECEMBER 15, 1998 – The league announces that Orlando's nickname is the Miracle and its colors will be Miracle Blue, Quick Silver and WNBA Orange.

DECEMBER 7, 1998 – Orlando WNBA General Manager/Head Coach Carolyn Peck announces that college coaching veteran Rick Stukes has been named as assistant coach with the team. Stukes last served as an assistant coach at Auburn (1994-1996).

SEPTEMBER 22-25, 1998 – A WNBA team featuring several of the league's leading players, including Lisa Leslie (Los Angeles Sparks), Nikki McCray (Washington Mystics), Rebecca Lobo (New York Liberty) and Cynthia Cooper (Houston Comets) begin three days of training at the RDV Sportsplex in Orlando in preparation for the WNBA's upcoming Brazil Tour. Orlando's inaugural player Nykesha Sales also participates. While in Orlando, the players also visit local schools, hospitals and community centers, while also taking part in autograph sessions open to season ticket holders and general public. The autograph session at the RDV Sportsplex draws nearly 4,000 fans.

SEPTEMBER 15, 1998 – University of Connecticut All-American and all-time leading scorer Nykesha Sales is named Orlando's inaugural player.

CONNECTICUT SUN ALL-TIME ROSTER

			BROSIM			CUN ON 1)	HI	EIGHT:	6-2	BIR	RTHDA	TE: 7/	9/80
				_	NNECTICUT			/								
SEASON	G	M	FGM-A	PCT	3FGM-A	PCT	FTM-A	PCT	OR/DR	TOT	AST	PF	ST	TO	BLK	PTS/AVG
2008	6	107	11-36	.306	2-12	.167	10-12	.833	3/17	20	12	13	8	11	0	34/5.7
Totals	6	107	11-36	.306	2-12	.167	10-12	.833	3/17	20	12	13	8	11	0	34/5.7
PLAYOFFS	G	М	FGM-A	PCT	3FGM-A	PCT	FTM-A	PCT	OR/ DR	TOT	AST	PF	ST	TO	BLK	PTS/AVG
2008	3	63	11-24	.458	0-5		2-4	.500	3/8	11	4	8	4	3	0	24/8.0
Totals	3	63	11-24	.458	0-5		2-4	.500	3/8	11	4	8	4	3	0	24/8.0
#44 TAV	/ON/			DE	PAUL '96		CI		ORWARD	u	EIGHT:	6 0	DID	типл	TE. 10	/17/74
					AMP ROSTER	ON APRI			URWARD			0-0	DIR	INDA	1C: 1U	/1//14
SEASON	G	М	FGM-A	PCT	3FGM-A	PCT	FTM-A	PCT	OR/DR	TOT	AST	PF	ST	TO	BLK	PTS/AVG
2001	26	252	19-58	.328	4-11	.364	7-14	.500	15/23	38	14	20	11	28	0	49/1.9
Totals	26	252	19-58	.328	4-11	.364	7-14	.500	15/23	38	14	20	11	28	0	49/1.9
						1001										
#33 AM					'U '06	(11 000		ORWARI)	HI	EIGHT:	6-1	BIR	THDA	TE: 3/	14/84
SEASON			FGM-A	NNESOTA I	LYNX ON MA' 3FGM-A	PCT	6. FTM-A	PCT	OR/DR	тот	лет	PF	ST	TO	BLK	DTC
	G 1	M									AST					PTS/AVG
2006	1	1	0-0		0-0		0-0		0/2	2	0	0	0	0	0	0/0.0
Totals	1	1	0-0		0-0		0-0		0/2	2	0	0	0	0	0	0/0.0
	Y THE		CTICUT SU	N WITH TH	E SECOND P					T.	EIGHT:				TE: 7/	
	•		FGM-A	DOT	00014	PCT		DOT	00/00	TOT	ACT	PF	ST	TO	BLK	PTS/AVG
SEASON	G	M		PCT	3FGM-A		FTM-A	PCT	OR/DR	TOT	AST					
2008	24	367	35-126	.278	16-69	.232	11-15	.733	11/47	58	26	17	7	16	1	97/4.0
2008																
2008 Totals	24 24	367 367	35-126 35-126	.278 .278	16-69 16-69	.232 .232	11-15 11-15	.733 .733	11/47	58 58	26 26	17 17	7 7	16 16	1	97/4.0 97/4.0
2008 Totals #24 DEE	24 24 BBIE	367 367 BLAC	35-126 35-126	.278 .278	16-69	.232 .232	11-15 11-15 GI	.733 .733 JARD	11/47 11/47	58 58	26	17 17	7 7	16 16	1	97/4.0 97/4.0
2008 Totals #24 DEF SELECTED E	24 24 BBIE	367 367 BLAC	35-126 35-126 K	.278 .278	16-69 16-69	.232 .232	11-15 11-15 GI	.733 .733 JARD	11/47 11/47	58 58	26 26	17 17	7 7	16 16	1	97/4.0 97/4.0
2008 Totals #24 DEF SELECTED E SEASON	24 24 3BIE SY THE G	367 367 BLAC CONNE	35-126 35-126 K Cticut Suf	.278 .278 ST. WITH THI PCT	16-69 16-69 . Joseph': E Sixth Picf 3Fgm-A	.232 .232 5 '88 (IN THE 2 PCT	11-15 11-15 GI 2003 DISPE FTM-A	.733 .733 J ARD ERSAL DF PCT	11/47 11/47 RAFT. OR/ DR	58 58 HI	26 26 EIGHT: AST	17 17 5-3 PF	7 7 Bir	16 16 RTHDA TO	1 1 TE: 7/1 BLK	97/4.0 97/4.0 29/66 PTS/AVG
2008 Totals #24 DEE SELECTED E SEASON 2003	24 24 BBIE BY THE G 34	367 367 BLAC CONNE M 373	35-126 35-126 K CTICUT SUI FGM-A 24-68	.278 .278 ST. WITH TH PCT .353	16-69 16-69 JOSEPH': E SIXTH PICH 3FGM-A 1-3	.232 .232 5 '88 (IN THE 2 PCT .333	11-15 11-15 GI 2003 DISPE FTM-A 6-9	.733 .733 JARD ERSAL DF PCT .667	11/47 11/47 RAFT. OR/ DR 16/35	58 58 HI TOT 51	26 26 EIGHT: AST 46	17 17 5-3 PF 33	7 7 BIR ST 20	16 16 RTHDA TO 18	1 1 TE: 7/1 BLK 2	97/4.0 97/4.0 29/66 PTS/AVG 55/1.6
2008 Totals #24 DEF SELECTED E SEASON 2003 2004	24 24 3BIE 3Y THE 34 31	367 367 BLAC CONNE M 373 347	35-126 35-126 K CTICUT SUF FGM-A 24-68 26-56	.278 .278 ST. WITH THI PCT .353 .464	16-69 16-69 JOSEPH'S E SIXTH PICH 3FGM-A 1-3 0-1	.232 .232 5 '88 (IN THE 2 PCT .333 .000	11-15 11-15 2003 DISPE FTM-A 6-9 3-4	.733 .733 JARD ERSAL DF PCT .667 .750	11/47 11/47 RAFT. OR/ DR 16/35 13/23	58 58 HI 51 36	26 26 EIGHT: 46 47	17 17 5-3 PF 33 35	7 7 BIR 5T 20 19	16 16 RTHDA TO 18 15	1 1 TE: 7/3 BLK 2 0	97/4.0 97/4.0 29/66 PTS/AVG 55/1.6 55/1.8
2008 Totals #24 DEF SELECTED E SEASON 2003 2004 Totals	24 24 3BIE 3Y THE 34 31 65	367 367 BLAC CONNE M 373 347 720	35-126 35-126 K CTICUT SUF FGM-A 24-68 26-56 50-124	.278 .278 ST. WITH THI .353 .464 .403	16-69 16-69 JOSEPH' E SIXTH PICH 3FGM-A 1-3 0-1 1-4	.232 .232 5 '88 (IN THE 2 PCT .333 .000 .250	11-15 11-15 2003 DISPE FTM-A 6-9 3-4 9-13	.733 .733 JARD ERSAL DF PCT .667 .750 .692	11/47 11/47 RAFT. OR/ DR 16/35 13/23 29/58	58 58 HI 51 36 87	26 26 EIGHT: 46 47 93	17 17 5-3 PF 33 35 69	7 7 BIR ST 20 19 39	16 16 RTHDA TO 18 15 33	1 1 TE: 7/ BLK 2 0 2	97/4.0 97/4.0 29/66 PTS/AVG 55/1.6 55/1.8 110/1.7
2008 Totals SELECTED E SEASON 2003 2004 Totals PLAYOFFS	24 24 3BIE 34 31 65 6 6	367 367 BLAC CONNE M 373 347 720 M	35-126 35-126 K CTICUT SUF FGM-A 24-68 26-56 50-124 FGM-A	.278 .278 ST WITH THI .353 .464 .403 PCT	16-69 16-69 JOSEPH' E SIXTH PICH 3FGM-A 1-3 0-1 1-4 3FGM-A	.232 .232 5 '88 (IN THE 2 PCT .333 .000 .250 PCT	11-15 11-15 2003 DISPF FTM-A 6-9 3-4 9-13 FTM-A	.733 .733 JARD ERSAL DF .667 .750 .692 PCT	11/47 11/47 RAFT. OR/ DR 16/35 13/23 29/58 OR/ DR	58 58 HI 51 36 87 TOT	26 26 EIGHT: 46 47 93 AST	17 17 5-3 PF 33 35 69 PF	7 7 BIR 20 19 39 ST	16 16 THDA 18 15 33 TO	1 1 TE: 7/ BLK 2 0 2 BLK	97/4.0 97/4.0 29/66 PTS/AVG 55/1.6 55/1.8 110/1.7 PTS/AVG
2008 Totals #24 DEI SELECTED E SEASON 2003 2004 Totals PLAYOFFS 2003	24 24 3BIE 34 31 65 6 4	367 367 BLAC CONNE M 373 347 720 M 29	35-126 35-126 CTICUT SUF FGM-A 24-68 26-56 50-124 FGM-A 4-10	.278 .278 ST. WITH THU .353 .464 .403 PCT .400	16-69 16-69 JOSEPH' E SIXTH PICH 3FGM-A 0-1 1-4 3FGM-A 0-0	.232 .232 5 '88 (IN THE 2 PCT .333 .000 .250 PCT 	11-15 11-15 2003 DISPF FTM-A 6-9 3-4 9-13 FTM-A 0-0	.733 .733 JARD ERSAL DF PCT .667 .750 .692	11/47 11/47 AFT. OR/ DR 16/35 13/23 29/58 OR/ DR 1/1	58 58 HI 51 36 87 TOT 2	26 26 EIGHT: 46 47 93 AST 2	17 17 5-3 PF 33 35 69 PF 2	7 7 BIR 20 19 39 ST 2	16 16 THDA TO 18 15 33 TO 0	1 1 TE: 7/ BLK 2 0 2 BLK 0	97/4.0 97/4.0 29/66 PTS/AVG 55/1.6 55/1.8 110/1.7 PTS/AVG 8/2.0
2008 Totals #24 DEI SELECTED E SEASON 2003 2004 Totals PLAYOFFS 2003 2004	24 24 3BIE 34 31 65 6 4 8	367 367 BLAC CONNE M 373 347 720 M 29 73	35-126 35-126 K CCTICUT SUI FGM-A 24-68 26-56 50-124 FGM-A 4-10 4-14	.278 .278 ST. WITH THU .353 .464 .403 PCT .400 .286	16-69 16-69 2. Joseph'3 2. Sixth Pick 3FGM-A 1-3 0-1 1-4 3FGM-A 0-0 1-1	.232 .232 5 '88 (IN THE 2 PCT .333 .000 .250 PCT 1.000	11-15 11-15 2003 DISPF FTM-A 6-9 3-4 9-13 FTM-A 0-0 0-0	.733 .733 JARD ERSAL DF .667 .750 .692 PCT	11/47 11/47 RAFT. OR/ DR 16/35 13/23 29/58 OR/ DR 1/1 2/9	58 58 HI 51 36 87 TOT 2 11	26 26 EIGHT: 46 47 93 AST 2 7	17 17 5-3 PF 33 35 69 PF 2 12	7 7 BIR 20 19 39 ST 2 4	16 16 THDA 18 15 33 TO 0 6	1 1 TE: 7/2 BLK 0 2 BLK 0 0	97/4.0 97/4.0 29/66 PTS/AVG 55/1.6 55/1.8 110/1.7 PTS/AVG 8/2.0 9/1.1
2008 Totals #24 DEI SELECTED E SEASON 2003 2004 Totals PLAYOFFS 2003	24 24 BBIE Y THE G 34 31 65 G 4 8 12	367 367 BLAC CONNE M 373 347 720 M 29 73 102	35-126 35-126 CTICUT SUI FGM-A 24-68 26-56 50-124 FGM-A 4-10 4-14 8-24	.278 .278 ST. WITH THI .353 .464 .403 PCT .400 .286 .333	16-69 16-69 JOSEPH' E SIXTH PICH 3FGM-A 0-1 1-4 3FGM-A 0-0	.232 .232 5 '88 (IN THE 2 PCT .333 .000 .250 PCT 	11-15 11-15 003 DISPF FTM-A 6-9 3-4 9-13 FTM-A 0-0 0-0 0-0 0-0	.733 .733 JARD ERSAL DF .667 .750 .692 PCT	11/47 11/47 AFT. OR/ DR 16/35 13/23 29/58 OR/ DR 1/1	58 58 HI 51 36 87 TOT 2 11 13	26 26 EIGHT: 46 47 93 AST 2	17 17 5-3 PF 33 35 69 PF 2 12 14	7 7 BIR 20 19 39 ST 2 4 6	16 16 THDA 18 15 33 TO 0 6 6	1 1 TE: 7/3 BLK 2 0 2 BLK 0 0 0	97/4.0 97/4.0 29/66 PTS/AVG 55/1.6 55/1.8 110/1.7 PTS/AVG 8/2.0
2008 Totals SELECTED E SEASON 2003 2004 Totals PLAYOFFS 2003 2004 Totals PLAYOFFS 2003 2004 Totals HIAS 2004 Totals 2004 Totals 2004 Totals 2004 Totals 2004 Totals 2004 Totals 2005 2003 2004 Totals 2005 2005 2005 2005 2005 2005 2005 200	24 24 BBIE Y THE G 34 31 65 G 4 8 12	367 367 BLAC CONNE M 373 347 720 M 29 73 102 BLA	35-126 35-126 CTICUT SUR FGM-A 24-68 26-56 50-124 FGM-A 4-10 4-14 8-24 CK	.278 .278 ST. WITH TH PCT .353 .464 .403 PCT .400 .286 .333 DU	16-69 16-69 . JOSEPH'' E SIXTH PICH 3FGM-A 1-3 3FGM-A 0-0 1-1 1-1	.232 .232 5 '88 (IN THE 2 PCT .333 .000 .250 PCT 1.000 1.000	11-15 11-15 (003 DISPE FTM-A 6-9 3-4 9-13 FTM-A 0-0 0-0 0-0 0-0 CL	.733 .733 JARD ERSAL DF PCT .667 .750 .692 PCT ENTER	11/47 11/47 AFT. 0R/ DR 16/35 13/23 29/58 0R/ DR 1/1 2/9 3/10	58 58 HI 51 36 87 TOT 2 11 13	26 26 EIGHT: 46 47 93 AST 2 7 9	17 17 5-3 PF 33 35 69 PF 2 12 14	7 7 BIR 20 19 39 ST 2 4 6	16 16 THDA 18 15 33 TO 0 6 6	1 1 TE: 7/3 BLK 2 0 2 BLK 0 0 0	97/4.0 97/4.0 29/66 55/1.6 55/1.8 110/1.7 PTS/AVG 8/2.0 9/1.1 17/1.4
2008 Totals SELECTED E SEASON 2003 2004 Totals PLAYOFFS 2003 2004 Totals PLAYOFFS 2003 2004 Totals PLAYOFFS 2003 2004 Totals SELECTED E SEASON	24 24 3BIE Y THE G 34 31 65 G 4 8 12 Y THE G	367 367 BLAC CONNE M 373 347 720 M 29 73 102 EBLA CONNE M	35-126 35-126 CTICUT SUI FGM-A 24-68 26-56 50-124 FGM-A 4-10 4-14 8-24 CK CCK CCICUT SUI FGM-A	.278 .278 ST. .4 WITH THI .353 .464 .403 PCT .400 .286 .333 DU .4 WITH THI PCT	16-69 16-69 JOSEPH' E SIXTH PICH 3FGM-A 1-3 0-1 1-4 3FGM-A 0-0 1-1 1-1 IKE '09 E FIRST PICH 3FGM-A	.232 .232 S '88 C IN THE 2 PCT .333 .000 .250 PCT 1.000 1.000 C (10TH 0' PCT	11-15 11-15 (003 DISPI FTM-A 6-9 3-4 9-13 FTM-A 0-0 0-0 0-0 0-0 CI VERALL) 0 FTM-A	.733 .733 JARD ERSAL DF PCT .667 .750 .692 PCT ENTER F THE 20 PCT	11/47 11/47 AAFT. 0R/ DR 16/35 13/23 29/58 0R/ DR 1/1 2/9 3/10 09 DRAFT. 09 DRAFT.	58 58 HH 51 36 87 TOT 2 11 13 HI TOT	26 26 EIGHT: 46 47 93 AST 2 7 9 EIGHT: AST	17 17 5-3 9 PF 2 12 14 6-5 PF	7 7 BIR 20 19 39 ST 2 4 6 BIR ST	16 16 16 TO 18 15 33 TO 0 6 6 6 7 CO 8 7 CO 8 7 7 7 7 7 7 7 7 7 7 7 7 7 7 7 7 7 7	1 1 TE: 7// BLK 0 2 BLK 0 0 0 0 0 TE: 11	97/4.0 97/4.0 29/66 55/1.6 55/1.8 110/1.7 PTS/AVG 8/2.0 9/1.1 17/1.4 /12/85
2008 Totals SELECTED E SEASON 2003 2004 Totals PLAYOFFS 2003 2004 Totals SELECTED E SEASON 2009	24 24 3BIE Y THE G 34 31 65 G 4 8 12 Y THE G 33	367 367 BLAC CONNE M 373 347 720 M 29 73 102 EBLA CONNE CONNE M 428	35-126 35-126 CTICUT SUI FGM-A 24-68 26-56 50-124 FGM-A 4-10 4-14 8-24 CK CK CK FGM-A 35-92	.278 .278 ST 	16-69 16-69 JOSEPH' E SIXTH PICH 3FGM-A 1-3 0-1 1-4 3FGM-A 0-0 1-1 1-1 IKE '09 E FIRST PICH 3FGM-A 0-1	.232 .232 S '88 (IN THE 2 PCT .333 .000 .250 PCT 1.000 1.000	11-15 11-15 2003 DISPF FTM-A 6-9 3-4 9-13 FTM-A 0-0 0-0 0-0 0-0 0-0 CC VERALL) 0 FTM-A 27-43	.733 .733 JARD ERSAL DF PCT .667 .750 .692 PCT ENTER F THE 20 PCT .628	11/47 11/47 AAFT. OR/ DR 16/35 13/23 29/58 OR/ DR 1/1 2/9 3/10 09 DRAFT. OR/DR 41/66	58 58 HH 51 36 87 TOT 2 11 13 HH HH	26 26 EIGHT: 46 47 93 AST 2 7 9 9 EIGHT: 6	17 17 5-3 ⁹ ⁹ ⁹ ⁹ ⁹ ⁹ ¹² 12 14 6-5	7 7 8IR 20 19 39 5T 2 4 6 8IR 8IR 813	16 16 16 TO 18 15 33 TO 0 6 6 6 8 RTHDA	1 1 TE: 7// BLK 2 0 2 BLK 0 0 0 0 0 TE: 11	97/4.0 97/4.0 29/66 55/1.6 55/1.8 110/1.7 PTS/AVG 8/2.0 9/1.1 17/1.4 /12/85 PTS/AVG 97/2.9
2008 Totals SELECTED E SEASON 2003 2004 Totals PLAYOFFS 2003 2004 Totals SELECTED E SEASON 2009	24 24 3BIE Y THE G 34 31 65 G 4 8 12 Y THE G	367 367 BLAC CONNE M 373 347 720 M 29 73 102 EBLA CONNE M	35-126 35-126 CTICUT SUI FGM-A 24-68 26-56 50-124 FGM-A 4-10 4-14 8-24 CK CCK CCICUT SUI FGM-A	.278 .278 ST. .4 WITH THI .353 .464 .403 PCT .400 .286 .333 DU .4 WITH THI PCT	16-69 16-69 JOSEPH' E SIXTH PICH 3FGM-A 1-3 0-1 1-4 3FGM-A 0-0 1-1 1-1 IKE '09 E FIRST PICH 3FGM-A	.232 .232 S '88 C IN THE 2 PCT .333 .000 .250 PCT 1.000 1.000 C (10TH 0' PCT	11-15 11-15 (003 DISPI FTM-A 6-9 3-4 9-13 FTM-A 0-0 0-0 0-0 0-0 CI VERALL) 0 FTM-A	.733 .733 JARD ERSAL DF PCT .667 .750 .692 PCT ENTER F THE 20 PCT	11/47 11/47 AAFT. 0R/ DR 16/35 13/23 29/58 0R/ DR 1/1 2/9 3/10 09 DRAFT. 09 DRAFT.	58 58 HH 51 36 87 TOT 2 11 13 HI TOT	26 26 EIGHT: 46 47 93 AST 2 7 9 EIGHT: AST	17 17 5-3 9 PF 2 12 14 6-5 PF	7 7 BIR 20 19 39 ST 2 4 6 BIR ST	16 16 16 TO 18 15 33 TO 0 6 6 6 7 CO 8 7 CO 8 7 7 7 7 7 7 7 7 7 7 7 7 7 7 7 7 7 7	1 1 TE: 7// BLK 0 2 BLK 0 0 0 0 0 TE: 11	97/4.0 97/4.0 29/66 55/1.6 55/1.8 110/1.7 PTS/AVG 8/2.0 9/1.1 17/1.4 /12/85
2008 Totals SELECTED E SEASON 2003 2004 Totals PLAYOFFS 2003 2004 Totals 2004 SCHICH SELECTED E	24 24 3BIE 34 31 65 6 4 8 12 Y THE 6 33 33 33	367 367 BLAC CONNE M 373 347 720 M M 29 73 102 EBLA CONNE EBLA CONNE M 428 428	35-126 35-126 CTICUT SUI FGM-A 24-68 26-56 50-124 FGM-A 4-10 4-14 8-24 CTICUT SUI FGM-A 35-92 35-92	.278 .278 ST .353 .464 .403 PCT .400 .286 .333 DU .400 .286 .333 DU .400 .286 .333 DU .400 .286 .333 DU .400 .286 .333	16-69 16-69 JOSEPH' E SIXTH PICH 3FGM-A 1-3 0-1 1-4 3FGM-A 0-0 1-1 1-1 IKE '09 E FIRST PICH 3FGM-A 0-1	.232 .232 5 '88 K IN THE 2 PCT .333 .000 .250 PCT 1.000 1.000 C (10TH 0' C (10TH 0'	11-15 11-15 2003 DISPE FTM-A 6-9 3-4 9-13 FTM-A 0-0 0-0 0-0 0-0 0-0 0-0 0-0 0-0 0-0 0	.733 .733 JARD ERSAL DF PCT .667 .750 .692 PCT ENTER F THE 20 PCT .628	11/47 11/47 AAFT. OR/ DR 16/35 13/23 29/58 OR/ DR 1/1 2/9 3/10 09 DRAFT. OR/DR 41/66	58 58 TOT 51 36 87 TOT 2 11 13 HI 107 107	26 26 EIGHT: 46 47 93 AST 2 7 9 9 EIGHT: 6	17 17 5-3 7 5-3 7 5-3 7 7 7 7 7 7 7 7 7 7 7 7 7 7 7 7 7 7 7	7 7 7 8 19 39 5 7 2 4 6 8 19 39 5 7 2 4 6 8 13 13	16 16 TO 18 15 33 TO 0 6 6 6 CTHDA	1 1 TE: 7// BLK 2 0 2 BLK 0 0 0 0 0 TE: 11	97/4.0 97/4.0 29/66 55/1.6 55/1.8 110/1.7 PTS/AVE 8/2.0 9/1.1 17/1.4 /12/85 PTS/AVE 97/2.9 97/2.9
2008 Totals SELECTED E SEASON 2003 2004 Totals 2004 Totals 2004 Totals 2004 Totals 2004 Totals 2004 Totals 2009 Totals 2009 Totals 2009 Totals 2009	24 24 BBIE 34 31 65 6 4 8 12 Y THE 6 33 33 33 HAA E	367 367 BLAC CONNE M 373 347 720 M 29 73 102 102 CONNE E BLA CONNE M 428 428 8ROW	35-126 35-126 CTICUT SUI FGM-A 24-68 26-56 50-124 FGM-A 4-10 4-14 8-24 CK CCK CCICUT SUI FGM-A 35-92 35-92 N	.278 .278 ST .353 .464 .403 PCT .400 .286 .333 DU .286 .333 DU .286 .333 DU .286 .333 DU .286 .333 C .286 .333 DU .286 .333 C .286 .333 C .286 .333 C .286 .278 C .286 C .338 C .280 C .380 C .380 C .380 C .380 C .380 C .380 C .286 C .380 C C .380 C .380 C C .380 C C .380 C C .380 C C .380 C C .380 C C .380 C C .380 C C .380 C C .380 C C .380 C C C .380 C C C C C C C C C C C C C C C C C C C	16-69 16-69 JOSEPH ¹ E SIXTH PICH 3FGM-A 0-0 1-1 1-1 IKE '09 E FIRST PICH 3FGM-A 0-1 0-1	.232 232 5 '88 (IN THE 2 PCT .333 .000 .250 PCT 1.000 1.000 (10TH 0' (10TH 0' .000 .000	11-15 11-15 2003 DISPE FTM-A 6-9 3-4 9-13 FTM-A 0-0 0-0 0-0 0-0 0-0 0-0 0-0 0-0 0-0 0	.733 .733 .733 RSAL DF PCT .667 .750 .692 PCT F THE 20 PCT .628 .628	11/47 11/47 AAFT. OR/ DR 16/35 13/23 29/58 OR/ DR 1/1 2/9 3/10 09 DRAFT. OR/DR 41/66	58 58 TOT 51 36 87 TOT 2 11 13 HI 107 107	26 26 EIGHT: 46 47 93 AST 2 7 9 EIGHT: 6 6 6	17 17 5-3 7 5-3 7 5-3 7 7 7 7 7 7 7 7 7 7 7 7 7 7 7 7 7 7 7	7 7 7 8 19 39 5 7 2 4 6 8 19 39 5 7 2 4 6 8 13 13	16 16 TO 18 15 33 TO 0 6 6 6 CTHDA	1 1 TE: 7// BLK 2 0 0 2 BLK 27 27 27	97/4.0 97/4.0 29/66 55/1.6 55/1.8 110/1.7 PTS/AVG 8/2.0 9/1.1 17/1.4 /12/85 PTS/AVG 97/2.9 97/2.9
2008 Totals SELECTED E SEASON 2003 2004 Totals 2004 Totals 2004 Totals 2004 Totals 2004 Totals 2004 Totals 2009 Totals 2009 Totals 2009 Totals 2009 Totals 2009 Totals 2009 Totals 2009 Totals	24 24 BBIE 34 31 65 6 4 8 12 Y THE 6 33 33 33 HAA E	367 367 BLAC CONNE M 373 347 720 M 29 73 102 29 73 102 CONNE E BLA CONNE E BLA CONNE SROW /ERS FF M	35-126 35-126 CTICUT SUI FGM-A 24-68 26-56 50-124 FGM-A 4-10 4-14 8-24 CK CCK CCICUT SUI FGM-A 35-92 35-92 N	.278 .278 ST .353 .464 .403 PCT .400 .286 .333 DU .286 .333 DU .286 .333 DU .286 .333 DU .286 .333 DU .286 .333 DU .286 .333 DU .286 .333 DU .286 .333 DU .286 .333 DU .286 .333 .400 .286 .333 DU .286 .333 .400 .286 .333 .400 .286 .333 .400 .286 .333 .400 .286 .333 .400 .286 .333 .400 .286 .333 .400 .286 .333 .400 .286 .333 .400 .286 .333 .400 .286 .333 .400 .286 .333 .400 .286 .333 .400 .286 .333 .400 .286 .333 .400 .286 .338 .400 .286 .338 .400 .286 .338 .400 .286 .338 .400 .286 .338 .400 .286 .338 .400 .286 .380 .380 .380 .380 .380 .380 .380 .380	16-69 16-69 10SEPH': E SIXTH PICH 3FGM-A 1-3 0-1 1-4 3FGM-A 0-0 1-1 1-1 IKE '09 E FIRST PICH 3FGM-A 0-1 0-1 CRGIA '01 CORGIA '01	.232 232 5 '88 (IN THE 2 PCT .333 .000 .250 PCT 1.000 1.000 (10TH 0' (10TH 0' .000 .000 .000	11-15 11-15 2003 DISPE FTM-A 6-9 3-4 9-13 FTM-A 0-0 0-0 0-0 0-0 0-0 0-0 0-0 0-0 0-0 0	.733 .733 .733 RSAL DF PCT .667 .750 .692 PCT F THE 20 PCT .628 .628	11/47 11/47 AAFT. OR/ DR 16/35 13/23 29/58 OR/ DR 1/1 2/9 3/10 09 DRAFT. OR/DR 41/66	58 58 TOT 51 36 87 TOT 2 11 13 HI 107 107	26 26 26 21GHT: 46 47 93 AST 2 7 9 2 2 7 9 2 5 1GHT: 6 6 6 2 8 5 7 9 9 2 7 9 2 8 5 7 9 2 7 9 9 2 8 5 7 8 5 7 8 5 7 8 9 8 8 5 7 8 8 5 7 8 9 8 8 5 8 8 8 8 8 8 8 8 8 8 8 8 8 8 8	17 17 5-3 7 5-3 7 5-3 7 7 7 7 7 7 7 7 7 7 7 7 7 7 7 7 7 7 7	7 7 7 8 19 39 5 7 2 4 6 8 19 39 5 7 2 4 6 8 13 13	16 16 16 16 16 18 15 33 70 0 6 6 6 70 25 25 25 8 7 THDA 70 8 70 70 75 75 75	1 1 1 BLK 2 0 2 BLK 2 0 0 0 0 0 0 TE: 11 TE: 1/ TE: 1/ BLK	97/4.0 97/4.0 29/66 55/1.6 55/1.8 110/1.7 PTS/AVG 8/2.0 9/1.1 17/1.4 /12/85 PTS/AVG 97/2.9 97/2.9 97/2.9
2008 Totals SELECTED E SEASON 2003 2004 Totals PLAYOFFS 2003 2004 Totals #33 CH/ SELECTED E SEASON 2009 Totals #44 KIES CLAIMED OF	24 24 3BIE 6 34 31 65 6 4 8 12 9 Y THE 6 33 33 33 HA E F WAIV	367 367 BLAC CONNE M 373 347 720 M 29 73 102 EBLA CONNE BLA CONNE M 428 428 8 ROW VERS FF	35-126 35-126 CTICUT SUIT FGM-A 24-68 26-56 50-124 FGM-A 4-10 4-14 8-24 CTICUT SUIT FGM-A 35-92 35-92 N N	.278 .278 ST .401 .400 .286 .333 PCT .400 .286 .333 DU .286 .333 DU .286 .333 DU UU .400 .286 .333 C UU .286 .333 C UU .286 .333 C UU .286 .333 C UU .286 .333 C UU .286 .333 C UU .286 .333 C UU .286 .333 C UU .286 .333 C UU .286 .333 .464 .400 .286 .333 C UU .286 .333 .464 .400 .286 .333 .464 .400 .286 .333 .464 .400 .286 .333 .464 .400 .286 .333 .464 .400 .286 .333 .400 .286 .333 .400 .286 .333 .400 .286 .333 .400 .286 .333 .400 .286 .333 .400 .286 .333 .400 .380 .380 .380 .380 .380 .380 .380 .3	16-69 16-69 10SEPH' E SIXTH PICF 3FGM-A 0-0 1-1 1-4 3FGM-A 0-0 1-1 1-1 IKE '09 E FIRST PICF 3FGM-A 0-1 0-1 0-1 CORGIA '00 JUNE 3, 200	.232 232 5 '88 (IN THE 2 PCT .333 .000 .250 PCT 1.000 1.000 (10TH 0' .000 .000	11-15 11-15 2003 DISPE FTM-A 6-9 3-4 9-13 FTM-A 0-0 0-0 0-0 0-0 0-0 CI VERALL) O FTM-A 27-43 27-43 27-43	.733 .733 .733 ERSAL DF PCT .667 .750 .692 PCT FTHE 20 PCT .628 .628 .628	11/47 11/47 AFT. 0R/ DR 16/35 13/23 29/58 0R/ DR 1/1 2/9 3/10 09 DRAFT. 0R/DR 41/66 41/66	58 58 HH 51 36 87 TOT 11 13 HH HH 107 107 HH	26 26 26 37 46 47 93 857 2 7 9 3 5 6 6 6 6 5 5 6 6 5 5 6 6 6 5	17 17 5-3 9 PF 33 35 69 PF 2 12 12 12 14 6-5 PF 5-10	7 7 8 19 39 5 7 2 4 6 8 18 13 13 13 8	16 16 TO 18 15 33 TO 0 6 6 6 8 THDA TO 25 25 25 25	1 1 TE: 7// BLK 0 0 0 0 TE: 11 ELK 27 TE: 1/	97/4.0 97/4.0 29/66 55/1.6 55/1.8 110/1.7 PTS/AVG 8/2.0 9/1.1 17/1.4 /12/85 PTS/AVG 97/2.9 97/2.9

2004 33 314 18-59 305 10-38 263 4-5 800 10/27 37 27 21 4 12 4 50 20 22 2005 12 47 1-9 111 0-0 000 0																	
2005 12 47 1-9 1.11 0-4 0.00 0-0 1/5 6 2 4 0 2 0 2 0 2 0 2 0 2 0 2 0 <th>SEASON</th> <th></th> <th></th> <th></th> <th></th> <th>3FGM-A</th> <th>PCT</th> <th></th> <th>PCT</th> <th>OR/DR</th> <th>TOT</th> <th>AST</th> <th>PF</th> <th>ST</th> <th>TO</th> <th>BLK</th> <th>PTS</th>	SEASON					3FGM-A	PCT		PCT	OR/DR	TOT	AST	PF	ST	TO	BLK	PTS
2006 4 8 0-0 0-0 0.0 0 0 0 1 0 0.0 2006 4 50 90 1.0 279 10-42 238 4.5 800 10.1 3.5 5 1 2 0 8.1 101 3-15 200 2-10 200 0-0 578 13 5 5 1 2 0 8.1 2004 8 101 3-15 200 2-10 200 0-0 578 13 5 5 1 2 0 8.1 2004 8 101 3-15 200 2-10 200 0-0 578 13 5 5 1 2 0 8.1 12.7 ADDE TO THE CONNECTICUT SUM TRAINING CAMP ROSTER ON MAY 9, 2005. SESSON 6 M 640-330 5-5 1000 1/15 16 32 24 7 0 63.2 247 4.51 6-3.657 07.0 1.45 80 24.1																	50/
Totals 49 369 19-68 279 10-42 238 4-5 800 11/12 43 29 25 4 15 6 11 2 0 8/1 1 1 2 0 8/1 1 1 2 0 8/1 1 1 1 1 0 8/1 8/1 1 1 1 2 0 8/1 1																	2/0.
PLAYOFES G M FEM-A PCT FIM-A PCT FIM-A PCT OV/DR TOT AST PF ST TO BLX TO 2004 8 101 3-15 200 2-10 200 0-0 5/8 13 5 5 1 2 0 8/0 Totals 8 101 3-15 200 2-10 200 0-0 5/8 13 5 5 1 2 0 8/0 0 0 0 8/0 0 5/8 13 5 5 10 8/0 0 0 0 0 10 18 0 0 0 0 10 15 86 7-19 368 4-13 308 0-5 1000 1/15 16 32 24 7 0 6.5 1000 1/15 16 32 4 0 0 0 1																	
2004 8 101 3-15 200 2-10 200 0-0																	
Totals 8 101 3-15 200 2-10 200 0-0																	
#10. JAMIE CAREY TEXAS '05 GUARD HEIGHT: 5-6 BIRTHDATE: 3/12// ADDED TO THE CONNECTICUT SUN TRAINING CAMP ROSTER ON MAY 9, 2005. SEASON 6 M FEM-A PCT FTM-A PCT OR/OR TOT AST PF ST TO BLK PT 2005 15 86 7-19 28 3413 308 0-0 OR/OR TOT AST PF ST TO BLK PT 2006 13 419 37-101 366 32-71 451 6-8 7.50 1/29 30 30 41 16 0 11 2008 33 49 47-111 42 84 3410 9-10 900 4/36 40 47 24 8 21 1 33 105 100 33 10 </td <td></td>																	
ADDED TO THE CONNECTICUT SUN TRAINING CAMP ROSTER ON MAY 9, 2005. SEASON 6 M FGM-A PCT SFM-A PCT FIM-A PCT OR/DR TOT AST PF ST TO BLK PT 2005 15 86 7-19 368 4-13 308 0-0 2/4 6 7 9 2 4 0 10 10 000 1/15 16 32 24 7 17 0 63 2006 24 289 22-83 384 84-40 360 5-5 1.00 1/15 16 32 24 7 17 0 63 2008 33 499 47-111 423 34-83 410 9-10 900 4/36 40 47 24 82 1 33 2005 6 71 2-9 222 1-6 167 0-0 0/2 2 7 5 1 0 0 5/2 200 1 1 1 0	Iotais	ŏ	101	3-10	.200	2-10	.200	0-0		3/8	13	5	2	1	Ζ	U	ð/1
SEASON 6 M F6M-A PCT SFM-A PCT FIM-A PCT OR/DR TOT AST PF ST TO BLK PT 2005 15 86 7-19 368 4-13 308 0-0 2/4 6 7 9 2 4 0 16. 2006 24 289 22-58 386 14-40 .350 5-5 1.000 1/15 16 32 24 7 17 0 63. 2007 33 419 37-101 .366 2-71 .451 6-8 .750 1/29 30 30 0 4 16 0 11 248 2.2 1 33 PLAYOFTS 6 M FEM-A PCT FFM-A PCT 0/7 0/8/84 92 16 87 17 0 0.5 1 33 PLAYOFTS 6 M FEM-A PCT FFM									JARD		HI	EIGHT:	5-6	BIR	THDA	TE: 3/	12/8
2005 15 86 7-19 .368 4-13 .308 0-0 2/4 6 7 9 2 4 0 18. 2006 24 289 22-58 .386 14-40 .350 5-5 1.000 1/15 16 7 9 2 4 0 18. 2007 33 419 37-101 .366 32-71 .451 6-8 .750 1/29 30 30 30 4 16 11. 17 0 6. 11. 17 0 6. 11. 17 0 6. 11. 17. 0 6. 7. 14 0 0. 17. 16 87. 21 59 1 33 13. 13. 18. 16 13. 16 17. 0.70 0 0.7 5 1 4 0 </td <td>ADDED TO T</td> <td>'HE CO</td> <td>NNECTIC</td> <td>CUT SUN TR</td> <td>AINING C</td> <td>AMP ROSTEF</td> <td>R ON MAY</td> <td>9, 2005.</td> <td></td> <td></td> <td></td> <td></td> <td></td> <td></td> <td></td> <td></td> <td></td>	ADDED TO T	'HE CO	NNECTIC	CUT SUN TR	AINING C	AMP ROSTEF	R ON MAY	9, 2005.									
2006 24 289 22-58 .386 14-40 .350 5-5 1.000 1/15 16 32 24 7 17 0 63. 2007 33 419 37-101 .366 32-71 .451 6-8 .750 1/29 30 30 40 47 24 8 22 13 Totals 105 1.288 113-289 391 84-207 .406 2-23 870 8/84 92 116 87 21 59 1 33 PLAYDEFS 6 M FGM-A PCT FIM-A PCT MPLA PCT NPLA PCT NPL	SEASON																PTS
2007 33 419 37-101 366 32-71 451 6-8 750 1/29 30 30 40 46 0 11 2008 33 499 47-111 423 34-83 410 9-10 .900 4/36 40 47 24 8 22 1 13 2008 33 499 47-111 .423 34-83 .410 9-10 .900 4/36 40 47 24 8 22 1 1 33 PLVOPFS 6 M FGM-A PCT 3FGM-A PCT FIM-A PCT 0/7 0/2 2 7 5 1 4 0 0 0/5/1 2006 5 2.9 2-6 .333 1-5 .200 0-0 0/0 0/0 <																	
2008 33 499 47-111 423 34-83 410 9-10 .900 4/36 40 47 24 8 22 1 13 Totals 105 1,288 113-289 .391 84-207 .406 20-23 .870 .874 92 116 87 71 5 1 4 0 57 7 5 1 4 0 57 7 5 1 4 0 57 2005 6 71 2-9 .222 1-6 .167 0-0 0/2 2 7 5 1 4 0 57 2006 5 2 2-6 .166 2-3 .667 0/5 5 18 10 2 5 0 18 2008 1 2 0-0 0-0 0/0 0 0 0 0 0 0 0 0 0 0 0 0 0 0 0 0 0 0 0																	
Totals 105 1.288 113-289 .391 84-207 .406 20-23 .870 8/84 92 116 87 21 59 1 33 PLNVPFS 6 M FGM-A PCT STM-A PCT FTM-A PCT OR/DR TOR AST PF ST TO BLK PF 2005 6 71 2-9 .22 1-6 1.617 0-0 0/1 1 2 4 0 0 0 5/7 2006 5 2.9 2.6 .333 1-5 .200 0-0 0/1 1 2 4 0																	
PLAYOFFS 6 M F6M-A PCT 3F6M-A PCT FIM-A PCT 0R/ DR TOT AST PF ST TO BLK PT 2005 6 71 2-9 .222 1-6 .167 0-0 0/2 2 7 5 1 4 0 5// 2005 5 29 2-6 .333 1-5 .200 0-0 0/1 1 2 4 0 0 5// 2008 1 2 0-0 0-0 0/0 0																	
2005 6 71 2-9 .222 1-6 .167 0-0 0/2 2 7 5 1 4 0 5/2/2 2006 5 29 2-6 .333 1-5 .200 0-0 0/1 1 2 4 0 0 0 5/2/2 2007 3 48 2-7 .286 2-65 .166 2-3 .667 0/2 2 9 1 1 0 </td <td></td> <td></td> <td>/</td> <td></td>			/														
2006 5 29 2-6 .333 1-5 .200 0-0 0/1 1 2 4 0 0 0 5/7/2 2007 3 48 2-7 .286 2-6 .166 2-3 .667 0/2 2 9 1 1 1 0 8/7 2008 1 2 0-0 0-0 0/0 0.0 0																	
2007 3 48 2-7 .286 2-6 .166 2-3 .667 0/2 2 9 1 1 1 0 8//2 2008 1 2 0-0 0-0 0/0 0<																	
2008 1 2 0-0 0-0 0/0 0																	
Totals 15 150 6-22 .273 4-17 .235 2-3 .667 0/5 5 18 10 2 5 0 18 #23 CORI CHAMBERS GEORGIA '07 GUARD HEIGHT: 5-9 BIRTHDATE: 7/6/83 SELECTED BY THE CONNECTICUT SUN IN SECOND ROUND (26TH OVERALL) OF THE 2007 DRAFT. SEASON 6 M FGM-A PCT 3FGM-A PCT FTM-A PCT 0/0 0 0 0 2 0 0/0 2007 1 1 0-0 0-0 0/0 0/0 0 0 0 2 0 0/0 2007 1 1 0-0 0-0 0/0 0 0 0 0 2 0 0/0 2007 1 1 0-0 0-0 0/0 0 0 0 2 0 0/0 2003 A 7333																	
#23 CORI CHAMBERS GEORGIA '07 GUARD HEIGHT: 5-9 BIRTHDATE: 7/6/83 SELECTED BY THE CONNECTICUT SUN IN SECOND ROUND (26TH OVERALL) OF THE 2007 DRAFT. SEASON 6 M FGM-A PCT 3FGM-A PCT FTM-A PCT OR/OR TOT AST PF ST TO BLK PT: 2007 1 0-0 0-0 0/0 0 0 0 0 2 0 0/0 2007 1 0-0 0-0 0/0 0 0 0 2 0 0/0 4207 1 0-0 0-0 0/0 0 0 0 2 0 0/0 4207 1 0-0 0-0 0/0 0 0 0 2 0 0/0 #25 KRISTI CIRONE ILLINOIS STATE '09 GUARD HEIGHT: 5-8 BIRTHDATE: 5/19/0 Signed A TRAINING CAMP CONTRACT WITH THE SUN ON APRIL 13, 2009. S S 4 23 2-5 400 1-3 .3																	-
2007 1 1 0-0 0-0 0/0 0 0 0 0 2 0 0/0 Totals 1 1 0-0 0-0 0/0 0 0 0 0 2 0 0/0 #25 KRISTI CIRONE ILLINOIS STATE '09 GUARD HEIGHT: 5-8 BIRTHDATE: 5/19/0 SIGNED A TRAINING CAMP CONTRACT WITH THE SUN ON APRIL 13, 2009. SEASON 6 M FGM-A PCT FTM-A PCT 0/0 0/5 5 4 3 2 0 0 7/1 2009 4 23 2-5 .400 1-3 .333 2-3 .667 0/5 5 4 3 2 0 0 7/1 Totals 4 23 2-5 .400 1-3 .333 2-3 .667 0/5 5 4 3 2 0 0 7/1 #15 COURTNEY COLEMAN OHIO STATE '03 CENTER HEIGHT: 6-0 BIRTHDATE: 4/13/0													J-3	DIN	TIDA	IL: //	0/0.
Totals 1 1 0-0 0-0 0/0 0 0 0 2 0 0/0 #25 <kristi cirone<="" th=""> ILLINOIS STATE '09 GUARD HEIGHT: 5-8 BIRTHDATE: 5/19/4 SIGNED A TRAINING CAMP CONTRACT WITH THE SUN ON APRIL 13, 2009. SEASON 6 M FGM-A PCT SFM-A PCT FTM-A PCT O/0 5 4 3 2 0 0 7/1 SEASON 6 M FGM-A PCT SFM-A PCT FTM-A PCT OR/OR TOT AST PF ST TO BLK PT SEASON 6 M FGM-A PCT SFM-A PCT FTM-A PCT OR/OR TOT AST PF ST TO BLK PT 2009 4 23 2-5 .400 1-3 .333 2-3 .667 0/5 5 4 3 2 0 7/1</kristi>	SEASON																PT
#25 KRISTI CIRONE ILLINOIS STATE '09 GUARD HEIGHT: 5-8 BIRTHDATE: 5/19/4 SIGNED A TRAINING CAMP CONTRACT WITH THE SUN ON APRIL 13, 2009. SEASON 6 M FGM-A PCT 3FGM-A PCT FTM-A PCT 00/0R TOT AST PF ST TO BLK PT 2009 4 23 2-5 .400 1-3 .333 2-3 .667 0/5 5 4 3 2 0 0 7/1 Totals 4 23 2-5 .400 1-3 .333 2-3 .667 0/5 5 4 3 2 0 0 7/1 Totals 4 23 2-5 .400 1-3 .333 2-3 .667 0/5 5 4 3 2 0 0 7/1 #15 COURTNEY COLEMAN OHIO STATE '03 CENTER HEIGHT: 6-0 BIRTHDATE: 4/13/4 SELECTED BY THE CONNECTICUT SUN IN SECOND ROUND (13TH OVERALL) OF THE 2003 DRAFT. SEASON 6 M FGM-A PCT 3FGM-A PCT FTM-A																-	
SIGNED A TRAINING CAMP CONTRACT WITH THE SUN ON APRIL 13, 2009. SEASON 6 M FGM-A PCT SFGM-A PCT FTM-A PCT OR/DR TOT AST PF ST TO BLK PT 2009 4 23 2-5 .400 1-3 .333 2-3 .667 0/5 5 4 3 2 0 0 7/1 Totals 4 23 2-5 .400 1-3 .333 2-3 .667 0/5 5 4 3 2 0 0 7/1 #15 COURTNEY COLEMAN OHIO STATE '03 CENTER HEIGHT: 6-0 BIRTHDATE: 4/13/4 SELECTED BY THE CONNECTICUT SUN IN SECOND ROUND (13TH OVERALL) OF THE 2003 DRAFT. SEASON 6 M FGM-A PCT SFGM-A PCT FTM-A PCT 0R/DR TOT AST PF ST TO BLK PT: 2003 20 141 11-20 .550 0-0 14-30 .467 8/14 22 1 18 8 13	lotals	1	I	0-0		0-0		0-0		0/0	0	0	0	0	2	0	0/0
SIGNED A TRAINING CAMP CONTRACT WITH THE SUN ON APRIL 13, 2009. SEASON 6 M FGM-A PCT SFGM-A PCT FTM-A PCT OR/DR TOT AST PF ST TO BLK PT 2009 4 23 2-5 .400 1-3 .333 2-3 .667 0/5 5 4 3 2 0 0 7/1 Totals 4 23 2-5 .400 1-3 .333 2-3 .667 0/5 5 4 3 2 0 0 7/1 #15 COURTNEY COLEMAN OHIO STATE '03 CENTER HEIGHT: 6-0 BIRTHDATE: 4/13/4 SELECTED BY THE CONNECTICUT SUN IN SECOND ROUND (13TH OVERALL) OF THE 2003 DRAFT. SEASON 6 M FGM-A PCT SFGM-A PCT FTM-A PCT 0R/DR TOT AST PF ST TO BLK PT: 2003 20 141 11-20 .550 0-0 14-30 .467 8/14 22 1 18 8 13	#25 KRI	ISTI (CIRON	E	Ш	LINOIS ST	ATE '09	GI	JARD		н	EIGHT	5-8	BIR	THDA	TE: 5/	19/8
2009 4 23 2-5 .400 1-3 .333 2-3 .667 0/5 5 4 3 2 0 0 7/1 Totals 4 23 2-5 .400 1-3 .333 2-3 .667 0/5 5 4 3 2 0 0 7/1 #15 COURTNEY COLEMAN OHIO STATE '03 CENTER HEIGHT: 6-0 BIRTHDATE: 4/13/4 SELECTED BY THE CONNECTICUT SUN IN SECOND ROUND (13TH OVERALL) OF THE 2003 DRAFT. SEASON 6 M FGM-A PCT FTM-A PCT 0R/0R TOT AST PF ST TO BLK PT 2003 20 141 11-20 .550 0-0 14-30 .467 8/14 22 1 18 8 13 2 36. Totals 20 141 11-20 .550 0-0 14-30 .467 8/14 22 1 18 8 13 2 36.																	
Totals 4 23 2-5 .400 1-3 .333 2-3 .667 0/5 5 4 3 2 0 0 7/1 #15 COURTNEY COLEMAN OHIO STATE '03 CENTER HEIGHT: 6-0 BIRTHDATE: 4/13/4 SELECTED BY THE CONNECTICUT SUN IN SECOND ROUND (13TH OVERALL) OF THE 2003 DRAFT. SEASON 6 M FGM-A PCT SFGM-A PCT FTM-A PCT OR/DR TOT AST PF ST TO BLK PT 2003 20 141 11-20 .550 0-0 14-30 .467 8/14 22 1 18 8 13 2 36 Totals 20 141 11-20 .550 0-0 14-30 .467 8/14 22 1 18 8 13 2 36 #3 ANDREA CONGREAVES MERCER '93 FORWARD HEIGHT: 6-2 BIRTHDATE: 6/3/10 SELECTED BY THE ORLANDO MIRACLE WITH THE SEC	SEASON	G	М	FGM-A	PCT	3FGM-A	PCT	FTM-A	PCT	OR/DR	TOT	AST	PF	ST	TO	BLK	PT
#15 COURTNEY COLEMAN OHIO STATE '03 CENTER HEIGHT: 6-0 BIRTHDATE: 4/13/4 SELECTED BY THE CONNECTICUT SUN IN SECOND ROUND (13TH OVERALL) OF THE 2003 DRAFT. SEASON 6 M FGM-A PCT 3FGM-A PCT OPTO OPTO OPTO ACT NURDR TOT AST PF ST TO BLK PT OPTO OPTO OPTO OPTO ACT 8/14 22 1 18 8 13 2 36 Totals 20 141 11-20 .550 0-0 14-30 .467 8/14 22 1 18 8 13 2 36 #3 ANDREA CONGREAVES MERCER '93 FORWARD HEIGHT: 6-2 BIRTHDATE: 6/3/70 SELECTED BY THE ORLANDO MIRACLE WITH THE SECOND PICK OF THE 1999 EXPANSION DRAFT FROM THE CHARLOTTE STING. SEASON 6 M FGM-A PCT SFGM-A PCT FTM-A PCT OR/OR TOT AST PF ST TO BLK PT	2009																7/1
SELECTED BY THE CONNECTICUT SUN IN SECOND ROUND (13TH OVERALL) OF THE 2003 DRAFT. SEASON 6 M FGM-A PCT 3FGM-A PCT FTM-A PCT 0R/DR TOT AST PF ST TO BLK PT: SEASON 6 M FGM-A PCT 3FGM-A PCT FTM-A PCT 0R/DR TOT AST PF ST TO BLK PT: 2003 20 141 11-20 .550 0-0 14-30 .467 8/14 22 1 18 8 13 2 36. Totals 20 141 11-20 .550 0-0 14-30 .467 8/14 22 1 18 8 13 2 36. ##3 ANDREA CONGREAVES MERCER '93 FORWARD HEIGHT: 6-2 BIRTHDATE: 6/3/70 SELECTED BY THE ORLANDO MIRACLE WITH THE SECOND PICK OF THE 1999 EXPANSION DRAFT FROM THE CHARLOTTE STING. SEASON 6 M FGM-A PCT 3FGM-A PCT FTM-A PCT 0R/OR TOT AST PF ST TO BLK PT: 1999 32 812 75-150 .500 15-41 .366 44-53 .830 40/61 101 34 84 24 49 7 20'	Totals	4	23	2-5	.400	1-3	.333	2-3	.667	0/5	5	4	3	2	0	0	7/1
SELECTED BY THE CONNECTICUT SUN IN SECOND ROUND (13TH OVERALL) OF THE 2003 DRAFT. SEASON 6 M FGM-A PCT 3FGM-A PCT FTM-A PCT 0R/DR TOT AST PF ST TO BLK PT: SEASON 6 M FGM-A PCT 3FGM-A PCT FTM-A PCT 0R/DR TOT AST PF ST TO BLK PT: 2003 20 141 11-20 .550 0-0 14-30 .467 8/14 22 1 18 8 13 2 36. Totals 20 141 11-20 .550 0-0 14-30 .467 8/14 22 1 18 8 13 2 36. ##3 ANDREA CONGREAVES MERCER '93 FORWARD HEIGHT: 6-2 BIRTHDATE: 6/3/70 SELECTED BY THE ORLANDO MIRACLE WITH THE SECOND PICK OF THE 1999 EXPANSION DRAFT FROM THE CHARLOTTE STING. SEASON 6 M FGM-A PCT 3FGM-A PCT FTM-A PCT 0R/OR TOT AST PF ST TO BLK PT: 1999 32 812 75-150 .500 15-41 .366 44-53 .830 40/61 101 34 84 24 49 7 20'	#15 COI	IRTN	FY ርሀ	ΙΕΜΔΝ	01	ιιο στατε	'N2	CI	INTED		н		6_0	RIR	липл	TE. //	12/9
SEASON G M FGM-A PCT 3FGM-A PCT FTM-A PCT 0R/DR TOT AST PF ST TO BLK PT 2003 20 141 11-20 .550 0-0 14-30 .467 8/14 22 1 18 8 13 2 36 Totals 20 141 11-20 .550 0-0 14-30 .467 8/14 22 1 18 8 13 2 36 #3 ANDREA CONGREAVES MERCER '93 FORWARD HEIGHT: 6-2 BIRTHDATE: 6/3710 SELECTED BY THE ORLANDO MIRACLE WITH THE SECOND PICK OF THE 1999 EXPANSION DRAFT FROM THE CHARLOTTE STING. SEASON 6 M FGM-A PCT 3FGM-A PCT FTM-A PCT OR/OR TOT AST PF ST TO BLK PT 32 812 75-150 .500 15-41 .366 44-53 .830										DRAFT.				DI		16. 1/	10/0
2003 20 141 11-20 .550 0-0 14-30 .467 8/14 22 1 18 8 13 2 36. Totals 20 141 11-20 .550 0-0 14-30 .467 8/14 22 1 18 8 13 2 36. #3 ANDREA CONGREAVES MERCER '93 FORWARD HEIGHT: 6-2 BIRTHDATE: 6/3/70 SELECTED BY THE ORLANDO MIRACLE WITH THE SECOND PICK OF THE 1999 EXPANSION DRAFT FROM THE CHARLOTTE STING. SEASON 6 M FGM-A PCT 3FGM-A PCT FTM-A PCT 0R/0R TOT AST PF ST TO BLK PT 1999 32 812 75-150 .500 15-41 .366 44-53 .830 40/61 101 34 84 24 49 7 20'											TOT	AST	PF	ST	TO	BLK	PT
Totals 20 141 11-20 .550 0-0 14-30 .467 8/14 22 1 18 8 13 2 36 #3 ANDREA CONGREAVES MERCER '93 FORWARD HEIGHT: 6-2 BIRTHDATE: 6/3/70 SELECTED BY THE ORLANDO MIRACLE WITH THE SECOND PICK OF THE 1999 EXPANSION DRAFT FROM THE CHARLOTTE STING. SEASON 6 M FGM-A PCT 3FGM-A PCT FTM-A PCT 0R/0R TOT AST PF ST TO BLK PT 1999 32 812 75-150 .500 15-41 .366 44-53 .830 40/61 101 34 84 24 49 7 20'																	36/
#3 ANDREA CONGREAVES MERCER '93 FORWARD Height: 6-2 Birthdate: 6/3/70 Selected by the orlando miracle with the second pick of the 1999 expansion draft from the charlotte sting. Season 6 M FGM-A PCT 3FGM-A PCT FTM-A PCT OR/DR TO BLK PT 1999 32 812 75-150 .500 15-41 .366 44-53 .830 40/61 101 34 84 24 49 7 20'	Totals																36/
SELECTED BY THE ORLANDO MIRACLE WITH THE SECOND PICK OF THE 1999 EXPANSION DRAFT FROM THE CHARLOTTE STING. SEASON 6 M FGM-A PCT 3FGM-A PCT FTM-A PCT 0R/0R TOT AST PF ST TO BLK PT 1999 32 812 75-150 .500 15-41 .366 44-53 .830 40/61 101 34 84 24 49 7 20'												-		-		-	2.57
SELECTED BY THE ORLANDO MIRACLE WITH THE SECOND PICK OF THE 1999 EXPANSION DRAFT FROM THE CHARLOTTE STING. SEASON 6 M FGM-A PCT 3FGM-A PCT FTM-A PCT 0R/0R TOT AST PF ST TO BLK PT 1999 32 812 75-150 .500 15-41 .366 44-53 .830 40/61 101 34 84 24 49 7 20'	#3 AND	REA	CONG	REAVES	MI	ERCER '93	}	F	ORWARD)	HI	EIGHT:	6-2	BIR	THDA	TE: 6/	3/70
1999 32 812 75-150 .500 15-41 .366 44-53 .830 40/61 101 34 84 24 49 7 20								HE 1999 E)	(PANSION	DRAFT FRO	OM THE	CHARLC	OTTE ST	ING.			
	SEASON	-															PTS
Totals 32 812 75-150 .500 15-41 .366 44-53 .830 40/61 101 34 84 24 49 7 20	1999																209
	Totals	32	812	75-150	.500	15-41	.366	44-53	.830	40/61	101	34	84	24	49	7	209
																	\leq

#22 JESSICA BRUNGO

PENN STATE '04

SELECTED BY THE CONNECTICUT SUN IN THE SECOND ROUND (16TH OVERALL) OF THE 2004 DRAFT.

FORWARD

N HISTOR

HEIGHT: 6-1 BIRTHDATE: 4/16/82

2

					UTGERS 'O) OF THE			EIGHT:	6-0	BIR	THDAT	[E: 1/2	27/80	#12 MA)LAND ANTONIO SIL	Ver stai		ENTER IANGE FO	R KATIE FEI		EIGHT: 7 AND THE				4/28/74
SEASON 2002 Totals		M 21 21	FGM-A 0-5 0-5	PCT .000 .000	3FGM-A 0-0 0-0	PCT 	FTM-A 0-0 0-0	PCT 	OR/DR 1/1 1/1	TOT 2 2	AST 0 0	5	ST 2 2	TO 1 1	BLK 0 0	PTS/AVG 0/0.0 0/0.0	DRAFT PICK SEASON 2005	G 31	M 671	FGM-A 87-162	PCT .537	3FGM-A 1-2	PCT .500	FTM-A 50-65	PCT .769	OR/DR 27/168	TOT 195	AST 38	PF 62	8 4	47 71	
#34 JEN Added to t					E orge Ma N April 2004		GL	JARD		HI	EIGHT:	5-10	BIR	THDAT	TE: 3/2	29/82	2006 2007 Totals PLAYOFFS 2005	32 97 G	747 643 2,061 M 146	125-253 91-187 303-602 FGM-A 14-38	.494 .487 .503 PCT .368	1-4 2-5 4-11 3FGM-A 1-1	.250 .400 .363 PCT 1.000	69-84 30-38 149-183 FTM-A 7-11		35/171 37/172 99/511 OR/ DR 8/34	206 209 610 TOT 42	40 31 109 AST 4	73 75 210 PF 19	14 43 5 ST 1	50 85 56 63 153 21 10 BI 16 13	3 214/ 19 759/ LK PTS/
SEASON 2004 2005 Totals	G 23 34 57		FGM-A 7-26 8-22 15-48	PCT .269 .364 .313	3FGM-A 3-12 1-7 4-19	PCT .250 .143 .211	FTM-A 2-2 7-16 9-18	PCT 1.000 .438 .500	OR/DR 1/8 10/20 11/28	TOT 9 30 39	AST 14 40 54	PF 20 47 67	ST 8 11 19	TO 10 26 36	BLK 0 2 2	PTS/AVG 19/0.8 24/0.7 43/0.8	2003 2006 2007 Totals	5	133 80	22-48 10-25 46-111	.308 .458 .400 .414	0-1 1-2 2-4	.000 .500 .500	7-11 11-13 0-2 18-26	.846 .692	8/34 12/24 3/16 23/74	42 36 19 97	4 4 2 10		4 8	3 14	4 55/1 21/7
PLAYOFFS 2004 2005	G 1 8	M 1 82	FGM-A 0-0 2-5	PCT 	3FGM-A 0-0 0-1	PCT 	FTM-A 0-0 2-4	PCT 	OR/ DR 0/0 1/3	TOT 0 4	AST 0 14	PF 0 4	ST 0 5	TO 0 6			#44 LA					KANSAS 'I			ORWARI			EIGHT: E	6-4	BIRTH	IDATE:	3/24/8
Totals	9	83	2-5	.400	0-1	.000	2-4	.500	1/3	4	14	4	5	6	0	6/0.7						HIRD ROUND						ACT	DE	CT 1	0 DI	LK PTS
#41 ERI	KA D	E SO	JZA	В	RAZIL		CE	ENTER		HI	EIGHT:	6-5	BIR	THDAT	(E: 7/	6/85	SEASON 2009 Totals	8	M 56 56	FGM-A 8-17 8-17	PCT .471 .471	3FGM-A 0-0 0-0	PCT .000 .000	FTM-A 0-2 0-2	PCT .000 .000	OR/DR 4/9 4/9	TOT 13 13	AST 0 0	5	SI 1 2 1 2	2 0	16/2
					EXCHANGE																											
SEASON 2007	G 32	M 391	FGM-A 63-118	PCT .534	3FGM-A 0-0	PCT	FTM-A 10-21	PCT .476	OR/DR 37/60	TOT 97	AST 14	PF 55	ST 7	TO 35	BLK 29	PTS/AVG 136/4.3	#5 KISH					EORGIA TE E FOURTH PI						EIGHT: 5			IDATE:	4/4/75
Totals PLAYOFFS	32 G	391 M	63-118 FGM-A	.534 PCT	0-0 3FGM-A	PCT	10-21 FTM-A	.476 PCT	37/60 OR/ DR	97 TOT	14 AST	55 PF	7 ST	35 TO	29 BLK	136/4.3 PTS/AVG	SELECTED		M	FGM-A	PCT	3FGM-A	PCT	FTM-A	PANSION	OR/DR				ST 1	TO BI	LK PT
2007		7	0-1	.000	0-0		0-0		0/0	0	1	0	0		0	0/0	1999 Totals	8	45	1-5 1-5	.200	0-1 0-1	.000	2-2 2-2	1.000	4/2	6 6	0	10		1 2	4/
#28 CIN	ΤΙΔ	nns s	ANTOS	RI	RAZIL		FC	IRWARI	D/CENTER	н	EIGHT:	6-4	RIR	тнпΔ1	(F· 1/)	31/75	10(815	0	40	1-5	.200	0-1	.000	2-2	1.000	4/2	U	0	10	2	1 2	4/
					FIRST ROUND	(4TH OVE						• •	DIK			01/70	#12 CAN					JQUESNE '			JARD		HE	EIGHT: 5	5-10	BIRTH	IDATE:	7/10/
SEASON	G	M	FGM-A	PCT	3FGM-A	PCT	FTM-A	PCT	OR/DR	TOT	AST	PF		TO		PTS/AVG						HIRD ROUND										
2000 2001		820 65	94-222 7-19	.423 .368	0-1 0-0	.000	40-57 5-6	.702 .833	35/89 1/5	124 6	38 2	112 18	16 3	54 7	63 5	228/7.1 19/1.9	SEASON 2004	-	M 144	FGM-A 11-38	PCT .289	3FGM-A 7-17	PCT .412	FTM-A 13-16	PCT .813	OR/DR 7/12	TOT 19	AST 10	PF 20	ST 1 5 7	TO BI 7 1	LK PT 42
2002 Totals	26 68		26-53 127-294	.491 .432	0-1 0-2	.000. .000	36-46 81-109	.783 .743	15/20 51/114	35 165	10 50	48 178	4	20 81	13 81	88/3.4 335/4.9	Totals PLAYOFFS		144 M	11-38 FGM-A	.289 PCT	7-17 3FGM-A	.412	13-16 FTM-A	.813 PCT	7/12 or/ dr	19 Tot	10 AST	20 PF	5 1 ST 1	7 1 fo bi	
	G	M	127-294 FGM-A	PCT	3FGM-A		FTM-A	PCT	OR/ DR	TOT	AST	PF	ST	01 TO		PTS/AVG	2004	2	3	1-1	1.000	0-0		0-0		0/0	0	0	0	0 (0 0	2/
2000	3	82	8-16	.500	0-0		2-2	1.000	3/5	8	3	9	2	5	7	18/6.0	Totals	2	3	1-1	1.000	0-0		0-0		0/0	0	0	0	0 () ()	2/
#32 KAT					URDUE '01				ORWARD	HI	EIGHT:	6-0	BIR	THDAT	TE: 5/	7/79	#41 KEI					RGINIA TE			ORWARI)	HE	EIGHT: 6	6-1	BIRTH	IDATE:	8/16/
					FIRST ROUND																	ONNECTICUT		,								
SEASON 2001 2002 2003 2004 2005 2006 2007	32 32	1,120 998 1,002	FGM-A 51-141 92-205 120-247 125-321 119-288 179-404 207-484	PCT .362 .449 .438 .389 .413 .443 .443 .428	3FGM-A 18-57 29-79 47-123 53-153 31-110 73-173 68-201	PCT .316 .367 .382 .346 .282 .422 .338	FTM-A 34-47 58-67 49-68 61-77 82-106 94-112 95-122	.839	OR/DR 16/35 41/94 33/73 33/99 45/85 38/83 49/109	TOT 51 135 106 132 130 121 158	AST 39 53 56 90 94 79 125	PF 34 66 38 73 57 48 67	ST 37 49 31 50 48 62 65	T0 44 42 28 52 54 73 95	BLK 7 13 11 13 4 4 4 10	PTS/AVG 154/7.0 271/8.5 336/12.0 364/10.7 351/11.0 525/16.4 577/17.0	SEASON 2008 2009 Totals PLAYOFFS 2008 Totals	34 33 67 G 3	M 540 596 1136 M 58 58 58	FGM-A 47-133 58-159 105-292 FGM-A 4-10 4-10	PCT .353 .365 .340 PCT .400 .400	3FGM-A 21-56 10-39 31-95 3FGM-A 1-3 1-3	PCT .375 .256 .326 PCT .333 .333	FTM-A 22-41 54-89 76-130 FTM-A 2-4 2-4 2-4	PCT .537 .607 .585 PCT .500 .500	OR/DR 38/73 54/89 92/162 OR/ DR 4/3 4/3	TOT 111 143 254 TOT 7 7	AST 41 39 80 AST 3 3		29 25 3 54 8 ST 1	FO BI 45 7 38 24 33 31 FO BI 1 1 1 1	4 18 1 31 LK P1
Totals	214	6,367	893-2,11	7 .422	319-869	.367	473-599	9.790	255/518	833	536	383	342	388	62	2,578/12.0	#24 CO			VDEN	10	11 205								DU		TF 5/
PLAYOFFS 2003	G 4	M 126	FGM-A 10-30	PCT .333	3FGM-A 3-12	PCT .250	FTM-A 6-7	PCT .857	OR/ DR 2/8	TOT 10	AST 12	PF 9	ST 3	TO 1	BLK 1	PTS/AVG 29/7.3						U '95 AMP ROSTER	ON MAY		JARD		HE	EIGHT: 5	J-9	RI	RTHDA	1E: 3/
	8	268 278	23-66 31-67	.348 .463	11-37 15-38	.297 .395	25-27 19-29	.926 .655	9/23 12/25	32 37	22 18	19 17	10 11	16 8	0 1	82/10.3 96/12.0	SEASON 2000	G	М	FGM-A	PCT	3FGM-A	PCT	FTM-A 0-0	PCT	OR/DR 0	TOT 0	AST			TO BI) 0	LK P 2/
2004 2005 2006 2007	8 4 3	124 114	18-45 18-52	.400 .346	8-27 8-28	.296 .286	4-5 8-9	.800 .889	6/9 6/10	15 16	10 10	1 7	4 10	11 15	1 0	48/12.0 52/17.3	Totals	3 3		1-2 1-2	.500 .500	0-0 0-0		0-0		0	0	1 1	0 0) 0	

S N HISTOR

#7 SANI Selected e	Y THE	CONNEG														
SELECTED E	G	M	FGM-A	PCT	3FGM-A	PCT	FTM-A	PCT	OR/DR	TOT	AST	PF	ST	TO	BLK	PTS/AVG
2008	31	476	81-178	.455	51 UM-A		31-57	.544	44/66	110	28	56	19	41	26	193/6.2
2009	26	810	151-323	.467			48-86	.558	66/99	165	35	86	23	68	41	350/13.5
Totals	57	1286	232-501	.463			79-143	.552	110/165	275	63	142	42	109	67	543/9.5
PLAYOFFS	G	M	FGM-A	PCT	3FGM-A	PCT	FTM-A	PCT	OR/ DR	TOT	AST	PF	ST	TO	BLK	
2008	3	27	4-7	.571	0-0		0-0		0/4	4	1	2	1	4	0	8/2.7
Totals	3	27	4-7	.571	0-0		0-0		0/4	4	1	2	1	4	0	8/2.7
#21 KAN	IESH	ΙΔ ΗΔΙ	RSTON	TE	MPLE '07		GII		DRWARD	нг	IGHT.	6-0		RIRTH	DATE.	8/18/85
					IRST ROUND											0/10/00
SEASON	G	М	FGM-A	PCT	3FGM-A	PCT	FTM-A	PCT	OR/DR	TOT	AST	PF	ST	TO	BLK	PTS/AVG
2007	17	146	10-41	.244	3-12	.250	9-12	.750	14/16	30	6	25	7	9	0	32/1.9
Totals	17	146	10-41	.244	3-12	.250	9-12	.750	14/16	30	6	25	7	9	0	32/1.9
#15 RON	<u>1AN</u> A	A HAM	ZOVA	CZ	ECH REPI	JBLIC	GU	ARD		HE	IGHT:	5-9	BIR	THDA	TE: 8/	17/70
SELECTED E	BY THE	ORLAND	00 MIRACLE	IN THE F	OURTH ROUI	ND (52NE	OVERALL)	OF THE :	2000 DRAFT							
SEASON	G	М	FGM-A	PCT	3FGM-A	PCT	FTM-A	PCT	OR/DR	TOT	AST	PF	ST	TO	BLK	PTS/AVG
2000	15	43	2-11	.182	0-3	.000	3-6	.500	1/2	3	5	4	5	4	0	7/0.5
Totals	15	43	2-11	.182	0-3	.000	3-6	.500	1/2	3	5	4	5	4	0	7/0.5
ADDED TO T Season 2000	HE OR G 26	LANDO M M 157	FGM-A 10-23	AINING C. PCT .435	ARYLAND ' Amp Rostef 3Fgm-a 0-0	R ON MAY PCT	2, 2000. FTM-A 18-29	PCT .621	OR/DR 13/13	TOT 26	AST 4	PF 33	ST 2	THDA TO 17 52	BLK 7	PTS/AVG 38/1.5
ADDED TO T SEASON 2000 2001 2002 2003 Totals PLAYOFFS	HE OR 26 32 31 27 116 G	M 157 456 471 253 1,337 M	MRACLE TR. FGM-A 10-23 63-162 73-153 37-80 183-418 FGM-A	AINING C. PCT .435 .389 .477 .463 .437 PCT	AMP ROSTEF 3FGM-A 0-0 0-0 0-0 0-0 0-0 3FGM-A	R ON MAY PCT PCT	2, 2000. FTM-A 18-29 43-66 44-63 24-25 129-183 FTM-A	PCT .621 .652 .698 .960 .705 PCT	OR/DR 13/13 38/54 60/42 23/25 134/134 OR/ DR	TOT 26 92 102 48 268 TOT	AST 4 22 23 6 55 AST	PF 33 85 77 47 242 PF	ST 2 23 19 11 55 ST	T0 17 53 51 26 147 T0	BLK 7 17 25 9 58 BLK	PTS/AVG 38/1.5 169/5.3 190/6.1 98/3.6 495/4.1 PTS/AVG
ADDED TO T SEASON 2000 2001 2002 2003 Totals PLAYOFFS 2003	HE OR 26 32 31 27 116 G 4	LANDO N 157 456 471 253 1,337 M 27	MRACLE TR. FGM-A 10-23 63-162 73-153 37-80 183-418 FGM-A 5-8	AINING C. PCT .435 .389 .477 .463 .437 PCT .625	AMP ROSTER 3FGM-A 0-0 0-0 0-0 0-0 3FGM-A 0-0	R ON MAY PCT 	2, 2000. FTM-A 18-29 43-66 44-63 24-25 129-183 FTM-A 0-0	PCT .621 .652 .698 .960 .705	OR/DR 13/13 38/54 60/42 23/25 134/134 OR/ DR 3/3	TOT 26 92 102 48 268 TOT 6	AST 4 22 23 6 55 AST 1	PF 33 85 77 47 242 PF 5	ST 2 23 19 11 55 ST 0	TO 17 53 51 26 147 TO 2	BLK 7 17 25 9 58 BLK 1	PTS/AVG 38/1.5 169/5.3 190/6.1 98/3.6 495/4.1 PTS/AVG 10/2.5
ADDED TO T SEASON 2000 2001 2002 2003 Totals PLAYOFFS 2003 Totals Totals #1 AMBI	HE OR 26 32 31 27 116 G 4 4 4 ER H	LANDO N 157 456 471 253 1,337 M 27 27 27 OLT	MIRACLE TR. FGM-A 10-23 63-162 73-153 37-80 183-418 FGM-A 5-8 5-8 5-8	AINING C. PCT .435 .389 .477 .463 .437 PCT .625 .625 .625	AMP ROSTEF 3FGM-A 0-0 0-0 0-0 0-0 0-0 3FGM-A	PCT PCT HESSEE	2, 2000. FTM-A 18-29 43-66 44-63 24-25 129-183 FTM-A 0-0 0-0 0-0 0-0 708 F01	PCT .621 .652 .698 .960 .705 PCT RWARI	OR/DR 13/13 38/54 60/42 23/25 134/134 OR/ DR 3/3 3/3	TOT 26 92 102 48 268 TOT 6 6	AST 4 22 23 6 55 AST	PF 33 85 77 47 242 PF 5 5	ST 2 23 19 11 55 ST 0 0	T0 17 53 51 26 147 T0	BLK 7 17 25 9 58 BLK 1 1	PTS/AVG 38/1.5 169/5.3 190/6.1 98/3.6 495/4.1 PTS/AVG 10/2.5 10/2.5
ADDED TO T SEASON 2000 2001 2002 2003 Totals PLAYOFFS 2003 Totals SELECTED E	HE OR 26 32 31 27 116 G 4 4 4 ER H	LANDO N 157 456 471 253 1,337 M 27 27 27 OLT	MIRACLE TR. FGM-A 10-23 63-162 73-153 37-80 183-418 FGM-A 5-8 5-8 5-8	AINING C. PCT .435 .389 .477 .463 .437 PCT .625 .625 .625	AMP ROSTEF 3FGM-A 0-0 0-0 0-0 0-0 0-0 3FGM-A 0-0 0-0 DDLE TENN	PCT PCT HESSEE	2, 2000. FTM-A 18-29 43-66 44-63 24-25 129-183 FTM-A 0-0 0-0 0-0 0-0 708 F01	PCT .621 .652 .698 .960 .705 PCT RWARI	OR/DR 13/13 38/54 60/42 23/25 134/134 OR/ DR 3/3 3/3	TOT 26 92 102 48 268 TOT 6 6	AST 4 22 23 6 55 AST 1 1	PF 33 85 77 47 242 PF 5 5	ST 2 23 19 11 55 ST 0 0	T0 17 53 51 26 147 T0 2 2 2	BLK 7 17 25 9 58 BLK 1 1	PTS/AVG 38/1.5 169/5.3 190/6.1 98/3.6 495/4.1 PTS/AVG 10/2.5 10/2.5
ADDED TO T SEASON 2000 2001 2002 2003 Totals PLAYOFFS 2003 Totals #1 AMBI SELECTED E SEASON	HE ORI 26 32 31 27 116 G 4 4 4 ER H BY THE	LANDO M 157 456 471 253 1,337 M 27 27 OLT CONNEC	FGM-A 10-23 63-162 73-153 37-80 183-418 FGM-A 5-8	AINING C. PCT .435 .389 .477 .463 .437 PCT .625 .625 .625 .MI IN THE F	AMP ROSTER 3FGM-A 0-0 0-0 0-0 0-0 0-0 0-0 3FGM-A 0-0 0-0 0-0 0-0 0-0 0-0 0-0 0-0 0-0 0-0 0-0 0-0 0-0 0-0 0-0 0-0 0-0	R ON MAY PCT PCT PCT (9TH OV	2, 2000. FTM-A 18-29 43-66 44-63 24-25 129-183 FTM-A 0-0 0-0 0-0 COB FOI ERALLI) OF T	PCT .621 .652 .698 .960 .705 PCT RWARI HE 2008	OR/DR 13/13 38/54 60/42 23/25 134/134 OR/ DR 3/3 3/3 3/3 8 DRAFT.	TOT 26 92 102 48 268 TOT 6 6 6	AST 4 22 23 6 55 AST 1 1 1	PF 33 85 77 47 242 PF 5 5 5 6-0	ST 2 23 19 11 55 ST 0 0 0	TO 17 53 51 26 147 TO 2 2 2 THDA	BLK 7 17 25 9 58 BLK 1 1 1 EE: 6/	PTS/AVG 38/1.5 169/5.3 190/6.1 98/3.6 495/4.1 PTS/AVG 10/2.5 10/2.5 7/85
ADDED TO T SEASON 2000 2001 2002 2003 Totals PLAVOFFS 2003 Totals SELECTED E SEASON 2008	HE OR 26 32 31 27 116 G 4 4 4 ER H 8Y THE G	LANDO M 157 456 471 253 1,337 M 27 27 OLT CONNEC M	FGM-A 10-23 63-162 73-153 37-80 183-418 FGM-A 5-8 5-8 CTICUT SUN FGM-A	AINING C. PCT .435 .389 .477 .463 .437 PCT .625 .625 .625 .025 .011 MI IN THE F PCT	AMP ROSTER 3FGM-A 0-0 0-0 0-0 0-0 0-0 3FGM-A 0-0 DDLE TENN IRST ROUND 3FGM-A	R ON MAY PCT PCT PCT (9TH OV PCT	2, 2000. FTM-A 18-29 43-66 44-63 24-25 129-183 FTM-A 0-0 0-0 (08 FOI ERALL) OF T FTM-A	PCT .621 .652 .698 .960 .705 PCT HE 2008 PCT	0R/DR 13/13 38/54 60/42 23/25 134/134 0R/DR 3/3 3/3 8 DRAFT. 0R/DR	TOT 26 92 102 48 268 TOT 6 6 6 HE	AST 4 22 23 6 55 AST 1 1 1 IGHT:	PF 33 85 77 47 242 PF 5 5 6-0 PF	ST 2 23 19 11 55 ST 0 0 0 BIR ST	T0 17 53 51 26 147 T0 2 2 THDA	BLK 7 17 25 9 58 BLK 1 1 TE: 6/ BLK	PTS/AVG 38/1.5 169/5.3 190/6.1 98/3.6 495/4.1 PTS/AVG 10/2.5 10/2.5 7/85 PTS/AVG
ADDED TO T SEASON 2000 2001 2002 2003 Totals PLAYOFFS 2003 Totals SELECTED E SEASON 2008 2009	HE OR 26 32 31 27 116 G 4 4 4 ER H BY THE G 34	LANDO N M 157 456 471 253 1,337 M 27 27 OLT CONNEC M 714	FGM-A 10-23 63-162 73-153 37-80 183-418 FGM-A 5-8	AINING C. PCT .435 .389 .477 .463 .437 PCT .625 .625 MI IN THE F PCT .407	AMP ROSTER 3FGM-A 0-0 0-0 0-0 0-0 0-0 3FGM-A 0-0 0-0 DDLE TENN IRST ROUND 3FGM-A 25-76	R ON MAY PCT PCT PCT (9TH OV PCT .329	2, 2000. FTM-A 18-29 43-66 44-63 24-25 129-183 FTM-A 0-0 0-0 CO8 FOI ERALL) OF T FTM-A 35-45	PCT .621 .652 .698 .960 .705 PCT THE 2008 PCT .778	0R/DR 13/13 38/54 60/42 23/25 134/134 0R/DR 3/3 3/3 3/3 8 DRAFT. 0R/DR 37/68	TOT 26 92 102 48 268 TOT 6 6 6 HE TOT 105	AST 4 22 23 6 55 AST 1 1 1 IGHT: 65	PF 33 85 77 47 242 PF 5 5 6-0 PF 67 39 106	ST 2 23 19 11 55 ST 0 0 0 BIR ST 15	T0 17 53 51 26 147 T0 2 2 THDA T0 31 14 4 5	BLK 7 17 25 9 58 BLK 1 1 1 E: 6/ 5 2 7	PTS/AVG 38/1.5 169/5.3 190/6.1 98/3.6 495/4.1 PTS/AVG 10/2.5 10/2.5 7/85 7/85 PTS/AVG 222/6.5 137/6.0 359/6.3
ADDED TO T SEASON 2000 2001 2002 2003 Totals PLAYOFFS 2003 Totals SELECTED E SEASON 2008 2009 Totals	HE OR 6 26 32 31 27 116 6 4 4 4 ER H 6 34 23 57 6	LANDO N M 157 456 471 253 1,337 M 27 27 OLT CONNEC M 714 380	FGM-A 10-23 63-162 73-153 37-80 183-418 FGM-A 5-8 5-8 CTICUT SUN FGM-A 81-199 40-123	AINING C. PCT .435 .389 .477 .463 .437 PCT .625 .625 .625 .625 .017 .017 .025 .025 .025	AMP ROSTER 3FGM-A 0-0 0-0 0-0 0-0 0-0 0-0 3FGM-A 0-0 0-0 0-0 3FGM-A 25-76 13-50	R ON MAY PCT PCT PCT (9TH OV PCT .329 .260	2, 2000. FTM-A 18-29 43-66 44-63 24-25 129-183 FTM-A 0-0 0-0 0-0 CO8 FOI ERALL) OF T FTM-A 35-45 44-53	PCT .621 .652 .698 .960 .705 PCT HE 2008 PCT .778 .830	OR/DR 13/13 38/54 60/42 23/25 134/134 OR/DR 3/3 3/3 3/3 8 DRAFT. OR/DR 3/768 13/61	TOT 26 92 102 48 268 TOT 6 6 6 HE TOT 105 74	AST 4 22 23 6 55 AST 1 1 1 IGHT: 65 44	PF 33 85 77 47 242 PF 5 5 5 6-0 PF 67 39 106 PF	ST 2 23 19 11 55 ST 0 0 0 BIR 55 ST 15 9	TO 17 53 51 26 147 TO 2 2 THDA TO 31 14 45 TO	BLK 7 17 25 9 58 BLK 1 1 1 E: 6/ 5 2 7	PTS/AVG 38/1.5 169/5.3 190/6.1 98/3.6 495/4.1 PTS/AVG 10/2.5 10/2.5 10/2.5 7/85 PTS/AVG 222/6.5 137/6.0
ADDED TO T SEASON 2000 2001 2002 2003 Totals PLAYOFFS 2003 Totals #1 AMBI SELECTED E SEASON 2008 2009 2008 2009 2008 2009 2014 SELECTED E SEASON 2009 2009 2009 2004 2009 2004 2005 2005 2005 2007 2	HE OR 6 26 32 31 27 116 6 4 4 4 WY THE 6 34 23 57 6 3 3	LANDO N M 157 456 471 253 1,337 M 27 27 OLT CONNEC M 714 380 1094 M 55	FGM-A 10-23 63-162 73-153 37-80 183-418 FGM-A 5-8 5-8 CTICUT SUN FGM-A 40-123 121-322	AINING C. PCT .435 .389 .477 .463 .437 PCT .625 .625 .625 .025 .010 MI IN THE F PCT .407 .325 .376	AMP ROSTEF 3FGM-A 0-0 0-0 0-0 0-0 0-0 3FGM-A 0-0 0-0 DDLE TENN IRST ROUND 3FGM-A 25-76 13-50 38-126	CON MAY PCT PCT (9TH OV PCT .329 .260 .302 PCT .167	2, 2000. FTM-A 18-29 43-66 44-63 24-25 129-183 FTM-A 0-0 0-0 CO8 FOI ERALL) OF T FTM-A 35-45 44-53 79-98	PCT .621 .652 .608 .705 PCT HE 2008 PCT .778 .830 .806 PCT .1000	0R/DR 13/13 38/54 60/42 23/25 134/134 0R/ DR 3/3 3/3 8 DRAFT. 0R/DR 37/68 13/61 13/61 20/129	TOT 26 92 102 48 268 TOT 6 6 6 HE TOT 105 74 179 TOT 12	AST 4 22 3 6 55 AST 1 1 1 :IGHT: 65 44 109 AST 4	PF 33 85 77 47 242 5 5 5 6-0 PF 67 39 106 PF 2	ST 2 3 9 11 55 ST 0 0 0 BIR 55 ST 15 9 24	TO 17 53 51 26 147 TO 2 2 THDA TO 31 14 45 TO 2 2	BLK 7 17 25 9 58 BLK 1 1 1 TE: 6/ BLK 5 2 7 BLK 0	PTS/AVG 38/1.5 169/5.3 190/6.1 98/3.6 495/4.1 PTS/AVG 10/2.5 10/2.5 10/2.5 7/85 7/85 PTS/AVG 222/6.5 137/6.0 359/6.3 PTS/AVG 11/3.7
ADDED TO T SEASON 2000 2001 2002 2003 Totals PLAYOFFS 2003 Totals SELECTED E SEASON 2008 2009 Totals 2008 2009 Totals 2009 2008	HE OR 6 26 32 31 27 116 6 4 4 4 ER H 6 34 23 57 6	LANDO N 157 456 471 253 1,337 M 27 27 OLT CONNEC M 714 380 1094 M	FGM-A 10-23 63-162 73-153 37-80 183-418 FGM-A 5-8 CTICUT SUN FGM-A 81-199 40-1232 121-322 FGM-A FGM-A	AINING C. PCT .435 .389 .477 .463 .437 PCT .625 .625 .625 .025 .010 MI IN THE F PCT .407 .325 .376 PCT	AMP ROSTEF 3FGM-A 0-0 0-0 0-0 0-0 0-0 3FGM-A 25-76 13-50 38-126 3FGM-A	R ON MAY PCT PCT PCT (9TH OV PCT .329 .260 .302 PCT	2, 2000. FTM-A 18-29 43-66 44-63 24-25 129-183 FTM-A 0-0 0-0 CO8 FOI ERALL) OF T FTM-A 35-45 44-53 79-98 FTM-A	PCT .621 .652 .960 .705 PCT HE 2008 PCT .778 .830 .806 PCT	0R/DR 13/13 38/54 60/42 23/25 134/134 0R/DR 3/3 3/3 8 DRAFT. 0R/DR 37/68 13/61 50/129 0R/DR	TOT 26 92 102 48 268 TOT 6 6 6 HE TOT 105 74 179 TOT	AST 4 22 3 6 55 55 AST 1 1 1 1 :IGHT: :AST 65 44 109 AST	PF 33 85 77 47 242 PF 5 5 5 6-0 PF 67 39 106 PF	ST 2 3 19 11 55 ST 0 0 0 BIR 55 ST 15 9 24 ST	TO 17 53 51 26 147 TO 2 2 THDA TO 31 14 45 TO	BLK 7 17 25 9 58 BLK 1 1 1 IE: 6/ BLK 5 2 7 BLK	PTS/AVG 38/1.5 169/5.3 190/6.1 98/3.6 495/4.1 PTS/AVG 10/2.5 10/2.5 10/2.5 7/85 7/85 PTS/AVG 222/6.5 137/6.0 359/6.3 59/5/AVG
ADDED TO T SEASON 2000 2001 2002 2003 Totals PLAYOFFS 2003 Totals SELECTED E SEASON 2008 2009 Totals PLAYOFFS 2008 2008 2008 2008 2009 Totals 2009 Totals 2009 Totals 2009 200 200	HE OR 6 26 32 31 27 116 6 4 4 4 ER H 8 34 23 57 6 3 3 3 3	LANDO N M 157 456 471 253 1,337 M 27 27 OLT CONNE(M 714 380 094 M 55 55	FGM-A 10-23 63-162 73-153 37-80 183-418 FGM-A 5-8 CTICUT SUN FGM-A 81-199 40-123 121-322 FGM-A 3-16	AINING C PCT 435 .389 477 463 477 .625 .625 .625 MI IN THE F PCT .407 .326 .376 .925 .188 .188	AMP ROSTEF 3FGM-A 0-0 0-0 0-0 0-0 3FGM-A 0-0 0-0 3FGM-A 0-0 0-0 3FGM-A 25-76 13-50 38-126 3FGM-A 1-6 1-6	CON MAY PCT PCT (9TH OV PCT .329 .260 .302 PCT .167	2, 2000. FTM-A 18-29 43-66 44-63 24-25 129-183 FTM-A 0-0 0-0 CO8 FOI ERALL) OF T FTM-A 35-45 44-53 79-98 FTM-A 4-4 4-4	PCT .621 .652 .608 .705 PCT HE 2008 PCT .778 .830 .806 PCT .1000	0R/DR 13/13 38/54 60/42 23/25 134/134 0R/DR 3/3 3/3 8 DRAFT. 0R/DR 37/68 13/61 50/129 0R/DR 4/8	TOT 26 92 102 48 268 TOT 6 6 6 HH 105 74 179 TOT 12 12	AST 4 22 3 6 55 AST 1 1 1 :IGHT: 65 44 109 AST 4	PF 33 85 77 47 242 PF 5 5 6-0 PF 67 39 106 PF 2 2	ST 223 19 11 55 ST 0 0 BIR 55 ST 15 9 24 ST 1 1	TO 17 53 51 26 147 TO 2 2 THDA TO 31 14 45 TO 2 2	BLK 7 17 25 9 58 BLK 1 1 1 E: 6/ BLK 0 0	PTS/AVG 38/1.5 169/5.3 190/6.1 98/3.6 495/4.1 PTS/AVG 10/2.5 10/2.5 10/2.5 7/85 PTS/AVG 222/6.5 137/6.0 359/6.3 PTS/AVG 11/3.7
ADDED TO T SEASON 2000 2001 2002 2003 Totals PLAYOFFS 2003 Totals SELECTED E SEASON 2008 2008 2008 2008 Totals PLAYOFFS 2008 Totals Totals MARCENT 2008 Totals 410 ANE	HE OR G 26 32 11 27 116 G 4 4 4 ER H ER H S7 G 3 3 3 57 G 3 3 3 57 F E JE	ANDO N M 157 456 471 253 1,337 M 27 27 27 0LT CONNEC M 714 380 94 M 555 55 KABSC	FGM-A 10-23 63-162 73-153 37-80 183-418 FGM-A 5-8 5-8 CTICUT SUN FGM-A 81-199 40-123 121-322 FGM-A 3-16 3-16	AINING C PCT 435 .389 477 463 437 PCT .625 .625 MI IN THE F PCT .376 PCT .188 .188 .188	AMP ROSTEF 3FGM-A 0-0 0-0 0-0 0-0 3FGM-A 0-0 0-0 3FGM-A 0-0 0-0 3FGM-A 25-76 13-50 38-126 3FGM-A 1-6 1-6	R ON MAY PCT PCT (9TH OV PCT .329 .260 .302 PPT .167 .167	2, 2000. FTM-A 18-29 43-66 44-63 24-25 129-183 FTM-A 0-0 0-0 CO8 FOI ERALL) OF T FTM-A 35-45 44-53 79-98 FTM-A 4-4 4-4 GU	PCT .621 .652 .698 .960 .705 PCT .775 .830 .806 PCT .1000 .1000 ARD	0R/DR 13/13 38/54 60/42 23/25 134/134 0R/DR 3/3 3/3 8 DRAFT. 0R/DR 37/68 13/61 50/129 0R/ DR 4/8 4/8	TOT 26 92 102 48 268 TOT 6 6 6 HH 105 74 179 TOT 12 12	AST 4 22 3 6 55 5 5 5 5 8 3 1 1 1 1 3 (IGHT: 65 44 109 AST 4 4 4	PF 33 85 77 47 242 PF 5 5 6-0 PF 67 39 106 PF 2 2	ST 223 19 11 55 ST 0 0 BIR 55 ST 15 9 24 ST 1 1	TO 17 53 51 26 147 TO 2 2 THDA TO 31 14 45 TO 2 2 2	BLK 7 17 25 9 58 BLK 1 1 1 E: 6/ BLK 0 0	PTS/AVG 38/1.5 169/5.3 190/6.1 98/3.6 495/4.1 PTS/AVG 10/2.5 10/2.5 10/2.5 7/85 PTS/AVG 222/6.5 137/6.0 359/6.3 PTS/AVG 11/3.7
ADDED TO T SEASON 2000 2001 2002 2003 Totals PLAYOFFS 2003 Totals #1 AMBI SELECTED E SEASON 2009 Totals PLAYOFFS 2009 Totals PLAYOFFS 2009 Totals PLAYOFFS 2009 Totals PLAYOFFS 2009 Totals PLAYOFFS 2009 Totals PLAYOFFS 2009 Totals PLAYOFFS 2009 SIGNED TO /	HE OR G 26 32 11 27 116 G 4 4 4 ER H ER H S7 G 3 3 3 57 G 3 3 3 57 F E JE	ANDO N M 157 456 471 253 1,337 M 27 27 27 0LT CONNEC M 714 380 94 M 555 55 KABSC	FGM-A 10-23 63-162 73-153 37-80 183-418 FGM-A 5-8 5-8 CTICUT SUN FGM-A 81-199 40-123 121-322 FGM-A 3-16 3-16	AINING C PCT 435 .389 477 463 437 PCT .625 .625 MI IN THE F PCT .376 PCT .188 .188 .188	AMP ROSTEF 3FGM-A 0-0 0-0 0-0 0-0 0-0 3FGM-A 0-0 0-0 DDLE TENN RST ROUND 3FGM-A 25-76 13-50 38-126 3FGM-A 1-6 1-6 TVIA	R ON MAY PCT PCT (9TH OV PCT .302 PCT .167 .167 .167 .167 .167	2, 2000. FTM-A 18-29 43-66 44-63 24-25 129-183 FTM-A 0-0 0-0 CO8 FOI ERALL) OF T FTM-A 35-45 44-53 79-98 FTM-A 4-4 4-4 GU	PCT .621 .652 .698 .960 .705 PCT .775 .830 .806 PCT .1000 .1000 ARD	0R/DR 13/13 38/54 60/42 23/25 134/134 0R/DR 3/3 3/3 8 DRAFT. 0R/DR 37/68 13/61 50/129 0R/ DR 4/8 4/8	TOT 26 92 102 48 268 TOT 6 6 6 HH 105 74 179 TOT 12 12	AST 4 22 3 6 55 5 5 5 5 8 3 1 1 1 1 3 (IGHT: 65 44 109 AST 4 4 4	PF 33 85 77 47 242 PF 5 5 6-0 PF 67 39 106 PF 2 2	ST 223 19 11 55 ST 0 0 BIR 55 ST 15 9 24 ST 1 1	TO 17 53 51 26 147 TO 2 2 THDA TO 31 14 45 TO 2 2 2	BLK 7 17 25 9 58 BLK 1 1 1 E: 6/ BLK 0 0	PTS/AVG 38/1.5 169/5.3 190/6.1 98/3.6 495/4.1 PTS/AVG 10/2.5 10/2.5 7/85 7/85 7/85 7/85 7/85 7/85 7/85
ADDED TO T SEASON 2000 2001 2002 2003 Totals PLAYOFFS 2003 Totals SELECTED E SEASON 2008 2008 2008 2008 2008 2008 Totals PLAYOFFS 2008 Totals Totals 410 AMBI SELECTED E SEASON 2008 2	HE OR G 26 31 27 116 G 4 4 4 ER H YY THE G 34 23 57 G 3 3 TE JE A TRAII	LANDO N M 157 456 471 253 1,337 M 27 27 OLT CONNEC M 714 380 1094 M 555 55 KABSC	MIRACLE TR FGM-A 10-23 63-162 73-153 37-80 183-418 FGM-A 5-8 5-8 CTICUT SUN FGM-A 81-199 40-123 22 FGM-A 3-16 3-16 3-16 MP CONTRA	AINING C PCT 435 .389 477 463 437 PCT 625 .625 .026 .02	AMP ROSTEF 3FGM-A 0-0 0-0 0-0 0-0 0-0 3FGM-A 0-0 0-0 DDLE TENN IRST ROUND 3FGM-A 13-50 38-126 3FGM-A 1-6 1-6 1-6 1-6 1-6 1-6 1-6	R ON MAY PCT PCT RESSEE (9TH OV PCT -329 -260 -260 -322 PCT -167 -167 -167	2, 2000. FTM-A 18-29 43-66 44-63 24-25 129-183 FTM-A 0-0 0-0 '08 FOI ERALL) OF T FTM-A 35-45 44-53 79-98 FTM-A 4-4 4-4 GUL ON FEBRU/	PCT .621 .652 .960 .705 PCT .775 PCT .778 RWARI HE 2000 PCT .778 .830 .830 .830 .1000 .1000 ARD .RY 13,	0R/DR 13/13 38/54 60/42 23/25 134/134 0R/ DR 3/3 3/3 8 DRAFT. 0R/DR 37/68 13/61 13/61 50/129 0R/ DR 4/8 4/8	TOT 26 92 102 48 268 TOT 6 6 B TOT 105 74 179 TOT 12 12 12 HE	AST 4 22 33 6 55 55 AST 1 1 1 3 3 3 4 4 4 4 4 4 4 3 3 3 3 4 4 4 4	PF 33 85 77 47 242 F 5 5 5 6-0 PF 67 39 106 PF 2 2 5-9	ST 22 319 11 55 ST 0 0 8 BIR 15 9 24 ST 1 1 1 9 24 ST 1 1 9 8	T0 17 53 51 26 147 T0 2 2 THDA1 14 45 T0 2 2 2 THDA1	BLK 7 25 9 58 BLK 1 1 1 EE: 6/ BLK 5 2 7 BLK 0 0	PTS/AVG 38/1.5 169/5.3 190/6.1 98/3.6 495/4.1 PTS/AVG 10/2.5 10/2.5 7/85 7/85 7/85 7/85 7/85 7/85 7/85

#31 ADR	IENN	ie joi	INSON	OH	IIO STATE	96	GU	ARD		HE	IGHT:	5-10	BIR	THDA	E: 2/	5/74
SELECTED B	Y THE	ORLAND	0 MIRACLE	WITH TH	e eighth pio	CK IN THE	1999 EXPA	NSION	DRAFT FROM	I THE C	LEVELAN	ID ROCI	KERS.			
SEASON	G	М	FGM-A	PCT	3FGM-A	PCT	FTM-A	PCT	OR/DR	TOT	AST	PF	ST	TO	BLK	PTS/AVG
1999	29	224	25-62	.403	1-8	.125	6-9	.667	12/16	28	14	21	5	14	2	57/2.0
000	32	1,100	175-393	.445	52-148	.351	34-38	.895	30/60	90	54	59	24	56	3	436/13.6
001	IR															
002	32	602	68-181	.376	18-61	.295	12-17	.706	14/32	46	22	40	15	26	2	166/5.2
003	34	584	69-195	.354	17-49	.347	18-24	.750	23/35	58	18	36	17	21	1	173/5.1
otals	127	2,510	337-831	.405	88-266	.330	70-88	.795	79/143	222	108	156	61	117	8	832/6.6
LAYOFFS	G	М	FGM-A	PCT	3FGM-A	PCT	FTM-A	PCT	OR/ DR	TOT	AST	PF	ST	TO	BLK	PTS/AV
000	3	111	14-42	.333	3-10	.300	3-4	.750	3/1	4	8	7	1	7	1	34/11.3
2003	3	43	6-9	.667	0-1	.000	0-0		0/4	4	4	2	1	0	0	12/4.0
otals	6	154	20-51	.392	3-11	.273	3-4	.750	3/5	8	12	9	2	7	1	46/7.7
4 1 1 1 1		10111					50						DID			10/70
# 33 JA					NSAS '01			RWARI		Ht	IGHT:	6-1	RIK	IHUA	E: 3/	16/79
ELECTED B	Y THE	ORLAND	0 MIRACLE	IN THE T	HIRD ROUND	(42ND 0	OVERALL) OF	THE 20	001 DRAFT.							
SEASON	G	М	FGM-A	PCT	3FGM-A	PCT	FTM-A	PCT	OR/DR	TOT	AST	PF	ST	TO	BLK	PTS/AV
2001	17	139	14-25	.560	3-7	.429	4-5	.800	10/13	23	9	21	4	17	3	35/2.1
otals	17	139	14-25	.560	3-7	.429	4-5	.800	10/13	23	9	21	4	17	3	35/2.1
#14 SHA	NNO	N JOF	INSON	SO	UTH CARO	LINA 'S)6 GU	ARD		HE	IGHT:	5-7	BIR	THDA	E: 8/	18/74
LLOCATED	TO THE	ORLAN	DO MIRACLE	ON MAY	3,1999.											
EASON	G	М	FGM-A	PCT	3FGM-A	PCT	FTM-A	PCT	OR/DR	TOT	AST	PF	ST	TO	BLK	PTS/AV
999	32	1,147	151-338	.447	40-110	.364	105-153	.686	44/106	150	141	79	54	121	12	447/14.
000	32	1,126	122-309	.395	30-90	.333	107-144	.743	53/102	155	169	83	58	102	7	381/11
001	26	785	90-245	.367	38-104	.365	84-111	.757	15/62	77	68	66	34	54	6	302/11
002	31	1,110	157-389	.404	21-77	.273	164-214	.766	49/80	29	163	78	51	98	7	499/16
2003	34	1,107	138-319	.433	19-73	.260	125-171	.731	39/95	134	196	77	44	107	3	420/12
otals	155	5,275	658-1,600	.411	148-454	.326	585-793	.738	200/445	645	737	383	241	482	35	2,049/13
PLAYOFFS	G	М	FGM-A	PCT	3FGM-A	PCT	FTM-A	PCT	OR/ DR	TOT	AST	PF	ST	TO	BLK	PTS/AV
2000	3	119	6-27	.222	2-13	.154	4-8	.500	4/17	21	14	9	5	7	2	18/6.0
2003	4	131	13-29	.448	5-10	.500	14-18	.778	3/9	12	19	11	7	11	1	45/11.3
lotals	7	250	19-56	.339	7-23	.304	18-26	.692	7/26	33	33	20	12	18	3	63/9.0
#15 ASJ	<u>HA J</u>	ONES		UC	ONN '02		FO	RWARI	D/CENTER	HE	IGHT:	6-2	BIR	THDAT	E: 8/	1/80
CQUIRED C		,	2004, FROM	THE WA	SHINGTON M	YSTICS F	OR THE SUM	V'S FIRS	t round pi	CK IN TI	HE 2004	DRAFT	IN A TI	HREE-V	VAY TR/	ADE THAT
				007	2504 4	0.07	FTM 4	007	00/00	TOT	407	05	07	TO	D! !	DTC /AL
SEASON	G 24	M 600	FGM-A	PCT	3FGM-A	PCT .333	FTM-A 41-48	PCT .854	OR/DR	TOT	AST 39	PF 82	ST 20	TO 53	BLK 10	PTS/AVI
2004	34	699	96-239	.402	2-6				51/67	118					18	235/6.9
2005	33	705	133-275	.484	2-5	.400	33-56	.589	54/67	121	40 46	70	10	51	7	301/9.1
2006	34 20	772	155-334	.464	5-19	.263	62-79	.785	59/124	183	46	74	23	60	20	377/11
007 008	30	942	193-430	.449	1-12	.083	72-94	.766	65/118	183	75	90	25	91	23	459/15
	33	963	223-461	.484	5-23	.217	110-139		73/128	201	81	85	20	74	26	561/17
	23	727	159-339	.469	5-16	.313	61-80	.763	43/93	136	56	79	20	49	13	384/16
2009	187	4,808	959-2,078	.462	20-81	.247	379-483	.785	345/597	942	337	480	118	378	107	2,317/12
009 otals		М	FGM-A	PCT	3FGM-A	PCT	FTM-A	PCT	OR/ DR	TOT	AST	PF	ST	TO	BLK	PTS/AV
2009 otals PLAYOFFS	G	171		.491	0-0		7-11	.636	8/13	21	11	10	5	18	1	59/7.4
2009 Totals P LAYOFFS 2004	G 8	171	26-53	400		000	13-23	.565	8/20	28	7	23	2	11	3	71/8.9
2009 otals P LAYOFFS 2004 2005	G 8 8	178	29-60	.483	0-2	.000				00	10	10				
2009 Totals P LAYOFFS 2004 2005 2006	G 8 8 5	178 113	29-60 14-51	.275	0-2	.000	7-16	.438	10/12	22	10	13	3	8	3	35/7.0
2009 Fotals P LAYOFFS 2004 2005 2006 2007	G 8 8 5 3	178 113 116	29-60 14-51 22-44	.275 .500	0-2 1-1	.000 1.000	7-16 2-3	.438 .667	10/12 7/17	24	10	11	3 3	8 5	3 2	35/7.0 47/15.7
2009 otals PLAYOFFS 2004 2005 2006	G 8 8 5	178 113	29-60 14-51	.275	0-2	.000	7-16	.438	10/12				3	8	3	

SUN HISTOR

#50 RE					CONN '95 HOUSTON C	OMETS F		ENTER N'S SECO	ND ROUND		THE 20			TIDA	TE: 10	/0//3
EASON	G	M	FGM-A	PCT	3FGM-A	PCT	FTM-A	PCT	OR/DR	TOT	AST	PF	I. ST	TO	BLK	PTS/AVG
2003	u 25	297	25-88	.284	7-28	.250	2-9	.222	9/43	52	A 31 5	33	6	14	15	59/2.4
otals	25	297	25-88	.284	7-28	.250	2-9	.222	9/43	52	5	33	6	14	15	59/2.4
LAYOFFS	G	M	FGM-A	PCT	3FGM-A	PCT	FTM-A	PCT	OR/ DR	TOT	AST	PF	ST	TO	BLK	
2003	2	38	4-10	.400	1-4	.250	0-0		3/5	8	5	4	0	2	4	9/4.5
otals	2	38	4-10	.400	1-4	.250	0-0		3/5	8	5	4	0	2	4	9/4.5
					D DOMINI RLOTTE STIN				round Pic		EIGHT: Overal				te: 10 Ft.	/4/73
EASON	G	М	FGM-A	PCT	3FGM-A	PCT	FTM-A	PCT	OR/DR	TOT	AST	PF	ST	TO	BLK	
2002	29	428	61-114	.535	0-0		16-25	.640	26/38	64	17	61	12	33	4	138/4.8
otals	29	428	61-114	.535	0-0		16-25	.640	26/38	64	17	61	12	33	4	138/4.8
#24 ME	GAN	MAH	ONEY	KA	NSAS STA	TE '05	GI	JARD/F	ORWARD	н	IGHT:	6-0	BIR	THDA	TE: 2/	13/83
					HIRD ROUND											
EASON	G	М	FGM-A	PCT	3FGM-A	PCT	FTM-A	PCT	OR/DR	TOT	AST	PF	ST	TO	BLK	PTS/AVG
2006	31	351	26-85	.306	7-29	.241	17-19	.895	15/51	66	24	38	7	25	1	76/2.5
2007	18	121	7-28	.250	1-6	.167	16-22	.727	7/7	14	8	18	4	11	1	31/1.7
otals	49	472	33-113	.292	8-35	.228	33-41	.804	22/58	80	32	56	11	36	2	107/2.2
PLAYOFFS	G	М	FGM-A	PCT	3FGM-A	PCT	FTM-A	PCT	OR/ DR	TOT	AST	PF	ST	TO		PTS/AVG
2006	4	13	0-4	.000	0-3	.000	0-0		0/2	2	0	2	0	2	0	0/0.0
007 otals	2 6	11 24	3-4 3-8	.750 .375	0-1 0-4	.000. .000.	1-2 1-2	.500 .500	2/1 2/3	3 5	0 0	3 5	1 1	0 2	0 0	7/3.5 7/1.2
					REECE		Gl	JARD/F	ORWARD	HI	IGHT:	5-11	BIR	THDA	TE: 12	/30/78
EASON	A FREE G	AGENT M	ON JUNE 8	, 2007. PCT	3FGM-A	PCT	FTM-A	PCT	OR/DR	TOT	AST	PF	ST	то	BLK	PTS/AVG
GIGNED AS Season 2007	A FREE G 26	AGENT M 482	ON JUNE 8 FGM-A 53-140	, 2007. PCT .379	3FGM-A 32-77	.416	FTM-A 9-12	PCT .750	OR/DR 16/50	TOT 66	AST 39	PF 39	ST 20	TO 26	BLK 2	PTS/AVG 147/5.7
SIGNED AS EASON 2007 Totals	A FREE G 26 26	AGENT M 482 482	FGM-A 53-140 53-140	, 2007. PCT .379 .379	3FGM-A 32-77 32-77	.416 .416	FTM-A 9-12 9-12	PCT .750 .750	OR/DR 16/50 16/50	TOT 66 66	AST 39 39	PF 39 39	ST 20 20	TO 26 26	BLK 2 2	PTS/AVG 147/5.7 147/5.7
GIGNED AS EASON 2007 Totals PLAYOFFS	A FREE G 26 26 G	AGENT M 482 482 M	ON JUNE 8 FGM-A 53-140 53-140 FGM-A	, 2007. PCT .379 .379 PCT	3FGM-A 32-77 32-77 3FGM-A	.416 .416 PCT	FTM-A 9-12 9-12 FTM-A	PCT .750 .750 PCT	OR/DR 16/50 16/50 OR/ DR	TOT 66 66 TOT	AST 39 39 AST	PF 39 39 PF	ST 20 20 ST	TO 26 26 TO	BLK 2 2 BLK	PTS/AVG 147/5.7 147/5.7 PTS/AVG
SIGNED AS SEASON 2007 Totals PLAYOFFS 2007	A FREE 26 26 G 3	AGENT M 482 482 M 33	FGM-A 53-140 53-140 FGM-A 0-6	, 2007. PCT .379 .379 PCT .000	3FGM-A 32-77 32-77 3FGM-A 0-6	.416 .416 PCT .000	FTM-A 9-12 9-12 FTM-A 0-0	PCT .750 .750	OR/DR 16/50 16/50 OR/ DR 0/4	TOT 66 66 TOT 4	AST 39 39 AST 1	PF 39 39 PF 3	ST 20 20 ST 1	TO 26 26 TO 3	BLK 2 2 BLK 3	PTS/AVG 147/5.7 147/5.7 PTS/AVG 0/0.0
GIGNED AS EASON 2007 Totals PLAYOFFS 2007 Totals	A FREE 26 26 G 3 3	AGENT M 482 482 M 33 33	ON JUNE 8, FGM-A 53-140 53-140 FGM-A 0-6 0-6	, 2007. PCT .379 .379 PCT .000 .000	3FGM-A 32-77 32-77 3FGM-A 0-6 0-6	.416 .416 PCT .000 .000	FTM-A 9-12 9-12 FTM-A 0-0 0-0	PCT .750 .750 PCT 	OR/DR 16/50 16/50 OR/ DR	TOT 66 66 TOT 4 4	AST 39 AST 1 1	PF 39 39 PF 3 3	ST 20 20 ST 1 1	TO 26 26 TO 3 3	BLK 2 2 BLK 3 3	PTS/AVG 147/5.7 147/5.7 PTS/AVG 0/0.0 0/0.0
GIGNED AS EASON 2007 Totals PLAYOFFS 2007 Totals #12 TIF	A FREE 26 26 G 3 3 3	AGENT M 482 482 M 33 33 33	ON JUNE 8 FGM-A 53-140 53-140 FGM-A 0-6 0-6 T) MCC	, 2007. PCT .379 PCT .000 .000 AIN KE	3FGM-A 32-77 32-77 3FGM-A 0-6 0-6 .ntucky '(.416 .416 PCT .000 .000	FTM-A 9-12 9-12 FTM-A 0-0 0-0	PCT .750 .750 PCT	OR/DR 16/50 16/50 OR/ DR 0/4	TOT 66 66 TOT 4 4	AST 39 39 AST 1	PF 39 39 PF 3 3	ST 20 20 ST 1 1	TO 26 26 TO 3 3	BLK 2 2 BLK 3	PTS/AVG 147/5.7 147/5.7 PTS/AVG 0/0.0 0/0.0
SIGNED AS SEASON 2007 Totals PLAYOFFS 2007 Totals PLAYOFFS 2007 Totals PLAYOFFS 2007	A FREE 26 26 G 3 3 FANY HE OR	AGENT M 482 482 M 33 33 ' (WA CLANDO	ON JUNE 8, FGM-A 53-140 53-140 FGM-A 0-6 0-6 IT) MCC MIRACLE TF	, 2007. PCT .379 .379 PCT .000 .000 AIN KE RAINING C	3FGM-A 32-77 32-77 3FGM-A 0-6 0-6 NTUCKY '(AMP ROSTEF	.416 .416 PCT .000 .000	FTM-A 9-12 9-12 FTM-A 0-0 0-0 GU	PCT .750 .750 PCT JARD	OR/DR 16/50 16/50 OR/ DR 0/4 0/4	TOT 66 66 TOT 4 4 HI	AST 39 39 AST 1 1 1	PF 39 39 PF 3 3 5-10	ST 20 20 ST 1 1 BIR	TO 26 26 TO 3 3	BLK 2 2 BLK 3 3 TE: 10	PTS/AVG 147/5.7 147/5.7 PTS/AVG 0/0.0 0/0.0 /6/76
GIGNED AS EASON 2007 Totals PLAYOFFS 2007 Totals #12 TIF	A FREE 26 26 G 3 3 3	AGENT M 482 482 M 33 33 33	ON JUNE 8 FGM-A 53-140 53-140 FGM-A 0-6 0-6 T) MCC	, 2007. PCT .379 PCT .000 .000 AIN KE	3FGM-A 32-77 32-77 3FGM-A 0-6 0-6 .ntucky '(.416 .416 PCT .000 .000	FTM-A 9-12 9-12 FTM-A 0-0 0-0	PCT .750 .750 PCT 	OR/DR 16/50 16/50 OR/ DR 0/4	TOT 66 66 TOT 4 4	AST 39 AST 1 1	PF 39 39 PF 3 3	ST 20 20 ST 1 1	TO 26 26 TO 3 3	BLK 2 2 BLK 3 3 TE: 10	PTS/AVG 147/5.7 147/5.7 PTS/AVG 0/0.0 0/0.0
SIGNED AS SEASON 2007 Stals 2400FFS 2400FFS 2400FFS 2400FFS 2400FFS 2400FFS 2400FFS 2400F	A FREE 26 26 G 3 3 FANY HE OR G	AGENT M 482 482 M 33 33 ' (WA LANDO M	ON JUNE 8, FGM-A 53-140 53-140 FGM-A 0-6 0-6 IT) MCC MIRACLE TF FGM-A	, 2007. PCT .379 .379 PCT .000 .000 AIN KE RAINING C PCT	3FGM-A 32-77 3FGM-A 0-6 0-6 NTUCKY 1 AMP ROSTEF 3FGM-A	.416 .416 PCT .000 .000 .000	FTM-A 9-12 9-12 FTM-A 0-0 0-0 GI ' 3, 2000. FTM-A	PCT .750 .750 PCT JARD PCT	OR/DR 16/50 16/50 OR/DR 0/4 0/4 0/4	TOT 66 66 TOT 4 4 4 HI TOT	AST 39 39 AST 1 1 EIGHT: AST	PF 39 39 PF 3 3 5-10 PF	ST 20 20 ST 1 1 BIR ST	T0 26 26 T0 3 3 3	BLK 2 BLK 3 3 TE: 10 BLK	PTS/AVG 147/5.7 147/5.7 PTS/AVG 0/0.0 0/0.0 0/0.0 /6/76 PTS/AVG
SIGNED AS SEASON 2007 Stals 2AYOFFS 2007 Stals 24YOFFS 2007 2	A FREE C 26 26 C 3 3 3 FANY HE OR C 25 32 16	AGENT M 482 482 M 33 33 33 (WA 214 442 51	ON JUNE 8, FGM-A 53-140 53-140 53-140 0-6 0-6 0-6 IT) MCC MIRACLE TF FGM-A 15-49 35-109 2-10	, 2007. PCT .379 PCT .000 .000 AIN KE RAINING C PCT .306	3FGM-A 32-77 3FGM-A 0-6 0-6 NTUCKY '(AMP ROSTER 3FGM-A 5-22 21-67 0-4	.416 .416 PCT .000 .000 200 R ON MAY PCT .227 .313 .000	FTM-A 9-12 9-12 FTM-A 0-0 0-0 GI ' 3, 2000. FTM-A 16-18 6-9 3-4	PCT .750 PCT JARD PCT .889 .667 .750	OR/DR 16/50 16/50 OR/ DR 0/4 0/4 0/4 OR/DR 2/9 7/31 1/2	TOT 66 66 TOT 4 4 4 HI TOT 11 38 3	AST 39 39 AST 1 1 5 36 2	PF 39 39 PF 3 3 5-10 PF 18 52 9	ST 20 20 ST 1 1 BIR 3 10 3	TO 26 26 TO 3 3 3 2 THDA 5 9 34 3	BLK 2 BLK 3 3 TE: 10 BLK 1 8 0	PTS/AVG 147/5.7 147/5.7 PTS/AVG 0/0.0 0/0.0 0/0.0 //0/
GIGNED AS EASON 2007 200 200	A FREE C 26 C 3 3 FANY HE OR C 25 32 16 73	AGENT M 482 482 M 33 33 33 (WA 214 442 51 707	ON JUNE 8, FGM-A 53-140 53-140 53-140 0-6 0-6 0-6 MIRACLE TF FGM-A 15-49 35-109 2-10 52-168	, 2007. PCT .379 PCT .000 .000 AIN KE RAINING C PCT .306 .321 .200 .310	3FGM-A 32-77 3FGM-A 0-6 0-6 NTUCKY '(MMP ROSTEF 3FGM-A 5-22 21-67 0-4 0-4 26-93	.416 .416 PCT .000 .000 200 R ON MAY PCT .227 .313 .000 .280	FTM-A 9-12 9-12 FTM-A 0-0 0-0 '3, 2000. FTM-A 16-18 6-9 3-4 25-31	PCT .750 .750 PCT JARD JARD .667 .750 .806	OR/DR 16/50 16/50 OR/ DR 0/4 0/4 0/4 OR/DR 2/9 7/31 1/2 10/42	TOT 66 66 TOT 4 4 4 HI TOT 11 38 3 52	AST 39 39 AST 1 1 5 36 2 43	PF 39 39 PF 3 3 3 5-10 PF 18 52 9 79	ST 20 20 ST 1 1 1 BIR 3 10 3 16	TO 26 26 TO 3 3 3 2 THDA 5 9 34 3 46	BLK 2 BLK 3 3 TE: 10 BLK 1 8 0 9	PTS/AVG 147/5.7 147/5.7 PTS/AVG 0/0.0 0/0.0 /6/76 51/2.0 97/3.0 97/3.0 97/3.0
GIGNED AS EASON 2007 2014 2014 2014 2017 2015 2007 2017 2017 2017 2001 2001 2001 2002 2014 2002 2014 2017	A FREE C 26 C 3 3 5 5 5 6 73 C 6 73 C	AGENT M 482 482 M 33 33 (WA LANDO M 214 442 51 707 M	ON JUNE 8, FGM-A 53-140 FGM-A 0-6 0-6 IT) MCC MIRACLE TF FGM-A 15-49 35-109 2-10 52-168 FGM-A	, 2007. PCT .379 PCT .000 .000 AIN KE RAINING C PCT .306 .321 .200 .310 PCT	3FGM-A 32-77 32-77 3FGM-A 0-6 0-6 NTUCKY '(AMP ROSTER 3FGM-A 5-22 21-67 0-4 26-93 3FGM-A	.416 .416 PCT .000 .000 200 R ON MAY PCT .227 .313 .000 .280 PCT	FTM-A 9-12 9-12 FTM-A 0-0 0-0 GI 3, 2000. FTM-A 16-18 6-9 3-4 25-31 FTM-A	PCT .750 .750 PCT JARD JARD .889 .667 .750 .806 PCT	OR/DR 16/50 16/50 OR/DR 0/4 0/4 OR/DR 2/9 7/31 1/2 10/42 OR/DR	TOT 66 66 TOT 4 4 4 H TOT 11 38 3 52 TOT	AST 39 39 AST 1 1 EIGHT: 5 36 2 43 AST	PF 39 39 PF 3 3 3 5-10 PF 18 52 9 79 PF	ST 20 20 ST 1 1 3 BIR 3 10 3 16 ST	TO 26 26 TO 3 3 3 THDA P 34 3 46 TO	BLK 2 BLK 3 3 TE: 10 BLK 9 BLK	PTS/AVG 147/5.7 147/5.7 PTS/AVG 0/0.0 0/0.0 0/0.0 0/0.0 0/0.0 0/0.0 7/0.4 51/2.0 97/3.0 7/0.4 155/2.1 PTS/AVG
GIGNED AS EASON 2007 2014 2007 2014 2007 2014 2007 2015 2007 2015 2007 2015 2007 2015 2007 2015 2007 2017	A FREE 26 26 26 6 3 3 3 FANY HE OR 6 25 32 16 73 6 2	E AGENT M 482 482 M 33 33 X (WA LANDO M 214 442 51 707 M 11	ON JUNE 8, FGM-A 53-140 53-140 FGM-A 0-6 0-6 O-6 IT) MCCC MIRACLE TF FGM-A 15-49 2-10 52-168 FGM-A 2-3	, 2007. PCT .379 PCT .000 .000 AIN KE RAINING C PCT .306 .321 .200 .310 PCT .666	3FGM-A 32-77 32-77 3FGM-A 0-6 0-6 NTUCKY 1 AMP ROSTER 3FGM-A 5-22 21-67 0-4 26-93 3FGM-A 2-3	.416 .416 PCT .000 .000 200 200 200 200 200 200 200 2	FTM-A 9-12 9-12 FTM-A 0-0 0-0 GI ' 3, 2000. FTM-A 16-18 6-9 3-4 25-31 FTM-A 0-0	PCT .750 .750 PCT JARD JARD .667 .750 .806	0R/DR 16/50 16/50 0R/ DR 0/4 0/4 0/4 0/4 0/42 0R/ DR 0/1 0/42 0R/ DR	TOT 66 66 TOT 4 4 4 H TOT 11 38 3 52 TOT 1	AST 39 39 AST 1 1 EIGHT: 5 36 2 43 AST 1	PF 39 39 PF 3 3 3 5-10 PF 18 52 9 79 PF 4	ST 20 20 ST 1 1 3 10 3 16 ST 0	TO 26 26 TO 3 3 3 TO 9 34 3 46 TO 1	BLK 2 BLK 3 3 TE: 10 BLK 0 9 BLK 0	PTS/AVG 147/5.7 147/5.7 PTS/AVG 0/0.0 0/0.0 0/0.0 7/0.0 7/0.0 7/0.0 7/0.0 7/0.0 7/0.1 155/2.1 PTS/AVG 6/3.0
GIGNED AS EASON 2007 2014 2014 2014 2017 2015 2007 2017 2017 2017 2001 2001 2001 2002 2014 2002 2014 2017	A FREE C 26 C 3 3 5 5 5 6 73 C 6 73 C	AGENT M 482 482 M 33 33 (WA LANDO M 214 442 51 707 M	ON JUNE 8, FGM-A 53-140 FGM-A 0-6 0-6 IT) MCC MIRACLE TF FGM-A 15-49 35-109 2-10 52-168 FGM-A	, 2007. PCT .379 PCT .000 .000 AIN KE RAINING C PCT .306 .321 .200 .310 PCT	3FGM-A 32-77 32-77 3FGM-A 0-6 0-6 NTUCKY '(AMP ROSTER 3FGM-A 5-22 21-67 0-4 26-93 3FGM-A	.416 .416 PCT .000 .000 200 R ON MAY PCT .227 .313 .000 .280 PCT	FTM-A 9-12 9-12 FTM-A 0-0 0-0 GI 3, 2000. FTM-A 16-18 6-9 3-4 25-31 FTM-A	PCT .750 .750 PCT JARD JARD .889 .667 .750 .806 PCT	OR/DR 16/50 16/50 OR/DR 0/4 0/4 OR/DR 2/9 7/31 1/2 10/42 OR/DR	TOT 66 66 TOT 4 4 4 H H 11 38 3 52 TOT	AST 39 39 AST 1 1 EIGHT: 5 36 2 43 AST	PF 39 39 PF 3 3 3 5-10 PF 18 52 9 79 PF	ST 20 20 ST 1 1 3 BIR 3 10 3 16 ST	TO 26 26 TO 3 3 3 THDA P 34 3 46 TO	BLK 2 BLK 3 3 TE: 10 BLK 9 BLK	PTS/AVG 147/5.7 147/5.7 PTS/AVG 0/0.0 0/0.0 0/0.0 0/0.0 0/0.0 0/0.0 7/0.4 51/2.0 97/3.0 7/0.4 155/2.1 PTS/AVG
GIGNED AS EASON 2007 2013 2007 2013 2007 2013 2007 2013 2017	A FREE 26 26 26 3 3 3 FANY HE OR 6 73 6 2 2 2	E AGENT M 482 482 M 33 33 33 ((WA LANDO M 214 442 51 707 M 11 11	ON JUNE 8, FGM-A 53-140 53-140 FGM-A 0-6 0-6 O-6 IT) MCCC MIRACLE TF FGM-A 15-49 2-10 52-168 FGM-A 2-3 2-3	, 2007. PCT .379 .379 PCT .000 .000 AIN KE RAINING C PCT .306 .321 .200 .310 .321 .200 .310 .321 .200 .310 .321 .200 .310 .321 .200 .321 .306 .321 .366 .366 .366 .366 .366 .366 .366 .366 .366 .666 .666	3FGM-A 32-77 32-77 3FGM-A 0-6 0-6 NTUCKY 1 AMP ROSTER 3FGM-A 5-22 21-67 0-4 26-93 3FGM-A 2-3 2-3	.416 .416 PCT .000 .000 200 R ON MAY PCT .227 .313 .000 .280 PCT .666 .666	FTM-A 9-12 9-12 FTM-A 0-0 0-0 GI '3, 2000. FTM-A 16-18 6-9 3-4 25-31 FTM-A 0-0 0-0	PCT .750 .750 PCT UJARD .889 .667 .750 .806 PCT 	0R/DR 16/50 16/50 0R/ DR 0/4 0/4 0/4 0/4 0/4 0/2 0R/ DR 0/1 0/1	TOT 66 66 4 4 4 HH 11 38 3 52 TOT 1 1	AST 39 AST 1 1 1 39 4 39 4 3 4 3 4 5 36 2 4 3 AST 1 1 1	PF 39 39 8 3 3 3 5-10 PF 4 4 4	ST 20 20 ST 1 1 1 BIR 3 10 3 16 ST 0 0	TO 26 26 TO 3 3 3 TTHDA 9 34 3 46 TO 9 34 1 1	BLK 2 BLK 3 3 3 TE: 10 BLK 0 9 BLK 0 0	PTS/AVG 147/5.7 147/5.7 PTS/AVG 0/0.0 0/0.0 /6/76 PTS/AVG 51/2.0 97/3.0 7/0.4 155/2.1 PTS/AVG 6/3.0 6/3.0
GIGNED AS EASON 2007 2014 2007 2014 2007 2014 2007 2017	A FREE 26 26 6 3 3 7 7 7 7 7 2 2 2 2 2 2 2 2 2 2 2 2 2	M 482 482 483 33 33 ((WA LANDO M 214 442 51 707 M 11 11	ON JUNE 8, FGM-A 53-140 FGM-A 0-6 0-6 IT) MCC MIRACLE TF FGM-A 15-49 35-109 2-10 52-168 FGM-A 2-3 2-3 EE	, 2007. PCT .379 .379 PCT .000 AIN KE RAINING C PCT .666 .666 .666	3FGM-A 32-77 32-77 3FGM-A 0-6 0-6 NTUCKY 1 AMP ROSTER 3FGM-A 5-22 21-67 0-4 26-93 3FGM-A 2-3	.416 .416 PCT .000 .000 200 R ON MAY PCT .227 .313 .000 .280 PCT .666 .666 .666	FTM-A 9-12 9-12 FTM-A 0-0 0-0 3, 2000. FTM-A 16-18 6-9 3-4 25-31 FTM-A 0-0 0-0	PCT 	0R/DR 16/50 16/50 0R/ DR 0/4 0/4 0/4 0/4 0/4 0/7/31 1/2 10/42 0R/ DR 0/1 0/1	TOT 66 66 4 4 4 HH 11 38 3 52 TOT 1 1 1	AST 39 39 AST 1 1 EIGHT: 5 36 2 43 AST 1	PF 39 39 8 3 3 3 5-10 PF 4 4 4	ST 20 20 ST 1 1 1 BIR 3 10 3 16 ST 0 0	TO 26 26 TO 3 3 3 TTHDA 9 34 3 46 TO 9 34 1 1	BLK 2 BLK 3 3 TE: 10 BLK 0 9 BLK 0	PTS/AVG 147/5.7 147/5.7 PTS/AVG 0/0.0 0/0.0 /6/76 PTS/AVG 51/2.0 97/3.0 7/0.4 155/2.1 PTS/AVG 6/3.0 6/3.0
GIGNED AS EASON 2007 2014 2007 2014 2007 2014 2007 2017	A FREE 26 26 6 3 3 7 7 7 7 7 2 2 2 2 2 2 2 2 2 2 2 2 2	M 482 482 483 33 33 ((WA LANDO M 214 442 51 707 M 11 11	ON JUNE 8, FGM-A 53-140 FGM-A 0-6 0-6 IT) MCC MIRACLE TF FGM-A 15-49 35-109 2-10 52-168 FGM-A 2-3 2-3 EE	, 2007. PCT .379 .379 PCT .000 AIN KE RAINING C PCT .666 .666 .666	3FGM-A 32-77 32-77 3FGM-A 0-6 0-6 NTUCKY '(AMP ROSTER 3FGM-A 5-22 21-67 0-4 26-33 3FGM-A 2-3 3FGM-A 2-3 2-3 NNESSEE	.416 .416 PCT .000 .000 200 R ON MAY PCT .227 .313 .000 .280 PCT .666 .666 .666	FTM-A 9-12 9-12 FTM-A 0-0 0-0 3, 2000. FTM-A 16-18 6-9 3-4 25-31 FTM-A 0-0 0-0	PCT 	0R/DR 16/50 16/50 0R/ DR 0/4 0/4 0/4 0/4 0/4 0/7/31 1/2 10/42 0R/ DR 0/1 0/1	TOT 66 TOT 4 4 4 HH 11 38 3 52 TOT 1 1 1	AST 39 AST 1 1 1 39 4 39 4 3 4 3 4 5 36 2 4 3 AST 1 1 1	PF 39 39 8 3 3 3 5-10 PF 4 4 4	ST 20 20 ST 1 1 1 BIR 3 10 3 16 ST 0 0	TO 26 26 TO 3 3 3 TTHDA 9 34 3 46 TO 9 34 1 1	BLK 2 BLK 3 3 3 TE: 10 BLK 0 9 BLK 0 0	PTS/AVG 147/5.7 PTS/AVG 0/0.0 0/0.0 /6/76 PTS/AVG 51/2.0 97/3.0 7/0.4 155/2.1 PTS/AVG 6/3.0 6/3.0
GIGNED AS EASON 0007 otals PLAYOFFS 007 otals PLAYOFFS 000 001 0002 001 0002 001 0002 001 0002 001 0002 001 0002 001 001	A FREE C 26 26 C 3 3 3 FANY HE OR C 25 32 16 73 C 2 2 2 RLA I BY THE	M 482 482 M 33 33 ((WA LANDO M 214 442 51 707 M 11 11 11 11 11 11 11	ON JUNE 8, FGM-A 53-140 53-140 FGM-A 0-6 0-6 0-6 0-6 0-6 0-6 0-6 0-6	, 2007. PCT .379 .379 PCT .000 .000 AIN KE RAINING C PCT .306 .321 .200 .310 PCT .666 .666 .666 TE E IN THE F	3FGM-A 32-77 32-77 3FGM-A 0-6 0-6 WNUCKY '(MMP ROSTEF 3FGM-A 5-22 21-67 0-4 26-93 3FGM-A 2-3 2-3 2-3 NNESSEE OURTH ROUI	.416 .416 PCT .000 .000 20 R ON MAY PCT .227 .313 .000 PCT .280 PCT .666 .666 .666	FTM-A 9-12 9-12 FTM-A 0-0 0-0 GI 3, 2000. FTM-A 16-18 6-9 3-4 25-31 FTM-A 0-0 0-0 0-0 EE	PCT 	0R/DR 16/50 16/50 0R/DR 0/4 0/4 0/4 7/31 1/2 10/42 0R/DR 0/1 0/1 0/1 1999 DRAFT	TOT 66 66 4 4 4 HH 11 38 3 52 TOT 1 1 1	AST 39 AST 1 1 39 AST 5 36 2 43 AST 1 1 1 1 36 2 43 T 1 1 1	PF 39 39 PF 3 3 5-10 PF 18 52 9 79 PF 4 4 4 6-2	ST 20 20 ST 1 1 BIR 3 10 3 16 ST 0 0 BIR	TO 26 26 TO 3 3 3 THDA 9 34 3 46 TO 1 1 1	BLK 2 BLK 3 3 TE: 10 BLK 0 9 BLK 0 0 0 BLK	PTS/AVG 147/5.7 147/5.7 PTS/AVG 0/0.0 0/0.0 /6/76 PTS/AVG 51/2.0 97/3.0 7/0.4 155/2.1 PTS/AVG 6/3.0 6/3.0
GIGNED AS EASON 2007 2013 2007 2013 2007 2013 2007 2013 2007 2013 2007 2015 2007 2007 2000 2001 2000 2001 2000 200 2000 2	A FREE G 26 26 6 3 3 3 FANY HE OR C 25 32 16 73 C 2 2 16 73 C 2 2 16 73 C 2 2 16 73 C 2 2 16 73 73 C 2 2 16 73 73 73 73 73 73 73 73 73 73	AGENT M 482 482 M 33 33 ((WA LANDO M 214 442 51 707 M 11 11 0 CGH 0 RLAN M	ON JUNE 8, FGM-A 53-140 53-140 FGM-A 0-6 0-6 0-6 IT) MCCC MIRACLE TF FGM-A 15-49 2-10 52-168 FGM-A 2-3 2-3 EE DO MIRACLI FGM-A	, 2007. PCT .379 .379 PCT .000 .000 AIN KE RAINING C PCT .306 .321 .200 .310 PCT .666 .666 .666 .666	3FGM-A 32-77 32-77 3FGM-A 0-6 0-6 NTUCKY 'I AMP ROSTER 3FGM-A 2-3 2-3 3FGM-A 2-3 2-3 NNESSEE OURTH ROUI 3FGM-A	.416 .416 PCT .000 .000 .000 .000 .000 .000 .200 .227 .313 .000 .280 PCT .666 .666 .666 .666 .666 .666 .666	FTM-A 9-12 9-12 FTM-A 0-0 0-0 (3, 2000. FTM-A 16-18 6-9 3-4 25-31 FTM-A 0-0 0-0 EC 4 OVERALL)	PCT .750 .750 PCT UARD .667 .750 .806 PCT .806 PCT .750 .806 PCT .750 .806 PCT .750 .806 PCT .750 .806 PCT .750 .806 PCT .750 .806 PCT .750 .806 PCT .750 .750 PCT .750 .750 PCT .750 .750 PCT .750 .750 PCT .750 .750 PCT .750 .750 PCT .750 .750 PCT .750 .750 PCT .750 .750 PCT .750 .750 PCT .750 .750 .750 .750 .750 .750 .750 .750	0R/DR 16/50 16/50 0R/ DR 0/4 0/4 0/4 0/4 0/4 0/4 0/4 0R/ DR 0/1 0/1 0/1 099 DRAFT 0R/DR	TOT 66 70T 4 4 4 70T 11 38 3 52 70T 1 1 1	AST 39 39 AST 1 1 36 45 2 43 AST 1 1 36 6 2 43 AST 1 36 5 36 6 2 43 43 AST	PF 39 PF 3 3 5-10 PF 18 52 9 79 PF 4 4 4 6-2	ST 20 20 ST 1 1 1 8 BIR 3 10 3 16 ST 0 0 8 BIR 5 ST	T0 26 26 T0 3 3 3 TTHDA 5 46 T0 1 1 1 1 TTHDA 70	BLK 2 BLK 3 3 TE: 10 BLK 0 9 BLK 0 0 0	PTS/AVG 147/5.7 147/5.7 PTS/AVG 0/0.0 0/0.0 /6/76 PTS/AVG 51/2.0 97/3.0 7/0.4 155/2.1 PTS/AVG 6/3.0 6/3.0 6/68
GIGNED AS EASON 2007 2013 2007 2013 2007 2013 2007 2013 2007 2013 2000 2011 2000 2011 2000 2011 2000 2014 2000 2015 2007 2017 2000 2017 2000 2017 2000 2017 2000 2017 2000 2017 2000 2017 2000 2017 2000 2017 2000 2017 2000 2017 2000 2017 2000 2017 2000 2017 2000 2017 2000 2017 2000 200 2000 2	A FREE G 26 26 26 3 3 3 7 7 7 16 73 G 2 2 2 2 2 2 2 2 2 2 2 2 2	AGENT M 482 482 M 33 33 (WWA LANDO M 214 442 51 707 707 M 111 11 0 ORLAN M 234	ON JUNE 8, FGM-A 53-140 53-140 FGM-A 0-6 O-6 IT) MCCC MIRACLE TF FGM-A 15-49 2-10 52-168 FGM-A 2-3 Z-3 EE DO MIRACLI FGM-A 15-47	, 2007. PCT .379 .379 PCT .0000 .000 .000 .000 .000 .000 .000	3FGM-A 32-77 32-77 3FGM-A 0-6 0-6 NTUCKY '(AMP ROSTEF 3FGM-A 5-22 21-67 0-4 26-93 3FGM-A 2-3 2-3 2-3 NNESSEE OURTH ROUI 3FGM-A 0-0	.416 416 9CT .000 000 000 000 000 000 000 000 000 0	FTM-A 9-12 9-12 FTM-A 0-0 0-0 GI 7 3, 2000. FTM-A 16-18 6-9 3-4 25-31 FTM-A 0-0 0-0 C-0 FTM-A 15-18	PCT .750 .750 PCT UARD .889 .667 .750 .806 PCT .750 .806 PCT .750 .806 PCT .750 .806 PCT .750 .806 PCT .833	OR/DR 16/50 16/50 OR/DR 0/4 0/4 0/4 0/4 0/4 0/4 0/4 0/4 0/4 0/1 0/1 0/1 0/1 0/1 0/1 0/1 0/1 0/1 0/2 0R/DR 0/1 0/1 0/1 0/2 0R/DR	TOT 66 66 TOT 4 4 4 HH 38 3 52 TOT 1 1 1 H 1 1 1 1 1 1 1 1 1 1 1 1 1 1	AST 39 39 AST 1 1 1 1 36 45 43 AST 1 1 1 1 36 62 43 AST 1 1 1 3 8	PF 39 39 PF 3 3 3 5-10 PF 4 4 4 6-2 PF 38	ST 20 20 ST 1 1 1 8 BIR 3 10 3 16 ST 0 0 8 BIR 8	TO 26 26 TO 3 3 3 TTHDA TO 9 9 34 3 46 TO 1 1 1 1 1 1 1 1 1 1 1 1 1 1 1 1 1 1	BLK 2 BLK 3 3 TE: 10 BLK 3 BLK 3	PTS/AVG 147/5.7 147/5.7 PTS/AVG 0/0.0 0/0.0 /6/76 PTS/AVG 57/2.0 97/3.0 7/0.4 155/2.1 PTS/AVG 6/3.0 6/3.0 6/3.0 FTS/AVG 6/3.0
GIGNED AS EASON 2007 2013 2007 2014 2007 2015 2007 2015 2007 2017 2007 2017 2000 2017 2000 2018 2000 2018 2007 2017	A FREE G 26 26 G 3 3 FANY HE OR G 25 216 73 C 2 2 16 73 C 2 2 16 73 C 2 3 3 2 16 73 C 3 3 2 16 73 73 C 3 3 2 16 73 73 C 3 3 73 73 73 73 73 73 73 73	AGENT M 482 482 M 33 33 ((WA LANDO M 214 442 51 707 M 11 11 11 11 11 11 11 11 11 11 11 11 1	ON JUNE 8, FGM-A 53-140 53-140 FGM-A 0-6 0-6 (T) MCCC MIRACLE TF FGM-A 15-49 35-109 2-10 52-168 FGM-A 2-3 2-3 EE DO MIRACLI FGM-A 15-47 30-83	, 2007. PCT .379 .379 PCT .000 .000 .000 AIN KE RAINING C PCT .306 .321 .200 .310 PCT .306 .666 .666 E IN THE F PCT .319 .319 .319	3FGM-A 32-77 32-77 3FGM-A 0-6 0-6 NTUCKY '/ AMP ROSTEF 3FGM-A 2-3 2H-67 0-4 26-93 3FGM-A 2-3 NNESSEE OURTH ROUI 3FGM-A 0-0 0-3	416 416 907 000 000 000 000 000 000 000 000 000	FTM-A 9-12 9-12 FTM-A 0-0 0-0 (3, 2000. FTM-A 16-18 6-9 3-4 25-31 FTM-A 0-0 0-0 0-0 (0-0 FTM-A 15-18 27-39	PCT .750 .750 PCT .889 JARD JARD .806 .806 .806 .806 .806 .806 .806 .007 THE 	OR/DR 16/50 16/50 OR/DR 0/4 0/4 0/4 0/4 0/1 0/1 0/1 0/1 0/1 0/1 0/1 0/1 0/1 0/1	TOT 66 66 TOT 4 4 4 HH 11 38 3 52 TOT 1 1 1 1 HH 6 64	AST 39 39 AST 1 1 2 36 2 43 AST 36 2 43 AST 1 1 1 36 2 43 AST 8 23	PF 39 39 PF 3 3 3 5-10 PF 4 4 4 6-2 PF 38 58	ST 20 20 ST 1 1 1 8 8 10 3 16 0 0 8 8 8 8 21	TO 26 26 TO 3 3 3 THDA 9 34 3 46 TO 1 1 1 1 THDA 7 0 22 31	BLK 2 BLK 3 3 TE: 10 BLK 0 0 BLK 3 5	PTS/AVG 147/5.7 147/5.7 PTS/AVG 0/0.0 0/0.0 /6/76 51/2.0 97/3.0 7/0.4 155/2.1 PTS/AVG 6/3.0 6/3.0 6/3.0 6/3.0 5/68
GIGNED AS EASON 0007 0tals PLAYOFFS 007 0tals PLAYOFFS 000 001 0002 001 0002 001 0002 0tals PLAYOFFS 000 001 EASON 999 000 001 000 001 000 001 000 001 002 001 001	A FREE G 26 26 G 3 3 FANY FANY FANY FANY FANY FANY C 25 32 16 73 G 2 2 X Y THE G 32 17 17 17 17 17 17 17 17 17 17	AGENT M 482 482 M 33 33 ((WA 482 M 482 M 214 442 51 707 M 11 11 11 11 11 11 11 11 11	ON JUNE 8, FGM-A 53-140 FGM-A 0-6 0-6 0-6 IT) MCCC MIRACLE TF FGM-A 15-49 35-109 2-10 52-168 FGM-A 2-3 2-3 EE DO MIRACLI FGM-A 15-47 30-83 6-24	, 2007. PCT .379 .379 PCT .000 .000 AIN KE AIN KE AIN KE .300 .321 .200 .310 PCT .666 .666 .321 .200 .310 PCT .366 .666 .321 .200 .310 PCT .306 .321 .200 .310 PCT .306 .321 .200 .310 PCT .306 .321 .200 .310 PCT .306 .321 .200 .310 PCT .306 .321 .200 .310 PCT .306 .321 .200 .310 PCT .306 .321 .200 .310 PCT .366 .321 .200 .310 PCT .366 .366 .321 .200 .310 PCT .366 .366 .321 .200 .310 PCT .366 .366 .321 .320 .310 PCT .366 .321 .320 .310 PCT .366 .366 .366 .321 .300 .310 PCT .366 .366 .366 .321 .300 .310 PCT .366 .366 .361 .321 .300 .310 PCT .366 .361 .321 .300 .310 PCT .366 .361 .321 .301 .250	3FGM-A 32-77 32-77 3FGM-A 0-6 0-6 0-6 MTUCKY '(AMP ROSTEF 3FGM-A 2-3 2-3 2-3 2-3 2-3 2-3 0URTH ROUU 3FGM-A 0-0 0-3 0-0	.416 416 9CT 0.000 .000 0.000 0.000 0.000 0.000 0.000 0.000 0.000 0.000 0.000 0.000	FTM-A 9-12 9-12 FTM-A 0-0 0-0 GU 7 3, 2000. FTM-A 16-18 6-9 3-4 25-31 FTM-A 0-0 0-0 FTM-A 15-18 27-39 2-4	PCT .750 .750 PCT JJARD JARD JARD PCT OF THE PCT OF THE PCT 	OR/DR 16/50 16/50 OR/DR 0/4 0/4 0/4 0/4 0/4 0/1 0/1 0/1 0/1 0/1 0 1999 DRAFT 0/0 1999 DRAFT 22/24 2/3/3 3/7	TOT 66 66 TOT 4 4 4 HH TOT 11 38 3 52 TOT 1 1 1 HH 6 4 64 10	AST 39 39 AST 1 1 36 2 43 AST 1 1 1 5 36 2 43 AST 1 1 1 1 1 1 36 2 2 43 AST 1 1 1 1 1 1 1 1 1 1 1 1 1 1 1 1 1 1 1	PF 39 39 PF 3 3 5-10 PF 18 52 9 79 PF 4 4 4 6-2 PF 38 58 9	ST 20 20 ST 1 1 3 10 3 16 ST 0 0 8 BIR 8 5T 8 21 1	TO 26 26 TO 3 3 3 THDA TO 9 34 3 46 TO 1 1 1 TO 22 31 6	BLK 2 2 BLK 3 3 3 TE: 10 BLK 0 9 BLK 0 0 0 TE: 3// 0 0 0 0 TE: 3// 1	PTS/AVG 147/5.7 147/5.7 PTS/AVG 0/0.0 0/0.0 /6/76 PTS/AVG 51/2.0 97/3.0 97/3.0 97/3.0 97/3.0 6/3.0 6/3.0 6/68 PTS/AVG 45/1.5 87/2.7
GIGNED AS EASON 2007 2013 2007 2013 2007 2013 2007 2013 2007 2013 2007 2013 2007 2014 2000 2011 2000 2011 2000 2011 2000 2011 2000 2011 2000 2011 2017	A FREE G 26 G 3 3 FANY HE OR C 25 32 16 73 G 2 2 2 2 2 2 2 2 2 2 2 2 2	AGENT M 482 482 482 M 33 33 33 33 (WAA 442 51 707 M 11 11 11 M CGH 0 RLAN M 234 408 71 4	ON JUNE 8, FGM-A 53-140 53-140 FGM-A 0-6 0-6 O-6 O-6 O-6 O-7 MIRACLE TF FGM-A 15-49 2-10 52-168 FGM-A 2-3 2-3 EE DO MIRACLI FGM-A 15-47 30-83 6-24 2-4	, 2007. PCT .379 .379 PCT .000 .000 AIN KE RAINING C PCT .666 .656 .656 .656 .656 .656 .656 .656 .656 .656 .656 .656 .656 .521 .656 .666 .666 .656 .656 .656 .656 .521 .531 .656 .666 .656 .531 .531 .536 .531 .536 .531 .536 .531 .536 .536 .536 .531 .5366 .536 .536 .536 .536 .536 .536	3FGM-A 32-77 32-77 3FGM-A 0-6 0-6 NTUCKY 'I AMP ROSTER 3FGM-A 5-22 21-67 0-4 26-39 3FGM-A 2-3 2-3 3FGM-A 2-3 2-3 WNESSEE OURTH ROUI 3FGM-A 0-0 0-3 0-0	.416 416 9CT 0.0000 0.0000 0.0000 0.0000 0.0000 0.0000 0.0000 0.0000 0.0000 0.0000 0.0000 0.0000 0.0000 0.0000 0.00000 0.00000 0.0000 0.000000	FTM-A 9-12 9-12 FTM-A 0-0 0-0 (3, 2000. FTM-A 16-18 6-9 3-4 25-31 FTM-A 0-0 0-0 FTM-A 0-0 0-0 FTM-A 15-18 27-39 2-4 1-1	PCT .750 .750 PCT URWARD .889 .667 .750 .806 PCT .806 PCT .750 .806 PCT .833 .692 .500 1.000	0R/DR 16/50 16/50 0R/ DR 0/4 0/4 0/4 0/4 0/4 0/4 0/4 0/4 0/4 0/7 10/42 0R/ DR 0/1 0/1 0/1 1999 DRAFT 0R/DR 22/24 27/37 3/7 1/0	TOT 66 66 66 TOT 4 4 4 HI 38 3 52 TOT 1 1 1 1 HI 6 64 60 1	AST 39 39 AST 1 1 EIGHT: AST 1 1 EIGHT: 8 8 23 0 0	PF 39 39 PF 3 3 5-10 PF 4 4 4 6-2 PF 38 58 9 0	ST 20 20 ST 1 1 3 10 3 16 ST 0 0 8 BIR 8 5 7 8 21 1 0	TO 26 26 TO 3 3 TTHDA TO 9 34 46 TO 1 1 1 TTHDA TO 222 31 6 0	BLK 2 3 3 TE: 10 BLK 1 8 0 9 BLK 0 0 0 TE: 3// 0 9 9 BLK 0 0 0	PTS/AVG 147/5.7 147/5.7 PTS/AVG 0/0.0 0/0.0 /6/76 PTS/AVG 51/2.0 97/3.0 7/0.4 155/2.1 PTS/AVG 6/3.0 6/3.0 5/68 PTS/AVG 45/1.5 87/2.7 14/0.8 5/2.5
GIGNED AS EASON 2007 otals PLAYOFFS 2007 otals PLAYOFFS 2000 2001 2002 otals PLAYOFS 2000 2001 2002 001 2002 001 2000 2015 2007 200 200	A FREE G 26 G 3 3 FANY HE OR FANY HE OR C 25 32 16 73 G 2 2 2 RLA I 30 32 Y THE G 30 32 2 2 2 31 32 32 33 33 33 33 33 33 33 33	AGENT M 482 482 482 M 33 33 33 ((WA 14 442 51 707 M 11 11 11 M CGH 442 51 707 M 11 11 11 11 11 11 11 11 11	ON JUNE 8, FGM-A 53-140 53-140 FGM-A 0-6 O-6 IT) MCCC MIRACLE TF FGM-A 15-47 30-83 6-24 S-158	, 2007. PCT .379 .379 PCT .000 .000 .000 .000 .000 .000 .321 .200 .310 PCT .666 .650 .519 .319 .666 .666 .666 .666 .650 .650 .519	3FGM-A 32-77 3FGM-A 0-6 0-6 NTUCKY 'I AMP ROSTEF 3FGM-A 5-22 21-67 0-4 26-93 3FGM-A 2-3 2-3 NNESSEE OURTH ROUI 3FGM-A 0-0 0-3 0-0 0-0 0-3	.416 416 9CT .000 000 000 000 000 000 000 000 000 280 9CT .227 .313 .000 280 9CT .666 .6666 .6666 .6666 .6666 .000 .000	FTM-A 9-12 9-12 FTM-A 0-0 0-0 GU 7 3, 2000. FTM-A 16-18 6-9 3-4 25-31 FTM-A 0-0 0-0 EC 4 OVERALL) FTM-A 15-18 27-39 2-4 1-1 45-62	PCT .750 .750 PCT .889 .667 .750 .806 PCT .750 .806 PCT .750 .806 PCT .750 .806 PCT .750 .806 PCT .750 .806 PCT .750 .806 PCT .750 .806 PCT .750 .806 PCT .750 .806 PCT .750 .806 PCT .750 .806 PCT .750 .806 PCT .750 .806 PCT .750 .806 PCT .750 .806 .806 .806 .806 .806 .806 .806 .80	OR/DR 16/50 16/50 OR/DR 0/4 0/4 0/4 0/4 0/4 0/4 0/4 0/4 0/4 0/1 0/1 0/1 0/1 0/1 0/1 0/1 0/1 0/1 0/1	TOT 66 66 707 4 4 4 HL 11 38 3 52 TOT 1 1 1 1 HL 6 6 4 1 121	AST 39 39 AST 1 1 EIGHT: 36 2 43 36 2 43 36 2 43 36 2 43 36 2 43 36 2 43 36 2 43 36 2 43 36 2 43 36 9 8 5 36 9 8 5 7 9 9 8 8 7 9 9 8 8 7 1 1 1 1 1 1 1 1 1 1 1 1 1 1 1 1 1	PF 39 39 PF 3 3 5-10 PF 852 9 79 PF 4 4 4 6-2 PF 38 58 9 0 105	ST 20 20 ST 1 1 1 8 8 7 0 0 8 8 8 7 1 0 0 8 8 7 8 21 1 0 30	TO 26 26 TO 3 3 3 THDA TO 9 9 34 3 46 TO 1 1 1 TO 22 31 6 0 59	BLK 2 3 3 TE: 10 BLK 1 8 0 9 BLK 0 0 0 TE: 3// 0 9 9 BLK 0 0 0	PTS/AVG 147/5.7 PTS/AVG 0/0.0 0/0.0 /6/76 PTS/AVG 57/2.0 97/3.0 7/0.4 155/2.1 PTS/AVG 6/3.0 6/3.0 6/3.0 5/68 PTS/AVG 45/1.5 87/2.7 14/0.8 5/2.5

					EDWARD					HE	IGHT:	6-2	BIR	THDA	TE: 10	/20/70
					HIRD ROUND											
SON	G	M	FGM-A	PCT	3FGM-A	PCT	FTM-A	PCT	OR/DR	TOT	AST	PF	ST	TO	BLK	PTS/AVG
19 10	32 32	1,042 1,098	153-319 173-330	.480 .524	20-45 5-17	.444 .294	94-141 87-122	.667 .713	81/158 90/154	239 244	51 54	96 86	57 59	80 83	38 31	420/13.1 438/13.7
	32 32												59 52			
)1		1,059	157-331	.474	2-10	.200	87-117	.744	114/129	243	69	74		80	50	403/12.6
)2	13	383	41-82	.500	1-3	.333	27-31	.871	21/42	63	13	40	19	22	14	110/8.5
)3	34	983	133-301	.442	12-43	.279	76-102	.745	78/149	227	49	103	43	54	33	354/10.4
4	34		168-352	.477	0-12	.000	77-128	.602	83/161	244	63	96	48	73	45	413/12.1
15	34	1,083	180-364	.495	4-18	.222	107-136	.787	78/170	248	65	80	37	59	25	471/13.9
6	32	992	164-329	.498	1-8	.125	81-110	.736	104/202	306	80	76	35	78	31	410/12.8
ls	243	7,773	1,169-2,408	3 .485	45-156	.288	636-887	.717	649/1,165	1,814	444	651	350	529	267	3,019/12.4
YOFFS	G	M	FGM-A	PCT	3FGM-A	PCT	FTM-A	PCT	OR/ DR	TOT	AST	PF	ST	TO	BLK	PTS/AVG
0	3	107	18-38	.474	0-2	.000	7-9	.778	6/17	23	5	8	2	5	3	43/14.3
3	4	122	24-47	.511	1-5	.200	16-17	.941	9/21	30	5	10	6	6	2	65/16.3
4	8	252	35-87	.402	1-2	.500	12-18	.667	19/40	59	15	22	12	13	6	83/10.4
15	8	284	48-94	.402	1-2	.333	30-38	.789	22/53	75	13	23	9	16	11	127/15.9
6	5	163	27-63	.429	0-3	.000	10-15	.667	16/31	47	11	17	2	9	4	64/12.8
als	28	928	152-329	.462	3-15	.200	75-97	.773	72/162	234	49	80	31	49	26	382/13.6
33 YOL	AND	A M00	DRE	М	ISSISSIPPI	'96	FO	RWAR	D/CENTER	HE	IGHT:	6-0	BIR	THDA	TE: 7/	1/74
					IE SIXTH PICK											
SON	G	М	FGM-A	PCT	3FGM-A	PCT	FTM-A	PCT	OR/DR	TOT	AST	PF	ST	TO	BLK	PTS/AVG
9	23	114	10-21	.476	0-1	.000	6-12	.500	4/9	13	1	21	4	13	0	26/1.1
als	23	114	10-21	.476	0-1	.000	6-12	.500	4/9	13	1	21	4	13	0	26/1.1
413	20	114	10 21		0-1	.000	0-12	.000	J	10	1	61	7	10	v	20/1.1
52 DAN	IELL	E PAG	E	VI	RGINIA TE	CH '06	FO	RWAR	ן	HE	IGHT:	6-1	BIR	THDA	TE: 8/	16/84
					ONNECTICUT											
SON	G	М	FGM-A	PCT	3FGM-A	PCT	FTM-A	PCT	OR/DR	TOT	AST	PF	ST	TO	BLK	PTS/AVG
18	3	12	3-5	.600					2/4	6		3		2		6/2.0
als	3	12	3-5	.600					2/4	6		3		2		6/2.0
	nv d		D	VI	RGINIA '96		50)	UC	ICUT.	6 2	DID	типл	TE. 0/	12/74
					IT SHOCK IN E		FO Ge for elai				.rum:	0-2	DIN	INDA	IL: 0/	12/14
SON	G	M	FGM-A	PCT	3FGM-A	PCT	FTM-A	PCT	OR/DR	TOT	AST	PF	ST	TO	BLK	PTS/AVG
2	16	501	65-148	.439	23-60	.383	27-39	.692	20/73	93	21	46	22	23	6	180/11.3
13	32	433	58-147	.435	10-46	.217	23-28	.821	29/77	106	16	62	11	35	3	149/4.7
)4	32 33	455 786	108-253	.395	10-46	.217	23-28 68-85	.800	47/135	100	30	02 77	23	35 40	5 5	297/9.0
als	81	/ .	231-548	.422	46-147	.313	118-152		96/285	381	67	185	56	98	14	626/7.7
YOFFS	G	M	FGM-A	PCT	3FGM-A	PCT	FTM-A	PCT	OR/ DR	TOT	AST	PF	ST	TO	BLK	PTS/AVG
)3	4	64	13-22	.591	1-4	.250	2-3	.667	1/11	12	3	9	0	7	0	29/7.3
)4	8	156	18-49	.367	3-12	.250	5-8	.625	10/25	35	1	11	3	8	3	44/5.5
als	12	220	31-71	.437	4-16	.250	7-11	.636	11/36	47	4	20	3	15	3	73/6.1
יוסם 1	יים ו															10/07
B1 ERIN ECTED B					JSTRALIA Second Roui	ND (215)		ARD OF THE	2005 WNBA I		IGHI:	J-1	RIK	IHUA	IE: 5/	19/85
	G	M	FGM-A	PCT	3FGM-A	PCT	FTM-A	PCT	OR/DR	TOT	AST	PF	ST	TO	BLK	PTS/AVG
NUS	ն 34		57-145	.393	згым-а 24-70	.343	44-50	.880	20/53	73	80	9F 38	31 29	38	2 2	182/5.4
				.333	24-70	.343	44-00	.000	20/00	15	00	20	29	20	2	102/0.4
)6		pended -	- Injury		0.10		0.15		0.10	17	0	-		~		41 /5 4
ISON 06 07	Susp			.464	6-12	.500	9-11	.818	9/8	17	3	7	4	6	1	41/5.1
)6)7)8	Susp 8	86	13-28			.293	52-64	.813	30/73	103	66	52	43	43	3	258/8.1
16 17 18 19	Susp 8 32	86 740	86-225	.382	34-116											
06 07 08 09	Susp 8	86		.392	34-116 64-198	.323	105-125		59/134	193	149	97	76	87	6	481/7.1
)6	Susp 8 32	86 740	86-225					.840 PCT	59/134 or/ dr	193 TOT	149 AST	97 PF	76 ST	87 TO	6 BLK	481/7.1 PTS/AVG
06 07 08 09 als	Susp 8 32 74	86 740 1439	86-225 156-398	.392	64-198	.323 PCT	105-125									
06 07 08 09 als IYOFFS 06	Susp 8 32 74 G 5	86 740 1439 M 98	86-225 156-398 FGM-A 10-22	.392 PCT .455	64-198 3FGM-A 7-13	.323 PCT .538	105-125 FTM-A 6-8	PCT	OR/ DR 1/6	TOT 7	AST 7	PF 10	ST 4	TO 6	BLK 1	PTS/AVG 33/6.6 9/3.0
6 17 18 19 als YOFFS	Susp 8 32 74 G	86 740 1439 M	86-225 156-398 FGM-A	.392 PCT	64-198 3FGM-A	.323 PCT	105-125 FTM-A	PCT .750	OR/ DR	TOT	AST	PF	ST	TO	BLK	PTS/AVG

‡24 TAR Elected e					IRST ROUND					HI	EIGHT:	6-1	BIR	HDAT	: 3/6/70	#42 N ALLOCATE					CONN '98 TEMBER 15	, 1998.	GL	JARD/F	ORWARD	HE	IGHT:	6-0	BIR	THDAT	E: 5/	10/76
ASON 99 als	G 32	M 335	FGM-A 52-128	PCT .406	3FGM-A 0-3	PCT .000	FTM-A 26-54	PCT .481	0R/DR 26/40	TOT 66	9	PF 54	ST 19	48	BLK PTS/AVG 8 130/4.1	SEASON 1999	G 32	M 1,039	FGM-A 153-397	PCT .385	3FGM-A 36-109	PCT .330	FTM-A 95-118	.805	OR/DR 44/91	TOT 135	AST 91	PF 97	ST 69		8	PTS/A 437/13
& #	50 EI		52-128 POWEI		0-3 U '97 Ourth rou	.000 ND (50TH		.481 JARD	26/40 999 DRAF		9 E ight :	54 5-9	19 BIR		8 130/4.1 5: 8/9/75	2000 2001 2002 2003 2004	32 32 32 34 34	1,039 1,042	2 155-376 194-468	.438 .412 .415	47-119 43-137 37-115 44-114 41-129	.395 .314 .322 .386 .318	43-62 58-74 84-106 116-144 56-77	.694 .784 .792 .806 .727	43/96 57/115 36/84 27/118 33/102	139 172 120 145 135	69 58 60 92 97	91 109 97 107 98	47 70 60 46 75	72 71 73	12 6 7 13 8	430/1 433/1 431/1 548/1 517/1
SON 3 2 1 1 1 1 1 1 1 1 1 1 1 1 1 1 1 1 1 1	G 18 20 32 15 85	M 256 347 1,055 308 1,966	FGM-A 17-33 26-66 119-296 35-98 197-493	PCT .515 .394 .402 .357 .400	3FGM-A 1-9 3-9 39-102 2-11 45-131	PCT .111 .333 .382 .181 .343	FTM-A 12-22 17-22 80-106 16-26 125-17	PCT .545 .773 .755 .615	OR/DR 9/14 17/33 32/66 7/25 65/138	TOT 23 50 98 32 203	AST 32 42 98 30 202		ST 9 12 49 20 90 BIR	19 30 79 30 158	BLK PTS/AVG 4 47/2.6 1 72/3.6 7 357/11. 4 88/5.9 16 564/6.6 E: 4/10/84	2005 2006 2007 Totals PLAYOFFS 2000 2003 2004 2005 2006	G 3 4 8 8 5	611 762 8 8,762 M 106 131 260 270 153	FGM-A 15-31 17-40 44-102 37-101 6-38	.429 .392 539 .418 PCT .484 .425 .431 .366 .158	49-116 32-80 23-71 352-990 3FGM-A 3-10 0-6 15-29 16-38 2-15	.422 .400 .324 .355 PCT .300 .000 .517 .421 .133	81-108 36-50 72-82 641-821 FTM-A 0-2 13-18 15-22 25-31 11-14	.720 .878 .780 PCT .000 .722 .682 .806 .786	36/88 21/61 33/72 330-827 OR/ DR 1/8 1/12 12/31 10/22 10/20	124 82 105 1,157 TOT 9 13 43 32 30	AST 4 9 11 19 17	96 43 59 798 PF 9 12 22 20 9	61 26 36 490 ST 3 5 25 16 7	29 57 578 TO 8 7 20 16 5	10 6 11 81 BLK 0 3 6 8 3	532/1 286/1 341/1 3,955/ PTS/A 33/11 47/11 118/1 115/1 25/5.0
IED BY ' Son S	G 4	N ON JU M 10 10	ILY 14, 200 FGM-A 0-1 0-1	6. PCT .000 .000	3FGM-A 0-0 0-0	PCT	FTM-A 2-2 2-2	PCT 1.000 1.000	OR/DR 0/0 0/0	TOT 0 0	AST 0 0	PF 0 0	ST 0 0	1	BLK PTS/AVG 0 2/0.5 0 2/0.5	2007 Totals #55 SI			13-31 132-343		4-9 40-107	.444 .374	7-10 71-97	.700 .732	1/14 35/107	15 142	6 66			7 63		37/12 375/1
			-	TH THE CO	CHIGAN S			DRWARE 21, 2007		HI	EIGHT:	6-4	BIR	HDAT	E: 11/1/78	SEASON 1999	G 32		FGM-A 134-345		3FGM-A 41-125	PCT .328	FTM-A 55-80	PCT .688	OR/DR 39/107 39/107	TOT 146 146	AST 77	112	ST 41	TO 64 64	9	PTS/ 364/
7 Is	33	M 522 522 M	FGM-A 41-99 41-99 FGM-A	PCT .414 .414 PCT	3FGM-A 15-27 15-27 3FGM-A	PCT .555 .555 PCT	FTM-A 17-21 17-21 FTM-A	PCT .809 .809 PCT	OR/DR 35/56 35/56 OR/ DR	TOT 91 91 TOT	AST 29 29 AST	PF 54 54 PF	ST 11 11 ST	35 35	BLK PTS/AVG 5 114/3.5 5 114/3.5 BLK PTS/AVG PTS/AVG PTS/AVG	Totals #5 LAC	HAR	LOTTE		M	41-125	.328 PI STATE	55-80 '96 GL	.688 JARD	39/10/		77 Eight:			THDAT		364/1 6/74
7 Is 7 Is 4 TAN	33 33 G 2 2	522 M 38 38 8	41-99 41-99 FGM-A 6-10 6-10	.414 .414 PCT .600 .600	15-27 15-27	.555 .555 PCT .000 .000	17-21 17-21 FTM-A 0-0 0-0 F(.809 .809 PCT DRWARE	35/56 35/56 OR/ DR 0/4 0/4	91 91 TOT 4 4	29 29	54 54 PF 5 5	11 11 ST 1 1	35 35 TO 0 0	5 114/3.5 5 114/3.5	#5 LAC SIGNED AS SEASON 2000 Totals PLAYOFFS 2000	HAR G G G G G G 1	E AGENT M 12 12 M 1	SMITH ON JULY 24 FGM-A 2-3 2-3 FGM-A 0-0	M 1, 2000. PCT .667 PCT 	3FGM-A 0-1 0-1 3FGM-A 0-0		'96 GL FTM-A 1-1 1-1 FTM-A 0-0	PCT 1.000 1.000 PCT	OR/DR 1/1 1/1 OR/ DR 0/0	HE 707 2 707 0	AST 1 AST AST 0	5-7 PF 2 2 PF 0	BIR 2 2 ST 0	THDAT 2 2 TO 0	BLK 0 BLK 0 BLK 0	6/74 5/1.7 5/1.7 PTS/ 0/0
TAN ED A FF	33 33 6 2 2 2 1 KA 8EE AGI 34 34 6	522 M 38 38 ENT CO M 374 374 M	41-99 41-99 FGM-A 6-10 6-10 OND NTRACT WI FGM-A 30-72 30-72 FGM-A	.414 .414 PCT .600 .600 IH THE CO PCT .417 .417 PCT	15-27 15-27 3FGM-A 0-2 0-2 CONN 'O2 CONN 'O2 CONN 'O2 CONN CTICUT 3FGM-A 0-2 0-2 3FGM-A	.555 .555 PCT .000 .000 .000 .000 PCT	17-21 17-21 FTM-A 0-0 0-0 MARCH 3, FTM-A 24-41 24-41 FTM-A	.809 .809 PCT 2008. PCT .585 .585 PCT	35/56 35/56 OR/ DR 0/4 0/4 OR/DR 48/51 48/51 OR/ DR	91 91 TOT 4 4 HI 99 99 TOT	29 29 AST 2 2 EIGHT: 13 13 AST	54 54 PF 5 5 6-2 PF 40 40 PF	11 11 ST 1 1 BIR ST 10 10 ST	35 35 TO 0 0 THDAT TO 26 26 TO	5 114/3.5 5 114/3.5 BLK PTS/AVE 1 12/6.0 1 12/6.0 E: 4/12/80 BLK PTS/AVE 1 84/2.5 1 84/2.5 BLK PTS/AVE	#5 LAC SIGNED AS SEASON 2000 Totals PLAYOFFS 2000 Totals #7 TOF	A FRE G 3 G 1 1 XA SU	AGENT E AGENT 12 12 M 1 1 1 1 BER	SMITH ON JULY 24 FGM-A 2-3 FGM-A 0-0 0-0	MI 4, 2000. PCT .667 PCT VI	3FGM-A 0-1 3FGM-A 0-0 0-0 0-0 Rginia '9	PCT .000 .000 PCT 7	'96 GL FTM-A 1-1 1-1 FTM-A 0-0 0-0	PCT 1.000 1.000 PCT	OR/DR 1/1 1/1 OR/ DR	TOT 2 2 TOT 0 0	AST 1 AST 1 AST	5-7 2 2 PF 0 0	BIR 2 2 ST 0	THDAT 2 2 TO 0	BLK 0 BLK 0 BLK 0	6/74 5/1.7 5/1.7 5 /1.7 PTS/ 0/0 0/0
s (OFFS) Is (ED A FF SON (OFFS) Is	33 33 6 2 2 11KA EEE AGI 6 34 34 6 3 3 3	522 M 38 38 ENT CO M 374 374 M 28 28	41-99 41-99 FGM-A 6-10 6-10 OND NTRACT WI FGM-A 30-72 FGM-A 2-4 2-4 2-4	.414 .414 PCT .600 .600 IH THE CC PCT .417 .417 .417 PCT .500 .500	15-27 15-27 3FGM-A 0-2 0-2 CONN '02 DNNECTICUT 3FGM-A 0-2 0-2	.555 .555 PCT .000 .000 .000 .000 PCT 	17-21 17-21 FTM-A 0-0 0-0 FF MARCH 3, FTM-A 24-41 24-41 FTM-A 0-0 0-0	.809 .809 PCT 2008. PCT .585 .585 PCT 	35/56 35/56 OR/DR 0/4 0/4 OR/DR 48/51 48/51	91 91 TOT 4 4 4 HI 99 99 TOT 7 7	29 29 AST 2 2 EIGHT: 13 13	54 54 PF 5 5 6-2 40 40 PF 2 2	11 11 ST 1 1 BIR ST 10 10 ST 1 1	35 35 TO 0 0 HDAT 26 26 26 TO 1 1	5 114/3.5 5 114/3.5 BLK PTS/AVE 1 12/6.0 1 12/6.0 E: 4/12/80 BLK PTS/AVE 1 84/2.5 1 84/2.5	#5 LAC SIGNED AS SEASON 2000 Totals PLAYOFFS 2000 Totals #7 TOF	CHAR G A FRE G 3 3 G 1 1 1 1 XA SU THE OI G 25	AGENT E AGENT 12 12 M 1 1 1 1 BER	SMITH ON JULY 24 FGM-A 2-3 2-3 FGM-A 0-0 0-0 MIRACLE R FGM-A 7-24	MI 4, 2000. PCT .667 PCT VI	3FGM-A 0-1 0-1 3FGM-A 0-0 0-0	PCT .000 .000 PCT 7	'96 GL FTM-A 1-1 1-1 FTM-A 0-0 0-0	PCT 1.000 1.000 PCT 	OR/DR 1/1 1/1 OR/ DR 0/0	TOT 2 2 TOT 0 0	AST 1 AST 0 0	5-7 2 2 PF 0 0	BIR 2 2 ST 0 0 BIR ST 5	THDAT 2 2 To 0 0 0 0 THDAT	E: 2/ BLK 0 BLK 0 0 FE: 11 BLK 0	6/74 PTS// 5/1.7 5/1.7 PTS// 0/0 0/0 /23/7 PTS// 20/0.
7 Is 7 Is 4 TAN IED A FF SON 8 IS 70FFS 8 Is JANN	33 33 6 2 2 2 11KA 6 34 34 6 3 3 3 10N F 6	522 M 38 38 ENT CO M 374 374 M 28 28 28 ROLA	41-99 41-99 FGM-A 6-10 OND NTRACT WI FGM-A 30-72 FGM-A 2-4 2-4 2-4	.414 .414 PCT .600 .600 UC TH THE CC PCT .417 .417 PCT .500 .500	15-27 15-27 3FGM-A 0-2 0-2 CONN 'O2 CONNECTICUT 3FGM-A 0-2 0-2 3FGM-A 0-0 0-0	.555 .555 PCT .000 .000 .000 .000 PCT 	17-21 17-21 FTM-A 0-0 0-0 FF MARCH 3, FTM-A 24-41 24-41 FTM-A 0-0 0-0 G	.809 .809 PCT 2008. PCT .585 .585 PCT UJARD/F(35/56 35/56 OR/ DR 0/4 0/4 0/4 0/4 0/4 0/4 0/4 0/4 0/4 0/4	91 91 TOT 4 4 4 HI 99 99 TOT 7 7 HI	29 29 AST 2 2 EIGHT: 13 13 AST 1 1	54 54 PF 5 5 6-2 40 40 PF 2 2	11 11 ST 1 1 BIR ST 10 10 ST 1 1	35 35 TO 0 0 HDAT 26 26 TO 1 1 THDAT	5 114/3.5 5 114/3.5 BLK PTS/AVG 1 12/6.0 2 4/12/80 BLK PTS/AVG 1 84/2.5 BLK PTS/AVG 1 84/2.5 BLK PTS/AVG 1 4/1.3 1 4/1.3	#5 LAC SIGNED AS SEASON 2000 Totals PLAYOFFS 2000 Totals #7 TOF ADDED TO SEASON 1999 Totals #14 LA	CHAR G 3 G 1 1 THE OI G 25 25	M 12 12 M 1 1 1 BER RLANDO M 114 114 SUMM	SMITH ON JULY 24 2-3 FGM-A 2-3 FGM-A 0-0 0-0 MIRACLE R FGM-A 7-24 7-24 7-24	MI 4, 2000. PCT .667 PCT VI OSTER ON PCT .292 .292 AL	3FGM-A 0-1 3FGM-A 0-0 0-0 RGINIA '9 JUNE 1, 19: 3FGM-A 1-9	PCT .000 .000 PCT 7 299. PCT .111 .111	'96 GL FTM-A 1-1 FTM-A 0-0 0-0 GL FTM-A 5-10 5-10	PCT 1.000 1.000 PCT JARD PCT .500 .500	OR/DR 1/1 1/1 OR/ DR 0/0 0/0 OR/DR 4/9	HE 2 7 Tot 0 0 HE 13 13	AST 1 1 AST 0 0 EIGHT: 9	5-7 PF 0 0 5-7 PF 14	BIR 2 2 ST 0 0 BIR 5 5 5	THDAT 2 2 TO 0 0 THDAT TO 10	E: 2// BLK 0 0 BLK 0 0 E: 11	6/74 5/1.7 5/1.7 PTS// 0/0 0/0 /23/7 PTS// 20/0. 20/0.

2010 Media Guide | 42

SUN HISTORY

DR TC 4 29 4 29 DR TC 85 10 1 15 96 12 ' DR TC 10	29 26 29 26 HEIGH TOT AS 108 52 15 14 123 66	ST 6 HT: 6 - ST 2	PF 17 17 -0	ST 14 14 Bir	TO 20 20	BLK 1 1 TE: 6/	PTS/AVG 41/1.6 41/1.6 8/84
DR TO 85 10 1 15 96 12 7 DR TO 10	HEIGH TOT AS 108 52 15 14 123 66	HT: 6-	-O PF				
DR TO 85 10 1 15 96 12 7 DR TO 10	TOT AS 108 52 15 14 123 66	ST 1	PF	BIR	THDA	TE: 6/	8/84
85 10 1 15 96 12 7 DR TC 10	108 52 15 14 123 66	2					0/04
85 10 1 15 96 12 7 DR TC 10	108 52 15 14 123 66	2					
1 15 96 12 7 Dr TC 10	15 14 123 66			ST	TO	BLK	PTS/AVG
96 12 ' DR TC 10	123 66	1	62	12	40	14	273/8.0
DR TO 10			12	5	4	0	28/4.0
10	TOT AC		74	17	40	18	301/7.6
			PF	ST	TO	BLK	
	10 1		6	0	3	1	16/5.3
10	10 1		6	0	3	1	16/5.3
	TOT AS	ST I	PF	ST	то	RIK	PTS/AVG
							275/8.9
						-	411/12.1
			56	34			
99 12					79	2	296/9.0
99 12 105 12	122 15		85		79 75	2	296/9.0 454/13 4
99 12 105 12 129 16	122 15 162 16	69	85 87	73	75	7	454/13.4
99 12 105 12 129 16 141 17	122 15 162 16 174 16	69 66	87	73 45	75 58	7 1	454/13.4 435/14.0
99 12 105 12 129 16 141 17 116 15	122 15 162 16 174 16 156 15	69 66 56	87 87	73 45 43	75 58 63	7 1 5	454/13.4 435/14.0 419/12.3
99 12 105 12 129 16 141 17 116 15 1/659 83	122 15 162 16 174 16	69 66 56 64	87	73 45	75 58	7 1	454/13.4 435/14.0 419/12.3 2,290/11.6
99 12 105 12 129 16 141 17 116 15 7659 83 7 DR TC	122 15 162 16 174 16 156 15 832 96	69 66 56 64 ST	87 87 477	73 45 43 276	75 58 63 458	7 1 5 13	454/13.4 435/14.0 419/12.3 2,290/11.6
99 12 105 12 129 16 141 17 116 15 1/659 83 10 R TC 3 18	122 15 162 16 174 16 156 15 832 96 TOT AS	69 66 56 64 ST	87 87 477 PF	73 45 43 276 ST	75 58 63 458 T0	7 1 5 13 BLK	454/13.4 435/14.0 419/12.3 2,290/11.6 PTS/AVG
99 12 105 12 129 16 141 17 116 15 70R TO 3 18 8 24	122 15 162 16 174 16 156 15 832 96 TOT AS 18 41	69 66 56 64 ST 3	87 87 477 PF 23	73 45 43 276 ST 11	75 58 63 458 T0 17	7 1 5 13 BLK 3	454/13.4 435/14.0 419/12.3 2,290/11.6 PTS/AVG 107/13.4
99 12 105 12 129 16 141 17 116 15 1/659 83 1/DR TC 3 18 8 24 6 19	122 15 162 16 174 16 156 15 832 96 TOT AS 18 41 24 23	69 66 56 64 ST 1 3 1	87 87 477 PF 23 11	73 45 43 276 ST 11 6	75 58 63 458 T0 17 20	7 1 5 13 BLK 3 1	454/13.4 435/14.0 419/12.3 2,290/11.6 PTS/AVG 107/13.4 78/9.8
99 12 105 12 129 16 141 17 116 15 1/659 83 107 0000 108 24 6 19 99 21	122 15 162 16 174 16 156 15 832 96 TOT AS 18 41 24 23 19 11	69 66 56 64 ST 1 3 1 5	87 87 477 PF 23 11 11	73 45 43 276 ST 11 6 4	75 58 63 458 T0 17 20 18	7 1 5 13 BLK 3 1 1	454/13.4 435/14.0 419/12.3 2,290/11.6 PTS/AVG 107/13.4 78/9.8 63/12.6
T. Dr t	1 T 9	0 1 HEIG 0t A 28 1	0 1 HEIGHT: 5 0T AST 0 148 28 172	0 1 6 HEIGHT: 5-8 0T AST PF 0 148 72 28 172 90	0 1 6 0 HEIGHT: 5-8 0T AST PF ST 0 148 72 39 28 172 90 42	0 1 6 0 3 HEIGHT: 5-8 BIRTH 0T AST PF ST TO 0 148 72 39 94	0 1 6 0 3 1 HEIGHT: 5-8 BIRTHDATE 0 148 72 39 94 0

#00 TAM	IIKA	WHIT	MORE	ME	MPHIS ST	ATE '99	FO	RWARD)	HE	IGHT:	6-2	BIR	THDA	TE: 6/	5/77
SIGNED A FR	EE AG	ENT CO	ITRACT WIT	H THE CO	NNECTICUT	SUN ON N	MARCH 3, 2	2008.								
SEASON 2008 2009 Totals	G 34 24 58	M 911 376 1,287	FGM-A 160-392 37-127 197-519	PCT .408 .291 .378	3FGM-A 34-108 7-23 41-131	PCT .315 .304 .313	FTM-A 75-96 24-33 99-129	PCT .781 .727 .767	OR/DR 40/121 21/31 61/152	TOT 161 52 313	AST 47 25 72	PF 95 34 129	ST 20 9 29	TO 68 20 88	BLK 13 3 16	PTS/AVG 429/12.6 105/4.4 534/9.2
PLAYOFFS 2008 Totals	G 3 3	M 87 87	FGM-A 12-32 12-32	PCT .375 .375	3FGM-A 0-7 0-7	PCT .000 .000	FTM-A 6-9 6-9	PCT .667 .667	OR/ DR 6/8 6/8	TOT 14 14	AST 6 6	PF 5 5	ST 4 4	TO 8 8	BLK 0 0	PTS/AVG 30/10.0 30/10.0
#43 LE'(BURN '04		FO	RWARD	CENTER	HE	IGHT:	6-0	BIR	THDA	TE: 2/	10/81
ADDED TO TH	IE COI	NNECTIC	UT SUN RO	STER ON	APRIL 25, 20	04.										
SEASON 2004 2005 2006 2007 Totals PLAYOFFS 2004 2005 2006 2007 Totals # 21 BR(G 23 18 29 28 98 G 8 3 3 3 17	M 175 91 211 320 797 M 60 10 11 41 122 WYC	FGM-A 24-38 7-17 25-53 20-52 76-160 FGM-A 7-18 0-2 2-5 6-8 15-29 KOFF	PCT .632 .412 .472 .385 .475 PCT .389 .000 .400 .750 .517 FL	3FGM-A 0-1 0-0 6-10 0-4 6-15 3FGM-A 0-0 0-0 1-1 1-1 2-2 0RIDA STA	PCT .000 .000 .400 PCT 1.000 1.000 1.000	FTM-A 20-26 10-20 7-13 18-25 55-84 FTM-A 3-4 2-2 0-0 3-3 8-9 F0	PCT .769 .500 .538 .720 .654 PCT .750 1.000 .888 RWARD	0R/DR 22/21 10/7 20/35 27/50 79/113 0R/ DR 8/11 0/1 3/1 5/5 16/18	TOT 43 17 55 77 192 TOT 19 1 4 10 34	AST 7 3 17 11 38 AST 1 0 0 2 3 3	PF 16 16 23 44 99 PF 4 0 0 5 9 6-1	ST 8 2 5 8 23 ST 0 0 0 0 0 0 0 0 0 0 8 IR	TO 12 14 15 19 60 TO 3 1 1 3 8 THDA	BLK 2 0 6 8 BLK 1 1 1 4 (E: 3/3)	PTS/AVG 68/3.0 24/1.3 63/2.2 58/2/1 213/2.2 PTS/AVG 17/2.1 2/0.7 5/1.7 16/5.3 40/2.3
SELECTED B	Y THE	ORLAND	0 MIRACLE	IN THE S	ECOND ROUI	ND (26TH	OVERALL)	OF THE 2	2001 DRAFT.							
SEASON 2001 2002 2003 2004	G 32 32 34 IR	M 648 514 755	FGM-A 41-125 31-95 55-142	PCT .328 .326 .387	3FGM-A 6-37 14-50 20-70	PCT .162 .280 .286	FTM-A 20-28 5-7 26-36	PCT .714 .714 .722	OR/DR 48/74 28/62 48/98	TOT 122 90 146	AST 37 32 35	PF 91 71 109	ST 26 19 33	TO 50 30 39	BLK 15 18 19	PTS/AVG 108/3.4 81/2.5 156/4.6
2004 2005 Totals PLAYOFFS 2003 2004	IR 34 132 G 4 IR	596 2,513 M 89	35-88 162-450 FGM-A 7-16	.398 .360 PCT .438	22-52 62-209 3FGM-A 1-6	.423 .297 PCT .167	13-20 64-91 FTM-A 3-4	.650 .703 PCT .750	25/70 149/304 OR/ DR 3/9	95 453 TOT 12	35 139 AST 5	82 353 PF 11	13 91 ST 2	28 147 TO 2	9 61 BLK 1	105/3.1 450/3.4 PTS/AVG 18/4.5
2004 2005 Totals	8 12	109 198	5-12 12-28	.417 .429	4-10 5-16	.400 .313	4-6 7-10	.667 .700	3/12 6/21	15 27	3 8	13 24	1 3	5 7	2 3	18/2.3 36/3.0

SUN HISTOR

ConnecticutSun.com

ALL-TIME COLLEGE COUNTRY ROSTER

All players who have played in a regular season game for the Sun/Miracle.

ARKANSAS Lauren Ervin

AUBURN Le'Coe Willingham

AUSTRALIA (2)

Erin Phillips Laura Summerton

BOSTON COLLEGE Brooke Queenan

BRAZIL (2) Cintia dos Santos Erika de Souza

BRIGHAM YOUNG Ambrosia Anderson

CENTRAL FLORIDA Tari Phillips

CONNECTICUT (7)

Svetlana Abrosimova Asiha Jones Rebecca Lobo Tamika Raymond Nykesha Sales Ketia Swanier Barbara Turner

CZECH REPUBLIC

Romana Hamzova

DEPAUL Tawona Alhaleem

DUKE Chante Black

DUQUESNE Candace Futrell

FLORIDA STATE **Brooke Wyckoff**

GEORGE MASON Jennifer Derevjanik

GEORGIA (2) Kiesha Brown Cori Chambers

Kisha Ford GREECE **Evanthia Maltsi**

GEORGIA TECH

ILLINOIS STATE Kristi Cirone

KANSAS Jaclvn Johnson

KANSAS STATE Megan Mahoney

KENTUCKY Tiffany (Wait) McCain

LATVIA Anete Jekabsone-Zogota

LSU (2) Cornelia Gayden **Elaine Powell**

MARTINIQUE Sandrine Gruda

MARYLAND Jessie Hicks

MEMPHIS Tamika Whitmore

MERCER Andrea Congreaves

MICHIGAN STATE Kristen Rasmussen

MIDDLE TENNESSEE Amber Holt

MINNESOTA Lindsay Whalen

MISSISSIPPI Yolanda Moore

MISSISSIPPI STATE (2) LaCharlotte Smith

Tan White

NEBRASKA **Danielle Page**

OHIO STATE (2) Courtney Coleman Adrienne Johnson

OLD DOMINION Clarisse Machanguana

PENN STATE Jessica Brungo

POLAND Margo Dydek

PURDUE (2) Katie Douglas Jannon Roland

RUTGERS Davalyn Cunningham

ST. EDWARD'S Taj McWilliams-Franklin

ST. JOSEPH'S Debbie Black

SOUTH CAROLINA Shannon Johnson

TEMPLE Kamesha Hairston

TENNESSEE Carla McGhee

TEXAS Jamie Carey

VANDERBILT Sheri Sam

VIRGINIA (2) Wendy Palmer-Daniel Tora Suber

VIRGINIA TECH Kerri Gardin

WISCONSIN Jolene Anderson

SUN BY THE NUMBERS

Player

Player	Number	Years
Tamika Whitmore	00	2008-2009
Clarisse Machanguana	00	2002
Amber Holt		
Brooke Queenan	2	2006
Andrea Congreaves	3	1999
Wendy Palmer-Daniel	3	2002-2004
Kiesha Brown	4	2009
Kisha Ford	5	1999
Elaine Powell		
LaCharlotte Smith	5	2000
Jannon Roland	6	2000
Sadrine Gruda	7	2008-Present
Jessie Hicks	7	2003
Tora Suber		
Evanthia Maltsi	9	2007
Jamie Carey	10	2005-2008
Anete Jekabsone-Zogota .	10	2009-Present
Carla McGhee	10	1999-2002
Ketia Swanier	11	2008
Taj McWilliams-Franklin		
Margo Dydek		
Candace Futrell	12	2004
Tiffany (Wait) McCain	12	2000-2002
Lindsay Whalen		
Shannon Johnson		
Laura Summerton	14	2005-2006
Courtney Coleman		
Romana Hamzova		
Asjha Jones		
Tan White		
Kamesha Hairston		
Brooke Wyckoff	21	2001-2005

Player	Number	rears
Barbara Turner	22	2008-2009
Jessica Brungo	22	2004-2006
Jessie Hicks		
Cori Chambers	23	2007
Debbie Black	24	2003-2004
Cornelia Gayden		
Megan Mahoney		
Tari Phillips		
Svetlana Abrosimova	25	2008
Kristi Cirone		
Cintia dos Santos	28	2000-2002
Adrienne Johnson	31	1999-2003
Erin Phillips		
Katie Douglas		
Jolene Anderson		
Ambrosia Anderson	33	2006
Chante Black		
Jaclyn Johnson	33	2001
Yolanda Moore		
Tamika Raymond		
Jen Derevjanik		
Megan Mahoney		
Kerri Gardin		
Erika de Souza		
Nykesha Sales		
Le'Coe Willingham		
Tawona Alhaleem		
Lauren Ervin		
Davalyn Cunningham		
Rebecca Lobo		
Elaine Powell		
Danielle Page		
Kristen Rasmussen		
Sheri Sam	55	1999

Number

Years

ConnecticutSun com

N HISTO

ALL-TIME COACHING RECORDS

143-95

17-14

(2002)

16-16

44-52

1-2

(1999-2001)

*Playoff Record

DEE BROWN

CAROLYN PECK

ALL-TIME

SCOTT HAWK (2003-present)

VALERIE STILL (2002)

MICHAEL PECK (2001)

RICK STUKES (1999-00)

VONN READ (2002)



Coach Mike Thibault

CONNECTICUT SUN ALL-TIME AWARDS AND RECOGNITIONS

2009 PLAYER OF THE WEEK

Asiha Jones – July 27th Sandrine Gruda – August 24th

2008

TEAM



Lindsay Whalen, All-WNBA First Team

ConnecticutSun com

ALL-WNBA SECOND TEAM Asiha Jones

ALL-WNBA FIRST

Lindsav Whalen

ALL-ROOKIE TEAM Amber Holt

PEAK PERFORMER Lindsav Whalen

Mike Thibault

MIKE THIBAULT (2003-PRESENT)

Dee Brown

.601

.548*

.500

.458

.333*

BERNADETTE MATTOX (2003-present)

CHARLENE THOMAS-SWINSON (1999-01)

ASSISTANT COACHES

PLAYER OF THE WEEK Lindsay Whalen – May 26th Asjha Jones – June 30th Lindsay Whalen – July 14th



2007

EASTERN CONFERENCE ALL-STARS Katie Douglas Asiha Jones

PLAYER OF THE WEEK

Asiha Jones – June 6th Lindsay Whalen - July 23rd Katie Douglas – July 30

ALL-WNBA SECOND TEAM Katie Douglas

ALL-DEFENSIVE FIRST TEAM Katie Douglas

ALL-DEFENSIVE SECOND TEAM Margo Dydek

2006

EASTERN CONFERENCE ALL-STARS Katie Douglas Nykesha Sales Margo Dvdek Lindsay Whalen Tai McWilliams-Franklin

ALL-STAR GAME MVP Katie Douglas

PLAYER OF THE WEEK Tai McWilliams-Franklin – July 24th Tai McWilliams-Franklin – August 7th

COACH OF THE YEAR Mike Thibault

ALL-WNBA FIRST TEAM Katie Douglas

ALL-WNBA SECOND TEAM Tai McWilliams-Franklin

ALL-DEFENSIVE FIRST TEAM Katie Douglas

ALL-DEFENSIVE SECOND TEAM Margo Dvdek

2005

EASTERN CONFERENCE ALL-STARS Taj McWilliams-Franklin Nykesha Sales

PLAYER OF THE WEEK Taj McWilliams-Franklin – June 13th Lindsay Whalen – June 27th Katie Douglas – August 15th

ALL-WNBA SECOND TEAM Tai McWilliams-Franklin

ALL-DEFENSIVE FIRST TEAM Katie Douglas

ALL-DEFENSIVE SECOND TEAM Tai McWilliams-Franklin

KIM PERROT SPORTSMANSHIP AWARD Tai McWilliams-Franklin

OFF SEASON COMMUNITY ASSIST AWARD Lindsay Whalen

2004

WNBA ALL-STARS Tai McWilliams-Franklin Nvkesha Sales Lindsay Whalen

PLAYER OF THE WEEK

Nvkesha Sales – June 27th

ALL-WNBA SECOND TEAM Nykesha Sales

MOST IMPROVED PLAYER Wendy Palmer-Daniel

OFF SEASON COMMUNITY ASSIST AWARD Nvkesha Sales

2003

EASTERN CONFERENCE ALL-STARS Shannon Johnson Nykesha Sales

OFF SEASON COMMUNITY ASSIST AWARD Nvkesha Sales

2002

EASTERN CONFERENCE ALL-STARS Shannon Johnson Nykesha Sales

PLAYER OF THE WEEK Shannon Johnson-June 9th Nykesha Sales-June 23rd

ALL-WNBA SECOND TEAM Shannon Johnson

2001

EASTERN CONFERENCE ALL-STARS Taj McWilliams-Franklin Nykesha Sales

HOMETOWN HERO AWARD Adrienne Johnson

2000

EASTERN CONFERENCE ALL-STARS Tai McWilliams-Franklin Shannon Johnson Nvkesha Sales

ALL-WNBA SECOND TEAM Shannon Johnson

1999

EASTERN CONFERENCE ALL-STARS Tai McWilliams-Franklin Shannon Johnson Nvkesha Sales

ALL-WNBA SECOND TEAM Shannon Johnson

2010 Media Guide | 45

COACH OF THE YEAR

Mike Thibault Coach of the Year. 2008

Carolyn Peck

Asjha Jones – July 28th

ALL-TIME DRAFT PICKS

		1999 EXPA	NSION DRAFT			2004 V	VNBA DRAFT
OUND	PICK	PLAYER	COUNTRY/TEAM/SCHOOL	ROUND	PICK	PLAYER	COUNTRY/TEAM/SCHOOL
	2	Andrea Congreaves	Charlotte Sting	1	4	Lindsay Whalen	Minnesota
	4	Kisha Ford	New York Liberty	2	16	Jessica Brungo	Penn State
3	6	Yolanda Moore	Houston Comets	2	24	Ugo Oha	George Washington
4	8	Adrienne Johnson	Cleveland Rockers	3	29	Candace Futrell	Duquesne
		1999 WI	NBA DRAFT			2005 V	VNBA DRAFT
ROUND	PICK	PLAYER	COUNTRY/TEAM/SCHOOL	ROUND	PICK	PLAYER	COUNTRY/TEAM/SCHOOL
1	8	Tari Phillips	Colorado Xplosion (ABL)	1	8	Katie Feenstra	Liberty
2	20	Sheri Sam	San Jose Lasers (ABL)	2	21	Erin Phillips	Australia
3	32	Taj McWilliams-Franklin	Philadelphia Rage (ABL)	3	34	Megan Mahoney	Kansas State
4	44	Carla McGhee	Atlanta Glory (ABL)				
ļ.	50	Elaine Powell	Portland Power (ABL)				VNBA DRAFT
_				ROUND	PICK	PLAYER	COUNTRY/TEAM/SCHOOL
			NBA DRAFT	2	28	Debbie Merrill	Ohio State
ROUND	PICK	PLAYER	COUNTRY/TEAM/SCHOOL	3	42	Marita Payne	Auburn
1	4	Cintia dos Santos	Brazil			2007 1	VNBA DRAFT
2	20	Jannon Roland	New England Blizzard (ABL)	DOUND	DIOK		
3	36	Shawnetta Stewart	Rutgers	ROUND		PLAYER	COUNTRY/TEAM/SCHOOL
1	52	Romana Hamzova	Czech Republic	1	12	Kamesha Hairston	Temple
		2001 147		1	13	Sandrine Gruda	France
			NBA DRAFT	2	26	Cori Chambers	Georgia
ROUND	PICK	PLAYER	COUNTRY/TEAM/SCHOOL	3	39	Kiera Hardy	Nebraska
1	10	Katie Douglas	Purdue			2008 1	VNBA DRAFT
2	26	Brooke Wyckoff	Florida State	ROUND	PICK	PLAYER	COUNTRY/TEAM/SCHOOL
3	42	Jaclyn Johnson	Kansas	1	9	Amber Holt	Middle Tennessee State University
4	58	Anne Thorius	Denmark	1	3 12	Ketia Swanier	University of Connecticut
		2002 14/1	NBA DRAFT	2	23	Jolene Anderson	University of Wisconsin
ROUND	PICK	PLAYER	COUNTRY/TEAM/SCHOOL	3	23 37	Lauren Ervin	University of Arkansas
2	23	Davalyn Cunningham		3	37		University of Alkansas
2 3	23 39	Saundra Jackson	Rutgers Mississippi			2009 V	VNBA DRAFT
3	55	Tomeka Brown	Ohio State	ROUND	PICK	PLAYER	COUNTRY/TEAM/SCHOOL
+	00	TUITIERA DIUWII	Unit State	1	10	Chante Black	Duke
		2003 DISP	ERSAL DRAFT	2	17	Lyndra Littles	Virginia
ROUND	PICK	PLAYER	COUNTRY/TEAM/SCHOOL	3	36	Alba Torrens	Spain
	6	Debbie Black	Miami Sol	<u> </u>			
							VNBA DRAFT
	DIG!		NBA DRAFT	ROUND	PICK	PLAYER	COUNTRY/TEAM/SCHOOL
ROUND	PICK	PLAYER	COUNTRY/TEAM/SCHOOL	1	1	Tina Charles	University of Connecticut
2	13	Courtney Coleman	Ohio State	1	7	Danielle McCray	University of Kansas
3	34	Lindsey Wilson	Iowa State	2	15	Allison Hightower	Louisiana State University
				3	27	Johannah Leedham	Franklin Pierce College



trade the previous day.

second round selection in the 2011 WNBA Draft.









Tamika Ravmond







SUN HISTOR

Barbara Turner

APRIL 16, 2005: The Sun acquire Margo Dydek from the San Antonio Silver Stars in exchange for Katie Feenstra and the Sun's first-round pick in the 2006 Draft.

MARCH 25, 2004: The Connecticut Sun acquire former UConn star Asiha Jones from the Washington Mystics for the eighth pick in the 2004 Draft in a three-way trade that also involves the Phoenix Mercury.

JANUARY 28, 2004: The Sun trade four-time WNBA All-Star point guard Shannon Johnson along with their second- and third-round picks (21 and 34, respectively) in the 2004 WNBA Draft to San Antonio for the Silver Stars' 4th, 16th and 29th picks. The Sun used the 4th pick to select point guard Lindsay Whalen.

JANUARY 6, 2004: The Connecticut Sun trade the eighth pick in the WNBA Dispersal Draft to the Houston Comets for the second-round pick (24th overall) in the collegiate draft.

FEBRUARY 14, 2003: The Connecticut Sun acquire Rebecca Lobo from the Houston Comets for the Sun's second-round pick in the 2003 WNBA Draft.

JULY 8, 2002: The Orlando Miracle acquire Wendy Palmer from the Detroit Shock for Elaine Powell.

APRIL 18, 2002: The Orlando Miracle acquire Clarisse Machanguana from the Charlotte Sting for the Miracle's first-round pick (7th overall) in the 2002 WNBA Draft.





Rebecca Lobo



Wendy Palmer







2010 Media Guide | 47

Margo Dydek



Lindsav Whalen



APRIL 7, 2010: The Sun trade guard/forward Amber Holt and center Chante Black to the Tulsa Shock for the Shock's first round selection (7th overall) in the 2010 WNBA Draft and Tulsa's

JANUARY 12, 2010: The Sun trade All-Star point guard Lindsay Whalen and the second overall pick in the 2010 WNBA Draft to the Minnesota Lynx in exchange for Renee Montgomery and the No. 1 pick in 2010.

APRIL 8, 2010: Connecticut acquires Kelsey Griffin from the Minnesota Lynx in exchange for its

first round pick in the 2011 WNBA Draft and Tulsa's second round pick in 2011, received in a

MARCH 14, 2008: The Sun trade forward Kristen Rasmussen to the Minnesota Lynx for forward Tamika Raymond as well as the option to trade second-round picks in the 2009 WNBA Draft.

MARCH 6, 2008: Connecticut trades guard Megan Mahoney to the Houston Comets for guard/ forward Barbara Turner.

FEBRUARY 19, 2008: The Sun trade veteran guard Katie Douglas to the Indiana Fever for forward Tamika Whitmore, the rights to guard Jessica Foley and the Fever's first-round selection (12th overall) in the 2008 WNBA Draft.

FEBRUARY 21, 2007: The Sun trade five-time All-Star Taj McWilliams-Franklin to the Los Angeles Sparks in exchange for Erika de Souza and the Sparks' first pick (12th overall) in the 2007 WNBA Draft.

SUN HISTORY

2009 TEAM PHOTO



2009 REGULAR SEASON STATISTICS

															_		
			- FIELD GO	DALS –	-3-POIN	T FG –	– FREE TH	ROWS -	– REBO) OUNDS -	-						
PLAYER	GP-S	MIN	FGM-A	FG%	FGM-A	FG%	FTM-A	FT%	OFF	DEF	TOT	AST	PF-DQ	STL	TO	BLK	PTS/AVG
Jones	23-23	727	159-339	.469	5-1	.313	61-80	.763	43	93	136	56	79-1	20	49	13	384/16.7
Gruda	26-25	810	151-323	.467	0-0	_	48-86	.558	66	99	165	35	86-2	23	68	41	350/13.5
Whalen	34-34	1000	141-328	.430	22-83	.265	115-129	.891	40	116	156	156	87-0	43	63	5	419/12.3
White	30-15	659	97-247	.393	49-130	.377	42-50	.840	21	61	82	66	73-1	35	37	9	285/9.5
Jekabsone-	27-16	644	97-234	.415	39-99	.394	22-28	.786	12	66	78	59	61-1	9	48	0	255/9.4
Zogota																	
Phillips	32-18	740	86-225	.382	34-116	.293	52-64	.813	30	73	103	66	52-0	43	43	3	258/8.1
Holt	23-7	380	40-123	.325	13-50	.260	44-53	.830	13	61	74	44	39-0	9	14	2	137/6.0
Gardin	33-23	596	58-159	.365	10-39	.256	54-89	.607	54	89	143	39	57-0	25	38	24	180/5.5
Whitmore	24-1	376	37-127	.291	7-23	.304	24-33	.727	21	31	52	25	34-0	9	20	3	105/4.4
Turner	7-0	144	8-39	.205	4-25	.160	8-10	.800	4	11	15	14	12-0	5	4	0	28/4.0
Brow	34-0	393	47-123	.382	18-54	.333	18-22	.818	9	46	55	38	35-0	13	29	3	130/3.8
Black	33-8	428	35-92	.380	0-1	.000	27-43	.628	41	66	107	6	54-1	13	25	27	97/2.9
Ervin	8-0	56	8-17	.471	0-0		0-2	.000	4	9	13	0	5-0	1	2	0	16/2.0
Cirone	4-0	23	2-5	.400	1-3	.333	2-3	.667	0	5	5	4	3-0	2	0	0	7/1.8
SUN	34 -	6975	966-2381	.406	202-639	.316	517-692	.747	358	826	1184	608	677-6	250	453	130	2651/78.0
OPPONENTS	34 -	6975	953-2236	.426	157-488	.322	591-746	.792	329	945	1274	525	684-7	248	549	125	2654/78.1

																		_	CARE	ER HI	GHS -	_	
	-	- SIN	GLE-(GAME	HIGH	IS —	-			— A	VERA	ge per	GAM	E —			(C	=SET,	T=T	ED TH	IIS SE	ASO	1)
PLAYER	MIN	REB	AST	ST	TO	BL	PTS	M	IN	REB	AST	STL	TO	BLK	PTS		FG	FGA	FT	FTA	REB	AST	PTS
Jones	39	12	5	3	6	2	28	31	.6	5.9	2.4	0.87	2.1	0.57	16.7	1	13T	22C	9	13	12T	7	31
Gruda	41	12	4	3	7	4	24	31	.2	6.3	1.3	0.88	2.6	1.58	13.5	1	2C	21C	8C	9C	12C	4T	24C
Whalen	41	12	9	5	5	1	22	29	.4	4.6	4.6	1.26	1.9	0.15	12.3		13	18	13	16	12C	13	33
White	33	8	6	5	4	1	20	22	.0	2.7	2.2	1.17	1.2	0.30	9.5		10	19	11	13	10	7	26
Jekabsone-	37	7	7	1	6	0	23	23	.9	2.9	2.2	0.33	1.8	0.00	9.4		9C	17C	3C	7C	7C	7C	23C
Zogota																							
Phillips	32	6	7	5	4	1	19	23	.1	3.2	2.1	1.34	1.3	0.09	8.1		6T	12C	5	7	8	7C	19T
Holt	25	8	5	2	3	1	18	16	i.5	3.2	1.9	0.39	0.6	0.09	6.0		7	14	6C	6C	8T	8	19
Gardin	29	13	7	2	4	4	23	18	.1	4.3	1.2	0.76	1.2	0.73	5.5		9C	13C	6C	10C	14	7C	23C
Whitmore	34	8	2	4	5	1	16	15	.7	2.2	1.0	0.38	0.8	0.13	4.4		11	23	12	13	15	5	29
Turner	24	5	5	2	2	0	7	20	1.6	2.1	2.0	0.71	0.6	0.00	4.0		6	13	8	9	9	7	18
Brown	22	5	5	2	3	1	11	11	.6	1.6	1.1	0.38	0.9	0.09	3.8		6	10	8	8	9	11	18
Black	26	9	1	2	3	3	11	13	0.1	3.2	0.2	0.39	0.8	0.82	2.9		5C	8C	4C	4C	90	1C	11C
Ervin	12	3	0	1	1	0	8	7	0	1.6	0.0	0.13	0.3	0.00	2.0		4C	6C	0C	2C	3C	0C	8C
Cirone	8	3	2	2	0	0	3	5	.8	1.3	1.0	0.50	0.0	0.00	1.8		1C	3C	2C	20	3C	2C	3C
SUN	250	48	30	12	26	8	98	20	5.1	34.8	17.9	7.35	13.3	3.82	78.0		39	88C	35	47	53	30C	110
OPPONENTS	250	49	26	14	22	9	95	20	5.1	37.5	15.4	7.29	16.1	3.68	78.1		43	96	33T	44	51	30	111

SUN 2009 GAME-BY-GAME STATISTICS

DATE	OPPONENT	TEAM/OPP	номе	ROAD	TOTAL	HIGH Scoring	HIGH REBOUNDS	HIGH ASSISTS	OPPONENT Scoring	ATT.
Jun 6 Jun 7	WASHINGTON @New York	L 70-82 W 66-57	0-1 0-1	0-0 1-0	0-1 1-1	Jones-22 Whalen-14	Whalen-6 Whalen-12	Whalen-4 Whalen-2 Whitmore-2 Brown-2 Cirone-2	Coleman-16 Christon-13	7,191 13,397
Jun 14 Jun 16	ATLANTA @Chicago	L 62-67 L 75-78	0-2 0-2	1-0 1-1	1-2 1-3	Whalen-16 Jones-16 Whitmore-16	Black-9 Jones-5	Whalen-5 Whalen-8	Lyttle-20 Perkins-25	6,429 2,396
Jun 19 Jun 21	CHICAGO SAN ANTONIO	W 91-61 W 71-58	1-2 2-2	1-1 1-1	2-3 3-3	Jones-17 Jones-19	Gardin-11 Black-8 Turner-3 Whalen-3	Gardin-7 Jones-3	Toliver-14 Young-22	5,892 6,928
Jun 27 Jul 2	ATLANTA @Indiana	W 82-68 L 53-67	3-2 3-2	1-1 1-2	4-3 4-4	Jones-24 Whalen-11	Jones-12 Black-8 White-3 Whalen-3	Whalen-5 Brown-3 Sutton-Brown-14	Castro Marques-16 Douglas-14	6,264 6,468
Jul 5	@Detroit	W 95-92(0T)	3-2	2-2	5-4	Gruda-23	Gardin-6 Gruda-6	Jones-5	Smith-28	6,981
Jul 7	@Atlanta	L 67-72	3-2	2-3	5-5	Jones-14 White-14	Gruda-6 Jones-6 White-6	Brown-4	Holdsclaw-19	6,225
Jul 11 Jul 14	DETROIT LOS ANGELES	L 77-79(OT) W 82-71	3-3 4-3	2-3 2-3	5-6 6-6	Jones-23 Jones-24	Jones-10 Gruda-6 Whalen-5	Whalen-3 Jones-5	Smith-25 Milton-Jones-19	6,342 6,612
Jul 17	@San Antonio	W 72-64	4-3	3-3	7-6	Jones-17	Gruda-7 Whalen-7	Jones-5 Whalen-5	Hammon-24	9,524
Jul 19	INDIANA	W 67-61	5-3	3-3	8-6	Whalen-15	Gruda-9	Whalen-6 Hoffman-15	Douglas-15	6,517
Jul 22 Jul 28	SACRAMENTO PHOENIX	W 83-75 L 80-95	6-3 6-4	3-3 3-3	9-6 9-7	Jones-28 Jekabsone-15	Jones-10 Whalen-8	Phillips-7 Holt-4 Whalen-4	Powell-18 Pondexter-29	5,675 7,739
Jul 30	@Indiana	L 85-94(OT)	6-4	3-4	9-8	Jones-21	Gruda-10	Holt-3 Jones-3 Gruda-3 Whalen-3 Jekabsone-3	Douglas-32	6,538
Aug 1 Aug 2 Aug 7	@Chicago @Detroit @Minnesota	L 72-84 W 83-65 L 88-95	6-4 6-4 6-4	3-5 4-5 4-6	9-9 10-9 10-10	White-16 Whalen-22 Gruda-21 Jones-6	White-6 Gruda-8 Gruda-6	Jekabsone-6 Whalen-4 Jekabsone-7	Dupree-23 Nolan-20 Montgomery-24	3,071 7,814 8,134
Aug 9 Aug 13 Aug 14 Aug 19 Aug 21 Aug 22	WASHINGTON SEATTLE @Washington NEW YORK @New York MINNESOTA	W 96-67 W 64-53 L 89-91(20T) W 74-69 L 83-85(0T) W 98-94	7-4 8-4 9-4 9-4 10-4	4-6 4-7 4-7 4-8 4-8	11-10 12-10 12-11 13-11 13-12 14-12	Whalen-16 Gruda-14 Jones-23 Whalen-20 Gruda-24 Gruda-21 Whalen-21	Holt-8 Jones-10 Gruda-10 Whalen-10 Gruda-12 Gruda-9	Whalen-5 Whalen-7 Whalen-5 White-6 Whalen-7 Whalen-8	Beard-18 Wright-13 Beard-26 Kraayeveld-13 Christon-23 Humphrey-21 Wiggins-21	6,528 6,983 9,738 6,050 9,355 7,803
Aug 25 Aug 27 Aug 29	DETROIT @Seattle @Phoenix	L 70-90 L 74-86 L 84-95	10-5 10-5 10-5	4-8 4-9 4-10	14-13 14-14 14-15	Gruda-19 Whalen-18 Jekabsone-23	Gardin-7 Gardin-8 Gardin-13 Gardin-3 Whalen-3	Whalen-8 Whalen-5 Brown-3	Smith-19 Bird-21 Taurasi-21	6,811 6,588 9,977
Aug 30 Sep 1	@Los Angeles @Sacramento	L 81-91 L 70-90	10-5 10-5	4-11 4-12	14-16 14-17	Jekabsone-21 Gruda-13 White-13	Gruda-7 Gruda-5 Phillips-3	Whalen-9 Brown-3 Jekabsone-3	Thompson-21 Brunson-32	11,072 6,015
Sep 4 Sep 11	NEW YORK @Atlanta	W 88-85(OT) L 64-88	11-5 11-5	4-12 4-13	15-17 15-18	Jekabsone-23 Gruda-16	Jekabsone-7 Gruda-6	Whalen-7 Jekabsone-2 White-2 Whalen-2 Phillips-2	Christon-22 McCoughtry-18	6,685 8,644
Sep 13	INDIANA	W 95-85	12-5	4-13	16-18	Gardin-23	Gardin-8	Phillips-7	Catchings-13 Murphy-13 Dixon-13 Davenport-13	9,047

TEAM NOTES:

• Asjha Jones represents the Eastern Conference at the 2009 WNBA All-Star Game, held at Mohegan Sun Arena.

- Lindsay Whalen became the 12th player in league history to reach 900 career assists during a victory over Seattle (8/13).
- Asjha Jones set a record with 18 consecutive games scoring in double-figures. The streak began on June 16th and ended on August 13th.
- The Sun endured its first losing season and failed to make the playoffs for the first time since relocating to Connecticut in 2003.

SUN HISTORY

2009 SUN STARTING LINEUPS

GUARD	GUARD	FORWARD	FORWARD	CENTER	RECORD
Whalen	Phillips	Gardin	Jones	Black	4-4
Whalen	Phillips	Gardin	Jones	Whitmore	1-0
Whalen	Phillips	Gardin	Jones	Gruda	0-3
Whalen	Phillips	Holt	Jones	Gruda	4-2
Whalen	White	Jekabsone-Zogota	Jones	Gruda	3-2
Whalen	White	Jekabsone-Zogota	Gardin	Gruda	3-7
Whalen	White	Jekabsone-Zogota	Holt	Gruda	1-0
Whalen	Holt	Jekabsone-Zogota	Gardin	Gruda	1-0

GAMES MISSED TO INJURIES:

Amber Holt (right hand fracture), 11 games, 6/6-7/11; Tamika Whitmore (right knee injury), 10 games, 7/11-8/7; Chante Black (left elbow sprain), 1 game, 6/27; Asjha Jones (left Achilles strain), 11 games, 8/19-9/13

CONNECTICUT SUN MISCELLANEOUS STATISTICS

	RECORD	HOME	ROAD	ОТ	
	NEGOND	HOME	NUAD	01	
OVERALL	16-18	12-5	4-13	2-4	
EASTERN	10-12	7-4	3-8	2-4	
WESTERN	6-6	5-1	1-5		

TEAM WINNING & LOSING STREAKS

	OVERALL	НОМЕ	ROAD
	Win - 1	Win - 2	Loss - 8
Long:	Win - 4	Win - 4	Win - 1
	Loss - 5	Loss - 2	Loss - 8
Last:	Win - 09/13 vs IND 95-85	Win - 09/13 vs IND 95-85	Win - 08/02 @ DET 83-65
	Loss - 09/11 @ ATL 64-88	Loss - 08/25 vs DET 70-90	Loss - 09/11 @ ATL 64-88

	WON	1	LOS	Г	OF	FEN	ISE		V	IS O	PP		H	OME	AT	TEN	DAN	ICE					
May	0		0		70	+ 13	-14		.50)0+7	'-10			17		G	ame	S					
June	4		3		7	70< 3-4			.50)0< 8	8-7			115	,496	Т	otal						
July	5		5		DE	DEFENSE 70+ 6-16								6,79)4	A	vera	ge					
August	5		8		70	70+ 6-16								9,04	7	Н	igh						
					70	70+ 6-16 70< 10-2																	
	S 1	2	3	4	5	6	7		9	10		12	13	14	15	16	17	18	19	20	21	22	23
MARGINS Won By: Lost By:	\$ 1	3	3 2 1 26	4 1	1 2	6 1 29	7 1 30	2 1	9 1 1 32	1	11 2 3 34	12 35	1	14 1 1 37		16 39	17	18 1	19 2 42	20	21	22	23

AT START OF:	OVERALL	HOME	ROAD	FG%	OVERALL	HOME	ROAD
2nd Qtr. Ahead:	7-2	5-1	2-1	-44%	11-16	7-5	4-11
Behind:	7-16	5-4	2-12	45-49%	4-2	4-0	0-2
Tied:	2-0	2-0	0-0	50-54%	0-0	0-0	0-0
3rd Qtr. Ahead:	9-2	8-1	1-1	55-59%	1-0	1-0	0-0
Behind:	6-15	4-3	2-12	+60%	0-0	0-0	0-0
Tied:	1-1	0-1	1-0				
4th Qtr. Ahead:	12-3	9-1	3-2				
Behind:	4-13	3-4	1-9				
Tied	0-2	0_0	0-2				


2009 GAME HIGHS

PLAYER	MINUTES	FIELD	FREE		REBOUNDS	TOTAL	12121220	STEVI S	TURNOVERS	BLOCKED Shots	POINTS
CHANTE	26C JUL. 11 VS DET	5C JUN. 21 VS S.A.	4C AUG. 22 VS MIN	5C JUN. 21 VS S.A.	6C JUN. 14 VS ATL	9C JUN. 14 VS ATL	1C(6) SEP. 4 VS N.Y.	2C(2) AUG. 1 @ CHI	3C(2) SEP. 1 @ SAC	3C(2) AUG. 22 VS MIN	11C JUN. 21 VS S.A.
KIESHA BROWN	22 SEP. 13 VS IND	4 (4) SEP. 1 @ SAC	3 JUN. 16 @ CHI	2T JUL. 28 VS PHOE	4 (3) AUG. 1 @ CHI	5 AUG. 1 @ CHI	5 SEP. 13 VS IND	2 (2) JUL. 7 @ ATL	3 (2) SEP. 13 VS IND	1T(3) AUG. 30 @ L.A.	11 (2) SEP. 1 @ SAC
KRISTI CIRONE	8C(2) JUN. 16 @ CHI	1C(2) JUN. 14 VS ATL	2C JUN. 16 @ CHI	00	3C JUN. 6 VS WASH	3C JUN. 6 VS WASH	2C JUN. 7 @ N.Y.	2C JUN. 6 VS WASH	OC	OC	3C JUN. 6 VS WASH
LAUREN ERVIN	12C JUN. 19 VS CHI	4C JUN. 19 VS CHI	OC JUN. 27 VS ATL	1C(4) JUN. 21 VS S.A.	2C(3) JUN. 7 @ N.Y.	3C JUN. 7 @ N.Y.	OC	1C JUN. 27 VS ATL	1C(2)	OC	8C JUN. 19 VS CHI
KERRI GARDIN	29C(2) SEP. 13 VS IND	9C SEP. 13 VS IND	6C AUG. 29 @ PHOE	6 AUG. 29 @ PHOE	9C JUN. 19 VS CHI	13 AUG. 29 @ PHOE	7C JUN. 19 VS CHI	2 (7) SEP. 11 @ ATL	4T(2) AUG. 25 VS DET	4C AUG. 19 VS N.Y.	23C SEP. 13 VS IND
SANDRINE GRUDA	41C AUG. 14 @ WASH	12C AUG. 21 @ N.Y.	8C SEP. 11 @ ATL	5 (2) JUL. 30 @ IND	9C AUG. 29 @ PHOE	12C AUG. 21 @ N.Y.	4T(2) AUG. 22 VS MIN	3 JUL. 30 @ IND	7C AUG. 22 VS MIN	4C AUG. 19 VS N.Y.	24C AUG. 21 @ N.Y.
AMBER HOLT	25 (3) JUL. 22 VS SAC	5 (2) SEP. 4 VS N.Y.	6C SEP. 4 VS N.Y.	2 (5) SEP. 4 VS N.Y.	8C AUG. 9 VS WASH	8T AUG. 9 VS WASH	5 SEP. 4 VS N.Y.	2T JUL. 19 VS IND	3T AUG. 19 VS N.Y.	1 (2) SEP. 13 VS IND	18 SEP. 4 VS N.Y.
ANETE JEKABSONE- ZOGOTA	37C SEP. 4 VS N.Y.	9C AUG. 29 @ PHOE	3C(2) SEP. 4 VS N.Y.	3C JUL. 30 @ IND	7C SEP. 4 VS N.Y.	7C SEP. 4 VS N.Y.	7C AUG. 7 @ MIN	1C(9) SEP. 13 VS IND	6C AUG. 9 VS WASH	00	23C(2) SEP. 4 VS N.Y.
ASJHA JONES	39 JUL. 11 VS DET	13T JUL. 22 VS SAC	8 JUN. 6 VS WASH	5 JUL. 22 VS SAC	9C JUN. 27 VS ATL	12T JUN. 27 VS ATL	5 (3) JUL. 17 @ S.A.	3T JUL. 2 @ IND	6 JUN. 16 @ CHI	2 (2) AUG. 13 VS SEA	28 JUL. 22 VS SAC
ERIN PHILLIPS	32C AUG. 14 @ WASH	6T(2) JUL. 5 @ DET	4 (4) AUG. 25 VS DET	4C JUN. 14 VS ATL	6C AUG. 21 @ N.Y.	6 (5) SEP. 4 VS N.Y.	7C(2) SEP. 13 VS IND	5C JUL. 14 VS L.A.	4T(2) AUG. 14 @ WASH	1T(3) SEP. 13 VS IND	19T JUL. 5 @ DET
BARBARA TURNER	24 JUN. 16 @ CHI	2 (2) JUN. 19 VS CHI	3 JUN. 7 @ N.Y.	2 JUN. 16 @ CHI	4 JUN. 21 VS S.A.	5 JUN. 21 VS S.A.	5 JUN. 16 @ CHI	2 JUN. 19 VS CHI	2 JUN. 14 VS ATL	0	7 (2) JUN. 19 VS CHI
LINDSAY WHALEN	41C AUG. 14 @ WASH	9 AUG. 2 @ DET	10 (2) AUG. 19 VS N.Y.	5T JUN. 7 @ N.Y.	9 AUG. 19 VS N.Y.	12C JUN. 7 @ N.Y.	9 AUG. 30 @ L.A.	5T JUN. 16 @ CHI	5 JUL. 11 VS DET	1 (5) SEP. 11 @ ATL	22 AUG. 2 @ DET
TAN WHITE	33 (2) AUG. 30 @ L.A.	8 AUG. 30 @ L.A.	6 JUL. 5 @ DET	3 AUG. 30 @ L.A.	8C AUG. 19 VS N.Y.	8 AUG. 19 VS N.Y.	6 AUG. 19 VS N.Y.	5T AUG. 22 VS MIN	4 (2) SEP. 1 @ SAC	1 (9) SEP. 11 @ ATL	20 AUG. 30 @ L.A.
TAMIKA WHITMORE	34 JUN. 27 VS ATL	5 JUN. 16 @ CHI	4 (2) JUN. 16 @ CHI	2 (4) AUG. 14 @ WASH	6 JUN. 7 @ N.Y.	8 JUN. 7 @ N.Y.	2 (7) AUG. 29 @ PHOE	4 JUN. 27 VS ATL	5 JUN. 6 VS WASH	1 (3) SEP. 1 @ SAC	16 JUN. 16 @ CHI
SUN HIGH GAMES	250 AUG. 14 @ WASH	36 (3) SEP. 13 VS IND	29 AUG. 22 VS MIN	19 JUL. 28 VS PHOE	35 AUG. 21 @ N.Y.	48 AUG. 21 @ N.Y.	30 JUN. 19 VS CHI	12 JUN. 27 VS ATL	26 JUL. 19 VS IND	8 AUG. 19 VS N.Y.	98 AUG. 22 VS MIN
SUN LOW GAMES	200 (28) SEP. 13 VS IND	19 JUL. 2 @ IND	5 JUN. 21 VS S.A.	5 (2) AUG. 19 VS N.Y.	17 (2) AUG. 7 @ MIN	24 JUN. 16 @ CHI	10 (2) JUL. 11 VS DET	3 JUL. 17 @ S.A.	5 AUG. 2 @ DET	1 (3) AUG. 7 @ MIN	53 JUL. 2 @ IND
OPPONENTS HIGH GAMES	250 AUG. 14 @ WASH	37 JUL. 5 @ DET	33 AUG. 29 @ PHOE	18 AUG. 2 @ DET	37 JUL. 11 VS DET	49 JUL. 11 VS DET	26 AUG. 30 @ L.A.	14 JUL. 7 @ ATL	22 (3) AUG. 25 VS DET	9 AUG. 30 @ L.A.	95 (3) AUG. 29 @ PHOE
OPPONENTS LOW GAMES	200 (28) SEP. 13 VS IND	17 AUG. 13 VS SEA	7 AUG. 19 VS N.Y.	5 (3) JUN. 27 VS ATL	13 SEP. 13 VS IND	24 SEP. 13 VS IND	7 JUN. 21 VS S.A.	1 AUG. 2 @ DET	8 AUG. 1 @ CHI	1 (6) SEP. 13 VS IND	53 AUG. 13 VS SEA

"C" indicates a new career-high, "T" a tied career-high.

Numbers in parentheses indicate the number of games in which a player or team has reached a given total (if more than once).

ConnecticutSun.com



2008 REGULAR SEASON STATISTICS

				– FIE	LD GO)ALS –	-3-P	OINT I	FG –	– FRE	E THI	ROWS	Ri	EBOU	INDS -									
PLAYER	G	GS	MIN	FG	FGA	PCT	FG	FGA	PCT	FT	FTA	PCT	OFF	DEF	TOT	AST	PF	DQ	STL	TO	BLK	PTS	AVG	
Jones	33	33	963	223	461	.484	5	23.	.217	110	139	.791	73	128	201	81	85	2	20	74	26	561	17.0	
Whalen	31	31	908	141	306	.461	27	80.	.338	126	157	.803	33	141	174	166	87	0	45	58	1	435	14.0	
Whitmore	34	33	911	160	392	.408	34	108 .	.315	75	96	.781	40	121	161	47	95	1	20	68	13	429	12.6	
Turner	34	6	663	80	192	.417	44	118 .	.373	69	89	.775	23	85	108	52	62	0	12	40	14	273	8.0	
Holt	34	34	714	81	199	.407	25	76.	.329	35	45	.778	37	68	105	65	67	0	15	31	5	222	6.5	
Gruda	31	1	476	81	178	.455	0	0		31	57	.544	44	66	110	28	56	0	19	41	26	193	6.2	
Abrosimova	6	0	107	11	36	.306	2	12 .	167	10	12	.833	3	17	20	12	13	0	8	11	0	34	5.7	
Phillips	8	0	86	13	28	.464	6	12 .	500	9	11	.818	9	8	17	3	7	0	4	6	1	41	5.1	
Carey	33	3	499	47	111	.423	34	83.	.410	9	10	.900	4	36	40	47	24	0	8	22	1	137	4.2	
Anderson	24	7	367	35	126	.278	16	69.	.232	11	15	.733	11	47	58	26	17	0	7	16	1	97	4.0	
Gardin	34	15	540	47	133	.353	21	56.	.375	22	41	.537	38	73	111	41	56	0	29	45	7	137	4.0	
Raymond	34	1	374	30	72	.417	0	2.	.000	24	41	.585	48	51	99	13	40	0	10	26	1	84	2.5	
Page	3	0	12	3	5	.600	0	0		0	0		2	4	6	0	3	0	0	2	0	6	2.0	
Swanier	25	6	231	13	47	.277	7	30.	.233	8	10	.800	5	24	29	26	17	0	14	20	1	41	1.6	
SUN	34	-	6850	965	2286	.422	221	669 .	.330	539	723	.746	370	869	1239	607	629	3	211	487	97	2690	79.1	
OPPONENTS	34	-	6850	955	2284	.418	159	496 .	.321	472	638	.740	360	840	1200	554	703	9	252	499	104	2541	74.7	

																	_	CARF	ER HI	GHS -	_	
	-	- SIN	GLE-0	GAME	HIGH	IS –	-			— A	VERA	GE PEF	R GAM	IE —		(0			ED TH			I)
PLAYER	MIN	REB	AST	ST	TO	BL	PTS	M	IN	REB	AST	STL	TO	BLK	PTS	FG	FGA	FT	FTA	REB	AST	PTS
Jones	37	10	5	3	6	4	30	2	9.2	6.1	2.5	0.61	2.2	0.79	17.0	130	21T	9	13	12	7	31
Whalen	36	10	9	4	6	1	33	2	9.3	5.6	5.4	1.45	1.9	0.03	14.0	13	18	13C	16C	10T	13	33T
Whitmore	37	12	5	2	7	2	28	2	5.8	4.7	1.4	0.59	2.0	0.38	12.6	11T	23	12	13T	15	5T	29
Turner	33	9	4	2	3	2	18	1	9.5	3.2	1.5	0.35	1.2	0.41	8.0	6C	13C	8	9T	9T	7	18C
Holt	32	8	8	2	3	2	19	2	1.0	3.1	1.9	0.44	0.9	0.15	6.5	7C	14C	5C	5C	8C	8C	19C
Gruda	26	11	4	4	4	2	16	1	5.4	3.5	0.9	0.61	1.3	0.84	6.2	6C	11C	6C	7C	11C	4C	16C
Abrosimova	22	6	6	4	3	0	9	1	7.8	3.3	2.0	1.33	1.8	0.00	5.7	10	23	12	18	15	9	27
Phillips	20	8	2	2	2	1	18	1).8	2.1	0.4	0.50	0.8	0.13	5.1	6	9	5T	7C	8C	6	19
Carey	32	3	7	2	3	1	18	1	5.1	1.2	1.4	0.24	0.7	0.03	4.2	6C	100	2T	2T	5	7C	18C
Anderson	29	7	5	2	4	1	13	1	5.3	2.4	1.1	0.29	0.7	0.04	4.0	4C	11C	3C	30	7C	5C	13C
Gardin	28	14	5	3	4	3	14	1	5.9	3.3	1.2	0.85	1.3	0.21	4.0	5C	9C	5C	7C	14C	5C	14C
Raymond	27	9	2	2	4	1	11	1	1.0	2.9	0.4	0.29	0.8	0.03	2.5	9	15	8	11	14	5	22
Page	6	4	0	0	1	0	4	4	.0	2.0	0.0	0.00	0.7	0.00	2.0	2C	3C	00	00	4C	0C	4C
Swanier	25	4	4	2	4	1	7	9	.2	1.2	1.0	0.56	0.8	0.04	1.6	3C	9C	4C	4C	4C	4C	7C
SUN	225	53	27	12	24	8	109	20	1.5	36.4	17.9	6.21	14.3	2.85	79.1	39	87	35T	47	53C	27C	110
OPPONENTS	225	48	26	15	22	8	102	20	1.5	35.3	16.3	7.41	14.7	3.06	74.7	43	96	33	44	51	30	s111

2008 REGULAR SEASON RESULTS

DATE	OPPONENT	TEAM/OPP	HOME	ROAD	TOTAL	HIGH Scoring	HIGH REBOUNDS	HIGH ASSISTS	OPPONENT Scoring	ATT.
May 17	ATLANTA	W100-67	1-0	0-0	1-0	Whitmore-22	Whitmore-10	Whalen-8	Lennox-17	7.420
May 18	@New York	W 77-63	1-0	1-0	2-0	Whitmore-17	Gardin-7	Whalen-8	Christon-14	10,460
May 24	SACRAMENTO		2-0	1-0	3-0	Whalen-21	Holt -7	Whitmore-5	Brunson-19	6,402
iviay 24	SAGNAMENTO	W 07-04	2-0	1-0	0-0	Wildicii-2 I	HUIL -7	Whalen-5	Diulisoli-13	0,402
May 27	INDIANA	L 46-75	2-1	1-0	3-1	Whalen-11	Jones-7	Whalen-5	Douglas-23	5,245
May 30	NEW YORK	W 89-84	3-1	1-0	4-1	Whitmore-18	Jones-8	Whalen-7	Carson-15	7,052
Jun 1	@Chicago	W 75-73	3-1	2-0	5-1	Whitmore-19	Whalen-7	Whalen-7	Perkins-21	2,276
Juli I	Cilicayo	W 15-15	0-1	2-0	J-1	Whalen-19	WINDIGH-1	wildigii-7	1 GI KII13-2 I	2,270
Jun 6	MINNESOTA	W 78-77	4-1	2-0	6-1	Jones-25	Whalen-9	Gardin-5	Augustus-22	6,327
oun o	WINNEOUTA	W 10 11	71	20	01	001103 20	Windion 5	Anderson-5	Augustus 22	0,021
Jun 8	WASHINGTON	W 87-79	5-1	2-0	7-1	Jones-16	Whalen-7	Whalen-7	Currie-28	7,174
Jun 10	@Minnesota	W 75-66	5-1	3-0	8-1	Jones-20	Whitmore-12	Whalen-6	Wiggins-22	7,186
Jun 13	@Los Angeles		5-1	3-0	8-2	Whalen-20	Whalen-7	Jones-3	Leslie-22	8.702
Jun 16	@Seattle	W 74-67	5-1	4-1	9-2	Jones-15	Raymond-9	Whitmore-4	Jackson-26	6,872
Jun 18	@Phoenix	L 81-102	5-1	4-1	9-3	Jones-13 Jones-18	Turner-5	Whalen-5	Taurasi-32	4,478
Jun 10 Jun 20	@Sacramento	W 72-56	5-1 5-1	4-2 5-2	9-3 10-3	Jones-16 Jones-14	Anderson-6	Jones-5	Brunson-19	4,470
Juli 20	Caciamento	VV /2-30	0-1	5-2	10-3	JUIIES-14	Whalen-6	Whalen-5	DI UNSUN-19	0,090
Jun 24	DETROIT	W 85-68	6-1	5-2	11-3	Jones-20	Holt-8	Whalen-6	Nolan-17	7,501
Jun 24 Jun 26	@Detroit	L 61-70	6-1	5-3	11-3	Jones-20 Jones-14	Jones-7	Whalen-4	Nolan-13	8,636
Jun 27		W109-101(OT)	7-1	5-3	12-4	Jones-14 Jones-30	Jones-10	Holt-8	Lennox-44	7,612
JUII ZI	ATLANTA	will9-101(01)	7-1	0-0	12-4	J01168-20	Whalen-10	пон-о	Lennox-44	1,012
Jun 29	PHOENIX	L 80-87	7-2	5-3	12-5	Jones-16	Jones-9	Whalen-8	Taurasi-25	9.518
Juli 29 Juli 1	HOUSTON	W 78-68	8-2	5-3 5-3	12-5	Jones-15	Turner-9	Whalen-9	Aiavon-14	9,516 6.357
Jul 1 Jul 5	@Indiana	L 74-81	8-2	5-3 5-4	13-5	Jones-15 Jones-20	Gardin-9	Jones-3	Douglas-18	6,329
Jui J	WIIIulalla	L /4=01	0=2	J=4	13-0	301165-20	Garuin-9	Whalen-3	Sutton-Brown-18	0,329
Jul 8	@Detroit	L 82-88	8-2	5-5	13-7	Jones-21	Whalen-7	Whalen-8	Pierson-23	7.623
Jul o Jul 13	@Washington	L 62-00 L 64-69	8-2	5-5 5-6	13-7	Whalen-33	Whalen-8	Whalen-6	Blue-13	7,623 9.610
Jul 15	NEW YORK	L 71-77	8-3	5-6	13-8	Whalen-19	Jones-9	Jones-5	Willis-18	9,010 8,244
Jul 18	@Chicago	L 65-73	8-3	5-7	13-9	Jones-18	Gruda-11	Jones-3	Perkins-15	3,379
JUI IO	wonneayo	L 03-73	0=3	5-7	13-10	JUIIES-10	Giuua-II	Swanier-3	FEIKIIIS-13	3,379
Jul 20	CHICAGO	W 74-67	9-3	5-7	14-10	Jones-23	Jones-10	Whalen-6	Price-15	7.367
Jul 20	LOS ANGELES	W 87-61	9-3 10-3	5-7	15-10	Whalen-22	Jones-8	Whalen-4	Johnson-11	9,518
Jul 24 Jul 27	@Washington	W 82-60	10-3	6-7	16-10	Jones-27	Whalen-8	Whalen-7	McW-Frank-1	9,318
Aug 28	@Indiana	W 84-58	10-3	7-7	17-10	Whitmore-15	Raymond-5	Gruda-4	Bevilagua-9	9,337 6,435
Auy 20	WIIIUIdiid	W 04-J0	10-3	1-1	17-10	willinoie-15	Turner-5		Sutton-Brown-9	0,433
Aug 20	@Atlanta	W 98-72	10-3	8-7	18-10	Whitmore-27	Whitmore-6	Jones-4 Whalen-8	Lennox-19	11.442
Aug 29 Aug 31	SEATTLE	W 90-72 W 80-76	11-3	8-7	19-10	Jones-20	Holt-5	Gardin-4	Bird-24	9.518
			12-3	8-7	20-10	Whitmore-17			Perkins-18	9,010 8,088
Sep 5	CHICAGO	W 80-75	12-3	8-7 8-7	20-10		Jones-6	Whalen-6		
Sep 7	SAN ANTONIO	L 73-85				Jones-22	Jones-9		Hammon-24	7,956
Sep 9	@Houston	L 68-75	12-4	8-8	20-12	Jones-22	Whalen-8	Whalen-5	Thompson-21	5,769
Sep 11	@San Antonio	L 74-78	12-4	8-9	20-13	Jones-18	Gardin-14	Carey-7	Young-24	6,791
Sep 13	WASHINGTON	W 87-81	13-4	8-9	21-13	Phillips-18	Phillips-8	Gruda-4	Currie-23	8,652
								Swanier-4		

PLAYOFFS

DATE	OPPONENT	SCORE	HIGH SCORER	HIGH REBOUNDER	HIGH ASSISTS	OPP. HIGH SCORER
Sept. 18	@New York	L 72-63	Whitmore-16	Jones-6	Whalen-6	Christon-19
				Whitmore-6		
Sept. 20	NEW YORK	W 73-70	Jones-16	Whitmore-6	Whalen-4	Moore-16
Sept. 22	NEW YORK	L 66-62	Whalen-19	Jones-11	Whitmore-4	Carson-15

TEAM NOTES:

- Connecticut wins more than 20 games for the third time since relocating from Orlando prior to the 2003 season.
- Connecticut qualifies for the playoffs for the sixth straight year.
- Lindsay Whalen finishes second to Candace Parker in the closest WNBA MVP race in league history. Whalen is named to All-WNBA First Team.
- Asjha Jones is selected to the All-WNBA Second Team. Sun guard Amber Holt is named to the All-Rookie team.

SUN HISTORY

2008 SUN STARTING LINEUPS

Asjha Jones	Kerri Gardin	Tamika Whitmore	Amber Holt	Lindsay Whalen	(6-5)
Asjha Jones	Jolene Anderson	Tamika Whitmore	Amber Holt	Lindsay Whalen	(6-1)
Asjha Jones	Ketia Swanier	Tamika Whitmore	Amber Holt	Lindsay Whalen	(3-3)
Asjha Jones	Barbara Turner	Tamika Whitmore	Amber Holt	Lindsay Whalen	(4-2)
Asjha Jones	Kerri Gardin	Sandrine Gruda	Amber Holt	Lindsay Whalen	(0-1)
Asjha Jones	Kerri Gardin	Tamika Whitmore	Amber Holt	Jamie Carey	(1-1)
Tamika Raymond	Kerri Gardin	Tamika Whitmore	Amber Holt	Jamie Carey	(1-0)

GAMES MISSED TO INJURIES:

Lindsay Whalen (ankle), 1 game, 8/31 Kamesha Hairston (torn meniscus), 15 games, 5/17-6/26

CONNECTICUT SUN MISCELLANEOUS STATISTICS

	RECORD	HOME	ROAD	ОТ									
Overall	21-13	13-4	8-9	1-1									
EASTERN	13-7	8-2	5-5	1-0									
WESTERN	8-6	5-2	3-4	0-1									

TEAM WINNING & LOSING STREAKS

	OVERALL	HOME	ROAD
	Win - 1	Win - 1	Loss - 2
Long:	Win - 7	Win - 5	Win - 3
	Loss - 5	Loss - 1	Loss - 5
Last:	Win - 09/13 vs WAS 87-81	Win - 09/13 vs WAS 87-81	Win - 08/29 @ ATL 98-72
	Loss - 09/11 @ S.A. 74-78	Loss - 09/07 vs S.A. 73-85	Loss - 09/11 @ S.A. 74-78

	WON	LOST	OFFENSE	VS OPP	HOME AT	TENDANCE	
May	4	1	70+ 21-8	.500+ 7-8	17	Games	
June	8	4	70< 0-5	.500< 12-5	129,951	Total	
July	4	5	DEFENSE		7,644	Average	
Aug.	3	0	70+ 9-12		9,518	High	
			70< 12-1				

MARGINS	1	2	3	4	5	6	7	8	9	10	11	12	13	14	15	16	17	18	19	20	21	22	23
Won By:														1		1	1					1	1
Lost By:				1	2	2	3	1	1			1									1		
	24	25	26	27	28	29	30	31	32	33	34	35	36	37	38	39	40	41	42	43	44	45	46+
Won By:		3								1													
Lost By:																							


At Start	Df:	OVERALL	HOME	ROAD	FG%	OVERALL	HOME	ROAD	
2nd Qtr.	Ahead:	16-1	10-0	6-1	-44%	10-12	6-4	4-8	
	Behind:	4-11	3-3	1-8	45-49%	9-1	7-0	2-1	
	Tied:	1-1	0-1	1-0	50-54%	1-0	0-0	1-0	
3rd Qtr.	Ahead:	18-2	11-1	7-1	55-59%	1-0	0-0	1-0	
	Behind:	3-11	2-3	1-8	+60%	0-0	0-0	1-0	
	Tied:	0-0	0-0	0-0					
4th Qtr.	Ahead:	18-2	11-1	7-1					
	Behind:	2-10	1-3	1-7					
	Tied:	1-1	1-0	0-1					

2008 GAME HIGHS

PLAYER	MINUTES	FIELD	FREE				27212224	STEAL S	TURNOVERS	BLOCKED SHOTS	POINTS
SVETLANA ABROSIMOVA	22 (2)	3 (2) SEP. 11 @ S.A.	4 SEP. 13 VS WASH	1 (3) SEP. 13 VS WASH	5 SEP. 11 @ S.A.	6 SEP. 11 @ S.A.	6 SEP. 7	4 SEP. 13 VS WASH	3 (2) SEP. 9 @ HOU.	0	9 SEP. 7 VS S.A.
JOLENE ANDERSON	29C MAY 30 VS N.Y.	4C(3) JUN. 13 @ L.A.	3C JUN. 18 @ PHOE	4C MAY 17 VS ATL	6C JUN. 20 @ SAC	7C MAY 17 VS ATL	5C JUN. 6 VS MIN	2C(2) JUL. 13 @ WASH	4C JUN. 6 VS MIN	1C JUN. 13 @ L.A.	13C MAY 18 @ N.Y.
JAMIE CAREY	32C AUG. 31 VS SEA	6C JUL. 15 VS N.Y.	2T(3) AUG. 31 VS SEA	2C AUG. 31 VS SEA	3 (5) AUG. 28 @ IND	3 (6) AUG. 31 VS SEA	7C SEP. 11 @ S.A.	2C JUN. 8 VS WASH	3T MAY 24 VS SAC	1C JUL. 5 @ IND	18C JUL. 15 VS N.Y.
KERRI GARDIN	28C SEP. 11 @ S.A.	5C JUN. 24 VS DET	5C SEP. 13 VS WASH	7C SEP. 11 @ S.A.	7C(2) SEP. 11 @ S.A.	14C SEP. 11 @ S.A.	5C JUN. 6 VS MIN	3C(3) AUG. 29 @ ATL	4C(4) JUL. 5 @ IND	3C MAY 17 VS ATL	14C JUN. 24 VS DET
SANDRINE GRUDA	26C JUL. 1 VS HOU.	6C JUL. 1 VS HOU.	6C JUL. 24 VS L.A.	6C JUL. 18 @ CHI	5C(4) JUL. 18 @ CHI	11C JUL. 18 @ CHI	4C(2) SEP. 13 VS WASH	4C JUL. 1 VS HOU.	4C JUL. 24 VS L.A.	2C(6) SEP. 9 @ HOU.	16C JUL. 24 VS L.A.
AMBER HOLT	32C SEP. 7 VS S.A.	7C MAY 24 VS SAC	5C JUN. 24 VS DET	4C JUL. 27 @ WASH	5C JUN. 24 VS DET	8C JUN. 24 VS DET	8C JUN. 27 VS ATL	2C(3) SEP. 5 VS CHI	3C(2) JUL. 27 @ WASH	2C AUG. 28 @ IND	19C JUN. 24 VS DET
ASJHA JONES	37 SEP. 7 VS S.A.	13C JUN. 27 VS ATL	8 (3) AUG. 29 @ ATL	6T JUL. 20 VS CHI	7 JUL. 24 VS L.A.	10 (2) JUL. 20 VS CHI	5 (4) SEP. 5 VS CHI	3T MAY 17 VS ATL	6 MAY 30 VS N.Y.	4C JUN. 20 @ SAC	30 JUN. 27 VS ATL
DANIELLE PAGE	6C SEP. 13 VS WASH	2C SEP. 13 VS WASH	OC	2C MAY 17 VS ATL	2C MAY 17 VS ATL	4C MAY 17 VS ATL	OC	OC	1C(2) SEP. 13 VS WASH	OC	4C SEP. 13 VS WASH
ERIN PHILLIPS	20 SEP. 13 VS WASH	5 SEP. 13 VS WASH	5T SEP. 13 VS WASH	3C SEP. 13 VS WASH	5C SEP. 13 VS WASH	8C SEP. 13 VS WASH	2 AUG. 31 VS SEA	2 SEP. 9 @ HOU.	2 (2) AUG. 29 @ ATL	1T SEP. 11 @ S.A.	18 SEP. 13 VS WASH
tamika Raymond	27 SEP. 13 VS WASH		3 (3) JUL. 27 @ WASH	6 JUN. 16 @ SEA	4 (3) AUG. 28 @ IND	9 JUN. 16 @ SEA	2 (2) JUL. 24 VS L.A.	2 SEP. 5 VS CHI	4 MAY 17 VS ATL	1 AUG. 31 VS SEA	11 SEP. 13 VS WASH
KETIA SWANIER	25C JUN. 29 VS PHOE	3C JUN. 29 VS PHOE	4C JUN. 27 VS ATL	1C(5) JUL. 27 @ WASH	3C JUN. 29 VS PHOE	4C JUN. 29 VS PHOE	4C SEP. 13 VS WASH	2C(3) JUL. 18 @ CHI	4C JUN. 18 @ PHOE	1C JUN. 26 @ DET	7C JUN. 29 VS PHOE
BARBARA TURNER	33C JUN. 27 VS ATL	6C MAY 24 VS SAC	7 JUN. 8 VS WASH	3 (2) JUL. 1 VS HOU.	6C JUL. 1 VS HOU.	9T JUL. 1 VS HOU.	4 (2) JUN. 27 VS ATL	2 JUN. 1 @ CHI	3 (5) AUG. 29 @ ATL	2C(2) JUL. 20 VS CHI	18C JUN. 10 @ MIN
LINDSAY WHALEN	36 JUN. 10 @ MIN	9 (2) JUL. 15 VS N.Y.	13C JUL. 13 @ WASH	4 JUN. 27 VS ATL	8 (2) JUL. 27 @ WASH	10T JUN. 27 VS ATL	9 JUL. 1 VS HOU.	4 (2) JUL. 8 @ DET	6T MAY 18 @N.Y.	1 JUN. 27 VS ATL	33T JUL. 13 @ WASH
TAMIKA WHITMORE	37 MAY 24 VS SAC	11T AUG. 29 @ ATL	11 JUN. 27 VS ATL	4 (3) JUN. 29 VS PHOE	9 MAY 17 VS ATL	12 JUN. 10 @ MIN	5T MAY 24 VS SAC	2 (5) SEP. 9 @ HOU.	7T JUN. 24 VS DET	2 (3) SEP. 11 @ S.A.	28 JUN. 27 VS ATL
SUN HIGH GAMES	225 (2) JUN. 27 VS ATL	37 MAY 17 VS ATL	35 JUN. 27 VS ATL	19 MAY 17 VS ATL	37 JUN. 10 @ MIN	53 MAY 17 VS ATL	27 AUG. 29 @ ATL	12 JUL. 27 @ WASH	24 MAY 18 @ N.Y.	8 (2) JUN. 27 VS ATL	109 JUN. 27 VS ATL
SUN LOW GAMES	200 (32) SEP. 13 VS WASH	17 May 27 VS IND	7 JUL. 15 VS N.Y.	4 AUG. 28 @ IND	16 JUN. 8 VS WASH	25 (2) JUL. 8 @ DET	10 (2) JUN. 26 @ DET	3 (2) JUN. 24 VS DET	6 JUN. 29 VS PHOE	0 (2) JUN. 29 VS PHOE	46 MAY 27 VS IND
OPPONENTS HIGH GAMES	225 (2) JUN. 27 VS ATL	38 (2) JUN. 27 VS ATL	25 SEP. 13 VS WASH	17 JUL. 1 VS HOU.	35 SEP. 7 VS S.A.	48 MAY 27 VS IND	26 JUN. 13 @ L.A.	15 MAY 30 VS N.Y.	22 SEP. 5 VS CHI	8 (2) JUL. 15 VS N.Y.	102 JUN. 18 @ PHOE
OPPONENTS LOW GAMES	200 (32) SEP. 13 VS WASH	20 MAY 24 VS SAC	6 May 27 VS IND	2 JUL. 15 VS N.Y.	15 MAY 18 @ N.Y.	22 MAY 18 @ N.Y.	7 SEP. 13 VS WASH		8 JUN. 24 VS DET	0 (4) SEP. 13 VS WASH	56 JUN. 20 @ SAC

"C" indicates a new career-high, "T" a tied career-high.

Numbers in parentheses indicate the number of games in which a player or team has reached a given total, if more than one.



2007 REGULAR SEASON STATISTICS

				– FIE	LD GC	ALS –	-3-P	OINT	FG –	– FRE	E THF	ROWS	RI	EBOU	JNDS –									
PLAYER	G	GS	MIN	FG	FGA	PCT	FG	FGA	PCT	FT	FTA	PCT	OFF	F DEF	TOT	AST	PF	DQ	STL	TO	BLK	PTS	AVG	
Douglas	34	34	1133	207	484	.428	68	201	.338	95	122	.779	49	109	158	125	67	0	65	95	10	577	17.0	
Jones	30	30	942	193	430	.449	1	12	.083	72	94	.766	65	118	183	75	90	1	25	91	23	459	15.3	
Whalen	34	34	1040	156	333	.468	18	86	.209	124	158	.785	33	129	162	169	85	0	73	75	3	454	13.4	
Sales	26	25	762	123	314	.392	23	71	.324	72	82	.878	33	72	105	82	59	1	36	57	11	341	13.1	
Dydek	32	30	643	91	187	.487	2	5	.400	30	38	.789	37	172	209	31	75	1	12	51	66	214	6.7	
Maltsi	26	7	482	53	140	.379	32	77	.416	9	2	.750	16	50	66	39	39	0	20	26	2	147	5.7	
Desouza	32	2	391	63	118	.534	0	0		10	21	.476	37	60	97	14	55	0	7	35	29	136	4.3	
Rasmussen	33	3	522	41	99	.414	15	27	.556	17	21	.810	35	56	91	29	54	1	11	35	5	114	3.5	
Carey	33	0	419	37	101	.366	32	71	.451	6	8	.750	1	29	30	30	30	0	4	16	0	112	3.4	
Willingham	28	5	320	20	52	.385	0	4	.000	18	25	.720	27	50	77	11	44	0	8	19	6	58	2.1	
Hairston	17	0	148	10	41	.244	3	12	.250	9	12	.750	14	16	30	6	25	0	7	9	0	32	1.9	
Mahoney	18	0	121	7	28	.250	1	6	.167	16	22	.727	7	7	14	8	18	0	4	11	1	31	1.7	
Chambers	1	0	1	0	0		0	0		0	0		0	0	0	0	0	0	0	2	0	0	0.0	
SUN	34	-	6925	1001	2327	.430	195	572	.341	478	615	.777	354	868	1222	619	641	4	272	540	156	2675	78.7	
OPPONENTS	34	-	6925	976	2317	.421	166	6 485	.342	475	626	.759	337	842	1179	581	633	3	246	524	85	2593	76.3	

																			ER H			
	-	- SIN	GLE-0	GAME	HIGH	1S —	-			— A	VERAC	GE PEF	I GAM	E —		(C	=SET,	T=T	IED TH	IIS SE	ASO	1)
PLAYER	MIN	REB	AST	ST	TO	BL	PTS	M	IN	REB	AST	STL	TO	BLK	PTS	FG	FGA	FT	FTA	REB	AST	
Douglas	42	9	8	4	5	2	30	33	1.3	4.6	3.7	1.91	2.8	0.29	17.0	11T	21C	12	14	12	8C	30C
Jones	43	12	6	3	7	3	31	31	.4	6.1	2.5	0.83	3.0	0.77	15.3	11C	21C	9C	13C	12T	7	31C
Whalen	40	10	10	5	6	2	33	30	1.6	4.8	5.0	2.15	2.2	0.09	13.4	13C	18C	12	13	10T	13	33C
Sales	40	8	6	4	6	2	32	29	1.3	4.0	3.2	1.38	2.2	0.42	13.1	13C	22C	13	16	10	8	32C
Dydek	33	13	4	2	5	6	18	20	1.1	6.5	1.0	0.38	1.6	2.06	6.7	13	25	10	11	16	7	27
Maltsi	38	8	5	3	3	1	23	18	1.5	2.5	1.5	0.77	1.0	0.08	5.7	9C	13C	3C	4C	8C	5C	23C
Desouza	28	9	3	2	4	5	16	12	.2	3.0	0.4	0.22	1.1	0.91	4.3	8C	13C	6C	6C	9C	3C	16C
Rasmussen	38	13	4	1	4	2	17	15	i.8	2.8	0.9	0.33	1.1	0.15	3.5	8	12C	11	12	14	6	19
Carey	28	5	5	1	3	0	13	12	.7	0.9	0.9	0.12	0.5	0.00	3.4	5	7C	2T	2T	5C	5C	13T
Willingham	29	8	3	2	3	2	10	11	.4	2.8	0.4	0.29	0.7	0.21	2.1	6	9	6	8	8C	3T	12
Hairston	29	7	1	1	2	0	9	8	7	1.8	0.4	0.41	0.5	0.00	1.9	3C	7C	3C	4C	7C	1C	90
Mahoney	14	2	2	2	2	1	7	6	7	0.8	0.4	0.22	0.6	0.06	1.7	4	7	5C	5C	6	3	9
Chambers	1	0	0	0	2	0	0	1	.0	0.0	0.0	0.00	2.0	0.00	0.0	0C	0C	0C	00	00	00	00
SUN	250	52	26	14	25	9	110	20	3.7	35.9	18.2	8.00	15.9	4.59	78.7	39C	87C	35	47	52C	26T	110C
OPPONENTS	250	46	25	14	21	6	111	20	3.7	34.7	17.1	7.24	15.4	2.50	76.3	43C	96C	33	44	51	30	111C

2007 REGULAR SEASON RESULTS

DATE	OPPONENT	SCORE	W-L	HIGH SCORER	HIGH REBOUNDER	HIGH ASSISTS	OPP. HIGH SCORER
May 19	@Washington	W 89-80	1-0	Sales-20	Jones-6	Douglas-4	Melvin-22
					Dydek-6	Jones-4	
May 23	@San Antonio	L 71-74	1-1	Douglas-21	Jones-9	Douglas-8	Hammon-17
May 26	LOS ANGELES	L 68-88	1-2	Sales-17	Desouza-9	Whalen-5	Fernandez-19
							Mabika-19
May 31	@Chicago	W102-97(OT)	2-2	Jones-31	Jones-9	Douglas-7	Dupree-29
Jun 2	PHOENIX	W 76-67	3-2	Jones-24	Douglas-9	Whalen-6	Ta. Smith-18
Jun 8	@Houston	W 88-77	4-2	Sales-26	Dydek-11	Douglas-6	Snow-22
Jun 10	DETROIT	L 74-79	4-3	Jones-20	Dydek-9	Jones-5	K. Smith-23
Jun 13	@Minnesota @Detroit	L 73-77(OT)	4-4	Jones-22	Jones-10	Douglas-6	Augustus-28
Jun 15	@Detroit	L 72-75	4-5	Sales-18	Dydek-8	Whalen-5	Nolan-18
Jun 17	CHICAGO	L 74-87	4-6	Jones-22	Jones-12	Douglas-5	Dupree-28
Jun 20	NEW YORK	L 73-76	4-7	Douglas-17 Sales-17	Whalen-8	Whalen-10	Christon-22
Jun 22	@Indiana	W 78-74	5-7	Douglas-30	Dydek-10	Whalen-7	Whitmore-15
							White-15
Jun 23	SAN ANTONIO	L 58-71	5-8	Douglas-15 Whalen-15	Dydek-8	Douglas-3	Hammon-20
Jun 26	WASHINGTON	L 75-91	5-9	Douglas-19	Dydek-10	Whalen-6	Beard-20
Jun 27	@Detroit	L 74-77	5-10	Jones-16	Jones-9	Douglas-7	Cash-18
Jun 29	INDIANA	W 72-67	6-10	Douglas-22	Dydek-13	Whalen-7	Whitmore-13
Jul 6	@Phoenix	L109-111(20T)	6-11	Jones-22	Rasmussen-13	Jones-6	Taylor-30
001 0	Griffonix	2100 111(201)	011	Sales-22	Hadhiaddon To	001100 0	Taylor 00
Jul 7	@Los Angeles	W110-89	7-11	Douglas-28	Dydek-7	Whalen-8	Spencer-15
Jul 11	@Seattle	W 76-63	8-11	Douglas-17	Jones-9	Douglas-4	Jackson-24
			• • •			Whalen-4	
Jul 12	@Sacramento	W 82-78(OT)	9-11	Sales-23	Dydek-9	Whalen-8	Powell-15
		(-)			, · · ·		Williams-15
Jul 17	MINNESOTA	W 84-79	10-11	Douglas-22	Dydek-5	Whalen-4	Augustus-24
				°	Willingham-5	Sales-4	,
					Sales-5		
Jul 20	SEATTLE	W 76-58	11-11	Whalen-19	Jones-10	Douglas-6	Jackson-19
Jul 22	HOUSTON	W 81-79	12-11	Douglas-25	Douglas-6	Whalen-6	Dixon-18
					Dydek-6		Thompson-18
					Whalen-6		
Jul 24	DETROIT	L 88-92	12-12	Whalen-33	Desouza-9	Whalen-7	Nolan-36
Jul 26	NEW YORK	W 79-75	13-12	Whalen-20	Desouza-9	Whalen-8	McCarville-24
					Whalen-9		
Jul 29	@New York	W 67-61	14-12	Douglas-26	Maltsi-8	Jones-4	McCarville-18
Jul 31	CHICAGO	W 74-56	15-12	Douglas-18	Jones-9	Sales-5	Perkins-17
Aug 4	INDIANA	W 84-59	16-12	Douglas-19	Dydek-9	Douglas-5	Sharp-14
Aug 7	SACRAMENTO	L 79-81	16-13	Jones-17	Jones-6	Whalen-7	Lawson-21
Aug 11	@Chicago	W 88-66	17-13	Whalen-17 Dydek-18	Sales-7	Whalen-7	Dupree-18
Aug 11 Aug 14	@Washington	L 64-65	17-13		Dydek-11	Whalen-5	Beard-28
Aug 14 Aug 15	@washington @Indiana	L 04-05 W 77-74	17-14	Dydek-17 Sales-32	Dydek-11 Desouza-6	Maltsi-5	DeForge-29
Aug 15 Aug 17	@New York	L 66-74	18-15	Douglas-22	Rasmussen-5	Whalen-4	Kraayeveld-18
Aug 17	SINCW TUR	L 00-74	10-13	Douglas-22	Willingham-5	WIIGIGII-4	Maayevelu-10
					Whalen-5		
Aug 19	WASHINGTON	L 74-76	18-16	Douglas-21	Douglas-9	Whalen-7	Beard-21

PLAYOFFS

DATE	OPPONENT	SCORE	HIGH SCORER	HIGH REBOUNDER	HIGH ASSISTS	OPP. HIGH SCORER
Aug 23	INDIANA	W 93-88(30T)	Sales-25	Dydek-11	Whalen-10	DeForge-31
Aug 25	@Indiana	L 59-78	Douglas-11	Sales-6	Carey-4	DeForge-26
Aug 27	@Indiana	L 88-93(0T)	Douglas-27	Whalen-10	Douglas-5	Catchings-30
					lones-5	

TEAM NOTES:

- The Connecticut Sun qualify for the playoffs for the fifth straight season.
- Mike Thibault becomes the third-fastest coach in WNBA history to reach 100 career wins.
- Katie Douglas averages a franchise record 17 points per game.
- Four different Sun players Lindsay Whalen, Asjha Jones, Katie Douglas and Nykesha Sales score 30 or more points in a game.
- Douglas and Jones are selected to the All Star game.

2010 Media Guide | 52

SUN HISTOR

2007 SUN STARTING LINEUPS

Nykesha Sales	Asjha Jones	Margo Dydek	Katie Douglas	Lindsay Whalen	11-11
Nykesha Sales	Asjha Jones	Le'Coe Willingham	Katie Douglas	Lindsay Whalen	1-1
Asjha Jones	Margo Dydek	Le'Coe Willingham	Katie Douglas	Lindsay Whalen	0-2
Asjha Jones	Margo Dydek	Evanthia Maltsi	Katie Douglas	Lindsay Whalen	4-2
Nykesha Sales	Margo Dydek	Le'Coe Willingham	Katie Douglas	Lindsay Whalen	1-0
Asjha Jones	Erika de Souza	Evanthia Maltsi	Katie Douglas	Lindsay Whalen	1-0
Nykesha Sales	Margo Dydek	Kristen Rasmussen	Katie Douglas	Lindsay Whalen	1-1
Nykesha Sales *Includes postseason	Erika de Souza	Kristen Rasmussen	Katie Douglas	Lindsay Whalen	0-1

GAMES MISSED TO INJURIES:

Nykesha Sales June 23-29, July 7 - Sore achilles tendon Nykesha Sales July 22-26 - Concussion

CONNECTICUT SUN MISCELLANEOUS STATISTICS

	RECORD	НОМЕ	ROAD	ОТ	
Overall	18-16	8-9	10-7	2-2	
EASTERN	10-10	4-6	6-4	1-0	
WESTERN	8-6	4-3	4-3	1-2	

TEAM WINNING & LOSING STREAKS

		u a ERA		SING	31	KEAI	79	ŀ	ION	IE						I	ROA	D					
	Los	SS -	2					L	.055	- 2							LOSS	- 1					
Long:	Wi	ı - 6	;					V	Vin	- 4						1	Win	- 5					
	Los	SS -	5					L	.055	- 5							LOSS	- 2					
Last:	Wi	ı - O)8/1	5@	IND	77-	74	V	Nin	- 08	/04	vs II	ND 8	34-5	9	1	Win	- 08	/15	@	ND 7	7-7	4
	Los	ss -	08/1	9 vs	s W/	AS 7	4-7	6 L	OSS	- 08	3/19	VS	WAS	5 74	-76		LOSS	- 0	8/17	@	V.Y.	66	-74
	WO	Ν	LC)ST		0FI	FEN	SE		VS	OPP			НС	ME	ATT	END	DAN	CE				
May	2			2		70+	- 17	-12		.500)+ 8	3-10		17			Gar	nes					
June	4			8		70<	< 1-	4		.500)< 9	9-6		13	5,49	90	Tot	al					
July	9			2		DE	FEN	ISE						7,9	970		Ave	erag	е				
Aug.	3			4		70+	- 10	-15						9.5	518		Hig						
Ū						70<	< 8-	1									0						
MARGINS	1	2	3	4	5	6	7	8	9	10	11	12	13	14	15	16	17	18	19	20	21	22	23
Won By:		1	1	3	3	1			2		1		1					2			1	1	
Lost By:	1	3	4	2	1			1					2			1				1			
	24	25	26	27	28	29	30	31	32	33	34	35	36	37	38	39	40	41	42	43	44	45	46
Won By:		1																					
Lost By:																							
AT STAR	T OF:	(DVE	RALI	L	HON	1E	F	ROA	D	F	G%		OVE	RA	L	H	OM	E		RO.	AD	
2nd Al	nead:		10	-10		5-5	;		5-5		-	44%)	1()-12			6-5			4-	7	
Be	hind:		6	6-5		3-3	}		3-2		45-	49%)		2-4			1-4			1-	0	
	Tied:			2-1		0-1			2-0			54%			5-0			1-0			4-		
	nead:)-7		4-3			6-4			59%			0-0			0-0			0-	-	
	hind:			7-8		3-5			4-3		+	60%)		1-0			0-0			1-	0	
	Tied:			-1		1-1			0-0														
4th Al	nead:		12	2-5		6-3	3		6-2														

4-5 5-11 1-6 Behind: Tied: 1-0 1-0 0-0

200	7 G A	MI	E HI	GHS							
PLAYER	MINUTES	FIELD GOALS	FREE THROWS	OFFENSIVE	REBOUNDS DEFENSIVE		ASSISTS	STEALS	TURNOVERS	BLOCKED Shots	POINTS
JAMIE CAREY	28C MAY 31	4 (2) AUG. 11	2T(2 AUG. 11	1T MAY 26	5C AUG. 15	5C AUG. 15	5C MAY 31	1T(4) AUG. 17	3T JUL. 26	OT	13T AUG. 11

JAMIE CAREY	28C MAY 31 @ CHI	4 (2) AUG. 11 @ CHI	2T(2 AUG. 11 @ CHI	1T MAY 26 VS L.A.	5C AUG. 15 @ IND	5C AUG. 15 @ IND	5C MAY 31 @ CHI	1T(4) AUG. 17 @ N.Y.	3T JUL. 26 VS N.Y.	OT	13T AUG. 11 @ CHI	
CORI CHAMBERS	1C MAY 26 VS L.A.	OC	OC	00	OC	00	OC	OC	2C MAY 26 VS L.A.	OC	OC	
ERIKA DE SOUZA	28C MAY 23 @ S.A.	8C(2) JUL. 26 VS N.Y.	6C MAY 23 @ S.A.	5C MAY 26 VS L.A.	7C JUL. 24 VS DET	9C(3) JUL. 26 VS N.Y.	3C(2) JUL. 6 @ PHOE	2C(2) JUL. 29 @ N.Y.	4C(2) MAY 31 @ CHI	5C JUL. 24 VS DET	16C(3) JUL. 26 VS N.Y.	
KATIE DOUGLAS	42 MAY 31 @ CHI	11T(2) JUL. 24 VS DET	11 JUN. 29 VS IND	4 (2) AUG. 19 VS WASH	6 JUN. 22 @ IND	9 (2) AUG. 19 VS WASH		4 (7) AUG. 19 VS WASH	5 (2) JUL. 6 @ PHOE	2 (2) JUN. 26 VS WASH	30C JUN. 22 @ IND	
MARGO DYDEK	33 (2) JUL. 12 @ SAC	8 AUG. 11 @ CHI	6 JUL. 7 @ L.A.	3 (3) JUN. 29 VS IND	10 (2) AUG. 14 @ WASH	13 JUN. 29 VS IND	4 (2) JUL. 22 VS HOU.	2 (2) JUL. 11 @ SEA	5 (2) AUG. 19 VS WASH	6 JUL. 12 @ SAC	18 AUG. 11 @ CHI	
KAMESHA HAIRSTON	29C MAY 31 @ CHI	3C MAY 31 @ CHI	3C(2) JUN. 26 VS WASH	4C JUN. 27 @ DET	5C MAY 31 @ CHI	7C MAY 31 @ CHI	1C(6) JUN. 29 VS IND	1C(7) JUL. 31 VS CHI	2C MAY 23 @ S.A.	OC	9C MAY 31 @ CHI	
ASJHA JONES	43C JUL. 6 @ PHOE	11C(3) JUL. 22 VS HOU.	9C(2) JUL. 7 @ L.A.	6T JUN. 17 VS CHI	8T(2) JUL. 6 @ PHOE	12T JUN. 17 VS CHI	6 JUL.6 @ PHOE	3T AUG. 11 @ CHI	7C(3) JUL. 6 @ PHOE	3T(2) JUL. 20 VS SEA	31C MAY 31 @ CHI	
MEGAN MAHONEY	14 MAY 26 VS L.A.	2 MAY 26 VS L.A.	5C MAY 19 @ WASH	2T(2) JUN. 22 @ IND	2 MAY 26 VS L.A.	2 (4) JUN. 26 VS WASH	2 (2) JUL. 7 @ L.A.	2T AUG. 11 @ CHI	2 (2) JUN. 29 VS IND	1T JUN. 13 @ MIN	7 MAY 26 VS L.A.	
EVANTHIA MALTSI	38C JUL. 22 VS HOU.	9C JUL. 7 @ L.A.	3C JUL. 26 VS N.Y.	3C JUN. 27 @ DET	7C JUL. 29 @ N.Y.	8C JUL. 29 @ N.Y.	5C AUG. 15 @ IND	3C(3) AUG. 11 @ CHI	3C(3) AUG. 19 VS WASH	1C(2) JUL. 29 @ N.Y.	23C JUL. 7 @ L.A.	
KRISTEN RASMUSSEN	38 JUL. 6 @ PHOE	6 JUL. 6 @ PHOE	7 JUN. 10 VS DET	6 JUL. 31 VS CHI	11C JUL. 6 @ PHOE	13 JUL. 6 @ PHOE	4 AUG. 19 VS WASH		4 (2) JUL. 6 @ PHOE	2 JUL. 31 VS CHI	17 JUL. 6 @ PHOE	
NYKESHA SALES	40 JUL. 6 @ PHOE	13C AUG. 15 @ IND	9 JUL. 12 @ SAC	5 JUL. 6 @ PHOE	7 JUN. 10 VS DET	8 JUN. 10 VS DET	6 JUN. 20 VS N.Y.	4 AUG. 17 @ N.Y.	6T MAY 23 @ S.A.	2 (3) AUG. 15 @ IND	32C AUG. 15 @ IND	
LINDSAY WHALEN	40C JUL. 12 @ SAC	13C JUL. 24 VS DET	10 JUL. 26 VS N.Y.	5C JUN. 13 @ MIN	10C JUN. 17 VS CHI	10T JUN. 17 VS CHI		5T(2) AUG. 14 @ WASH	6T AUG. 14 @ WASH	2C JUL. 22 VS HOU.	33C JUL. 24 VS DET	
le'coe Willingham	29C JUL. 12 @ SAC	3 (2) JUL. 31 VS CHI	4 (2) JUN. 26 VS WASH	4T JUL. 26 VS N.Y.	6C JUN. 2 VS PHOE	8C JUN. 2 VS PHOE	3T AUG. 7 VS SAC	2T AUG. 15 @ IND	3 AUG. 17 @ N.Y.	2C AUG. 4 VS IND	10 JUN. 23 VS S.A.	
SUN HIGH GAMES	250 JUL. 6 @ PHOE	39 JUL. 7 @ L.A.	31 MAY 19 @ WASH	19 JUL. 31 VS CHI	34 JUL. 6 @ PHOE	5 JUL. 6 @ PHOE	26 MAY 31 @ CHI	14 AUG. 11 @ CHI	25 JUL. 6 @ PHOE	9 (3) AUG. 4 VS IND	110 JUL. 7 @ L.A.	
	200 (30) AUG. 19 VS WASH	19 JUN. 23 VS S.A.	2 (2) AUG. 17 @ N.Y.	5 (3) AUG. 11 @ CHI	17 AUG. 7 VS SAC	24 (2) AUG. 7 VS SAC	10 (2) AUG. 17 @ N.Y.	3 (3) JUN. 17 VS CHI	8 JUN. 1 VS DET	1 (2) AUG. 7 VS SAC	58 JUN. 23 VS S.A.	
OPPONENTS HIGH GAMES	250 JUL. 6 @ PHOE	43 JUL. 6 @ PHOE	25 JUN. 17 VS CHI	17 MAY 31 @ CHI	37 JUN. 10 VS DET	46 JUN. 15 @ DET	25 (2) JUN. 8 @ HOU.	14 (2) JUL. 29 @ N.Y.	21 (3) AUG. 11 @ CHI	6 MAY 19 @ WASH	111 JUL. 6 @ PHOE	
	200 (30) AUG. 19 VS WASH	22 JUL. 31 VS CHI	7 (3) AUG. 11 @ CHI	4 (2) JUL. 31 VS CHI	14 MAY 31 @ CHI	22 JUL. 7 @ L.A.	11 AUG. 14 @ WASH	1 AUG. 4 VS IND	8 JUN. 17 VS CHI	0 (3) JUN. 29 VS IND	56 JUL. 31 VS CHI	

"C" indicates a new career-high, "T" a tied career-high.

Numbers in parentheses indicate the number of games in which a player or team has reached a given total, if more than one.



2006 REGULAR SEASON STATISTICS

				– FIE	LD G	DALS –	-3-P	OINT FG –	– FRE	E THI	ROWS -	RE	BOU	INDS -								
PLAYER	G	GS	MIN	FG	FGA	PCT	FG	FGA PCT	FT	FTA	PCT	OFF	DEF	TOT	AST	PF	DQ	STL	TO	BLK	PTS	AVG
K. Douglas	32	32	1002	179	404	0.443	73	173 0.422	94	112	0.839	38	83	121	79	48	0	62	73	4	525	16.4
N. Sales	22	20	611	109	254	0.429	32	80 0.400	36	50	0.720	21	61	82	60	43	0	26	29	6	286	13.0
T. McWillFrank	32	32	992	164	329	0.498	1	8 0.125	81	110	0.736	104	202	306	80	76	0	35	78	31	410	12.8
A. Jones	34	2	772	155	334	0.464	5	19 0.263	62	79	0.785	59	124	183	46	74	0	23	60	20	377	11.1
M. Dydek	34	34	747	125	253	0.494	1	4 0.250	69	84	0.821	35	171	206	40	73	0	21	50	85	320	9.4
L. Whalen	33	33	857	88	226	0.389	8	62 0.129	112	124	0.903	17	105	122	153	56	0	34	79	2	296	9.0
E. Phillips	34	13	613	57	145	0.393	24	70 0.343	44	50	0.880	20	53	73	80	38	1	29	38	2	182	5.4
J. Carey	24	0	289	22	58	0.379	14	40 0.350	5	5	1.000	1	15	16	32	24	0	7	17	0	63	2.6
L. Summerton	33	3	361	32	74	0.432	3	15 0.200	16	27	0.593	12	24	36	19	38	0	3	20	2	83	2.5
M. Mahoney	31	1	351	26	85	0.306	7	29 0.241	17	19	0.895	15	51	66	24	38	0	7	25	1	76	2.5
L. Willingham	29	0	211	25	53	0.472	6	10 0.600	7	13	0.538	20	35	55	17	23	0	5	15	0	63	2.2
B. Queenan	4	0	10	0	1	0.000	0	0 0.000	2	2	1.000	0	0	0	0	0	0	0	1	0	2	0.5
J. Brungo	4	0	8	0	0	0.000	0	0 0.000	0	0	0.000	0	0	0	0	0	0	0	1	0	0	0.0
A. Anderson	1	0	1	0	0	0.000	0	0 0.000	0	0	0.000	0	2	2	0	0	0	0	0	0	0	0.0
SUN	34		6825	982	2216	0.443	174	510 0.341	545	675	0.807	342	926	1268	630	530	1	252	515	153	2683	78.9
OPPONENTS	34		6825	948	2357	0.402	163	508 0.321	358	500	0.716	368	783	1151	528	646	2	273	486	103	2417	71.1

																	-	– CAI	REER I	HIGHS	; —	
	-	– SIN	IGLE-	GAM	e hig	HS -	-			— A	VERA	GE PE	r gan	1E —		(C=SET	, T=T	IED TH	IS SE	ASON	I)
PLAYER	MIN	REB	AST	ST	TO	BL	PTS	1	MIN	REB	AST	STL	TO	BLK	PTS	FC	FGA	FT	FTA	REB	AST	PTS
K. Douglas	38	8	6	4	6	1	28	3	1.3	3.8	2.5	1.9	2.3	0.1	16.4	11	19	12	14	12	7	28
N. Sales	38	10	5	4	4	2	24	2	7.8	3.7	2.7	1.2	1.3	0.3	13.0	12	21	13	16	10	8	31
T. McWillFrank	39	17	7	3	5	4	22	3	1.0	9.6	2.5	1.1	2.4	1.0	12.8	11	23	11	14	17	7	28
A. Jones	36	11	5	3	5	2	22	2	2.7	5.4	1.4	0.7	1.8	0.6	11.1	10	19	8	10	12	7	22
M. Dydek	38	15	4	4	4	7	19	2	2.0	6.1	1.2	0.6	1.5	2.5	9.4	9	16	10	11	15	7	27
L. Whalen	35	10	9	3	6	1	20	2	6.0	3.7	4.6	1.0	2.4	0.1	9.0	9	17	12	13	10	13	28
E. Phillips	31	6	6	3	4	1	19	1	8.0	2.1	2.4	0.9	1.1	0.1	5.4	6	9	5	6	6	6	19
J. Carey	24	4	4	1	3	0	13	1	2.0	0.7	1.3	0.3	0.7	0.0	2.6	5	6	2	2	4	4	13
L. Summerton	24	5	3	1	4	1	11	1	0.9	1.1	0.6	0.1	0.6	0.1	2.5	5	7	4	4	5	3	11
M. Mahoney	21	6	3	2	3	1	9	1	1.3	2.1	0.8	0.2	0.8	0.0	2.5	4	7	4	4	6	3	9
L. Willingham	20	6	3	2	4	0	10	1	7.3	1.9	0.6	0.2	0.5	0.0	2.2	6	9	6	8	6	3	12
B. Queenan	4	0	0	0	1	0	2	2	2.5	0.0	0.0	0.0	0.3	0.0	0.5	0	1	2	2	0	0	2
J. Brungo	3	0	0	0	1	0	0	2	2.0	0.0	0.0	0.0	0.3	0.0	0.0	2	6	2	2	4	3	6
A. Anderson	1	2	0	0	0	0	0		1.0	2.0	0.0	0.0	0.0	0.0	0.0	0	1	0	0	2	0	0
SUN	225	50	25	12	26	11	92	20	00.7	37.3	18.5	7.4	15.1	4.5	78.9	38		35	47	50	26	103
OPPONENTS	225	50	23	17	23	7	91	20	10.7	33.9	15.5	80	14.3	3.0	711	- 38	83	33	44	51	30	103

2006 REGULAR SEASON RESULTS

DATE	OPPONENT	SCORE	W-L	HIGH SCORER	HIGH REBOUNDER	HIGH ASSISTS	OPP. HIGH SCORER
May 20	NEW YORK	W 91-74	1-0	Sales 19	Sales 10	Whalen/Sales 5	Hammon 20
May 23	@Minnesota	W 81-69	2-0	Douglas 28	McWilliams-Franklin 12	Whalen 6	Augustus 21
May 27	DETROIT	L 77-73(0T)	2-1	Douglas 18	Douglas/	Phillips/Whalen 5	Smith 23
2		. ,			McWilliams-Franklin 7	·	
Jun 1	@Charlotte	W 89-65	3-1	Sales 18	Dydek 15	Douglas 5	Bond 14
Jun 3	CHARLOTTE	W 89-71	4-1	Dydek 17	McWilliams-Franklin 15	Sales 5	Mazzante 13
Jun 7	@New York	W 75-60	5-1	Douglas 17	McWilliams-Franklin 7	Phillips/Sales 4	Schumacher 14
Jun 9	SEATTLE	W 85-81	6-1	Douglas 18	Dydek 12	Whalen 9	Burse 23
Jun 11	WASHINGTON	W 85-71	7-1	Douglas 26	Douglas 7	Whalen/Jones 4	Beard 29
Jun 16	@Phoenix	L 91-86	7-2	Douglas 27	McWilliams-Franklin 17	Whalen 4	Taurasi 35
Jun 17	@Los Angeles	L 82-70	7-3	Jones 16	3 Tied with 5	Whalen 5	Leslie 32
Jun 20	@Charlotte	W 90-66	8-3	Sales 15	McWilliams-Franklin 9	Whalen 6	Sam 15
Jun 22	MINNESOTA	W 79-62	9-3	Whalen/Dydek 16	Jones 11	Sales 4	Ohlde 16
Jun 23	@Chicago	W 84-79	10-3	Sales 23	McWilliams-Franklin 14	Whalen 6	Perkins 13
Jun 25	@Washington	L 87-80	10-4	3 Tied with-15	McWilliams-Franklin 11	Whalen 6	Melvin 25
Jun 27	HOUSTON	W 73-57	11-4	Sales 19	Dydek 13	Whalen 6	Staley 17
Jun 30	DETROIT	L 70-64	11-5	Jones 16	McWilliams-Franklin 10	Whalen 5	Smith 21
Jul 1	@Indiana	W 76-66	12-5	Douglas 22	Whalen 10	Whalen Sales 3	Catchings 15
Jul 6	CHARLOTTE	W 76-71	13-5	Whalen 20	Dydek 9	Whalen 5	Smith 17
Jul 8	PHOENIX	W 82-77	14-5	Douglas 22	McWilliams-Franklin 12	McWilliams-Franklin 5	Taurasi 25
Jul 15	@Sacramento	L 69-63	14-6	McWilliams-Franklin 13	McWilliams-Franklin 10	Phillips 4	Griffith 21
Jul 16	@Seattle	W 92-83	15-6	Douglas 26	Dydek 14	McWilliams-Franklin 7	Jackson 20
Jul 20	CHICAGO	W 86-72	16-6	Douglas 19	McWilliams-Franklin 8	Whalen 7	Perkins 21
Jul 22	@San Antonio	W 79-61	17-6	Dydek 18	McWilliams-Franklin 10	Whalen/	Young 16
						McWilliams-Franklin 7	
Jul 24	@New York	W 89-71	18-6	McWilliams-Franklin 22	Dydek 10	Douglas 6	Kraayeveld 22
Jul 25	WASHINGTON	W 86-73	19-6	Douglas 28	McWilliams-Franklin 12	McWilliams-Franklin 6	Milton Jones 17
Jul 28	SACRAMENTO	W 75-68	20-6	Douglas 19	McWilliams-Franklin 14	Douglas 6	Powell 17
Jul 30	SAN ANTONIO	W 72-65	21-6	Jones 22	Jones/Dydek 8	Carey 4	Young 15
Aug 1	NEW YORK	W 66-52	22-6	Jones 22	McWilliams-Franklin/	Phillips 5	Moore
					Dydek 10		
Aug 3	LOS ANGELES	W 72-63	23-6	McWilliams-Franklin 22	Jones 10	Phillips 5	Leslie 18
Aug 6	@Houston	W 86-67	24-6	McWilliams-Franklin 21	McWilliams-Franklin 13	Whalen 9	Swoopes 21
Aug 8	@Chicago	W 85-59	25-6	Douglas 19	McWilliams-Franklin 12	Whalen Jones 5	Ngoyisa 11
Aug 9	@Indiana	W 71-63	26-6	Jones 21	McWilliams-Franklin 14	Sales 5	Whitmore 16
Aug 11	INDIANA	L 87-68	26-7	Sales 17	McWilliams-Franklin 5	Phillips 4	DeForge 20
Aug 13	@Detroit	L 88-65	26-8	McWilliams-Franklin 13		Phillips/Dydek 3	Nolan 19
					McWilliams-Franklin 5		

PLAYOFFS

DATE	OPPONENT	SCORE	HIGH SCORER	HIGH REBOUNDER	HIGH ASSISTS	OPP. HIGH SCORER
Aug 18	@Washington	W 76-61	Whalen-22	McWillFranklin-14	McWillFranklin-6	Milton-Jones-15
Aug 20	WASHINGTON	W 68-65	Douglas-16	McWillFranklin-14	Sales-5	Beard-21
Aug 24	@Detroit	L 70-59	Phillips-Whalen-13	McWillFranklin-9	3 Tied with-3	Nolan-21
Aug 26	DETROIT	W 77-68	McWillFranklin-18	Jones-8	Sales-4	Nolan-27
Aug 27	DETROIT	L 79-55	McWillFranklin-12	Dydek-9	Sales-3	Cash-Smith-16

TEAM NOTES:

- The Connecticut Sun advance to the Eastern Conference Finals for the fourth consecutive year.
- The Sun capture its third consecutive Eastern Conference regular season title with a record of 26-8.
- The Sun become the first team in WNBA history to have all five starters named to the All-Star game. Katie Douglas wins MVP as the East wins the game for the first time in history.
- The Sun tip off the regular season with a 91-74 victory over the New York Liberty, marking the first time the franchise has won its season opener.

SUN HISTORY

2006 SUN STARTING LINEUPS

Nykesha Sales	Taj McWilliams-Franklin	Margo Dydek	Katie Douglas	Lindsay Whalen	11-5
Nykesha Sales	Asjha Jones	Margo Dydek	Katie Douglas	Lindsay Whalen	2-0
Megan Mahoney	Taj McWilliams-Franklin	Margo Dydek	Katie Douglas	Lindsay Whalen	1-0
Laura Summerton	Taj McWilliams-Franklin	Margo Dydek	Katie Douglas	Lindsay Whalen	1-1
Erin Phillips	Taj McWilliams-Franklin	Margo Dydek	Katie Douglas	Lindsay Whalen	11-0
Nykesha Sales	Taj McWilliams-Franklin	Margo Dydek	Erin Phillips	Lindsay Whalen	0-1
Nykesha Sales	Taj McWilliams-Franklin	Margo Dydek	Laura Summerton	Erin Phillips	0-1
*Includes postseason					

GAMES MISSED TO INJURIES: (15)

Jamie Carey (strained right hamstring), 3 games, 6/30-7/6 Nykesha Sales (sore Achilles tendon), 12 games, 7/6-8/6

CONNECTICUT SUN MISCELLANEOUS STATISTICS

	RECORD	HOME	ROAD	OT	
Overall	26-8	14-3	12-5	0-1	
EASTERN	15-5	7-3	8-2	0-1	
WESTERN	11-3	7-0	4-3	0-0	

TEAM WINNING & LOSING STREAKS

		ERA		mu	011		NO	ŀ	юн	E						I	ROA	D					
	Los	ss -	2					L	.055	- 1						l	_055	; - 1					
Long:	Wi	n - 1	2					١	Vin	- 8						1	Nin	- 6					
	Los	SS -	2					L	.055	- 1						l	_055	5 - 2					
Last:	Wi	n - 8	3/9 @	⊉ IN	D 63	3-71		١	Vin	- 8/3	3 vs	L.A.	72-	63		1	Nin	- 8/	9@	IND	71-	·63	
	Los	ss -	8/13	8@	DET	88-	65	L	.055	- 8/	11 \	/s IN	ID 8	7-68	3	l	_055	5 - 8	/13	@ D	ET 8	38-6	5
	WO)ST			FEN				OPP					ATT							
May	2			1			+ 25)+ 1			17				mes					
June	9			4			< 1-4	-		.500)< 1	6-1			5,46	57	Tot	al					
July	10			1			FEN								380			erag	е				
Aug.	5				+ 11	-7						9,3	341		Hig	h							
					< 15	-1																	
MARGINS	1	70< 1 2 3 4 5 6 7 1 3 0 2				7		9		11									20	21	22	_	
Won By:				1	-	-		1	2	1		1	1	3	1	1	2	3	1				0
Lost By:				1	1	2	1	0	0	0		1	0	0	0	0	0	0	1				1
	24	25		27	28	29	30	31	32	33	34	35	36	37	38	39	40	41	42	43	44	45	46
Won By:	2		1																				
Lost By:	0		0																				
At Start Of	f:		OVE	ERAL	L	Н	юм	E	RC	AD		FG	%	0	VEF	RALL	. 1	HOM	IE	B	OAD)	
2nd Half	Ahea	d:	2	1-2			12-1		9	-1		-4	4%		13	-6		9-2			4-4		
	Behi	nd:	4	4-6			2-2		2	-4	4	5-4	9%		3-	2		2-1			1-1		
	Fied:			1-0			0-0		1	-0	5	0-5	4%		10	-0		3-0			7-0		
												5-5			0-			0-0			0-0		
													0%		0-	-		0-0			0-0		
															-								


2006 GAME HIGHS

PLAYER	MINUTES	FIELD GOALS	FREE THROWS	OFFENSIVE	REBOUNDS DEFENSIVE	TOTAL	ASSISTS	STEALS	TURNOVERS	BLOCKED SHOTS	POINTS
JESSICA BRUNGO	3 AUG. 13 @ DET	0 0 0	0 0 0	0 0 0	0 0 0	0 0 0	0 0 0	0 0 0	1 AUG. 11 VS IND	0 0 0	0 0 0
JAMIE CAREY	24 JUL. 15 @ SAC	5 AUG. 8 @ CHI	2T (2) JUL. 30 VS SAN	1 JUL. 15 @ SAC	4 AUG. 3 VS LAS	4 AUG. 3 VS LAS	4T (2) JUL. 30 VS SAN	1T (7) AUG. 13 @ DET	3 JUL. 15 @ SAC	0 0 0	13 AUG. 8 @ CHI
KATIE DOUGLAS	38 JUN. 23 @ CHI	10 JUN. 11 VS WAS	9 (2) JUL. 25 VS WAS	3 (3) JUN. 22 VS MIN	6 (3) JUL. 1 @ IND	8 JUL. 1 @ IND	6 (2) JUL. 28 VS SAC	4 (4) JUL. 8 VS PHO	6T (2) JUL. 15 @ SAC	1 (4) JUL. 30 VS SAN	28T (2) JUL. 25 VS WAS
MARGO DYDEK	38 JUL. 16 @ SEA	9 JUL. 22 @ SAN	5 (2) JUL. 25 VS WAS	4 (2) JUN. 27 VS HOU	12T (2) JUL. 16 @ SEA	15 JUN. 1 @ CHA	4 AUG. 6 @ HOU	4 JUL. 22 @ SAN	4 (2) JUN. 9 VS SEA	7 JUN. 30 VS DET	19 AUG. 6 @ HOU
ASJHA JONES	36 JUN. 9 VS SEA	10 AUG. 1 VS NYL	8 JUL. 30 VS SAN	6 AUG. 3 VS LAS	8 JUN. 22 VS MIN	11 (2) JUL. 8 VS PHO	5 AUG. 8 @ CHI	3T (2) AUG. 9 @ IND	5 MAY 27 VS DET	2 (4) JUL. 30 VS SAN	22T (2) AUG. 1 VS NYL
MEGAN MAHONEY	21 AUG. 13 @ DET	4 MAY 20 VS NYL	4 AUG. 13 @ DET	2 JUL. 8 VS PHO	6 JUL. 22 @ SAN	6 JUL. 22 @ SAN	3T (2) AUG. 1 VS NYL	2 JUN. 7 @ NYL	3T (3) AUG. 11 VS IND	1 JUL. 6 VS CHA	9 MAY 20 VS NYL
taj Mcwilliams Franklin	39 - JUL. 16 @ SEA	11 JUL. 24 @ NYL	7 JUL. 8 VS PHO	9 JUN. 16 @ PH0	11T (2) AUG. 6 @ HOU	17 JUN. 16 @ PH0	7T (2) JUL. 22 @ SAN	3T (3) JUL. 25 VS WAS	5T (3) JUN. 30 VS DET	4 JUL. 6 VS CHA	22 (2) AUG. 3 VS LAS
ERIN PHILLIPS	31 AUG. 8 @ CHI	6 JUL. 25 VS WAS	5 MAY 20 VS NYL	2T (3) JUL. 25 VS WAS	4T (3) JUL. 25 VS WAS	6 JUL. 25 VS WAS	6 JUL. 20 VS CHI	3T (3) AUG. 3 VS LAS	4 JUN. 1 @ CHA	1T (2) AUG. 11 VS IND	19 JUL. 25 VS WAS
BROOKE QUEENAN	4 AUG. 13 @ DET	0 0 0	2 AUG. 13 @ DET	0 0 0	0 0 0	0 0 0	0 0 0	0 0 0	1 JUL. 22 @ SAN	0 0 0	2 AUG. 13 @ DET
NYKESHA SALES	38 MAY 27 VS DET	9 JUN. 11 VS WAS	5 (2) JUN. 16 @ PHO	3 (2) JUN. 23 @ CHI	8 MAY 20 VS NYL	10 MAY 20 VS NYL	5 (3) AUG. 9 @ IND	4 JUN. 27 VS HOU	4 (2) JUN. 7 @ NYL	2 (2) JUN. 27 VS HOU	24 JUN. 11 VS WAS
LAURA SUMMERTON	24 I JUL. 1 @ IND	5 JUN. 20 @ CHA	4 JUN. 11 VS WAS	2T (3) JUN. 30 VS DET	4 JUN. 20 @ CHA	5 JUN. 20 @ CHA	3T (2) JUN. 30 VS DET	1T (3) AUG. 11 VS IND	4 JUL. 15 @ SAC	1T (2) JUL. 16 @ SEA	11 JUN. 20 @ CHA
LINDSAY WHALEN	35 JUL. 28 VS SAC	6 (2) JUL. 28 VS SAC	12 JUL. 6 VS CHA	2 (2) AUG. 6 @ HOU	9 JUL. 1 @ IND	10 JUL. 1 @ IND	9 (2) AUG. 6 @ HOU	3 (2) JUL. 6 VS CHA	6 JUL. 15 @ SAC	1T (2) JUL. 30 VS SAN	20 JUL. 6 VS CHA
LECOE WILLINGHAM	20 I AUG. 13	4 (2) JUL. 30	6 AUG. 8	2 (6) AUG. 13	4T (3) AUG. 1	6 AUG. 1	3T (2) JUN. 20	2T (2) JUN. 11	4 AUG. 13	0 0	10 JUN. 20
SUN HIGH GAMES	225 MAY 27 VS DET	38 JUN. 20 @CHA	27 JUL. 25 VS WAS	18 JUL. 8 VS PHO	36 AUG. 1 VS NYL	50 JUN. 22 VS MIN	25 (2) JUL. 22 @ SAN	12 (2) JUN. 3 VS CHA	26 JUL. 15 @ SAC	11 JUN.30 VS DET	92 JUL. 16 @ SEA
SUN LOW GAMES	200 (33) AUG. 13 @ DET	22 JUN. 30 VS DET	5 JUN. 20 @ CHA	4 (2) AUG. 6 @ HOU	14 JUN. 17 @ LAS	25 JUN. 17 @ LAS	14 (3) AUG. 13 @ DET	3 (3) AUG. 11 VS IND	8 AUG. 3 VS LAS	1 (2) AUG. 8 @ CHI	63 JUL. 15 @ SAC
OPPONENTS HIGH GAMES	225 MAY 27 VS DET	38 AUG. 13 @ DET	25 JUN. 16 @ PH0	20 JUN. 17 @ LAS	36 MAY 27 VS DET	50 MAY 27 VS DET	23 (2) AUG. 11 VS IND	17 JUL. 15 @ SAC	23 MAY 27 VS DET	7 MAY 27 VS DET	91 JUN. 16 @ PH0
OPPONENTS LOW GAMES	200 (3) AUG. 13 @ DET	21 AUG. 1 VS NYL	3 AUG. 1 VS NYL	4 JUN. 20 @ CHA	16 JUN. 1 @ CHA	24 (2) JUN. 20 @ CHA	9 JUN. 27 VS HOU	4 (5) AUG. 8 @ CHI	6 JUN. 22 VS MIN	1 (7) AUG. 11 VS IND	52 AUG. 1 VS NYL

"C" indicates a new career-high, "T" a tied career-high.

Numbers in parentheses indicate the number of games in which a player or team has reached a given total, if more than one.

2010 Media Guide | 55



2005 REGULAR SEASON STATISTICS (26-8; EASTERN CONFERENCE CHAMPIONS)

				- FIE	LD GC)ALS –	-3-P	OINT FG –	– FREI	E THF	ROWS -	RE	BOU	NDS -									
PLAYER	G	GS	MIN	FG	FGA	PCT	FG	FGA PCT	FT	FTA	PCT	OFF	DEF	TOT	AST	PF	DQ	STL	TO	BLK	PTS	AVG	
Sales	34	34	1074	201	482	0.417	49	116 0.422	81	108	0.750	36	88	124	74	96	0	61	64	10	532	15.6	
McWill-Frank	34	34	1083	180	364	0.495	4	18 0.222	107	136	0.787	78	170	248	65	80	1	37	59	25	471	13.9	
Whalen	34	34	1047	135	290	0.466	16	46 0.348	125	156	0.801	29	99	128	172	90	0	42	89	2	411	12.1	
Douglas	32	32	998	119	288	0.413	31	110 0.282	82	106	0.774	45	85	130	94	57	0	48	54	4	351	11.0	
Jones	33	4	705	133	275	0.484	2	5 0.400	33	56	0.589	54	67	121	40	70	0	10	51	7	301	9.1	
Dydek	31	30	671	87	162	0.537	1	2 0.500	50	65	0.769	27	168	195	38	62	0	8	47	71	225	7.3	
Wyckoff	34	1	596	35	88	0.398	22	52 0.423	13	20	0.650	25	70	95	35	82	0	13	28	9	105	3.1	
Carey	15	0	86	7	19	0.368	4	13 0.308	0	0	0.000	2	4	6	7	9	0	2	4	0	18	1.2	
Willingham	18	0	91	7	17	0.412	0	0 0.000	10	20	0.500	10	7	17	3	16	0	2	14	0	24	1.3	
Brungo	12	0	47	1	9	0.111	0	4 0.000	0	0	0.000	1	5	6	2	4	0	0	2	0	2	0.2	
Summerton	11	0	43	3	9	0.333	0	0 0.000	4	5	0.800	5	5	10	3	11	0	2	4	0	10	0.9	
Derevjanik	34	1	359	8	22	0.364	1	7 0.143	7	16	0.438	10	20	30	40	47	0	11	26	2	24	0.7	
SUN	34		6800	916	2025	0.452	130	373 0.349	512	688	0.744	322	788	1110	573	624	1	236	442	130	2474	72.8	
OPPONENTS	34		6800	835	2100	0.398	122	400 0.305	452	599	0.755	350	728	1078	495	675	2	258	425	79	2244	66.0	

																-	– CAF	REER H	HIGHS	_		
	-	- SIN	GLE-	GAMI	E HIG	HS –	-		— F	VERA	ge pei	r gan	IE —		(C=SET	, T=T	IED TH	IIS SE	ASON	1)	
PLAYER	MIN	REB	AST	ST	TO	BL	PTS	MIN	REB	AST	STL	TO	BLK	PTS	FG	FGA	FT	FTA	REB	AST	PTS	
Sales	37	9	4	5	5	3	26	31.6	3.6	2.2	1.8	1.9	0.3	15.6	14	22	13	16	10	8	32	
McWill-Frank	38	14	4	3	4	2	25	31.9	7.3	1.9	1.1	1.7	0.7	13.9	11	23	11	14	14	6	28	
Whalen	37	9	8	4	6	1	28	30.8	3.8	5.1	1.2	2.6	0.1	12.1	9	15	15	16	9	13	28	
Douglas	37	9	6	5	5	2	22	31.3	4.1	2.9	1.5	1.7	0.1	11.0	11	18	12	14	12	7	28	
Jones	33	9	4	2	4	1	22	21.4	3.7	1.2	0.3	1.5	0.2	9.1	9	18	8	8	12	7	22	
Dydek	32	14	4	1	4	9	17	21.6	6.3	1.2	0.3	1.5	2.3	7.3	12	20	10	11	14	7	27	
Wyckoff	35	9	3	2	3	1	10	17.4	2.8	1.0	0.4	0.8	0.3	3.1	7	10	3	4	12	3	17	
Carey	15	1	2	1	1	0	5	5.7	0.4	0.5	0.1	0.3	0.0	1.2	2	4	0	0	1	3	5	
Willingham	12	3	1	1	3	0	7	5.1	0.9	0.2	0.1	0.8	0.0	1.3	6	10	6	7	7	3	12	
Brungo	18	2	1	0	2	0	2	3.9	0.5	0.2	0.0	0.2	0.0	0.2	2	6	2	2	4	3	6	
Summerton	9	5	1	1	2	0	4	3.9	0.9	0.3	0.2	0.4	0.0	0.9	4	6	2	6	5	1	9	
Derevjanik	30	5	3	1	6	1	4	10.6	0.9	1.2	0.3	0.8	0.1	0.7	2	7	2	2	5	3	6	
SUN	200	43	25	11	24	10	90	200.0	32.6	16.9	6.9	13.3	3.8	72.8	37	84	35	47	46	26	103	
OPPONENTS	200	47	23	19	19	6	95	200.0	31.7	14.6	7.6	13.0	2.3	66.0	38	79	33	44	51	30	103	

2005 REGULAR SEASON RESULTS

DATE	OPPONENT	SCORE	W-L	HIGH SCORER	HIGH REBOUNDER	HIGH ASSISTS	OPP. HIGH SCORER
May 21	@Detroit	L 78-67	0-1	McWilliams-Franklin 25	McWilliams-Franklin 10	Whalen 7	Braxton 18
May 22	@Washington	W 69-67	1-1	Douglas 16	McWilliams-Franklin 6	Whalen 4	Melvin 15
May 28	PHOENIX	W 85-68	2-1	McWilliams-Franklin 25	McWilliams-Franklin 9	Whalen 6	DeForge 20
June 4	SAN ANTONIO	W 80-69	3-1	McWilliams-Franklin 15 Dydek/Douglas 15	Jones 7	Whalen/Douglas 6	Thomas 17
June 7	SEATTLE	W 81-69	4-1	Douglas 20	Dydek 14	Whalen 8	Jackson 20
June 10	@Houston	W 77-57	5-1	Sales 21	Dydek 12	Whalen 6	Swoopes 15
June 11	@San Antonio	W 78-69	6-1	McWilliams-Franklin 17	McWilliams-Franklin 9 Douglas 9	Whalen 6	Ferdinand 16
June 18	DETROIT	W 73-63	7-1	Sales 17	McWilliams-Franklin 10	Whalen 6	Jones 11
June 20	@Los Angeles	W 90-70	8-1	Sales 26	Dydek 10	Whalen/Douglas 6	Holdsclaw 23
June 22	@Seattle	L 95-86	8-2	McWilliams-Franklin 21	McWilliams-Franklin 5	Whalen 6	Lennox 29
					Dydek/Whalen 5		
June 24	@Sacramento	W 61-50	9-2	McWilliams-Franklin 15	McWilliams-Franklin 14	Whalen 5	Walker 16
June 25	@Phoenix	W 77-69	10-2	Sales 22	Wyckoff 9	Wyckoff/Sales 3	Taurasi 28
June 28	SACRAMENTO	W 70-66	11-2	Sales 19	McWilliams-Franklin 7	Whalen 5	Walker/Griffith 16
June 30	MINNESOTA	W 71-56	12-2	Sales 18	McWilliams-Franklin 9	Whalen 6	Smith 11
July 7	@New York	L 89-79	12-3	Whalen 24	McWilliams-Franklin 8	Whalen 5	Wauters 23
July 13	@Indiana	L 64-53	12-4	Sales 15	Douglas 7	Whalen 4	Catchings 18
July 15	HOUSTON	W 70-66	13-4	Sales 22	Dydek 7	Whalen 5	Swoopes 21
July 17	@Minnesota	W 72-53	14-4	Dydek 17	Dydek 8	Douglas/Dydek 4	Lassiter/Smith 11
July 19	@Charlotte	W 64-55	15-4	Douglas 15	Dydek 11	Whalen 6	Feaster 14
July 20	@Detroit	L 66-57	15-5	Sales 17	McWilliams-Franklin 11	Sales/Whalen 3	Jones/Nolan 14
						Wyckoff 3	
July 22	CHARLOTTE	W 73-63	16-5	Sales 21	Sales 8	Whalen 7	Staley 15
July 26	INDIANA	W 68-55	17-5	Sales 19	Dydek 12	Whalen 5	Bevilaqua 19
July 28	NEW YORK	W 73-70	18-5	Sales 21	McWilliams-Franklin 6	Whalen 6	Wauters 19
					Douglas/Jones 6		
July 30	DETROIT	L 75-66	18-6	Dydek 16	Dydek 9	Douglas 4	Nolan 19
August 2	@New York	W 72-65	19-6	McWilliams-Franklin 19	McWilliams-Franklin 7	Whalen 6	Hammon 17
August 6	@Indiana	W 74-65	20-6	Sales 26	McWilliams-Franklin 12	Whalen 6	Catchings 17
August 9	LOS ANGELES	W 64-51	21-6	Douglas 22	Douglas 8	Whalen 6	Leslie 20
August 11	@Washington	W 80-65	22-6	Sales 20	McWilliams-Franklin 10	Whalen/Douglas 4	Beard 18
August 14	WASHINGTON	W 80-77	23-6	Sales 17	McWilliams-Franklin 7	Douglas 5	Smith-Taylor 17
August 18	CHARLOTTE	W 84-70		Whalen 28	McWilliams-Franklin 11	Whalen 6	Smith 15
August 20	NEW YORK	L 64-58	24-7	Whalen 22	McWilliams-Franklin 11	Whalen/Sales 3	Kraayeveld 14
August 23	INDIANA WASHINGTON	L 69-63	24-8 25-8	McWilliams-Franklin 16 Sales 20	McWilliams-Franklin 4	Whalen 5	Catchings 18
August 26 August 27	@Charlotte	W 81-47 W 78-69		Sales 20 Jones 22	Dydek 11 Jones/Dydek 9	Whalen 4	Milton-Jones 11 Sam 21
August 27	CHAHOLLE	vv /0-09	20-0	JULIES ZZ	JUIIES/DYUEK 9	Whalen 4	JdIII Z I

PLAYOFFS

DA	TE	OPPONENT	SCORE	HIGH SCORER	HIGH REBOUNDER	HIGH ASSISTS	OPP. HIGH SCORER
Au	gust 31	@Detroit	W 73-62	Sales 19	McWilliams-Franklin 9	Whalen 5	Nolan 14
Se	pt. 2	DETROIT	W 75-67	Whalen 27	Sales 12	Whalen 3	Nolan 23
Sej	pt. 8	@Indiana	W 73-68	McWilliams-Franklin 24	Whalen 7	Douglas 3	Miller 14
Sej	pt. 10	INDIANA	W 77-67 OT	McWilliams-Franklin 15	McWilliams-Franklin 7	Whalen/Derevjanik 4	Catchings 21
					Dydek 7		
Sej	pt. 14	SACRAMENTO	L 69-65	Sales 23	McWilliams-Franklin 10	Sales 4	Griffith 25
Sej	pt. 15	SACRAMENTO	W 77-70 OT	McWilliams-Franklin 24	McWilliams-Franklin 16	Sales/Carey 4	Powell/Griffith 16
						Derevjanik 4	
Sej	pt. 18	@Sacramento	L 66-55	Sales 17	McWilliams-Franklin 13	McWilliams-Franklin 2	Griffith 19
						Sales/Whalen 2	
Se	pt. 20	@Sacramento	L 62-59	Jones 21	McWilliams-Franklin 10	Whalen 5	Griffith 14

TEAM NOTES:

- The Sun advance to the WNBA Finals for the second consecutive year, competing in the first-ever best-of-five postseason series.
- The Sun win the Eastern Conference Championship for the second consecutive year with a sweep of the Indiana Fever.
- The Sun complete the regular season with a record of 26-8, the best mark ever by an Eastern Conference team.
- The Connecticut Sun host the 2005 WNBA All-Star game at Mohegan Sun Arena. Mike Thibault is the coach for the Eastern Conference team that includes Nykesha Sales and Taj McWilliams-Franklin.

2005 SUN STARTING LINEUPS

Nykesha Sales	Taj McWilliams-Franklin	Margo Dydek	Katie Douglas	Lindsay Whalen	25-10
Nykesha Sales	Taj McWilliams-Franklin	Asjha Jones	Katie Douglas	Lindsay Whalen	3-1
Nykesha Sales	Taj McWilliams-Franklin	Margo Dydek	Brooke Wyckoff	Lindsay Whalen	1-0
Nykesha Sales	Taj McWilliams-Franklin	Margo Dydek	Jen Derevjanik	Lindsay Whalen	1-0
Nykesha Sales	Taj McWilliams-Franklin	Margo Dydek	Katie Douglas	Jen Derevjanik	1-0
*Includes postseas	on				

GAMES MISSED TO INJURIES: (11)

Jamie Carey (stress fracture in left fibula), eight games, 6/20-7/15 Katie Douglas (flu), one game, 6/25; (back), one game, 8/27 Lindsay Whalen (knee), one game, 9/15

CONNECTICUT SUN MISCELLANEOUS STATISTICS

	RECORD	НОМЕ	ROAD	OT	
Overall	26-8	14-3	12-5	0-0	
EASTERN	13-7	7-3	6-4	0-0	
WESTERN	13-1	7-0	6-1	0-0	

TEAM WINNING & LOSING STREAKS

	1 2 2				•					_								_					
								-	HOM	-						-	ROA	-					
	Wi	n - 2	2					/	Nin	- 1						1	Nin	- 4					
Long:	Wi	n - 8	5					1	Nin	- 10						1	Nin	- 4					
	Los	SS - 1	2					L	OSS	- 2						l	OSS	- 2					
Last:	Wi	n - 8	/27	@ C	HA	78-6	69	1	Nin	- 8/2	26 v	s W/	AS 8	1-4	7	١	Nin	- 8/2	27 @	D CH	IA 7	8-69	3
	Los	ss -	8/23	S VS	IND	69-	63	L	OSS	- 8/	23 \	/s IN	ID 6	9-63	}	l	_OSS	- 7	/20	@ D	ET 6	6-5	7
	WO	N	LC)ST		OFF	EN	SE		VS (OPP			HC	ME	ATT	END)AN(CE				
May	2			1		70+	- 21	-2		.500)+ 1	6-4		17			Gar	nes					
June	10)		1		70<	: 5-6	5		.500)< 1	0-4		12	1,94	4	Tot	al					
July	6	2 70+ 4-4				SE						7,1	73		Ave	erag	е						
Aug.	8					1						9,3	341		Hig	h							
					70<	: 22	-4																
MARGINS	1	1 2 3 4 5 6 7				-	8	9			12				16	17	18			21	22	2	
Won By:		1	2	2			1	1	4	2	2	1	2	1	2		1		1	2			
Lost By:						-			3	1	2												
	24	25	26	27	28	29	30	31	32	33	34	35	36	37	38	39	40	41	42	43	44	45	46
Won By:											1												
Lost By:																							
At Start O					L.			_		DAD		FG		0		ALL	. F	IOM			OAD)	
2nd Half)-3			4%		6-	-		2-2			4-3		
	Behi						. –			-2		45-4			12			7-1			5-2		
	Tied:		-	1-0			1-0		0	-0		50-5			8-	-		5-0			3-0		
		1 2 2 1 1 4 25 26 27 28 29 30 3 OVERALL HOME ad: 22-4 12-1 ind: 3-4 1-2									55-5			0-	-		0-0			0-0			
												+6	0%		0-	0		0-0			0-0		

2005 GAME HIGHS	2005	GAME	HIGHS
-----------------	------	------	-------

		FIELD	FREE		REBOUNDS					BLOCKED	
PLAYER N	IINUTES	GOALS	THROWS	OFFENSIVE	DEFENSIVE	TOTAL	ASSISTS	STEALS	TURNOVERS	SHOTS	POINTS
JESSICA BRUNGO	18 AUG. 27 @ CHA	1 JUL. 7 @ NYL	0 0 0	1 AUG. 27 @ CHA	2(2) AUG. 26 VS WAS	2(2) AUG. 26 VS WAS	1(2) AUG. 27 @ CHA	0 0 0	2 AUG. 27 @ CHA	0 0 0	2 JUL. 7 @ NYL
JAMIE CAREY	15 AUG. 27 @ CHA	2 AUG. 26 VS WAS	0 0 0	1T(2) AUG. 26 VS WAS	1T(4) AUG. 27 @ CHA	1T(6) AUG. 27 @ CHA	2 AUG. 27 @ CHA	1T(2) AUG. 14 VS WAS	1T(4) AUG. 27 @ CHA	0 0 0	5 AUG. 26 VS WAS
Jennifer Derevjanik	30 AUG. 27 @ CHA	2 JUN. 28 VS SAC	2T(2) AUG. 11 @ WAS	2T(2) AUG. 23 VS IND	4 AUG. 27 @ CHA	5 AUG. 27 @ CHA	3T(6) AUG. 26 VS WAS	1(11) AUG. 27 @ CHA	6 AUG. 27 @ CHA	1T(2) JUN. 10 @ HOU	4(2) AUG. 11 @ WAS
KATIE DOUGLAS	37 JUL. 22 VS CHA	8 JUN. 7 VS SEA	12 AUG. 9 VS LAS	6 JUN. 24 @ SAC	7T(2) AUG. 9 VS LAS	9 JUN. 11 @ SAN	6(2) JUN. 20 @ LAS	5 JUL. 22 VS CHA	5(2) AUG. 14 VS WAS	2 AUG. 14 VS WAS	22 AUG. 9 VS LAS
MARGO DYDEK	32 JUL. 17 @ MIN	8 JUL. 17 @ MIN	6(2) JUL. 30 VS DET	3(3) AUG. 9 VS LAS	12 JUL. 26 VS IND	14 JUN. 7 VS SEA	4(2) JUL. 17 @ MIN	1(8) AUG. 20 VS NYL	4 AUG. 9 VS LAS	9 JUN. 4 VS SAN	17 JUL. 17 @ MIN
ASJHA JONES	33 AUG. 18 VS CHA	9 AUG. 27 @ CHA	4(2) AUG. 27 @ CHA	5 JUL. 20 @ DET	6 JUN. 4 VS SAN	9(2) AUG. 27 @ CHA	4 AUG. 18 VS CHA	2 JUN. 10 @ HOU	4(2) AUG. 27 @ CHA	1(7) AUG. 18 VS CHA	22 AUG. 27 @ CHA
TAJ MCWILLIAMS FRANKLIN	38 JUN. 25 @ PH0	10(2) MAY 28 VS PHO	11 JUL. 30 VS DET	6 JUN. 24 @ SAC	9 AUG. 11 @ WAS	14 JUN. 24 @ SAC	4(5) AUG. 18 VS CHA	3T(5) JUL. 22 VS CHA	4 JUN. 18 VS DET	2(6) AUG. 14 VS WAS	25(2) MAY 28 VS PH0
NYKESHA SALES	37 AUG. 9 VS LAS	11 JUN. 20 @ LAS	6(2) AUG. 11 @ WAS	3 JUL. 22 VS CHA	7 MAY 21 @ DET	9 MAY 21 @ DET	4(6) JUL. 26 VS IND	5 JUL. 28 VS NYL	5(3) AUG. 14 VS WAS	3 JUL. 17 @ MIN	26(2) AUG. 6 @ IND
LAURA SUMMERTON	9 JUL. 22 VS CHA	2 JUL. 22 VS CHA	2 JUN. 20 @ LAS	2 JUL. 17 @ MIN	4 AUG. 27 @ CHA	5 AUG. 27 @ CHA	1T(3) AUG. 27 @ CHA	1T(2) AUG. 11 @ WAS	2 AUG. 27 @ CHA	0 0 0	4 JUL. 22 VS CHA
LINDSAY WHALEN	37 JUN. 24 @ SAC	9 AUG. 18 VS CHA	12 JUN. 25 @ PH0	3T(2) AUG. 20 VS NYL	7 JUN. 18 VS DET	9 JUN. 18 VS DET	8 JUN. 7 VS SEA	4(2) AUG. 18 VS CHA	6T(2) AUG. 6 @ IND	1T(2) JUL. 19 @ CHA	28 AUG. 18 VS CHA
LE'COE WILLINGHAM	12 AUG. 27 @ CHA	3 AUG. 26 VS WAS	2(2) AUG. 18 VS CHA	3 AUG. 26 VS WAS	2 JUL. 17 @ MIN	3(4) AUG. 27 @ CHA	1(3) AUG. 26 VS WAS	1(2) AUG. 27 @ CHA	3 JUN. 10 @ HOU	0 0 0	7 AUG. 26 VS WAS
BROOKE WYCKOFF	35 JUN. 25 @ PH0	4 JUN. 11 @ SAN	2(6) AUG. 27 @ CHA	2(4) JUL. 7 @ NYL	7 JUN. 25 @ PH0	9 JUN. 25 @ PH0	3T(5) JUL. 20 @ DET	2(2) AUG. 20 VS NYL	3T(2) JUL. 19 @ CHA	1(9) AUG. 27 @ CHA	10(2) AUG. 14 VS WAS
SUN HIGH GAMES	200 (34) AUG. 27 @ CHA	35 JUN. 20 @ LAS	32 JUN. 25 @ PHO	16 JUN. 24 @ SAC	31(4) AUG. 27 @ CHA	43 AUG. 26 VS WAS	25 JUN. 4 VS SAN	11 JUL. 28 VS NYL	24 JUL. 13 @ IND	10 JUN. 4 VS SAN	90 JUN. 20 @ LAS
SUN LOW GAMES	200 (34) AUG. 27 @ CHA	16 JUL. 30 VS DET	5(3) AUG. 23 VS IND	3 JUL. 26 VS IND	12 AUG. 23 VS IND	19 AUG. 23 VS IND	10(2) AUG. 6 @ IND	1(2) JUL. 7 @ NYL	6 JUN. 22 @ SEA	1(7) AUG. 23 VS IND	53 JUL. 13 @ IND
	200 (34) AUG. 27 @ CHA	35 JUN. 22 @ SEA	23 AUG. 27 @ CHA	21 JUN. 18 VS DET	32(2) JUL. 20 @ DET	47 MAY 21 @ DET	23 MAY 21 @ DET	19 JUL. 13 @ IND	19 JUN. 24 @ SAC	6 JUN. 25 @ PHO	95 JUN. 22 @ SEA
	200 (34) AUG. 27 @ CHA	17 JUL. 17 @ MIN	5(2) AUG. 14 VS WAS	5(2) JUL. 19 @ CHA	16 JUL. 7 @ NYL	21 JUL. 7 @ NYL	4 JUN. 24 @ SAC	1 JUN. 22 @ SEA	4 JUL. 7 @ NYL	1(8) AUG. 14 VS WAS	47 AUG. 26 VS WAS

"C" indicates a new career-high, "T" a tied career-high.

Numbers in parentheses indicate the number of games in which a player or team has reached a given total, if more than one.

2010 Media Guide | 57



2004 REGULAR SEASON STATISTICS (18-16; EASTERN CONFERENCE CHAMPIONS)

				- FIE	LD GO	ALS –	-3-PC	DINT FG –	- FRE	E THR	ROWS -	- RE	BOU	NDS –									
PLAYER	G	GS	MIN	FG	FGA	PCT	FG	FGA PCT	FT	FTA	PCT	OFF	DEF	TOT	AST	PF	DQ	STL	TO	BLK	PTS	AVG	
Sales	34	34	1096	210	486	.432	41	129 .318	56	77	.727	33	102	135	97	98	0	75	76	8	517	15.2	
McWill-Frank	34	34	1133	168	352	.477	0	12 .000	77	128	.602	83	161	244	63	96	1	48	73	45	413	12.1	
Douglas	34	34	1120	125	321	.389	53	153 .346	61	77	.792	33	99	132	90	73	0	50	52	13	364	10.7	
Palmer	33	33	786	108	253	.427	13	41 .317	68	85	.800	47	135	182	30	77	0	23	40	5	297	9.0	
Whalen	31	30	946	83	183	.454	20	57 .351	89	122	.730	21	69	90	148	72	0	39	94	0	275	8.9	
Jones	34	1	699	96	239	.402	2	6 .333	41	48	.854	51	67	118	39	82	0	20	53	18	235	6.9	
Willingham	23	0	175	24	38	.632	0	1 .000	20	26	.769	22	21	43	7	16	0	8	12	2	68	3.0	
Futrell	20	0	144	11	38	.289	7	17 .412	13	16	.813	7	12	19	10	20	0	5	7	1	42	2.1	
Black	31	4	347	26	56	.464	0	1 .000	3	4	.750	13	23	36	47	35	0	19	15	0	55	1.8	
Brungo	33	0	314	18	59	.305	10	38 .263	4	5	.800	10	27	37	27	21	0	4	12	4	50	1.5	
Derevjanik	23	0	140	7	26	.269	3	12 .250	2	-	1.000	1	8	9	14	20	0	8	10	0	19	0.8	
SUN	34		6900	876	2051	.427		467 .319	434	590	.736	321			572	610	1	299	462		2335	68.7	
OPPONENTS	34		6900	858	1996	430	145	384 378	443	599	740	306	757	1063	565	627	4	239	492	113	2304	67.8	

																		-	CAR	EER H	IGHS	—	
	-	– SIN	IGLE-	GAM	e higi	HS –	-			— F	VERA	ge pei	r gan	1E —		(C=S	ET,	T=TI	ED TH	IS SE	ASON	I)
PLAYER	MIN	REB	AST	ST	TO	BL	PTS	M	IN	REB	AST	STL	TO	BLK	PTS	FC	i F	GA	FT	FTA	REB	AST	PTS
Sales	42	10	8	6	6	2	28	32	.2	4.0	2.9	2.21	2.2	0.24	15.2	12	C 2	1T	13	16	10T	8C	31
McWill-Frank	42	14	4	4	5	4	22	33	.3	7.2	1.9	1.41	2.1	1.32	12.1	11		23	10	14	15	6	28
Douglas	39	8	7	5	6	1	25	32	.9	3.9	2.6	1.47	1.5	0.38	10.7	11	1	18	7T	9C	12	7C	28
Palmer	32	11	4	3	3	2	21	23	.8	5.5	0.9	0.70	1.2	0.15	9.0	14		31	12	18	15	5	32
Whalen	39	7	13	5	6	0	21	30	.5	2.9	4.8	1.26	3.0	0.00	8.9	80) 1	2C	10C	12C	7C	13C	21C
Jones	35	10	7	2	6	2	16	20	.6	3.5	1.1	0.59	1.6	0.53	6.9	8		18	8C	8C	12	7C	21
Willingham	20	6	2	2	2	1	12	7.	6	1.9	0.3	0.35	0.5	0.09	3.0	60) (9C	6C	7C	6C	2C	12C
Futrell	19	4	4	2	2	1	8	7.	2	1.0	0.5	0.25	0.3	0.05	2.1	30) (BC	6C	6C	4C	4C	8C
Black	22	4	3	3	3	0	6	11	.2	1.2	1.5	0.61	0.5	0.00	1.8	6		15	6	8	9	11	15
Brungo	18	4	3	1	2	1	6	9	5	1.1	0.8	0.12	0.4	0.12	1.5	20) (6C	2C	2C	4C	3C	6C
Derevjanik	30	3	3	3	2	0	6	6	1	0.4	0.6	0.35	0.4	0.00	0.8	20) (7C	2C	2C	3C	3C	6C
SUN	225	43	22	15	23	5	83	20	2.9	30.7	16.8	8.79	13.6	2.82	68.7	37		84	35T	47	46	26	103
OPPONENTS	225	43	23	12	26	8	85	20	2.9	31.3	16.6	7.03	14.5	3.32	67.8	38	3	79	33	44	51	30	103

2004 REGULAR SEASON RESULTS

DATE	OPPONENT	SCORE	W-L	HIGH SCORER	HIGH REBOUNDER	HIGH ASSISTS	OPP. HIGH SCORER
May 22	PHOENIX	L 65-58	0-1	McWilliams-Franklin 14	Palmer 10	McWilliams-Franklin 3	Taurasi 26
May 25 May 27 June 3	HOUSTON LOS ANGELES CHARLOTTE	L 68-57 W 82-73 W 71-62	0-2 1-2 2-2	Douglas 21 Douglas 25 Sales 20	Douglas/ Palmer 8 McWilliams-Franklin 9 Douglas/Palmer 7 McWilliams-Franklin 7	Whalen/Black 3 Whalen 5 Whalen/Douglas 7 Douglas 6	Thompson/Swoopes 17 Mabika 21 Mazzante 15
June 4 June 6 June 9 June 11 June 12 June 14	@Washington DETROIT @Phoenix @Seattle @Sacramento @Los Angeles	W 72-63 L 74-73 L 75-59 L 68-63 W 83-76 L 76-74 OT	3-2 3-3 3-4 3-5 4-5 4-6	Palmer 21 McWilliams-Franklin 17 Sales 23 Douglas/ Jones 13 Sales 22 Sales 19	Palm er 10 McWilliams-Franklin 7 Jones 5 McWilliams-Franklin 10 McWilliams-Franklin 11 McWilliams-Franklin 5 Jones/Palmer 5	Whalen 6 Sales 4 McWilliams-Franklin 3 Futrell 4 Sales 5 Sales 5	Holdsclaw 25 Cash 20 Taurasi 17 Jackson 22 Smith 15 Teasley 17
June 18 June 20 June 22 June 25	CHARLOTTE WASHINGTON @Indiana DETROIT	L 63-58 OT W 75-65 W 63-58 W 71-67 OT	4-7 5-7 6-7 7-7	Sales 19 McWilliams-Franklin 19 McWilliams-Franklin 18 Sales 22	Palmer 10 McWilliams-Franklin 8 McWilliams-Franklin 14 McWilliams-Franklin 10 Sales 10	Sales/Douglas 3 Whalen 5 Whalen 7 Whalen 10	Feaster 14 Holdsclaw 20 Catchings 19 Cash 22
June 27	@Detroit	W 74-72	8-7	Sales 19	McWilliams-Franklin 8 Douglas 8	Whalen 13	Cash 20
June 30	WASHINGTON	W 78-69	9-7	McWilliams-Franklin 13 Palmer/Sales 13	Jones 10	Whalen 7	Holdsclaw 21
July 6	INDIANA	W 79-77 OT	10-7		McWilliams-Franklin 5 Palmer 5	Whalen 10	Catchings 24
July 9 July 11 July 14 July 15 July 17 July 21 July 22	SACRAMENTO @Indiana @Minnesota @San Antonio @Houston @Detroit MINNESOTA	L 85-70 W 65-61 L 66-63 L 78-67 L 72-56 W 78-68 L 68-52	11-8 11-9 11-10 11-11 12-11	McWilliams-Franklin 18 Whalen 13 Whalen 18 McWilliams-Franklin 22 Sales 19 McWilliams-Franklin 17 Palmer 10	Palmer 8 Palmer 6 McWilliams-Franklin 14	Whalen 5 Sales 4 Douglas 5 Whalen 7 Whalen 4 Sales 5 Whalen 4	Lawson 21 Catchings 20 Ohlde 21 Thomas 23 Thompson 18 Nolan 20 Smith 27
July 24 July 30 July 31	SAN ANTONIO @Washington @New York	W 69-55 L 69-68 L 80-66	13-13	Sales 26 Sales 23 Sales 18	Jones 9 Whalen 7 McWilliams-Franklin 7	Whalen/Jones 7 Sales 8 McWilliams-Franklin 4 Whalen 4	Johnson 15 Beard 14 Hammon 24
Sept. 1 Sept. 3 Sept. 10 Sept. 12 Sept. 15 Sept. 17	SEATTLE @Charlotte	L 62-55 W 61-43 W 77-66 W 71-64 W 81-67 L 69-66	14-15 15-15 16-15 17-15	Whalen 14 Douglas 13 Whalen 21 Douglas 21 Sales 28 Whalen 16	McWilliams-Franklin 8 McWilliams-Franklin 6 McWilliams-Franklin 7 McWilliams-Franklin 10 McWilliams-Franklin 10 Sales 8	Sales 4 Whalen 6 Douglas 6 Sales/Whalen 5 Douglas 5 McWilliams-Franklin 4	Staley 12 Baranova 9 Hammon 17 Jackson 24 Sutton-Brown 22 Robinson 22
Sept. 19	INDIANA	W 80-60	18-16	Jones 16	McWilliams-Franklin 8	Palmer-Daniel 4 Black 3	Catchings 30

PLAYOFFS

DATE	OPPONENT	SCORE	HIGH SCORER	HIGH REBOUNDER	HIGH ASSISTS	OPP. HIGH SCORER
Sept. 25	@Washington	L 67-59	Whalen 16	McWilliams-Franklin 9	Douglas 4	Melvin 17
Sept. 27	WASHINGTON	W 80-70	Whalen 21	Sales 7	Whalen 6	Jackson 17
Sept. 29	WASHINGTON	W 76-56	Sales 18	McWilliams-Franklin 11	Douglas/Whalen 6	Beard 22
Oct. 1	@New York	W 61-51	Sales 15	McWilliams-Franklin 10	Whalen 5	Robinson 17
				Palmer-Daniel 10		
Oct. 3	NEW YORK	W 60-57	McWilliams-Franklin 18	McWilliams-Franklin 9	Douglas 4	Johnson 19
Oct. 8	SEATTLE	W 68-64	Douglas 18	Sales 9	Whalen 9	Lennox 17
Oct. 10	@Seattle	L 67-65	Sales 32	McWilliams-Franklin 7	Whalen 7	Lennox 27
Oct. 12	@Seattle	L 74-60	Sales 18	Douglas 6	McWilliams-Franklin 2	Lennox 23
					Douglas/Whalen 2	

TEAM NOTES:

- The Sun clinched the first Eastern Conference Championship in franchise history, earning their first trip to the WNBA Finals with a sweep of the New York Liberty.
- The Sun captured its first Eastern Conference regular season title with the victory over Indiana on September 19th.
- Nykesha Sales, Taj McWilliams-Franklin and rookie Lindsay Whalen are selected to play on the WNBA All-Star team that faces the United States Olympic Team in a tune-up game at Radio City Music Hall in New York City.
- Starting forward Brooke Wyckoff is lost for the season after suffering a torn anterior cruciate ligament in her knee during a scrimmage at Connecticut College on May 3rd.

2004 SUN STARTING LINEUPS

Nykesha Sales	Wendy Palmer	Taj McWilliams-Franklin	Debbie Black	Katie Douglas	1-3
Nykesha Sales	Wendy Palmer	Taj McWilliams-Franklin	Lindsay Whalen	Katie Douglas	21-16
Nykesha Sales	Asjha Jones	Taj McWilliams-Franklin	Lindsay Whalen	Katie Douglas	1-0
*Includes postseason					

GAMES MISSED TO INJURIES: (40)

Candace Futrell (two broken bones in right hand), four games, 7/24-7/31 Lindsay Whalen (strep throat), two games, 6/11-6/12 Brooke Wyckoff (anterior cruciate ligament tear), out for season

CONNECTICUT SUN MISCELLANEOUS STATISTICS

	RECORD	HOME	ROAD	OT	
Overall	18-16	10-7	8-9	2-2	
EASTERN	14-6	7-3	7-3	2-1	
WESTERN	4-10	3-4	1-6	0-1	

TEAM W	INNING & LOSING STREAKS		
	OVERALL	НОМЕ	ROAD
	Win - 1	Win - 1	Win - 2
Long:	Win - 6	Win - 4	Win - 3
	Loss - 3	Loss - 2	Loss - 3
Last:	Win - 9/19 vs IND 80-60	Win - 9/19 vs IND 80-60	Win - 9/15 @ CHA 81-67
	Loss - 9/17 vs N.Y. 69-66	Loss - 9/17 vs N.Y. 69-66	Loss - 9/1 @ CHA 62-55

	WON	LOST	OFFENSE	VS OPP	HOME AT	TENDANCE
May	1	2	70+ 14-3	.500+ 11-7	17	Games
June	8	5	70< 4-13	.500< 7-9	112,803	Total
July	4	7	DEFENSE		6,635	Average
Aug.	0	0	70+ 4-7		9,341	High
Sept.	5	2	70< 14-9			

MARGINS	1	2	3	4	5	6	7	8	9	10	11	12	13	14	15	16	17	18	19	20	21	22	23
Won By:	2	2	1		2		4	2	1		2				1		1						
Lost By:	2	1	2		2		2				2		1	1	3								
	24	25	26	27	28	29	30	31	32	33	34	35	36	37	38	39	40	41	42	43	44	45	46+
Won By:																							
Lost By:																							


At Start O	f:	OVERALL	HOME	ROAD	FG%	OVERALL	HOME	ROAD	
2nd Half	Ahead:	13-2	8-2	5-0	-44%	9-13	6-5	3-8	
	Behind:	4-14	1-5	3-9	45-49%	6-3	3-2	3-1	
	Tied:	1-0	1-0	0-0	50-54%	3-0	1-0	2-0	
					55-59%	0-0	0-0	0-0	
					+60%	0-0	0-0	0-0	

2004 GAME HIGHS

PLAYER	MINUTES	FIELD Goals	FREE Throws	OFFENSIVE	REBOUNDS DEFENSIVE	TOTAL	ASSISTS	STEALS	TURNOVERS	BLOCKED Shots	POINTS
DEBBIE BLACK	22 JUN. 11 @ SEA	3 JUL. 31 @ N.Y.	1 (3) SEP. 19 VS IND	3 JUL. 15 @ S.A.	3 (3) SEP. 19 VS IND	4 JUN. 11 @ SEA	3 (7) SEP. 19 VS IND	3 JUL. 31 @ N.Y.	3 (2) SEP. 19 VS IND	0	6 JUL. 31 @ N.Y.
JESSICA BRUNGO	18C SEP. 19 VS IND	2C(2) SEP. 12 VS SEA	2C SEP. 19 VS IND	1C(10) SEP. 17 VS N.Y.	3C(3) SEP. 1 @ CHA	4C MAY 22 VS PHOE	3C JUN. 22 @ IND	1C(4) SEP. 3 VS N.Y.	2C JUN. 20 VS WASH	1C(4) SEP. 3 VS N.Y.	6C JUN. 25 VS DET
jen Derevjani	30C K JUN. 14 @ L.A.	2C(2) JUN. 14 @ L.A.	2C JUN. 14 AT L.A.	1C JUN. 12 @ SAC	3C JUN. 14 @ L.A.	3C JUN. 14 @ L.A.	3C(3) JUN. 14 @ L.A.	3C JUN. 14 @ L.A.	2C(3) JUN. 20 VS WASH	OC	6C(2) JUN. 14 @ L.A.
KATIE DOUGLAS	39 JUN. 25 VS DET	8 SEP. 12 VS SEA	7T MAY 27 VS L.A.	2 (11) SEP. 1 @ CHA	7 (2) JUN. 27 @ DET	8 (2) JUN. 27 @ DET	7C MAY 27 VS L.A.	5T SEP. 3 VS N.Y.	6C(2) JUL. 24 VS S.A.	1 (13) SEP. 17 VS N.Y.	25 MAY 27 VS L.A.
CANDACE FUTRELL	19C JUN. 11 @ SEA	3C JUN. 11 @ SEA	6C SEP. 19 VS IND	3C JUL. 9 VS SAC	3C JUL. 15 @ S.A.	4C JUN. 11 @ SEA	4C JUN. 11 @ SEA	2C JUN. 30 VS WASH	2C(2) JUL. 14 @ MIN	1C JUL. 14 @ MIN	8C JUN. 11 @ SEA
ASJHA JONES	35 JUN. 25 VS DET	7 JUN. 25 VS DET	8C SEP. 19 VS IND	6T JUL. 14 @ MIN	7C JUN. 30 VS WASH	10 JUN. 30 VS WASH	7C JUL. 24 VS S.A.	2 (5) SEP. 10 @ N.Y.	6C JUN. 25 VS DET	2 (2) JUL. 17 @ HOU.	16 SEP. 19 VS IND
TAJ MCWILLIAN FRANKLIN	42 IS- JUN. 25 VS DET	9 (2) JUL. 15 @ S.A.	5 (4) SEP. 15 @ CHA	7 JUN. 22 @ IND	10 JUL. 14 @ MIN	14 (2) JUL. 14 @ MIN	4 (3) SEP. 17 VS N.Y.	4 (2) JUL. 15 @ S.A.	5 (2) SEP. 12 VS SEA	4 MAY 27 VS L.A.	22 JUL. 15 @ S.A.
WENDY PALMER	32 JUN. 14 @ L.A.	8 JUN. 4 @ WASH	6 JUN. 27 @ DET	5 MAY 25 VS HOU.	9 (2) JUN. 4 @ WASH	11 JUL. 21 @ DET	4 SEP. 17 VS N.Y.	3 JUN. 6 VS DET	3 (2) JUL. 14 @ MIN	2 JUL. 15 @ S.A.	21 JUN. 4 AT WASH
NYKESHA SALES	42 JUN. 14 @ L.A.	12C SEP. 15 @ CHA	6 SEP. 19 VS IND	3 JUL. 31 @ N.Y.	8 JUN. 25 VS DET	10T JUN. 25 VS DET	8C JUL. 30 @ WASH		6T SEP. 12 VS SEA	2T SEP. 12 VS SEA	28 SEP. 15 @ CHA
LINDSAY WHALEN	39C JUN. 25 VS DET	8C SEP. 10 @ N.Y.	10C JUN. 30 VS WASH	2C(6) JUL. 31 @ N.Y.	7C JUL. 24 VS S.A.	7C(2) JUL. 30 @ WASH	13C JUN. 27 @ DET	5C SEP. 19 VS IND	6C(2) SEP. 1 @ CHA	OC	21C SEP. 10 @ N.Y.
LE'COE WILLINGHA	20C M JUL. 22 VS MIN	6C JUL. 21 @ DET	6C SEP. 19 VS IND	4C JUL. 22 VS MIN	2C(5) SEP. 19 VS IND	6C JUL. 22 VS MIN	2C JUL. 21 @ DET	2C(2) SEP. 12 VS SEA	2C(3) SEP. 17 VS N.Y.	1C(2) SEP. 17 VS N.Y.	12C JUL. 21 @ DET
SUN High game	225 (4) S JUL. 6 VS IND	32 SEP. 15 @ CHA	35 SEP. 19 VS IND	17 JUL. 14 @ MIN	32 JUN. 25 VS DET	43 JUN. 25 VS DET	22 (2) JUN. 25 VS DET	15 JUN. 14 @ L.A.	23 JUL. 24 VS S.A.	5 (6) SEP. 17 VS N.Y.	83 JUN. 12 @ SAC
SUN LOW GAME	200 (30) S SEP. 19 VS IND	20 JUL. 17 @ HOU.	6 MAY 25 VS HOU.	3 JUN. 14 @ L.A.	11 SEP. 17 VS N.Y.	20 JUN. 9 @ PHOE	10 JUN. 9 @ PHOE	4 (3) SEP. 15 @ CHA	4 JUL. 21 @ DET	0 (2) JUL. 6 VS IND	52 JUL. 22 VS MIN
OPPONENT HIGH GAME		35 JUL. 9 VS SAC	23 (2) SEP. 15 @ CHA	19 JUN. 6 VS DET	33 JUN. 14 @ L.A.	43 JUL. 6 VS IND	23 (2) JUN. 27 @ DET	12 (2) JUL. 24 VS S.A.	26 JUN. 14 @ L.A.	8 JUL. 22 VS MIN	85 JUL. 9 VS SAC
OPPONENT LOW GAME		17 SEP. 3 VS N.Y.	4 SEP. 17 VS N.Y.	1 MAY 22 VS PHOE	11 SEP. 15 @ CHA	18 SEP. 15 @ CHA	9 SEP. 15 @ CHA	3 (2) JUL. 22 VS MIN	8 (4) SEP. 17 VS N.Y.	0 SEP. 10 @ N.Y.	43 SEP. 3 VS N.Y.

"C" indicates a new career-high, "T" a tied career-high.

Numbers in parentheses indicate the number of games in which a player or team has reached a given total (if more than one).



2003 REGULAR SEASON STATISTICS (18-16; 3RD IN THE EAST)

				– FIE	LD GO	ALS –	-3-P(DINT FG –	– FRE	E THR	IOWS -	- RE	BOU	NDS –									
PLAYER	G	GS	MIN	FG	FGA	PCT	FG	FGA PCT	FT	FTA	PCT	OFF	DEF	TOT	AST	PF	DQ	STL	TO	BLK	PTS	AVG	
Sales	34	34	1106	194	468	.415	44	114 .386	116	144	.806	27	118	145	92	107	3	46	73	13	548	16.1	
S. Johnson	34	34	1107	138	319	.433	19	73 .260	125	171	.731	39	95	134	196	77	0	44	107	3	420	12.4	
Douglas	28	7	843	120	274	.438	47	123 382	49	68	.721	33	73	106	56	38	0	31	28	11	336	12.0	
McWill-Frank	34	34	983	133	301	.442	12	43 279	76	102	745	78	149	227	49	103	1	43	54	33	354	10.4	
A. Johnson	34	5	584	69	195	.354	17	49 .347	18	24	.750	23	35	58	18	36	0	17	21	1	173	5.1	
Palmer	32	1	433	58	147	.395	10	46 .217	23	28	.821	29	77	106	16	62	0	11	35	3	149	4.7	
Wyckoff	34	22	755	55	142	.387	20	70 .286	26	36	.722	48	98	146	35	109	1	33	39	9	156	4.6	
Hicks	27	0	253	37	80	.463	0	0	24	25	.960	23	25	48	6	47	0	11	26	9	98	3.6	
Lobo	25	13	297	25	88	.284	7	28 .250	2	9	.222	9	43	52	5	33	0	6	14	15	59	2.4	
Coleman	20	0	141	11	20	.550	0	0	14	30	.467	8	14	22	1	18	0	8	13	2	36	1.8	
Black	34	0	373	24	68	.353	1	3 .333	6	9	.667	16		51	46	33	0	20	18	2	55	1.6	
SUN	34		6875	864	2102	.411	177	549 .322	479	646	.741	333	762	1095	520	663	5	270	434	111	2384	70.1	
OPPONENTS	3/1		6875	864	2104	411	172	536 321	500	673	756	366	812	1178	553	660	8	252	476	88	2/100	70.0	

																		– CAF	ieer f	IIGHS	—	
	-	– SIN	IGLE-	GAM	e higi	HS –	-			— A	VERA	ge pei	r gan	IE —		(C=SE	, T=T	ED TH	IIS SE	ASON	1)
PLAYER	MIN	REB	AST	ST	TO	BL	PTS	М	N	REB	AST	STL	TO	BLK	PTS	FC	FG/	FT	FTA	REB	AST	PTS
Sales	39	10	5	4	6	2	31	32	.5	4.3	2.7	1.35	2.1	0.38	16.1	11	21	13C	16C	10T	7	31C
S. Johnson	43	8	11	5	7	1	31	32	.6	3.9	5.8	1.29	3.1	0.09	12.4	12	22	12	15T	11	12	35
Douglas	45	9	5	4	3	3	28	30	1	3.8	2.0	1.11	1.0	0.39	12.0	11	C 180	7	8C	12	5T	28C
McWill-Frank	4	12	4	4	4	5	28	28	9	6.7	1.4	1.26	1.6	0.97	10.4	11	23	10T	14C	15	6	28C
A. Johnson	31	6	2	4	3	1	15	17	.2	1.7	0.5	0.50	0.6	0.03	5.1	10	19	7	8	10	4	25
Palmer	22	10	2	3	5	1	20	13	.5	3.3	0.5	0.34	1.1	0.09	4.7	14	31	12	18	15	5	32
Wyckoff	35	12	3	3	3	3	17	22	.2	4.3	1.0	0.97	1.1	0.56	4.6	70	101	3T	4T	12C	5	17C
Hicks	21	8	2	1	3	2	12	9.	4	1.8	0.2	0.41	1.0	0.33	3.6	7	13	8	11	8T	5	18
Lobo	31	6	3	2	2	2	12	11	9	2.1	0.2	0.24	0.6	0.60	2.4	1	20	8	11	13	5	27
Coleman	6	6	1	2	2	1	6	7.	1	1.1	0.1	0.40	0.7	0.10	1.8	20	30	4C	7C	6C	1C	6C
Black	24	4	5	4	4	1	8	11	.0	1.5	1.4	0.59	0.5	0.06	1.6	6	15	6	8	9	11	15
SUN	250	46	20	14	22	10	91	202	2.2	32.2	15.3	7.94	12.8	3.26	70.1	37	840	35	47	46C	26	103
OPPONENTS	250	48	29	13	24	8	103	202	2.2	34.66	16.3	7.41	14.0	2.59	70.9	38	79	33	44	51	30	103C

2003 REGULAR SEASON RESULTS

DATE	OPPONENT	SCORE	W-L	HIGH SCORER	HIGH REBOUNDER	HIGH ASSISTS	OPP. HIGH SCORER
May 24	LOS ANGELES	L 82-73	0-1	S. Johnson/Sales 16	Sales 10	S. Johnson 5	Mabika 19
May 30 June 1 June 5	@Houston @San Antonio @Detroit	W 91-83 W 83-64 L 103-89	1-1 2-1 2-2	Douglas 16 S. Johnson 31 Sales 22 S. Johnson 24	Palmer 10 S. Johnson 8 McWilliams-Franklin 10 S. Johnson/Wyckoff 4 McWilliams-Franklin 4	S. Johnson/Douglas 3 S. Johnson 8 S. Johnson 8	Cooper 22 Dydek/Randall 14 Cash 23
June 7 June 13 June 14 June 18 June 20	HOUSTON WASHINGTON @Cleveland CLEVELAND @Indiana	W 65-58 W 84-70 L 84-56 W 70-57 L 84-74	3-2 4-2 4-3 5-3 5-4	S. Johnson 21 S. Johnson 24 A. Johnson 12 Sales 14 Sales 26	Alconnants-Franklin 4 Sales 7 Sales 10 Wyckoff 6 McWilliams-Franklin 10 McWilliams-Franklin 8 Sales 8	S. Johnson 8 S. Johnson 6 S. Johnson/Sales 3 S. Johnson 10 S. Johnson 10	Thompson 25 Miller 17 Jackson/Taylor 18 Thomas 18 Brown 22
June 22 June 24	DETROIT @Washington	L 82-73 (OT) W 65-63	5-5 6-5	McWilliams-Franklin 28 Douglas 18 S. Johnson 18	Wyckoff 12 McWilliams-Franklin 6	S. Johnson 8 S. Johnson 6	Cash 22 Miller 13
June 26	INDIANA	L 94-90 (20T)	6-6	Douglas 25	McWilliams-Franklin 8	McWilliams-Franklin 4 Sales/ S. Johnson 4	Brown 26
June 28 July 1 July 2 July 4	@Charlotte @New York CLEVELAND SACRAMENTO	L 69-55 L 90-64 W 64-57 W 69-67	6-7 6-8 7-8 8-8	S. Johnson 17 Sales 26 Douglas 23 Sales 22	S. Johnson 7 McWilliams-Franklin 6 Wyckoff 9 Douglas 9 Wyckoff 9	S. Johnson 4 Black 5 Sales/ S. Johnson 4 S. Johnson 8	Stinson 15 Robinson 22 Melvin 17 Griffith 15
July 6 July 8	NEW YORK @Detroit	W 62-58 L 66-50	9-8 9-9	McWilliams-Franklin 21 Sales 15	McWilliams-Franklin 9 Douglas 7 Palmer 7	S. Johnson 4 S. Johnson 4	Phillips 18 Cash 13
August 16 August 19 August 22	@Minnesota SEATTLE @Phoenix @Los Angeles MINNESOTA CHARLOTTE WASHINGTON INDIANA DETROIT @Charlotte NEW YORK @New York @Cleveland CHARLOTTE @Washington	L 83-75 L 67-65 W 75-67 W 76-73 W 84-70 W 74-70 L 48-45 W 66-55 L 78-61 L 69-68 L 74-73 W 84-71 L 69-52 W 63-55 W 74-67	11-11 12-11 13-12 14-12 14-13 14-14 14-15 15-15 15-16 16-16	Wyckoff/ Palmer 17 McWilliams-Franklin 19 Douglas 16 Sales 17 S. Johnson 20 Sales 23 S. Johnson 18 Sales 28 Sales 29 Sales 31 Sales 22 S. Johnson 11 Douglas 21 Douglas 28	McWilliams-Franklin 7 McWilliams-Franklin 12 McWilliams-Franklin 11 McWilliams-Franklin 11 McWilliams-Franklin 7 McWilliams-Franklin 7 McWilliams-Franklin 7 Douglas 6 McWilliams-Franklin 8 McWilliams-Franklin 6 Palmer 6 Vyckoff 8 Sales 7 McWilliams-Franklin 8	S. Johnson 11 S. Johnson 6 S. Johnson 4 Douglas/Sales 4 S. Johnson 5 S. Johnson 8 S. Johnson 8 S. Johnson 3 S. Johnson 7 S. Johnson 6 S. Johnson 6 S. Johnson 4 Black 4 Sales 4 S. Johnson 7	Smith 34 Jackson 20 DeForge 18 Mabika 23 Smith 20 Sutton-Brown 21 Jones 14 Catchings 14 Catchings 14 Catchings 14 Cash 20 Stinson 19 Robinson 21 Johnson 19 Taylor 20 Enis 17 Holdsclaw 24
August 25	@Indiana	W 72-62	18-16	McWilliams-Franklin 17	Sales 8 McWilliams-Franklin 5 Wyckoff 5	S. Johnson 8	Catchings/Williams 20

PLAYOFFS

DATE	OPPONENT	SCORE	HIGH SCORER	HIGH REBOUNDER	HIGH ASSISTS	OPP. HIGH SCORER
August 28	CHARLOTTE	W 68-66	McWilliams-Franklin 20	McWilliams-Franklin 9	Douglas 5	Staley 15
August 30	@Charlotte	W 68-62	McWilliams-Franklin 16	Sales 5	S. Johnson 8	Stinson 25
Sept. 5	DETROIT	L 73-63	Sales 22	Sales/ Douglas 5	S. Johnson 5	Riley 17
Sept. 7	@Detroit	L 79-73	McWilliams-Franklin 17	McWilliams-Franklin 13	S. Johnson 5	Cash 20

TEAM NOTES:

- With a two-game sweep over the Charlotte Sting in the Eastern Conference Semifinals, the Sun advance to the Eastern Conference Finals for the first time in franchise history.
- For the second straight year, Sun players Shannon Johnson and Nykesha Sales represent the team in the WNBA All-Star Game. For Sales, it is her fifth-straight appearance in the All-Star Game.
- With Debbie Black and Shannon Johnson in the backcourt, the Sun became just the third team in league history to have two guards with more than 500 career assists.
- On May 24, 2003, the Sun opened the season at their new home, Mohegan Sun Arena, in Uncasville, CT. The Sun lost the game, 82-73, to the defending champion Los Angeles Sparks in front of a sellout crowd.
- Before the start of the 2003 season, the Orlando Miracle relocated to Connecticut, where it began play as the Connecticut Sun.

2003 SUN STARTING LINEUPS

Taj McWilliams-Franklin	Katie Douglas	Rebecca Lobo	Shannon Johnson	Nykesha Sales	3-5
Taj McWilliams-Franklin	Adrienne Johnson	Rebecca Lobo	Shannon Johnson	Nykesha Sales	2-2
Taj McWilliams-Franklin	Brooke Wyckoff	Rebecca Lobo	Shannon Johnson	Nykesha Sales	1-1
Taj McWilliams-Franklin	Adrienne Johnson	Wendy Palmer	Shannon Johnson	Nykesha Sales	0-1
Taj McWilliams-Franklin	Katie Douglas	Brooke Wyckoff	Shannon Johnson	Nykesha Sales	14-9
*Includes postseason					

GAMES MISSED TO INJURIES: (8) Katie Douglas (chipped bone in left foot), six games, 6/5-6/20 Wendy Palmer (neck muscle strain), two games, 6/5-6/7

CONNECTICUT SUN MISCELLANEOUS STATISTICS

	RECORD	HOME	ROAD	OT	
Overall	18-16	10-7	8-9	0-2	
EASTERN	11-13	7-5	4-8	0-2	
WESTERN	7-3	3-2	4-1	0-0	

TEAM WI	NNING & LOSING STREAKS		
	OVERALL	НОМЕ	ROAD
	Win - 3	Win - 1	Win - 2
Long:	Win - 4	Win - 3	Win - 2
	Loss - 3	Loss - 2	Loss - 4
Last:	Win - 8/25 @ IND 72-62	Win - 8/22 vs CHA 63-55	Win - 8/25 @ IND 72-62
	Loss - 8/19 @ CLE 52-69	Loss - 8/12 vs N.Y. 73-74	Loss - 8/19 @ CLE 69-52

	WON	LOST	OFFENSE	VS OPP	HOME AT	TENDANCE
May	1	1	70+ 11-7	.500+ 10-13	17	Games
June	5	6	70< 7-9	.500< 8-3	102,433	Total
July	7	4	DEFENSE		6,025	Average
Aug.	5	5	70+ 6-10		9,341	High
			70< 12-6			

MARGINS	1	2	3	4	5	6	7	8	9	10	11	12	13	14	15	16	17	18	19	20	21	22	23
By:		2	1	2			3	3		1	1		2	2					1				
Lost By:	2	1	1	1				1	2	1				2		1	2						
	24	25	26	27	28	29	30	31	32	33	34	35	36	37	38	39	40	41	42	43	44	45	46+
Won By:																							
Lost By:		1		1																			

At Start Of:	OVERALL	HOME	ROAD	FG%	OVERALL	HOME	ROAD	
2nd Half Ahead:	12-3	5-2	7-1	-44%	9-13	7-6	2-7	
Behind:	4-13	3-5	1-8	45-49%	3-2	2-1	1-1	
Tied:	2-0	2-0	0-0	50-54%	5-1	1-0	4-1	
				55-59%	1-0	0-0	1-0	
				+60%	0-0	0-0	0-0	

2003 GAME HIGHS

PLAYER	MINUTES	FIELD Goals	FREE Throws		REBOUNDS DEFENSIVE		ASSISTS	STEALS	TURNOVERS	BLOCKED Shots	POINTS
DEBBIE BLACK	24 JUN. 18 VS CLEV	3 (3) AUG. 22 VS CHA	2 (3) AUG. 9 @ CHA	2 (4) AUG. 22 VS CHA	4 JUN. 1 @ S.A.	4 (2) JUN. 14 @ CLEV	5 JUL. 1 @ N.Y.	4 JUN. 7 VS HOU	4 JUL. 19 @ PHOE	1T(2) JUN. 14 @ CLEV	8 JUN. 7 VS HOU
COURTNEY COLEMAN	16C JUN. 5 @ DET	2C(3) JUN. 20 @ IND	4C JUN. 14 @ CLEV	3C JUN. 28 @ CHA	3C JUN. 28 @ CHA	6C JUN. 28 @ CHA	1C JUN. 26 VS IND	2C JUN. 5 @ DET	2C(2) AUG. 5 VS DET	1C(2) JUL. 8 @ DET	6C(2) JUN. 14 @ CLEV
KATIE DOUGLAS	45C JUN. 26 VS IND	11C AUG. 23 @ WASH	5 (3) AUG. 25 @ IND	4 (2) JUL. 4 VS SAC	7 AUG. 1 VS WASH	9 JUL. 4 VS SAC	5T(2) AUG. 22 VS CHA	4 (2) AUG. 5 VS DET	3 (4) AUG. 23 @ WASH	3C(2) JUL. 23 VS MIN	28C AUG. 23 @ WASH
JESSIE HICKS	21 JUN. 7 VS HOU	5 AUG. 16 @ N.Y.	4 (3) JUL. 26 VS CHA	6C JUL. 17 VS SEA.	3 (3) AUG. 16 @ N.Y.	8T JUL. 17 VS SEA.	2 JUN. 14 @ CLEV	1 (11) AUG. 25 @ IND	3 JUL. 2 VS CLEV	2 (2) AUG. 25 @ IND	12 (2) AUG. 16 @ N.Y.
ADRIENNE JOHNSON	31 JUN. 5 @ DET	6 JUN. 5 @ DET	4 JUL. 19 @ PHOE	4T JUL. 8 @ DET	6 JUL. 6 VS N.Y.	6 (2) JUL. 8 @ DET	2 (3) AUG. 22 VS CHA	4C JUN. 5 @ Det	3 JUN. 14 @ CLEV	1 JUN. 24 @ WASH	15 JUL. 19 @ PH0E
SHANNON JOHNSON	43 JUN. 26 VS IND	9 MAY 30 @ HOU	11 (2) JUL. 23 VS MIN	3 (3) JUL. 10 @ MIN	8T JUN. 1 @ S.A.	8 (2) JUN. 1 @ S.A.	11 JUL. 10 @ MIN	5 JUN. 22 VS DET	7 (2) AUG. 25 @ IND	1 (3) AUG. 19 @ CLEV	31 MAY 30 @ HOU
REBECCA LOBO	31 JUN. 22 VS DET	4 (2) JUN. 22 VS DET	1 (2) JUL. 6 VS N.Y.	1 (9) JUL. 6 VS N.Y.	5 (3) JUL. 6 VS N.Y	6 (3) JUL. 6 VS N.Y.	3 JUN. 13 VS WASH		2 (2) JUL. 1 @ N.Y.	2 (3) JUL. 6 VS N.Y.	12 JUN. 1 @ S.A.
TAJ MCWILLIAM FRANKLIN	44 IS- JUN. 26 VS IND	9 JUL. 6 VS N.Y.	10T JUN. 22 VS DET	5 JUN. 18 VS CLEV	8 (2) JUL. 19 @ PHOE	12 JUL. 17 VS SEA.		4 (2) AUG. 19 @ CLEV	4 (3) JUL. 17 VS SEA.	5T(2) AUG. 3 VS IND	28C JUN. 22 VS DET
WENDY PALMER	22 JUN. 20 @ IND	6 (2) AUG. 16 @ N.Y.	7 AUG. 16 @ N.Y.	4 JUL. 8 @ DET	7 (2) JUN. 22 VS DET	10 (2) JUN. 22 VS DET	2 (4) AUG. 25 @ IND	3 JUN. 18 VS CLEV	5 JUN. 20 @ IND	1 (3) AUG. 22 VS CHA	20 AUG. 16 @ N.Y.
NYKESHA SALES	39 (2) AUG. 12 VS N.Y.	11C AUG. 12 VS N.Y.	13C AUG. 9 @ CHA	3 (3) JUN. 14 @ CLEV	10T JUN. 13 VS WASH	10T(2) JUN. 13 VS WASH	5 JUN. 22 VS DET	4 (2) AUG. 16 @ N.Y.	6T JUN. 7 VS HOU	2T(4) AUG. 25 @ IND	31C AUG. 12 VS N.Y.
BROOKE WYCKOFF	35 JUL. 4 VS SAC	7C JUL. 10 @ MIN	3T(2) JUL. 4 VS SAC	4 JUN. 22 VS DET	8C(2) JUL. 2 VS CLEV	12C JUN. 22 VS DET	3 (5) JUL. 19 @ PHOE		3 (3) JUL. 23 VS MIN	3T JUL. 4 VS SAC	17C JUL. 10 @ MIN
SUN HIGH GAME	250 S JUN. 26 VS IND	34 JUN. 5 @ DET	26 AUG. 16 @ N.Y.	17 JUL. 8 @ DET	32 MAY 24 VS L.A.	46 MAY 24 VS L.A.	20 (2) JUN. 20 @ IND	14 JUN. 7 VS HOU	22 JUL. 19 @ PHOE	10 AUG. 25 @ IND	91 MAY 30 @ HOU
SUN LOW GAME	200 (32) AUG. 25 @ IND	15 AUG. 1 VS WASH	6 (2) AUG. 5 VS DET	3 AUG. 25 @ IND	13 JUL. 1 @ N.Y.	19 JUL. 1 @ N.Y.	7 JUL. 8 @ DET	3 (3) JUL. 26 VS CHA	5 JUN. 1 @ S.A.	0 (3) AUG. 12 VS N.Y.	45 AUG. 1 VS WASH
OPPONENTS HIGH GAME		36 JUL. 1 @ N.Y.	30 JUN. 5 @ DET	19 JUL. 23 VS MIN	39 JUN. 1 @ S.A.	48 JUN. 22 VS DET	29 JUL. 1 @ N.Y.	13 (2) JUL. 8 @ DET	24 JUN. 7 VS HOU	8 (2) JUL. 8 @ DET	103 JUN. 5 @ DET
OPPONENTS		19 (2) AUG. 25 @ IND	2 JUN. 24 @ WASH	5 AUG. 12 VS N.Y.	11 JUL. 19 @ PHOE	23 (2) AUG. 16 @ N.Y.	9 AUG. 3 VS IND	0 JUN. 1 @ S.A.	8 (4) AUG. 23 @ WASH	0 (3) AUG. 23 @ WASH	48 AUG. 1 VS WASH

"C" indicates a new career-high, "T" a tied career-high.

Numbers in parentheses indicate the number of games in which a player or team has reached a given total (if more than one).





2002 REGULAR SEASON STATISTICS (16-16; 5TH IN EAST)

PLAYER TOTA	LS															
PLAYER	G	GS	MIN	FGM-A	3PM-A	FTM-A	OFF	DEF	TOT	AST	STL	BLK	TO	PF	PTS	
S. Johnson	31	31	1,110	157-389	21-77	164-214	49	80	129	163	51	7	98	78	499	
Sales	32	32	1,042	155-376	37-115	84-106	36	84	120	60	60	7	71	97	431	
Palmer	16	16	501	65-148	23-60	27-39	20	73	93	21	22	6	23	46	180	
Douglas	32	30	830	92-205	29-79	58-67	41	94	135	53	49	13	42	66	271	
Hicks	31	6	471	73-153	0-0	44-63	60	42	102	23	19	25	51	77	190	
Johnson	32	2	602	68-181	18-61	12-17	14	32	46	22	15	2	26	40	166	
Machanguana	29	25	428	61-114	0-0	16-25	26	38	64	17	12	4	33	61	138	
McWill-Frank	13	12	383	41-82	1-3	27-31	21	42	63	13	19	14	22	40	110	
Dos Santos	26	0	260	26-53	0-1	36-46	15	20	35	10	4	13	20	48	88	
Powell	15	2	308	35-98	2-11	16-26	7	25	32	30	20	4	30	31	88	
Wyckoff	32	5	514	31-95	14-50	5-7	28	62	90	32	19	18	30	71	81	
McCain	16	0	51	2-10	0-4	3-4	1	2	3	2	3	0	3	9	7	
McGhee	2	0	4	2-4	0-0	1-1	1	0	1	0	0	0	0	0	5	
Cunningham	6	0	21	0-5	0-0	0-0	1	1	2	0	2	0	1	5	0	
MIRACLE	32	0	6,525	808-1,914	145-461	493-646	320	595	915	446	295	113	456	669	2,254	
OPPONENTS	32	0	6,525	804-1862	156-422	491-668	362	684	1046	519	251	108	541	637	2,255	

																_	CAR	EER H	IGHS	_		
	-	– SIN	GLE-	GAME	E HIGI	HS –	-		-	AVERA	GE PEI	R GAN	IE —		(0	=SET	T=TI	ED TH	IS SE	ASON	i)	
PLAYER	MIN	REB	AST	ST	TO	BL	PTS	MI	I REB	AST	STL	TO	BLK	PTS	FG	FGA	FT	FTA	REB	AST	PTS	
S. Johnson	51	9	12	4	8	1	35	35.8	4.2	5.3	1.65	3.2	0.23	16.1	12	22C	120	15C	11	12T	35C	
Sales	46	8	5	4	5	1	29	32.6	3.8	1.9	1.88	2.2	0.22	13.5	100	17C	10C	11C	8C	5C	29C	
Palmer (TOT)	37	15	4	4	4	2	20	30.2	5.9	1.3	1.09	1.8	0.25	11.4	14	31	12	18	15C	5	32	
Palmer (ORL)	37	9	4	3	4	2	17	31.3	5.8	1.3	1.38	1.4	0.38	11.3								
Douglas	40	12	4	5	4	2	19	25.9	4.2	1.7	1.53	1.3	0.41	8.5	8C	15C	7	7T	12C	5	19C	
McWill-Frank	34	9	5	3	4	3	17	29.5	4.8	1.0	1.46	1.7	1.08	8.5	11	23	10	12	15	6	24	
Hicks	28	7	3	2	4	4	18	15.2	3.3	0.7	0.61	1.6	0.81	6.1	7C	13	8C	11C	8	5	18C	
A. Johnson	28	4	3	3	4	1	12	18.8	1.4	0.7	0.47	0.8	0.06	5.2	10	19	7	8	10	4	25	
Machanguana	26	7	3	2	4	1	14	14.8	2.2	0.6	0.41	1.1	0.14	4.8	7C	12C	5	6	12	4	14T	
Dos Santos	23	5	2	2	3	3	18	10.0	1.3	0.4	0.15	0.8	0.50	3.4	8	14	100	12C	11	5	18C	
Wyckoff	41	8	5	2	3	2	13	16.1	2.8	1.0	0.59	0.9	0.56	2.5	5C	10	3	4	9	5C	13C	
McGhee	3	1	0	0	0	0	3	2.0	0.5	0.0	0.00	0.0	0.00	2.5	4	7	5	6	11	3	9	
McCain	11	2	1	1	1	0	3	3.2	0.2	0.1	0.19	0.2	0.00	0.4	5	10	5	6	4	5	13	
Cunningham	5	1	0	1	1	0	0	3.5	0.3	0.0	0.33	0.2	0.00	0.0	0	3C	0	0	1C	0C	00	
MIRACLE	275	36	20	13	22	7	103	203.	28.6	13.9	9.22	14.3	3.53	70.4	35C	76C	28C	35C	36C	200	103C	
OPPONENTS	275	45	30	14	26	8	99	203.	32.7	16.2	7.84	16.9	3.38	70.5	38	79	33T	44C	51	30C	99C	

ConnecticutSun.com

2002 REGULAR SEASON RESULTS

DATE	OPPONENT	SCORE	W/ 1	HIGH SCORER	HIGH REBOUNDER	HIGH ASSISTS	OPP. HIGH SCORER
	UPPUNENT	SCORE	W-L	HIGH SCOREN		HIGH 4991919	UPP. HIGH SCOREN
May 30	DETROIT	W 80-66	1-0	S. Johnson 22 Sales 22	McWilliams-Franklin 6		Cash 16
June 1	@Washington	L 93-82	1-1	S. Johnson 22	McWilliams-Franklin 7	S. Johnson/A. Johnson 3 Powell 3	Dales-Schuman 23
June 4 June 8	@Miami CLEVELAND	W 71-69 W 103-99 (30T)	2-1 3-1	Sales 16 S. Johnson 35	Douglas 10 S. Johnson 6	S. Johnson 7 Sales 5	Johns Kimbrough 16 Taylor 27
June 11	INDIANA	L 75-69	3-2	Sales 16	Douglas/ Hicks 5	Wyckoff 5	Catchings/McCray 20
June 15	MIAMI	L 69-65	3-3	S. Johnson 16	Hicks 7	Powell 4	Sam 17
June 18	@New York	W 71-62	4-3	S. Johnson 25	S. Johnson 8	S. Johnson 4	Robinson 19
June 19	@Cleveland	W 66-62	5-3	Sales 18	McWilliams-Franklin 9	S. Johnson 8	Jones 14
June 21	@Detroit	W 80-59	6-3	Sales 24	Sales 7	Sales 5	Cash 20
June 23	NEW YORK	W 77-65	7-3	Sales 29	S. Johnson 9	McWilliams-Franklin 5	Phillips 16
June 26	@Portland	L 64-57	7-4	S. Johnson 18	Machanguana 7	Sales 5	Figgs 16
June 27 June 29	@Seattle @Minnesota	L 73-71 L 67-59	7-5 7-6	Sales 15 Douglas 16	McWilliams-Franklin 7 McWilliams-Franklin 6	S. Johnson 8 S. Johnson 5	Marciniak 18 Smith 25
July 3	INDIANA	W 79-71 (OT)	8-6	S. Johnson 15	Wyckoff 7	S. Johnson 5	Catchings 24
July J	INDIANA	W 75-71 (01)	0-0	0. 001115011 10	Machanguana 7	J. JUIIIJUII J	Oatonniya 24
July 6	PHOENIX	W 72-70	9-6	Douglas 19	Douglas 9	S. Johnson 10	Grubin 23
July 8	WASHINGTON	L 63-51	9-7	Sales 12	Douglas 6	S. Johnson 5	C. Miller 17
July 12	CHARLOTTE	L 72-67	9-8	S. Johnson 23	Sales/Palmer 5 S. Johnson 5	S. Johnson 3	Feaster 19
July 13	@Miami	L 70-56	9-9	S. Johnson 15	Machanguana 5	S. Johnson 3	Lennox 24
July 17	@Charlotte	L 89-62	9-10	Palmer 15	Douglas 8 S. Johnson 8	S. Johnson 6	Sutton-Brown 22
July 19	UTAH			S. Johnson 21	Palmer 6	S. Johnson 12	Dydek 18
July 21	@Sacramento		10-11		S. Johnson 7	S. Johnson/Sales 4	T. Smith 16
July 22	@Los Angeles			S. Johnson 22 Sales 22	S. Johnson 7	S. Johnson 6	Leslie 24
July 25	SEATTLE			S. Johnson 17	Palmer 7	S. Johnson 7	Jackson 27
July 28 July 30	@Cleveland @Washington	W 76-70 (OT) W 70-55	11-13		Palmer 8 Palmer 8	S. Johnson 7 S. Johnson 6	Melvin/Wauters 16 Holdsclaw 18
August 1	CHARLOTTE			Sales 25 S. Johnson 16	S. Johnson 8	S. Johnson 6	Feaster 14
August 3	@Houston			Douglas 18	Wyckoff 8	S. Johnson 4	Swoopes 25
August 4	PORTLAND		14-14		Douglas 7	S. Johnson/Palmer 2	Burras 16
August 7	@Indiana	L 70-63	14-15	Douglas/Sales 15 Palmer 15	Douglas 12	S. Johnson/Douglas 3	Catchings 32
August 8	SACRAMENTO	L 82-72	14-16	Palmer 17	Palmer 8	S. Johnson 10	Holland-Corn 20
August 11	DETROIT	W 71-58	15-16	Sales 19	Palmer 9	Palmer/Douglas/ S. Johnson 4	Powell 15
August 13	NEW YORK	W 70-63	16-16	S. Johnson 14	Sales 8	S. Johnson 7	Phillips/Whitmore 20

TEAM NOTES:

- Nykesha Sales and Shannon Johnson are chosen to represent the Eastern Conference in the WNBA All-Star Game.
- The Miracle trade Elaine Powell to the Detroit Shock for Wendy Palmer on July 8, 2002.
- The Miracle score a franchise record 103 points in a triple-overtime victory against Cleveland on June 8, 2002.
 In the first trade in franchise history, the Miracle send their first pick in the 2002 WNBA Draft to Charlotte for Clarisse Machanguana on April 18, 2002.

SUN HISTORY

2002 SUN STARTING LINEUPS

Nykesha Sales	Taj McWilliams-Franklin	Clarisse Machanguana	Adrienne Johnson	Shannon Johnson	1-1
Nykesha Sales	Taj McWilliams-Franklin	Clarisse Machanguana	Katie Douglas	Shannon Johnson	5-4
Nykesha Sales	Taj McWilliams-Franklin	Clarisse Machanguana	Katie Douglas	Elaine Powell	0-1
Nykesha Sales	Brooke Wyckoff	Clarisse Machanguana	Katie Douglas	Shannon Johnson	3-1
Nykesha Sales	Wendy Palmer	Clarisse Machanguana	Katie Douglas	Shannon Johnson	2-7
Nykesha Sales	Brooke Wyckoff	Wendy Palmer	Katie Douglas	Shannon Johnson	1-0
Nykesha Sales	Jessie Hicks	Wendy Palmer	Katie Douglas	Shannon Johnson	4-2

GAMES MISSED TO INJURIES: (63)

Davalyn Cunningham (fractured right ring finger), 14 games, 5/30-7/3 Carla McGhee (radial fracture of the left wrist), 30 games, 5/30-8/8 Taj McWilliams-Franklin (flu), one game, 7/3 (pregnancy), 18 games, 7/6-8/13

CONNECTICUT SUN MISCELLANEOUS STATISTICS

	RECORD	HOME	ROAD	ОТ	
Overall	16-16	10-6	6-10	3-0	
EASTERN	13-8	7-4	6-4	3-0	
WESTERN	3-8	3-2	0-6	0-0	

TEAM WINNING & LOSING STREAKS

	OVERALL	НОМЕ	ROAD
	Win - 2	Win - 2	Win - 2
Long:	Win - 4	Win - 3	Win - 4
	Loss - 4	Loss - 2	Loss - 7
Last:	Win - 08/13 vs N.Y. 70-63	Win - 08/13 vs N.Y. 70-63	Win - 07/30 @ WAS 70-55
	Loss - 08/8 vs SAC 82-72	Loss - 08/8 vs SAC 82-72	Loss - 08/7 @ IND 70-63

	WON	LOST	0F	FENS	E	VS OF	P		HO	ME	ATT	END	DAN	CE				
May	1	0	70-	+ 13-5	;	.500+7	-7		16			Gan	nes					
June	6	6	70-	< 3-1	1	.500< 9	-9		113	3,83	7	Tota	al					
July	5	7	DE	FENS	E				7,1	15		Ave	rage	,				
Aug.	4	3	70-	+ 5-9					13,	111		Hig	h					
			70-	< 11-7	,													
MARGING	1 2	3 /	5 6	7 9	2 0	10 11	12	12	1/	15	16	17	18	10	20	21	22	23

MANUNO		4	J	-	J	U	1	U	3	10		14	10	14	IJ	10	17	10	13	20	21	~~	20	
By:		4		2		1	1	1	1		1	1	1	1	1						1			
Lost By:		2	1	1	1	1	3	2		1	1	1		1										
	24	25	26	27	28	29	30	31	32	33	34	35	36	37	38	39	40	41	42	43	44	45	46+	
Won By:																								
Lost By:			1																					

At Start Of:	OVERALL	HOME	ROAD	FG%	OVERALL	HOME	ROAD	
2nd Half Ahead:	8-2	5-1	3-1	-44%	5-12	3-3	2-9	
Behind:	7-14	5-5	2-9	45-49%	9-3	6-3	3-0	
Tied:	1-0	0-0	1-0	50-54%	2-1	1-0	1-1	
				55-59%	0-0	0-0	0-0	
				+60%	0-0	0-0	0-0	

2002 GAME HIGHS

PLAYER MINUTES	FIELD Goals	FREE THROWS		REBOUNDS		ASSISTS	STEALS	TURNOVERS	BLOCKED SHOTS	POINTS
DAVALYN 5C (2) CUNNINGHAM JUL. 17 @ CHA	OC	OC	1C JUL. 17 @ CHA	1C JUL. 6 @ PHOE	1C (2) JUL. 17 @ CHA	OC	1C (2) JUL. 30 @ WASH	1C JUL. 30 @ WASH	OC	OC
CINTIA 23	4 (2)	10C	3T (2)	2 (6)	5	2 (2)	2	3	3	18C
DOS SANTOS JUL. 8	JUL. 19	JUL. 6	AUG. 4	AUG. 11	AUG. 4	JUL. 28	JUN. 15	MAY 30	JUN. 4	JUL. 6
VS WASH	VS UTAH	VS PHO	VS PORT	VS DET	VS PORT	@ CLEV	VS MIA	VS DET	@ MIA	VS PHO
KATIE 40C	8C	5	6C	8C	12C	4 (5)	5T	4 (2)	2T (2)	19C
DOUGLAS AUG. 7	JUL. 6	AUG. 7	AUG. 7	JUL. 6	AUG. 7	AUG. 11	JUL. 28	JUL. 25	JUL. 19	JUL. 6
@ IND	VS PHO	@ IND	@ IND	VS PHO	@ IND	VS DET	@ CLEV	VS SEA	VS UTAH	VS PHO
JESSIE 28	7C	8C	4C (4)	4 (2)	7	3	2 (5)	4 (2)	4C	18C
HICKS JUN. 8	JUN. 8	JUL. 21	AUG. 3	AUG. 11	JUN. 15	JUN. 11	AUG. 7	AUG. 8	AUG. 1	JUN. 8
VS CLEV	VS CLEV	@ SAC	@ HOU	VS DET	VS MIA	VS IND	@ IND	VS SAC	VS CHA	VS CLEV
ADRIENNE 28	4 (8)	4	3	4	4 (5)	3 (2)	3T	4	1 (2)	12
Johnson Jul. 13	JUL. 30	JUN. 23	JUL. 8	JUN. 8	JUL. 25	JUL. 21	AUG. 7	JUL. 13	JUL. 28	JUL. 3
@ Mia	@ WASH	VS N.Y.	VS WASH	VS CLEV	VS SEA	@ SAC	@ IND	@ MIA	@ CLEV	VS IND
SHANNON 51C	11	12C	4 (2)	6 (3)	9	12T	4 (4)	8T	1 (7)	35C
JOHNSON JUN. 8	JUN. 8	JUN. 23	AUG. 1	JUL. 22	JUN. 23	JUL. 19	AUG. 3	AUG. 13	AUG. 13	JUN. 8
VS CLEV	VS CLEV	VS N.Y.	VS CHA	@ L.A.	VS N.Y.	VS UTAH	@ HOU	VS N.Y.	VS N.Y.	VS CLEV
CLARISSE 26	7C	3	4	5	7 (2)	3	2 (3)	4C (2)	1 (4)	14T
MACHANGUANA JUL. 19	JUL. 19	JUN. 29	JUN. 27	JUL. 3	JUL. 3	JUN. 27	JUL. 25	JUL. 13	AUG. 1	JUL. 19
VS UTAH	VS UTAH	@ MIN	@ SEA	VS IND	VS IND	@ SEA	VS SEA	@ MIA	VS CHA	VS UTAH
TIFFANY 11	1 (2)	3	1T	1 (2)	2	1 (2)	1T (3)	1 (3)	0	3
MCCAIN JUL. 8	JUN. 21	JUL. 17	JUL. 8	JUL. 13	JUL. 8	AUG. 4	JUL. 13	AUG. 8		JUL. 17
VS WASH	@ DET	@ CHA	VS WASH	@ MIA	VS WASH	VS PORT	@ MIA	VS SAC		@ CHA
CARLA 3 MCGHEE AUG. 13 VS N.Y.	1 (2) AUG. 13 VS N.Y.	1 AUG. 11 VS DET	1 AUG. 13 VS N.Y.	0	1 AUG. 13 VS N.Y.	0	0	0	0	3 AUG. 11 VS DET
TAJ 34	7	4	4	6 (2)	9	5	3	4	3 (2)	17
MCWILLIAMS- JUN. 23	JUN. 21	JUN. 18	JUN. 27	JUN. 23	JUN. 19	JUN. 23	JUN. 18	JUN. 15	JUN. 26	JUN. 21
FRANKLIN VS N.Y.	@ DET	@ N.Y.	@ SEA	VS N.Y.	@ CLEV	VS N.Y.	@ N.Y.	VS MIA	@ PORT	@ DET
WENDY 37	7	5 (3)	3 (2)	8	9 (2)	4	3 (2)	4 (3)	2	17 (2)
PALMER JUL. 21	JUL. 25	AUG. 11	AUG. 7	AUG. 11	AUG. 11	AUG. 11	JUN. 21	JUL. 25	JUL. 17	AUG. 8
(ORL) @ SAC	VS SEA	VS DET	@ IND	VS DET	VS DET	VS DET	@ SAC	VS SEA	@ CHA	VS SAC
ELAINE 36	5 (3)	4	3	4	5	4	5	8	2	13
POWELL JUN. 11	JUN. 19	JUN. 26	JUN. 1	JUN. 4	JUN. 26	JUN. 15	JUN. 19	JUN. 4	MAY 30	JUN. 4
(ORL) VS IND	@ CLE	@ POR	@ WAS	@ MIA	@ POR	VS MIA	@ CLE	@ MIA	VS DET	@ MIA
NYKESHA 46 C	10C	10C	3C (2)	6C (2)	8C		4C (2)	5C	1C (7)	29C
SALES JUN. 8	JUL. 30	MAY 30	AUG. 13	JUL. 30	AUG. 13		JUL. 30	JUL. 6	AUG. 11	23-JUN
VS CLEV	@ WASH	VS DET	VS N.Y.	@ WASH	VS N.Y.		@ WASH	VS PHO	VS DET	VS N.Y.
BROOKE 41C	5C	2 (2)	3	6T	8	5C	2 (4)	3 (2)	2 (4)	13C
WYCKOFF JUL. 3	JUL. 3	JUN. 15	AUG. 3	JUL. 3	AUG. 3	JUN. 11	JUL. 30	JUL. 8	AUG. 11	JUL. 3
VS IND	VS IND	VS MIA	@ HOU	VS IND	@ HOU	VS IND	@ WASH	VS WASH	VS DET	VS IND
MIRACLE 275	35	28 (2)	17	24	36	20	13 (4)	22 (2)	7 (2)	103
HIGH GAMES JUN. 8	JUN. 8	23-JUN	JUN. 27	JUL. 3	AUG. 7	JUL. 19	JUL. 8	JUN. 8	AUG. 1	JUN. 8
VS CLEV	VS CLEV	VS N.Y.	@ SEA	VS IND	@ IND	VS UTAH	VS WASH	VS CLEV	VS CHA	VS CLEV
MIRACLE 200 (29)	19	6	3	13	18	8	5 (3)	6	0 (2)	51
LOW GAMES AUG. 13	JUL. 8	AUG. 11	JUL. 22	JUL. 19	JUL. 19	JUL. 12	JUL. 3	AUG. 3	AUG. 3	JUL. 8
VS N.Y.	VS WASH	VS DET	@ L.A.	VS UTAH	VS UTAH	VS CHA	VS IND	@ HOU	@ HOU	VS WASH
OPPONENT 275	36	33	20	31	45	30	14 (2)	26	8	99
HIGH GAMES JUN. 8	JUL. 22	JUL. 12	JUL. 30	JUL. 21	JUL. 21	JUL. 17	JUN. 11	MAY 30	JUL. 17	JUN. 8
VS CLEV	@ L.A.	VS CHA	@ WASH	@ SAC	@ SAC	@ CHA	VS IND	VS DET	@ CHA	VS CLEV
OPPONENT 200 (29)	16 (2)	4 (2)	4 (2)	13	21	6	1 (2)	10	0 (2)	55
LOW GAMES AUG. 13	JUL. 22	AUG. 1	AUG. 7	JUL. 13	JUN. 27	JUN. 21	AUG. 3	JUL. 17	JUL. 13	JUL. 30
VS N.Y.	@ L.A.	VS CHA	@ IND	@ MIA	@ SEA	@ DET	@ HOU	@ CHA	@ MIA	@ WASH

"C" indicates a new career-high, "T" a tied career-high.

Numbers in parentheses indicate the number of games in which a player or team has reached a given total (if more than one).

ConnecticutSun.com

UN HISTORY

2001 TEAM PHOTO



2001 REGULAR SEASON STATISTICS (13-19; 5TH IN EAST)

PLAYER TOTA	LS															
PLAYER	G	GS	MIN	FGM-A	3PM-A	FTM-A	OFF	DEF	TOT	AST	STL	BLK	TO	PF	PTS	
Sales	32	31	1,039	166-379	43-137	58-74	57	115	172	58	70	6	72	109	433	
McWill-Frank	32	32	1,059	157-331	2-10	87-117	114	129	243	69	52	50	80	74	403	
Powell	32	32	1,055	119-296	39-102	80-106	32	66	98	98	49	7	79	64	357	
S. Johnson	26	22	785	90-245	38-104	84-111	15	62	77	68	34	6	54	66	302	
Hicks	32	5	456	63-162	0-0	43-66	38	54	92	22	23	17	53	85	169	
Douglas	22	0	439	51-141	18-57	34-47	16	35	51	39	37	7	44	34	154	
Wyckoff	32	27	648	41-125	6-37	20-28	48	74	122	37	26	15	50	91	108	
McCain	32	9	442	35-109	21-67	6-9	7	31	38	36	10	8	34	52	97	
Alhaleem	26	1	252	19-58	4-11	7-14	15	23	38	14	11	0	28	20	49	
J. Johnson	17	1	139	14-25	3-7	4-5	10	13	23	9	4	3	17	21	35	
Dos Santos	11	0	65	7-19	0-0	5-6	1	5	6	2	3	5	7	18	19	
McGhee	17	0	71	6-24	0-0	2-4	3	7	10	0	1	1	6	9	14	
MIRACLE	32		6,450	768-1,914	174-532	430-587	356	614	970	452	320	125	532	643	2,140	
OPPONENTS	32		6,450	806-1,831	157-438	436-605	316	659	975	534	298	114	546	600	2,205	

													_	CAR	EER H	IGHS	_				
	-	– SIN	IGLE-	GAM	e higi	HS –	-		— A	VERA	GE PE	R GAN	IE —		(C	=SET,	T=TI	ED TH	IS SE	ASON	1)
PLAYER	MIN	REB	AST	ST	TO	BL	PTS	MIN	REB	AST	STL	TO	BLK	PTS	FG	FGA	FT	FTA	REB	AST	PTS
Sales	39	10	5	5	6	1	21	32.5	5.4	1.8	2.2	2.3	0.2	13.5	10	21	9	10	10T	7	29
McWill-Frank	43	13	5	5	6	5	23	33.1	7.6	2.2	1.63	2.5	1.56	12.6	11	23	10	12	15	6	24
S. Johnson	41	9	6	5	5	2	25	30.2	3.0	2.6	1.31	2.1	0.23	11.6	12	19	10	13T	11	12	31
Powell	38	9	8	3	5	1	20	33.0	3.1	3.1	1.53	2.5	0.22	11.2	8C	13C	6C	7T	9C	8C	20C
Douglas	32	5	5	5	5	2	18	20.0	2.3	1.8	1.68	2.0	0.32	7.0	5C	11C	7C	7C	5C	5C	18C
Hicks	35	8	5	4	6	2	16	14.3	2.9	0.7	0.72	1.7	0.53	5.3	6C	13C	5C	6C	8C	5C	16C
Wyckoff	34	9	4	3	5	3	8	20.3	3.8	1.2	0.81	1.6	0.47	3.4	4C	100	3C	4C	9C	4C	8C
McCain	25	4	5	1	3	2	13	13.8	1.2	1.1	0.31	1.1	0.25	3.0	5C	100	5	6	4C	5C	13C
J. Johnson	22	6	2	2	5	2	11	8.2	1.4	0.5	0.24	1.0	0.18	2.1	4C	6C	2C	2C	6C	2C	11C
Dos Santos	17	2	1	2	2	3	8	6.5	0.6	0.2	0.3	0.7	0.5	1.9	8	14	5	6	11	5	17
Alhaleem	24	6	3	2	5	0	10	9.7	1.5	0.5	0.42	1.1	0.0	1.9	4C	7C	2C	4C	6C	3C	10C
McGhee	11	3	0	1	2	1	6	4.2	0.6	0.0	0.06	0.4	0.06	0.8	4	7T	5	6	11	3	9
MIRACLE	225	39	22	17	23	8	92	201.6	30.3	14.1	10.0	16.6	3.91	66.9	37T	82C	35	47	41	26	93
OPPONENTS	225	51	22	14	25	10	86	201.6	30.5	16.7	9.31	17.1	3.56	68.9	38	79	33C	40C	51C	28	92

2001 REGULAR SEASON RESULTS

DATE	OPPONENT	SCORE	W-L	HIGH SCORER	HIGH REBOUNDER	HIGH ASSISTS	OPP. HIGH SCORE
June 1	LOS ANGELES	L 68-62	0-1	Sales 20	McWilliams-Franklin 6 Sales 6	Sales/Douglas 3	Dixon 21
June 5 June 7	@Detroit @Utah	W 92-71 L 82-79	1-1 1-2	Sales 19 McWilliams-Franklin 19	McWilliams-Franklin 12 Hicks 6 McWilliams-Franklin 6	Sales 5 Powell 6	Nolan 12 Hlede 20
June 9 June 12	CHARLOTTE @Seattle	L 86-79 L 70-63	1-3 1-4	McWilliams-Franklin 23 McWilliams-Franklin 14	Powell 9 McWilliams-Franklin 7	Powell 8 Sales/Douglas 3 McWilliams-Franklin 3	Stinson 25 Randall 28
June 14	@Los Angeles	L 84-68	1-5	Powell 16	McWilliams-Franklin 12	McWilliams-Franklin 3 Douglas 3	
June 16 June 18	@Phoenix @Indiana	L 72-68 W 72-65	1-6 2-6	Sales 14 Sales 20	McWilliams-Franklin 10 McWilliams-Franklin 9	McCain 5 McWilliams-Franklin 4 Powell 4	Harrison 15 McCarty 20
June 23 June 25	WASHINGTON NEW YORK	W 67-59 W 67-54	3-6 4-6	Sales 21 Sales 18	8 McWilliams-Franklin 9 Sales 9		Holdsclaw 18 Johnson 23
June 27	CLEVELAND	L 65-41	4-7	Wyckoff 8	S. Johnson 5 Wyckoff/ Sales 5	McWilliams-Franklin 2 Sales 2	Melvin 12
June 30	@New York	L 72-60	4-8	McWilliams-Franklin 14 Sales 14	liams-Franklin 14 McWilliams-Franklin 9		Phillips 16
July 1	@Washington	L 76-64	4-9	S. Johnson 14 Sales 14	nson 14 McWilliams-Franklin 8		Bullett 24
July 6	SACRAMENTO	L 75-68	4-10	Sales 16	McWilliams-Franklin 8 Powell 8	McWilliams-Franklin 4	Hardmon 13
July 8	DETROIT	W 73-67	5-10	S. Johnson 19 McWilliams-Franklin 19	McWilliams-Franklin 10	Powell 3	Brown 15
July 10	MIAMI	L 65-63 OT	5-11	S. Johnson 15 Sales 15	McWilliams-Franklin 7 Wyckoff 7	McWilliams-Franklin 3 Powell 3	Sam 26
July 12	@Charlotte	W 72-69	6-11	S. Johnson 18 Sales 18	McWilliams-Franklin 10 Sales 10	McWilliams-Franklin 3 Alhaleem 3	Feaster/Smith 13
July 13	@Indiana	L 74-60	6-12	S. Johnson 21	McWilliams-Franklin 7	S. Johnson 3	Streimkyte 16
July 18	HOUSTON	W 57-52	7-12	McWilliams-Franklin 16	McWilliams-Franklin 13	S. Johnson 6	Arcain 17
July 20 July 21	@Charlotte MINNESOTA	L 72-65 W 71-49	7-13 8-13	McWilliams-Franklin 19 Sales 15	Sales 7 Sales 10	S. Johnson 5 Powell 5	Feaster 19 Abrosimova 27
July 21 July 24	WASHINGTON		9-13	Sales 20	McWilliams-Franklin 13	S. Johnson 5	Bullett 14
July 24 July 27		L 71-63 OT	9-14	S. Johnson 14	Sales 8	Powell 5	Brondello 23
July 29	@Detroit	L 64-62	9-15	Hicks 15 McWilliams-Franklin 15	McWilliams-Franklin 12	Powell 5	Brown 13
July 30	@Cleveland	L 65-47	9-16	Sales 15	Wyckoff 9	Powell 3	Darling 16
August 1	PORTLAND	W 65-63	10-16	Sales 21	S. Johnson 9	S. Johnson 5	Stiles 13
August 3	@Houston	L 72-60	10-17	McWilliams-Franklin 17	McWilliams-Franklin 8	Powell 3	Arcain 18
August 5	PHOENIX	W 78-69	11-17	S. Johnson 25	McWilliams-Franklin 8	Powell/S. Johnson 6	Fallon 17
August 7	CLEVELAND	W 74-67	12-17	Douglas 16 Powell 16	S. Johnson 6	S. Johnson 6	Jones 20
	@New York	L 77-67	12-18	Sales 21	Sales 9	Douglas 5	V. Johnson 17
August 11		L 75-64	12-19	S. Johnson 16	Powell 7	Sales 5	Baranova 19
August 14	INDIANA	W 78-72	13-19	Douglas 18	Hicks 8	Powell 4	R. Williams 18

TEAM NOTES:

- The Miracle finish the year as the only team to have four players (Nykesha Sales, Katie Douglas, Taj McWilliams-Franklin, Elaine Powell) in the league top 20 in steals. They are also the only team to have four players (Sales, McWilliams-Franklin, Douglas, Shannon Johnson) in the league top 25 in scoring.
- Orlando hosts the WNBA All-Star Game featuring Taj McWilliams-Franklin and Nykesha Sales in their third consecutive All-Star appearance.
- Three Miracle players surpass the 1,000-point mark. Nykesha Sales and Taj McWilliams-Franklin become the first players to enter the 1,000-point club on June 16th at Phoenix and Shannon Johnson reaches the mark on July 27th in Miami.

ConnecticutSun.com

SUN HISTORY

2001 MIRACLE STARTING LINEUPS

Jessie Hicks	Nykesha Sales	Taj McWilliams-Franklin	Tiffany McCain	Elaine Powell	1-3
Jaclyn Johnson	Nykesha Sales	Taj McWilliams-Franklin	Tawona Alhaleem	Elaine Powell	0-1
Brooke Wyckoff	Jessie Hicks	Taj McWilliams-Franklin	Tiffany McCain	Elaine Powell	0-1
Brooke Wyckoff	Nykesha Sales	Taj McWilliams-Franklin	Tiffany McCain	Elaine Powell	2-2
Brooke Wyckoff	Nykesha Sales	Taj McWilliams-Franklin	Shannon Johnson	Elaine Powell	10-12

GAMES MISSED TO INJURIES: (77)

Cintia dos Santos (left lateral meniscus tear), 19 games, 6/25-8/5 Katie Douglas (separated right shoulder), ten games, 7/10-7/30 Jaclyn Johnson (right hamstring tendonitis), four games, 8/7-8/14 Shannon Johnson (meniscus injury), six games, 6/1-6/14 Carla McGhee (bone spurs in elbow), three games, 6/16-6/23 (sprained right foot), three games, 7/20-7/24 Adrienne Johnson (ruptured right Achilles tendon), out for the season

ORLANDO MIRACLE MISCELLANEOUS STATISTICS

	RECORD	HOME	ROAD	ОТ	
Overall	13-19	10-6	3-13	0-2	
EASTERN	9-12	6-4	3-8	0-2	
WESTERN	4-7	4-2	0-5	0-0	

TEAM WINNING & LOSING STREAKS

	OVERALL	НОМЕ	ROAD
	Win - 1	Win - 1	Win - 7
Long:	Win - 3	Win - 6	Win - 1
	Loss - 5	Loss - 2	Loss - 7
Last:	Win - 8/14 vs IND 78-72	Win - 8/14 vs IND 78-72	Win - 7/12 @ CHA 72-69
	Loss - 8/11 vs MIA 75-64	Loss - 8/11 vs MIA 75-64	Loss - 8/10 @ N.Y. 77-67

	W	DN	L	.0\$1	Γ	0F	FEN	SE		VS	S OF	P		HC	ME	AT	FENI	DAN	CE				
June	4	4		8		70-	+ 9-2	2		.500)+ 3	-11		16			Gar	nes					
July	ļ	5		8		70<	< 4-	·17		.500)< 1	0-8		11	8,87	74	Tot	al					
August	4	4		3		DE	FEN	SE						7,4	130		Ave	erage	9				
						70-	+ 2-	14						11	,903	3	Hig	h					
						70<	< 11	-5															
	4	•	•		-	•	-	•	•	40	44	40	40		45	40	47	40	40		04	~~	00
MARGINS	1	2	3	4	5	6	7	8	9	10	11	12	13	14	15	10	17	18	19	20	21	22	23
By:		1	1		1	1	3	2	1			_	1								1	1	
Lost By:		2	1	1		1	4	1		1	1	3		1		1		1					
	24	25	26	27	28	29	30	31	32	33	34	35	36	37	38	39	40	41	42	43	44	45	46
Won By:																							
Lost By:	1																						
At Start Of	:		٥٧	ERA	LL	H	DME		R0/	۱D		FG	%		OVE	RAL	L.	HON	/IE	RO	AD		
2nd Half A	hea	d:	-	10-6		7	7-1		3-5	5		-44	%		7	-17		6-5	5	1-	12		
В	ehir	ıd:	3	3-12		3	3-5		0-7	7	4	5-49	9%		4	1-1		4-(0	0-	-1		
Т	ied:			0-1		()-0		0-1	1	5	0-54	%		1	-1		0-	1	1.	-0		
											5	5-59	9%		()-0		0-0	0	0-	-0		

+60%

1-0

0-0

1-0

2001 GAME HIGHS	

PLAYER	MINUTES	FIELD Goal S	FREE	OFFENSIVE	REBOUNDS	TOTAL	ASSISTS	STFALS	TURNOVERS	BLOCKED SHOTS	POINTS
TAWONA ALHALEEM	24C JUL. 10 VS MIA	4C (2) JUL. 21 VS MIN	2C JUL. 27 @ MIA	4C JUL. 13 @ IND	4C (2) AUG. 14 VS IND	6C JUL. 13 @ IND	3C JUL. 12 @ CHA	2C (2) JUL. 10 VS MIA	5C JUL. 27 @ MIA	OC	10C JUL. 10 VS MIA
CINTIA DOS SANTOS	17 AUG. 7 VS CLE	3 AUG. 7 VS CLE	2 (2) AUG. 7 VS CLE	1 JUN. 7 @ UTAH	2 (2) AUG. 7 VS CLE	2 (2) AUG. 7 VS CLE	1 (2) AUG. 7 VS CLE	2 JUN. 12 @ SEA	2 JUN. 5 @ DET	3 JUN. 7 @ UTAH	8 AUG. 7 VS CLE
KATIE DOUGLAS	32C AUG. 10 @ N.Y.	5C AUG. 14 VS IND	7C AUG. 7 VS CLE	2C (6) AUG. 14 VS IND	3C (4) AUG. 14 VS IND	5C (2) AUG. 14 VS IND	5C AUG. 10 @ N.Y.	5C AUG. 14 VS IND	5C AUG. 10 @ N.Y.	2C JUN. 5 @ DET	18C AUG. 14 VS IND
JESSIE HICKS	35C JUL. 27 @ MIA	6C (2) JUL. 29 @ DET	5C (2) JUL. 21 VS MIN	3C (5) JUL. 29 @ DET	6C AUG. 14 VS IND	8C AUG. 14 VS IND	5C JUN. 25 VS N.Y.	4C JUN. 16 @ PHOE	6C JUN. 9 VS CHA	2T (4) JUL. 27 @ MIA	16C JUN. 7 @UTAH
JACLYN JOHNSON	22C JUN. 9 VS CHA	4C JUN. 9 VS CHA	2C JUN. 14 @ L.A.	5C JUN. 5 @ DET	3C JUN. 16 @ PHOE	6C JUN. 5 @ DET	2C (2) JUN. 14 @ L.A.	2C JUN. 9 VS CHA	5C JUN. 16 @ PHOE	2C JUN. 9 VS CHA	11C JUN. 9 VS CHA
SHANNON JOHNSON	41 JUL. 27 @ MIA	7 AUG. 5 VS PHOE	9 (2) AUG. 5 VS PHOE	3 JUL. 12 @ CHA	7 AUG. 1 VS POR	9 AUG. 1 VS POR	6 (3) AUG. 7 VS CLE	5 JUL. 10 VS MIA	5 (3) AUG. 7 VS CLE	2T JUL. 18 VS HOU	25 AUG. 5 VS PHOE
TIFFANY MCCAIN	25C JUN. 16 @ PHOE	5C JUN. 16 @ PHOE	3 JUL. 18 VS HOU	1T (7) AUG. 11 VS MIA	4C JUN. 23 VS WAS	4C (2) JUN. 23 VS WAS	5C JUN. 16 @ PHOE	1T (10) JUL. 21 VS MIN	3C JUN. 9 VS CHA	2C JUL. 21 VS MIN	13C JUN. 16 @ PHOE
CARLA MCGHEE	11 JUN. 5 @ DET	2 JUN. 5 @ DET	2 JUN. 5 @ DET	2 JUN. 5 @ DET	1 (7) AUG. 1 VS POR	3 JUN. 5 @ DET	0	1 JUN. 1 VS L.A.	2 JUN. 5 @ DET	1 JUL. 13 @ IND	6 JUN. 5 @DET
taj McWilliams [,] Franklin	43 - JUL. 10 VS MIA	9 JUN. 9 VS CHA	9 JUL. 9 VS DET	10C JUL. 18 VS HOU	10 JUN. 5 @ DET	13 (2) JUL. 24 VS WAS	5 JUN. 9 VS CHA	5T (2) JUL. 24 VS WAS	6C (2) JUL. 24 VS WAS	5C JUL. 8 VS DET	23 JUN. 9 VS CHA
ELAINE POWELL	38C (2) AUG. 11 VS MIA	8C JUN. 23 VS WAS	6C (3) JUL. 24 VS WAS	4C JUN. 9 VS CHA	7C JUL. 6 VS SAC	9C JUN. 9 VS CHA	8C JUN. 9 VS CHA	3C (6) AUG. 14 VS IND	5C 1JUN. 4 @ L.A.	1T (7) AUG. 14 VS IND	20C JUN. 23 VS WAS
NYKESHA SALES	39 JUL. 27 @ MIA	9 (2) AUG. 1 VS POR	8 JUN. 1 VS L.A.	8C JUL. 12 @ CHA	10C JUL. 21 VS MIN	10T (2) JUL. 21 VS MIN	5 (2) AUG. 11 VS MIA	5 (3) AUG. 5 VS PHOE	6T JUL. 12 @ CHA	1 (6) AUG. 5 VS PHOE	21 (3) AUG. 10 @ N.Y.
BROOKE WYCKOFF	34C JUN. 30 @ N.Y.	4C (2) JUL. 18 VS HOU	3C (3) JUL. 29 @ L.A.	5C 1JUN. 4 @ L.A.	6C JUN. 25 VS N.Y.	9C JUL. 30 @ CLE	4C (3) AUG. 1 VS POR	3C JUL. 13 @ IND	5C (2) JUL. 24 VS WAS	3C JUL. 13 @ IND	8C (5) JUL. 18 VS HOU
MIRACLE HIGH GAMES	225 (2) JUL. 27 @ MIA	`37 JUN. 5 @ DET	24 (2) AUG. 7 VS CLE	21 JUL. 12 @ CHA	29 JUL. 21 VS MIN	39 JUN. 5 @ DET	22 JUN. 16 @ PHOE	17 JUN. 1 VS L.A.	23 (3) JUN. 16 @ PHOE	8 (4) AUG. 1 VS POR	92 JUN. 5 @ DET
MIRACLE LOW GAMES	200 (30) AUG. 14 VS IND	15 JUN. 27 VS CLE	2 JUL. 30 @ CLE	3 (2) 18-JUN @ IND	14 (4) AUG. 10 @ N.Y.	21 (2) AUG. 10 @ N.Y.	6 JUN. 27 VS CLE	3 AUG. 11 VS MIA	6 AUG. 3 @ HOU	0 (2) JUL. 29 @ DET	41 JUN. 27 VS CLE
OPPONENTS HIGH GAMES	225 (2) JUL. 27 @ MIA	33 JUN. 9 VS CHA	33 JUN. 7 @ UTAH	22 AUG. 3 @ HOU	31 JUN. 7 @ UTAH	51 AUG. 3 @ HOU	22 (3) AUG. 10 @ N.Y.	14 (3) JUL. 29 @ DET	25 (2) JUL. 24 VS WAS	10 (2) JUL. 10 VS MIA	86 JUN. 9 VS CHA
OPPONENTS LOW GAMES	200 (30) AUG. 14 VS IND	16 JUL. 21 VS MIN	6 AUG. 14 VS IND	1 AUG. 11 VS MIA	10 JUN. 9 VS CHA	13 AUG. 11 VS MIA	9 JUL. 21 VS MIN	1 JUL. 20 @ CHA	11 JUN. 30 @ N.Y.	1 (5) AUG. 7 VS CLE	49 JUL. 21 VS MIN

"C" indicates a new career-high, "T" a tied career-high.

Numbers in parentheses indicate the number of games in which a player or team has reached a given total (if more than one).

ConnecticutSun.com



2000 REGULAR SEASON STATISTICS (16-16; 3RD IN EAST)

PLAYER TOT	ALS															
PLAYER	G	GS	MIN	FGM-A	3PM-A	FTM-A	OFF	DEF	TOT	AST	STL	BLK	TO	PF	PTS	
McWilliams	32	32	1,098	173-330	5-17	87-122	90	154	244	54	59	31	83	86	438	
A. Johnson	32	31	1,100	175-393	52-148	34-38	30	60	90	54	24	3	56	59	436	
Sales	32	32	995	170-383	47-119	43-62	43	96	139	69	47	12	67	92	430	
S. Johnson	32	32	1,126	122-309	30-90	107-144	53	102	155	169	58	7	102	83	381	
Dos Santos	32	31	820	94-222	0-1	40-57	35	89	124	38	16	63	54	111	228	
McGhee	32	0	408	30-83	0-3	27-39	27	37	64	23	21	5	31	58	87	
Powell	20	1	347	26-66	3-9	17-22	17	33	50	42	12	1	30	21	72	
McCain	25	0	214	15-49	5-22	16-18	2	9	11	5	3	1	9	18	51	
Hicks	26	1	157	10-23	0-0	18-29	13	13	26	4	2	7	17	33	38	
Roland	21	0	173	13-37	3-10	4-8	7	10	17	8	6	0	19	16	33	
Hamzova	15	0	43	2-11	0-3	3-6	1	2	3	5	5	0	4	4	7	
Smith	3	0	12	2-3	0-1	1-1	1	1	2	1	2	0	2	2	5	
Gayden	3	0	7	1-2	0-1	0-0	0	0	0	1	0	0	0	0	2	
MIRACLE	32		6,500	833-1,911	145-424	397-546	319	606	925	473	255	130	486	583	2,208	
OPPONENTS	32	0	-	851-1,964	153-450	378-495	348	669	1017	536	264	108	500	637	2,233	

							— CAREER HIGHS —															
	-	– SIN	IGLE-	GAMI	E HIG	HS —	-	— AVERAGE PER GAME — (C=SET, T=TIED THIS SEASON))								
PLAYER	MIN	REB	AST	ST	TO	BL	PTS	M	NI	REB	AST	STL	TO	BLK	PTS	FC	FG/	FT	FTA	REB	AST	PTS
McWilliams	47	14	6	5	5	4	23	34.	3	7.6	1.7	1.84	2.6	0.97	13.7	11	230	100	12C	15	6C	24
A. Johnson	50	10	4	3	5	1	25	34.	4	2.8	1.7	0.75	1.8	0.09	13.6	10) 190	7C	8C	10C	4C	25C
Sales	42	10	7	4	6	2	25	31.	1	4.3	2.2	1.47	2.1	0.38	13.4	10	210	9	10	100	7C	29
S. Johnson	49	11	12	5	8	1	23	35.	2	4.8	5.3	1.81	3.2	0.22	11.9	12	19	10C	13	11C	12C	31
Dos Santos	40	11	5	3	4	5	17	25.	6	3.9	1.2	0.5	1.7	1.97	7.1	80	14(5C	6C	11C	5C	17C
Powell	29	7	5	2	3	1	9	17.	4	2.5	2.1	0.6	1.5	0.05	3.6	40	11(5	7	7C	6	9T
McGhee	37	11	3	2	3	2	9	12.	8	2.0	0.7	0.66	1.0	0.16	2.7	40	7C	5	6	11C	3C	9C
Wait	19	2	2	1	2	1	8	8.6	;	0.4	0.2	0.12	0.4	0.04	2.0	20	60	5C	6C	2C	2C	8C
Smith	8	2	1	1	1	0	5	4.()	0.7	0.3	0.67	0.7	0.0	1.7	20	20	1C	1C	2C	1C	5C
Roland	20	3	2	2	4	0	9	8.4		0.8	0.4	0.29	0.9	0.0	1.6	30	7C	2C	2C	3C	2C	9C
Hicks	14	7	2	1	2	2	5	6.0)	1.0	0.2	0.08	0.7	0.27	1.5	5	11	3T	4T	7C	2T	13
Gayden	3	0	1	0	0	0	2	2.3		0.0	0.3	0.0	0.0	0.0	0.7	1	2	0	0	0	1	2
Hamzova	10	1	1	2	2	0	2	2.9)	0.2	0.3	0.33	0.3	0.0	0.5	10	30	2C	2C	1C	1C	2C
MIRACLE	250	41	22	15	27	10	92	203	1 2	28.9	14.8	7.97	15.2	4.06	69.0	37	741	35	47	41T	26	93
OPPONENTS	250	43	28	17	24	8	92	203	.1 3	31.8	16.8	8.25	15.6	3.38	69.8	38	791	26	37	43C	28C	92C

2000 REGULAR SEASON RESULTS

DATE	OPPONENT	SCORE	W-L	HIGH SCORER	HIGH REBOUNDER	HIGH ASSISTS	OPP. HIGH SCORER
May 31	@Washington	L 92-66	0-1	S. Johnson 16	McWilliams 8	S. Johnson/Powell 5	Holdsclaw 29
June 1 June 3	CHARLOTTE @Indiana	W 82-79 W 88-82	1-1 2-1	Sales 24 S. Johnson 16	McWilliams 9 Dos Santos 5 McWilliams 5	S. Johnson 7 S. Johnson 10	Stinson 18 Thompson 22
June 5 June 7 June 8 June 10	SACRAMENTO @Cleveland MINNESOTA @Charlotte	W 75-68 L 83-79 OT L 71-57 W 74-71	3-1 3-2 3-3 4-3	Sales 22 Sales 24 McWilliams 18 McWilliams 20 Sales 20	McWilliams 12 McWilliams 8 McWilliams 9 Dos Santos 6 McWilliams 6	S. Johnson 8 S. Johnson 8 S. Johnson 3 McWilliams 6	Holland-Corn 21 Nemcova 23 Lennox 24 Stinson 18
June 13 June 15 June 17 June 22 June 24 June 26	@Utah @Minnesota INDIANA CLEVELAND CHARLOTTE HOUSTON	W 88-80 L 72-66 L 79-54 W 77-64 W 69-68 L 70-58	5-3 5-4 5-5 6-5 7-5 7-6	S. Johnson 19 Sales 23 McWilliams 11 McWilliams 22 Sales 22 McWilliams 14 Sales 14	Sales 6 Dos Santos 11 McWilliams 6 McWilliams 11 Sales 10 S. Johnson 11	S. Johnson 12 S. Johnson 3 S. Johnson 4 Five Players 3 Dos Santos 4 S. Johnson 6	N. Williams 19 Lennox 25 Stinson 17 Darling 15 Reid/Travis/Stinson 13 Thompson 19
June 28 June 30	MIAMI @Miami	W 61-53 W 66-63	8-6 9-6	S. Johnson 14 McWilliams 17	McWilliams 8 McWilliams 9	S. Johnson 4 A. Johnson 4	Flores 9 Colleton 14
July 1 July 6 July 8 July 9 July 12 July 14 July 19 July 21 July 23	NEW YORK INDIANA SEATTLE @Detroit @Cleveland NEW YORK DETROIT @Washington UTAH	W 69-57 W 72-60 W 64-53 W 68-62 L 74-72 OT L 55-51 W 88-78 L 61-59 L 69-66	10-6 11-6 12-6 13-6 13-7 13-8 14-8 14-9 14-10	S. Johnson 23 McWilliams 22 A. Johnson 18 A. Johnson 17 McWilliams 22 A. Johnson 22 Sales 20 S. Johnson 17 A. Johnson 18 McWilliams 18	S. Johnson 11 S. Johnson 7 McWilliams 9 McWilliams 11 McWilliams 7 A. Johnson 10 McWilliams 10 S. Johnson 8 Dos Santos 11	A. Johnson 3 S. Johnson 4 Powell 5 S. Johnson 5 Powell 5 S. Johnson 3 Sales 7 S. Johnson 5 S. Johnson 7	Phillips 21 Wolters 16 Edwards 18 Palmer 19 Andrade 15 V. Johnson 15 das Neves 19 Holdsclaw 16 N. Williams 23
July 25 July 27 July 30	@Los Angeles @Sacramento @Portland	L 78-63 L 73-66 L 76-55	14-11 14-12 14-13	Dos Santos 14 Sales 25 A. Johnson 20	S. Johnson 7 S. Johnson 10 S. Johnson 8	S. Johnson 6 S. Johnson 9 S. Johnson 4	Leslie 17 Bolton-Holifield 24 Witherspoon 27
August 1 August 4 August 6	@Phoenix @New York DETROIT	L 84-77 L 70-57 W 92-63	14-14 14-15 15-15	A. Johnson 24 A. Johnson 14 A, Johnson 25	McGhee 7 McWilliams 14 Dos Santos 8 McWilliams 8	S. Johnson 7 S. Johnson 9 S. Johnson 9 S. Johnson 4	Gillom 28 Phillips 18 Canty 10
August 7	WASHINGTON	W 65-57	16-15	Sales 16	Dos Santos 7 Sales 7	S. Johnson 4	Bullett/Holdsclaw 14
August 9	@Miami	L 68-64 20T	16-16	McWilliams 23	McWilliams 13	S. Johnson 6	Sam 24

PLAYOFFS

DATE	OPPONENT	SCORE	HIGH SCORER	HIGH REBOUNDER	HIGH ASSISTS	OPP. HIGH SCORER
August 11	CLEVELAND	W 62-55	McWilliams 16	McWilliams 10	S. Johnson 5	Jones 18
August 13	@Cleveland	L 63-54	A. Johnson 17	S. Johnson 9	S. Johnson 7	Jones/Darling 15
August 15	@Cleveland	L 72-43	Sales 13	McWilliams 8	Four Players Tied 2	Wauters 12

TEAM NOTES:

- The Miracle won their first postseason game, 62-55, over the Cleveland Rockers in front of 6,265 fans at the TD Waterhouse Centre.
- In just their second season in the WNBA, the Miracle clinched a playoff berth with a win over Detroit on August 6th.
- Taj McWilliams was voted by the fans as a starter for the Eastern Conference in the 2000 WNBA All-Star Game. Shannon Johnson and Nykesha Sales were also named to the Eastern Conference All-Star team as reserves.

2000 MIRACLE STARTING LINEUPS

Jessie Hicks	Nykesha Sales	Taj McWilliams	Shannon Johnson	Elaine Powell	0-1
Taj McWilliams	Nykesha Sales	Cintia dos Santos	Shannon Johnson	Adrienne Johnson	17-17
*Includes postseas	on				

GAMES MISSED TO INJURIES: (15) Elaine Powell (torn left anterior cruciate ligament), ten games, 7/21-8/9. Tiffany (Wait) McCain (bilateral foot pain), five games, 5/31-6/7

ORLANDO MIRACLE MISCELLANEOUS STATISTICS

	RECORD	HOME	ROAD	OT	
Overall	16-16	11-5	5-11	0-2	
EASTERN	13-8	9-2	4-6	0-2	
WESTERN	3-8	2-3	1-5	0-0	

TEAM WI	NNING & LOSING STREAKS		
	OVERALL	HOME	ROAD
	Loss - 1	Win - 2	Loss - 8
Long:	Win - 6	Win - 4	Win - 2
	Loss - 7	Loss - 2	Loss - 8
Last:	Win - 8/7 vs WAS 65-57	Win - 8/7 vs WAS 65-57	Win - 7/9 @ DET 68-62
	Loss - 8/9 @ MIA 68-64 (20T)	Loss - 7/23 vs UTAH 69-66	Loss - 8/9 @ MIA 68-64 (20T)

	WON	LOST	OFFENSE	VS OPP	HOME AT	TENDANCE
May	0	1	70+ 9-3	.500+ 5-13	16	Games
June	9	5	70< 7-13	.500< 11-3	117,810	Total
July	5	7	DEFENSE		7,363	Average
August	2	3	70+ 5-12		9,464	High
			70< 11-4			

MARGINS	1	2	3	4	5	6	7	8	9	10	11	12	13	14	15	16	17	18	19	20	21	22	23
By:	1		3			2	1	3		1	1	2	1										
Lost By:		2	1	3		1	2					1	1	1	1						1		
	24	25	26	27	28	29	30	31	32	33	34	35	36	37	38	39	40	41	42	43	44	45	<mark>46+</mark>
Won By:					1																		
Lost By:	1	1																					

At Start Of:	OVERALL	HOME	ROAD	FG%	OVERALL	HOME	ROAD	
2nd Half Ahead:	12-4	11-0	1-4	-44%	7-12	5-5	2-7	
Behind:	4-11	0-5	4-6	45-49%	4-3	3-0	1-3	
Tied:	0-1	0-0	0-1	50-54%	3-0	1-0	2-0	
				55-59%	0-0	2-0	0-1	
				+60%	0-0	0-0	0-0	

2000				am							
		FIELD	FREE		REBOUNDS					BLOCKED	
PLAYER	MINUTES		THROWS		DEFENSIVE	TOTAL	ASSISTS	STEALS	TURNOVERS	SHOTS	POINTS
CINTIA DOS SANTOS	40C 3 JUN. 7 @ CLE	8C JUL. 19 VS DET	5C JUN. 3 @ IND	3C (3) JUL. 23 VS UTAH	9C JUN. 15 @ MIN	11C (2) JUL. 23 VS UTAH	5C JUN. 7 @ CLE	3C (2) JUL. 19 VS DET	4C JUN. 15 @ MIN	5C (2) JUL. 19 VS DET	17C JUL. 19 VS DET
romana Hamzova	10C AUG. 6 VS DET	1C (2) AUG. 6 VS DET	2C JUL. 6 VS IND	1C JUN. 17 VS IND	1C (2) JUL. 1 VS N.Y.	1C (5) AUG. 6 VS DET	1C (5) AUG. 6 VS DET	2C AUG. 6 VS DET	2C JUN. 10 @ CHA	OC	2C (3) AUG. 6 VS DET
JESSIE HICKS	14 MAY 31 @ WAS	2 JUN. 22 VS CLE	3T (2) JUN. 10 @ CHA	2T (4) AUG. 6 VS DET	5C AUG. 6 VS DET	7C AUG. 6 VS DET	2T JUN. 1 VS CHA	1 (2) JUL. 27 @ SAC	2 (4) AUG. 6 VS DET	2T (2) JUL. 30 @ POR	5 (2) JUN. 22 VS CLE
ADRIENNE JOHNSON	50C AUG. 9 @ MIA	10C (2) AUG. 6 VS DET	7C JUN. 28 VS MIA	3 (2) JUL. 27 @ SAC	7C JUL. 14 VS N.Y.	10C JUL. 14 VS N.Y.	4C (2) JUL. 21 @ WAS	3C (2) AUG. 7 VS WAS	5C JUL. 9 @ DET	1 (3) JUL. 9 @ DET	25C AUG. 6 VS DET
SHANNON JOHNSON	49C AUG. 9 @ MIA	8 (2) JUN. 13 @ UTAH	10C (2) JUN. 30 @ MIA	6C JUL. 27 @ SAC	8T JUN. 26 VS HOU	11C (2) JUL. 1 VS N.Y.	12C JUN. 13 @ UTAH	5 JUN. 13 @ UTAH	8T AUG. 9 @ MIA	1 (7) AUG. 6 VS DET	23 JUL. 1 VS N.Y.
CARLA MCGHEE	37C AUG. 9 @ MIA	4C (2) JUL. 6 VS IND	4 JUL. 23 VS UTAH	6C AUG. 9 @ MIA	6C AUG. 1 @ PH0	11C AUG. 9 @ MIA	3C AUG. 1 @ PHO	2C (4) AUG. 4 @ N.Y.	3 (3) JUL. 12 @ CLE	2T JUL. 25 @ L.A.	9C JUL. 6 VS IND
TAJ MCWILLIAM	47C S AUG. 9 @ MIA	11C AUG. 9 @ MIA	10C (2) JUL. 12 @ CLE	6T (2) AUG. 9 @ MIA	10 (2) JUL. 19 VS DET	14 AUG. 4 @ N.Y.	6C JUN. 10 @ CHA	5T MAY 31 @ WAS	5T (6) AUG. 4 @ N.Y.	4T JUL. 19 VS DET	23 AUG. 9 @ MIA
ELAINE POWELL	29 MAY 31 @ WAS	4C JUN. 1 VS CHA	3 (4) JUL. 12 @ CLE	3T JUN. 8 VS MIN	4C (3) JUL.12 @ CLE	7C JUN. 8 VS MIN	5 (4) JUL.12 @ CLE	2T (4) JUL. 12 @ CLE	3T (3) JUN. 28 VS MIA	1T JUN. 24 VS CHA	9T (2) JUL. 9 @ DET
JANNON ROLAND	20C JUN. 8 VS MIN	3C JUN. 3 @ IND	2C JUN. 3 @ IND	1C (7) AUG. 6 VS DET	2C (3) AUG. 1 @ PH0	3C JUN. 8 VS MIN	2C JUN. 5 VS SAC	2C (2) AUG. 6 VS DET	4C JUN. 7 @ CLE	OC	9C JUN. 3 @ IND
NYKESHA SALES	42C JUL. 12 @ CLE	9 (7) JUL. 27 @ SAC	4 (3) JUL. 12 @ CLE	4C AUG. 1 @ PH0	8C JUN. 24 VS CHA	10C JUN. 24 VS CHA	7C JUL. 19 VS DET	4 (2) JUL. 12 @ CLE	6T JUL. 7 @ CLE	2T AUG. 1 @ PHO	25 JUL. 27 @ SAC
LACHARLOT SMITH	TE 8C AUG. 6 VS DET	2C AUG. 6 VS DET	1C AUG. 6 VS DET	1C AUG. 6 VS DET	1C AUG. 6 VS DET	2C AUG. 6 VS DET	1C AUG. 6 VS DET	1C (2) AUG. 6 VS DET	1C (2) AUG. 6 VS DET	OC	5C AUG. 6 VS DET
TIFFANY WAIT	19C JUN. 10 @ CHA	2C (5) AUG. 4 @ N.Y.	5C JUN. 13 @ UTAH	1C (2) JUL. 19 VS DET	2C (2) AUG. 6 VS DET	2C (2) AUG. 6 VS DET	2C JUL. 23 VS UTAH	1C (3) AUG. 6 VS DET	2C JUN. 15 @ MIN	1C JUL. 1 VS N.Y.	8C JUN. 8 VS MIN
MIRACLE HIGH GAMES	250 AUG. 9 @ MIA	37 JUL. 19 VS DET	27 JUN. 3 @ IND	19 AUG. 19 @ MIA	28 AUG. 6 VS DET	41 AUG. 6 VS DET	22 JUN. 10 @ CHA	15 JUL. 12 @ CLE	27 JUN. 7 @ CLE	10 (2) JUL. 19 VS DET	92 AUG. 6 VS DET
MIRACLE LOW GAMES	200 (29) AUG. 7 VS WAS	18 (3) JUL. 30 @ POR	3 JUN. 27 VS DET	4 JUL. 19 VS DET	12 JUL. 8 VS SEA	18 JUL. 8 VS SEA	9 (2) JUL. 14 VS N.Y.	2 JUL. 30 @ POR	7 JUNE 3 @ IND	0 (2) JUL. 6 VS IND	51 JUL. 14 VS N.Y.
OPPONENTS HIGH GAMES	250 AUG. 9 @ MIA	38 MAY 31 @ WAS	22 JUN. 15 @ MIN	20 JUN. 30 @ MIA	28 (2) JUL. 25 @ L.A.	43 JUN. 3 @ IND	28 MAY 31 @ WAS	17 JUN. 17 @ CLE	24 JUL.12 @ CLE	8 JUL. 25 @ L.A.	92 MAY 31 @ WAS
OPPONENTS LOW GAMES	200 (29) AUG. 7 VS WAS	20 JUL. 6 VS IND	4 (2) JUL. 9 @ DET	5 JUL. 14 VS N.Y.	15 (2) JUL. 8 VS SEA	24 (2) JUL. 1 VS N.Y.	6 JUN. 15 @ MIN	2 JUNE 3 @ IND	10 JUL. 1 VS N.Y.	0 (3) JUL. 1 VS N.Y.	53 (2) JUL. 8 VS SEA

"C" indicates a new career-high, "T" a tied career-high.

2000 GAME HIGHS

Numbers in parentheses indicate the number of games in which a player or team has reached a given total (if more than one).

ConnecticutSun.com



1999 REGULAR SEASON STATISTICS (15-17; 4TH IN EAST)

PLAYER TOT	TALS															
PLAYER	G	GS	MIN	FGM-A	3PM-A	FTM-A	OFF	DEF	TOT	AST	STL	BLK	TO	PF	PTS	
S. Johnson	32	32	1,147	151-338	40-110	105-153	44	106	150	141	54	12	121	79	447	
Sales	32	32	1,039	153-397	36-109	95-118	44	91	135	91	69	8	69	97	437	
McWilliams	32	32	1,042	153-319	20-45	94-141	81	158	239	51	57	38	80	96	420	
Sam	32	32	1,088	134-345	41-125	55-80	39	107	146	77	41	9	64	112	364	
Congreaves	32	32	812	75-150	15-41	44-53	40	61	101	34	24	7	49	84	209	
Phillips	32	0	335	52-128	0-3	26-54	26	40	66	9	19	8	48	54	130	
A. Johnson	29	0	224	25-62	1-8	6-9	12	16	28	14	5	2	14	21	57	
Powell	18	0	256	17-33	1-9	12-22	9	14	23	32	9	4	19	22	47	
McGhee	30	0	234	15-47	0-0	15-18	22	24	46	8	8	3	22	38	45	
Moore	23	0	114	10-21	0-1	6-12	4	9	13	1	4	0	13	21	26	
Suber	25	0	114	7-24	1-9	5-10	4	9	13	9	5	0	10	14	20	
Ford	8	0	45	1-5	0-1	2-2	4	2	6	0	2	2	1	10	4	
MIRACLE	32	-	6,450	793-1,869	155-461	465-672	329	637	966	467	297	93	521	648	2,206	
OPPONENTS	32	0	-	812-1,892	161-438	431-608	340	664	1004	537	257	124	534	660	2,216	

																_	CARI	EER HI	GHS -	_	
	-	– SIN	IGLE-	GAM	E HIG	HS –	-			AVERA	GE PE	R GAN	1E —		(C	=SET,	T=TI	ED TH	IS SE	ASON)
PLAYER	MIN	REB	AST	ST	TO	BL	PTS	MIN	REB	AST	STL	TO	BLK	PTS	FG	FGA	FT	FTA	REB	AST	PTS
S. Johnson	41	9	9	6	8	2	31	35.8	4.7	4.4	1.69	3.8	0.38	14.0	12C	19C	8C	13C	9C	9C	31C
Sales	38	8	6	6	6	2	29	32.5	4.2	2.8	2.16	2.2	0.25	13.7	100	19C	9C	100	8C	6C	29C
McWilliams	40	15	4	5	5	4	24	32.6	7.5	1.6	1.78	2.5	1.19	13.1	9C	16C	9C	10C	15C	4C	24C
Sam	44	10	7	4	4	2	22	34.0	4.6	2.4	1.28	2.0	0.28	11.4	9C	20C	5C	7C	10C	7C	22C
Congreaves	37	11	5	3	6	1	16	25.4	3.2	1.1	0.75	1.5	0.22	6.5	7	9T	6	6	16	7	23
Phillips	17	7	3	3	5	1	8	10.5	2.1	0.3	0.59	1.5	0.25	4.1	4C	10C	4C	5C	7C	3C	8C
Powell	35	5	6	2	3	1	9	14.2	1.3	1.8	0.50	1.1	0.22	2.6	2C	5C	5C	7C	5C	6C	90
A. Johnson	16	6	3	1	2	1	8	7.7	1.0	0.5	0.17	0.5	0.07	2.0	5	10	4	4	8	3C	11
McGhee	16	7	1	1	6	2	5	7.8	1.5	0.3	0.27	0.7	0.10	1.5	2C	5C	5C	6C	7C	1C	5C
Moore	13	4	1	2	2	0	5	5.0	0.6	0.0	0.17	0.6	0.0	1.1	4	9	4	4	7	3	10
Suber	17	2	1	1	2	0	4	4.6	0.5	0.4	0.2	0.4	0.0	0.8	5	14	5	8	8	9	14
Ford	13	4	0	1	1	1	2	5.6	0.8	0.0	0.25	0.1	0.25	0.5	8	11	4	7	5	4	19
MIRACLE	225	41	26	15	24	6	93	201.	30.2	14.6	9.28	16.3	2.91	68.9	34C	74C	35C	47C	41C	26C	93C
OPPONENTS	225	40	25	19	22	9	86	201.	31.4	16.8	8.03	16.7	3.88	69.3	32C	79C	26C	37C	40C	25C	86C

1999 REGULAR SEASON RESULTS

DATE	OPPONENT	SCORE	W-L	HIGH SCORER	HIGH REBOUNDER	HIGH ASSISTS	OPP. HIGH SCORER
June 10 June 12 June 15 June 17 June 19 June 21 June 22	HOUSTON @Utah LOS ANGELES @Detroit WASHINGTON PHOENIX @Cleveland	L 77-63 L 71-65 W 88-86 L 79-74 W 73-68 W 80-76 W 71-62	0-1 0-2 1-2 1-3 2-3 3-3 4-3	McWilliams 15 Sam 21 Sales 29 S. Johnson 22 S. Johnson 18 Sam/ Sales 20 Sam 22	McWilliams 7 Sam 10 Congreaves 11 McWilliams 13 McWilliams 11 McWilliams 9 McWilliams 7 Sales 7	S. Johnson 7 S. Johnson 7 S. Johnson 8 McWilliams/Sales 2 S. Johnson 7 S. Johnson 9 Sales 6	Cooper 24 Palmer 22 Leslie 23 Brondello 23 Holdsclaw 23 Gillom 25 Melvin 16
June 28 July 3 July 7 July 9	@Houston CHARLOTTE MINNESOTA @Charlotte	W 68-66 L 75-58 L 71-66 W 66-61	5-3 5-4 5-5 6-5	Sales 23 S. Johnson 17 Sam 15 Sales 16	Sam 6 McWilliams 11 McGhee / Sam 7 S. Johnson 5 McWilliams 5	Sales/S. Johnson 4 S. Johnson 4 S. Johnson 6 S. Johnson 4	Cooper 21 Bullett 24 Edwards 22 C. Smith 12
July 10 July 12	UTAH DETROIT	W 62-56 L 76-67	7-5 7-6	Sales 21 Congreaves 14 McWilliams 14	S. Johnson 8 McWilliams 8	S. Johnson 4 Sam/S. Johnson 5	N.Williams 23 Brondello 22
July 16 July 17 July 19 July 20 July 23 July 24 July 27 July 29	CHARLOTTE SACRAMENTO @Washington @New York @Phoenix @Sacramento @Los Angeles NEW YORK	L 56-50 L76-70 W 77-52 L 61-56 L 73-67 W 73-64 L 81-60 L 73-65 OT	7-7 7-8 8-8 8-9 8-10 9-10 9-11 9-12	Sales 15 Sales 20 Sam 20 McWilliams 13 S. Johnson 22 S. Johnson 31 McWilliams 17 S. Johnson 25	McWilliams 6 McWilliams 10 S. Johnson 6 S. Johnson 7 Sam 6 McWilliams 10 McWilliams 7 McWilliams 12	S. Johnson 3 S. Johnson 9 Sales/S. Johnson 4 Sam 3 S. Johnson 6 S. Johnson 5 Powell 4 S. Johnson 5	Staley 23 Griffith 20 Holdsclaw 19 Robinson 15 Harrower 16 Griffith 18 Leslie 19 Hampton 21 Witherspoon 21
August 1 August 4 August 5 August 7 August 9	@New York CLEVELAND @Washington @Charlotte NEW YORK	L 74-61 W 70-62 L 72-68 L 64-60 L 80-75	9-13 10-13 10-14 10-15 10-16	Sales 21 McWilliams 16 McWilliams 24 S. Johnson 25 Sales 24	Sales 8 McWilliams 9 McWilliams 10 McWilliams 6 McWilliams 6 Sales 6	S. Johnson/ Congreaves 3 S. Johnson 5 Sam 7 Sales 5 Sales 5 Sales 5	V.Johnson 18 Brown/ Nemcova 12 McCray/ Holdsclaw 24 Stinson/Staley 12 Robinson 18
August 14 August 15 August 18	@Minnesota	W 55-54 W 73-61 W 81-54 W 93-81 W 83-80 OT L 74-68	11-16 12-16 13-16 14-16 15-16 15-17	Sales 16 Sales 17 Sam 19 McWilliams 21 S. Johnson 20 S. Johnson 22	McWilliams 15 S. Johnson 6 McWilliams 9 McWilliams 13 McWilliams 8 Sam 7	Sales 5 S. Johnson 8 Sales 6 Powell 6 Sales/Powell/S. Johnson 5 Powell 4	Nemcova 16 Edwards 17 McCray 13 Azzi 19 Folkl 21 Azzi 27

TEAM NOTES:

- The Miracle established a WNBA league record for fewest turnovers in a game with four against the Washington Mystics on August 15, 1999.
- In the inaugural WNBA All-Star Game held in Madison Square Garden, three Miracle players, Shannon Johnson, Taj McWilliams and Nykesha Sales were selected to represent the Eastern Conference.
- On June 10, 1999, the Miracle lost to the Houston Comets, 77-63, in their home opener. The first game in the history of the franchise drew a crowd of 15,422 people.

ConnecticutSun.com

HISTOR

1999 MIRACLE STARTING LINEUPS

Andrea Congreaves	Sheri Sam	Taj McWilliams-Franklin	Nykesha Sales	Shannon Johnson	15-17
-------------------	-----------	-------------------------	---------------	-----------------	-------

GAMES MISSED TO INJURIES: (16) Elaine Powell (stress fracture right tibia), 13 games, 6/10-7/12 Tora Suber (flu), three games, 8/4-8/7

ORLANDO MIRACLE MISCELLANEOUS STATISTICS

	RECORD	HOME	ROAD	OT	
Overall	15-17	8-8	7-9	1-1	
EASTERN	9-11	5-5	4-6	0-1	
WESTERN	6-6	3-3	3-3	1-0	

TEAM WINNING & LOSING STREAKS

	OVERALL	НОМЕ	ROAD
	Loss - 1	Win - 3	Loss - 1
Long:	Win - 5	Win - 3	Win - 4
	Loss - 3	Loss - 4	Loss - 4
Last:	Win - 8/20 @ MIN 83-80	Win - 8/18 vs DET 93-81	Win - 8/20 @ MIN 83-80 (OT)
	Loss - 8/21 @ DET 74-68	Loss - 8/9 vs N.Y. 80-75	Loss - 8/21 @ DET 74-68

	WC	DN	L	OST		OFF	EN	SE		VS	OPI	Р		HO	ME	ATT	ENI	DAN	CE				
June	1	5		3		70+	· 11	-3		500	+ 3-	11		16			Gar	nes					
July		4		9		70<	: 4-1	4		500	< 12	2-6		15	6,81	8	Tot	al					
August		6		5		DEF	ENS	SE						9,8	801		Ave	rage	;				
						70+	4-	14						15	,422		Hig	h					
						70<	:11	-3						0			Sell	outs	S				
MARGINS	1	2	3	4	5	6	7	8	9	10	11	12	13	14	15	16	17	18	19	20	21	22	23
Bv:	1	2	1	1	2	1		1	2			2											

Dy.		2			2				2			2												
Lost By:				2	4	5		1	1				1	1			1				1			
	24	25	26	27	28	29	30	31	32	33	34	35	36	37	38	39	40	41	42	43	44	45	46+	
Won By:		1		1																				
Lost By:																								

At Sta	rt Of:	OVERALL	HOME	ROAD	FG%	OVERALL	HOME	ROAD	
2nd H	alf Ahead:	11-5	5-3	6-2	-44%	8-11	5-4	3-7	
	Behind:	2-12	1-5	1-7	45-49%	4-6	2-4	2-2	
	Tied:	2-0	2-0	0-0	50-54%	3-0	1-0	2-0	
					55-59%	0-0	0-0	0-0	
					+60%	0-0	0-0	0-0	

2000											
		FIELD	FREE		REBOUNDS				TUDUQUEDO	BLOCKED	DOINTO
	MINUTES								TURNOVERS		POINTS
ANDREA CONGREAVES	37 3 JUN. 28 @ HOU	6 (2) AUG. 20 @ MIN	5 (2) JUN. 21 VS PHO	7T JUN. 15 VS L.A.	5 JUL. 24 @ SAC	11 JUN. 15 VS L.A.	5 JUN. 15 VS L.A.	3T (2) AUG. 15 VS WASH	6C (2) JUL. 17 VS SAC	1T (7) AUG. 21 @ DET	16 AUG. 20 @ MIN
KISHA FORD	13 JUN. 10 VS HOU	1 JUN. 10 VS HOU	2 JUL. 7 VS MIN	2 (2) JUN. 12 @ UTAH	2 JUN. 10 VS HOU	4 JUN. 10 VS HOU	0	1 (2) JUN. 15 VS L.A.	1 JUN. 19 VS WASH	1 (2) JUN. 21 VS PHO	2 (2) JUL. 7 VS MIN
ADRIENNE JOHNSON	16 AUG. 15 VS WASH	4 AUG. 15 VS WASH	3 JUN. 22 @ CLEV	3 JUL. 10 VS UTAH	3 JUL. 10 VS UTAH	6 JUL. 10 VS UTAH	3C AUG. 21 @ DET	1T (5) AUG. 21 @ DET	2 AUG. 21 @ DET	1 (2) JUL. 17 VS SAC	8 AUG. 15 VS WASH
SHANNON JOHNSON	41C AUG. 20 @ MIN	12C JUL. 24 @ SAC	8C (2) AUG. 4 VS CLEV	4C (2) AUG. 5 @ WASH	8C JUN. 21 VS PHO	9C (2) JUL. 24 @ SAC	9C (2) JUL. 17 VS SAC	6C AUG. 1 @ N.Y.	8C AUG. 14 @ CLEV	2C JUN. 12 @ UTAH	31C JUL. 24 @ SAC
CARLA MCGHEE	16C JUL. 10 VS UTAH	2C (3) JUL. 27 @ L.A.	5C JUL. 10 VS UTAH	3C JUL. 10 VS UTAH	5C JUL. 7 VS MIN	7C JUL. 7 VS MIN	1C (8) AUG. 18 VS DET	1C (8) AUG. 15 VS WASH	6C JUL. 7 VS MIN	2C JUL. 9 @ CHA	5C (2) JUL. 10 VS UTAH
TAJ MCWILLIAMS	40C 5 JUL. 29 VS N.Y.	9C AUG. 5 @ WASH	9C AUG. 18 VS DET	6C (2) AUG. 12 VS CLEV	11C JUN. 17 @ DET	15C AUG. 12 VS CLEV	4C (2) AUG. 15 VS WASH		5C (5) AUG. 21 @ DET	4C (2) AUG. 21 @ DET	24C AUG. 5 @ WASH
YOLANDA MOORE	13 JUL. 16 VS CHA	2 (2) AUG. 18 VS DET	2 (2) AUG. 4 VS CLEV	1 (4) AUG. 18 VS DET	4 JUL. 19 @ WASH	4 JUL. 19 @ WASH	1 AUG. 18 VS DET	2 JUL. 16 VS CHA	2 (3) AUG. 5 @ WASH	OT	5 JUN. 19 VS WASH
TARI PHILLIPS	17C (4) AUG. 7 @ CHA	4C (3) AUG. 18 VS DET	4C AUG. 21 @ DET	3C (3) AUG. 12 VS CLEV	4C (3) AUG. 1 @ N.Y.	7C AUG. 1 @ N.Y.	3C JUL. 9 VS CHA	3C (2) JUL. 29 VS N.Y.	5C JUL. 19 @ WASH	1C (8) AUG. 5 @ WASH	8C (4) AUG. 21 @ DET
ELAINE POWELL	35C AUG. 20 @ MIN	2C (6) AUG. 21 @ DET	5C AUG. 18 VS DET	3C AUG. 21 @ DET	3C AUG. 1 @ N.Y.	5C(2) AUG. 21 @ DET	6C AUG. 18 VS DET	2C (2) AUG. 20 @ MIN	3C AUG. 18 VS DET	1C (4) AUG. 20 @ MIN	9C AUG. 18 VS DET
NYKESHA SALES	38C (2) JUN. 28 @ HOU	10C JUN. 15 VS L.A.	9C AUG. 18 VS DET	3C (6) AUG. 12 VS CLEV	6C (2) AUG. 9 VS N.Y.	8C AUG. 1 @ N.Y.	6C (3) AUG. 20 @ MIN	6C (2) AUG. 18 VS DET	6C AUG. 1 @ N.Y.	2C JUN. 21 VS PHO	29C JUN. 15 VS L.A.
SHERI SAM	44C JUL. 29 VS N.Y.	9C JUN. 22 @ CLEV	5C AUG. 4 VS CLEV	5C JUN. 12 @ UTAH	7C AUG. 20 @ MIN	10C JUN. 12 @ UTAH		4C AUG. 15 VS WASH	4C (2) AUG. 20 @ MIN	2C JUL. 24 @ SAC	22C JUN. 22 @ CLEV
TORA SUBER	17 JUN. 12 @ UTAH	2 JUL. 19 @ WASH	2 JUL. 27 @ L.A.	1 (4) AUG. 9 VS N.Y.	2 JUL. 27 @ L.A.	2 JUL. 27 @ L.A.	1 (9) AUG. 15 VS WASH	1 (5) JUL. 20 @ N.Y.	2 (2) JUL. 27 @ L.A.	0	4 JUL. 19 @ WASH
MIRACLE HIGH GAMES	225 (2) AUG. 20 @ MIN	34 AUG. 15 VS WASH	35 AUG. 18 VS DET	18 JUN. 12 @ UTAH	27 (2) JUL. 19 @ WASH	41 (2) AUG. 12 VS CLEV	26 AUG. 20 @ MIN	15 (2) AUG. 15 VS WASH	24 JUL. 17 VS SAC	6 (3) JUN. 21 VS PHO	93 AUG. 18 VS DET
MIRACLE LOW GAMES	200 (30) AUG. 21 @ DET	20 (2) JUL. 20 @ N.Y.	5 JUL. 16 VS CHA	4 JUN. 17 @ DET	11 JUL. 16 VS CHA	16 JUL. 16 VS CHA	5 JUN. 17 @ DET	3 JUL. 12 VS DET	4 AUG. 15 VS WASH	0 (3) AUG. 12 VS CLEV	50 JUL. 16 VS CHA
OPPONENTS HIGH GAMES	225 (2) AUG. 20 @ MIN	32 AUG. 20 @ MIN	26 JUL. 23 @ PH0	20 JUN. 19 VS WASH	27 (3) JUL. 29 VS N.Y.	40 (2) JUN. 21 VS PHO	25 AUG. 1 @ N.Y.	19 JUL. 17 VS SAC	22 (2) AUG. 18 VS DET	9 JUN. 10 VS HOU	86 JUN. 15 VS L.A.
OPPONENTS LOW GAMES		16 JUL. 19	4 AUG. 15	3 AUG. 15	15 (2) JUL. 20	23 JUN. 28	5 JUL. 19	2 AUG. 18	10 JUL. 12	1 (6) AUG. 5	52 JUL. 19

"C" indicates a new career-high, "T" a tied career-high.

1999 GAME HIGHS

Numbers in parentheses indicate the number of games in which a player or team has reached a given total (if more than one).

@ DET @ WASH VS WASH VS WASH @ N.Y. @ HOU @ WASH VS DET VS DET

ConnecticutSun.com

2010 Media Guide | 69

@ WASH @ WASH

RECORDS

YEA	R-BY	-YEAF	E I		MONTH-BY-					
REG. SEASON			PLAYOFF	S	1999 (15-17)					
1999		-17			JUNE					
2000		5-16	1-2		JULY					
2001		-19			AUGUST					
2002		5-16								
2003		-16	2-2		2000 (16-16, 1 - May					
2004		8-16	5-3							
2005		6-8	5-3		JUNE					
2006		6-8	3-2		JULY					
2007		B-16	1-2		AUGUST					
2008		-13	1-2							
2009 Totals		-18 -163	18-16		2001 (13-19)					
TULAIS	203	-103			JUNE					
					JULY					
HOME-AWAY AUGUST										
		REG.								
			PLAYOFF	S	2002 (16-16)					
1999	Home	8-8			MAY					
	Road	7-9			JUNE					
2000	Home	11-5	1-0		JULY					
	Road	5-11	0-2		AUGUST					
2001	Home	10-6			2002 (10 16 2 4					
	Road	3-13			<mark>2003 (18-16, 2-</mark> 2 May					
2002	Home	10-6			JUNE					
0000	Road	6-10	4 4		JULY					
2003	Home	10-7 8-9	1-1 1-1		AUGUST					
2004	Road Home	10-7	4-0		SEPTEMBER					
2004	Road	8-9	4-0 1-3		OEI TEMBER					
2005	Home	14-3	3-1		2004 (18-16, 5-					
2005	Road	12-5	2-2		MAY					
2006	Home	14-3	2-1		JUNE					
2000	Road				JULY					
2007	Home	8-9	1-1 1-0		AUGUST					
2001	Road	10-7	0-2		SEPTEMBER					
2008	Home	13-4	1-1		OCTOBER					
	Road	8-9	0-1							
2009	Home	12-5								
	Road	4-13								
Totals	Home	120-63	13-4							
	Road	83-100	5-12							

-MONTH		levelle)				
5-3 4-9 6-5	2005 (26-8, 5-3 P MAY JUNE JULY AUGUST SEPTEMBER	2-1 10-1 6-4 9-2 4-3				
0-1 9-5 5-7 3-5	2006 (26-8, 3-2 P MAY JUNE JULY AUGUST	layoffs) 2-1 9-4 10-1 8-4				
4-8 5-8 4-3	2007 (18-16, 1-2 May June	2-2 4-8				
1-0 6-6	JULY AUGUST	9-2 4-6				
5-7 4-3	2008 (21-13, 1-2 MAY JUNE	4-1 8-4				
-2 Playoffs) 1-1 5-6	JULY AUGUST SEPTEMBER	4-5 3-0 3-5				
7-4 7-5 0-2	2009 (16-18) June	4-3				
i-3 Playoffs) 1-2 8-5	JULY AUGUST SEPTEMBER	5-5 5-8 2-2				
4-7	ALL TIME					
0-0 7-3	MAY	13-9				
3-2	JUNE	72-53 64-59				
	AUGUST	53-41				
	SEPTEMBER	16-15				
	OCTOBER	3-2				
	TOTAL	221-179				

53-41 16-15 3-2 **221-179**

DAYS OF THE WEEK RECORD

Mon Tue		Wed	Thu	Thu Fri		Sun	Record	
0-0	1-5	2-0	1-3	3-4	2-4	7-2	16-18	
1-1	3-4	0-1	2-3	6-2	4-1	6-3	22-15	
0-1	2-4	2-4	4-0	4-3	6-3	1-3	19-18	
1-0	6-0	2-0	5-1	4-3	6-3	5-3	29-10	
1-0	6-2	1-4	6-1	6-0	8-3	3-1	31-11	
1-1	2-2	4-3	2-2	6-5	2-4	6-2	23-19	
2-0	1-6	3-0	0-4	4-2	6-4	4-2	20-18	
0-2	4-1	2-3	2-3	2-1	2-5	4-1	16-16	
2-1	4-2	2-1	1-2	0-7	2-4	2-2	13-19	
2-1	1-3	2-4	3-3	2-3	5-1	2-3	17-18	
3-2	2-2	2-1	1-4	2-2	4-5	1-1	15-17	
13-9	32-31	22-21	27-26	39-32	47-37	41-23	221-179	
.591	.508	.512	.509	.549	.559	.641	.553	
	0-0 1-1 0-1 1-0 1-0 1-1 2-0 0-2 2-1 2-1 3-2 13-9	0-0 1-5 1-1 3-4 0-1 2-4 1-0 6-0 1-1 2-2 2-0 1-6 0-2 4-1 2-1 4-2 2-1 1-3 3-2 2-2 13-9 32-31	0-0 1-5 2-0 1-1 3-4 0-1 0-1 2-4 2-4 1-0 6-0 2-0 1-0 6-2 1-4 1-1 2-2 4-3 2-0 1-6 3-0 0-2 4-1 2-3 2-1 4-2 2-1 2-1 1-3 2-4 3-2 2-2 2-1 13-9 32-31 22-21	0-0 1-5 2-0 1-3 1-1 3-4 0-1 2-3 0-1 2-4 2-4 4-0 1-0 6-0 2-0 5-1 1-0 6-2 1-4 6-1 1-1 2-2 4-3 2-2 2-0 1-6 3-0 0-4 0-2 4-1 2-3 2-3 2-1 4-2 2-1 1-2 2-1 1-3 2-4 3-3 3-2 2-2 2-1 1-4 13-9 32-31 22-21 27-26		0-0 1-5 2-0 1-3 3-4 2-4 1-1 3-4 0-1 2-3 6-2 4-1 0-1 2-4 2-4 4-0 4-3 6-3 1-0 6-0 2-0 5-1 4-3 6-3 1-0 6-2 1-4 6-1 6-0 8-3 1-1 2-2 4-3 2-2 6-5 2-4 2-0 1-6 3-0 0-4 4-2 6-4 0-2 4-1 2-3 2-3 2-1 2-5 2-1 4-2 2-1 1-2 0-7 2-4 2-1 1-3 2-4 3-3 2-3 5-1 3-2 2-2 2-1 1-4 2-2 4-5 13-9 32-31 22-21 27-26 39-32 47-37	0-0 1-5 2-0 1-3 3-4 2-4 7-2 1-1 3-4 0-1 2-3 6-2 4-1 6-3 0-1 2-4 2-4 4-0 4-3 6-3 1-3 1-0 6-0 2-0 5-1 4-3 6-3 5-3 1-0 6-2 1-4 6-1 6-0 8-3 3-1 1-1 2-2 4-3 2-2 6-5 2-4 6-2 2-0 1-6 3-0 0-4 4-2 6-4 4-2 0-2 4-1 2-3 2-3 2-1 2-5 4-1 0-2 4-1 2-3 2-3 2-1 2-5 4-1 0-2 4-1 2-3 2-3 2-1 2-5 4-1 2-1 4-2 2-1 1-2 0-7 2-4 2-2 2-1 1-3 2-4 3-3 2-3 5-1 2-3 3-2 2-2	

*Includes postseason

ConnecticutSun.com



CONNECTICUT SUN CAREER LEADERS

Avg. 34.0

34.0

32.0 31.5

29.7

GAMES

Career

Nykesha Sales	278	
Taj McWilliams-Franklin	243	
Katie Douglas	214	
Lindsay Whalen	197	
Asjha Jones	187	
Consecutive Games Play	ed	
Nykesha Sales	248	(6/10/99-7/6/06)
Taj McWilliams-Franklin	109	(6/10/99-6/29/02)
Taj McWilliams-Franklin	108	(5/24/03-6/7/06)
Brooke Wyckoff	98	(6/1/01-8/25/03)
Katie Douglas	70	(6/22/03-6/24/05)

MINUTES

Career		
Nykesha Sales	8,762	
Taj McWilliams-Franklin	7,773	
Katie Douglas	6,366	
Shannon Johnson	5,275	
Lindsay Whalen	5,801	
Asjha Jones	4,813	
Minutes per game		
Minutes per game Player	GP	Minutes
	GP 155	Minutes 5,275
Player		
Player Shannon Johnson	155	5,275
Player Shannon Johnson Sheri Sam	155 32	5,275 1,088

Katie Douglas 214 Most Complete Games, Career

Shannon Johnson 15

POINTS

Career	
Nykesha Sales	3,955
Taj McWilliams-Franklin	3,019
Katie Douglas	2,578
Asjha Jones	2,317
Lindsay Whalen	2,290
Shannon Johnson	2,049

SCORING AVERAGE (MINIMUM 50 GAMES)

Player	Yrs.	GP	Points	Avg.	
Nykesha Sales	9	278	3,955	14.3	
Shannon Johnson	5	155	2,049	13.2	
Taj McWilliams-Franklin	8	243	3,019	12.4	
Asjha Jones	6	187	2,317	12.4	
Katie Douglas	7	214	2,578	12.0	
Lindsay Whalen	6	197	2,290	11.6	
Consecutive Comes Secting Double Figures					

Consecutive Games Scoring Double Figures

18	Asjha Jones	6/16/09-8/9/09
17	Katie Douglas	6/20/06-7/30/06
15	Nykesha Sales	8/7/02-6/24/03
15	Taj McWilliams-Franklin	8/1/00-6/27/01
14	Asjha Jones	6/6/08-7/8/08
14	Shannon Johnson	7/12/02-8/8/02
13	Katie Douglas	6/29/07-8/4/07
12	Lindsay Whalen	5/17/08-6/18/08*

*Most	t Recent			
Co	nnec	ticut	Sun.	.com

Consecutive Games Scori	ing 20+ Points	
	/kesha Sales	8/9/03-8/16/03
	non Johnson	6/5/03-6/13/03
	kesha Sales	5/30/03-6/5/03
	non Johnson sone-Zogota	7/19/02-7/22/02 8/29/09-8/30/09*
	-	0/23/03-0/30/03
Consecutive Games Scori 243 Taj McWillia	ing ams-Franklin	6/10/99-8/13/06
	ikesha Sales	6/10/00-6/30/06
193	Asjha Jones	7/6/04-Present
	atie Douglas	8/16/03-8/19/07
89 Shan	non Johnson	6/23/01-8/25/03
Most Games Scoring in Do	ouble Figures	
Nykesha Sales	209	
Taj McWilliams-Franklin	174	
Katie Douglas	130	
Asjha Jones Lindsay Whalen	119 118	
MADE FIELD GOA	LS	
Career		
	1,481	
	1,169	
Asjha Jones Katie Douglas	959 893	
Lindsay Whalen	744	
FIELD GOAL ATTE	EMPTS	
Career	2 5 2 0	
· · · · · · · · ·	3,539 2,408	
	2,408	
	2,078	
	1,666	
FIELD GOAL PERC	ENTAGE	
(MINIMUM 50 MA		OALS)
Career		
Player	FGM-	A FG%
Clarisse Machanguana	61-11	
Margo Dydek	462-1,03	.503
Andrea Congreaves	75-15	
Taj McWilliams-Franklin	1,169-2,40	
Le'Coe Willingham	76-16	.475
MADE THREE-POI	INT FIELD G	OALS
Career		
Nykesha Sales	352	
Katie Douglas	319	
Shannon Johnson	148	
Lindsay Whalen Adrienne Johnson	111 88	
	00	
THREE-POINT FIE	LD GOAL A	TTEMPTS
Career	000	
Nykesha Sales Katia Dauglas	990 896	
Katie Douglas Shannon Johnson	896 454	
Lindsay Whalen	414	
Adrienne Johnson	266	
Adrienne Johnson	266	

THREE-POINT FIELD GOAL PERCENTAGE (MINIMUM 20 MADE FIELD GOALS)

Career		
Player	3FGM-A	3FG%
Evanthia Maltsi	32-77	.416
Jamie Carey	84-207	.406
Anete Jekabsone-Zogota	39-99	.394
Tan White	49-130	.377
Katie Douglas	319-896	.356

MADE FREE THROWS

Career		
Lindsay Whalen	691	
Nykesha Sales	641	
Taj McWilliams-Franklin	636	
Shannon Johnson	585	
Katie Douglas	473	

FREE THROW ATTEMPTS

Career		
Taj McWilliams-Franklin	887	
Lindsay Whalen	846	
Nykesha Sales	821	
Shannon Johnson	793	
Katie Douglas	599	

FREE THROW PERCENTAGE (MINIMUM 50 FREE THROWS MADE)

Career

Player	FTM-A	FT%
Erin Phillips	105-125	.840
Lindsay Whalen	691-846	.817
Amber Holt	121-322	.806
Margo Dydek	149-187	.797
Adrienne Johnson	70-88	.795

REBOUNDS

CareerTaj McWilliams-Franklin1,814Nykesha Sales1,157Asjha Jones942Katie Douglas833Lindsay Whalen832

Rebound Average (Minimum 50 Games) Taj McWilliams-Franklin 7.5

7.5 Margo Dydek 6.3 Ashja Jones 5.0 Sandrine Gruda 4.8 Wendy Palmer-Daniel 4.7 Most Games in Career, 10+ Rebounds Taj McWilliams-Franklin 59 Margo Dydek 16 Asjha Jones 13 Nykesha Sales 7 Wendy Palmer-Daniel 6 Lindsay Whalen 5

OFFENSIVE REBOUNDS

649

345

330

255 200

Career Taj McWilliams-Franklin Asjha Jones Nykesha Sales Katie Douglas Shannon Johnson

DEFENSIVE REBOUNDS

Career		
Taj McWilliams-Franklin	1,165	
Nykesha Sales	877	
Lindsay Whalen	659	
Asjha Jones	597	
Katie Douglas	518	
ASSISTS		

Career	
Lindsay Whalen	964
Shannon Johnson	737
Nykesha Sales	683
Katie Douglas	536
Taj McWilliams-Franklin	444
Assist Average (Minimum	1 50 Games)
Lindsay Whalen	49

Lillusay wilaleli	4.3
Shannon Johnson	4.8
Katie Douglas	2.5
Nykesha Sales	2.5
Elaine Powell	2.4
Sheri Sam	2.4

PERSONAL FOULS

Career	
Nykesha Sales	798
Taj McWilliams-Franklin	651
Asjha Jones	480
Lindsay Whalen	477
Shannon Johnson	383

DISQUALIFICATIONS

Career	
Taj McWilliams-Franklin	
Nykesha Sales	
Brooke Wyckoff	
Cintia dos Santos	
Sheri Sam	

STEALS

Career	
Nykesha Sales	490
Taj McWilliams-Franklin	350
Katie Douglas	342
Lindsay Whalen	276
Shannon Johnson	241

TURNOVERS

Career	
Nykesha Sales	578
Taj McWilliams-Franklin	529
Shannon Johnson	482
Lindsay Whalen	458
Katie Douglas	388

BLOCKED SHOTS

Career	
Taj McWilliams-Franklin	26
Margo Dydek	21
Asjha Jones	10
Cintia Dos Santos	8
Nykesha Sales	8

GULAR SE

ASON RECORD

REGULAR SEASON RECORDS

C	ONI	VECTICU	T SUN I	NDIVIDU	AL HIGHS	Se
30-PO	INT	CLUB				
Game	Total		Player	Date	Opponent	
	35		on Johnson	6/8/02	vs. Cleveland (30T)	
	33		say Whalen	7/13/08	@ Washington	Sin
	33		say Whalen	7/24/07	vs. Detroit	
	32		esha Sales	8/15/07	@ Indiana	
	31 31		Asjha Jones esha Sales	5/31/07 8/12/03	@ Chicago (OT) vs. New York	
	31		on Johnson		@ Houston	
	31		on Johnson		@ Sacramento	
	30		Asjha Jones		vs. Atlanta (OT)	
	30		ie Douglas		@ Indiana	м
DOUB	LE-D	OUBLES				Ga
Career	Total		Player			
ouroor	50	Taj McWillia				
	9		argo Dydek			
	8		Asjha Jones			
	8		on Johnson			
	7	,	esha Sales			На
	7	Linds	say Whalen			Qu
Season	Total		Player	Year		
	12	Taj McWillia		2006		
	8	Taj McWillia	ms-Franklin	2005		
	8	Taj McWillia	ms-Franklin	2001		Ov
	8	Taj McWillia				Se
	6	Taj McWillia	ms-Franklin	2004		
Two Play	/ers, S	ame Game				
Date	Playe	ers	Totals		Opponent	
6/27/09		Jones	24 points;	12 rebounds		
	Kerri	Gardin	10 points;	10 rebounds		FI
6/27/08	Asjha	Jones	30 points;	10 rebounds	vs. Atlanta (OT)	Ga
		ay Whalen		10 rebounds		
6/17/07		Jones		12 rebounds		
= 10 10 0		ay Whalen		10 rebounds		
7/8/06		Jones		11 rebounds		
C /2E /0.4		-Franklin		12 rebounds		Ha Qu
6/25/04		sha Sales -Franklin		10 rebounds 10 rebounds		Ov
7/12/01	-	sha Sales		10 rebounds		Se
//12/01		-Franklin		10 rebounds		
**NOTE:		e-doubles we				
POINT	rs					
Game	Total		Player	Date	Opponent	
danie	35	Shann	on Johnson		vs. Cleveland (30T)	FI
	33		say Whalen		@ Washington	Ga
	33		say Whalen	7/24/07	vs. Detroit	.90
	32		esha Sales	8/15/07	@ Indiana	.90
	31		Asjha Jones		@ Chicago (OT)	.88
	31		esha Sales	8/12/03	vs. New York	.88
	31		on Johnson		@ Houston	.88
	31		on Johnson		@ Sacramento	Mo
Half	25	,	esha Sales		vs. New York	1.0
Quarter	16	,	esha Sales		@ Indiana	1.0
Oversites	16	,	esha Sales		@ Chicago	
Overtim	e 15	5nann	on Johnson	6/8/02	vs. Cleveland (30T)	

Season	577	Katie Douglas	2007	
	560	Asjha Jones	2008	
	548	Nykesha Sales	2003	
	532	Nykesha Sales	2005	
	525	Katie Douglas	2006	
Single-se	eason	scoring average		
	17.0	Asjha Jones	2008	
	17.0	Katie Douglas	2007	
	16.7	Asjha Jones	2009	
	16.4	Katie Douglas	2006	
	16.1	Nykesha Sales	2003	
	16.1	Shannon Johnson	2002	
		LD GOALS		
Game	13	Asjha Jones	7/22/09	vs. Sacramento
	13 13	Asjha Jones Nykesha Sales	6/27/08 8/15/07	vs. Atlanta (OT) @ Indiana
	13	Lindsay Whalen	7/24/07	vs. Detroit
	12	Sandrine Gruda	8/21/09	@ New York
	12	Nykesha Sales	9/15/04	@ Charlotte
	12	Shannon Johnson	7/24/99	@ Sacramento
Half	10	Asjha Jones	7/22/09	vs. Sacramento
Quarter	6	Asjha Jones	7/22/09	vs. Sacramento
	6	Asjha Jones	6/27/08	vs. Atlanta
	6	Nykesha Sales	8/15/07	@ Indiana
	6 6	Asjha Jones Nykesha Sales	8/7/07 6/23/06	vs. Sacramento @ Chicago
Overtime	-	Shannon Johnson	6/8/02	vs. Cleveland (30T)
Season	223	Asjha Jones	2008	
	210	Nykesha Sales	2004	
	207	Katie Douglas	2007	
	201	Nykesha Sales	2005	
	201 194	Nykesha Sales Nykesha Sales	2005 2003	
FIELD	194			
FIELD Game	194 GOI 23	Nykesha Sales AL ATTEMPTS Taj McWilliams-Franklin	2003	@ Miami (20T)
	194 GOJ 23 22	Nykesha Sales AL ATTEMPTS Taj McWilliams-Franklin Asjha Jones	2003 8/9/00 7/22/09	vs. Sacramento
	194 GO1 23 22 22	Nykesha Sales AL ATTEMPTS Taj McWilliams-Franklin Asjha Jones Nykesha Sales	2003 8/9/00 7/22/09 8/15/07	vs. Sacramento @ Indiana
	194 GO 23 22 22 22 22	Nykesha Sales AL ATTEMPTS Taj McWilliams-Franklin Asjha Jones Nykesha Sales Shannon Johnson	2003 8/9/00 7/22/09 8/15/07 7/21/02	vs. Sacramento @ Indiana @ Sacramento
Game	194 GOJ 23 22 22 22 22 21	Nykesha Sales AL ATTEMPTS Taj McWilliams-Franklin Asjha Jones Nykesha Sales Shannon Johnson Sandrine Gruda	2003 8/9/00 7/22/09 8/15/07 7/21/02 8/21/09	vs. Sacramento @ Indiana @ Sacramento @ New York (OT)*
Game Half	194 GO 23 22 22 22 22	Nykesha Sales AL ATTEMPTS Taj McWilliams-Franklin Asjha Jones Nykesha Sales Shannon Johnson Sandrine Gruda Nykesha Sales	2003 8/9/00 7/22/09 8/15/07 7/21/02 8/21/09 6/10/99	vs. Sacramento @ Indiana @ Sacramento @ New York (OT)* vs. Houston
Game	194 GO 23 22 22 22 21 15 10	Nykesha Sales AL ATTEMPTS Taj McWilliams-Franklin Asjha Jones Nykesha Sales Shannon Johnson Sandrine Gruda	2003 8/9/00 7/22/09 8/15/07 7/21/02 8/21/09	vs. Sacramento @ Indiana @ Sacramento @ New York (OT)*
Game Half Quarter	194 GO 23 22 22 22 21 15 10	Nykesha Sales AL ATTEMPTS Taj McWilliams-Franklin Asjha Jones Nykesha Sales Shannon Johnson Sandrine Gruda Nykesha Sales Asjha Jones	2003 8/9/00 7/22/09 8/15/07 7/21/02 8/21/09 6/10/99 6/30/06	vs. Sacramento @ Indiana @ Sacramento @ New York (OT)* vs. Houston vs. Detroit
Game Half Quarter Overtime	194 GO 23 22 22 21 15 10 7 486 484	Nykesha Sales AL ATTEMPTS Taj McWilliams-Franklin Asjha Jones Nykesha Sales Shannon Johnson Nykesha Sales Asjha Jones Shannon Johnson Nykesha Sales Katie Douglas	2003 8/9/00 7/22/09 8/15/07 7/21/02 8/21/09 6/10/99 6/30/06 6/26/03 2004 2007	vs. Sacramento @ Indiana @ Sacramento @ New York (OT)* vs. Houston vs. Detroit
Game Half Quarter Overtime	194 GO 23 22 22 21 15 10 7 486 484 482	Nykesha Sales AL ATTEMPTS Taj McWilliams-Franklin Asjha Jones Nykesha Sales Shannon Johnson Sandrine Gruda Nykesha Sales Shannon Johnson Nykesha Sales Katie Douglas Nykesha Sales	2003 8/9/00 7/22/09 8/15/07 7/21/09 6/10/99 6/30/06 6/26/03 2004 2007 2005	vs. Sacramento @ Indiana @ Sacramento @ New York (OT)* vs. Houston vs. Detroit
Game Half Quarter Overtime	194 GO1 23 22 22 21 15 10 486 484 482 468	Nykesha Sales AL ATTEMPTS Taj McWilliams-Franklin Aşiha Jones Nykesha Sales Shannon Johnson Sandrine Gruda Nykesha Sales Katie Douglas Nykesha Sales Nykesha Sales	2003 8/9/00 7/22/09 8/15/07 7/21/02 8/21/09 6/30/06 6/30/06 6/26/03 2004 2007 2005 2003	vs. Sacramento @ Indiana @ Sacramento @ New York (OT)* vs. Houston vs. Detroit
Game Half Quarter Overtime	194 GO 23 22 22 21 15 10 7 486 484 482	Nykesha Sales AL ATTEMPTS Taj McWilliams-Franklin Asjha Jones Nykesha Sales Shannon Johnson Sandrine Gruda Nykesha Sales Shannon Johnson Nykesha Sales Katie Douglas Nykesha Sales	2003 8/9/00 7/22/09 8/15/07 7/21/09 6/10/99 6/30/06 6/26/03 2004 2007 2005	vs. Sacramento @ Indiana @ Sacramento @ New York (OT)* vs. Houston vs. Detroit
Game Half Quarter Overtime Season	194 23 22 22 21 15 10 7 486 484 482 468 461	Nykesha Sales AL ATTEMPTS Taj McWilliams-Franklin Aşiha Jones Nykesha Sales Shannon Johnson Sandrine Gruda Nykesha Sales Katie Douglas Nykesha Sales Nykesha Sales	2003 8/9/00 7/22/09 8/15/07 7/21/02 8/21/09 6/30/06 6/30/06 6/26/03 2004 2007 2005 2003	vs. Sacramento @ Indiana @ Sacramento @ New York (OT)* vs. Houston vs. Detroit
Game Half Quarter Overtime Season FIELD Game (m	194 23 22 22 21 15 10 7 486 484 482 468 461 GO2	Nykesha Sales AL ATTEMPTS Taj McWilliams-Franklin Asjha Jones Nykesha Sales Shannon Johnson Sandrine Gruda Nykesha Sales Shannon Johnson Nykesha Sales Katie Douglas Nykesha Sales Asjha Jones AL PERCENTAGE m 8 field goals made)	2003 8/9/00 7/22/09 8/15/07 7/21/02 8/21/09 6/30/06 6/26/03 2004 2007 2005 2003 2008	vs. Sacramento @ Indiana @ Sacramento @ New York (OT)* vs. Houston vs. Detroit vs. Indiana
Game Half Quarter Overtime Season FIELD Game (m .900 (S	194 23 22 22 22 21 15 10 7 486 484 482 468 461 GO2 inimu 9-10)	Nykesha Sales AL ATTEMPTS Taj McWilliams-Franklin Asjha Jones Nykesha Sales Shannon Johnson Sandrine Gruda Nykesha Sales Asjha Jones Shannon Johnson Nykesha Sales Nykesha Sales Nykesha Sales Asjha Jones AL PERCENTAGE m 8 field goals made) Lindsay Whalen	2003 8/9/00 7/22/09 8/15/02 7/21/09 6/10/99 6/30/06 6/26/03 2004 2005 2003 2008 7/12/07	vs. Sacramento @ Indiana @ Sacramento @ New York (OT)* vs. Houston vs. Detroit vs. Indiana @ Sacramento
Game Half Quarter Overtime Season FIELD Game (m. .900 (1) .900 (1)	194 23 22 22 22 21 15 10 7 486 484 482 468 461 GOJ 9-10) 9-10)	Nykesha Sales Taj McWilliams-Franklin Asjha Jones Nykesha Sales Shannon Johnson Sandrine Gruda Nykesha Sales Asjha Jones Shannon Johnson Nykesha Sales Katie Douglas Nykesha Sales Asjha Jones Asjha Jones	2003 8/9/00 7/22/09 8/15/07 7/21/09 6/10/99 6/30/06 6/26/03 2004 2007 2005 2003 2008 7/12/07 7/15/04	vs. Sacramento @ Indiana @ Sacramento @ New York (OT)* vs. Houston vs. Detroit vs. Indiana @ Sacramento @ San Antonio
Game Half Quarter Overtime Season FIELD Game (m .900 (1 .889	194 23 22 22 22 21 15 10 7 486 484 482 468 461 GOJ 9-10) (8-9)	Nykesha Sales AL ATTEMPTS Taj McWilliams-Franklin Asjha Jones Nykesha Sales Shannon Johnson Sandrine Gruda Nykesha Sales Asjha Jones Shannon Johnson Nykesha Sales Katie Douglas Nykesha Sales Asjha Jones Asjha Jon	2003 8/9/00 7/22/09 8/15/07 7/21/02 6/10/99 6/30/06 6/26/03 2004 2007 2005 2003 2008 7/12/07 7/115/04 7/7/05	vs. Sacramento @ Indiana @ Sacramento @ New York (OT)* vs. Houston vs. Detroit vs. Indiana @ Sacramento @ San Antonio @ New York
Game Half Quarter Overtime Season FIELD Game (m .900 (9 .900 (9 .889 .889	194 23 22 22 22 21 15 15 486 484 461 GO2 inimu 9-10) (8-9) (8-9)	Nykesha Sales AL ATTEMPTS Taj McWilliams-Franklin Asjha Jones Nykesha Sales Shannon Johnson Sandrine Gruda Nykesha Sales Shannon Johnson Nykesha Sales Katie Douglas Nykesha Sales Asjha Jones AL PERCENTAGE m 8 field goals made) Lindsay Whalen Taj McWilliams-Franklin Lindsay Whalen	2003 8/9/00 7/22/09 8/15/07 7/21/02 8/21/09 6/30/06 6/26/03 2004 2007 2005 2003 2008 7/12/07 7/15/04 7/15/04 7/7/5/04	vs. Sacramento @ Indiana @ Sacramento @ New York (0T)* vs. Houston vs. Detroit vs. Indiana @ Sacramento @ San Antonio @ New York @ New York
Game Half Quarter Overtime Season FFELD Game (m. .900 (1) .900 (2) .889 .889 .889 .889	194 GOJ 23 22 22 21 15 10 0 7 486 484 482 468 461 GOJ inimu 9-10) 9-10) (8-9) (8-9) (8-9)	Nykesha Sales Taj McWilliams-Franklin Asjha Jones Nykesha Sales Shannon Johnson Sandrine Gruda Nykesha Sales Asjha Jones Shannon Johnson Nykesha Sales Katie Douglas Nykesha Sales Asjha Jones AL PERCENTAGE m 8 field goals made) Lindsay Whalen Taj McWilliams-Franklin Lindsay Whalen Lindsay Whalen	2003 8/9/00 7/22/09 8/15/07 7/21/02 8/21/09 6/30/06 6/26/03 2004 2007 2005 2003 2008 7/12/07 7/15/04 7/7/5/04 9/10/04 6/23/01	vs. Sacramento @ Indiana @ Sacramento @ New York (OT)* vs. Houston vs. Detroit vs. Indiana @ Sacramento @ San Antonio @ New York
Game Half Quarter Overtime Season Season Season (%) 900 (%) .889 .889 Most Fiel	194 GOJ 23 22 22 22 21 15 10 486 484 482 468 461 GOJ inimu 8-10) (8-9) (8-9) (8-9) (8-9)	Nykesha Sales AL ATTEMPTS Taj McWilliams-Franklin Asjha Jones Nykesha Sales Shannon Johnson Sandrine Gruda Nykesha Sales Shannon Johnson Nykesha Sales Nykesha Sales Asjha Jones Asjha Jones Lindsay Whalen Lindsay Whalen Elaine Powell ul Attempts, All Made (mi	2003 8/9/00 7/22/09 8/15/07 7/21/02 8/21/09 6/10/99 6/30/06 6/26/03 2004 2007 2005 2003 2008 7/12/07 7/15/04 7/15/04 7/15/04 7/15/04 7/15/04 6/23/01 nimum 4)	vs. Sacramento @ Indiana @ Sacramento @ New York (OT)* vs. Houston vs. Detroit vs. Indiana @ Sacramento @ San Antonio @ New York vs. Washington
Game Half Quarter Overtime Season FIELD Game (m .900 (1 .900 (1 .889 .889 .889 .889 .889 Most Fiel 1.000	194 GOJ 23 22 22 22 21 15 10 486 484 482 468 461 GOJ inimu 8-10) (8-9) (8-9) (8-9) (8-9)	Nykesha Sales Taj McWilliams-Franklin Asjha Jones Nykesha Sales Shannon Johnson Sandrine Gruda Nykesha Sales Asjha Jones Shannon Johnson Nykesha Sales Katie Douglas Nykesha Sales Asjha Jones AL PERCENTAGE m 8 field goals made) Lindsay Whalen Taj McWilliams-Franklin Lindsay Whalen Lindsay Whalen	2003 8/9/00 7/22/09 8/15/07 7/21/02 8/21/09 6/30/06 6/26/03 2004 2007 2005 2003 2008 7/12/07 7/15/04 7/7/5/04 9/10/04 6/23/01	vs. Sacramento @ Indiana @ Sacramento @ New York (0T)* vs. Houston vs. Detroit vs. Indiana @ Sacramento @ San Antonio @ New York @ New York
Game Half Quarter Overtime Season FIELD Game (m .900 (1 .900 (1 .889 .889 .889 .889 .889 Most Fiel 1.000	194 GOL 23 22 22 22 22 21 15 10 486 484 482 468 461 GOL inimu g-10) (8-9) (8-9) (8-9) (8-9) (8-9) (8-9)	Nykesha Sales AL ATTEMPTS Taj McWilliams-Franklin Asjha Jones Nykesha Sales Shannon Johnson Sandrine Gruda Nykesha Sales Asjha Jones Shannon Johnson Nykesha Sales Katie Douglas Nykesha Sales Asjha Jones AL PERCENTAGE m8 field goals made) Lindsay Whalen Taj McWilliams-Franklin Lindsay Whalen Elaine Powell I Attempts, All Made (mi) Taj McWilliams-Franklin	2003 8/9/00 7/22/09 8/15/07 7/21/02 8/21/09 6/10/99 6/30/06 6/26/03 2004 2005 2003 2008 7/12/07 7/15/04 7/7/05 9/10/04 6/23/01 nimum 4) 7/21/00	vs. Sacramento @ Indiana @ Sacramento @ New York (OT)* vs. Houston vs. Detroit vs. Indiana @ Sacramento @ Sacramento @ San Antonio @ New York @ New York ws. Washington @ Washington
Game Half Quarter Overtime Season FIELD Game (m .900 (1 .900 (1 .889 .889 .889 .889 .889 Most Fiel 1.000	194 GOL 23 22 22 22 22 21 15 10 486 484 482 468 461 GOL inimu g-10) (8-9) (8-9) (8-9) (8-9) (8-9) (8-9)	Nykesha Sales AL ATTEMPTS Taj McWilliams-Franklin Asjha Jones Nykesha Sales Shannon Johnson Sandrine Gruda Nykesha Sales Asjha Jones Shannon Johnson Nykesha Sales Katie Douglas Nykesha Sales Asjha Jones AL PERCENTAGE m8 field goals made) Lindsay Whalen Taj McWilliams-Franklin Lindsay Whalen Elaine Powell I Attempts, All Made (mi) Taj McWilliams-Franklin	2003 8/9/00 7/22/09 8/15/07 7/21/02 8/21/09 6/10/99 6/30/06 6/26/03 2004 2005 2003 2008 7/12/07 7/15/04 7/7/05 9/10/04 6/23/01 nimum 4) 7/21/00	vs. Sacramento @ Indiana @ Sacramento @ New York (OT)* vs. Houston vs. Detroit vs. Indiana @ Sacramento @ Sacramento @ San Antonio @ New York @ New York ws. Washington
Game Half Quarter Overtime Season FIELD Game (m .900 (1 .900 (1 .889 .889 .889 .889 .889 Most Fiel 1.000	194 GOL 23 22 22 22 22 21 15 10 486 484 482 468 461 GOL inimu g-10) (8-9) (8-9) (8-9) (8-9) (8-9) (8-9)	Nykesha Sales AL ATTEMPTS Taj McWilliams-Franklin Asjha Jones Nykesha Sales Shannon Johnson Sandrine Gruda Nykesha Sales Asjha Jones Shannon Johnson Nykesha Sales Katie Douglas Nykesha Sales Asjha Jones AL PERCENTAGE m8 field goals made) Lindsay Whalen Taj McWilliams-Franklin Lindsay Whalen Elaine Powell I Attempts, All Made (mi) Taj McWilliams-Franklin	2003 8/9/00 7/22/09 8/15/07 7/21/02 8/21/09 6/10/99 6/30/06 6/26/03 2004 2005 2003 2008 7/12/07 7/15/04 7/7/05 9/10/04 6/23/01 nimum 4) 7/21/00	vs. Sacramento @ Indiana @ Sacramento @ New York (OT)* vs. Houston vs. Detroit vs. Indiana @ Sacramento @ Sacramento @ San Antonio @ New York @ New York ws. Washington
Game Half Quarter Overtime Season FIELD Game (m .900 (1 .900 (1 .889 .889 .889 .889 .889 Most Fiel 1.000	194 GOL 23 22 22 22 22 21 15 10 486 484 482 468 461 GOL inimu g-10) (8-9) (8-9) (8-9) (8-9) (8-9) (8-9)	Nykesha Sales AL ATTEMPTS Taj McWilliams-Franklin Asjha Jones Nykesha Sales Shannon Johnson Sandrine Gruda Nykesha Sales Asjha Jones Shannon Johnson Nykesha Sales Katie Douglas Nykesha Sales Asjha Jones AL PERCENTAGE m8 field goals made) Lindsay Whalen Taj McWilliams-Franklin Lindsay Whalen Elaine Powell I Attempts, All Made (mi) Taj McWilliams-Franklin	2003 8/9/00 7/22/09 8/15/07 7/21/02 8/21/09 6/10/99 6/30/06 6/26/03 2004 2005 2003 2008 7/12/07 7/15/04 7/7/05 9/10/04 6/23/01 nimum 4) 7/21/00	vs. Sacramento @ Indiana @ Sacramento @ New York (OT)* vs. Houston vs. Detroit vs. Indiana @ Sacramento @ Sacramento @ San Antonio @ New York @ New York ws. Washington

.000	(0-9)	Elaine P	Made (minimu owell 6/30/		
	(0-8)		White 8/14/		L
.000	(0-8)	Adrienne Joh	nson 7/8/		ł.
.000	(0-8)	Adrienne Joh	nson 6/26/		L
.000	(0-8)	Nykesha S	Sales 7/27/	99 @ Los Angeles	Ŀ
		um 60 field goals			ł
.537	(87-1		argo Dydek	2005	ł
.535	(61-1			2002	ł.
.534	(63-1		a de Souza	2007	Į.
.524 (.500	(173-3 (75-1)		ms-Franklin Congreaves	2000 1999	ł
		REE-POINT F	0		ł
Game	7	Nykesha			l
	6	Anete Jekabsone-Z	ogota 9/4/	09 vs. New York (OT)	Į.
	6	Jamie (Carey 7/15/	08 vs. New York	ł.
	6	Katie Dou	iglas 5/25/	04 vs. Houston	ł.
	6	Nykesha S	Sales 7/1/		ł.
	6	Katie Dou			ł
Half		Anete Jekabsone-Z			ł
	5	Katie Dou			l
•	5		Sam 6/12/		l
Quarter	4	Nykesha		06 @ Chicago	l
Overtime		Many T		00	l,
Season	73	Katie Dou	0		l
	68	Katie Dou			ł
	53 52	Katie Dou		•••	ł.
	52 49	Adrienne Joh			ł
	49 49	Tan V Nykesha S			ł
					l
		INT FIELD G			l
Game	11	Anete Jekabsone-Ze Katie Dou			ł.
	11	Nykesha			ł
	10	Jamie (ł
Half	8	Barbara T	,		ł
nun	8	Katie Dou			ł
Quarter	6	Barbara T			Ł
Overtime		Erin Ph			ł
Season	201	Katie Dou			ł
	173	Katie Dou	0	06	ł.
	153	Katie Dou		04	ł.
	148	Adrienne Joh	nson 20	00	l
	137	Nykesha S	Sales 20	01	l
THRE	E-PC	INT FIELD G	OAL PER	CENTAGE	ł
		m 4 three-point fi			Ì
	(5-5)	Evanthia N			ł
	(4-4)	Jamie (l
	(4-4)				į.
	(4-4)	Katie Dou			ł
1.000	(4-4)	Elaine P	owell 6/23/	01 vs. Washington	l
1.000	(4-4)	Andrea Congre	aves 8/20/	99 @ Minnesota (OT)	l
		int Field Goal Atte			l
	(0-7)	Jolene Ande			l
		Anete Jekabsone-Z			l
	(0-6)		Vhite 7/11/		ĺ.
	(0-6)	Katie Dou			ł
.000	(0-6)	Katie Dou	iglas 8/3/	02 @ Houston	ł
		um 20 three-poin	field anals r	(oben	i.
Season (.451	minin (32-		amie Carey	2007	з.

.423	(22-			2005
.422	(73-1			2006
.422	(49-1	16) Nykesha	Sales	2005
		E THROWS	7/10/00	o.w: .
Game	13 13	Lindsay Whalen Nykesha Sales	7/13/08 8/9/03	@ Washington @ Charlotte
	12	Lindsay Whalen	7/6/06	vs. Charlotte
	12	Katie Douglas	8/9/05	vs. Los Angeles
	12	Lindsay Whalen	6/25/05	@ Phoenix
	12	Shannon Johnson	6/23/02	vs. New York
Half	10 10	Lindsay Whalen Lindsay Whalen	7/13/08 6/25/05	@ Washington @ Phoenix
Quarte		Katie Douglas	6/29/03	vs. Indiana
Overtin		Tan White	7/5/09	@ Detroit
Season	164	Shannon Johnson	2002	
	126	Lindsay Whalen	2008	
	125	Shannon Johnson	2003	
	125 124	Lindsay Whalen Lindsay Whalen	2005 2007	
	116	Nykesha Sales	2007	
PDPI		OW ATTEMPTS		
Game	16	Lindsay Whalen	7/13/08	@ Washington
aamo	16	Nykesha Sales	8/9/03	@ Charlotte
	15	Shannon Johnson	5/30/03	@ Houston
	15	Shannon Johnson	6/23/02	vs. New York
11-12	14	Katie Douglas	8/9/05	vs. Los Angeles*
Half	12 12	Taj McWilliams-Franklin Shannon Johnson	7/30/05 8/5/01	vs. Detroit vs. Phoenix
Quarte		Katie Douglas	6/29/07	vs. Indiana
Overtin		Tan White	7/5/09	@ Detroit
Season		Shannon Johnson	2002	
	171	Shannon Johnson	2003	
	158 157	Lindsay Whalen	2007	
	157	Lindsay Whalen Lindsay Whalen	2008 2005	
	153	Shannon Johnson	1999	
FRFF	THR	OW PERCENTAG	F	
		m 9 free throws made)		
1.000 (Lindsay Whalen	7/6/06	vs. Charlotte
1.000 (Lindsay Whalen	6/25/05	@ Phoenix
1.000 (Lindsay Whalen	7/22/09	vs. Sacramento
1.000 (Lindsay Whalen	7/26/07	vs. New York
1.000 ((9-9) (10-10)	Shannon Johnson Asjha Jones	6/30/00 5/31/07	@ Miami @ Chicago (OT)
		-		@ Officago (OT)
.000	(0-4)	w Attempts, None Mad Sheri Sam	7/10/99	vs. Utah
.000	(0-4)	Sandrine Gruda	7/20/08	vs. Chicago
.000	(0-3)	Rebecca Lobo	7/20/03	@ Los Angeles
.000	(0-3)	Tari Phillips	7/10/99	vs. Utah
.000	(0-2)	Many Times		
		um 40 free throws mad		0000
.903 .891	(112-1)	, , , , , , , , , , , , , , , , , , , ,		2006 2009
.880	(44-			2005
.878	(72-			2007
.866	(58-	67) Katie Do	uglas	2002
				_

*Most Recent

REBOU		e		
Game	17	Taj McWilliams-Franklin	6/16/06	@ Phoenix
	15	Taj McWilliams-Franklin	6/3/06	vs. Charlotte
	15	Margo Dydek	6/1/06	@ Charlotte
	15	Taj McWilliams-Franklin	8/12/99	vs. Cleveland
	14	Kerri Gardin	9/11/08	@ San Antonio*
Half	11	Asjha Jones	7/8/06	vs. Phoenix
	11	Taj McWilliams-Franklin	7/14/04	@ Minnesota
Quarter Overtime	8	Asjha Jones	7/8/06 8/9/00	vs. Phoenix
Overtime Season	306	Taj McWilliams-Franklin Taj McWilliams-Franklin	2006	@ Miami (20T)
3643011	248	Taj McWilliams-Franklin	2000	
	244	Taj McWilliams-Franklin	2000	
	244	Taj McWilliams-Franklin	2000	
	243	Taj McWilliams-Franklin	2001	
Single Se	ason	Rebounds Average		
	9.6	Taj McWilliams-Franklin	2006	
	7.6	Taj McWilliams-Franklin	2001	
	7.6	Taj McWilliams-Franklin	2000	
	7.5	Taj McWilliams-Franklin	1999	
	7.3	Taj McWilliams-Franklin	2005	
OFFEN	ISI	/E REBOUNDS		
Game	10	Taj McWilliams-Franklin	7/18/01	vs. Houston
	9	Taj McWilliams-Franklin	6/16/06	@ Phoenix
	8	Taj McWilliams-Franklin	8/9/06	@ Indiana
	8	Taj McWilliams-Franklin	6/16/01	@ Phoenix
	8	Nykesha Sales	7/12/01	@ Charlotte
	8 8	Taj McWilliams-Franklin Taj McWilliams-Franklin	7/24/01 7/29/01	vs. Washington @ Detroit
Half	6	Kerri Gardin	9/11/08	@ San Antonio
nan	6	Taj McWilliams-Franklin	8/9/06	@ Indiana
	6	Jessie Hicks	7/17/03	vs. Seattle
Quarter	6	Taj McWilliams-Franklin	8/9/06	@ Indiana
Overtime	3	Lindsay Whalen	6/13/07	@ Minnesota
	3	Taj McWilliams-Franklin	8/9/00	@ Miami (20T)
Season	114	Taj McWilliams-Franklin	2001	
	104	Taj McWilliams-Franklin	2006	
	90	Taj McWilliams-Franklin	2000	
	83 81	Taj McWilliams-Franklin Taj McWilliams-Franklin	2004 1999	
			1555	
DEFEN Game	1 SIN 12	/E REBOUNDS Margo Dydek	7/16/06	@ Seattle
dame	12	Margo Dydek	6/1/06	@ Charlotte
	12	Margo Dydek	7/26/05	vs Indiana
	12 11	Margo Dydek Kristen Rasmussen	7/26/05 7/6/07	vs. Indiana @ Phoenix (20T)
		Margo Dydek Kristen Rasmussen Taj McWilliams-Franklin	7/26/05 7/6/07 8/6/06	
	11	Kristen Rasmussen	7/6/07	@ Phoenix (20T)
	11 11	Kristen Rasmussen Taj McWilliams-Franklin	7/6/07 8/6/06	@ Phoenix (20T) @ Houston
	11 11 11 11 11	Kristen Rasmussen Taj McWilliams-Franklin Taj McWilliams-Franklin	7/6/07 8/6/06 5/23/06	@ Phoenix (20T) @ Houston @ Minnesota vs. Seattle @ Detroit
	11 11 11 11 11 9	Kristen Rasmussen Taj McWilliams-Franklin Taj McWilliams-Franklin Margo Dydek Taj McWilliams-Franklin Margo Dydek	7/6/07 8/6/06 5/23/06 6/7/05 6/17/99 7/26/05	@ Phoenix (20T) @ Houston @ Minnesota vs. Seattle @ Detroit vs. Indiana
	11 11 11 11 11 9 6	Kristen Rasmussen Taj McWilliams-Franklin Taj McWilliams-Franklin Margo Dydek Margo Dydek Margo Dydek	7/6/07 8/6/06 5/23/06 6/7/05 6/17/99 7/26/05 6/29/07	@ Phoenix (20T) @ Houston @ Minnesota vs. Seattle @ Detroit vs. Indiana vs. Indiana
	11 11 11 11 11 9 6 6	Kristen Rasmussen Taj McWilliams-Franklin Taj McWilliams-Franklin Margo Dydek Taj McWilliams-Franklin Margo Dydek Margo Dydek Lindsay Whalen	7/6/07 8/6/06 5/23/06 6/7/05 6/17/99 7/26/05 6/29/07 6/17/07	 Phoenix (20T) Houston Minnesota vs. Seattle Detroit vs. Indiana vs. Chicago
	11 11 11 11 11 9 6 6 6	Kristen Rasmussen Taj McWilliams-Franklin Taj McWilliams-Franklin Margo Dydek Taj McWilliams-Franklin Margo Dydek Lindsay Whalen Margo Dydek	7/6/07 8/6/06 5/23/06 6/7/05 6/17/99 7/26/05 6/29/07 6/17/07 8/1/06	 Phoenix (20T) Houston Minnesota vs. Seattle Detroit vs. Indiana vs. Indiana vs. Chicago vs. New York
	11 11 11 11 11 9 6 6 6 6	Kristen Rasmussen Taj McWilliams-Franklin Taj McWilliams-Franklin Margo Dydek Taj McWilliams-Franklin Margo Dydek Lindsay Whalen Margo Dydek Taj McWilliams-Franklin	7/6/07 8/6/06 5/23/06 6/7/05 6/17/99 7/26/05 6/29/07 6/17/07 8/1/06 7/22/06	@ Phoenix (20T) @ Houston @ Minnesota vs. Seattle @ Detroit vs. Indiana vs. Indiana vs. Chicago vs. New York @ San Antonio
Quarter	$ \begin{array}{c} 11 \\ 11 \\ 11 \\ 11 \\ 11 \\ 11 \\ 9 \\ 6 $	Kristen Rasmussen Taj McWilliams-Franklin Taj McWilliams-Franklin Margo Dydek Taj McWilliams-Franklin Margo Dydek Lindsay Whalen Margo Dydek Taj McWilliams-Franklin Lindsay Whalen	7/6/07 8/6/06 5/23/06 6/7/05 6/17/99 7/26/05 6/29/07 6/17/07 8/1/06 7/22/06 7/1/06	@ Phoenix (20T) @ Houston @ Minnesota vs. Seattle @ Detroit vs. Indiana vs. Indiana vs. Chicago vs. New York @ San Antonio @ Indiana
Quarter	11 11 11 11 11 11 9 6 6 6 6 6 6 6 6 6 6	Kristen Rasmussen Taj McWilliams-Franklin Taj McWilliams-Franklin Margo Dydek Taj McWilliams-Franklin Margo Dydek Lindsay Whalen Margo Dydek Taj McWilliams-Franklin Lindsay Whalen	7/6/07 8/6/06 5/23/06 6/7/05 6/17/99 7/26/05 6/29/07 6/17/07 8/1/06 7/22/06 7/1/06 6/27/08	Phoenix (20T) Phouston Minnesota vs. Seattle Detroit vs. Indiana vs. Indiana vs. Chicago vs. New York @ San Antonio @ Indiana vs. Atlanta (0T)
Quarter	11 11 11 11 11 9 6 6 6 6 6 6 6 6 3 3	Kristen Rasmussen Taj McWilliams-Franklin Taj McWilliams-Franklin Margo Dydek Taj McWilliams-Franklin Margo Dydek Lindsay Whalen Lindsay Whalen Lindsay Whalen Katie Douglas	7/6/07 8/6/06 5/23/06 6/7/05 6/17/99 7/26/05 6/29/07 6/17/07 8/1/06 7/122/06 7/1/06 6/27/08 5/31/07	Phoenix (20T) Phouston Minnesota ws. Seattle Detroit vs. Indiana vs. Indiana vs. New York @ San Antonio @ Indiana vs. Atlanta (0T) @ Chicago
Quarter	11 11 11 11 11 9 6 6 6 6 6 6 6 3 3 3	Kristen Rasmussen Taj McWilliams-Franklin Taj McWilliams-Franklin Margo Dydek Taj McWilliams-Franklin Margo Dydek Lindsay Whalen Margo Dydek Taj McWilliams-Franklin Lindsay Whalen Lindsay Whalen Katie Douglas	7/6/07 8/6/06 5/23/06 6/7/05 6/17/99 7/26/05 6/29/07 6/17/07 8/1/06 7/22/06 7/1/06 6/27/08	@ Phoenix (2017) @ Houston @ Minnesota vs. Seattle @ Detroit vs. Indiana vs. Chicago vs. New York @ San Antonio @ Indiana vs. Atlanta (017) @ Chicago vs. Indiana
Quarter Overtime	11 11 11 11 11 9 6 6 6 6 6 6 6 6 3 3	Kristen Rasmussen Taj McWilliams-Franklin Taj McWilliams-Franklin Margo Dydek Taj McWilliams-Franklin Margo Dydek Lindsay Whalen Lindsay Whalen Lindsay Whalen Katie Douglas	7/6/07 8/6/06 5/23/06 6/7/05 6/17/99 7/26/05 6/29/07 6/17/07 8/1/06 7/22/06 7/1/06 6/27/08 5/31/07 7/3/02	Phoenix (20T) Phouston Minnesota ws. Seattle Detroit vs. Indiana vs. Indiana vs. New York @ San Antonio @ Indiana vs. Atlanta (0T) @ Chicago
Quarter Overtime	$\begin{array}{c} 11\\ 11\\ 11\\ 11\\ 11\\ 11\\ 11\\ 11\\ 11\\ 11$	Kristen Rasmussen Taj McWilliams-Franklin Taj McWilliams-Franklin Margo Dydek Taj McWilliams-Franklin Margo Dydek Lindsay Whalen Margo Dydek Taj McWilliams-Franklin Lindsay Whalen Katie Douglas Katie Douglas Taj McWilliams-Franklin	7/6/07 8/6/06 5/23/06 6/7/05 6/17/99 7/26/05 6/29/07 6/17/07 8/1/06 7/22/06 7/1/06 6/27/08 5/31/07 7/3/02 8/9/00	@ Phoenix (2017) @ Houston @ Minnesota vs. Seattle @ Detroit vs. Indiana vs. Chicago vs. New York @ San Antonio @ Indiana vs. Atlanta (017) @ Chicago vs. Indiana
Quarter Overtime	11 11 11 11 11 11 11 11 11 11	Kristen Rasmussen Taj McWilliams-Franklin Taj McWilliams-Franklin Margo Dydek Margo Dydek Lindsay Whalen Margo Dydek Lindsay Whalen Margo Dydek Taj McWilliams-Franklin Lindsay Whalen Katie Douglas Katie Douglas Taj McWilliams-Franklin	7/6/07 8/6/06 5/23/06 6/17/05 6/17/09 7/26/05 6/29/07 6/17/07 8/1/06 7/1/06 6/27/08 5/31/07 7/3/02 8/9/00 2006	@ Phoenix (20T) @ Houston @ Minnesota vs. Seattle @ Detroit vs. Indiana vs. Chicago vs. New York @ San Antonio @ Indiana vs. Atlanta (0T) @ Chicago vs. Indiana
Half Quarter Overtime Season	111 111 111 111 111 9 6 6 6 6 6 6 6 6 6	Kristen Rasmussen Taj McWilliams-Franklin Taj McWilliams-Franklin Margo Dydek Taj McWilliams-Franklin Margo Dydek Lindsay Whalen Lindsay Whalen Lindsay Whalen Katie Douglas Katie Douglas Taj McWilliams-Franklin Taj McWilliams-Franklin Margo Dydek	7/6/07 8/6/06 5/23/06 6/17/05 6/17/07 6/17/07 8/1/06 7/120/06 7/1/06 6/27/08 5/31/07 7/3/02 8/9/00 2006 2007	@ Phoenix (20T) @ Houston @ Minnesota vs. Seattle @ Detroit vs. Indiana vs. Chicago vs. New York @ San Antonio @ Indiana vs. Atlanta (0T) @ Chicago vs. Indiana

*Most Recent

ConnecticutSun.com

ASSISTS			
Game 13	Lindsay Whalen	6/27/04	@ Detroit
12	Shannon Johnson	7/19/02	vs. Utah
12	Shannon Johnson	6/13/00	@ Utah
11	Shannon Johnson	7/10/03	@ Minnesota
10	Lindsay Whalen	6/20/07	vs. New York*
Half 8	Lindsay Whalen	8/30/09	@ Los Angeles
8	Lindsay Whalen	6/27/04	@ Detroit
8	Shannon Johnson	6/3/00	@ Indiana
Quarter 6 Overtime 3	Lindsay Whalen	6/24/08	vs. Detroit
Overtime 3 Season 196	Amber Holt Shannon Johnson	9/4/09 2003	vs. New York
172 Season 196	Lindsay Whalen	2003	
1/2	Lindsay Whalen	2003	
169	Shannon Johnson	2000	
166	Lindsay Whalen	2008	
	Assist Average		
5.8	Shannon Johnson	2003	
5.4	Lindsay Whalen	2003	
5.3	Shannon Johnson	2000	
5.3	Shannon Johnson	2002	
5.1	Lindsay Whalen	2005	
	-		
PERSONA		2000	
Season 112 112	Cintia dos Santos Sheri Sam	2000 1999	
112	Brooke Wyckoff	2003	
109	Nykesha Sales	2003	
105	Nykesha Sales	2001	
		2000	
	FICATIONS		
Season 4	Sheri Sam	1999	
3	Nykesha Sales	2003	
3	Cintia dos Santos Taj McWilliams-Franklin	2000 1999	
2	Sandrine Gruda	2009	
2	Asiha lones	2008	
2	Asjha Jones Brooke Wyckoff	2008	
2	Asjha Jones Brooke Wyckoff	2008	
2 STEALS	Brooke Wyckoff	2002	un Contile
2 STEALS Game 6	Brooke Wyckoff Nykesha Sales	2002 9/12/04	vs. Seattle
2 STEALS Game 6 6	Brooke Wyckoff Nykesha Sales Nykesha Sales	2002 9/12/04 6/14/04	@ Los Angeles (OT)
2 STEALS Game 6 6 6	Brooke Wyckoff Nykesha Sales Nykesha Sales Nykesha Sales	2002 9/12/04 6/14/04 5/22/04	@ Los Angeles (OT) vs. Phoenix
2 STEALS Game 6 6 6 6 6 6	Brooke Wyckoff Nykesha Sales Nykesha Sales Nykesha Sales Nykesha Sales	2002 9/12/04 6/14/04 5/22/04 8/18/99	@ Los Angeles (OT) vs. Phoenix vs. Detroit
2 STEALS Game 6 6 6 6 6 6 6	Brooke Wyckoff Nykesha Sales Nykesha Sales Nykesha Sales Nykesha Sales Shannon Johnson	2002 9/12/04 6/14/04 5/22/04 8/18/99 8/1/99	@ Los Angeles (OT) vs. Phoenix vs. Detroit @ New York
2 STEALS Game 6 6 6 6 6 6	Brooke Wyckoff Nykesha Sales Nykesha Sales Nykesha Sales Shannon Johnson Nykesha Sales	2002 9/12/04 6/14/04 5/22/04 8/18/99	@ Los Angeles (OT) vs. Phoenix vs. Detroit @ New York vs. Washington
2 STEALS Game 6 6 6 6 6 6 6 6 6 6 6 6 6	Brooke Wyckoff Nykesha Sales Nykesha Sales Nykesha Sales Nykesha Sales Shannon Johnson	2002 9/12/04 6/14/04 5/22/04 8/18/99 8/1/99 6/19/99	@ Los Angeles (OT) vs. Phoenix vs. Detroit @ New York
2 STEALS Game 6 6 6 6 6 Half 5	Brooke Wyckoff Nykesha Sales Nykesha Sales Nykesha Sales Shannon Johnson Nykesha Sales Lindsay Whalen	2002 9/12/04 6/14/04 5/22/04 8/18/99 8/1/99 6/19/99 8/14/07	@ Los Angeles (OT) vs. Phoenix vs. Detroit @ New York vs. Washington @ Washington*
2 STEALS Game 6 6 6 6 Half 5 Quarter 3 Overtime 2 Season 75	Brooke Wyckoff Nykesha Sales Nykesha Sales Nykesha Sales Shannon Johnson Nykesha Sales Lindsay Whalen Lindsay Whalen Nykesha Sales Nykesha Sales	2002 9/12/04 6/14/04 5/22/04 8/18/99 8/1/99 6/19/99 8/14/07 6/16/09 6/25/04 2004	@ Los Angeles (OT) vs. Phoenix vs. Detroit @ New York vs. Washington @ Washington* @ Chicago*
2 STEALS Game 6 6 6 6 6 Half 5 Quarter 3 Overtime 2 Season 75 73	Brooke Wyckoff Nykesha Sales Nykesha Sales Nykesha Sales Shannon Johnson Nykesha Sales Lindsay Whalen Lindsay Whalen Nykesha Sales Nykesha Sales Lindsay Whalen	2002 9/12/04 6/14/04 5/22/04 8/18/99 8/1/99 8/14/07 6/16/09 6/25/04 2004 2004	@ Los Angeles (OT) vs. Phoenix vs. Detroit @ New York vs. Washington @ Washington* @ Chicago*
2 STEALS Game 6 6 6 6 6 6 6 6 Half 5 Quarter 3 Overtime 2 Season 75 73 73 70	Brooke Wyckoff Nykesha Sales Nykesha Sales Nykesha Sales Shannon Johnson Nykesha Sales Lindsay Whalen Lindsay Whalen Nykesha Sales Nykesha Sales Lindsay Whalen Nykesha Sales	2002 9/12/04 6/14/04 5/22/04 8/18/99 6/19/99 8/14/07 6/16/09 6/25/04 2004 2004 2007 2001	@ Los Angeles (OT) vs. Phoenix vs. Detroit @ New York vs. Washington @ Washington* @ Chicago*
2 STEALS Game 6 6 6 6 6 6 6 6 6 7 0 0 0 0 0 0 1 5 7 3 7 7 7 7 7 7 7 7 7 7 7 7 7	Brooke Wyckoff Nykesha Sales Nykesha Sales Nykesha Sales Shannon Johnson Nykesha Sales Lindsay Whalen Nykesha Sales Nykesha Sales Lindsay Whalen Nykesha Sales Nykesha Sales	2002 9/12/04 6/14/04 5/22/04 8/18/99 8/14/07 6/19/99 8/14/07 6/16/09 6/25/04 2004 2007 2001 1999	@ Los Angeles (OT) vs. Phoenix vs. Detroit @ New York vs. Washington @ Washington* @ Chicago*
2 STEALS Game 6 6 6 6 6 6 6 6 Half 5 Quarter 3 Overtime 2 Season 75 73 73 70	Brooke Wyckoff Nykesha Sales Nykesha Sales Nykesha Sales Shannon Johnson Nykesha Sales Lindsay Whalen Lindsay Whalen Nykesha Sales Nykesha Sales Lindsay Whalen Nykesha Sales	2002 9/12/04 6/14/04 5/22/04 8/18/99 6/19/99 8/14/07 6/16/09 6/25/04 2004 2004 2007 2001	@ Los Angeles (OT) vs. Phoenix vs. Detroit @ New York vs. Washington @ Washington* @ Chicago*
2 STEALS Game 6 6 6 6 6 6 6 6 6 6 6 7 7 70 70 70 70 69 65 Single-Season	Brooke Wyckoff Nykesha Sales Nykesha Sales Nykesha Sales Shannon Johnson Nykesha Sales Lindsay Whalen Lindsay Whalen Nykesha Sales Lindsay Whalen Nykesha Sales Nykesha Sales Katie Douglas Steal Average	2002 9/12/04 6/14/04 5/22/04 8/18/99 8/14/07 6/19/99 8/14/07 6/16/09 6/25/04 2007 2001 1999 2007	@ Los Angeles (OT) vs. Phoenix vs. Detroit @ New York vs. Washington @ Washington* @ Chicago*
2 STEALS Game 6 6 6 6 6 6 6 6 7 0 0 0 0 0 1 5 2 5 73 70 70 9 5 5 5 6 6 6 6 6 7 7 7 7 7 7 7 7 7 7 7 7 7	Brooke Wyckoff Nykesha Sales Nykesha Sales Nykesha Sales Shannon Johnson Nykesha Sales Lindsay Whalen Nykesha Sales Nykesha Sales Lindsay Whalen Nykesha Sales Nykesha Sales Nykesha Sales Nykesha Sales Nykesha Sales	2002 9/12/04 6/14/04 5/22/04 8/18/99 8/14/07 6/19/99 8/14/07 6/16/09 6/25/04 2004 2007 2001 1999	@ Los Angeles (OT) vs. Phoenix vs. Detroit @ New York vs. Washington @ Washington* @ Chicago*
2 STEALS Game 6 6 6 6 6 6 6 6 6 6 6 6 7 7 70 70 69 5 Single-Season 2.21 2.19	Brooke Wyckoff Nykesha Sales Nykesha Sales Nykesha Sales Shannon Johnson Nykesha Sales Lindsay Whalen Lindsay Whalen Nykesha Sales Nykesha Sales Nykesha Sales Katie Douglas Steal Average Nykesha Sales Nykesha Sales	2002 9/12/04 6/14/04 5/22/04 8/18/99 8/14/07 6/19/99 8/14/07 6/16/09 6/25/04 2004 2007 2001 1999 2007 2004	@ Los Angeles (OT) vs. Phoenix vs. Detroit @ New York vs. Washington @ Washington* @ Chicago*
2 STEALS Game 6 6 6 6 6 6 6 6 7 7 7 7 7 7 7 7 7 7 7 7 7	Brooke Wyckoff Nykesha Sales Nykesha Sales Nykesha Sales Shannon Johnson Nykesha Sales Lindsay Whalen Lindsay Whalen Nykesha Sales Nykesha Sales Nykesha Sales Nykesha Sales Steal Average Nykesha Sales Nykesha Sales Nykesha Sales	2002 9/12/04 6/14/04 5/22/04 8/18/99 8/1/99 8/14/07 6/16/09 6/25/04 2004 2007 2001 1999 2007 2004 2001 1999	@ Los Angeles (OT) vs. Phoenix vs. Detroit @ New York vs. Washington @ Washington* @ Chicago*
2 STEALS Game 6 6 6 6 6 6 6 6 7 7 70 70 70 70 70 69 65 Single-Season 2.21 2.19 2.16 2.15	Brooke Wyckoff Nykesha Sales Nykesha Sales Nykesha Sales Shannon Johnson Nykesha Sales Lindsay Whalen Nykesha Sales Nykesha Sales Nykesha Sales Nykesha Sales Katie Douglas Steal Average Nykesha Sales Nykesha Sales Nykesha Sales Nykesha Sales Nykesha Sales Nykesha Sales Nykesha Sales Nykesha Sales Nykesha Sales Nykesha Sales	2002 9/12/04 6/14/04 5/22/04 8/18/99 6/19/99 8/14/07 6/16/09 6/25/04 2004 2007 2001 1999 2007 2004 2001 1999 2007	@ Los Angeles (OT) vs. Phoenix vs. Detroit @ New York vs. Washington @ Washington* @ Chicago*
2 STEALS Game 6 6 6 6 6 6 6 6 7 7 7 7 7 7 7 7 7 7 7 7 7	Brooke Wyckoff Nykesha Sales Nykesha Sales Nykesha Sales Shannon Johnson Nykesha Sales Lindsay Whalen Lindsay Whalen Nykesha Sales Nykesha Sales Nykesha Sales Nykesha Sales Steal Average Nykesha Sales Nykesha Sales Nykesha Sales	2002 9/12/04 6/14/04 5/22/04 8/18/99 8/1/99 8/14/07 6/16/09 6/25/04 2004 2007 2001 1999 2007 2004 2001 1999	@ Los Angeles (OT) vs. Phoenix vs. Detroit @ New York vs. Washington @ Washington* @ Chicago*
2 STEALS Game 6 6 6 6 6 6 6 6 7 7 70 70 70 70 70 69 65 Single-Season 2.21 2.19 2.16 2.15	Brooke Wyckoff Nykesha Sales Nykesha Sales Nykesha Sales Shannon Johnson Nykesha Sales Lindsay Whalen Lindsay Whalen Nykesha Sales Nykesha Sales Lindsay Whalen Katie Douglas	2002 9/12/04 6/14/04 5/22/04 8/18/99 6/19/99 8/14/07 6/16/09 6/25/04 2004 2007 2001 1999 2007 2004 2001 1999 2007	@ Los Angeles (OT) vs. Phoenix vs. Detroit @ New York vs. Washington @ Washington* @ Chicago*
2 STEALS Game 6 6 6 6 6 6 6 6 6 6 6 7 3 0vertime 2 Season 75 73 70 69 65 Single-Season 2.21 2.19 2.16 2.19 2.16 2.19 2.19 2.16 2.19 2.19 2.16 2.19	Brooke Wyckoff Nykesha Sales Nykesha Sales Nykesha Sales Shannon Johnson Nykesha Sales Lindsay Whalen Lindsay Whalen Nykesha Sales Nykesha Sales Nykesha Sales Nykesha Sales Nykesha Sales Nykesha Sales Nykesha Sales Nykesha Sales Nykesha Sales Nykesha Sales Lindsay Whalen Katie Douglas	2002 9/12/04 6/14/04 5/22/04 8/18/99 6/19/99 8/14/07 6/16/09 6/25/04 2004 2007 2001 1999 2007 2004 2001 1999 2007 2006 8/13/02	© Los Angeles (OT) vs. Phoenix vs. Detroit @ New York vs. Washington @ Washington* @ Chicago* vs. Detroit vs. Detroit
2 STEALS Game 6 6 6 6 6 6 6 6 6 6 6 7 5 Quarter 3 0vertime 2 2 Season 75 73 70 69 65 Single-Season 2.21 2.19 2.16 2.15 1.94 TURNOVE Game 8 8 8	Brooke Wyckoff Nykesha Sales Nykesha Sales Nykesha Sales Shannon Johnson Nykesha Sales Lindsay Whalen Lindsay Whalen Nykesha Sales Nykesha Sales Shannon Johnson Elaine Powell	2002 9/12/04 6/14/04 5/22/04 8/18/99 8/1/99 8/14/07 6/16/09 6/25/04 2004 2007 2001 1999 2007 2004 2007 2004 2007 2006 8/13/02 6/4/02	 © Los Angeles (OT) vs. Phoenix vs. Detroit @ New York ws. Mashington* @ Chicago* vs. Detroit vs. New York Ø Miami
2 STEALS Game 6 6 6 6 6 6 6 6 7 9 0 0 0 0 0 0 0 0 0 0 0 0 0	Brooke Wyckoff Nykesha Sales Nykesha Sales Nykesha Sales Shannon Johnson Nykesha Sales Lindsay Whalen Lindsay Whalen Nykesha Sales Nykesha Sales	2002 9/12/04 6/14/04 5/22/04 8/18/99 8/1/99 8/14/07 6/16/09 6/25/04 2004 2007 2001 1999 2007 2004 2001 1999 2007 2006 8/13/02 6/4/02 8/9/00	 @ Los Angeles (OT) vs. Phoenix vs. Detroit @ New York ws. Mashington* @ Chicago* vs. Detroit vs. New York @ Miami @ Miami (20)
2 STEALS Game 6 6 6 6 6 6 6 6 7 7 7 7 7 7 7 7 7 7 7 7 7	Brooke Wyckoff Nykesha Sales Nykesha Sales Nykesha Sales Shannon Johnson Nykesha Sales Lindsay Whalen Lindsay Whalen Nykesha Sales Nykesha Sales	2002 9/12/04 6/14/04 5/22/04 8/18/99 6/19/99 8/14/07 6/16/09 6/25/04 2007 2004 2007 2004 2007 2007 2004 2007 2004 2007 2006 8/13/02 6/4/02 8/9/00 8/14/99	 @ Los Angeles (0T) vs. Phoenix vs. Detroit @ New York ws. Washington* @ Chicago* vs. Detroit vs. New York @ Miami @ Miami @ Miami (20T) @ Cleveland
2 STEALS Game 6 6 6 6 6 6 6 6 7 7 70 70 70 69 65 Single-Season 2.21 2.19 2.16 2.15 1.94 TURNUUE Game 8 8 8 8 8 8 8 8 8 8 8 8 8 8	Brooke Wyckoff Nykesha Sales Nykesha Sales Nykesha Sales Nykesha Sales Shannon Johnson Nykesha Sales Lindsay Whalen Nykesha Sales Nykesha Sales Shannon Johnson Shannon Johnson Shannon Johnson Shannon Johnson Shannon Johnson Shannon Johnson Shannon Johnson	2002 9/12/04 6/14/04 5/22/04 8/18/99 6/19/99 8/14/07 6/16/09 6/25/04 2007 2001 1999 2007 2006 8/13/02 6/4/02 8/13/02 6/4/02 8/14/99 8/22/09	 @ Los Angeles (0T) vs. Phoenix vs. Phoenix vs. Phoenix vs. Detroit @ New York @ Washington* @ Chicago* vs. Detroit vs. New York @ Miami @ Miami @ Miami (20T) @ Cleveland vs. Minnesota*
2 STEALS Game 6 6 6 6 6 6 6 6 7 7 7 7 7 7 7 7 7 7 7 7 7	Brooke Wyckoff Nykesha Sales Nykesha Sales Nykesha Sales Shannon Johnson Nykesha Sales Lindsay Whalen Lindsay Whalen Nykesha Sales Nykesha Sales	2002 9/12/04 6/14/04 5/22/04 8/18/99 6/19/99 8/14/07 6/16/09 6/25/04 2007 2004 2007 2004 2007 2007 2004 2007 2004 2007 2006 8/13/02 6/4/02 8/9/00 8/14/99	 @ Los Angeles (0T) vs. Phoenix vs. Detroit @ New York ws. Washington* @ Chicago* vs. Detroit vs. New York @ Miami @ Miami @ Miami (20T) @ Cleveland
2 STEALS Game 6 6 6 6 6 6 6 6 7 7 70 70 70 69 65 Single-Season 2.21 2.19 2.16 2.15 1.94 TURNUUE Game 8 8 8 8 8 8 8 8 8 8 8 8 8 8	Brooke Wyckoff Nykesha Sales Nykesha Sales Nykesha Sales Nykesha Sales Shannon Johnson Nykesha Sales Lindsay Whalen Nykesha Sales Nykesha Sales Shannon Johnson Shannon Johnson Shannon Johnson Shannon Johnson Shannon Johnson Shannon Johnson Shannon Johnson	2002 9/12/04 6/14/04 5/22/04 8/18/99 6/19/99 8/14/07 6/16/09 6/25/04 2007 2001 1999 2007 2006 8/13/02 6/4/02 8/13/02 6/4/02 8/14/99 8/22/09	 @ Los Angeles (0T) vs. Phoenix vs. Phoenix vs. Phoenix vs. Detroit @ New York @ Washington* @ Chicago* vs. Detroit vs. New York @ Miami @ Miami @ Miami (20T) @ Cleveland vs. Minnesota*

Quarter	4	Sandrine Gruda	8/22/09	vs. Minnesota	Season Tota
	4	Katie Douglas Asjha Jones	7/22/07 6/8/207	vs. Houston @ Houston	2,690
Overtime		Asjha Jones	7/6/07	@ Phoenix (20T)	Scoring Aver 79.
	2	Lindsay Whalen	6/25/04	vs. Detroit	75.
	2	Taj McWilliams-Franklin	7/27/01	@ Miami	MADE FI
Season	121	Shannon Johnson	1999		Game 39 38
	107 102	Shannon Johnson Shannon Johnson	2003 2000		3
	98	Shannon Johnson	2000		3
	95	Katie Douglas	2007		3
BLOCK	(FD	SHOTS			3
GAME	9	Margo Dydek	6/4/05	vs. San Antonio	Half 23 Quarter 13
	7	Margo Dydek	6/30/06	vs. Detroit	uuantei 1. 13
	6	Margo Dydek	7/12/07	@ Sacramento	Overtime 1
	6	Margo Dydek	7/22/06	@ San Antonio	Season 1,00
Half	5 7	Ericka de Souza Margo Dydek	7/24/07 6/4/05	vs. Detroit* vs. San Antonio	FIELD GO
Quarter	4	Sandrine Gruda	8/19/09	vs. New York	Game 8
	4	Margo Dydek	6/30/06	vs. Detroit	8
	4	Margo Dydek	6/17/06	@ Los Angeles	84
Overtime		Taj McWilliams-Franklin	7/10/01	vs. Miami	84
Season	85 71	Margo Dydek Margo Dydek	2006 2005		8
	66	Margo Dydek	2003		Half 52
	63	Cintia Dos Santos	2000		Quarter 20
	50	Taj McWilliams-Franklin	2001		2
Single-Se	eason	Block Average			2 2
	2.50	Margo Dydek	2006		Overtime 2
	2.29	Margo Dydek	2005		Season 2,38
	2.06	Margo Dydek	2007		FIELD GO
	1.97 1.58	Cintia dos Santos Sandrine Gruda	2000 2009		Game.639
			2005		.600
MINU' Game			C /0 /00	un Olaualand (20T)	.590
Game	51 50	Shannon Johnson Adrienne Johnson	6/8/02 8/9/00	vs. Cleveland (30T) @ Miami (20T)	.577
	49	Shannon Johnson	8/9/00	@ Miami (201)	.569 Season.452(9
	47	Taj McWilliams-Franklin	8/9/00	@ Miami (20T)	
	46	Nykesha Sales	6/8/02	vs. Cleveland (30T)	MADE TH
Season 1	1,147	Shannon Johnson Katie Douglas	1999 2007		Game 10
	.133	Taj McWilliams-Franklin	2007		1
	,126	Shannon Johnson	2000		1:
1	,120	Katie Douglas	2004		1
1	,110	Shannon Johnson	2002		1
Minutes		ame, Season			12 Half 10
	35.8	Shannon Johnson	2002		10
	35.8 35.2	Shannon Johnson Shannon Johnson	1999 2000		10
	34.4	Adrienne Johnson	2000		Quarter
	34.3	Taj McWilliams-Franklin	2000		Overtime
					Season 22
	C	ONNECTICUT SU	N TEAM	HIGHS	THREE-P
POINT	S				Game 3 3
Game	110	7/7/07		@ Los Angeles	3(
	109	6/27/08		vs. Atlanta (OT) @ Phoenix (20T)	30
	109 103	7/6/07 6/8/02		vs. Cleveland (30T)	30
	103	5/31/07		@ Chicago (OT)	Half 2
	100	5/17/08		vs. Atlanta	22 Quarter 13
Half	58	6/8/07		@ Houston	Overtime
Quarter	35	8/29/09		@ Phoenix	Season 669
Overtime	35 32	7/7/07 6/8/02		@ Los Angeles vs. Cleveland (30T)	
5767 UIIIC	20	6/27/08		vs. Atlanta (OT)	
	20				

Season 1		Year	
	,690	2008	
Scoring A	verage 79.1	2008	
	FIELD GOA		
Game	39 38	7/7/07 6/20/06	@ Los Angeles @ Charlotte
	37	5/17/08	vs. Atlanta
	37	7/6/007	@ Phoenix (20T)
	37	6/5/01	@ Detroit
	37	7/19/00	vs. Detroit
Half Quarter	23 13	8/28/08 8/28/08	@ Indiana @ Indiana
quarter	13	8/7/07	vs. Sacramento
Overtime	11	6/8/02	vs. Cleveland (30T)
Season 1	,001	2007	
FIELD	GOAL ATT	EMPTS	
Game	88	7/28/09	@ Phoenix
	87	7/6/07	@ Phoenix (20T)
	84	8/14/09	@ Washington (20T)
	84 83	5/24/03 8/21/09	vs. Los Angeles @ New York (OT)
	83 83	6/13/08	vs. Los Angeles
Half	52	8/21/09	@ New York (OT)
Quarter	26	8/29/09	@ Phoenix
	26	7/28/09	vs. Phoenix
	26	7/28/09	vs. Phoenix
Overtime	26 25	7/31/07 6/8/02	vs. Chicago vs. Cleveland (30T)
Season 2		2009	vs. olevelana (601)
	GOAL PER	CENTACE	
Game.639			
		////0/	
.600		7/7/07 6/18/01	@ Los Angeles @ Indiana
.590	(30-50)		@ Indiana vs. Indiana
.590 .577	(30-50) (36-61) (30-52)	6/18/01 9/13/09 6/7/00	@ Indiana vs. Indiana @ Cleveland (OT)
.590 .577 .569	(30-50) (36-61) (30-52) (33-58)	6/18/01 9/13/09 6/7/00 8/28/08	@ Indiana vs. Indiana
.590 .577 .569 Season.4	(30-50) (36-61) (30-52) (33-58) 52(916-2,025)	6/18/01 9/13/09 6/7/00 8/28/08 2005	@ Indiana vs. Indiana @ Cleveland (OT) @ Indiana*
.590 .577 .569 Season.4 MADE	(30-50) (36-61) (30-52) (33-58) 52(916-2,025) THREE-PO	6/18/01 9/13/09 6/7/00 8/28/08 2005	@ Indiana vs. Indiana @ Cleveland (OT) @ Indiana*
.590 .577 .569 Season.4	(30-50) (36-61) (30-52) (33-58) 52(916-2,025) THREE-PO 16	6/18/01 9/13/09 6/7/00 8/28/08 2005 DINT FIELD GO 7/6/07	@ Indiana vs. Indiana @ Cleveland (OT) @ Indiana* DALS @ Phoenix (2OT)
.590 .577 .569 Season.4 MADE	(30-50) (36-61) (30-52) (33-58) 52(916-2,025) THREE-PO 16 13	6/18/01 9/13/09 6/7/00 8/28/08 2005 DINT FIELD GO 7/6/07 5/24/08	@ Indiana vs. Indiana @ Cleveland (OT) @ Indiana*
.590 .577 .569 Season.4 MADE	(30-50) (36-61) (30-52) (33-58) 52(916-2,025) THREE-PO 16	6/18/01 9/13/09 6/7/00 8/28/08 2005 DINT FIELD GO 7/6/07	@ Indiana vs. Indiana @ Cleveland (OT) @ Indiana* DALS @ Phoenix (2OT)
.590 .577 .569 Season.4 MADE	(30-50) (36-61) (30-52) (33-58) 52(916-2,025) THREE-PO 16 13 13 13 12 12	6/18/01 9/13/09 6/7/00 8/28/08 2005 DINT FIELD GO 7/6/07 5/24/08 7/27/00 6/24/08 6/18/08	@ Indiana vs. Indiana @ Cleveland (OT) @ Indiana* OALS @ Phoenix (2OT) vs. Sacramento @ Sacramento vs. Detroit @ Phoenix
.590 .577 .569 Season.4 MADE	(30-50) (36-61) (30-52) (33-58) 52(916-2,025) THREE-PO 16 13 13 13 12 12 12	6/18/01 9/13/09 6/7/00 8/28/08 2005 DINT FIELD GO 7/6/07 5/24/08 7/27/00 6/24/08 6/18/08 6/12/04	 @ Indiana vs. Indiana @ Cleveland (OT) @ Indiana* DALS @ Phoenix (20T) vs. Sacramento vg. Detroit @ Phoenix @ Phoenix @ Sacramento ws. Detroit @ Phoenix @ Sacramento
.590 .577 .569 Season.4! MADE Game	(30-50) (36-61) (30-52) (33-58) 52(916-2,025) THREE-PO 16 13 13 13 12 12 12 12	6/18/01 9/13/09 6/7/00 8/28/08 2005 DINT FIELD GO 7/6/07 5/24/08 7/27/00 6/24/08 6/18/08 6/12/04 6/26/03	 @ Indiana vs. Indiana @ Cleveland (0T) @ Indiana* VALS @ Phoenix (20T) vs. Sacramento @ Sacramento vs. Detroit @ Phoenix @ Sacramento vs. Indiana (20T)
.590 .577 .569 Season.4 MADE	(30-50) (36-61) (30-52) (33-58) 52(916-2,025) THREE-PO 16 13 13 12 12 12 12 12 12 12 12 12	6/18/01 9/13/09 6/7/00 8/28/08 2005 DINT FIELD GO 7/6/07 5/24/08 6/18/08 6/18/08 6/12/04 6/26/03 8/30/09	 @ Indiana vs. Indiana @ Cleveland (OT) @ Indiana* OALS OALS @ Phoenix (20T) vs. Sacramento @ Sacramento vs. Detroit @ Phoenix @ Sacramento vs. Indiana (20T) @ Los Angeles
.590 .577 .569 Season.4! MADE Game	(30-50) (36-61) (30-52) (33-58) 52(916-2,025) THREE-PO 16 13 13 13 12 12 12 12	6/18/01 9/13/09 6/7/00 8/28/08 2005 DINT FIELD GO 7/6/07 5/24/08 7/27/00 6/24/08 6/18/08 6/12/04 6/26/03	 Indiana vs. Indiana Cleveland (OT) Indiana* OALS Phoenix (20T) vs. Sacramento ws. Sacramento vs. Detroit Phoenix Sacramento vs. Indiana (20T) we Angeles Phoenix
.590 .577 .569 Season.4! MADE Game	(30-50) (36-61) (30-52) (33-58) 52(916-2,025) THREE-PO 16 13 13 12 12 12 12 12 12 12 10 10 10 6	6/18/01 9/13/09 6/7/00 8/28/08 2005 DINT FIELD GO 7/6/07 5/24/08 7/27/00 6/24/08 6/18/08 6/12/04 6/26/03 8/30/09 6/18/08 5/24/08 5/24/08	 Indiana vs. Indiana Cleveland (OT) Indiana* Indiana* ALS Phoenix (20T) vs. Sacramento Sacramento vs. Detroit Phoenix Sacramento vs. Indiana (20T) Los Angeles Phoenix vs. Sacramento
.590 .577 .569 Season.4: MADE Game Half Quarter Overtime	(30-50) (36-61) (30-52) (33-58) 52(916-2,025) THREE-PO 16 13 13 12 12 12 12 12 12 12 12 10 10 10 10 6 3	6/18/01 9/13/09 6/7/00 8/28/08 2005 DINT FIELD GO 7/6/07 5/24/08 6/18/08 6/12/04 6/26/03 8/30/09 6/18/08 5/24/08 5/24/08 8/9/00	 Indiana vs. Indiana Cleveland (OT) Indiana* DALS Phoenix (20T) vs. Sacramento Sacramento Sacramento vs. Detroit Phoenix Sacramento vs. Indiana (20T) Los Angeles Phoenix vs. Sacramento
.590 .577 .569 Season.4: MADE Game Half Quarter Overtime	(30-50) (36-61) (30-52) (33-58) 52(916-2,025) THREE-PO 16 13 13 12 12 12 12 12 12 12 10 10 10 6	6/18/01 9/13/09 6/7/00 8/28/08 2005 DINT FIELD GO 7/6/07 5/24/08 7/27/00 6/24/08 6/18/08 6/12/04 6/26/03 8/30/09 6/18/08 5/24/08 5/24/08	 Indiana vs. Indiana Cleveland (OT) Indiana* Indiana* ALS Phoenix (20T) vs. Sacramento Sacramento vs. Detroit Phoenix Sacramento vs. Indiana (20T) Los Angeles Phoenix vs. Sacramento
.590 .577 .569 Season.4: MADE Game Half Quarter Overtime Season	(30-50) (36-61) (30-52) (33-58) (33-58) 52(916-2,025) THREE-PO 16 13 13 12 12 12 12 12 12 12 12 12 12 12 12 12	6/18/01 9/13/09 6/7/00 8/28/08 2005 DINT FIELD GO 7/6/07 5/24/08 6/18/08 6/12/04 6/18/08 6/12/04 6/26/03 8/30/09 6/18/08 5/24/08 5/24/08 5/24/08 5/24/08 5/24/08 5/24/08 5/24/08	 Indiana vs. Indiana Cleveland (OT) Indiana* PALS Phoenix (20T) vs. Sacramento Sacramento Sacramento Vs. Detroit Phoenix Sacramento vs. Indiana (20T) Los Angeles Phoenix Vs. Sacramento
.590 .577 .569 Season.4: MADE Game Half Quarter Overtime Season	(30-50) (36-61) (30-52) (33-58) (33-58) 52(916-2,025) THREE-PO 16 13 13 12 12 12 12 12 12 12 12 12 12 12 12 12	6/18/01 9/13/09 6/7/00 8/28/08 2005 DINT FIELD GO 7/6/07 5/24/08 6/18/08 6/12/04 6/26/03 8/30/09 6/18/08 5/24/08 5/24/08 5/24/08 5/24/08 8/9/00 2008 ELD GOAL AT 5/24/08	 @ Indiana vs. Indiana @ Cleveland (OT) @ Indiana* OALS @ Phoenix (20T) vs. Sacramento @ Sacramento vs. Detroit @ Phoenix @ Sacramento vs. Indiana (20T) @ Los Angeles @ Phoenix vs. Sacramento vs. Sacramento vs. Sacramento ws. Sacramento
.590 .577 .569 Season.4: MADE Game Half Quarter Overtime Season THREE	(30-50) (36-61) (30-52) (33-58) 52(916-2,025) THREE-PO 16 13 13 12 12 12 12 12 12 12 12 12 12 12 12 12	6/18/01 9/13/09 6/7/00 8/28/08 2005 DINT FIELD GO 7/6/07 5/24/08 7/27/00 6/24/08 6/12/04 6/26/03 8/30/09 6/18/08 5/24/08 5/24/08 8/9/00 2008 ELD GOAL ATT 5/24/08 7/6/07	 @ Indiana vs. Indiana @ Cleveland (OT) @ Indiana* PALS @ Phoenix (20T) vs. Sacramento @ Sacramento vs. Detroit @ Phoenix @ Sacramento vs. Indiana (20T) @ Los Angeles @ Phoenix vs. Sacramento vs. Sacramento vs. Sacramento ws. Sacramento ws. Sacramento ws. Sacramento ws. Sacramento ws. Sacramento ws. Sacramento @ Miami (20T)
.590 .577 .569 Season.4: MADE Game Half Quarter Overtime Season THREE	(30-50) (36-61) (30-52) (33-58) 52(916-2,025) THREE-PO 16 13 13 12 12 12 12 12 12 12 12 12 12 12 12 12	6/18/01 9/13/09 6/7/00 8/28/08 2005 DINT FIELD GO 7/6/07 5/24/08 7/27/00 6/24/08 6/18/08 6/12/04 6/26/03 8/30/09 6/18/08 5/24/08 5/24/08 5/24/08 8/9/00 2008 ELD GOAL AT 5/24/08 7/6/07 8/21/09	 Indiana vs. Indiana Cleveland (OT) Indiana* Indiana* Indiana* Sacramento Sacramento Vs. Detroit Phoenix Sacramento vs. Indiana (20T) Los Angeles Phoenix vs. Sacramento vs. Sacramento ws. Sacramento ws. Sacramento Wiami (20T) TEMPTS Vs. Sacramento Phoenix (20T) Wew York (0T)
.590 .577 .569 Season.4: MADE Game Half Quarter Overtime Season THREE	(30-50) (36-61) (30-52) (33-58) 52(916-2,025) THREE-PO 16 13 13 12 12 12 12 12 12 12 12 12 12 12 12 12	6/18/01 9/13/09 6/7/00 8/28/08 2005 DINT FIELD GO 7/6/07 5/24/08 7/27/00 6/24/08 6/12/04 6/26/03 8/30/09 6/18/08 5/24/08 5/24/08 8/9/00 2008 ELD GOAL ATT 5/24/08 7/6/07	 @ Indiana vs. Indiana @ Cleveland (OT) @ Indiana* PALS @ Phoenix (20T) vs. Sacramento @ Sacramento vs. Detroit @ Phoenix @ Sacramento vs. Indiana (20T) @ Los Angeles @ Phoenix vs. Sacramento vs. Sacramento vs. Sacramento ws. Sacramento ws. Sacramento ws. Sacramento ws. Sacramento ws. Sacramento ws. Sacramento @ Miami (20T)
.590 .577 .569 Season.4: MADE Game Half Quarter Overtime Season THREE	(30-50) (36-61) (30-52) (33-58) 52(916-2,025) THREE-PO 16 13 13 12 12 12 12 12 12 12 12 12 12 12 12 12	6/18/01 9/13/09 6/7/00 8/28/08 2005 DINT FIELD GO 7/6/07 5/24/08 7/27/00 6/24/08 6/12/04 6/26/03 8/30/09 6/18/08 5/24/08 5/24/08 8/9/00 2008 ELD GOAL ATT 5/24/08 7/6/07 8/21/09 6/18/08	 Indiana vs. Indiana Cleveland (OT) Indiana* Cleveland (OT) Indiana* Calls Phoenix (20T) vs. Sacramento Sacramento Sacramento vs. Detroit Phoenix Sacramento vs. Indiana (20T) Los Angeles Phoenix vs. Sacramento vs. Sacramento vs. Sacramento ws. Sacramento ws. Sacramento ws. Sacramento Waiami (20T)
.590 .577 .569 Season.4: MADE Game Half Quarter Overtime Season THREE Game	(30-50) (36-61) (30-52) (33-58) 52(916-2,025) THREE-PO 16 13 13 12 12 12 12 12 12 12 12 12 12 12 12 12	6/18/01 9/13/09 6/7/00 8/28/08 2005 DINT FIELD GO 7/6/07 5/24/08 7/27/00 6/24/08 6/12/04 6/26/03 8/30/09 6/18/08 5/24/08 5/24/08 8/9/00 2008 ELD GOAL AT 5/24/08 8/9/00 2008 ELD GOAL AT 5/24/08 7/6/07 8/21/09 6/18/08 7/27/00 8/21/09 6/18/08	 Indiana vs. Indiana Vs. Indiana Cleveland (OT) Indiana* OALS Phoenix (20T) vs. Sacramento vs. Detroit Phoenix Sacramento vs. Indiana (20T) Los Angeles Phoenix Vs. Sacramento vs. Sacramento ws. Sacramento Wiami (20T) TEMPTS vs. Sacramento Phoenix (20T) Rew York (0T) Phoenix Sacramento Sacramento Phoenix Sacramento Phoenix Sacramento Phoenix Sacramento Phoenix Sacramento Phoenix Phoenix Sacramento Phoenix Phoenix
.590 .577 .569 Season.43 MADE Game Half Quarter Overtime Season THREE Game Half Quarter	(30-50) (36-61) (30-52) (33-58) (33-58) 52(916-2,025) THREE-PO 16 13 13 12 12 12 12 12 12 12 12 12 12 12 12 12	6/18/01 9/13/09 6/7/00 8/28/08 2005 DINT FIELD GO 7/6/07 5/24/08 6/18/08 6/12/04 6/18/08 6/12/04 6/26/03 8/30/09 6/18/08 5/24/08 5/24/08 5/24/08 7/6/07 8/21/09 6/18/08 7/27/00 8/21/09 6/18/08 6/18/08 6/18/08	 Indiana vs. Indiana Cleveland (OT) Indiana* OALS Phoenix (20T) vs. Sacramento Sacramento vs. Detroit Phoenix Sacramento vs. Indiana (20T) Us Angeles Phoenix vs. Sacramento vs. Sacramento vs. Sacramento ws. Sacramento ws. Sacramento ws. Sacramento ws. Sacramento Waiami (20T)
.590 .577 .569 Season.4: MADE Game Half Quarter Overtime Season THREE Game	(30-50) (36-61) (30-52) (33-58) 52(916-2,025) THREE-PO 16 13 13 12 12 12 12 12 12 12 12 12 12 12 12 12	6/18/01 9/13/09 6/7/00 8/28/08 2005 DINT FIELD GO 7/6/07 5/24/08 7/27/00 6/24/08 6/12/04 6/26/03 8/30/09 6/18/08 5/24/08 5/24/08 8/9/00 2008 ELD GOAL AT 5/24/08 8/9/00 2008 ELD GOAL AT 5/24/08 7/6/07 8/21/09 6/18/08 7/27/00 8/21/09 6/18/08	 Indiana vs. Indiana Vs. Indiana Cleveland (OT) Indiana* OALS Phoenix (20T) vs. Sacramento vs. Detroit Phoenix Sacramento vs. Indiana (20T) Los Angeles Phoenix Vs. Sacramento vs. Sacramento ws. Sacramento Wiami (20T) TEMPTS vs. Sacramento Phoenix (20T) Rew York (0T) Phoenix Sacramento Sacramento Phoenix Sacramento Phoenix Sacramento Phoenix Sacramento Phoenix Sacramento Phoenix Phoenix Sacramento Phoenix Phoenix

REGULAR SEASON RECORD

			ERCENTAGE	Half	20	8/21/09	@ New York*		CONNEC'	TICUT SUN T	EAM LOWS	Quarter	0	7/20/08	vs. Chica
Game.857		7/26/05	vs. Indiana		14	6/7/09	@ New York	POINT	S				0	7/1/08	vs. Houst
.733		7/7/07	@ Los Angeles	Overtime		8/21/09	@ New York*	Game	41	6/27/01	vs. Cleveland		0	6/27/08	vs. Atlant
.727		8/14/01	vs. Indiana	Season	926	2006		uame	45	8/1/03	vs. Washington		0	8/6/06	@ Housto
.700	(7-10)	8/11/07	@ Chicago	-					45	5/27/08		Overtime	0	7/11/09	vs. Detroi
.667	(10-15)	7/19/99	@ Washington	ASSIS		0.11.0.10.0	01.1				vs. Indiana	Season	373	2005	
Season.34	49 (130-373)	2005	-	Game	30	6/19/09	vs. Chicago		47	7/30/01	@ Cleveland				
					29	9/13/09	vs. Indiana		50	7/8/03	@ Detroit	THREF		ELD GOAL PER	
MADE	FREE THRO	WS			27	8/29/08	@ Atlanta		50	7/16/99	vs. Charlotte	Game	.000 (0-11)	5/22/04	vs. Phoer
Game	35	6/27/08	vs. Atlanta (OT)		26	5/31/07	@ Chicago	Half	16	7/8/03	@ Detroit		.000 (0-9)	6/26/00	vs. Hous
	35	9/19/04	vs. Indiana		26	8/20/99	@ Minnesota (OT)	Quarter	7	6/26/08	@ Detroit		.071 (1-14)	6/6/08	vs. Minn
	35	8/18/99	vs. Detroit	Half	18	9/13/09	vs. Indiana	quartor	7	5/27/08	vs. Indiana		.071 (1-14)	6/24/05	@ Sacra
				1 1 1 1 1 1 1 1 1 1 1 1 1 1 1 1 1 1 1					7						
	32	6/25/05	@ Phoenix	Quarter	10	9/13/09	vs. Indiana		,	5/23/07	@ San Antonio		.077 (1-13)	9/19/04	vs. India
	31	5/19/07	@ Washington		10	6/24/08	vs. Detroit	Overtime		7/30/09	@ Indiana	Season	.315 (145-461)) 2002	
Half	28	7/30/05	vs. Detroit		10	6/3/06	vs. Charlotte	Season 2	2,140	2001					
	28	9/19/04	vs. Indiana	Overtime	5	6/8/02	vs. Cleveland (30T)	Scoring A	waraga				FREE THR		
Quarter	17	7/6/06	vs. Charlotte	Season	630	2006				0001		Game	2	8/17/07	@ New Y
Overtime		6/27/08	vs. Atlanta (OT)	oouton		2000			66.9	2001			2	8/15/07	@ Indiar
			VS. Atlanta (01)	PERSO	NAL FOU	LS		MADE	FIELD GOA	TC			2	7/30/01	@ Cleve
Season	545	2006		Game	34	6/8/02	vs. Cleveland (30T)						3	7/27/00	@ Sacra
CD FF T	THROW ATT	FMDTC		dunio	34	6/7/01	@ Utah	Game	15	8/1/03	vs. Washington		4	8/9/00	@ Miam
			Datasit						15	6/27/01	vs. Cleveland		4		
Game	47	8/18/99	vs. Detroit		31	6/17/99	@ Detroit		16	7/30/05	vs. Detroit		4	6/24/00	vs. Char
	44	6/27/08	vs. Atlanta (OT)		30	7/12/02	vs. Charlotte		17	5/27/08	vs. Indiana	Half	0	8/15/07	@ India
	43	9/19/04	vs. Indiana		29	8/14/09	@ Washington* (20T)		17	6/14/03	@ Cleveland	Quarter	0	Many Times	
	42	6/17/99	@ Detroit	Half	18	8/21/09	@ New York (OT)	U-14	5			Overtime	0	Many Times	
	40	6/25/05	@ Phoenix		18	8/14/09	@ Washington (20T)	Half	-	7/17/04	@ Houston	Season		2000	
Half	33	7/30/05	vs. Detroit		18				5	6/28/00	vs. Miami	0003011	0.01	2000	
						7/12/02	vs. Charlotte	Quarter	2	8/19/09	vs. New York	FREE 7	THROW AT	TEMPTS	
luarter	17	7/6/06	vs. Charlotte		18	6/3/00	vs. Indiana		2	6/10/08	@ Minnesota	Game	2	8/15/07	@ India
Overtime		6/27/08	vs. Atlanta (OT)		13	6/16/06	@ Phoenix	Overtime	0	7/30/09	@ Indiana	uanic	Ā	8/17/07	@ New \
Season	723	2008		Overtime	8	6/8/02	vs. Cleveland (30T)	Season		2001			4		
				Season	677	2009		568301	, 50	2001			4	7/30/01	@ Cleve
	THROW PER							FIELD	GOAL ATT	EMPTS			5	6/21/09	vs. San
lame 1	1.000 (11-11)	7/14/09	@ Los Angeles	STEAL	S			Game	43	7/30/00	@ Portland		5	7/17/05	@ Minn
	1.000 (11-11)	6/16/09	@ Chicago	Game	17	6/1/01	vs. Los Angeles	udilic	43 44				5	7/27/00	@ Sacra
	1.000 (10-10)	6/22/99	@ Cleveland		16	7/10/01	vs. Miami (OT)			8/9/03	@ Charlotte	Half	0	8/15/07	@ India
	1.000 (10-10)	8/3/02	@ Houston		15	6/14/04	@ Los Angeles (OT)		45	8/25/03	@ Indiana	Quarter	0	Many Times	lindia
									45	7/7/99	vs. Minnesota		-	· ·	
	1.000 (5-5)	6/21/09	vs. San Antonio		15	7/12/00	@ Cleveland		46	8/7/01	@ Charlotte	Overtime		Many Times	
	1.000 (5-5)	7/17/05	@ Minnesota		15	8/15/99	vs. Washington		46	7/16/99	vs. Charlotte	Season	546	2000	
	1.000 (2-2)	8/15/07	@ Indiana		15	7/29/99	vs. New York (OT)	Half	16	6/28/00	vs. Miami			DADATE	
Season .8	807 (545-675)	2006		Half	13	6/1/01	vs. Los Angeles	Quarter	8	7/19/09	vs. Indiana			RCENTAGE	<u> </u>
				Quarter	7	8/8/06	@ Chicago					Game	.412 (7-17)	7/13/05	@ India
REBOU				-autor	7	6/9/06	vs. Seattle	Overtime		7/12/00	@ Cleveland		.455 (10-22)	7/17/02	@ Charl
Game	53	5/17/08	vs. Atlanta		7			Season	1,869	1999			.462 (6-13)	8/1/01	vs. Portl
	52	7/6/07	@ Phoenix (20T)		/	6/3/06	vs. Charlotte						.500 (8-16)	7/2/09	@ India
	50	6/22/06	vs. Minnesota	Overtime		7/30/09	@ Indiana*		GOAL PERC			Saacar	.692 (465-672)		e maia
				Season	320	2001		Game	.238 (15-63)	8/1/03	vs. Washington	369201	.032 (403-072)	1222	
	48	8/21/09	@ New York (OT)		-				.262 (17-65)	5/27/08	vs. Indiana	REBOU	JNDS		
	47	6/7/09	@ New York	TURNO					.263 (15-57)	6/27/01	vs. Cleveland	Game	16	7/16/99	vs. Cha
	47	9/11/08	@ San Antonio	Game	27	6/7/00	@ Cleveland (OT)		.264 (19-72)	7/8/03	@ Detroit	udille			
	47	6/2/07	vs. Phoenix		26	7/15/06	@ Sacramento						18	7/19/02	vs. Utah
Half	31	5/24/03	vs. Los Angeles		25	7/19/09	vs. Indiana		.271 (16-59)	7/30/05	vs. Detroit		18	7/8/00	vs. Seat
	19				25			Season	.401 (768-1,91	14) 2001			19	8/23/05	vs. India
luarter		7/6/07	@ Phoenix (20T)			7/6/07	@ Phoenix (20T)						19	7/1/03	@ New
lvertime		8/9/00	@ Miami (20T)		24	5/18/08	@ New York*			INT FIELD GO		Half	5	8/12/99	vs. Clev
eason 1	,268	2006		Half	16	6/15/00	@ Minnesota	Game	0	5/22/04	vs. Phoenix		2		
				Quarter	12	7/19/09	vs. Indiana		0	6/26/00	vs. Houston	Quarter		8/1/09	@ Chica
	SIVE REBO			Overtime		6/8/02	vs. Cleveland (30T)		1	6/6/08	vs. Minnesota*		2	6/8/08	vs. Was
Game	21	7/12/01	@ Charlotte	5701 till6	1	7/27/01	@ Miami	Half	0	Many Times		Overtime	1	9/4/09	vs. New
	19	7/28/09	vs. Phoenix	S	+ E 4 0		w manif	Quarter	0	Many Times		Season	915	2002	
	19	5/17/08	vs. Atlanta	Season	J4U	2007									
	19	7/31/07	vs. Chicago	BIOCH	ED SHOT	2		Overtime		Many Times					
			0				vo Dotroit	Season	130	2005					
1.14	19	8/9/00	@ Miami (20T)	Game	11	6/30/06	vs. Detroit		DOIN						
lalf	14	7/12/01	@ Charlotte		10	6/4/05	vs. San Antonio		-POINT FIL	ELD GOAL AT					
Quarter	9	7/6/07	@ Phoenix (20T)		10	8/25/03	@ Indiana	Game	4	5/28/05	vs. Phoenix				
Overtime	7	8/9/00	@ Miami (20T)		10	7/19/00	vs. Detroit		4	9/3/04	vs. New York				
DAGLINIC		2008			10	6/24/00	vs. Charlotte		5	5/22/05	@ Washington				
	0.0	2000		Uclf					6	6/25/05	@ Phoenix				
		UNDS		Half	8	6/4/05	vs. San Antonio		0						
Season	ISIVE REBO		@ Minnesota	Quarter	6	6/30/06	vs. Detroit		Ь	6/27/02	@ Seattle				
Season DEFEN	SIVE REBO	6/10/02				7/10/01	vs. Miami	Holf	0	0/21/00	@ Detroit				
Season DEFEN	37	6/10/08		Overtime	2	7/10/01	v S. Iviidiiii	Half	0	8/21/99	@ Delivit				
Season	37 36	8/1/06	vs. New York				vs. widili	пан	U	6/21/99	@ Detion				
Season DEFEN	37 36 35	8/1/06 8/21/09	vs. New York @ New York (OT)	Overtime Season		2007	vs. main	пан	U	6/21/99	e Delivit				
Season DEFEN	37 36	8/1/06	vs. New York				vs. miain	пан	U	6/21/99	e Denoit				1

REGULAR SEASON RECORDS

*Most Recent

OFFEN Game	SIVE R	EBOUNDS 7/26/05	vs. Indiana
uanie	3	6/14/04	@ Los Angeles
	3	8/25/03	@ Indiana
	3	7/22/02	@ Los Angeles
	3	6/18/01	@ Indiana
	3	6/12/01	@ Seattle
Half	0	8/4/07	vs. Indiana
	0	7/26/05	vs. Indiana
	0	6/12/01	@ Seattle
Quarter	0	Many Times	
Overtime	0	Many Times	
Season	319	2000	
		EBOUNDS	
Game	11	9/17/04	vs. New York
	11	7/16/99	vs. Charlotte
	12	8/23/05	vs. Indiana
	12	7/8/00	vs. Seattle
	13	7/28/05	vs. New York
	13	6/9/04	@ Phoenix
	13	7/1/03	@ New York
Half	13	7/19/02	vs. Utah
Half	3 0	7/18/01	vs. Houston
Quarter Overtime	0 1	6/17/06 9/4/09	@ Los Angeles vs. New York*
overume Season	595	2002	vs. new fork"
ASSIS		2002	
Game	5	6/17/99	@ Detroit
	6	6/27/01	vs. Cleveland
	7	7/8/03	@ Detroit
	8	7/12/02	vs. Charlotte
	8	7/30/01	@ Cleveland
	8	7/20/99	@ New York
	8	7/16/99	vs. Charlotte
Half	1	7/8/01	vs. Detroit
Quarter	0	9/9/08	@ Houston
	0	6/26/08	@ Detroit
	0	6/18/08	@ Minnesota
	0	8/17/07	@ New York
Overtime	0	7/30/09	@ Indiana*
Season	446	2002	
	NAL FO		
Game	8 8	8/3/06 8/15/99	vs. Los Angele vs. Washingto
	9	6/7/06	@ New York
	10	8/1/06	vs. New York
	10	9/17/04	vs. New York
Half	3	7/20/08	vs. New Tork vs. Chicago*
Quarter	0	6/10/08	@ Minnesota
	0	7/25/06	vs. Washingto
	0	6/7/06	@ New York
Overtime	0	7/6/07	@ Phoenix (20
	0	6/25/04	vs. Detroit
Season	530	2006	
STEAL	S		
Game	1	7/7/05	@ New York
	1	6/22/05	@ Seattle
	2	7/30/00	@ Portland
	3	7/17/09	@ San Antonio
	0	Many Times	
Half			
Quarter	0	Many Times	
		Many Times Many Times 2008	

TURNO				
Game	4	7/21/04		@ Detroit
	4	8/15/99		vs. Washington
5 8/2/09			@ Detroit	
	5	6/29/08		vs. Phoenix
	5	6/1/03		@ San Antonio
Half	0	8/2/09		@ Detroit
	0	6/29/08		vs. Phoenix
0	0	8/1/03		vs. Washington
Quarter Overtime	0 0	Many Times 9/4/09		vs. New York
overtime	0	7/6/04		vs. Indiana
	0	6/26/03		vs. Indiana (20T)
Season	434	2003		vo. malana (201)
Game	(ED :	SHOTS		
Half	0	Many Times Many Times		
Quarter	0	Many Times		
Overtime	-	Many Times		
Season	93	1999		
	0	PPONENT INDIV	VIDUAL	HIGHS
MINUT	res			
Game	53	Chasity Melvin	6/8/02	vs. Cleveland (30T)
	50	Merlakia Jones	6/8/02	
	47	Lindsey Harding		
	46	Jennifer Rizzotti		
	45	Swin Cash		
	45	Tamika Catchings	6/26/03	vs. Indiana
30-POI				
Game	44	Betty Lennox		
	36	Deanna Nolan		
	35	Diana Taurasi	6/16/06	
	34	Katie Smith		-
	32	Rebekkah Brunson		
	32	Katie Douglas	7/30/09	
	32 32	Diana Taurasi Lisa Leslie		
	32 32	Tamika Catchings		
	32 31	Candace Dupree		
	30	Penny Taylor		
	30	Tamika Catchings	9/19/04	
		0	5/15/04	. J. mulunu
TRIPL	E-DO	UBLES		
Total			Pla	yer Date
11 points	; 11 as	ssists; 10 rebounds	Deanna Nol	an 5/21/05
				@ Detroit
12 points	; 11 re	bounds; 10 blocks	Margo Dyo	
				@ Utah
DOUBL	E-D	OUBLES		
Career 1	fotal	Player		
	11	Cheryl Ford		
	9	Lisa Leslie		
	8	Natalie Williams		
	6	Chamique Holdsclaw		
	5	Tamika Catchings		
POINT	S			
Game	44	Betty Lennox	6/27/08	vs. Atlanta (OT)
	36	Deanna Nolan	7/24/07	vs. Detroit
	35	Diana Taurasi	6/16/06	@ Phoenix
	34	Katie Smith	7/10/03	
	32	Rebekkah Brunson	9/1/09	
Half	24	Diana Taurasi	6/16/06	
Quarter	18	Alana Beard Penny Taylor	8/14/07 6/8/02	@ Washington vs. Cleveland (30T)
Overtime	12	renny rayior	0/0/02	vs. dievelallu (JOT)

MADE	FIEI	LD GOALS		
	17	Betty Lennox	6/27/08	vs. Atlanta (OT)
	16	Deanna Nolan	7/24/07	vs. Detroit
	13	Rebekkah Brunson	9/1/09	@ Sacramento
	13	Tamika Catchings	8/7/02	@ Indiana
Half	10	Natalie Williams	7/10/99	vs. Utah
Quarter	7	Deanna Nolan	7/24/07	vs. Detroit
Overtime	4	Penny Taylor	6/8/02	vs. Cleveland (30T)
		L ATTEMPTS		
Game	32	Betty Lennox	6/27/08	vs. Atlanta (OT)
	24	Alana Beard	8/14/09	@ Washington (20T)
	24	Sophia Young	6/21/09	vs. San Antonio
	24 24	Lauren Jackson DeLisha Milton-Jones	7/11/07 8/19/07	@ Seattle vs. Washington
	24	Diana Taurasi	7/8/06	vs. Phoenix
	24	Ruthie Bolton	7/27/00	@ Sacramento
Half	20	Alana Beard	8/14/09	@ Washington (20T)
Quarter	11	Becky Hammon	7/17/09	@ San Antonio
Overtime	9	Penny Taylor	6/8/02	vs. Cleveland (30T)
		Attempts, All Made (mi		
	(8-8)	Kara Lawson	7/19/04	vs. Sacramento
	(5-5)	Nakia Sanford	6/6/09	vs. Washington
	(5-5)	Tully Bevilaqua	7/5/08 7/27/08	@ Indiana @ Weakington
	(5-5) (5-5)	Crystal Langhorne Cheryl Ford	7/8/03	@ Washington @ Detroit
	(5-5)	Chasity Melvin	6/27/01	vs. Cleveland
		Attempts, None Made	0/2//01	vs. oleveland
	0-10)	Nicole Powell	6/24/05	@ Sacramento
)-10)	Adrienne Goodson	6/7/01	@ Utah
	(0-8)	Marie Ferdinand	6/1/03	@ San Antonio
.000	(0-8)	Shalonda Enis	7/19/99	@ Washington
	(0-8)	Dominique Canty	7/12/99	vs. Detroit
.000	(0-8)	Edna Campbell	6/21/99	vs. Phoenix
FIELD	GOA	L PERCENTAGE		
Game (m	inimun	n 8 field goals made)		
	(8-8)	Kara Lawson	7/9/04	vs. Sacramento
	(8-9)	Latasha Byears	6/1/01	vs. Los Angeles
)-12)	Penny Taylor	8/19/03	@ Cleveland
)-12)	Jennifer Gillom	8/1/00	@ Phoenix
		EE-POINT FIELD		
Game	6 6	Katie Smith Tamika Catchings	7/22/04 7/3/02	vs. Minnesota vs. Indiana (OT)
	6	Nikki McCray	5/31/00	@ Washington
	5	Katie Smith	8/25/09	vs. Detroit*
Half	5	Nicole Powell	7/28/06	vs. Sacramento
Quarter	4	Shanna Crossley	5/23/07	@ San Antonio
	4	Shameka Christon	5/20/06	vs. New York
Overtime	2	Penny Taylor	6/8/02	vs. Cleveland (30T)
		INT FIELD GOAL		
Game	12	Betty Lennox	6/27/08	vs. Atlanta (OT)
	12 12	Ruthie Bolton Eva Nemcova	7/27/00 6/7/00	@ Sacramento @ Cleveland (OT)
	12	Diana Taurasi	6/29/08	vs. Phoenix
	11	Katie Douglas	5/27/08	vs. Indiana
	11	Sophia Witherspoon	7/22/02	@ Los Angeles
Half	9	Becky Hammon	7/17/09	@ San Antonio
Quarter	7	Becky Hammon	7/17/09	@ San Antonio
	7	Shanna Crossley	5/23/07	@ San Antonio
Overtime		Katie Smith	7/5/09	@ Detroit (OT)
	3	Penny Taylor	6/8/02	vs. Cleveland (30T)

THREE-POINT FIELD GOAL PERCENTAGE									
Game (minimum 4 three-point field goals made)									
1.000	(6-6)	Tamika Catchings	7/3/02	vs. Indiana					
1.000	(5-5)	Tully Bevilaqua	7/5/08	@ Indiana					
1.000	(5-5)	Becky Hammon	7/31/04	@ New York					
1.000	(5-5)	Kara Lawson	7/9/04	vs. Sacramento					
1.000	(4-4)	Dawn Staley	6/27/06	vs. Houston					
1.000	(4-4)	Mery Andrade	7/12/00	@ Cleveland					
1.000	(4-4)	Jennifer Azzi	8/21/99	@ Detroit					
Most Thi	ree-Po	int Field Goal Attempts,	None Mad	e					
.000	(0-7)	Rita Williams	7/3/02	vs. Indiana					
.000	(0-6)	Becky Hammon	9/3/04	vs. New York					
.000	(0-5)	Sidney Spencer	7/24/08	vs. Los Angeles*					
		E THROWS							
Game	13	Tamika Catchings	7/30/09	@ Indiana (OT)					
uanie	13	Monique Currie	9/13/08	vs. Washington					
	12	Chamique Holdsclaw	6/20/04	vs. Washington					
	12	Katie Smith	6/15/00	@ Minnesota					
	11	Nicky Anosike	8/7/09	@ Minnesota*					
Half	10	Diana Taurasi	6/16/06	@ Phoenix					
IIall	10	Tammy Sutton-Brown	7/12/02	vs. Charlotte					
Quarter	9	Diana Taurasi	6/16/06	@ Phoenix					
Overtim	-	Kiesha Brown	6/13/08	@ Los Angeles (OT)					
ovorann	4	Dominique Canty	5/31/07	@ Chicago					
	4	Kym Hampton	7/29/99	vs. New York					
CDEE	TUD	OW ATTEMPTS							
Game	15	Monique Currie	9/13/08	vs. Washington					
uanic	14	Shameka Christon	8/21/09	@ New York					
	14	Nicky Anosike	8/7/09	@ Minnesota					
	14	Tamika Catchings	7/30/09	@ Indiana (OT)					
	14	Nicole Ohlde	7/14/04	@ Minnesota					
	14	Tamika Catchings	8/25/03	@ Indiana					
	14	Natalie Williams	7/23/00	vs. Utah					
Half	12	Nicky Anosike	8/7/09	@ Minnesota					
	12	Tamika Catchings	8/25/03	@ Indiana					
Quarter	10	Diana Taurasi	6/16/06	@ Phoenix					
Overtim	e 5	Sandy Brondello	7/27/01	@ Miami					
FREE	THR	OW PERCENTAG	E						
Game (n	ninimu	m 10 free throws made)							
1.000 (1		Katie Smith	6/15/00	@ Minnesota					
1.000 (1	,	Sheryl Swoopes	7/15/05	vs. Houston					
1.000 (1	,	Sophia Young	9/11/08	@ San Antonio					
1.000 (1	,	Tangela Smith	7/21/02	@ Sacramento					
1.000 (1		Tammy Sutton-Brown	7/12/02	vs. Charlotte					

2

ON RECORD

Half

Quarter 8

Overtime 5

	1.000 (10 10/	rungeru erintin	1121102	Soundinento
	1.000 (10-10)	Tammy Sutton-Brown	7/12/02	vs. Charlotte
	1.000 (10-10)	Wendy Palmer-Daniel	8/18/99	vs. Detroit
	Most F	ree Thro	w Attempts, None Made		
	.000	(0-4)	Armintie Price	8/1/09	@ Chicago
OT)	.000	(0-4)	Tracy Reid	7/27/01	@ Miami
	.000	(0-2)	Crystal Smith	7/13/08	@ Washington*
	REBO	DUNDS	5		
	Game	21	Cheryl Ford	6/22/03	vs. Detroit (OT)
)		21	Lisa Leslie	7/22/02	@ Los Angeles
		18	Elena Baranova	8/20/05	vs. New York
		17	Erika deSouza	7/7/09	@ Atlanta
		17	Lauren Jackson	6/22/05	@ Seattle
		16	Crystal Langhorne	8/14/09	@ Washington (20T)

Erika deSouza

Marlies Askamp

Rhonda Mapp 6/24/00 vs. Charlotte

7/7/09 @ Atlanta

8/9/00 @ Miami (20T)

13

ConnecticutSun.com

*Most Recent

OFFEN	siv	E REBOUNDS		
Game	10	Marlies Askamp	8/9/00	@ Miami (20T)
	9	Janell Burse	6/9/06	vs. Seattle
	8	Tamika Williams	7/22/04	vs. Minnesota
	8	Tina Thompson	8/3/01	@ Houston
7		Cheryl Ford	8/2/09	@ Detroit*
Half	6	Cheryl Ford	6/15/07	vs. Detroit
	6	Janell Burse	6/9/06	vs. Seattle
	6	Natalie Williams	7/6/04	vs. Indiana (OT)
	6	Teana McKiver	6/28/03	@ Charlotte
Quarter	5	Erika deSouza	7/7/09	@ Atlanta
Overtime	3	Mery Andrade	6/8/02	vs. Cleveland (30T)
DEFEN	siv	E REBOUNDS		
Game	17	Elena Baranova	8/20/05	vs. New York
	17	Cheryl Ford	6/22/03	vs. Detroit (OT)
	16	Lisa Leslie	7/22/02	@ Los Angeles
	14	Sancho Lyttle	6/14/09	vs. Atlanta
	14	Lisa Leslie	6/14/04	@ Los Angeles
	13	Lauren Jackson	7/20/07	vs. Seattle
Half	10	Lisa Leslie	7/22/02	@ Los Angeles
Quarter	6	Erika deSouza	9/11/09	@ Atlanta*
Overtime	3	Kiesha Brown	6/13/08	@ Los Angeles (OT)
	3	Tammy Sutton-Brown	6/18/04	vs. Charlotte
ASSIS	rc			
Game	13	Ticha Penicheiro	7/27/00	@ Sacramento
uame	12	Ticha Penicheiro	8/8/02	vs. Sacramento
	11	Kiesha Brown	6/13/08	@ Los Angeles (OT)*
Half	9	Ticha Penicheiro	8/8/02	vs. Sacramento
Quarter	6	Brooke Wyckoff	5/31/07	@ Chicago (OT)
Overtime	3	Kiesha Brown	6/13/08	@ Los Angeles (OT)
				U
Career	3	FICATIONS Chasity Melvin		
Lareer	3 3	Natalie Williams		
	2	Tamika Catchings		
	2	Tonya Edwards		
	2	Jennifer Rizzotti		
	2	Plenette Pierson		
STEAL: Game	S 8	Tamika Catchings	7/13/05	@ Indiana
uame	7	Rushia Brown	6/7/00	@ Cleveland (OT)
	6	Angel McCoughtry	9/11/09	@ Atlanta*
Half	5	Tamika Catchings	8/9//06	@ Indiana
пан	5	Tamika Catchings	7/13/05	@ Indiana @ Indiana
	5	Debbie Black	8/11/01	vs. Miami
Quarter	3	Scholanda Robinson	9/1/09	@ Sacramento*
Overtime	2	Debbie Black	8/9/00	@ Miami (20T)
			0/0/00	@ IIIdiiii (201)
TURNO				
Game	9	Nikki Teasley	6/14/04	@ Los Angeles (OT)
	8	Chamique Holdsclaw	6/30/04	vs. Washington
	8	DeLisha Milton-Jones	6/14/04	@ Los Angeles (OT)
	8	Janeth Arcain	7/18/01	vs. Houston
	8	Sheri Sam	7/10/01	vs. Miami (OT)
Half	6	Sylvia Folwes	7/20/08	vs. Chicago
	6	Janeth Arcain	7/18/01	
Quarter Quartima	4	Ticha Penicheiro	9/1/09	@ Sacramento*
Overtime	3	Sheri Sam	7/10/01	vs. Miami
BLOCK				
Game	10	Margo Dydek	6/7/01	@ Utah
	7	Margo Dydek	6/13/00	@ Utah
	5	Nicole Ohlde	7/22/04	vs. Minnesota
	5	Lauren Jackson	6/11/04	@ Seattle
	5	Vicky Bullett	7/24/01	vs. Washington
	5	Elena Baranova	7/10/01	vs. Miami (OT)

Half	6	Margo Dydek	6/7/0	1 @ Utah
Quarter	3	Tammy Sutton-Brown	7/2/0	
Overtime	3	Crystal Robinson	7/29/9	9 vs. New York
		OPPONENT TE	АМ Н	IGHS
POINT	s			
Game	111	7/6/07		@ Phoenix (20T)
	103	6/5/03		@ Detroit
	102	6/18/08		@ Phoenix
	101	6/27/08		vs. Atlanta (OT)
	99	6/8/02		vs. Cleveland (30T)
Half	57	7/7/05		@ New York
Quarter	34	6/17/07		vs. Chicago
Overtime	28	6/8/02		vs. Cleveland (30T)
Season 2		2009		
		LD GOALS		@ Pl
Game	43 38	7/6/07		@ Phoenix (20T)
	38	6/27/08 6/13/08		vs. Atlanta (OT) @ Los Angeles (OT)
	38	5/26/07		vs. Los Angeles
	38	8/13/06		@ Detroit
	38	5/31/00		@ Washington
Half	23	9/11/09		@ Atlanta
	23	5/26/07		vs. Los Angeles
	23	6/25/06		@ Washington
Quarter	14	7/28/09		vs. Phoenix
	14	5/26/07		vs. Los Angeles
Overtime	8	6/8/02		vs. Cleveland (30T)
Season	976	2007		
FIELD	GOA	L ATTEMPTS		
Game	96	7/6/07		@ Phoenix (20T)
	91	6/27/08		vs. Atlanta (OT)
	82	5/26/07		vs. Los Angeles
	80 80	8/30/09 7/22/06		@ Los Angeles @ San Antonio
	80 79	5/31/07		@ Chicago (OT)*
Half	48	8/30/09		@ Los Angeles
Quarter	26	8/30/09		@ Los Angeles
Overtime	18	6/8/02		vs. Cleveland (30T)
Season 2	,357	2006		
FIELD	GOA	L PERCENTAGE		
Game	.621 ((36-58) 7/1/03		@ New York
		(35-58) 7/17/02		@ Charlotte
		(30-50) 8/10/01		@ New York
		(29-51) 8/1/00		@ Phoenix
C		(38-67) 5/31/00 806-1,831) 2001		@ Washington
		, .		
		EE-POINT FIELI) GOA	
Game	14 12	6/27/08 8/20/05		vs. Atlanta (OT) vs. New York
	12	7/12/00		@ Cleveland (OT)
	10	7/15/08		vs. New York
	10	6/26/03		vs. Indiana (20T)
	10	7/17/02		@ Charlotte
	10	8/20/99		@ Minnesota (OT)
	10	6/21/99		vs. Phoenix
Half	8	6/27/08		vs. Atlanta (OT)
	8	8/12/03		vs. New York
Quarter	5	7/5/08		@ Indiana
	5	6/29/08		vs. Phoenix
	5	6/27/08		vs. Atlanta (OT)
0	5	5/20/06		vs. New York
Overtime Season	4 172	6/8/02		vs. Cleveland (30T)
3003011	1/2	2003		

	THREE	-POINT FI	ELD GOAL AT	TEMPTS
	Game		6/27/08	vs. Atlanta (OT)
		29	6/21/99	vs. Phoenix
		28	7/23/03	vs. Minnesota
		28	8/20/99	@ Minnesota (OT)
		27	6/5/01	@ Detroit
	Half	27 17	6/7/00 7/17/09	@ Cleveland (OT) @ San Antonio
	пан	17	6/21/99	vs. Phoenix
	Quarter	10	6/27/08	vs. Atlanta (OT)
		10	7/20/06	vs. Chicago
)	Overtime	7	6/8/02	vs. Cleveland (30T)
	Season	536	2003	
)	THREE	-POINT FI	ELD GOAL PE	RCENTAGE
	Game	.833 (5-6)	8/21/99	@ Detroit
		.750 (9-12)	7/9/04	vs. Sacramento
		.727 (8-11)	8/25/09	vs. Detroit
		.667 (4-6) .643 (9-14)	6/30/04 8/11/06	vs. Washington vs. Indiana
)		.625 (5-8)	8/13/06	@ Detroit
		.625 (5-8)	6/12/99	@ Utah
	Season	.378 (145-384)	2004	
	MADE	FREE THR	OWC	
	Game	33	8/29/09	@ Phoenix
	aamo	33	7/12/02	vs. Charlotte
		33	6/7/01	@ Utah
		31	7/30/09	@ Indiana (OT)
)		30	6/5/03	@ Detroit
		29	6/1/02	@ Washington
	Half	21	7/12/02	vs. Charlotte
	Quarter	15 15	6/17/07 6/16/06	vs. Chicago @ Phoenix
	Overtime	8	6/8/02	vs. Cleveland (30T)
	Season	591	2009	V3. 010VCIAIIU (301)
	FREE 1	THROW AT	TEMPTS	
	Game	44	7/12/02	vs. Charlotte
		40	8/29/09	@ Phoenix
		40	6/7/01	@ Utah
)		37	6/16/06	@ Phoenix
		37	6/1/02	@ Washington
	Half	37 30	6/17/99 6/16/06	@ Detroit @ Phoenix
	Quarter	23	6/16/06	@ Phoenix
	Overtime		6/8/02	vs. Cleveland (30T)*
	Season	746	2009	
	FREE 1	HROW PE	RCENTAGE	
		MUM 10 M/		
		1.000 (16-16)	8/30/09	@ Los Angeles
		1.000 (15-15)	7/15/08	vs. New York
		1.000 (12-12)	6/12/04	@ Sacramento
		1.000 (11-11)	6/28/05 8/3/03	vs. Sacramento vs. Indiana
		1.000 (11-11) .957 (22-23)	6/18/08	@ Phoenix
		.957 (22-23)	6/15/00	@ Minnesota
	Season	.792 (591-746)	2009	
	REBOU	INDS		
	Game	51	8/3/01	@ Houston
		50	5/27/06	vs. Detroit (OT)
		49	7/11/09	vs. Detroit (OT)
		48	5/27/08	vs. Indiana
		48	6/22/03	vs. Detroit (OT)
	11-14	47	9/11/09	@ Atlanta*
)	Half Quarter	30 17	8/3/01 7/5/09	@ Houston @ Detroit
	Overtime		6/8/02	vs. Cleveland (30T)
	Season 1		2009	
		, .		

	OFFEN	envi	REBOUNDS	
	Game	22	8/3/01	@ Houston
	uanic	21	6/18/05	vs. Detroit
		20	6/17/06	@ Los Angeles
τ.		20		
T)		20	7/30/02	@ Washington
-,			6/30/00	@ Miami
)	11.14	20	6/19/99	vs. Washington
	Half	14	8/3/01	@ Houston
	Quarter	8	8/7/09	@ Minnesota
	0	8	6/27/06	vs. Houston
	Overtime	5	6/8/02	vs. Cleveland (30T)
DT)	Season	368	2006	
	DEFEN	SIV	E REBOUNDS	
	Game	39	6/1/03	@ San Antonio
		37	8/25/09	vs. Detroit
		37	7/11/09	vs. Detroit (OT)
		37	6/10/07	vs. Detroit
		36	7/28/09	vs. Phoenix*
	Half	23	7/28/09	vs. Phoenix
	Quarter	14	6/10/07	vs. Detroit
	Overtime	7	7/13/08	@ Los Angeles
		7	6/8/02	vs. Cleveland (30T)
	Season	945	2009	
	ASSIS	me		
			7/17/00	@ Charlette
	Game	30	7/17/02	@ Charlotte
		29	7/1/03	@ New York
		28	5/31/00	@ Washington
		26	8/30/09	@ Los Angeles
		26	6/13/08	@ Los Angeles (OT)
	11-16	26	7/22/02	@ Los Angeles
	Half	18	5/31/07	@ Chicago (OT)
	Quarter	10	6/14/09	vs. Atlanta
DT)	0	10	5/31/07	@ Chicago (OT)
	Overtime	5 5	6/26/03 6/8/02	vs. Indiana (20T)
	Coccor	5 581	2007	vs. Cleveland (30T)
	Season	J01	2007	
	PERSO	NAL	FOULS	
	Game	34	6/27/08	vs. Atlanta (OT)
		34	8/18/99	vs. Detroit
		33	9/19/04	vs. Indiana
		32	6/8/02	vs. Cleveland
		31	6/25/05	@ Phoenix
	Half	22	9/19/04	vs. Indiana
OT)*	Quarter	11	6/10/07	vs. Detroit
		11	7/6/06	vs. Charlotte
	Overtime	11	6/27/08	vs. Atlanta (OT)
	Season	703	2008	
	STEAI	C		
	Game	19	7/13/05	@ Indiana
	uanie	19	7/17/99	vs. Sacramento
		17	7/15/06	@ Sacramento
		17	8/27/05	@ Charlotte
		17	8/6/05	@ Indiana
		17	6/7/00	@ Cleveland (OT)
	Half	13	8/6/05	@ Indiana
	11011	13	7/13/05	@ Indiana
	Quarter	15 6	7/7/09	@ Atlanta*
	Overtime		6/7/00	@ Cleveland
	Season	298	2001	S OFFICIATIO
	0003011	200	2001	
				_ \

GUL

2

2

TURNO						r field <mark>go</mark> a		REBOUNDS			TURNOVERS		
Game	26	6/14/04	@ Los Angeles (OT)			8/14/09	@ Washington (20T)	Game 13	8/11/01	vs. Miami	Game 4	7/7/05	@ New York
	26	5/30/02	vs. Detroit		0	8/9/09	vs. Washington	18	9/15/04	@ Charlotte	5	6/22/06	vs. Minnesota
	25	7/8/02	vs. Washington		0	9/5/08	vs. Chicago	19	6/15/99	vs. Los Angeles	7	7/18/08	@ Chicago
	25	7/24/01	vs. Washington		0	8/18/05	vs. Charlotte	20	9/17/04	vs. New York	7	7/26/03	vs. Charlotte
	25	7/10/01	vs. Miami (OT)			7/30/05	vs. Detroit	20	6/9/01	vs. Charlotte	8	8/1/09	@ Chicago*
Half	16	5/30/02	vs. Detroit		•	7/15/05		Half 4	8/11/01	vs. Miami	Half 1	6/22/06	vs. Minnesota*
1411				1			vs. Houston				I Contraction of the second		vs. Willinesold
	16	6/1/01	vs. Los Angeles	1		6/25/04	vs. Detroit (OT)	Quarter 2	5/31/07	@ Chicago	Quarter 0	Many Times	
luarter	9	8/25/09	vs. Detroit*	1	0	8/6/00	vs. Detroit	Overtime 1	6/27/08	vs. Atlanta (OT)	Overtime 0	Many Times	
Overtime	4	7/12/07	@ Sacramento	Half	0 Mai	ny Times		Season 975	2001		Season 425	2005	
	4	6/8/02	vs. Cleveland (30T)	Quarter	0 Mai	ny Times							
Season	549	2009		Overtime		ny Times		OFFENSIVE			BLOCKED SHO	TS	
outon	0.00	2000		Season 12		2005		Game 1	5/22/04	vs. Phoenix	Game 0	Many Times	
BLOCK	ED SHOTS			3043011 124	L	2003		1	8/11/01	vs. Miami	Half 0	Many Times	
Game	10	7/10/01	vs. Miami (OT)	THREE-P	OINT FIELD	GOAL ATT	EMPTS	2	7/15/08	vs. New York	Quarter 0	Many Times	
	10	6/7/01	@ Utah	Game	2	7/30/05	vs. Detroit	3	9/7/08	vs. San Antonio	Overtime 0	Many Times	
	9	8/30/09	@ Los Angeles			9/12/04	vs. Seattle	3	5/27/04	vs. Los Angeles	Season 79	2005	
	8	7/2/09	vs. Indiana*			6/20/08	@ Sacramento	2	8/1/01	vs. Portland		2000	
1	-							3					
Half	7	7/22/04	vs. Minnesota	1		6/15/07	@ Detroit	3	8/15/99	vs. Washington			
	/	6/26/02	@ Portland	-		8/18/05	vs. Charlotte	Half 0	Many Times				
Quarter	5	6/10/08	@ Minnesota	-		7/15/05	vs. Houston	Quarter 0	Many Times				
Overtime	3	7/29/99	vs. New York	Half	0 Mai	ny Times		Overtime 0	Many Times				
Season	125	2009		Quarter		ny Times		Season 306	2004				
				Overtime		ny Times							
	OPPOI	IENT TEAM	LOWS	Season 384		2004		DEFENSIVE					
/	OFFOI		LOWS			2001		Game 10	6/9/01	vs. Charlotte			
POINTS	5			THREE-P	OINT FIELD	GOAL PERC	CENTAGE	11	9/15/04	@ Charlotte			
	43	9/3/04	vs. New York	Game .0	000 (0-14)	8/9/09	vs. Washington	11	7/19/03	@ Phoenix			
uumo	47	8/26/05	vs. Washington			8/14/09	@ Washington (20T)	12	8/11/01	vs. Miami			
	47					6/25/04	vs. Detroit (OT)	13	9/17/04	vs. New York*			
		8/1/03	vs. Washington		.000 (0-6)	8/6/00	vs. Detroit	Half 2	9/13/08	vs. Washington			
	49	7/21/01	vs. Minnesota										
	50	6/24/05	@ Sacramento		.000 (0-5)	9/5/08	vs. Chicago	Quarter 0	9/13/08	vs. Washington			
Half	17	7/20/07	vs. Seattle			8/18/05	vs. Charlotte	Overtime 0	5/31/07	@ Chicago			
Quarter	4	8/3/06	vs. Los Angeles			7/15/05	vs. Houston	Season 659	2001				
Overtime	5	7/28/02	@ Cleveland		.000 (0-2)	7/30/05	vs. Detroit	a contorne					
Season 2,	205	2001		Season .305	5 (122-400)	2005		ASSISTS	0.004.005				
								Game 4	6/24/05	@ Sacramento			
MADE I	FIELD GOAL	S			REE THROW			5	7/19/99	@ Washington			
Game	16	7/12/02	vs. Charlotte	Game	2	6/24/03	@ Washington	6	6/21/02	@ Detroit			
	16	6/21/02	@ Detroit		3	8/1/06	vs. New York	6	6/15/00	@ Minnesota			
	16	7/21/01	vs. Minnesota		4	6/22/06	vs. Minnesota*	7	96/21/09	vs. San Antonio*			
	16	7/19/99	@ Washington	Half (0 Mai	ny Times		Half 1	6/24/05	@ Sacramento			
		8/13/09		Quarter		ny Times		1	6/21/02	@ Detroit			
	17		vs. Seattle*	Overtime		8/21/09	@ Now York*	Quarter 0	9/11/09	@ Atlanta*			
Half	6	8/13/09	vs. Seattle				@ New York*			@ Atlalita			
	6	8/12/03	vs. New York	Season 35	8	2006		Overtime 1	Many Times				
Quarter	1	8/9/06	@ Indiana	FRFF TH	ROW ATTEN	MPTS		Season 495	2005				
Overtime	1	7/28/02	@ Cleveland			6/24/03	@ Washington	PERSONAL F					
Season	804	2002					@ Washington			the Herry Con-			
						9/17/04	vs. New York	Game 8	7/18/01	vs. Houston			
FIELD C	GOAL ATTE	MPTS			0	8/1/06	vs. New York	9	8/17/07	@ New York			
Game	45	7/8/02	vs. Washington	1		6/22/06	vs. Minnesota	9	7/22/06	@ San Antonio			
	45	8/11/01	vs. Miami	1	5	6/22/99	@ Cleveland	10	6/21/09	vs. San Antonio*			
	46	8/23/05	vs. Indiana	Half		8/19/09	vs. New York	Half 3	8/1/09	@ Chicago*			
	46	7/12/02	vs. Charlotte	1 C C C C C C C C C C C C C C C C C C C		7/20/08	vs. Chicago	Quarter 0	9/1/09	@ Sacramento*			
						8/20/05	vs. New York	Overtime 1	8/21/09	@ New York*			
	47	9/1/04	@ Charlotte			9/17/04	vs. New York	Season 600	2001				
Half	19	8/11/01	vs. Miami	1			VS. NEW TOTK	Season 000	2001				
Quarter	9	7/2/09	@ Indiana	Quarter		ny Times		STEALS					
	9	7/13/08	@ Washington	Overtime (0	8/14/09	@ Washington (20T)*	Game 0	6/1/03	@ San Antonio			
Overtime	4	7/30/09	@ Indiana (OT)	Season 49	5	2000		1					
Season 1,	831	2001						1	8/2/09	@ Detroit*			
					ROW PERCE			Half 0	Many Times				
	30AL PERCH				100 (4-10)	7/9/00	@ Detroit	Quarter 0	Many Times				
Game .	.254 (16-63)	7/21/01	vs. Minnesota	.4	55 (5-11)	6/27/06	vs. Houston	Overtime 0	Many Times				
	.280 (21-75)	8/27/05	@ Charlotte	.4	55 (5-11)	7/22/05	vs. Charlotte	Season 239	2004				
	.281 (16-57)	7/19/99	@ Washington			6/30/04	vs. Washington						
	.281 (10-57)	7/19/09	vs. Indiana			5/27/08	vs. Indiana						
				Season .70		1999	vo. marana						N
	.291 (16-55)	6/21/02	@ Detroit	3643011 ./0	0 (401-000)	1333							
		8/26/05	vs. Washington	1									
	.292 (19-65)			1.									
	.292 (19-65) 398 (835-2,100)	2005											

REGULAR SEASON RECORDS

2010 Media Guide | 78

*Most Recent ConnecticutSun.com

MOHEGAN SUN ARENA RECORDS

CONNECTICUT SUN INDIVIDUAL HIGHS RECORD AT MOHEGAN SUN ARENA Avg. W-L

.588

10-7

2004	10-7	.588	
2005	14-3	.824	
2006	14-3	.824	
2007	8-9	.470	
2008	13-4	.764	
2009	12-5	.705	
Total	81-38	.681	
Longest Win	ning Streak	11	9/19/04-7/28/05
Longest Los	ing Streak	5	6/10/07-6/26/07
Largest Mar	gin Of Victor	y at MSA	
34 (81-4)	7)	8/26/05	vs. Washington
Largest Mar	gin of Defea	t at MSA	
29 (75-4)		5/27/08	vs. Indiana
Largest Lea	d at Halftime		
25 (49-24		8/4/07	vs. Indiana
Largest Defi	,		
22 (46-24		5/27/08	vs. Indiana
		ne Overcome to Wi 7/8/06	vs. Phoenix
17 (Trailed: 4 (Won: 82-7)	,	//8/06	vs. Pridenix
(10011: 02-7	,,		
DOUBLE	-DOUBLE	S	
Career Tot	al	Player	
		Player iams-Franklin	
	0 Taj McWill 9	iams-Franklin Asjha Jones	
	0 Taj McWill 9	iams-Franklin	
	10 Taj McWill 9 4 Lir	iams-Franklin Asjha Jones	

POINTS

2003

Game	33	Lindsay Whalen	7/24/07	vs. Detroit
Half	23	Nykesha Sales	8/12/03	vs. New York
Quarter	14	Katie Douglas	6/29/07	vs. Indiana
Overtime	8	Asjha Jones	6/27/08	vs. Atlanta
		Taj McWilliams-Franklin	6/26/03	vs. Indiana (20T)

FIELD GOALS MADE

Game	13	Asjha Jones	7/22/09	vs. Sacramento
	13	Asjha Jones	6/27/08	vs. Atlanta
	13	Lindsay Whalen	7/24/07	vs. Detroit
Half	10	Asjha Jones	7/22/09	vs. Sacramento
Quarter	6	Asjha Jones	7/22/09	vs. Sacramento
	6	Asjha Jones	6/27/08	vs. Atlanta
	6	Asjha Jones	8/7/07	vs. Sacramento
Overtime	4	Taj McWilliams-Franklin	6/26/03	vs. Indiana (20T)

FIELD GOAL ATTEMPTS

22	Asjha Jones	7/22/09	vs. Sacramento
14	Nykesha Sales	8/12/03	vs. New York
10	Asjha Jones	6/30/06	vs. Detroit
7	Shannon Johnson	6/26/03	vs. Indiana (20T)
	14	14 Nykesha Sales 10 Asjha Jones	14 Nykesha Sales 8/12/03 10 Asjha Jones 6/30/06

FIELD GOAL PERCENTAGE (MINIMUM SIX FIELD GOALS MADE) Game .857 (6-7) Lindsay Whalen 6/30/05 vs. Minnesota .857 (6-7) Margo Dydek 6/4/05 vs. San Antonio THREE-POINT FIELD GOALS MADE Game 6 Anete Jekabsone-Zogota 9/4/09 vs. New York (OT) 6 Jamie Carey 7/15/08 vs. New York 6 Katie Douglas 5/25/04 vs. Houston 6 Katie Douglas 6/26/03 vs. Indiana (20T) Katie Douglas 6/26/03 vs. Indiana (20T) Half 5 Quarter 2 Kiesha Brown 9/13/09 vs. Indiana * Amber Holt 9/4/09 vs. New York (OT) Overtime 1 1 Anete Jekabsone-Zogota 9/4/09 vs. New York (OT) Nykesha Sales 7/6/04 vs. Indiana (OT) 1 THREE-POINT FIELD GOAL ATTEMPTS 11 Anete Jekabsone-Zogota 9/4/09 vs. New York (OT) Game 11 Katie Douglas 7/28/06 vs. Sacramento Half 8 Barbara Turner 5/24/08 vs. Sacramento Katie Douglas 6/25/04 vs. Detroit (OT) 8 Quarter 6 Barbara Turner 5/24/08 vs. Sacramento Overtime 2 Anete Jekabsone-Zogota 9/4/09 vs. New York (OT) 2 Shannon Johnson 6/26/03 vs. Indiana (20T) THREE-POINT FIELD GOAL PERCENTAGE (MINIMUM FOUR FIELD GOALS MADE) Game 1.000 (4-4) Lindsay Whalen 7/26/05 vs. Indiana 1.000 (4-4) Katie Douglas 7/24/04 vs. San Antonio MADE FREE THROWS Lindsay Whalen 7/6/06 vs. Charlotte Game 12 12 Katie Douglas 8/9/05 vs. Los Angeles Half 11 Tai McWilliams-Franklin 7/30/05 vs. Detroit Quarter 9 Katie Douglas 6/29/07 vs. Indiana Overtime 4 Ketia Swanier 6/27/08 vs. Atlanta 4 Tamika Whitmore 6/27/08 vs. Atlanta FREE THROW ATTEMPTS Game 14 Katie Douglas 8/9/05 vs. Los Angeles 14 Shannon Johnson 7/23/03 vs. Minnesota 14 Tai McWilliams-Franklin 6/22/03 vs. Detroit (OT) Half 12 Taj McWilliams-Franklin 7/30/05 vs. Detroit Quarter 10 Katie Douglas 6/29/07 vs. Indiana Overtime 5 Tamika Whitmore 6/27/08 vs. Atlanta FREE THROW PERCENTAGE (MINIMUM NINE FREE THROWS MADE) Game1.000 (10-10) Lindsay Whalen 7/22/09 vs. Sacramento 1.000 (12-12) Lindsay Whalen 7/6/06 vs. Charlotte REBOUNDS Game 15 Taj McWilliams-Franklin 6/3/06 vs. Charlotte Half 11 Asjha Jones 7/8/06 vs. Phoenix Quarter 8 Asjha Jones 7/8/06 vs. Phoenix Lindsay Whalen 6/27/08 vs. Atlanta Overtime 4 OFFENSIVE REBOUNDS Game 6 Asjha Jones 7/20/08 vs. Chicago * Half 6 Jessie Hicks 7/17/03 vs. Seattle Quarter 4 Le'Coe Willingham 7/26/07 vs. New York

Asjha Jones 7/11/09 vs. Detroit

Asjha Jones 6/27/08 vs. Atlanta

Overtime 2

2

DECEN	CIL	REBOUNDS		
Game	12		7/00/05	un Indiana
Half	12 9	Margo Dydek	7/26/05	vs. Indiana vs. Indiana
	-	Margo Dydek		
Quarter	6	Margo Dydek	6/29/07	vs. Indiana
	6	Lindsay Whalen	6/17/07	vs. Chicago
• •	6	Margo Dydek	8/1/06	vs. New York
Overtime	3	Lindsay Whalen	6/27/08	vs. Atlanta
ASSIS	TS			
Game	10	Lindsay Whalen	6/20/07	vs. New York
	10	Lindsay Whalen	7/6/04	vs. Indiana (OT)
	10	Lindsay Whalen	6/25/04	vs. Detroit (OT)
	10	Shannon Johnson	6/18/03	vs. Cleveland
Half	7	Shannon Johnson	7/4/03	vs. Sacramento
Quarter	6	Lindsay Whalen	6/24/08	vs. Detroit
Overtime	3	Amber Holt	9/4/09	vs. New York (OT)
	-			
STEAL				a
Game	6	Nykesha Sales	9/12/04	vs. Seattle
	6	Nykesha Sales	5/22/04	vs. Phoenix
Half	5	Nykesha Sales	5/22/04	vs. Phoenix
Quarter	3	Lindsay Whalen		vs. Washington*
Overtime	2	Nykesha Sales	6/25/04	vs. Detroit
TURNO	VER	s		
Game	7	Sandrine Gruda	8/22/09	vs. Minnesota
	7	Tamika Whitmore	6/24/08	vs. Detroit
Half	5	Sandrine Gruda	8/22/09	vs. Minnesota
	5	Nykesha Sales	9/12/04	vs. Seattle
Quarter	4	Sandrine Gruda	8/22/09	vs. Minnesota
	4	Katie Douglas	6/24/08	vs. Detroit
Overtime	2	Lindsay Whalen	6/25/04	vs. Detroit
BLOCK			0.10.05	
Game	9	Margo Dydek	6/4/05	vs. San Antonio
Game Half	9 7	Margo Dydek Margo Dydek	6/4/05	vs. San Antonio
Game	9 7 4	Margo Dydek Margo Dydek Sandrine Gruda	6/4/05 8/19/09	vs. San Antonio vs. New York
Game Half Quarter	9 7 4 4	Margo Dydek Margo Dydek Sandrine Gruda Margo Dydek	6/4/05 8/19/09 6/30/06	vs. San Antonio vs. New York vs. Detroit
Game Half	9 7 4	Margo Dydek Margo Dydek Sandrine Gruda	6/4/05 8/19/09	vs. San Antonio vs. New York
Game Half Quarter	9 7 4 4 1	Margo Dydek Margo Dydek Sandrine Gruda Margo Dydek	6/4/05 8/19/09 6/30/06	vs. San Antonio vs. New York vs. Detroit
Game Half Quarter Overtime	9 7 4 4 1	Margo Dydek Margo Dydek Sandrine Gruda Margo Dydek Asjha Jones	6/4/05 8/19/09 6/30/06	vs. San Antonio vs. New York vs. Detroit
Game Half Quarter Overtime MINUT	9 7 4 4 1 TES	Margo Dydek Margo Dydek Sandrine Gruda Margo Dydek	6/4/05 8/19/09 6/30/06 5/27/06	vs. San Antonio vs. New York vs. Detroit vs. Detroit
Game Half Quarter Overtime MINUT	9 7 4 1 TES 45	Margo Dydek Margo Dydek Sandrine Gruda Margo Dydek Asjha Jones Katie Douglas	6/4/05 8/19/09 6/30/06 5/27/06 6/26/03	vs. San Antonio vs. New York vs. Detroit vs. Detroit vs. Indiana (20T)
Game Half Quarter Overtime MINUT Game	9 7 4 1 TES 45 CON	Margo Dydek Margo Dydek Sandrine Gruda Margo Dydek Asjha Jones	6/4/05 8/19/09 6/30/06 5/27/06 6/26/03	vs. San Antonio vs. New York vs. Detroit vs. Detroit vs. Indiana (20T)
Game Half Quarter Overtime MINUT Game	9 7 4 4 1 TES 45 CON	Margo Dydek Margo Dydek Sandrine Gruda Margo Dydek Asjha Jones Katie Douglas INECTICUT SUI	6/4/05 8/19/09 6/30/06 5/27/06 6/26/03 N TEAM	vs. San Antonio vs. New York vs. Detroit vs. Detroit vs. Indiana (20T)
Game Half Quarter Overtime MINUT Game	9 7 4 4 1 TES 45 CON S 10	Margo Dydek Margo Dydek Sandrine Gruda Margo Dydek Asjha Jones Katie Douglas INECTICUT SUI	6/4/05 8/19/09 6/30/06 5/27/06 6/26/03	vs. San Antonio vs. New York vs. Detroit vs. Detroit vs. Indiana (20T) I HIGHS vs. Atlanta (0T)
Game Half Quarter Overtime MINUT Game	9 7 4 4 1 TES 45 CON S 10 100	Margo Dydek Margo Dydek Sandrine Gruda Margo Dydek Asjha Jones Katie Douglas INECTICUT SUJ 9 6/27/08 0 5/17/08	6/4/05 8/19/09 6/30/06 5/27/06 6/26/03	vs. San Antonio vs. New York vs. Detroit vs. Indiana (20T) HICHIS vs. Atlanta (0T) vs. Atlanta
Game Half Quarter Overtime MINUT Game POINT: Game Half	9 7 4 1 TES 45 CON S 10 10 5	Margo Dydek Margo Dydek Sandrine Gruda Margo Dydek Asjha Jones Katie Douglas INECTICUT SUJ 9 6/27/08 0 5/17/08 6 6/3/06	6/4/05 8/19/09 6/30/06 5/27/06 6/26/03 N TEAM	vs. San Antonio vs. New York vs. Detroit vs. Detroit vs. Indiana (20T) I HICHLS vs. Atlanta (0T) vs. Atlanta vs. Charlotte
Game Half Quarter Overtime MINUT Game	9 7 4 4 1 TES 45 CON S 10 100 5 3.3	Margo Dydek Margo Dydek Sandrine Gruda Margo Dydek Asjha Jones Katie Douglas INECTICUT SUI 9 6/27/08 0 5/17/08 6 6/3/06 2 8/9/09	6/4/05 8/19/09 6/30/06 5/27/06 6/26/03	vs. San Antonio vs. New York vs. Detroit vs. Detroit vs. Indiana (20T) I HIGHLS vs. Atlanta (0T) vs. Atlanta vs. Charlotte vs. Washington
Game Half Quarter Overtime MINUT Game POINT: Game Half Quarter	9 7 4 4 1 TES 45 CON S 10 100 5 3.3 3.3	Margo Dydek Margo Dydek Sandrine Gruda Margo Dydek Asjha Jones Katie Douglas INECTICUT SUI 9 6/27/08 0 5/17/08 6 6/3/06 2 8/9/09 2 5/17/08	6/4/05 8/19/09 6/30/06 5/27/06 6/26/03	vs. San Antonio vs. New York vs. Detroit vs. Detroit vs. Indiana (20T) IHIGHS vs. Atlanta (0T) vs. Atlanta vs. Charlotte vs. Washington vs. Atlanta
Game Half Quarter Overtime MINUT Game POINT: Game Half	9 7 4 4 1 TES 45 CON S 10 100 5 3.3	Margo Dydek Margo Dydek Sandrine Gruda Margo Dydek Asjha Jones Katie Douglas INECTICUT SUI 9 6/27/08 0 5/17/08 6 6/3/06 2 8/9/09 2 5/17/08	6/4/05 8/19/09 6/30/06 5/27/06 6/26/03	vs. San Antonio vs. New York vs. Detroit vs. Detroit vs. Indiana (20T) I HIGHLS vs. Atlanta (0T) vs. Atlanta vs. Charlotte vs. Washington
Game Half Quarter Overtime MINUT Game POINT: Game Half Quarter Overtime	9 7 4 1 TES 45 CON S 10 100 5 3.3 3.2	Margo Dydek Margo Dydek Sandrine Gruda Margo Dydek Asjha Jones Katie Douglas INECTICUT SUI 9 6/27/08 0 5/17/08 6 6/3/06 2 8/9/09 2 5/17/08	6/4/05 8/19/09 6/30/06 5/27/06 6/26/03	vs. San Antonio vs. New York vs. Detroit vs. Detroit vs. Indiana (20T) IHIGHS vs. Atlanta (0T) vs. Atlanta vs. Charlotte vs. Washington vs. Atlanta
Game Half Quarter Overtime MINUT Game POINT: Game Half Quarter Overtime	9 7 4 1 TES 45 CON S 10 100 5 3.3 3.2	Margo Dydek Margo Dydek Sandrine Gruda Margo Dydek Asjha Jones Katie Douglas INECTICUT SUI 9 6/27/08 0 5/17/08 6 6/3/10/2 2 5/17/08 0 6/27/08 S MADE	6/4/05 8/19/09 6/30/06 5/27/06 6/26/03	vs. San Antonio vs. New York vs. Detroit vs. Detroit vs. Indiana (20T) IHIGHS vs. Atlanta (0T) vs. Atlanta vs. Charlotte vs. Washington vs. Atlanta
Game Half Quarter Overtime MINUT Game POINT: Game Half Quarter Overtime FIELD	9 7 4 1 TES 45 CON S 10 100 5 3.3 20 GOAL	Margo Dydek Margo Dydek Sandrine Gruda Margo Dydek Asjha Jones Katie Douglas INECTICUT SUI 9 6/27/08 0 5/17/08 6 6/306 2 5/17/08 0 6/27/08 0 6/27/08 0 6/27/08 7 5/17/08	6/4/05 8/19/09 6/30/06 5/27/06 6/26/03 N TEAM	vs. San Antonio vs. New York vs. Detroit vs. Detroit vs. Indiana (20T) HIGHS vs. Atlanta (0T) vs. Atlanta vs. Charlotte vs. Washington vs. Atlanta vs. Atlanta
Game Half Quarter Overtime MINUT Game POINT: Game Half Quarter Overtime FIELD Game	9 7 4 4 1 1 VES 45 CON 5 3.3 2 2 GOAL 3 2 2 1.1	Margo Dydek Margo Dydek Sandrine Gruda Margo Dydek Asjha Jones Katie Douglas INECTICUT SUI 9 6/27/08 0 5/17/08 6 6/3/06 2 8/9/09 2 5/17/08 0 6/27/08 S MADE 7 5/17/08 2 6/3/06 3 8/7/07	6/4/05 8/19/09 6/30/06 5/27/06 6/26/03	vs. San Antonio vs. New York vs. Detroit vs. Indiana (20T) IHIGHS vs. Atlanta (0T) vs. Atlanta vs. Charlotte vs. Washington vs. Atlanta vs. Atlanta vs. Atlanta
Game Half Quarter Overtime MINUT Game Half Quarter Overtime FIELD Game Half	9 7 4 4 1 1 VES 45 CON 5 3.3 2 2 GOAL 3 2 2 1.1	Margo Dydek Margo Dydek Margo Dydek Sandrine Gruda Margo Dydek Asjha Jones Katie Douglas INECTICUT SUI 9 6/27/08 0 5/17/08 6 6/3/06 2 5/17/08 0 6/27/08 S MADE 7 5/17/08	6/4/05 8/19/09 6/30/06 5/27/06 6/26/03 N TEAM	vs. San Antonio vs. New York vs. Detroit vs. Detroit vs. Indiana (20T) I HICHIS vs. Atlanta (0T) vs. Atlanta vs. Charlotte vs. Atlanta vs. Atlanta vs. Atlanta vs. Atlanta
Game Half Quarter Overtime MINUT Game Half Quarter Overtime Half Quarter Overtime	9 7 4 4 1 1 VES 45 CON 5 5 5 5 3 3 3.2 2 GOAL 3 2.1	Margo Dydek Margo Dydek Margo Dydek Sandrine Gruda Margo Dydek Asjha Jones Katie Douglas INECTICUT SUI 9 6/27/08 0 5/17/08 6 6/3/06 2 5/17/08 0 6/27/08 S MADE 7 5/17/08 2 6/3/06 3 8/7/07 7 6/26/03	6/4/05 8/19/09 6/30/06 5/27/06 6/26/03 N TEAM	vs. San Antonio vs. New York vs. Detroit vs. Detroit vs. Indiana (20T) I HIGHLS vs. Atlanta (0T) vs. Atlanta vs. Charlotte vs. Washington vs. Atlanta vs. Atlanta vs. Atlanta vs. Charlotte vs. Sacramento
Game Half Quarter Overtime MINUT Game POINT Game Half Quarter Overtime Half Quarter Overtime FIELD	9 7 4 4 1 TES 45 CON 5 3 3 3 2 2 GOAL 3 2 1	Margo Dydek Margo Dydek Sandrine Gruda Margo Dydek Asjha Jones Katie Douglas INECTICUT SUI 9 6/27/08 0 5/17/08 6 6/306 2 8/9/09 2 5/17/08 0 6/27/08 S MADE 7 5/17/08 2 6/3/06 3 8/7/07 7 6/26/03 ATTEMPTS	6/4/05 8/19/09 6/30/06 5/27/06 6/26/03 N TEAM	vs. San Antonio vs. New York vs. Detroit vs. Detroit vs. Indiana (20T) HIGHLS vs. Atlanta (0T) vs. Atlanta vs. Charlotte vs. Washington vs. Atlanta vs. Atlanta vs. Atlanta vs. Atlanta vs. Atlanta
Game Half Quarter Dvertime MINUT Game POINT: Game Half Quarter Overtime FIELD Quarter Overtime FIELD Game	9 7 4 4 1 TES 45 CON 5 10 10 0 5 3 3 2 2 5 (GOAL 3 2 2 1.	Margo Dydek Margo Dydek Sandrine Gruda Margo Dydek Asjha Jones Katie Douglas INECTICUT SUI 9 6/27/08 6 6/3/06 2 8/9/09 2 5/17/08 6 6/27/08 S MADE 7 5/17/08 2 6/3/06 3 8/7/07 7 6/26/03 ATTEMPTS 8 7/28/09	6/4/05 8/19/09 6/30/06 5/27/06 6/26/03 N TEAM	vs. San Antonio vs. New York vs. Detroit vs. Detroit vs. Indiana (20T) HIGHLS vs. Atlanta (0T) vs. Atlanta vs. Charlotte vs. Atlanta vs. Atlanta vs. Atlanta vs. Atlanta vs. Atlanta vs. Charlotte vs. Sacramento vs. Indiana (20T) vs. Phoenix
Game Half Quarter Overtime MINUT Game Half Quarter Overtime FIELD Game Half Quarter Overtime	9 7 4 4 1 TES 45 CON 5 5 3 3 2 2 CON 10 100 55 3 3 2 2 2 11 1 3 2 2 11 1 3 4 4 5 5 5 8 10 10 10 10 10 10 10 10 10 10 10 10 10	Margo Dydek Margo Dydek Sandrine Gruda Margo Dydek Asjha Jones Katie Douglas INECTICUT SUI 9 6/27/08 9 6/27/08 0 5/17/08 6 6/306 2 5/17/08 0 6/27/08 S MADE 7 5/17/08 2 6/306 3 8/7/07 7 6/26/03 ATTEMPTS 7/28/09 6 7/31/07	6/4/05 8/19/09 6/30/06 5/27/06 6/26/03 N TEAM	vs. San Antonio vs. New York vs. Detroit vs. Indiana (20T) IHIGHIS vs. Atlanta (20T) vs. Atlanta (20T) vs. Atlanta vs. Charlotte vs. Washington vs. Atlanta vs. Atlanta vs. Atlanta vs. Charlotte vs. Sacramento vs. Indiana (20T) vs. Phoenix vs. Chicago
Game Half Quarter Dvertime MINUT Game POINT: Game Half Quarter Overtime FIELD Quarter Overtime FIELD Game	9 7 4 4 1 1 YES 45 CON 5 3.3 2 2 CON 5 3.3 2 2 2 1. 3 2 2 1. 4 5 3.3 2 2 2 1. 4 4 5 5 3.3 3 2 2 2 1. 1. 1. 2 4 5 5 5 7 6 7 6 7 8 7 8 7 8 7 8 7 8 7 8 7 8 7 8	Margo Dydek Margo Dydek Margo Dydek Sandrine Gruda Margo Dydek Asjha Jones Katie Douglas INECTICUT SUI 9 6/27/08 0 5/17/08 6 6/3/06 2 5/17/08 0 6/27/08 S MADE 7 5/17/08 2 6/3/06 3 8/7/07 7 6/26/03 ATTEMPTS 8 8 7/28/09 6 7/31/07 6 7/31/07	6/4/05 8/19/09 6/30/06 5/27/06 6/26/03 N TEAM	vs. San Antonio vs. New York vs. Detroit vs. Detroit vs. Indiana (20T) I HICHIS vs. Atlanta (0T) vs. Atlanta vs. Charlotte vs. Washington vs. Atlanta vs. Atlanta vs. Atlanta vs. Atlanta vs. Atlanta vs. Charlotte vs. Sacramento vs. Indiana (20T) vs. Phoenix
Game Half Quarter Overtime MINUT Game Half Quarter Overtime FIELD Game Half Quarter Overtime	9 7 4 4 1 1 CON 5 3.3 3 2 2 5 3.3 3 2 2 1.1 5 3.3 4 4 4 2 2 2 2	Margo Dydek Margo Dydek Sandrine Gruda Margo Dydek Asjha Jones Katie Douglas INECTICUT SUI 9 6/27/08 0 5/17/08 6 6/3/06 2 8/9/09 2 5/17/08 6 6/27/08 S MADE 7 7 5/17/08 2 6/3/06 3 8/7/07 7 6/26/03 ATTEMPTS 8 8 7/28/09 6 7/28/09 6 7/28/09 6 7/28/09 6 7/28/09	6/4/05 8/19/09 6/30/06 5/27/06 6/26/03 N TEAM	vs. San Antonio vs. New York vs. Detroit vs. Detroit vs. Indiana (20T) HIGHLS vs. Atlanta (0T) vs. Atlanta vs. Charlotte vs. Washington vs. Atlanta vs. Charlotte vs. Sacramento vs. Indiana (20T) vs. Phoenix vs. Phoenix
Game Half Quarter Dvertime Game Half Quarter Overtime Half Quarter Overtime FIELD Game Half Quarter Quarter	9 7 4 4 1 1 TES 4 5 CON 5 5 3 3 3 2 2 2 6 COAL 3 2 2 2 2 2 2	Margo Dydek Margo Dydek Sandrine Gruda Margo Dydek Asjha Jones Katie Douglas INECTICUT SUI 9 6/27/08 0 5/17/08 6 6/3/06 2 8/9/09 2 5/17/08 0 6/27/08 S MADE 7 5/17/08 2 6/3/06 3 8/7/07 7 6/26/03 ATTEMPTS 8 7/28/09 6 7/28/09 6 7/28/09 6 7/28/09	6/4/05 8/19/09 6/30/06 5/27/06 6/26/03	vs. San Antonio vs. New York vs. Detroit vs. Detroit vs. Indiana (20T) HIGHLS vs. Atlanta (0T) vs. Atlanta vs. Charlotte vs. Washington vs. Atlanta vs. Atlanta vs. Atlanta vs. Atlanta vs. Atlanta vs. Atlanta vs. Charlotte vs. Sacramento vs. Indiana (20T) vs. Phoenix vs. Phoenix vs. Chicago
Game Half Quarter Overtime MINUT Game Half Quarter Overtime FIELD Game Half Quarter Overtime	9 7 4 4 1 1 CON 5 3.3 3 2 2 5 3.3 3 2 2 1.1 5 3.3 4 4 4 2 2 2 2	Margo Dydek Margo Dydek Sandrine Gruda Margo Dydek Asjha Jones Katie Douglas INECTICUT SUI 9 6/27/08 0 5/17/08 6 6/3/06 2 8/9/09 2 5/17/08 0 6/27/08 S MADE 7 5/17/08 2 6/3/06 3 8/7/07 7 6/26/03 ATTEMPTS 8 7/28/09 6 7/28/09 6 7/28/09 6 7/28/09	6/4/05 8/19/09 6/30/06 5/27/06 6/26/03	vs. San Antonio vs. New York vs. Detroit vs. Detroit vs. Indiana (20T) HIGHLS vs. Atlanta (0T) vs. Atlanta vs. Charlotte vs. Washington vs. Atlanta vs. Charlotte vs. Sacramento vs. Indiana (20T) vs. Phoenix vs. Phoenix

		CENTAGE	
Game .590 (3	36-61)	9/13/09	vs. Indiana
THREE.F	POINT FI	ELD GOALS MA	DE
Game	13	5/24/08	vs. Sacramento
Half	10	5/24/08	vs. Sacramento
Quarter	6	5/24/08	vs. Sacramento
Overtime	2	9/4/09	vs. New York (OT)
ovortanio	2	3/ 1/ 03	V3. New York (01)
THREE-F		ELD GOAL ATT	
Game	31	5/24/08	vs. Sacramento
Half	19	5/24/08	vs. Sacramento
Quarter	11	5/24/08	vs. Sacramento
Overtime	4	9/4/09	vs. New York (OT)
	4	6/26/03	vs. Indiana (20T)
		ELD GOAL PER	
Game .857	7 (6-7)	7/26/05	vs. Indiana
FREE TH	ROWSN	IADE	
Game	35	6/27/08	vs. Atlanta
	35	9/19/04	vs. Indiana
Half	28	7/30/05	vs. Detroit
	28	9/19/04	vs. Indiana
Quarter	17	7/6/06	vs. Charlotte
Overtime	12	6/27/08	vs. Atlanta
			ion netanta
		TEMPTS	
Game	44	6/27/08	vs. Atlanta (OT)
Half	33	7/30/05	vs. Detroit
Quarter	17	7/6/06	vs. Charlotte
Overtime	17	6/27/08	vs. Atlanta
ED FF TU		RCENTAGE	
Game 1.000 (7/14/09	vs. Los Angeles
) (5-5)	6/21/09	vs. San Antonio
1.000) (3-3)	0/21/03	vs. san Antonio
REBOUN	DS		
Game	53	5/17/08	vs. Atlanta
Half	31	5/24/03	vs. Los Angeles
Quarter	16	9/13/09	vs. Indiana
	16	7/8/06	vs. Phoenix
Overtime	7	6/27/08	vs. Atlanta
	7	6/26/03	vs. Indiana (20T)
OFFENS	IVE DED	OUNDS	
Game	19	7/28/09	vs. Phoenix
uanie	19	5/17/08	vs. Atlanta
	19	7/31/07	vs. Chicago
Half	19		vs. Atlanta
пан	11	5/17/08 6/26/07	
	11		vs. Washington
Quarter	7	5/24/03 7/28/09	vs. Los Angeles vs. Phoenix
quarter			
	7	5/26/07	vs. Los Angeles
0	7	6/27/06	vs. Houston
Overtime	3	7/11/09	vs. Detroit
	3	6/27/08	vs. Atlanta
	3	6/26/03	vs. Indiana (20T)
DEFENS	IVE REB	OUNDS	
Como	26	9/1/06	vo Now York

Game

Quarter

Overtime

Half

36

12

5

20

-

8/1/06

8/19/09

8/3/06

6/25/04

vs. New York * vs. Los Angeles * vs. Detroit

ASSIST	5		
Game	30	6/19/09	vs. Chicago
Half	18	9/13/09	vs. Indiana
Quarter	10	9/13/09	vs. Indiana
	10	6/24/08	vs. Detroit
	10	6/3/06	vs. Charlotte
Overtime	4	9/4/09	vs. New York (OT)
overtime	4	J/4/0J	VS. NEW TOTA (OT)
PERSON	AL FOU	LS	
Game	27	6/17/07	vs. Chicago
	27	5/27/06	vs. Detroit (OT)
Half	16	5/20/06	vs. New York
Quarter	12	6/17/07	vs. Chicago
Overtime	6	6/18/04	vs. Charlotte
	-		
STEALS			
Game	14	9/19/04	vs. Indiana*
Half	9	9/3/04	vs. New York
Quarter	7	6/9/06	vs. Seattle
	7	6/3/06	vs. Charlotte
Overtime	2	6/25/04	vs. Detroit
	2	6/22/03	vs. Detroit
TURNOV		7/10/22	
Game	25	7/19/09	vs. Indiana
Half	15	7/24/04	vs. San Antonio
Quarter	12	7/19/09	vs. Indiana
Overtime	3	6/27/08	vs. Atlanta
BLOCKE	D SHOT	2	
Game	11	6/30/06	vs. Detroit
Half	8	6/4/05	vs. San Antonio
Quarter	6	6/30/06	vs. San Antonio vs. Detroit
Overtime	1	5/27/06	Detroit (OT)
overtime	1	J/2//00	Detioit (01)
	0.011117/		
	CONNE	CTICUT SUN TE	AM LOWS
POINTS	CONNE	CTICUT SUN TE	AM LOWS
	CONNEC	CTICUT SUN TE	
POINTS			AM LOWS vs. Washington vs. Seattle
POINTS Game	45	8/1/03	vs. Washington
POINTS Game Half Quarter	45 18	8/1/03 7/17/03 5/27/08	vs. Washington vs. Seattle vs. Indiana
POINTS Game Half Quarter Overtime	45 18 7 4	8/1/03 7/17/03 5/27/08 5/27/06	vs. Washington vs. Seattle
POINTS Game Half Quarter Overtime FIELD GO	45 18 7 4 DALS M	8/1/03 7/17/03 5/27/08 5/27/06	vs. Washington vs. Seattle vs. Indiana vs. Detroit (OT)
POINTS Game Half Quarter Overtime FIELD GC Game	45 18 7 4	8/1/03 7/17/03 5/27/08 5/27/06	vs. Washington vs. Seattle vs. Indiana
POINTS Game Half Quarter Overtime FIELD GO	45 18 7 4 DALS M	8/1/03 7/17/03 5/27/08 5/27/06 ADE	vs. Washington vs. Seattle vs. Indiana vs. Detroit (OT)
POINTS Game Half Quarter Overtime FIELD GC Game	45 18 7 4 DALS M. 15	8/1/03 7/17/03 5/27/08 5/27/06 ADE 8/1/03 7/17/03 8/19/09	vs. Washington vs. Seattle vs. Indiana vs. Detroit (OT) vs. Washington
POINTS Game Half Quarter Overtime FIELD GC Game Half	45 18 7 4 DALS M 15 6	8/1/03 7/17/03 5/27/08 5/27/06 ADE 8/1/03 7/17/03	vs. Washington vs. Seattle vs. Indiana vs. Detroit (OT) vs. Washington vs. Seattle
POINTS Game Half Quarter Overtime FIELD GC Game Half Quarter Overtime	45 18 7 4 DALS M 15 6 2 2	8/1/03 7/17/03 5/27/08 5/27/06 ADE 8/1/03 7/17/03 8/19/09 5/27/06	vs. Washington vs. Seattle vs. Indiana vs. Detroit (OT) vs. Washington vs. Seattle vs. New York
POINTS Game Half Quarter Overtime FIELD GC Game Half Quarter Overtime FIELD GC	45 18 7 4 DALS M 15 6 2 2 2 DAL ATT	8/1/03 7/17/03 5/27/08 5/27/06 ADE 8/1/03 7/17/03 8/19/09 5/27/06 CEMPTS	vs. Washington vs. Seattle vs. Indiana vs. Detroit (OT) vs. Washington vs. Seattle vs. New York vs. Detroit (OT)
POINTS Game Half Quarter Overtime FIELD GC Game Half Quarter Overtime FIELD GC Game	45 18 7 4 DALS M. 15 6 2 2 DAL ATT 49	8/1/03 7/17/03 5/27/08 5/27/06 ADE 8/1/03 7/17/03 8/19/09 5/27/06 TEMPTS 9/19/04	vs. Washington vs. Seattle vs. Indiana vs. Detroit (OT) vs. Washington vs. Seattle vs. New York vs. Detroit (OT) vs. Indiana
POINTS Game Half Quarter Overtime FIELD GC Game Half Quarter Overtime FIELD GC Game Half	45 18 7 4 DALS M 15 6 2 2 DAL ATT 49 17	8/1/03 7/17/03 5/27/08 5/27/06 ADE 8/1/03 7/17/03 8/19/09 5/27/06 CEMPTS 9/19/04 9/19/04	vs. Washington vs. Seattle vs. Indiana vs. Detroit (OT) vs. Washington vs. Seattle vs. New York vs. Detroit (OT) vs. Indiana vs. Indiana
POINTS Game Half Quarter Overtime FIELD GC Game Half Quarter Dertime FIELD GC Game Half Quarter	45 18 7 4 DALS M 15 6 2 2 DAL ATT 49 17 8	8/1/03 7/17/03 5/27/08 5/27/06 ADE 8/1/03 7/17/03 8/19/09 5/27/06 TEMPTS 9/19/04 9/19/04 7/19/09	vs. Washington vs. Seattle vs. Indiana vs. Detroit (OT) vs. Washington vs. Seattle vs. New York vs. Detroit (OT) vs. Indiana vs. Indiana vs. Indiana
POINTS Game Half Quarter Overtime FIELD GC Game Half Quarter Overtime FIELD GC Game Half	45 18 7 4 DALS M 15 6 2 2 DAL ATT 49 17	8/1/03 7/17/03 5/27/08 5/27/06 ADE 8/1/03 7/17/03 8/19/09 5/27/06 CEMPTS 9/19/04 9/19/04	vs. Washington vs. Seattle vs. Indiana vs. Detroit (OT) vs. Washington vs. Seattle vs. New York vs. Detroit (OT) vs. Indiana vs. Indiana
POINTS Game Half Quarter Overtime FIELD GC Game Half Quarter Overtime FIELD GC Game Half Quarter Overtime	45 18 7 4 DALS M. 15 6 2 2 DAL ATT 49 17 8 5	8/1/03 7/17/03 5/27/08 5/27/06 ADE 8/1/03 7/17/03 8/19/09 5/27/06 TEMPTS 9/19/04 9/19/04 7/19/09 6/27/08	vs. Washington vs. Seattle vs. Indiana vs. Detroit (OT) vs. Washington vs. Seattle vs. New York vs. Detroit (OT) vs. Indiana vs. Indiana vs. Indiana
POINTS Game Half Quarter Overtime FIELD GC Game Half Quarter Overtime Half Quarter Overtime FIELD GC	45 18 7 4 DALS M 15 6 2 2 DAL ATT 49 17 8 5 DAL PER	8/1/03 7/17/03 5/27/08 5/27/06 ADE 8/1/03 7/17/03 8/19/09 5/27/06 FEMPTS 9/19/04 9/19/04 7/19/09 6/27/08 ECENTAGE	vs. Washington vs. Seattle vs. Indiana vs. Detroit (OT) vs. Washington vs. Seattle vs. New York vs. Detroit (OT) vs. Indiana vs. Indiana vs. Indiana vs. Atlanta
POINTS Game Half Quarter Overtime FIELD GC Game Half Quarter Overtime FIELD GC Game Half Quarter Overtime	45 18 7 4 DALS M 15 6 2 2 DAL ATT 49 17 8 5 DAL PER	8/1/03 7/17/03 5/27/08 5/27/06 ADE 8/1/03 7/17/03 8/19/09 5/27/06 TEMPTS 9/19/04 9/19/04 7/19/09 6/27/08	vs. Washington vs. Seattle vs. Indiana vs. Detroit (OT) vs. Washington vs. Seattle vs. New York vs. Detroit (OT) vs. Indiana vs. Indiana vs. Indiana
POINTS Game Half Quarter Overtime FIELD GC Game Half Quarter Overtime FIELD GC Game Half Quarter Overtime FIELD GC Game.238 (1)	45 18 7 4 DALS M 15 6 2 2 DAL ATT 49 17 8 5 DAL PER 5-63)	8/1/03 7/17/03 5/27/08 5/27/06 ADE 8/1/03 7/17/03 8/19/09 5/27/06 FEMPTS 9/19/04 9/19/04 7/19/09 6/27/08 ECENTAGE	vs. Washington vs. Seattle vs. Indiana vs. Detroit (OT) vs. Washington vs. Seattle vs. New York vs. Detroit (OT) vs. Indiana vs. Indiana vs. Indiana vs. Atlanta vs. Washington
POINTS Game Half Quarter Overtime FIELD GG Game Half Quarter Overtime FIELD GG Game.238 (1)	45 18 7 4 DALS M 15 6 2 2 DAL ATT 49 17 8 5 DAL PER 5-63)	8/1/03 7/17/03 5/27/08 5/27/06 ADE 8/1/03 7/17/03 8/19/09 5/27/06 CEMPTS 9/19/04 9/19/04 9/19/04 9/19/04 9/19/04 9/19/08 CENTAGE 8/1/03 IELD GOALS MA 5/22/04	vs. Washington vs. Seattle vs. Indiana vs. Detroit (OT) vs. Washington vs. Seattle vs. New York vs. Detroit (OT) vs. Indiana vs. Indiana vs. Indiana vs. Atlanta vs. Washington
POINTS Game Half Quarter Overtime FIELD GC Game Half Quarter Overtime FIELD GC Quarter Overtime FIELD GC Game.238 (1) THREE-F	45 18 7 4 DALS M. 15 6 2 2 DAL ATT 49 17 8 5 DAL PER (5-63) POINT F	8/1/03 7/17/03 5/27/08 5/27/06 ADE 8/1/03 7/17/03 8/19/09 5/27/06 FEMPTS 9/19/04 9/19/04 9/19/04 9/19/04 7/19/09 6/27/08 ECENTAGE 8/1/03 IELD GOALS MA	vs. Washington vs. Seattle vs. Indiana vs. Detroit (OT) vs. Washington vs. Seattle vs. New York vs. Detroit (OT) vs. Indiana vs. Indiana vs. Indiana vs. Atlanta vs. Washington
POINTS Game Half Quarter Overtime FIELD GC Game Half Quarter Overtime FIELD GC Game.238 (1 THREE-F Game	45 18 7 4 DALS M. 15 6 2 2 DAL ATT 49 17 8 5 DAL PER 15-63) POINT F 0	8/1/03 7/17/03 5/27/08 5/27/06 ADE 8/1/03 7/17/03 8/19/09 5/27/06 CEMPTS 9/19/04 9/19/04 9/19/04 9/19/04 9/19/04 9/19/08 CENTAGE 8/1/03 IELD GOALS MA 5/22/04	vs. Washington vs. Seattle vs. Indiana vs. Detroit (OT) vs. Washington vs. Seattle vs. New York vs. Detroit (OT) vs. Indiana vs. Indiana vs. Indiana vs. Atlanta vs. Washington
POINTS Game Half Quarter Overtime FIELD GC Game Half Quarter Overtime FIELD GC Game Half FIELD GC Game.238 (1) THREE-F Game Half	45 18 7 4 DALS M. 15 6 2 2 DAL ATT 49 17 8 5 DAL PER (5-63) POINT F1 0 0	8/1/03 7/17/03 5/27/08 5/27/06 ADE 8/1/03 7/17/03 8/19/09 5/27/06 CEMPTS 9/19/04 9/19/04 9/19/04 7/19/09 6/27/08 CENTAGE 8/1/03 IELD GOALS MA 5/22/04 Many times	vs. Washington vs. Seattle vs. Indiana vs. Detroit (OT) vs. Washington vs. Seattle vs. New York vs. Detroit (OT) vs. Indiana vs. Indiana vs. Indiana vs. Atlanta vs. Washington
POINTS Game Half Quarter Overtime FIELD GC Game Half Quarter Overtime FIELD GC Game Half Quarter Overtime FIELD GC Game.238 (1) THREE-F Game Half Quarter Overtime	45 18 7 4 DALS M. 15 6 2 2 DAL ATT 49 17 8 5 DAL PER (5-63) POINT F1 0 0 0 0 0 0	8/1/03 7/17/03 5/27/08 5/27/06 ADE 8/1/03 7/17/03 8/19/09 5/27/06 CEMPTS 9/19/04 9/19/04 7/19/09 6/27/08 CCENTAGE 8/1/03 IELD GOALS MA 5/22/04 Many times Many times Many times Many times	vs. Washington vs. Seattle vs. Indiana vs. Detroit (OT) vs. Washington vs. Seattle vs. New York vs. Detroit (OT) vs. Indiana vs. Indiana vs. Indiana vs. Atlanta vs. Washington
POINTS Game Half Quarter Overtime FIELD GC Game Half Quarter Overtime FIELD GC Game Half Quarter Overtime FIELD GC Game Half Game Half Quarter Overtime THREE-P THREE-P	45 18 7 4 DALS M 15 6 2 2 DAL ATT 49 17 8 5 DAL PER 5-63) POINT FI 0 0 0 0 POINT FI	8/1/03 7/17/03 5/27/08 5/27/06 ADE 8/1/03 7/17/03 8/19/09 5/27/06 FEMPTS 9/19/04 9/19/04 7/19/09 6/27/08 ECENTAGE 8/1/03 ELD GOALS MA 5/22/04 Many times Many times Many times Many times	vs. Washington vs. Seattle vs. Indiana vs. Detroit (OT) vs. Washington vs. Seattle vs. New York vs. Detroit (OT) vs. Indiana vs. Nashington
POINTS Game Half Quarter Overtime FIELD GC Game Half Quarter Overtime FIELD GC Game 238 (1) THREFF Game 238 (1) THREFF Game Half Quarter Overtime	45 18 7 4 DALS M. 15 6 2 2 DAL ATT 49 17 8 5 DAL PER (5-63) FOINT FI 0 0 0 0 COINT FI 4	8/1/03 7/17/03 5/27/08 5/27/06 ADE 8/1/03 7/17/03 8/19/09 5/27/06 FEMPTS 9/19/04 9/19/04 9/19/04 9/19/04 9/19/04 9/19/04 9/19/04 2/27/08 ECENTAGE 8/1/03 IELD GOALS MA 5/22/04 Many times Many times Many times Many times	vs. Washington vs. Seattle vs. Indiana vs. Detroit (OT) vs. Washington vs. Seattle vs. New York vs. Detroit (OT) vs. Indiana vs. Indiana vs. Indiana vs. Indiana vs. Atlanta vs. Washington NDE vs. Phoenix
POINTS Game Half Quarter Overtime FIELD GC Game Half Quarter Overtime FIELD GC Game Half Quarter Overtime FIELD GC Game.238 (1 THREE-F Game Half Quarter Overtime THREE-F Game	45 18 7 4 DALS M. 15 6 2 2 DAL ATT 49 17 8 5 DAL PER 15-63) POINT F1 4 4 4	8/1/03 7/17/03 5/27/08 5/27/06 ADE 8/1/03 7/17/03 8/19/09 5/27/06 CEMPTS 9/19/04 9/19/04 9/19/04 9/19/04 9/19/04 9/19/04 9/19/04 8/1/03 IELD GOALS ME 5/22/04 Many times Many times Many times Many times	vs. Washington vs. Seattle vs. Indiana vs. Detroit (OT) vs. Washington vs. Seattle vs. New York vs. Detroit (OT) vs. Indiana vs. Indiana vs. Indiana vs. Indiana vs. Atlanta vs. Washington DE vs. Phoenix vs. Phoenix vs. New York
POINTS Game Half Quarter Overtime FIELD GC Game Half Quarter Overtime FIELD GC Game 238 (1 FIELD GC Game 238 (1) THREE-F Game Half Quarter Overtime Half Game Half	45 18 7 4 DALS M. 15 6 2 2 DAL ATT 49 17 8 5 DAL PER 5-63) POINT FI 0 0 0 0 0 0 0 0 0 0 0 0 0	8/1/03 7/17/03 5/27/08 5/27/06 ADE 8/1/03 7/17/03 8/19/09 5/27/06 CEMPTS 9/19/04 9/19/04 9/19/04 9/19/04 9/19/08 CENTAGE 8/1/03 ELD GOALS MA 5/22/04 Many times Many times Many times Many times Many times	vs. Washington vs. Seattle vs. Indiana vs. Detroit (OT) vs. Washington vs. Seattle vs. New York vs. Detroit (OT) vs. Indiana vs. Indiana vs. Indiana vs. Indiana vs. Atlanta vs. Washington NDE vs. Phoenix vs. Phoenix vs. New York vs. Charlotte*
POINTS Game Half Quarter Overtime FIELD GC Game Half Quarter Overtime FIELD GC Game Half Quarter Overtime FIELD GC Game.238 (1) THREE-P Game Half Quarter Overtime THREE-P Game Half Quarter	45 18 7 4 DALS M 15 6 2 2 DAL ATT 49 17 8 5 DAL PER 5 DAL PER 0 0 0 0 CINT FI 4 1 0 0 0 0 0 0 0 0 0 0 0 0 0	8/1/03 7/17/03 5/27/08 5/27/06 ADE 8/1/03 7/17/03 8/19/09 5/27/06 FEMPTS 9/19/04 9/19/04 7/19/09 6/27/08 ECENTAGE 8/1/03 ECENTAGE 8/1/03 ELD GOALS MA 5/22/04 Many times Many times Many times Many times Many times Many times Many times Many times	vs. Washington vs. Seattle vs. Indiana vs. Detroit (OT) vs. Washington vs. Seattle vs. New York vs. Detroit (OT) vs. Indiana vs. Indiana vs. Indiana vs. Indiana vs. Indiana vs. Indiana vs. Atlanta vs. Washington NDE vs. Phoenix TEMPTS vs. Phoenix vs. New York vs. Charlotte* vs. Chicago*
POINTS Game Half Quarter Overtime FIELD GC Game Half Quarter Overtime FIELD GC Game Half Quarter Overtime FIELD GC Game.238 (1) THREE-P Game Half Quarter Overtime Half Quarter Overtime Half Augurter Overtime	45 18 7 4 DALS M. 15 6 2 2 DAL ATT 49 17 8 5 DAL PER 5-63) POINT FI 0 0 0 0 0 0 0 0 0 0 0 0 0	8/1/03 7/17/03 5/27/08 5/27/06 ADE 8/1/03 7/17/03 8/19/09 5/27/06 CEMPTS 9/19/04 9/19/04 9/19/04 9/19/04 9/19/08 CENTAGE 8/1/03 ELD GOALS MA 5/22/04 Many times Many times Many times Many times Many times	vs. Washington vs. Seattle vs. Indiana vs. Detroit (OT) vs. Washington vs. Seattle vs. New York vs. Detroit (OT) vs. Indiana vs. Indiana vs. Indiana vs. Indiana vs. Atlanta vs. Washington NDE vs. Phoenix vs. Phoenix vs. New York vs. Charlotte*
POINTS Game Half Quarter Overtime FIELD GC Game Half Quarter Overtime FIELD GC Game Half Quarter Overtime FIELD GC Game .238 (1) THREE-F Game Half Quarter Overtime THREE-F Game Half Quarter Overtime	45 18 7 4 DALS M. 15 6 2 2 DAL ATT 49 17 8 5 DAL PER 15-63) POINT F1 4 4 1 0 0 0 0 0 0 0 0 0 0 0 0 0	8/1/03 7/17/03 5/27/08 5/27/06 ADE 8/1/03 7/17/03 8/19/09 5/27/06 'EMPTS 9/19/04 7/19/09 6/27/08 :CENTAGE 8/1/03 :ELD GOALS MR 5/22/04 Many times Many times	vs. Washington vs. Seattle vs. Indiana vs. Detroit (OT) vs. Washington vs. Seattle vs. New York vs. Detroit (OT) vs. Indiana vs. New York vs. Phoenix vs. Phoenix vs. New York vs. Charlotte* vs. Detroit (OT)*
POINTS Game Half Quarter Overtime FIELD GC Game Half Quarter Overtime FIELD GC Game Half Quarter Overtime FIELD GC Game .238 (1) THREE-F Game Half Quarter Overtime THREE-F Game Half Quarter Overtime	45 18 7 4 DALS M 15 6 2 2 DAL ATT 49 17 8 5 DAL PER 5-63) POINT F 4 4 1 0 0 0 COINT F 4 5 COINT F 4 5 COINT F 4 5 COINT F 4 5 COINT F 4 5 COINT F 5 COINT F 7 COINT F 5 COINT F 7 COINT F COINT F COIN	8/1/03 7/17/03 5/27/08 5/27/06 ADE 8/1/03 7/17/03 8/19/09 5/27/06 FEMPTS 9/19/04 9/19/04 7/19/09 6/27/08 ECENTAGE 8/1/03 ECENTAGE 8/1/03 ELD GOALS MA 5/22/04 Many times Many times Many times Many times Many times Many times Many times Many times	vs. Washington vs. Seattle vs. Indiana vs. Detroit (OT) vs. Washington vs. Seattle vs. New York vs. Detroit (OT) vs. Indiana vs. New York vs. Phoenix vs. Phoenix vs. New York vs. Charlotte* vs. Detroit (OT)*

ConnecticutSun.com

FREE TI			
	HROWS		0.4.1.1.4
Game	5	6/21/09	vs. San Antonio*
Half	0	7/31/07	vs. Chicago*
Quarter	0	Many times	
Overtime	0	5/27/06	vs. Detroit
	0	7/6/04	vs. Indiana
PDPP 7	IDOW AT	TEMPTS	
		6/21/09	vs. San Antonio
Game	5		
Half	0	6/20/07	vs. New York
	0	8/23/05	vs. Indiana
	0	5/22/04	vs. Phoenix
Quarter	0	Many times	
Overtime	0	5/27/06	vs. Detroit
	0	7/6/04	vs. Indiana
EDEE TI		RCENTAGE	
Game .500		6/17/07	vs. Chicago
) (6-12)	5/25/04	vs. Houston
		5/24/03	
.500) (7-14)	5/24/03	vs. Los Angeles
REBOU	NDS		
Game	19	8/23/05	vs. Indiana
Half	6	8/23/05	vs. Indiana
Quarter	2	6/8/08	vs. Washington
Overtime	1	9/4/09	vs. New York (OT)
ovorumo	1	7/6/04	vs. Indiana
	1	6/22/03	vs. Detroit
	1	0/22/03	V3. Detroit
OFFENS	SIVE REB	OUNDS	
Game	3	7/26/05	vs. Indiana
Half	0	7/26/05	vs. Indiana
Quarter	0	Many times	
Overtime	0	9/4/09	vs. New York (OT)
	0	6/22/03	vs. Detroit
	SIVE REB		
Game	11	9/17/04	vs. New York
Half	4	8/23/05	vs. Indiana
	4	7/28/05	vs. New York
	4	9/17/04	vs. New York
Quartar			
Quarter	1	7/28/09	vs. Phoenix*
Overtime	1 1		vs. Phoenix* vs. New York (OT)*
Overtime	1	7/28/09	
Overtime ASSIST	1 'S	7/28/09 9/4/09	vs. New York (OT)*
Overtime	1 ' S 10	7/28/09 9/4/09 7/11/09	vs. New York (OT)* vs. Detroit (OT)
Overtime ASSIST	1 * S 10 10	7/28/09 9/4/09 7/11/09 6/23/07	vs. New York (OT)* vs. Detroit (OT) vs. San Antonio
Overtime ASSIST Game	1 10 10 10	7/28/09 9/4/09 7/11/09 6/23/07 8/1/03	vs. New York (OT)* vs. Detroit (OT) vs. San Antonio vs. Washington
Overtime ASSIST Game Half	1 10 10 10 3	7/28/09 9/4/09 7/11/09 6/23/07 8/1/03 5/27/08	vs. New York (OT)* vs. Detroit (OT) vs. San Antonio vs. Washington vs. Indiana*
Overtime ASSIST Game Half Quarter	1 10 10 10 3 1	7/28/09 9/4/09 7/11/09 6/23/07 8/1/03 5/27/08 8/25/09	vs. New York (OT)* vs. Detroit (OT) vs. San Antonio vs. Washington vs. Indiana* vs. Detroit*
Overtime ASSIST Game Half	1 10 10 10 3	7/28/09 9/4/09 7/11/09 6/23/07 8/1/03 5/27/08	vs. New York (OT)* vs. Detroit (OT) vs. San Antonio vs. Washington vs. Indiana*
Overtime ASSIST Game Half Quarter Overtime	1 10 10 10 3 1	7/28/09 9/4/09 6/23/07 8/1/03 5/27/08 8/25/09 7/11/09	vs. New York (OT)* vs. Detroit (OT) vs. San Antonio vs. Washington vs. Indiana* vs. Detroit*
Overtime ASSIST Game Half Quarter Overtime	1 10 10 10 3 1 0	7/28/09 9/4/09 6/23/07 8/1/03 5/27/08 8/25/09 7/11/09	vs. New York (OT)* vs. Detroit (OT) vs. San Antonio vs. Washington vs. Indiana* vs. Detroit* vs. Detroit (OT)
Overtime ASSIST Game Half Quarter Overtime PERSOP Game	1 10 10 10 3 1 0 VAL FOUI 8	7/28/09 9/4/09 7/11/09 6/23/07 8/1/03 5/27/08 8/25/09 7/11/09 .S	vs. New York (OT)* vs. Detroit (OT) vs. San Antonio vs. Washington vs. Indiana* vs. Detroit* vs. Detroit* vs. Detroit (OT) vs. Los Angeles
Overtime ASSIST Game Half Quarter Overtime PERSOP Game Half	1 10 10 10 3 1 0 NAL FOUI 8 3	7/28/09 9/4/09 7/11/09 6/23/07 8/1/03 5/27/08 8/25/09 7/11/09 .\$ 8/3/06 7/20/08	vs. New York (OT)* vs. Detroit (OT) vs. San Antonio vs. Washington vs. Indiana* vs. Detroit* vs. Detroit (OT) vs. Los Angeles vs. Chicago*
Overtime ASSIST Game Half Quarter Overtime PERSON Game Half Quarter	1 10 10 10 3 1 0 VAL FOUI 8	7/28/09 9/4/09 7/11/09 6/23/07 8/1/03 5/27/08 8/25/09 7/11/09 \$ \$ 8/3/06 7/20/08 7/25/06	vs. New York (OT)* vs. Detroit (OT) vs. San Antonio vs. Mashington vs. Indiana* vs. Detroit* vs. Detroit (OT) vs. Los Angeles vs. Chicago* vs. Washington
Overtime ASSIST Game Half Quarter Overtime PERSOP Game Half Quarter Overtime	1 10 10 10 3 1 0 VAL FOUI 8 3 0 0	7/28/09 9/4/09 7/11/09 6/23/07 8/1/03 5/27/08 8/25/09 7/11/09 .\$ 8/3/06 7/20/08	vs. New York (OT)* vs. Detroit (OT) vs. San Antonio vs. Washington vs. Indiana* vs. Detroit* vs. Detroit (OT) vs. Los Angeles vs. Chicago*
Overtime ASSIST Game Half Quarter Overtime PERSOP Game Half Quarter Overtime STEALS	1 10 10 10 3 1 0 VAL FOUI 8 3 0 0 5	7/28/09 9/4/09 7/11/09 6/23/07 8/1/03 5/27/08 8/25/09 7/11/09 \$ \$ 8/3/06 7/20/08 7/20/08 7/25/06 6/25/04	vs. New York (OT)* vs. Detroit (OT) vs. San Antonio vs. Mashington vs. Indiana* vs. Detroit* vs. Detroit (OT) vs. Los Angeles vs. Chicago * vs. Washington vs. Detroit
Overtime ASSIST Game Half Quarter Overtime PERSOP Game Half Quarter Overtime	1 10 10 10 3 1 0 VAL FOUI 8 3 0 0	7/28/09 9/4/09 7/11/09 6/23/07 8/1/03 5/27/08 8/25/09 7/11/09 .\$ 8/3/06 7/20/08 7/25/06 6/25/04	vs. New York (OT)* vs. Detroit (OT) vs. San Antonio vs. Mashington vs. Indiana* vs. Detroit* vs. Detroit (OT) vs. Los Angeles vs. Chicago * vs. Washington vs. Detroit
Overtime ASSIST Game Half Quarter Overtime PERSOP Game Half Overtime STEALS Game Half	1 10 10 10 3 1 0 VAL FOUL 8 3 0 0 5 3 0	7/28/09 9/4/09 7/11/09 6/23/07 8/1/03 5/27/08 8/25/09 7/11/09 .\$ 8/3/06 7/20/08 7/25/06 6/25/04 6/25/04	vs. New York (OT)* vs. Detroit (OT) vs. San Antonio vs. Mashington vs. Indiana* vs. Detroit* vs. Detroit (OT) vs. Los Angeles vs. Chicago * vs. Washington vs. Detroit
Overtime ASSIST Game Half Quarter Overtime PERSOP Game Half Quarter Overtime STEALS Game	1 10 10 10 3 1 0 VAL FOUI 8 3 0 0 5 3	7/28/09 9/4/09 7/11/09 6/23/07 8/1/03 5/27/08 8/25/09 7/11/09 .\$ 8/3/06 7/20/08 7/25/06 6/25/04	vs. New York (OT)* vs. Detroit (OT) vs. San Antonio vs. Mashington vs. Indiana* vs. Detroit* vs. Detroit (OT) vs. Los Angeles vs. Chicago * vs. Washington vs. Detroit
Overtime ASSIST Game Half Quarter Overtime PERSOP Game Half Overtime STEALS Game Half	1 10 10 10 3 1 0 VAL FOUI 8 3 0 0 5 3 0	7/28/09 9/4/09 7/11/09 6/23/07 8/1/03 5/27/08 8/25/09 7/11/09 .\$ 8/3/06 7/20/08 7/25/06 6/25/04 6/25/04	vs. New York (OT)* vs. Detroit (OT) vs. San Antonio vs. Mashington vs. Indiana* vs. Detroit* vs. Detroit (OT) vs. Los Angeles vs. Chicago * vs. Washington vs. Detroit
Overtime ASSIST Game Half Quarter Overtime PERSOP Game Half Quarter STEALS Game Half Quarter	1 10 10 10 10 0 NAL FOUI 8 3 0 0 5 3 0 0 0	7/28/09 9/4/09 7/11/09 6/23/07 8/1/03 5/27/08 8/25/09 7/11/09 .\$ 8/3/06 7/20/08 7/25/06 6/25/04 6/25/04 6/27/08 Many times	vs. New York (OT)* vs. Detroit (OT) vs. San Antonio vs. Washington vs. Indiana* vs. Detroit* vs. Detroit* vs. Chicago * vs. Washington vs. Detroit vs. Detroit vs. Detroit* vs. Atlanta*
Overtime ASSIST Game Half Quarter Overtime PERSOP Game Half Quarter STEALS Game Half Quarter	1 10 10 10 3 1 0 VAL FOUI 8 3 0 0 5 3 0 0 0 0	7/28/09 9/4/09 7/11/09 6/23/07 8/1/03 5/27/08 8/25/09 7/11/09 8/3/06 7/20/08 7/25/06 6/25/04 6/24/08 6/27/08 Many times 7/11/09	vs. New York (OT)* vs. Detroit (OT) vs. San Antonio vs. Mashington vs. Indiana* vs. Detroit* vs. Detroit (OT) vs. Los Angeles vs. Chicago * vs. Washington vs. Detroit vs. Detroit vs. Detroit vs. Atlanta* vs. Detroit (OT)
Overtime ASSIST Game Half Quarter Overtime Half Quarter Overtime STEALS Game Half Quarter Overtime	1 10 10 10 3 1 0 VAL FOUI 8 3 0 0 0 5 3 0 0 0 0 0 0 0 0 0 0 0 0 0	7/28/09 9/4/09 7/11/09 6/23/07 81/103 5/27/08 8/25/09 7/11/09 5/25/06 6/25/04 6/25/04 6/22/08 6/27/08 Many times 7/11/09 7/6/04	vs. New York (OT)* vs. Detroit (OT) vs. San Antonio vs. Washington vs. Indiana* vs. Detroit* vs. Detroit (OT) vs. Los Angeles vs. Chicago * vs. Washington vs. Detroit vs. Detroit vs. Detroit* vs. Detroit vs. Atlanta* vs. Detroit (OT) vs. Indiana
Overtime ASSIST Game Half Quarter Overtime PERSOP Game Half Quarter Overtime STEALS Game Half Quarter Overtime TURNOV	1 10 10 10 3 1 0 VAL FOUI 8 3 0 0 0 0 0 0 VERS	7/28/09 9/4/09 7/11/09 6/23/07 81/103 5/27/08 8/25/09 7/11/09 5/25/06 6/25/04 6/25/04 6/25/04 6/27/08 Many times 7/11/09 7/6/04 6/26/03	vs. New York (OT)* vs. Detroit (OT) vs. San Antonio vs. Washington vs. Indiana* vs. Detroit* vs. Detroit (OT) vs. Los Angeles vs. Chicago * vs. Washington vs. Detroit vs. Detroit vs. Detroit vs. Detroit* vs. Atlanta* vs. Detroit (OT) vs. Indiana vs. Indiana (2OT)
Overtime ASSIST Game Half Quarter Overtime PERSOP Game Half Quarter Overtime STEALS Game Half Quarter Overtime	1 10 10 10 3 1 0 VAL FOUI 8 3 0 0 0 0 0 0 0 VERS 5	7/28/09 9/4/09 7/11/09 6/23/07 8/1/03 5/27/08 8/25/09 7/11/09 .\$ 8/3/06 7/20/08 7/25/06 6/25/04 6/25/04 6/22/08 Many times 7/11/09 7/6/04 6/26/03 6/29/08	vs. New York (OT)* vs. Detroit (OT) vs. San Antonio vs. Washington vs. Indiana* vs. Detroit vs. Detroit (OT) vs. Los Angeles vs. Chicago* vs. Washington vs. Detroit vs. Detroit vs. Detroit vs. Atlanta* vs. Indiana vs. Indiana (2OT) vs. Phoenix
Overtime ASSIST Game Half Quarter Overtime STEALS Game Half Quarter Overtime TURNO' Game Half	1 10 10 10 10 10 0 VAL FOUI 8 3 0 0 0 0 0 0 VERS 5 0	7/28/09 9/4/09 7/11/09 6/23/07 8/1/03 5/27/08 8/25/09 7/11/09 8/3/06 7/20/08 7/25/06 6/25/04 6/25/04 6/27/08 Many times 7/11/09 7/6/04 6/26/03 6/29/08 8/1/03	vs. New York (OT)* vs. Detroit (OT) vs. San Antonio vs. Washington vs. Indiana* vs. Detroit* vs. Detroit(OT) vs. Los Angeles vs. Chicago* vs. Washington vs. Detroit vs. Detroit vs. Atlanta* vs. Detroit(OT) vs. Indiana vs. Indiana (2OT) vs. Phoenix vs. Washington
Overtime ASSIST Game Half Quarter Overtime PERSOP Game Half Quarter Overtime STEALS Game Half Quarter Overtime	1 10 10 10 10 3 1 0 VIAL FOUI 8 3 0 0 0 0 0 0 0 0 0 0 0 0 0	7/28/09 9/4/09 7/11/09 6/23/07 8/1/03 5/27/08 8/25/09 7/11/09 8/3/06 7/20/08 7/25/06 6/25/04 6/24/08 6/27/08 Many times 7/11/09 7/6/04 6/26/03 6/29/08 8/1/03 7/28/09	vs. New York (OT)* vs. Detroit (OT) vs. San Antonio vs. Mashington vs. Indiana* vs. Detroit* vs. Detroit (OT) vs. Los Angeles vs. Chicago * vs. Washington vs. Detroit vs. Detroit* vs. Atlanta* vs. Detroit (OT) vs. Indiana vs. Indiana (20T) vs. Phoenix vs. Washington vs. Phoenix*
Overtime ASSIST Game Half Quarter Overtime STEALS Game Half Quarter Overtime TURNO' Game Half	1 10 10 10 3 1 0 VAL FOUI 8 3 0 0 0 0 0 0 0 VERS 5 0 0 0 0 0 0 0 0 0 0 0 0 0	7/28/09 9/4/09 7/11/09 6/23/07 81/103 5/27/08 8/25/09 7/11/09 8/3/06 7/20/08 7/20/08 7/25/06 6/25/04 6/25/04 6/25/04 6/27/08 Many times 7/11/09 7/6/04 6/26/03 6/29/08 8/1/03 7/28/09 9/4/09	vs. New York (OT)* vs. Detroit (OT) vs. San Antonio vs. Washington vs. Indiana* vs. Detroit vs. Detroit (OT) vs. Los Angeles vs. Washington vs. Detroit vs. Detroit vs. Detroit vs. Detroit vs. Detroit vs. Detroit (OT) vs. Indiana vs. Indiana (2OT) vs. Phoenix vs. Washington vs. Phoenix* vs. New York
Overtime ASSIST Game Half Quarter Overtime PERSOP Game Half Quarter Overtime STEALS Game Half Quarter Overtime	1 10 10 10 3 1 0 VAL FOUI 8 3 0 0 0 0 0 0 0 VERS 5 0 0 0 0 0 0 0 0 0 0 0 0 0	7/28/09 9/4/09 7/11/09 6/23/07 8/1/03 5/27/08 8/25/09 7/11/09 8/3/06 7/20/08 7/25/06 6/25/04 6/25/04 6/25/04 6/27/08 Many times 7/11/09 7/6/04 6/29/08 8/1/03 7/28/09 9/4/09 7/6/04	vs. New York (OT)* vs. Detroit (OT) vs. San Antonio vs. Washington vs. Indiana* vs. Detroit vs. Detroit (OT) vs. Los Angeles vs. Chicago * vs. Washington vs. Detroit vs. Detroit vs. Detroit vs. Detroit vs. Detroit (OT) vs. Indiana vs. Indiana vs. Indiana vs. Phoenix vs. New York vs. New York vs. Indiana
Overtime ASSIST Game Half Quarter Overtime PERSOP Game Half Quarter Overtime STEALS Game Half Quarter Overtime	1 10 10 10 3 1 0 VAL FOUI 8 3 0 0 0 0 0 0 0 VERS 5 0 0 0 0 0 0 0 0 0 0 0 0 0	7/28/09 9/4/09 7/11/09 6/23/07 81/103 5/27/08 8/25/09 7/11/09 8/3/06 7/20/08 7/20/08 7/25/06 6/25/04 6/25/04 6/25/04 6/27/08 Many times 7/11/09 7/6/04 6/26/03 6/29/08 8/1/03 7/28/09 9/4/09	vs. New York (OT)* vs. Detroit (OT) vs. San Antonio vs. Washington vs. Indiana* vs. Detroit vs. Detroit (OT) vs. Los Angeles vs. Washington vs. Detroit vs. Detroit vs. Detroit vs. Detroit vs. Detroit vs. Detroit (OT) vs. Indiana vs. Indiana (2OT) vs. Phoenix vs. Washington vs. Phoenix* vs. New York

BLOCK		SHOTS		
Game	-		Many times	
Half	0		Many times	
Quarter Overtime	0		Many times	
overtime	0		Many times	
	0	PPONENT INI	DIVIDUAL	HIGHS
BATNILLT	TC	_		
MINUT Game	45	Swin Ca	sh 6/25/04	vs. Detroit (OT)
uame	45	Tamika Catchin		vs. Indiana (20T)
POINT:		D.U. L.	C (07 /00	
Game Half	44	Betty Lenr		vs. Atlanta (OT)
Hall	21 21	Betty Lenr Tamika Catchir		vs. Atlanta (OT) vs. Indiana
Quarter	15	Deanna Nol	0	vs. Detroit
Overtime	8	Shameka Christ		vs. New York
		ALS MADE	C (07 /00	
Game Half	17 9	Betty Lenr		vs. Atlanta (OT)
пан	9	Betty Lenr Deanna Nol		vs. Atlanta (OT) vs. Detroit
Quarter	7	Deana No		vs. Detroit
Overtime	3	Ruth Ri		vs. Detroit*
		AL ATTEMPTS		
Game Half	32 14	Betty Lenr Betty Lenr		vs. Atlanta (OT) vs. Atlanta (OT)
пан	14	Betty Leni		vs. Atlanta (OT)
	14	Deana Nol		vs. Detroit
	14	Diana Taur		vs. Phoenix
Quarter	10	Deana Nol		vs. Detroit
Overtime	6	Ruth Ri	ley 6/25/04	vs. Detroit
	6	Tamika Catchin	igs 6/26/03	vs. Indiana (20T)
FIELD 0	GOA	L PERCENTA	GE	
		AL PERCENTA A SIX FIELD G		DE)
(MININ	IUN		OALS MA	DE) vs. Sacramento
(MININ Game 1.	1UN 000 ((8-8) Kara Laws	OALS MA son 7/9/04	vs. Sacramento
(MININ Game 1. THREE	1UN 000 (-PO	A SIX FIELD G (8-8) Kara Laws INT FIELD GO	OALS MA on 7/9/04 ALS MAD	vs. Sacramento
(MININ Game 1.	000 (- PO 6	A SIX FIELD G (8-8) Kara Laws INT FIELD GO	OALS MA on 7/9/04 ALS MAD ith 7/22/04	vs. Sacramento E vs. Minnesota
(MININ Game 1. THREE Game	1UN 000 (-PO	A SIX FIELD G (8-8) Kara Laws INT FIELD GO Katie Sm	OALS MA con 7/9/04 ALS MAD ith 7/22/04 rell 7/28/06	vs. Sacramento
(MININ Game 1. THREE Game Half	000 (- PO 6 5	A SIX FIELD G (8-8) Kara Laws INT FIELD GO Katie Sm Nicole Pow	OALS MA son 7/9/04 ALS MAD ith 7/22/04 rell 7/28/06 son 5/20/06	vs. Sacramento E vs. Minnesota vs. Sacramento
(MININ Game 1. THREE Game Half Quarter Overtime	-PO 6 5 4 1	A SIX FIELD G (8-8) Kara Laws INT FIELD GO Katie Sm Nicole Pow Shameka Christ Shameka Christ	OALS MA ion 7/9/04 ALS MAD ith 7/22/04 rell 7/28/06 ion 5/20/06 ion 9/4/09	vs. Sacramento vs. Minnesota vs. Sacramento vs. New York vs. New York*
(MININ Game 1. THREE Game Half Quarter Overtime THREE	PO 6 5 4 1 - PO	A SIX FIELD G (8-8) Kara Laws INT FIELD GO Katie Sm Nicole Pow Shameka Christ Shameka Christ	OALS MA son 7/9/04 ALS MAD ith ith 7/22/04 rell 7/28/06 son 5/20/06 son 9/4/09 AL ATTEN	vs. Sacramento E vs. Minnesota vs. Sacramento vs. New York vs. New York* APTS
(MININ Game 1. THREE Game Half Quarter Overtime	-PO 6 5 4 1 -PO 12	A SIX FIELD G 8-8) Kara Laws INT FIELD GO Katie Sm Nicole Pow Shameka Christ Shameka Christ INT FIELD GO Betty Lenu	OALS MA ion 7/9/04 ALS MAD ith 7/22/04 ith 7/28/06 ion 5/20/06 ion 9/4/09 AL ATTEN iox 6/27/08	vs. Sacramento E vs. Minnesota vs. Sacramento vs. New York vs. New York* MPTS vs. Atlanta (OT)
(MININ Game 1. THREE Game Half Quarter Overtime THREE Game	PO 6 5 4 1 - PO	A SIX FIELD G (8-8) Kara Laws INT FIELD GO Katie Sm Nicole Pow Shameka Christ Shameka Christ	OALS MA ion 7/9/04 ALS MADD ith 7/22/04 ith 7/22/04 ith 7/22/04 ion 5/20/06 ion 9/4/09 AL ATTEN iox 6/27/08 ion 9/4/09	vs. Sacramento E vs. Minnesota vs. Sacramento vs. New York vs. New York* APTS
(MININ Game 1. THREE Game Half Quarter Overtime THREE Game	-PO 6 5 4 1 -PO 12 7	A SIX FIELD G 8-8) Kara Laws INT FIELD GO Katie Sm Nicole Pow Shameka Christ INT FIELD GO Betty Lenr Shameka Christ Allison Feas Tonya Washingt	OALS MA ion 7/9/04 ALS MAD MAD ith 7/22/04 iell 7/28/06 ion 5/20/06 ion 9/4/09 AL ATTEN ion 9/4/09	vs. Sacramento E vs. Minnesota vs. Sacramento vs. New York vs. New York* APTS vs. Atlanta (OT) vs. New York (OT)
(MININ Game 1. THREE Game Half Quarter Overtime THREE Game Half Quarter	AUN 0000 (-PO 6 5 4 1 12 7 7 7 5	A SIX FIELD G 8-8) Kara Laws INT FIELD GO Katie Sm Nicole Pow Shameka Chrisi Shameka Chrisi INT FIELD GO Betty Lem Shameka Chrisi Allison Feas Tonya Washing Betty Lem	OALS MA ion 7/9/04 ALS MAD MAD ith 7/22/04 rell 7/28/06 ion 5/20/06 ion 9/4/09 AL ATTEN nox 6/27/08 ion 9/4/09 ter 7/26/03 ion 6/13/03 iox 6/27/08	vs. Sacramento E vs. Minnesota vs. Sacramento vs. New York vs. New York* APTS vs. Atlanta (OT) vs. New York (OT) vs. Mashington vs. Atlanta (OT)
(MININ Game 1. THREE Game Half Quarter Overtime THREE Game Half	AUN 0000 (-PO 6 5 4 1 -PO 12 7 7 7 7	A SIX FIELD G 8-8) Kara Laws INT FIELD GO Katie Sm Nicole Pow Shameka Christ INT FIELD GO Betty Lenr Shameka Christ Allison Feas Tonya Washingt	OALS MA ion 7/9/04 ALS MAD MAD ith 7/22/04 rell 7/28/06 ion 5/20/06 ion 9/4/09 AL ATTEN nox 6/27/08 ion 9/4/09 ter 7/26/03 ion 6/13/03 iox 6/27/08	vs. Sacramento E vs. Minnesota vs. Sacramento vs. New York xs. New York* APTS vs. Atlanta (OT) vs. Charlotte vs. Washington
(MININ Game 1. THREE Game Half Quarter Overtime Half Quarter Overtime	TUN 0000 (-PO 6 5 4 1 12 7 7 7 5 2	A SIX FIELD G 8-8) Kara Laws INT FIELD GO Katie Sm Nicole Pow Shameka Christ Shameka Christ INT FIELD GO Betty Lenr Shameka Christ Allison Feas Tonya Washingt Betty Lenr Shameka Christ	OALS MA con 7/9/04 ALS MAD MAD dith 7/22/04 r/22/04 r/22/04 con 5/20/06 con 5/20/06 con 5/20/06 con 5/20/06 con 9/4/09 AL ATTEM 7/26/03 con 6/13/03 nox 6/27/08 con 6/2/08 con 9/4/09	vs. Sacramento E vs. Minnesota vs. Sacramento vs. New York vs. New York* APTS vs. Atlanta (OT) vs. Charlotte vs. Atlanta (OT) vs. Atlanta (OT) vs. Atlanta (OT) vs. Atlanta (OT) vs. Atlanta (OT) vs. New York
(MININ Game 1. THREE Game Half Quarter Overtime Half Quarter Overtime THREE	100 0000 (-PO 6 5 4 1 -PO 12 7 7 7 5 2 -PO	A SIX FIELD G 8-8) Kara Laws INT FIELD GO Katie Sm Nicole Pow Shameka Chrisi Shameka Chrisi INT FIELD GO Betty Lem Shameka Chrisi Allison Feas Tonya Washing Betty Lem	OALS MA ion 7/9/04 ALS MAD ith 7/22/04 ith 7/22/04 ion 5/20/06 ion 9/4/09 AL ATTEN nox 6/27/08 ion 9/4/09 ter 7/26/03 ion 6/13/03 ion 6/13/03 ion 6/27/08 ion 9/4/09 AL PERCE AL PERCE	vs. Sacramento E vs. Minnesota vs. Sacramento vs. New York vs. New York * APTS vs. Atlanta (0T) vs. Atlanta (0T) vs. Atlanta (0T) vs. Atlanta (0T) vs. New York NTAGE
(MININ Game 1. THREE Game Half Quarter Overtime Half Quarter Overtime THREE (MININ	-PO 6 5 4 1 -PO 12 7 7 5 2 -PO	A SIX FIELD G 8-8) Kara Laws INT FIELD GO Katie Sm Nicole Pow Shameka Christ Shameka Christ Allison Feas Tonya Washingt Betty Lenr Shameka Christ Allison Feas Tonya Washingt Betty Lenr Shameka Christ	OALS MA in 7/9/04 ALS MAD ith 7/22/04 7/28/06 ion 5/20/06 ion 9/4/09 AL ATTEN ion 6/27/08 ion 9/4/09 ter 7/26/03 ion 6/13/03 ion 6/13/03 ion 6/27/08 ion 9/4/09 AL PERCE GOALS M	vs. Sacramento E vs. Minnesota vs. Sacramento vs. New York vs. New York * APTS vs. Atlanta (0T) vs. Atlanta (0T) vs. Atlanta (0T) vs. Atlanta (0T) vs. New York NTAGE
(MININ Game 1. THREE Game Half Quarter Overtime THREE Game Half Quarter Overtime THREE Game 1.	AUN 0000 (-PO 6 5 4 1 -PO 12 7 7 5 2 -PO AUN 0000 (A SIX FIELD G 8-8) Kara Laws INT FIELD GO Katie Sm Nicole Pow Shameka Christ Shameka Christ INT FIELD GO Betty Lenr Shameka Christ Allison Feas Tonya Washingt Betty Lenr Shameka Christ INT FIELD GO A FOUR State Colem	OALS MA con 7/9/04 ALS MAD dith 7/22/04 r/22/04 r/28/06 con 5/20/06 con 9/4/09 AL ATTEM nox 6/27/08 con 6/20/03 con 6/21/08 con 9/4/09 AL PERCE GOALS M an 6/6/09 ley 6/27/06	vs. Sacramento E vs. Minnesota vs. Sacramento vs. New York vs. New York MPTS vs. Atlanta (OT) vs. New York (OT) vs. Charlotte vs. Mashington vs. Atlanta (OT) vs. New York WTAGE ADE) vs. Washington vs. Houston
(MINIA Game 1. THREE Game Half Quarter Overtime THREE Game Half Quarter Overtime THREE (MINIA Game 1. . 1.	AUN 0000 (-PO 6 5 4 1 -PO 12 7 7 5 2 -PO AUN 0000 (A SIX FIELD G 8-8) Kara Laws INT FIELD GO Katie Sm Nicole Pow Shameka Chrisis Shameka Chrisis INT FIELD GO Betty Lenr Shameka Chrisis Allison Feas Tonya Washingt Betty Lenr Shameka Chrisis INT FIELD GO AFOUR FIELD GO AFOUR FIELD GO AFOUR FIELD GO AFOUR Sta Colem 4-4) Dawn Sta	OALS MA con 7/9/04 ALS MAD dith 7/22/04 r/22/04 7/28/06 con 5/20/06 con 9/4/09 AL ATTEM nox 6/27/08 con 6/20/06 con 9/4/09 ter 7/26/03 con 6/13/03 nox 6/27/08 con 9/4/09 AL PERCE GOALS M an 6/6/09 ley 6/27/06	vs. Sacramento E vs. Minnesota vs. Sacramento vs. New York vs. New York MPTS vs. Atlanta (OT) vs. New York (OT) vs. Charlotte vs. Mashington vs. Atlanta (OT) vs. New York WTAGE ADE) vs. Washington vs. Houston
(MININ Game 1. THREE Game Half Quarter Overtime THREE Game Half Quarter Overtime THREE (MININ Game 1. 1.	-PO 6 5 4 1 -PO 12 7 7 5 2 -PO MUN 000 (000 (000 (A SIX FIELD G 8-8) Kara Laws INT FIELD GO Katie Sm Nicole Pow Shameka Christ INT FIELD GO Betty Lenr Shameka Christ Allison Feas Tonya Washing Betty Lenr Shameka Christ INT FIELD GO AFOUR FIELD A-4) Marissa Colem 4-4) Dawn Sta 5-5) Kara Laws	OALS MA con 7/9/04 ALS MAD dith 7/22/04 r/22/04 r/28/06 con 5/20/06 con 9/4/09 AL ATTEM nox 6/27/08 con 6/20/03 con 6/21/08 con 9/4/09 AL PERCE GOALS M an 6/6/09 ley 6/27/06	vs. Sacramento E vs. Minnesota vs. Sacramento vs. New York vs. New York MPTS vs. Atlanta (OT) vs. New York (OT) vs. Charlotte vs. Mashington vs. Atlanta (OT) vs. New York WTAGE ADE) vs. Washington vs. Houston
(MINIA Game 1. THREE Game Half Quarter Overtime THREE Game Half Quarter Overtime THREE (MINIA Game 1. . 1.	-PO 6 5 4 1 -PO 12 7 7 5 2 -PO MUN 000 (000 (000 (A SIX FIELD G 8-8) Kara Laws INT FIELD GO Katie Sm Nicole Pow Shameka Christ Shameka Christ INT FIELD GO Betty Lenr Shameka Christ Allison Feas Tonya Washing Betty Lenr Shameka Christ INT FIELD GO A FOUR FIELD A FOUR FIELD 4-4) Marissa Colem 4-4) Dawn Sta 5-5) Kara Laws	OALS MA ion 7/9/04 ALS MADi ALS MADi ith 7/22/04 ith 7/28/06 ion 5/20/06 ion 9/4/09 AL ATTEM nox 6/27/08 ion 6/20/03 ion 6/13/03 iox 6/27/08 ion 9/4/09 AL PERCE GOALS M goan 6/6/09 ley 6/27/06 ion 6/27/06 ion 7/9/04	vs. Sacramento E vs. Minnesota vs. Sacramento vs. New York vs. New York MPTS vs. Atlanta (OT) vs. New York (OT) vs. Charlotte vs. Mashington vs. Atlanta (OT) vs. New York WTAGE ADE) vs. Washington vs. Houston
(MINIA Game 1. THREE Game Half Quarter Overtime THREE Game Half Quarter Overtime THREE (MINA Game 1.	IDENTIFY and PODE STATE OUD OUT OF STATE OUD OUT OF STATE OUD OUT OF STATE OUD OUT OUT OUT OF STATE OUD OUT OUT OUT OUT OUT OUT OUT OUT OUT OUT	A SIX FIELD G 8-8) Kara Laws INT FIELD GO Katie Sm Nicole Pow Shameka Christ Shameka Christ INT FIELD GO Betty Lenr Shameka Christ Allison Feas Tonya Washingt Betty Lenr Shameka Christ INT FIELD GO A FOUR FIELD GO A FOUR FIELD GO A FOUR FIELD GO A FOUR FIELD GO Shameka Colem 4-4) Marissa Colem 4-4) Dawn Sta 5-5) Kara Laws OWS MADE	OALS MA ion 7/9/04 ALS MAD alls MAD ith 7/22/04 ith 7/22/06 ion 5/20/06 ion 9/4/09 AL ATTEN nox 6/27/08 ion 9/4/09 AL PERCE GOALS GOALS Man a 6/6/09 ion 7/9/04 rrie 9/13/08	vs. Sacramento E vs. Minnesota vs. Sacramento vs. New York X X X X X X X X X X X X X
(MININ Game 1. THREE Game Half Overtime THREE Game Half Game 1. 1. FREE T Game Half Quarter	-PO 6 5 4 1 -PO 12 7 7 5 2 -PO 000 (000 (000 (000 (000 (13 8 8	A SIX FIELD G 8-8) Kara Laws INT FIELD GO Katie Sm Nicole Pow Shameka Chrisis Shameka Chrisis INT FIELD GO Betty Lenr Shameka Chrisis Allison Feas Tonya Washingt Betty Lenr Shameka Chrisis INT FIELD GO A FOUR FIELD A+4) Marissa Colem 4-4) Dawn Sta 5-5) Kara Laws OWS MADE Monique Curr Shameka Chrisis Shameka Chrisis	OALS MA ion 7/9/04 ALS MADi ALATTER Nox ALATTER Nox ALATTER Nox ALATTER Nox ALATTER Nox ALATTER ALATTER ALATTER ALATTER ALATTER ALATTER ALPACAUS ALPERCE GOALS M BLO ALPERCE GOALS M ALPACON Y/26/07	vs. Sacramento E vs. Minnesota vs. Sacramento vs. New York vs. New York* MPTS vs. Atlanta (OT) vs. New York (OT) vs. Charlotte vs. Washington vs. Atlanta (OT) vs. New York NTAGE ADE) vs. Washington vs. Sacramento vs. Washington vs. New York vs. New York
(MININ Game 1. THREE Game Half Overtime THREE Game Half Game 1. 1. Same 1. 1. Same Alf	-PO 6 5 4 1 -PO 12 7 7 5 2 -PO 000 (000 (00 (0))))))))))	A SIX FIELD G 8-8) Kara Laws INT FIELD GO Katie Sm Nicole Pow Shameka Christ Shameka Christ INT FIELD GO Betty Lenr Shameka Christ INT FIELD GO HOUR FIELD GO A FOUR FIELD GO A FOUR FIELD GO A FOUR FIELD GO Shameka Christ Shameka Christ Shameka Christ Shameka Christ Shameka Christ	OALS MA con 7/9/04 ALS MAD 7/9/04 ALS MAD MAD cith 7/22/04 rith 7/22/04 con 5/20/06 con 5/20/06 con 9/4/09 AL ATTEM 7/26/03 con 6/27/08 con 6/27/08 con 9/4/09 AL PERCE GOALS M GOALS M n an 6/6/09 ley 6/27/06 con 7/26/07 con 7/26/07 con 7/26/07 con 9/4/09	vs. Sacramento E vs. Minnesota vs. Sacramento vs. New York APTS vs. Atlanta (OT) vs. Atlanta (O
(MININ Game 1. THREE Game Half Overtime THREE Game Half Game 1. 1. FREE T Game Half Quarter	-PO 6 5 4 1 -PO 12 7 7 5 2 -PO 000 (000 (000 (000 (000 (13 8 8	A SIX FIELD G 8-8) Kara Laws INT FIELD GO Katie Sm Nicole Pow Shameka Chrisis Shameka Chrisis INT FIELD GO Betty Lenr Shameka Chrisis Allison Feas Tonya Washingt Betty Lenr Shameka Chrisis INT FIELD GO A FOUR FIELD A+4) Marissa Colem 4-4) Dawn Sta 5-5) Kara Laws OWS MADE Monique Curr Shameka Chrisis Shameka Chrisis	OALS MA con 7/9/04 ALS MAD 7/9/04 ALS MAD MAD cith 7/22/04 rith 7/22/04 con 5/20/06 con 5/20/06 con 9/4/09 AL ATTEM 7/26/03 con 6/27/08 con 6/27/08 con 9/4/09 AL PERCE GOALS M GOALS M n an 6/6/09 ley 6/27/06 con 7/26/07 con 7/26/07 con 7/26/07 con 9/4/09	vs. Sacramento E vs. Minnesota vs. Sacramento vs. New York vs. New York* MPTS vs. Atlanta (OT) vs. New York (OT) vs. Charlotte vs. Washington vs. Atlanta (OT) vs. New York NTAGE ADE) vs. Washington vs. Sacramento vs. Washington vs. New York vs. New York
(MINIA Game 1. THREE Game Half Overtime THREE Game Half Game 1. 1. 1. FREE T Game Half Quarter Overtime	-PO 6 5 4 1 -PO 12 7 7 5 2 -PO 000 (000 (000 (000 (000 (000 (13 8 8 3 3 3	A SIX FIELD G 8-8) Kara Laws INT FIELD GO Katie Sm Nicole Pow Shameka Christ Shameka Christ INT FIELD GO Betty Lenr Shameka Christ INT FIELD GO HOUR FIELD GO A FOUR FIELD GO A FOUR FIELD GO A FOUR FIELD GO Shameka Christ Shameka Christ Shameka Christ Shameka Christ Shameka Christ	OALS MA ion 7/9/04 ALS MADi MADi ALS MADi MADi ALS MADi MADi ALS MADi 7/28/06 ion 5/20/06 ion 9/4/09 AL ATTEN Nox Nox 6/27/08 ion 6/21/08 ion 9/4/09 AL PERCE GOALS M GOALS M 6/6/09 ley 6/27/06 ion 7/26/07 ion 9/4/09	vs. Sacramento E vs. Minnesota vs. Sacramento vs. New York APTS vs. Atlanta (OT) vs. Atlanta (O
(MININ Game 1. THREE Game Half Quarter Overtime THREE Game Half Game 1. FREE T Game Half Quarter Overtime	-PO 6 5 4 1 -PO 12 7 7 5 2 -PO 000 (0000 (0000 (0000 (0000 (0000 (0000 (0000 (0000 (0000 (13 8 8 3 3 - HR 15	A SIX FIELD G 8-8) Kara Laws INT FIELD GO Katie Sm Nicole Pow Shameka Chrisi Shameka Chrisi INT FIELD GO Betty Lenr Shameka Chrisi Allison Feas Tonya Washing Betty Lenr Shameka Chrisi INT FIELD GO A FOUR FIELD OW SMADE Monique Cur Shameka Chrisi Shameka Chrisi Shameka Chrisi Shameka Chrisi Shameka Chrisi Shameka Chrisi Shameka Chrisi	OALS MA ion 7/9/04 ALS MAD alls MAD ith 7/22/04 ith 7/22/04 ith 7/28/06 ion 5/20/06 ion 9/4/09 AL ATTEN nox 6/27/08 ion 6/13/03 nox 6/27/08 ion 9/4/09 AL PERCE GOALS M an 6/6/09 ion 7/26/07 ion 9/4/09 ley 6/22/03 is 9/13/08	vs. Sacramento E vs. Minnesota vs. Sacramento vs. New York MPTS vs. Atlanta (0T) vs. Vew York (0T) vs. Vew York (0T) vs. Charlotte vs. Washington vs. Atlanta (0T) vs. New York CNTAGE ADE) vs. Washington vs. Sacramento vs. Washington vs. New York vs. New York vs. New York vs. New York vs. New York vs. Detroit vs. Washington
(MININ Game 1. THREE Game Half Overtime THREE Game Half Game 1. 1. 1. 1. 5 FREE T Game Half Quarter Overtime	-PO 6 5 4 1 -PO 12 7 7 5 2 -PO 000 (000 (00 (0))))))))))	A SIX FIELD G 8-8) Kara Laws INT FIELD GO Katie Sm Nicole Pow Shameka Christ Shameka Christ Allison Feas Tonya Washingt Betty Lenr Shameka Christ INT FIELD GO A FOUR FIELD A HATISSA Colem (A-4) Dawn Sta 5-5) Kara Laws OWS MADE Monique Cur Shameka Christ Shameka Christ	OALS MA ion 7/9/04 ALS MAD ALS MAD ith 7/22/04 ith 7/22/04 ith 7/28/06 ion 5/20/06 ion 9/4/09 AL ATTEN ion 6/27/08 ion 6/13/03 ion 6/13/03 ion 6/13/03 ion 6/13/03 ion 6/27/08 an 6/6/09 ion 7/26/07 ion 9/4/09 iey 6/22/03 ison 5/24/08	vs. Sacramento E vs. Minnesota vs. Sacramento vs. New York vs. New York MPTS vs. Atlanta (OT) vs. Charlotte vs. Washington vs. Atlanta (OT) vs. Charlotte vs. Washington vs. Atlanta (OT) vs. New York NTAGE ADE) vs. Washington vs. Sacramento vs. New York vs. New York vs. New York vs. New York vs. New York vs. New York vs. Detroit vs. Sacramento
(MININ Game 1. THREE Game Half Quarter Overtime THREE Game Half Game 1. FREE T Game Half Quarter Overtime	-PO 6 5 4 1 -PO 12 7 7 5 2 -PO 000 (0000 (0000 (0000 (0000 (0000 (0000 (0000 (0000 (0000 (13 8 8 3 3 - HR 15	A SIX FIELD G 8-8) Kara Laws INT FIELD GO Katie Sm Nicole Pow Shameka Chrisi Shameka Chrisi INT FIELD GO Betty Lenr Shameka Chrisi Allison Feas Tonya Washing Betty Lenr Shameka Chrisi INT FIELD GO A FOUR FIELD OW SMADE Monique Cur Shameka Chrisi Shameka Chrisi Shameka Chrisi Shameka Chrisi Shameka Chrisi Shameka Chrisi Shameka Chrisi	OALS MA con 7/9/04 ALS MAD MAD atts MAD ALS MAD MAD atts Attrent attrent 7/28/06 attrent 6/27/08 attrent 6/26/03 attrent 6/6/09 ley 6/27/06 attrent 7/26/07 attrent 9/13/08	vs. Sacramento E vs. Minnesota vs. Sacramento vs. New York MPTS vs. Atlanta (0T) vs. Vew York (0T) vs. Vew York (0T) vs. Charlotte vs. Washington vs. Atlanta (0T) vs. New York CNTAGE ADE) vs. Washington vs. Sacramento vs. Washington vs. New York vs. New York vs. New York vs. New York vs. New York vs. Detroit vs. Washington

FREE THROW PERCENTAGE (MINIMUM SEVEN FREE THROWS MADE) Game 1.000 (11-11) Sheryl Swoopes 7/15/05 vs. Houston 1.000 (8-8) Shameka Christon 7/26/07 vs. New York 1.000 (7-7) Barb Farris 5/20/06 vs. New York 1.000 (7-7) Plenette Pierson 7/30/05 vs. Detroit 1.000 (7-7) Mwadi Mabika 5/27/04 vs. Los Angeles 1.000 (7-7) Yolanda Griffith 7/4/03 vs. Sacramento REBOUNDS Game 21 Cheryl Ford 6/22/03 vs. Detroit (OT) **S**2 Natalie Williams 7/6/04 vs. Indiana (OT) 11 11 Cheryl Ford 6/22/03 vs. Detroit (OT) Quarter 7 Laura Harper 7/22/09 vs. Sacramento 7 Cheryl Ford 7/11/09 vs. Detroit Cheryl Ford 5/27/06 vs. Detroit (OT) Overtime 4 Δ Tamika Catchings 6/26/03 vs. Indiana (20T) -OFFENSIVE REBOUNDS Game 9 Janell Burse 6/9/06 vs. Seattle 6 Janell Burse 6/9/06 vs. Seattle 6 Natalie Williams 7/6/04 vs. Indiana (OT) 4 Cheryl Ford 7/11/09 vs. Detroit* Essence Carson 9/4/09 vs. New York* Overtime 2 **DEFENSIVE REBOUNDS** Game 17 Elena Baranova 8/20/05 vs. New York 17 Cheryl Ford 6/22/03 vs. Detroit (OT) 9 Elena Baranova 8/20/05 vs. New York 9 Cheryl Ford 6/22/03 vs. Detroit (OT) Quarter 6 Tangela Smith 7/28/09 vs. Phoenix* Overtime 3 Tammy Sutton-Brown 6/18/04 vs. Charlotte ASSISTS Game 11 Annie Burgess 6/13/03 vs. Washington 7 Shannon Johnson 7/1/08 vs. Houston Sue Bird 6/9/06 vs. Seattle Quarter 5 Christina Wirth 9/13/09 vs. Indiana* Stephanie White 6/26/03 vs. Indiana Overtime 3 DISQUALIFICATIONS Natalie Williams Game 2 Plenette Pierson 1 Shavonte Zellous 1 Shameka Christon 1 1 Essence Carson STEALS Game 5 Nicky Anosike 8/22/09 vs. Minnesota* 4 Chamique Holdsclaw 6/30/04 vs. Washington Elaine Powell 6/6/04 vs. Detroit 4 Tamika Catchings 6/29/07 vs. Indiana Quarter 3 Kelly Mazzante 7/6/06 vs. Charlotte 3 Overtime 1 Alexis Hornbuckle 7/11/09 vs. Detroit* TURNOVERS Game 8 Chamique Holdsclaw 6/30/04 vs. Washington Half 6 Sylvia Fowles 9/5/08 vs. Chicago Sophia Young 9/7/08 vs. San Antonio Quarter 4 Kelly Miller 7/8/06 vs. Phoenix Δ Overtime 2 Plenette Pierson 5/27/06 vs. Detroit BLOCKED SHOTS 5 Nicole Ohlde 7/22/04 vs. Minnesota Chasity Melvin 6/6/09 vs. Washington 4 Nicole Ohlde 7/22/04 vs. Minnesota Δ Chasity Melvin 6/6/09 vs. Washington

Cheryl Ford 7/11/09 vs. Detroit

Half

Half

Half

Half

Half

Game

Quarter 3

Overtime 2

Half

Quarter

4

Ruth Riley 6/22/03 vs. Detroit

	OPPO	NENT TEAM	HIGHS
POINTS			
Game	101	6/27/08	vs. Atlanta (OT)
Half	55	5/24/03	vs. Los Angeles
Quarter	34	6/17/07	vs. Chicago
Overtime	21	6/26/03	vs. Indiana
FIELD GO			
Game	38 38	6/27/08	vs. Atlanta (OT)
Half	23	5/26/07 5/26/07	vs. Los Angeles vs. Los Angeles
Quarter	25 14	7/2/09	vs. Los Angeles vs. Phoenix
quarter	14	5/26/07	vs. Los Angeles
Overtime	7	6/22/03	vs. Detroit
overtime	/	0/22/03	VS. Detroit
FIELD GO		MPTS	
Game	91	6/27/08	vs. Atlanta (OT)
Half	45	6/27/08	vs. Atlanta (OT)
Quarter	25	8/7/07	vs. Sacramento
Overtime	14	6/26/03	vs. Indiana
FIELD GO	AL PERC	ENTAGE	
Game.550 (33		8/25/09	vs. Detroit
		LD GOALS M	
Game	14	6/27/08	vs. Atlanta (OT)
Half	8	6/27/08	vs. Atlanta (OT)
	8	8/12/03	vs. New York
Quarter	5	6/29/08	vs. Phoenix
	5	6/27/08	vs. Atlanta (OT)
0	5	5/20/06	vs. New York
Overtime	2 2	6/27/08 6/26/03	vs. Atlanta (OT) vs. Indiana
	Z	0/20/03	vs. iliulalla
THREE-P	OINT FIE	LD GOAL AT	FEMPTS
Game	32	6/27/08	vs. Atlanta (OT)
Half	16	9/4/09	vs. New York (OT)
Quarter	10	6/27/08	vs. Atlanta (OT)
	10	7/20/06	vs. Chicago
Overtime	5	6/26/03	vs. Indiana (20T)
THREE-P	OINT FIE	LD GOAL PER	RCENTAGE
Game .750 (9		7/9/04	vs. Sacramento
FREE THE			
Game	25	7/11/09	vs. Detroit (OT)
	25	6/17/07	vs. Chicago
Half	18	5/20/06	vs. New York
Quarter	15	6/17/07	vs. Chicago
Overtime	7	6/26/03	vs. Indiana (20T)
FREE THE	ROW ATT	EMPTS	
Game	34	6/22/03	vs. Detroit (OT)
Half	23	5/20/06	vs. New York
Quarter	18	6/17/07	vs. Chicago
Overtime	8	6/18/04	vs. Charlotte
	8	6/22/03	vs. Detroit
FREE THE	ROW PFR	CENTAGE	
Game1.000 (1		7/15/08	vs. New York
1.000 (11		6/28/05	vs. Sacramento
1.000 (11		8/3/03	vs. Indiana
1.000 (11		9/17/04	vs. New York
REBOUNI			
Game	50	5/27/06	vs. Detroit (OT)
Half	26	7/24/07	vs. Detroit
Quarter	16	8/7/07	vs. Sacramento
Overtime	9	6/26/03	vs. Indiana (20T)

OLLEVS	IVE REB	UUNDS	
Game	21	6/18/05	vs. Detroit
Half	12	7/26/05	vs. Indiana
	12	6/18/05	vs. Detroit
Quarter	8	6/27/06	vs. Houston
Overtime	3	6/25/04	vs. Detroit*
DEFENS	IVE REB	OUNDS	
Game	37	7/11/09	vs. Detroit (OT)
	37	6/10/07	vs. Detroit
Half	23	7/28/09	vs. Phoenix
Quarter	14	6/10/07	vs. Detroit
Overtime	6	6/26/03	vs. Indiana (20
ASSIST	-		
Game	24	8/25/09	vs. Detroit
	24	6/27/08	vs. Atlanta (OT)
	24	7/24/07	vs. Detroit
Half	17	5/27/08	vs. Indiana
Quarter	10	6/14/09	vs. Atlanta
Overtime	5	6/26/03	vs. Indiana (20
PERSON			
Game	34	6/27/08	vs. Atlanta (OT)
Half	22	9/19/04	vs. Indiana
Quarter	11	6/10/07	vs. Detroit
	11	7/6/06	vs. Charlotte
Overtime	11	6/27/08	vs. Atlanta (OT)
STEALS			
Game	15	5/30/08	vs. New York
Half	10	5/30/08	vs. New York
Quarter	6	5/30/08	vs. New York
	6	8/11/06	vs. Indiana
Overtime	2	6/27/08	vs. Atlanta (OT)
TURNO	ERS		
Game	23	6/7/03	vs. Houston
lalf	14	6/6/04	vs. Detroit
Juarter	9	8/25/09	vs. Detroit
	9	6/19/09	vs. Chicago
Overtime	4	5/27/06	vs. Detroit
BLOCKE	D SHOT	5	
Game	8	7/15/08	vs. New York
	8	7/22/04	vs. Minnesota
	7	7/22/04	vs. Minnesota *
Half			
	4	7/28/09	
	4 4	7/28/09 6/27/08	vs. Phoenix vs. Atlanta (OT)
Half Quarter Overtime	-		vs. Phoenix
Quarter	4	6/27/08 7/11/09	vs. Phoenix vs. Atlanta (OT) vs. Detroit (OT)
Quarter Overtime	4	6/27/08	vs. Phoenix vs. Atlanta (OT) vs. Detroit (OT)
Quarter Overtime POINTS	4 2 OPP	6/27/08 7/11/09 'ONENT TEAM	vs. Phoenix vs. Atlanta (OT) vs. Detroit (OT) LOWS
Quarter Overtime POINTS Game	4 2 OPP 43	6/27/08 7/11/09 ONENT TEAM 9/3/04	vs. Phoenix vs. Atlanta (OT) vs. Detroit (OT) LOWS vs. New York
Quarter Overtime POINTS Game Half	4 2 OPP 43 17	6/27/08 7/11/09 ONENT TEAM 9/3/04 7/20/07	vs. Phoenix vs. Atlanta (OT) vs. Detroit (OT) LOWS vs. New York vs. Seattle
Quarter Overtime POINTS Game Half Quarter	4 2 OPP 43 17 4	6/27/08 7/11/09 ONENT TEAM 9/3/04 7/20/07 8/3/06	vs. Phoenix vs. Atlanta (OT, vs. Detroit (OT) LOWS vs. New York vs. Seattle vs. Los Angeles
Quarter Overtime POINTS Game Half Quarter Overtime	4 2 OPP 43 17 4 6	6/27/08 7/11/09 ONENTTEAM 9/3/04 7/20/07 8/3/06 6/25/04	vs. Phoenix vs. Atlanta (OT) vs. Detroit (OT) LOWS vs. New York vs. Seattle
Quarter Overtime POINTS Game Half Quarter Overtime FIELD G	4 2 OPP 43 17 4 6 DALS M	6/27/08 7/11/09 ONENTTEAM 9/3/04 7/20/07 8/3/06 6/25/04 ADE	vs. Phoenix vs. Atlanta (OT) vs. Detroit (OT) LOWS vs. New York vs. Seattle vs. Los Angeles vs. Detroit
Quarter Overtime POINTS Game Half Quarter Overtime FIELD G	4 2 0PP 43 17 4 6 0ALS M 17	6/27/08 7/11/09 ONENT TEAM 9/3/04 7/20/07 8/3/06 6/25/04 ADE 8/13/09	vs. Phoenix vs. Atlanta (OT) vs. Detroit (OT) LOWS vs. New York vs. Seattle vs. Los Angeles vs. Detroit vs. Seattle
Quarter Overtime POINTS Game Half Quarter Overtime FIELD G Game	4 2 OPP 43 17 4 6 DALS M 17 17	6/27/08 7/11/09 ONENT TEAM 9/3/04 7/20/07 8/3/06 6/25/04 ADE 8/13/09 9/3/04	vs. Phoenix vs. Atlanta (OT) vs. Detroit (OT) LOWS vs. New York vs. Seattle vs. Los Angeles vs. Detroit vs. Seattle vs. Seattle vs. New York
Quarter	4 2 43 17 4 6 DALS M. 17 17 6	6/27/08 7/11/09 ONENT TEAM 9/3/04 7/20/07 8/3/06 6/25/04 ADE 8/13/09 9/3/04 8/13/09	vs. Phoenix vs. Atlanta (OT) vs. Detroit (OT) LOWS vs. New York vs. Seattle vs. Los Angeles vs. Detroit vs. Seattle vs. New York vs. Seattle
Quarter Overtime POINTS Game Half Quarter Overtime FIELD G4 Game Half	4 2 0PP 43 17 4 6 0DALS ML 17 17 6 6 6	6/27/08 7/11/09 ONENTTEAM 9/3/04 7/20/07 8/3/06 6/25/04 ADE 8/13/09 9/3/04 8/13/09 8/12/03	vs. Phoenix vs. Atlanta (OT) vs. Detroit (OT) LOWS vs. New York vs. Seattle vs. Los Angeles vs. Detroit vs. Seattle vs. New York vs. Seattle vs. New York
Quarter Overtime POINTS Game Half Quarter Overtime FIELD G4 Game Half	4 2 0PP 43 17 4 6 0 DALS M 17 17 6 6 2	6/27/08 7/11/09 ONENTTEAM 9/3/04 7/20/07 8/3/06 6/25/04 ADE 8/13/09 9/3/04 8/13/09 8/12/03 8/13/09	vs. Phoenix vs. Atlanta (OT) vs. Detroit (OT) LOWS vs. New York vs. Seattle vs. Los Angeles vs. Detroit vs. Seattle vs. New York vs. Seattle vs. New York vs. Seattle
Quarter Overtime POINTS Game Half Quarter Overtime FIELD G4 Game Half Quarter	4 2 0PP 43 17 4 6 0 DALS M 17 17 6 6 6 2 2	6/27/08 7/11/09 ONENTTEAM 9/3/04 7/20/07 8/3/06 6/25/04 ADE 8/13/09 9/3/04 8/13/09 8/12/03 8/13/09 8/13/09 8/13/09	vs. Phoenix vs. Atlanta (07) vs. Detroit (07) LOWS vs. New York vs. Seattle vs. Los Angeles vs. Detroit vs. Seattle vs. New York vs. Seattle vs. New York vs. Seattle vs. New York vs. Seattle vs. Los Angeles
Quarter Overtime POINTS Game Half Quarter Overtime FIELD G4 Game Half Quarter	4 2 43 17 4 6 0 DALS M. 17 6 6 6 2 2 2	6/27/08 7/11/09 ONENT TEAM 9/3/04 7/20/07 8/3/06 6/25/04 ADE 8/13/09 9/3/04 8/13/09 8/12/03 8/13/09 8/12/03 8/13/09 8/3/06 5/27/06	vs. Phoenix vs. Atlanta (OT) vs. Detroit (OT) LOWS vs. New York vs. Seattle vs. Los Angeles vs. Detroit vs. Seattle vs. New York vs. Seattle vs. Detroit
Quarter Overtime POINTS Game Half Quarter Overtime FIELD G Game	4 2 0PP 43 17 4 6 0 DALS M 17 17 6 6 6 2 2	6/27/08 7/11/09 ONENTTEAM 9/3/04 7/20/07 8/3/06 6/25/04 ADE 8/13/09 9/3/04 8/13/09 8/12/03 8/13/09 8/13/09 8/13/09	vs. Phoenix vs. Atlanta (OT) vs. Detroit (OT) LOWS vs. New York vs. Seattle vs. Los Angeles vs. Detroit vs. Seattle vs. New York vs. Seattle vs. New York vs. Seattle vs. New York vs. Seattle vs. New York vs. Seattle vs. Los Angeles

			TEMPTS
vs. Detroit	Game		8/23/05
vs. Indiana	Half	21	8/23/05
vs. Detroit		21	8/12/03
vs. Houston	Quarter	10	8/25/09
vs. Detroit*	Overtime	4	6/18/04
vs. Detroit (OT)	Game.288 (1		RCENTAGI 7/19/09
vs. Detroit			
vs. Phoenix			IELD GOA
vs. Detroit	Game	0	8/9/09
vs. Indiana (20T)	Half	0	Many tim
	Quarter	0	Many tim
	Overtime	0	5/27/06
vs. Detroit		0	6/25/04
vs. Atlanta (OT)		0	6/22/03
vs. Detroit	THREE-F	POINT F	IELD GOA
vs. Indiana	Game	2	7/30/05
vs. Atlanta	Half	0	7/30/05
vs. Indiana (20T)		Ő	6/18/05
	Quarter	0	Many tim
vs. Atlanta (OT)	Overtime	0	5/27/06
vs. Indiana		0	6/22/03
vs. Detroit		-	
vs. Charlotte			IELD GOA
vs. Atlanta (OT)	Game .000 (8/9/09
		(0-5)	9/5/08
N. W. I		(0-4)	8/18/05
vs. New York		(0-2)	7/30/05
vs. New York vs. New York		(0-4)	7/15/05
vs. Indiana	.000	(0-6)	6/25/04
vs. Atlanta (OT)	FREE TH	ROWS	MADE
vs. Atlalita (01)	Game	3	8/1/06
	Half	0	Many tim
vs. Houston	Quarter	0	Many tim
vs. Detroit	Overtime	0	6/25/04
vs. Detroit	ED FF TH	DOW A	TTEMPTS
vs. Chicago	Game		9/17/04
vs. Detroit	Half	0	8/19/09
	Quarter	0 0	Many tim
vs. New York	Overtime	Ő	6/25/04
vs. Minnesota			
vs. Minnesota *			ERCENTAC
vs. Phoenix	Game .455 (6/27/06
vs. Atlanta (OT)*	.455 (5-11)	7/22/05
vs. Detroit (OT)	REBOUN	DS	
	Game	20	9/17/04
ws	Half	8	9/13/08
		8	8/23/05
	Quarter	3	8/22/09
vs. New York	Overtime	1	6/27/08
vs. Seattle	0		
vs. Los Angeles	OFFENS		
vs. Detroit	Game Half	1	5/22/04 7/26/05
	пан	0	6/7/05
vs. Seattle		0	5/22/04
vs. New York	Quarter	0	Many tim
vs. Seattle	Overtime	0	6/27/08
vs. New York	01010100	v	0/2//00
vs. Seattle			
vs. Los Angeles			

TTEMPTS		DEFENS	IVE REI	BOUNDS
8/23/05	vs. Indiana	Game	13	9/13/0
8/23/05	vs. Indiana		13	9/17/0
8/12/03	vs. New York	Half	2	9/13/0
8/25/09	vs. Detroit*	Quarter	0	9/13/0
6/18/04	vs. Charlotte	Overtime	1	6/27/0
ERCENTAGE		ASSIST	S	
7/19/09	vs. Indiana	Game	7	6/21/0
FIELD GOALS M		Half	7 2	9/13/0 8/13/0
8/9/09	vs. Washington *	Quarter	0	6/19/0
Many times		quartor	0	7/26/0
Many times		Overtime	1	9/4/0
5/27/06	vs. Detroit		-	
6/25/04	vs. Detroit	PERSON		
6/22/03	vs. Detroit	Game	10	6/21/0
FIELD GOAL ATT	TEMDIC	Half	3	6/21/0
7/30/05	vs. Detroit		3	6/20/0
7/30/05	vs. Detroit	Quarter	1	8/19/0
6/18/05	vs. Detroit	Overtime	2	7/11/0
Many times	V3. Detroit		2	6/18/0
5/27/06	vs. Detroit		2	6/22/0
6/22/03	vs. Detroit	STEALS		
		Game	1	6/29/0
FIELD GOAL PER			1	8/4/0
8/9/09	vs. Washington	Half	0	7/28/0
9/5/08	vs. Chicago			
8/18/05	vs. Charlotte	Quarter	0	Many tii
7/30/05	vs. Detroit	Overtime	0	9/4/0
7/15/05	vs. Houston			
6/25/04	vs. Detroit (OT)	TURNO		C (00)
S MADE		Game Half	5 2	6/22/0 7/15/0
8/1/06	vs. New York	пан	2	6/27/0
Many times			2	7/15/0
Many times		Quarter	0	7/28/0
6/25/04	vs. Detroit	Overtime	1	7/11/0
ATTEMPTS		overtime	1	6/27/0
9/17/04	vs. New York		1	6/18/0
8/19/09	vs. New York			
Many times	VS. NEW TURK	BLOCKE		
6/25/04	vs. Detroit	Game	0	9/13/0
	VS. Dottoit	Half	0	Many ti
PERCENTAGE		Quarter	0	Many ti
6/27/06	vs. Houston	Overtime	. 0	9/4/0
7/22/05	vs. Charlotte	*Most rece	nt	
9/17/04	vs. New York			
9/13/08	vs. Washington			
8/23/05	vs. Indiana			
8/22/09	vs. Minnesota*			
6/27/08	vs. Atlanta			
EBOUNDS				
5/22/04	vs. Phoenix			
7/26/05	vs. Indiana			
6/7/05	vs. Seattle			
5/22/04	vs. Phoenix			
Many times				
6/27/08	vs. Atlanta			

()
\mathcal{A}
144
ЧF
124
-
100
20
2
70
04

9/13/09

9/17/04

9/13/08

9/13/08

6/27/08

6/21/09

9/13/08

8/13/09

6/19/09

7/26/07

9/4/09

6/21/09

6/21/09

6/20/07

8/19/09

7/11/09

6/18/04

6/22/03

6/29/08

8/4/07

7/28/09

Many times

9/4/09

6/22/06

7/15/08

6/27/08

7/15/05

7/28/09

7/11/09

6/27/08

6/18/04

9/13/08

Many times

Many times

9/4/09

vs. Indiana

vs. New York

vs. Atlanta

vs. Washington

vs. Washington

vs. San Antonio

vs. Washington

vs. Seattle

vs. Chicago

vs. New York

vs. New York*

vs. San Antonio

vs. San Antonio

vs. New York

vs. New York*

vs. Charlotte

vs. Detroit

vs. Detroit

vs. Phoenix

vs. Indiana

vs. Phoenix

vs. New York*

vs. Minnesota

vs. New York

vs. Houston

vs. Phoenix*

vs. Detroit

vs. Atlanta

vs. Charlotte

vs. Washington*

vs. New York*

vs. Atlanta (OT)

ConnecticutSun.com

MISCELLANEOUS REGULAR SEASON RECORDS

LARGEST MARGIN OF VICTORY 34 (81-47) 8/26/05 vs. Washingto 33 (100-67) 5/17/08 vs. Atlanta 30 (91-61) 6/19/09 vs. Chicago 29 (96-67) 8/9/09 vs. Washingto 29 (92-63) 8/6/00 vs. Detroit 27 (81-54) 8/15/99 vs. Washingto LARGEST MARGIN OF DEFEAT 29 (75-46) 5/27/08 vs. Indiana 28 (84-56) 6/14/03 @ Cleveland 27 (89-62) 7/17/02 @ Charlotte @ New York 26 (90-64) 7/1/03 5/31/00 @ Washington 26 (92-66) LARGEST LEAD AT HALFTIME 29 (54-25) 8/28/08 @ Indiana (49-24) 8/4/07 vs. Indiana 25 20 (47-27) 6/20/06 @ Charlotte 20 (47-27) 6/20/05 @ Los Angele 18 (57-39) 7/7/07 @ Los Angeles LARGEST DEFICIT AT HALFTIME (41-17) 24 6/8/00 vs. Minnesota 22 (46-24) 5/27/08 vs. Indiana 5/23/07 21 (39-18) @ San Antonio 20 (47-27) 8/30/09 @ Los Angeles 20 (51-31) 8/1/09 @ Chicago 20 (52-32) 5/26/07 vs. Los Angele @ Atlanta* 19 (43-29) 7/7/09 LARGEST DEFICIT AT HALFTIME **OVERCOME TO WIN GAME** 17 (Trailed: 46-29) 7/8/06 vs. Phoenix (Won: 82-77) Best Record 26-8 (.765) 2006 26-8 (.765) 2005 Best Home Record 14-3 (.824) 2006 14-3 (.824) 2005 Best Road Record 2006 12-5 (.706) 2005 12-5 (.706) Best Month (minimum 3 games) July 2006 10-1 (.909) 10-1 (.909) June 2005 Longest Winning Streak 7/16/06-8/9/06 12 Longest Home Winning Streak 9/19/04-7/28/05 11 Longest Road Winning Streak 7 8/2/05-6/7/06 Worst Record 2001 13-19 (.406) Worst Home Record 8-9 (.471) 2007 Worst Road Record 3-13 (.188) 2001

on	4-9 (.308)	1999		
	Longest Losing Streak			
on	7 7/2	21/00-8/4/00		
	Longest Home Losing Str			
on)/07-6/26/07		
	Longest Road Losing Stre			
		/09- 9/11/09 12/00-8/9/00		
	Most Overtime Games in			
	6	2009		
on	Fewest Overtime Games	in a Season		
	0	2005		
	Most Overtime Wins in a			
	3	2002		
es	Most Overtime Losses in			
es*	4	2009		
	Consecutive Overtime Ga	ames 2004		
a	-			
	Consecutive Double-Digit	t wins 20/06-6/7/06		
io es	Consecutive Double-Digi			
		/09- 9/11/09		
es	Most Points by Sun Start	ers		
	101 @	Los Angeles	7/7/07	
	Least Points by Sun Start			
	27	@ Chicago	8/1/09	
	Most Points by Sun Benc		0/12/09	
		. Washington	9/13/08	
	Least Points by Sun Bend	:h . Washington	8/1/03	
	Most Points by Opponent		5/ 1/ 00	
		hoenix (20T)	7/6/07	
	Least Points by Opponen	t Starters		
	18	vs. Chicago	6/19/09	
	Most Points by Opponent			
	46 v	s. Minnesota	8/22/09	
	Least Points by Opponen		0.005.000	
	0	@ Indiana @ Indiana	8/25/03 8/7/02	
	-			
	NUMBER OF TIME Six Players in Double Fig		ISTURY	
	Five Players in Double Fi			
	All Starters in Double Fig			
	No Starters in Double Fig No Player in Double Figu			
	NUMBER OF TIME Six Players in Double Fig		PPONENTS H	ISTORY
	Five Players in Double Fig			
	All Starters in Double Fig	ures: 7		
	No Chasters in Dauble El-			

No Starters in Double Figures:

No Player in Double Figures:

8

3

Worst Month (minimum 3 games)

HIGH SCORERS VS. OPPONENTS

SUN HIGI	I SCO	DRER		OPPONEN	IT HI	GH SCORER
Atlanta	30	Asjha Jones	6/28/08	Atlanta	44	Betty Lennox
Charlotte	29	Nykesha Sales	8/9/03	Charlotte	25	Andrea Stinsor
Chicago	31	Asjha Jones	5/31/07 (OT)	Chicago	29	Candace Dupree
Cleveland	35	Shannon Johnson	6/8/02 (30T)	Cleveland	27	Penny Taylo
Detroit	33	Lindsay Whalen	7/24/07	Detroit	36	Deana Nolar
Houston	31	Shannon Johnson	5/30/03	Houston	25	Tina Thompsor
Indiana	32	Nykesha Sales	8/15/07		25	Sheryl Swoopes
Los Angeles	29	Nykesha Sales	6/15/99	Indiana	32	Katie Douglas
Miami	23	Taj McWilliams-Franklin	8/9/00 (20T)		32	Tamika Catchings
Minnesota	28	Katie Douglas	5/23/06	Los Angeles	32	Lisa Leslie
New York	31	Nykesha Sales	8/12/03	Miami	26	Sheri Sam
Phoenix	27	Katie Douglas	6/16/06	Minnesota	34	Katie Smith
Portland	21	Nykesha Sales	8/1/01	New York	24	Janell Mc Carville
Sacramento	31	Shannon Johnson	7/24/99		24	Becky Hammor
San Antonio	26	Nykesha Sales	7/24/04	Phoenix	35	Diana Tauras
Seattle	26	Katie Douglas	7/16/06	Portland	27	Sophia Witherspoor
Utah	21	Shannon Johnson	7/19/02	Sacramento	32	Rebekkah Brunsor
	21	Nykesha Sales	7/10/99	San Antonio	24	Becky Hammor
	21	Sheri Sam	6/12/99		24	Sophia Young
Nashington	33	Lindsay Whalen	7/13/08		24	Becky Hammor
0				Seattle	29	Betty Lenno
				Utah	23	Natalie William:
					23	Natalie Williams
				Washington	29	Alana Beard
					29	Chamique Holdsclaw

6/27/08

5/31/07 (OT)

6/8/02 (30T)

6/9/01

7/24/07

6/7/03

8/3/02

7/30/09

8/7/02

6/17/06

7/10/03

7/26/07

7/31/04

6/16/06

7/30/00

9/1/09

7/17/09

9/11/08

9/7/08

6/22/05

7/23/00

7/10/99

6/11/06

5/31/00

7/10/01 (OT)



*Most Recent ConnecticutSun.com

ALL -TIME CONNECTICUT SUN PRESEASON RESULTS

High Rebounder Black 7 Black/Ervin 6 Littles 8

High Rebounder Gardin/Gahan 4 Gahan 10 Anderson 10 High Rebounder Rasmussen 7 Willingham 9 Jones 5

High Rebounder Jones 8 Jones 7 McWilliams-Franklin 9

Willingham 7 Jones 6 Sales/ Dydek 6 McWilliams-Franklin 9

Coleman 9 Coleman 6 McWilliams-Franklin 7

Lobo 7 Douglas 9 S. Johnson 7

Wyckoff 11 Duglas 7 Wyckoff 8 Attendance 5,072 4,566 6,493 3,765 5,509 6,471

2,017 7,042

Date	Opponent	Score	Record	High Scorer
5/22	New York	W 74-62	1-0	Jones 11
5/27	@ Atlanta	L 76-73	1-1	Phillips 18
5/31	Los Angeles	L 80-77	1-2	Phillips 11
2008 Prese	ason (2-1)			
Date	Opponent	Score	Record	High Scorer
5/1	@ Minnesota	L 68-57	0-1	Gardin 8
5/4	Phoenix	W 94-66	1-1	Holt 15
5/9	Houston	W 88-80	2-1	Whalen 18
2007 Prese				
Date	Opponent	Score	Record	High Scorer
5/5	New York*	W 61-60	1-0	Hardy 12
5/8	Seattle	L 63-55	1-1	Douglas 16
5/15	@ San Antonio	L 86-53	1-2	Whalen 14
*Played at 1	The Arena at Harbor Yard, Bridge	port, CT		
2006 Prese				
Date	Opponent	Score	Record	High Scorer
5/7	Detroit	L 77-58	0-1	Carey 10
5/9	@ Sacramento*	L 74-73	0-2	Sales 19
5/13 *Disuad at T	@ Phoenix	W 96-85	1-2	Sales 30
	The Pit in Albuquerque, NM			
2005 Prese			1.0	111 1 10
5/1	Minnesota	W 76-71	1-0	Whalen 13
5/8	Charlotte	W 69-64	2-0	Jones 15
5/12	@ Houston	L 67-57	2-1	Whalen/ Sales 14
5/14	@ Minnesota	W 91-66	3-1	Whalen 16
2004 Prese		1 07 05	0.1	D
5/8	vs. Chinese National Team	L 87-85	0-1	Derevjanik 13
5/11	@ Houston	L 84-71	0-2	Douglas 13/ Sales 13
5/13	vs. Los Angeles	L 77-51	0-3	Sales 12
2003 Prese				
5/6	vs. New York	L 73-81	0-1	S. Johnson 19
5/11	@ Charlotte	W 65-64	1-1	McWilliams-Franklin 14
5/15	vs. Houston	L 72-79	1-2	Sales 20
2002 Prese				
5/11	vs. Miami	W 67-59	1-0	S. Johnson 13
5/19	vs. Los Angeles	L 75-85	1-1	Sales 26
5/21	@ Houston	W 72-79	2-1	Sales 14
2001 Prese				Venue
5/16	vs. Houston	L 68-76	0-1	Waterhouse Centre
5/22	vs. Los Angeles	L 79-83	0-2	Waterhouse Centre
5/26	@ Miami	W 67-56	1-2	American Airlines Arena
2000 Prese	ason (2-1)			
5/20	@ Indiana	W 82-71	1-0	Mackey Arena
5/24	vs. New York	W 83-81	2-0	Waterhouse Centre
5/26	vs. Indiana	L 73-80	2-1	Waterhouse Centre
1999 Prese	ason (2-0)			
5/4	@ Minnesota	W 80-76	1-0	Midwest Wireless Civic Cent

S



CAREER PLAYOFF LEADERS

DOUBLE-DOUBLES

Total 18 points; 11 rebounds	Player Asjha Jones	Date 9/22/08	Opponent vs. New York
21 points; 10 rehounds	Lindsay Whalen	8/27/07	@ Indiana (OT)
20 points; 10 rehounds	Asjha Jones	8/23/07	vs. Indiana (30T)
13 points; 10 assists	Lindsay Whalen	8/23/07	vs. Indiana (30T)
10 assists 11 points; 11 rehounds	Margo Dydek	8/23/07	vs. Indiana (30T)
12 points;	Taj M-Franklin	8/20/06	vs. Washington
14 rebounds 10 points;	Taj M-Franklin	8/18/06	@ Washington
14 rebounds 10 points;	Taj M-Franklin	9/20/05	@ Sacramento
10 rebounds 16 points;	Taj M-Franklin	9/18/05	@ Sacramento
13 rebounds 14 points;	Taj M-Franklin	10/1/04	@ New York
10 rebounds 10 points;	Taj M-Franklin	9/29/04	vs. Washington
11 rebounds 17 points;	Taj M-Franklin	9/7/03	@ Detroit
13 rebounds 16 points; 10 rebounds	Taj M-Franklin	8/11/00	vs. Cleveland

GAMES

Total Player

- 31 Nykesha Sales
- Tai McWilliams-Franklin 28
- 27 Katie Douglas
- 27 Asjha Jones
- 26 Lindsay Whalen

MINUTES

Total Player

- 1,024 Nykesha Sales
- Taj McWilliams-Franklin 928
- Katie Douglas 910
- Lindsay Whalen 829 676 Asjha Jones

POINTS

*Most Recent

- Total Plaver Taj McWilliams-Franklin 382
- 375 Nykesha Sales 307 Katie Douglas
- 328 Lindsay Whalen
- 257 Asiha Jones

SCORING AVERAGE

Player	GP	Points	Avg.
Taj McWilliams-Franklin	28	382	13.6
Lindsay Whalen	26	328	12.6
Nykesha Sales	31	375	12.1
Katie Douglas	27	307	11.4
Asjha Jones	27	257	9.5

ConnecticutSun.com

MADE FIELD GOALS

- Total Plaver Taj McWilliams-Franklin 152 132 Nykesha Sales
- 108 Asiha Jones Katie Douglas 100
- 94 Lindsay Whalen

FIELD GOALS ATTEMPTED Total

Iotai	Player
329	Taj McWilliams-Franklin
343	Nykesha Sales
260	Katie Douglas
255	Asiha Jones

251 Lindsay Whalen

FIELD GOAL PERCENTAGE (Minimum 20 made field goals)

Player	FGM-A	FG%
Taj McWilliams-Franklin	152-329	.462
Wendy Palmer	31-71	.437
Asjha Jones	108-255	.424
Margo Dydek	46-111	.414
Katie Douglas	100-260	.385
Nykesha Sales	132-343	.385

MADE THREE-POINT FIELD GOALS

- Total Player 45 Katie Douglas
- 40 Nykesha Sales

- 20 Lindsay Whalen
- 10 Erin Phillips
- 7 Shannon Johnson

THREE-POINT FIELD GOALS ATTEMPTED

- Total Plaver
- 142 Katie Douglas
- Nykesha Sales 107
- 72 Lindsav Whalen
- 23 Shannon Johnson
- 19 Erin Phillips

THREE-POINT FIELD GOAL PERCENTAGE (Minimum 5 field goals made)

.304

Player	FGM-A	FG%
Erin Phillips	10-19	.526
Nykesha Sales	40-107	.374
Katie Douglas	45-142	.317
Brooke Wyckoff	5-16	.313

Shannon Johnson 7-23 MADE FREE THROWS

- Total Plaver 120 Lindsay Whalen Taj McŴilliams-Franklin 75 71 Nykesha Sales 62
- Katie Douglas 40 Asjha Jones

FREE THROWS ATTEMPTED

Iotai	Player
151	Lindsay Whalen

- 97 Taj McWilliams-Franklin 97 Nykesha Sales
- 77 Katie Douglas Asjha Jones 65

FREE THROW PERCENTAGE (Minimum 10 free throws made)

Player	FGM-A	FG%
Katie Douglas	62-77	.805
Lindsay Whalen	120-151	.795
Taj McWilliams-Franklin	75-97	.773
Nykesha Sales	71-97	.732
Margo Dydek	18-26	.692

REBOUNDS

- Total Plaver Taj McWilliams-Franklin 234
- 142 Nykesha Sales
- 117 Asiha Jones
- Katie Douglas 110
- Margo Dydek 97

REBOUND AVERAGE

Player	Total	Average
Taj McWilliams-Franklin	234	8.4
Margo Dydek	97	6.1
Shannon Johnson	33	4.7
Nykesha Sales	142	4.6
Asjha Jones	117	4.3

OFFENSIVE REBOUNDS

- Total Player Tai McWilliams-Franklin 72 42 Asiha Jones
- 35 Nykesha Sales
- 35 Katie Douglas Margo Dydek 23

DEFENSIVE REBOUNDS

- Total Player Tai McWilliams-Franklin 162 107 Nvkesha Sales
- Lindsay Whalen 77
- 75 Asiha Jones 75 Katie Douglas

ASSISTS

- Total Player Lindsay Whalen 102
- 72 Katie Douglas
- 66 Nykesha Sales
- 49 Taj McWilliams-Franklin
- 42 Asjha Jones

ASSIST AVERAGE

Player	Total	Average
Shannon Johnson	33	4.7
Lindsay Whalen	102	3.9
Katie Douglas	72	2.7
Rebecca Lobo	5	2.5
Nykesha Sales	66	2.1

PERSONAL FOULS

Total Plaver Nykesha Sales 82

- Taj McWilliams-Franklin 80
- 66 Asiha Jones
- Lindsay Whalen 60
- 53 Katie Douglas

STEALS

- Total Player 57 Nykesha Sales
- Taj McWilliams-Franklin 31
- 38 Katie Douglas
- 26 Lindsay Whalen 15 Asiha Jones

TURNOVERS

- Total Player 73 Lindsav Whalen
- 63 Nykesha Sales
- 49 Taj McWilliams-Franklin
- 51 Katie Douglas

Margo Dydek

Nykesha Sales

Cintia dos Santos

Asiha Jones

Taj McWilliams-Franklin

CONNECTICUT SUN INDIVIDUAL HIGHS

Player

Date Opponent

Katie Douglas 8/27/07 vs. Indiana (30T)

Asjha Jones 8/23/07 vs. Indiana (30T)

Nykesha Sales 8/23/07 vs. Indiana (30T)

Asjha Jones 8/27/07 @ Indiana (OT) Katie Douglas 8/23/07 @ Indiana (OT)

Nykesha Sales 10/10/04 @ Seattlea

Lindsay Whalen 9/2/05 vs. Detroit

Taj M-Franklin 9/8/05 @ Indiana

Nykesha Sales 10/10/04 @ Seattle

SINGLE POSTSEASON SCORING AVERAGE

Katie Douglas

Taj M-Franklin

Taj M-Franklin

Asjha Jones

Asjha Jones

Lindsay Whalen 8/27/07 @ Indiana (OT)

Katie Douglas 8/27/07 @ Indiana (OT)

Lindsay Whalen 8/23/07 vs. Indiana (30T)

Katie Douglas 9/10/05 vs. Indiana (OT)

2007

2003

2005

2007

2008

2010 Media Guide | 85

Katie Douglas 8/27/07 @ Indiana (OT)

Nykesha Sales 8/23/07 vs. Indiana (30T)

Taj M-Franklin 9/15/05 vs. Sacramento (OT)

Lindsay Whalen 8/23/07 vs. Indiana (30T)

49 Asjha Jones **BLOCKED SHOTS**

Total Player

35

26

20

11

7

MINUTES

Game Total

POINTS

Game

Half

OT

Quarter 12

48

48

47

47

44

43

32

27

27

25

24

24

21

5

5

5

17.3

16.3

15.9

15.6

15.0

MAD	E FIELD (GOALS		
Game	14	Nykesha Sales	10/10/04	@ Seattle
	10	Asjha Jones	8/27/07	@ Indiana (OT)
	9	Lindsay Whalen	8/27/07	@ Indiana (OT)
	9	Katie Douglas	8/27/07	@ Indiana (OT)
	9	Asjha Jones	8/23/07	vs. Indiana (30T)
	9	Lindsay Whalen	8/18/06	@ Washington
Half	9	Nykesha Sales	10/10/04	@ Seattle
Quarte		Lindsay Whalen	8/27/07	@ Indiana (OT)
DT	2	Nykesha Sales	8/27/07	@ Indiana (OT)*
	D GOAL A	TTEMPTS		
Game	22	Asjha Jones	8/23/07	vs. Indiana (30T)
	22	Nykesha Sales	10/10/04	@ Seattle
	21	Katie Douglas	8/23/07	vs. Indiana (30T)
	21 20	Adrienne Johnson	8/13/00	@ Cleveland
	20 19	Lindsay Whalen Katie Douglas	8/27/07 8/27/07	@ Indiana (OT) @ Indiana (OT) *
Half	19	Adrienne Johnson	8/13/00	@ Cleveland
Quartei		Lindsay Whalen	8/27/07	@ Indiana (OT)
OT	4	Lindsay Whalen	8/23/07	vs. Indiana (30T)
		-		vs. malana (001)
		ERCENTAGE		
, minimi Game	1.000 (7-7)	ld goals made) Taj M-Franklin	8/11/00	vs. Cleveland
anic	.667 (8-12)	Asjha Jones	9/20/05	@ Sacramento
	.636 (14-22)	Nykesha Sales	10/10/04	@ Seattle
	.636 (7-11)	Taj M-Franklin	9/18/05	@ Sacramento
	.636 (7-11)	Taj M-Franklin	8/28/03	vs. Charlotte
		-		
MAD Game	E THREE 5	 POINT FIELI Katie Douglas 	8/27/07	S @ Indiana (OT)
auno	4	Nykesha Sales	9/14/05	vs. Sacramento
	4	Katie Douglas	8/31/05	@ Detroit
	4	Nykesha Sales	10/10/04	@ Seattle
	4	Shannon Johnson	9/7/03	@ Detroit
Half	3	Katie Douglas	8/27/07	@ Indiana (OT) *
Quarter	r 2	Katie Douglas	8/27/07	@ Indiana (OT) *
	2	Lindsay Whalen	8/27/07	@ Indiana (OT) *
DT	1	Katie Douglas	8/27/07	@ Indiana (OT) *
THR	E-POINT	FIELD GOAL	ATTEN	IPTS
Game	12	Katie Douglas	8/27/07	@ Indiana (OT)
	12	Katie Douglas	8/23/07	vs. Indiana (30T)
	9	Katie Douglas	8/27/06	vs. Detroit
	9	Katie Douglas	8/20/06	vs. Washington
	8	Katie Douglas	8/31/05	@ Detroit
	7	Lindsay Whalen	9/22/08	vs. New York*
Half	6	Katie Douglas	8/27/07	@ Indiana (OT)
	6	Katie Douglas	8/20/06	vs. Washington
Quarter		Barbara Turner	9/22/08	vs. New York
OT	4 3	Katie Douglas	8/20/06	vs. Washington
	э	Lindsay Whalen	8/23/07	vs. Indiana (30T)
		FIELD GOAL	PERCE	NTAGE
		d goals made)	0/10/05	
Game	1.000 (3-3)	Nykesha Sales	9/10/05	vs. Indiana (OT)
	.750 (3-4)	Brooke Wyckoff	9/15/05	vs. Sacramento (OT
	.667 (4-6)	Nykesha Sales		@ Seattle
	.600 (3-5)	Nykesha Sales Nykesha Sales	9/15/05	vs. Sacramento (OT @ Seattle
	.600 (3-5)	,	10/12/04	Searrie
	E FREE T			_
Game	15	Lindsay Whalen	9/2/05	vs. Detroit
	15	Lindsay Whalen	9/27/04	vs. Washington
	10	Nykesha Sales	9/5/03	vs. Detroit
	9	Lindsay Whalen	9/29/04	vs. Washington
	9	Taj M-Franklin	9/8/05	@ Indiana
Half	11	Lindsay Whalen	9/27/04	vs. Washington
Quarte		Amber Holt	9/20/08	vs. New York *
OT	5	Katie Douglas	9/10/05	vs. Indiana

			ATTEMPTS	0.10.105			
	Game	17	Lindsay Whalen	9/2/05	vs. Detroit		
		16	Lindsay Whalen	9/27/04	vs. Washington		
		12	Lindsay Whalen	8/20/06	vs. Washington		
		11 10	Taj M-Franklin	9/15/05	vs. Sacramento (OT)		
	llalf	10	Lindsay Whalen Lindsay Whalen	9/10/05 9/27/04	vs. Indiana (OT)*		
	Half Quarte		Lindsay Whaten	9/2//04 8/20/06	vs. Washington vs. Washington		
	OT	8	Katie Douglas	9/10/05	vs. Indiana		
		-	-		vs. mutana		
			PERCENTAG	E			
			e throws made)				
	Game1	.000 (10-10)	Nykesha Sales	9/5/03	vs. Detroit		
		1.000 (9-9)	Taj M-Franklin	9/8/05	@ Indiana		
		.938 (15-16)	Lindsay Whalen	9/27/04	vs. Washington		
		.900 (9-10)	Lindsay Whalen	9/29/04	vs. Washington		
		.882 (15-17)	Lindsay Whalen	9/2/05	vs. Detroit		
	REBO	DUNDS					
	Game	16	Taj M-Franklin	9/15/05	vs. Sacramento (OT)		
		14	Taj M-Franklin	8/20/06	vs. Washington		
		14	Taj M-Franklin	8/18/06	@ Washington		
		13	Taj M-Franklin	9/18/05	@ Sacramento		
		13	Taj M-Franklin	9/7/03	@ Detroit		
	Half	10	Taj M-Franklin	9/7/03	@ Detroit		
	Quarte		Margo Dydek	8/24/06	@ Detroit		
		5	Margo Dydek	8/20/06	vs. Washington		
		5	Taj M-Franklin	8/20/06	vs. Washington		
	OT	6	Taj M-Franklin	9/15/05	vs. Sacramento		
	OFFE	NSIVE R	EBOUNDS				
	Game	6	Margo Dydek	8/20/06	vs. Washington		
		6	Taj M-Franklin	10/1/04	@ New York		
		5	Taj M-Franklin	8/20/06	vs. Washington		
		5	Nykesha Sales	8/20/06	vs. Washington		
		5	Nykesha Sales	9/2/05	vs. Detroit		
	Half	4	Tamika Whitmore	9/20/08	vs. New York Liberty		
	Quarte	r 4	Margo Dydek	8/20/06	vs. Washington		
	OT	1	Asjha Jones	8/23/07	vs. Indiana (30T)*		
DEFENSIVE REBOUNDS							
	Game	12	Taj M-Franklin	9/15/05	vs. Sacramento (OT)		
		10	Taj M-Franklin	8/18/06	@ Washington		
		10	Taj M-Franklin	9/18/05	@ Sacramento		
		10	Taj M-Franklin	9/7/03	@ Detroit		
		9	Lindsay Whalen	8/27/07	@ Indiana (OT)*		
	Half	7	Taj M-Franklin	9/25/04	@ Washington		
	Quarte	r 4	Lindsay Whalen	9/22/08	vs. New York*		
	OT	6	Taj M-Franklin	9/15/05	vs. Sacramento		
	ASS	ISTS					
	Game	10	Lindsay Whalen	8/23/07	vs. Indiana (30T)		
		9	Lindsay Whalen	10/8/04	vs. Seattle		
		8	Shannon Johnson	8/30/03	@ Charlotte		
		7	Lindsay Whalen	10/10/04	@ Seattle		
		7	Shannon Johnson	8/13/00	@ Cleveland		
	Half	7	Shannon Johnson	8/13/00	@ Cleveland		
	Quarte		Katie Douglas	8/27/07	@ Indiana (OT)*		
	OT	3	Asjha Jones	8/27/07	@ Indiana (OT)		
	STE/	ALS					
	Game	8	Katie Douglas	8/23/07	vs. Indiana (30T)		
		7	Nykesha Sales	9/27/04	vs. Washington		
		4	Nykesha Sales	8/20/06	vs. Washington*		
	Half	5	Katie Douglas	8/23/07	vs. Indiana (30T)		
		5	Nykesha Sales	9/27/04	vs. Washington		
	Quarte		Katie Douglas	8/23/07	vs. Indiana (30T)		
	OT	2	Katie Douglas	9/15/05	vs. Sacramento		

TIDN	IOVERS			
Game	TOVERS 7	Katie Dougla	is 8/27/07	@ Indiana (OT)
uanic	7	Lindsay Whale		vs. Detroit
	7	Katie Dougla		@ Washington
	5	Tamika Whitmor		vs. New York
Half	6	Katie Dougla		@ Washington
Quarter		Katie Dougla		@ Indiana (OT)
OT	1	Lindsav Whale		@ Indiana (OT)*
		,		
	KED SH		0.004.000	@ Dutudi
Game	4	Margo Dyde		@ Detroit
	4 4	Margo Dyde		vs. Sacramento
	4	T-Frankli Cintia dag Santa		@ Detroit @ Cleveland
	4	Cintia dos Santo Margo Dyde		@ Indiana*
Half	3	Rebecca Lob		@ Detroit
Quarter		Margo Dyde		vs. Indiana (30T)*
OT	1	Le'Coe Willinghai		vs. Indiana (SOT)
•••	-	Lo oco mingha	0,10,00	io. malana
CO	DNNECT	ICUT SUN T	EAM PLA	YOFF HIGHS
		ARGIN OF VI		
Game	Total	Score	Date	Opponent
	20	76-56	9/29/04	vs. Washington
	15	76-61	8/18/06	@ Washington
	11	73-62	8/31/05 9/10/05	@ Detroit
	10 10	77-67 (OT)	9/10/05	vs. Indiana @ New York
	10	61-51 80-70	9/27/04	vs. Washington
	10	80-70	J/2//04	vs. washington
LARG	EST LE	AD AT HALF	TIME	
Game	Total	Score	Date	Opponent
	17	40-23	8/30/03	@ Charlotte
	16	41-25	9/29/04	vs. Washington
	12	44-32	8/27/07	@ Indiana (OT)
	12	29-17	10/1/04	@ New York
	11	42-31	9/2/05	vs. Detroit
	10	43-33	8/31/05	@ Detroit
POIN	TS			
Game	93		8/23/07	vs. Indiana (30T)
	88		8/27/07	@ Indiana (OT)
	80		9/27/04	vs. Washington
	77		8/26/06	vs. Detroit
	77		9/15/05	vs. Sacramento (OT)
	77		9/10/05	vs. Indiana (OT)
Half	45		9/8/05	@ Indiana
Quarter			8/27/07	@ Indiana (OT)
OT	17		9/10/05	vs. Indiana
MAD	E FIELD	GOALS		
Game	36		8/27/07	@ Indiana (OT)
	35		8/23/07	vs. Indiana (30T)
	33		8/18/06	@ Washington
	30		9/7/03	@ Detroit
llalf	28		9/15/05	vs. Sacramento (OT)
Half	18 12		8/27/07	@ Indiana (OT)
Quarter OT	5		8/27/07 8/27/07	@ Indiana (OT)
01	5		0/2//0/	@ Indiana (OT)
		ATTEMPTS		
Game	95		8/23/07	vs. Indiana (30T)**
	74		8/27/07	@ Indiana (OT)
	74		9/22/08	vs. New York
	73		8/24/06	@ Detroit
llaff	72		8/20/06	vs. Washington
Half	41		8/20/06	vs. Washington
Quarter OT			8/24/06 8/23/07	@ Detroit
01	11		0/23/07	vs. Indiana (30T)

FIELD GOAL PERCENTAGE Game.520 (26-50) 8/11/00 vs. Cleveland .500 (24-48) 8/30/03 @ Charlotte .492 (30-61) 9/7/03 @ Detroit .491 (27-55) 8/28/03 vs. Charlotte .486 (36-74) 8/27/07 @ Indiana (OT) **MADE THREE-POINT FIELD GOALS** @ Indiana (OT) Game 9 8/27/07 8/23/07 vs. Indiana (30T) 8 9/15/05 vs. Sacramento (OT) 8 9/29/04 vs. Washington 8 8/18/06 @ Washington 7 @ Indiana (OT) Half 6 8/27/07 vs. Sacramento (OT) 9/15/05 8/27/07 @ Indiana (OT) Quarter 4 8/23/07 vs. Indiana (30T) Δ OT 1 8/27/07 @ Indiana (OT) THREE-POINT FIELD GOAL ATTEMPTS 28 Game 8/23/07 vs. Indiana (30T) 25 8/27/06 vs. Detroit 22 9/18/08 @ New York* 15 8/27/06 Half vs. Detroit Quarter 9/18/08 @ New York 9 OT 8/27/07 @ Indiana (OT) Δ 4 8/23/07 vs. Indiana (30T) THREE-POINT FIELD GOAL PERCENTAGE Game .571 (4-7) 9/27/04 vs. Washington 8/26/06 .556 (5-9) vs. Detroit .533 (8-15) 9/29/04 vs. Washington .500 (5-10) 9/10/05 vs. Indiana (OT) .500 (3-6) 8/30/03 @ Charlotte

	.300 (3-0)	0/30/03	@ Glianolle
MAI	DE FREE TH	ows	
Game	30	9/27/04	vs. Washington
	29	9/2/05	vs. Detroit
	25	8/20/06	vs. Washington
	25	9/8/05	@ Indiana
	24	9/10/05	vs. Indiana (OT)
Half	19	9/27/04	vs. Washington
Quarte	er 11	8/20/06	vs. Washington
OT	8	9/10/05	vs. Indiana
	E THROW A		
Game	38	8/20/06	vs. Washington
	38	9/2/05	vs. Detroit
	32	9/10/05	vs. Indiana (OT)
	32	9/8/05	@ Indiana
	32	9/27/04	vs. Washington
Half	26	8/20/06	vs. Washington
Quarte	er 19	8/20/06	vs. Washington
OT	12	9/10/05	vs. Indiana
FRFI	F THROW P	ERCENTAGE	
Game	.1000 (9-9)	9/22/08	vs. New York
uaine		9/27/04	
	.938 (30-32)		vs. Washington
	.900 (18-20)	9/5/03	vs. Detroit
	.900 (19-10)	9/14/05	vs. Sacramento
	.882 (15-17)	8/23/07	vs. Indiana (30T)



ÿ

•

**WNBA Playoff Record

*Most Recent

REBOU	INDS		
Game	48	8/23/07	vs. Indiar
	46	8/20/06	vs. Washi
	40	8/18/06	@ Washi
	39	10/1/04	@ New Y
	38	8/27/07	@ Indian
Half	25	8/20/06	vs. Wash
Quarter	15	8/20/06	vs. Wash
OT	10	9/10/05	vs. Indiai
		BOUNDS	vo. mulu
ame	20	8/20/06	vs. Wash
	16	9/20/08	vs. New Y
	15	10/1/04	@ New Y
	14	8/24/06	@ Detroi
	13	9/29/04	vs. Washi
lalf	12	9/20/08	vs. New)
luarter	9	9/20/08	vs. New Y
T	3	9/10/05	vs. India
DEFEN	SIVE RE	BOUNDS	
Game	37	8/23/07	vs. Indiai
	31	8/27/07	@ Indian
	29	8/18/06	@ Washi
	27	9/22/08	vs. New Y
	26	8/20/06	vs. Washi
Half	18	8/27/07	@ Indian
Quarter	9	9/20/08	vs. New Y
DT	7	9/10/05	vs. Indiar
ASSIS			
lame	27	8/23/07	vs. Indiar
	21	8/27/07	@ Indian
	19	8/18/06	@ Washi
Half	12	9/10/05	vs. Indiar
	12	8/30/03	@ Charlo
luarter	8	8/23/07	vs. Indiar
DT	4	8/27/07	@ Indian
	NAL FO		
Game	25	8/27/07	@ Indian
	24	9/7/03	@ Detroit
	24	8/30/03	@ Charlo
	21	9/20/05	@ Sacrai
Half	13	9/7/03	@ Detroit
Quarter	8	9/18/08	@ New Ye
	8	8/27/07	@ Indian
т	4	8/27/07	@ Indian
STEAI			_
Game	15	10/8/04	vs. Seatt
	10	9/18/08	@ New Y
	10	8/23/07	vs. Indiai
	10	9/15/05	vs. Sacra
	10	9/27/04	vs. Wash
Half	8	10/8/04	vs. Seatt
Quarter	4	9/18/08	@ New Yo
DT	3	9/15/05	vs. Sacra
	OVERS		
Game	18	8/25/07	@ Indian
	17	9/18/08	@ New Y
	17	8/27/06	vs. Detro
	17	8/18/06	@ Washi
	16	8/27/07	@ Indian
Half	14	8/25/07	@ Indian
Quarter	8	8/25/07	@ Indian
от	3	9/10/05	vs. Indiar
	Ū	0,10,00	io. maio

nan	14	8/23/07
Quarter	8	8/25/07
OT	3	9/10/05
*Most Recei	nt	
Conr	nactic	utSun.com
COIII	וכנונו	

	DI OGU					
s. Indiana (30T)	Game	ED SHO	9/18/05		@ Sacramento	
s. Washington	uanic	7	8/24/06		@ Detroit	
9 Washington		7	8/20/06		s. Washington	
New York		7	9/14/05		vs. Sacramento	
≥ Indiana (OT)		6			/s. Indiana (30T)*	
	11-16		8/23/07			
s. Washington	Half	5	9/18/05		@ Sacramento	
s. Washington	Quarter	3	9/18/08		@ New York *	
s. Indiana	OT	1	9/10/05	/	vs. Indiana	
	CO	NNECTI	UT SUN TEAM	DIAV	OFFIOWS	
s. Washington			OI SON ILAM	LUAI	OFFLOWS	
s. New York	POINT	S				
New York	Game	43	8/15/00	(@ Cleveland	
9 Detroit		54	8/13/00	(@ Cleveland	
s. Washington		55	8/27/06		/s. Detroit	
s. New York		55	9/18/05	(@ Sacramento	
s. New York		59	8/25/07	(@ Indiana*	
s. Indiana	Half	15	8/13/00	(@ Cleveland	
	Quarter	7	8/24/06	(@ Detroit	
s. Indiana (30T)	OT	6	8/23/07	1	/s. Indiana (30T)	
lndiana (OT)			0.01.0			
Washington		FIELD G			2010	
s. New York	Game	16	8/15/00		@ Cleveland	
s. Washington		20	8/20/06		vs. Washington	
		20	9/2/05		vs. Detroit	
© Indiana (OT) Naw Yark≭		20	10/12/04		@ Seattle	
s. New York*		21	8/27/06		vs. Detroit*	
s. Indiana	Half	5	10/12/04		@ Seattle	
	Quarter	2	9/20/08		vs. New York	
s. Indiana (30T)	OT	1	8/23/07	1	rs. Indiana (30T)	
🛿 Indiana (OT)	FIFI D	COAL A1	TEMPTS			
Vashington*	Game	46	9/8/05		@ Indiana	
s. Indiana (OT)	uame	40	8/30/03		@ Charlotte	
© Charlotte		40 50	9/27/04		s. Washington	
s. Indiana (30T)		50	8/11/00		rs. Cleveland	
🛿 Indiana (OT)		50 51	9/2/05		rs. Detroit	
indiana (or)	Half	19	9/8/05		@ Indiana	
	пан	19			@ Charlotte	
🛛 Indiana (OT)	0		8/30/03			
🛿 Detroit	Quarter	10	8/26/06		vs. Detroit	
© Charlotte	OT	6	9/10/05	1	vs. Indiana	
🛿 Sacramento*	FIELD	GOAL PE	RCENTAGE			
🛿 Detroit	Game .27	6 (16-58)	8/15/00	(@ Cleveland	
🛿 New York	.27	8 (20-72)	8/20/06	١	vs. Washington	
🛛 Indiana (OT)	.30)1 (22-73)	8/24/06	(@ Detroit	
🛛 Indiana (OT)		9 (21-68)	8/27/06	\	/s. Detroit	
		28 (20-61)	10/12/04		@ Seattle	
s. Seattle	MADE	TUDEE	POINT FIELD GO) A I C		
New York	Game	1	9/5/03		vs. Detroit	
s. Indiana (30T)	uame	2				
s. Sacramento (OT)			8/28/03		vs. Charlotte	
s. Washington		2	8/15/00		@ Cleveland	
s. Seattle	11.016	3	9/22/08		vs. New York*	
New York *	Half	0	8/25/07		@ Indiana*	
s. Sacramento	Quarter	0	9/22/08		vs. New York*	
	OT	0	8/23/07		vs. Indiana (30T)	
		0	9/15/05	1	vs. Sacramento	
🛿 Indiana	THREE	-POINT	FIELD GOAL AT	TEM	PTS	
New York	Game	6	8/30/03	(@ Charlotte	
s. Detroit		7	9/27/04		vs. Washington	
9 Washington		9	8/26/06		vs. Detroit	
🛿 Indiana (OT)*		10	9/10/05		vs. Indiana (OT)	
🛿 Indiana		10	8/28/03		vs. Charlotte	
🛿 Indiana	Half	2	8/30/03	(@ Charlotte	
s. Indiana		2	8/28/03		vs. Charlotte	
	Quarter	1	8/26/06		vs. Detroit	
	OT	1	8/23/07		rs. Indiana (30T)	
		1	9/10/05		rs. Indiana	

TUDE	F. POINT F	IELD GOAL PER	CENTAGE
	.083 (1-12)	9/5/03	vs. Detroit
uame	.143 (2-14)	8/15/00	@ Cleveland
	.140 (2-14)	9/22/08	vs. New York
	.150 (3-20)	8/25/07	@ Indiana
	.158 (3-19)	8/20/06	vs. Washington
	E FREE THO		
		8/18/06	@ Week's ster
Game	3 6	8/13/00	@ Washington @ Cleveland
	6	8/11/00	vs. Cleveland
	7	8/27/07	@ Indiana (OT)*
Half	0	10/3/04	vs. New York
	0	8/11/00	vs. Cleveland
Quarter		9/22/08	vs. New York*
OT	0	8/27/07	@ Indiana (OT)
FRFF	THROW AT	TEMPTS	
Game	7	8/18/06	@ Washington
uumo	8	8/13/00	@ Cleveland
	9	9/22/08	vs. New York
	9	9/7/03	@ Detroit
	10	8/27/07	@ Indiana (OT)*
Half	0	10/3/04	vs. New York
Quarter	0	9/22/08	vs. New York*
OT	0	8/27/07	@ Indiana (OT)
FREE	THROW PE	RCENTAGE	
Game	.429 (3-7)	8/18/06	@ Washington
	.500 (7-14)	10/8/04	vs. Seattle
	526 (10-19)	9/18/05	@ Sacramento
	.600 (6-10)	8/11/00	vs. Cleveland
	619 (13-21)	9/15/05	vs. Sacramento (OT)
REBO	UNDS		
Game	24	9/27/04	vs. Washington
	24	8/30/03	@ Charlotte
	25	8/15/00	@ Cleveland
	25	8/13/00	@ Cleveland
	25	8/11/00	vs. Cleveland
Half	7	8/13/00	@ Cleveland
Quarter		9/18/08	@ New York
OT	2	8/27/07	@ Indiana (OT)
OFFE	NSIVE REB	OUNDS	
Game	4	9/5/03	vs. Detroit
	4	8/11/00	vs. Cleveland
	5	8/26/06	vs. Detroit
	5	9/18/05	@ Sacramento
	5	9/27/04	vs. Washington
Half	0	8/27/07	@ Indiana (OT)
Quarter OT	0	9/18/08 8/27/07	@ New York * @ Indiana (OT)
	NSIVE REB		
Game	15	8/15/00	@ Cleveland
	17 18	8/13/00 9/7/03	@ Cleveland @ Detroit
	18	8/30/03	@ Charlotte
	19	10/12/04	@ Seattle
	19	9/27/04	vs. Washington
Half	6	9/7/03	@ Detroit
Quarter		8/24/06	@ Detroit
OT	2	8/27/07	@ Indiana (OT)
	2	8/23/07	vs. Indiana (30T)
	2	8/23/07	vs. Indiana (30T)

ASSIS	STS			
Game	7	9/18/05		@ Sacramento
	7	10/12/04		@ Seattle
	9	8/15/00		@ Cleveland
	10	9/18/08		@ New York*
Half	1	10/12/04		@ Seattle
Quarter	0	8/27/06		vs. Detroit
	0	8/24/06		@ Detroit
OT	1	8/23/07		vs. Indiana (30T)
PERSO	ONAL	FOULS		
Game	7	10/1/04		@ New York
uumo	12	9/14/05		vs. Sacramento
	12	8/28/03		vs. Charlotte
	13	9/2/05		vs. Detroit
	13	10/3/04		vs. New York
Half	3	10/1/04		@ New York
Quarter	1	8/18/06		@ Detroit
OT	0	8/23/07		vs. Indiana (30T)*
	0	8/23/07		vs. Indiana (30T)*
STEA		0.107.100		D · · · ·
Game	2	8/27/06		vs. Detroit
	3 4	9/22/08		vs. New York
	4	8/25/07		@ Indiana
		8/28/03		vs. Charlotte
11.14	5	8/27/07		@ Indiana (OT)*
Half	0	8/25/07		@ Indiana
Quarter OT		9/22/08		vs. New York *
UI	1	8/27/07		@ Indiana (OT)*
TURN	OVER	S		
Game	4	8/31/05		@ Detroit
	6	8/13/00		@ Cleveland
	8	9/22/08		vs. New York
	8	9/7/03		@ Detroit
	8	8/28/03		vs. Charlotte
Half	1	8/31/05		@ Detroit
Quarter	1	9/22/08		vs. New York*
OT	0	8/23/07		vs. Indiana (30T)
BLOCH	TED S	HOTS		
Game	0	9/22/08		vs. New York*
Half	Ő	9/22/08		vs. New York*
Quarter	Ő	9/22/08		vs. New York*
OT	Ő	8/27/07		@ Indiana (OT)*
	OF	PONENT INDIV	IDUAL	HIGHS
20-PO	INT C	LUB		
Game	Total	Player	Date	Opponent
	31	Anna DeForge	8/23/07	vs. Indiana (30T)
	30	Tamika Catchings		@ Indiana (OT)
	27	Deanna Nolan	8/26/06	vs. Detroit
	27	Betty Lennox		@ Seattle
	26	Anna DeForge		@ Indiana
	25	Yolanda Griffith	9/14/05	vs. Sacramento
	25	Andrea Stinson	8/30/03	@ Charlotte
	24	Tamika Whitmore		@ Indiana (OT)
	24	Tamika Whitmore		vs. Indiana (30T)
	23	Deanna Nolan		vs. Detroit
	23	Betty Lennox		@ Seattle
	22	Alana Beard	9/29/04	vs. Washington
	21	Deanna Nolan	8/24/06	@ Detroit

21

21

21 20

PLAYOFF RECORDS

Deanna Nolan 8/24/06 @ Detroit Alana Beard 8/20/06 vs. Washington

Tamika Catchings 9/10/05 vs. Indiana (01) Swin Cash 9/7/03 @ Detroit

DOUBLE	DOUBLE-DOUBLES				
Total 15 points; 10 rebounds	Player Cathrine Kraayeveld	Date 9/18/		ponent New York	
14 points; 20 rebounds	Tamika Catchings	8/23/	'07 vs.	Indiana (30T)	
24 points; 14 rebounds	Tamika Whitmore	8/23/	'07 vs.	Indiana (30T)	
15 points;	Tamika Catchings	8/25/	07 @	Indiana	
13 rebounds 30 points;	Tamika Catchings	8/27/	07 @	Indiana (OT)	
13 rebounds 11 points;	Cheryl Ford	8/24/	06 @	Detroit	
23 rebounds 14 points;	Yolanda Griffith	9/20/	05 @	Sacramento	
10 rebounds 19 points;	Yolanda Griffith	9/18/	05 @	Sacramento	
11 rebounds 17 points;	Natalie Williams	9/10/	05 vs.	Indiana (OT)	
11 rebounds 15 points;	Lauren Jackson	10/10)/04 @3	Seattle	
11 rebounds 17 points;	Chasity Melvin	9/25/	04 @	Washington	
11 rebounds 20 points;	Swin Cash	9/7/0	3 @	Detroit	
10 rebounds 17 points;	Cheryl Ford	9/7/0	3 @	Detroit	
14 rebounds 12 points; 10 rebounds	Chasity Melvin	nasity Melvin 8/13/0		Cleveland	
MINUTE	c				
Game Tota		Plaver	Date	Opponent	
	7 Tamika Cato		8/23/07	vs. Indiana (30T)	
	7 Tully Bevi		8/23/07	vs. Indiana (30T)	
	6 Anna De		8/23/07	vs. Indiana (30T)	
	5 Tamika Whi		8/23/07	vs. Indiana (30T)	
	4 Tamika Cate		9/10/05	vs. Indiana (OT)	
4		Miller	9/10/05	vs. Indiana (OT)	
POINTS					
Game 3	1 Anna De	Forge	8/23/07	vs. Indiana (30T)	
3	0 Tamika Cato	hings	8/27/07	@ Indiana (OT)	
2	7 Deanna	Nolan	8/26/06	vs. Detroit	
2	7 Betty L	ennox	10/10/04	@ Seattle	
2	6 Anna De	Forge	8/25/07	@ Indiana	

POINT	S			
Game	31	Anna DeForge	8/23/07	vs. Indiana (30T)
	30	Tamika Catchings	8/27/07	@ Indiana (OT)
	27	Deanna Nolan	8/26/06	vs. Detroit
	27	Betty Lennox	10/10/04	@ Seattle
	26	Anna DeForge	8/25/07	@ Indiana
Half	19	Yolanda Griffith	9/14/05	vs. Sacramento
Quarter	11	Tamika Catchings	8/27/07	@ Indiana (OT)
	11	Anna DeForge	8/25/07	@ Indiana
	11	Deanna Nolan	8/26/06	vs. Detroit
	11	Alana Beard	8/20/06	vs. Washington
OT	7	Tamika Whitmore	8/23/07	vs. Indiana (30T)
MADE	FIE	LD GOALS		
Game	12	Anna DeForge	8/23/07	vs. Indiana (30T)
	12	Deanna Nolan	8/26/06	vs. Detroit
	11	Yolanda Griffith	9/14/05	vs. Sacramento
	11	Betty Lennox	10/10/04	@ Seattle
	9	Tamika Whitmore	8/23/07	vs. Indiana (30T)*
Half	8	Yolanda Griffith	9/14/05	vs. Sacramento
Quarter	5	Kara Braxton	8/27/06	vs. Detroit
	5	Swin Cash	8/27/06	vs. Detroit
	5	Deanna Nolan	8/26/06	vs. Detroit
OT	3	Tamika Whitmore	8/23/07	vs. Indiana (30T)
FIELD	GOA	L ATTEMPTS		
Game	24	Tamika Whitmore	8/23/07	vs. Indiana (30T)
	0.4	Multiple Income	0/11/00	

LD	GOAL	ATTEMPTS		
е	24	Tamika Whitmore	8/23/07	vs. Indiana (30T)
	24	Merlakia Jones	8/11/00	vs. Cleveland
	22	Tamika Whitmore	8/27/07	@ Indiana (OT)
	22	Anna DeForge	8/23/07	vs. Indiana (30T)
	21	Alana Beard	8/20/06	vs. Washington

*Most Recent

ConnecticutSun.com

Half	13	Alana Beard	8/20/06	vs. Washington
	13	Merlakia Jones	8/11/00	vs. Cleveland
Quarter		Tamika Catchings	8/25/07	@ Indiana*
OT	4	Tamika Whitmore	8/23/07	
01				vs. Indiana (30T)
	4	Deanna Jackson	9/10/05	vs. Indiana
PIPI I		PERCENTAGE		
		ld goals made)	·	
			0.00.000	
Game	.777 (7-9)		9/22/08	vs. New York
	.727 (8-11)	0	8/25/07	@ Indiana
	706 (12-17)	Deanna Nolan	8/26/06	vs. Detroit
	688 (11-16)	Betty Lennox	10/10/04	@ Seattle
	647 (11-17)	Yolanda Griffith	9/14/05	vs. Sacramento
		-POINT FIEL		
Game	4	Loree Moore	9/20/08	vs. New York *
Half	4	Deanna Nolan	9/7/03	@ Detroit
Quarter	3	Cathrine Kraaveveld	9/20/08	vs. New York
OT	2	Anna DeForge	8/23/07	vs. Indiana (30T)
•••	-	711110 2010180	0,20,01	to: maiana (oor)
THRE	E-POIN	Γ FIELD <mark>GO</mark> AL	ATTEN	IPTS
Game	11	Anna DeForge	8/23/07	vs. Indiana (30T)
-	9	Nicole Powell	9/15/05	vs. Sacramento (OT)
	8	Nicole Powell	9/18/05	@ Sacramento
	8	Suzie McConnell Serio	8/13/00	@ Cleveland
	7	Loree Moore	9/20/08	vs. New York*
Half	5	Cathrine Kraayeveld		vs. New York*
Quarter		Cathrine Kraayeveld	9/20/08	vs. New York
OT	2	Anna DeForge	8/23/07	vs. Indiana (30T)
	2	Anna DeForge	8/23/07	vs. Indiana (30T)
		-		
		r field goai	. PERCE	NTAGE
Minimu	um 3 Three-	Pointers Made)		
Game	1.000 (4-4)	Kelly Miller	9/8/05	@ Indiana
	1.000 (4-4)	Kedra H-Corn	9/5/03	vs. Detroit
	.750 (3-4)		8/23/07	vs. Indiana (30T)
	.750 (3-4)		10/8/04	vs. Seattle
	.750 (3-4)		9/27/04	vs. Washington
	./ 00 (3-4)	TATITICITA JACKSOTT	9/2//04	vs. washington
MAD	E FREE T	THROWS		
Game	16	Tamika Catchings	8/27/07	@ Indiana (OT)
20110	9	Betty Lennox		@ Seattle
	9			
		Anna DeForge	8/25/07	@ Indiana
				@ Sacramento
	8	Yolanda Griffith	9/20/05	
	7	Yolanda Griffith Cheryl Ford	9/20/05 8/26/06	vs. Detroit*
Half				
	7 9	Cheryl Ford	8/26/06	vs. Detroit*
Quarter	7 9 7 7	Cheryl Ford Tamika Catchings Tamika Catchings	8/26/06 8/27/07 8/27/07	vs. Detroit* @ Indiana (OT) @ Indiana (OT)
Quarter OT	7 9 7 3	Cheryl Ford Tamika Catchings Tamika Catchings Tamika Catchings	8/26/06 8/27/07	vs. Detroit* @ Indiana (OT)
Quarter OT	7 9 7 3	Cheryl Ford Tamika Catchings Tamika Catchings	8/26/06 8/27/07 8/27/07	vs. Detroit* @ Indiana (OT) @ Indiana (OT)
Quarter OT FREE	7 9 7 3	Cheryl Ford Tamika Catchings Tamika Catchings Tamika Catchings	8/26/06 8/27/07 8/27/07	vs. Detroit* @ Indiana (OT) @ Indiana (OT)
Quarter OT FREE	7 9 7 3 THROW 17	Cheryl Ford Tamika Catchings Tamika Catchings Tamika Catchings Tamika Catchings	8/26/06 8/27/07 8/27/07 8/27/07 8/27/07	vs. Detroit* @ Indiana (OT) @ Indiana (OT) @ Indiana (OT) @ Indiana (OT)
Quarter OT FREE	7 9 7 3 THROW 17 11	Cheryl Ford Tamika Catchings Tamika Catchings Tamika Catchings Tamika Catchings Betty Lennox	8/26/06 8/27/07 8/27/07 8/27/07 8/27/07 10/12/04	vs. Detroit* @ Indiana (OT) @ Indiana (OT) @ Indiana (OT) @ Indiana (OT) @ Seattle
Quarter OT FREE	7 9 7 3 THROW 17 11 10	Cheryl Ford Tamika Catchings Tamika Catchings Tamika Catchings ATTEMPTS Tamika Catchings Betty Lennox Yolanda Griffith	8/26/06 8/27/07 8/27/07 8/27/07 8/27/07 10/12/04 9/20/05	vs. Detroit* @ Indiana (OT) @ Indiana (OT) @ Indiana (OT) @ Seattle @ Sacramento
Quarter OT FREE	7 9 7 3 THROW 17 11 10 10	Cheryl Ford Tamika Catchings Tamika Catchings Tamika Catchings ATTEMPTS Tamika Catchings Betty Lennox Yolanda Griffith Chasity Melvin	8/26/06 8/27/07 8/27/07 8/27/07 10/12/04 9/20/05 9/25/04	vs. Detroit* @ Indiana (OT) @ Indiana (OT) @ Indiana (OT) @ Seattle @ Sacramento @ Washington
Quarter OT FREE Game	7 9 7 3 THROW 17 11 10 10 9	Cheryl Ford Tamika Catchings Tamika Catchings Tamika Catchings ATTEMPTS Tamika Catchings Betty Lennox Yolanda Griffith Chasity Melvin Swin Cash	8/26/06 8/27/07 8/27/07 8/27/07 10/12/04 9/20/05 9/25/04 9/7/03	vs. Detroit* @ Indiana (0T) @ Indiana (0T) @ Indiana (0T) @ Seattle @ Sacramento @ Washington @ Detroit
Quarter OT FREE Game Half	7 9 7 3 3 THROW 17 11 10 10 9 10	Cheryl Ford Tamika Catchings Tamika Catchings ATTEMPTS Tamika Catchings Betty Lennox Yolanda Griffith Chasity Melvin Swin Cash Tamika Catchings	8/26/06 8/27/07 8/27/07 8/27/07 10/12/04 9/20/05 9/25/04 9/7/03 8/27/07	vs. Detroit* @ Indiana (0T) @ Indiana (0T) @ Indiana (0T) @ Seattle @ Sacramento @ Washington @ Detroit @ Indiana (0T)
Quarter OT FREE Game Half	7 9 7 3 3 THROW 17 11 10 10 9 10 7 8	Cheryl Ford Tamika Catchings Tamika Catchings Tamika Catchings ATTEMPTS Tamika Catchings Betty Lennox Yolanda Griffith Chasity Melvin Swin Cash	8/26/06 8/27/07 8/27/07 8/27/07 10/12/04 9/20/05 9/25/04 9/7/03	vs. Detroit* @ Indiana (0T) @ Indiana (0T) @ Indiana (0T) @ Seattle @ Sacramento @ Washington @ Detroit
Quarter OT FREE Game Half Quarter	7 9 7 3 3 THROW 17 11 10 10 9 10	Cheryl Ford Tamika Catchings Tamika Catchings ATTEMPTS Tamika Catchings Betty Lennox Yolanda Griffith Chasity Melvin Swin Cash Tamika Catchings	8/26/06 8/27/07 8/27/07 8/27/07 10/12/04 9/20/05 9/25/04 9/7/03 8/27/07	vs. Detroit* @ Indiana (0T) @ Indiana (0T) @ Indiana (0T) @ Seattle @ Sacramento @ Washington @ Detroit @ Indiana (0T)
Quarter OT FREE Game Half Quarter OT	7 9 7 3 THROW 17 11 10 10 9 10 7 8 3	Cheryl Ford Tamika Catchings Tamika Catchings ATTEMPTS Tamika Catchings Betty Lennox Yolanda Griffith Chasity Melvin Swin Cash Tamika Catchings Tamika Catchings Tamika Catchings	8/26/06 8/27/07 8/27/07 8/27/07 10/12/04 9/20/05 9/25/04 9/7/03 8/27/07 8/27/07	vs. Detroit* @ Indiana (0T) @ Indiana (0T) @ Indiana (0T) @ Seattle @ Sacramento @ Washington @ Detroit @ Indiana (0T) @ Indiana (0T)
Quarter OT FREE Game Half Quarter OT FREE	7 9 7 3 3 THROW 17 11 10 10 9 10 7 8 3 3 THROW	Cheryl Ford Tamika Catchings Tamika Catchings ATTEMPTS Tamika Catchings Betty Lennox Yolanda Griffith Chasity Melvin Swin Cash Tamika Catchings Tamika Catchings Tamika Catchings	8/26/06 8/27/07 8/27/07 8/27/07 10/12/04 9/20/05 9/25/04 9/7/03 8/27/07 8/27/07	vs. Detroit* @ Indiana (0T) @ Indiana (0T) @ Indiana (0T) @ Seattle @ Sacramento @ Washington @ Detroit @ Indiana (0T) @ Indiana (0T)
Quarter OT FREE Game Half Quarter OT FREE	7 9 7 3 3 THROW 17 11 10 10 9 10 7 8 3 3 THROW	Cheryl Ford Tamika Catchings Tamika Catchings Tamika Catchings ATTEMPTS Tamika Catchings Betty Lennox Yolanda Griffith Chasity Melvin Swin Cash Tamika Catchings Tamika Catchings Tamika Catchings Tamika Catchings Tamika Catchings	8/26/06 8/27/07 8/27/07 8/27/07 10/12/04 9/20/05 9/25/04 9/7/03 8/27/07 8/27/07	vs. Detroit* @ Indiana (0T) @ Indiana (0T) @ Indiana (0T) @ Seattle @ Sacramento @ Washington @ Detroit @ Indiana (0T) @ Indiana (0T)
Quarter OT FREE Game Half Quarter OT FREE	7 9 7 3 3 THROW 17 11 10 10 9 10 7 8 3 3 THROW	Cheryl Ford Tamika Catchings Tamika Catchings Tamika Catchings (ATTEMPTS) Tamika Catchings Betty Lennox Yolanda Griffith Chasity Melvin Swin Cash Tamika Catchings Tamika Catchings Tamika Catchings Tamika Catchings Tamika Catchings	8/26/06 8/27/07 8/27/07 8/27/07 10/12/04 9/20/05 9/25/04 9/7/03 8/27/07 8/27/07	vs. Detroit* @ Indiana (0T) @ Indiana (0T) @ Indiana (0T) @ Seattle @ Sacramento @ Washington @ Detroit @ Indiana (0T) @ Indiana (0T)
Quarter OT FREE Game Half Quarter OT FREE (Minimu	7 9 7 3 3 THROW 17 11 10 10 9 9 10 7 8 3 3 THROW m seven fr 1.000 (8-8)	Cheryl Ford Tamika Catchings Tamika Catchings ATTEMPTS Tamika Catchings Betty Lennox Yolanda Griffith Chasity Melvin Swin Cash Tamika Catchings Tamika Catchings	8/26/06 8/27/07 8/27/07 8/27/07 10/12/04 9/20/05 9/25/04 9/7/03 8/27/07 8/27/07 8/27/07 8/27/07	vs. Detroit* @ Indiana (0T) @ Indiana (0T) @ Indiana (0T) @ Seattle @ Sacramento @ Washington @ Detroit @ Indiana (0T) @ Indiana (0T) @ Indiana
Quarter OT FREE Game Half Quarter OT FREE (Minimu	7 9 7 3 3 THROW 17 11 10 10 9 10 7 8 3 3 THROW 4 9 10 7 8 3 3 THROW 17 11 10 10 10 10 10 10 10 10 10 10 10 10	Cheryl Ford Tamika Catchings Tamika Catchings (ATTEMPTS) Tamika Catchings Betty Lennox Yolanda Griffith Chasity Melvin Swin Cash Tamika Catchings Tamika Catchings	8/26/06 8/27/07 8/27/07 8/27/07 10/12/04 9/20/05 9/25/04 9/7/03 8/27/07 8/27/07 8/27/07 8/27/07 8/27/07	vs. Detroit* @ Indiana (01) @ Indiana (01) @ Indiana (01) @ Seattle @ Sacramento @ Detroit @ Indiana (01) @ Indiana (01) @ Indiana (01) @ Indiana vs. Washington
Quarter OT FREE Game Half Quarter OT FREE (Minimu Game	7 9 7 3 3 THROW 17 11 10 10 9 10 7 8 3 THROW m seven fr 1.000 (7-7) 1.000 (7-7)	Cheryl Ford Tamika Catchings Tamika Catchings (ATTEMPTS) Tamika Catchings Betty Lennox Yolanda Griffith Chasity Melvin Swin Cash Tamika Catchings Tamika Catchings	8/26/06 8/27/07 8/27/07 8/27/07 10/12/04 9/20/05 9/25/04 9/7/03 8/27/07 8/27/07 8/27/07 8/27/07 8/25/07 9/27/04 8/30/03	vs. Detroit* @ Indiana (0T) @ Indiana (0T) @ Indiana (0T) @ Seattle @ Sacramento @ Mashington @ Indiana (0T) @ Indiana (0T) @ Indiana (0T) @ Indiana vs. Washington @ Charlotte
Quarter OT FREE Game Half Quarter OT FREE (Minimu Game	7 9 7 3 3 THROW 17 11 10 10 9 9 10 7 8 3 THROW um seven fro 1.000 (7-7) 1.000 (7-7) 941 (16-17)	Cheryl Ford Tamika Catchings Tamika Catchings Tamika Catchings (ATTEMPTS) Tamika Catchings Betty Lennox Yolanda Griffith Chasity Melvin Swin Cash Tamika Catchings Tamika Catchings Tamika Catchings Tamika Catchings Tamika Catchings Cee throws made) Anna DeForge Alana Beard Andrea Stinson Tamika Catchings	8/26/06 8/27/07 8/27/07 8/27/07 10/12/04 9/20/05 9/25/04 9/20/05 8/27/07 8/27/07 8/27/07 8/27/07 8/27/07 8/27/07 8/25/07 9/27/04 8/30/03 8/27/07	vs. Detroit* @ Indiana (0T) @ Indiana (0T) @ Indiana (0T) @ Seattle @ Sacramento @ Washington @ Detroit @ Indiana (0T) @ Indiana (0T) @ Indiana vs. Washington @ Charlotte @ Indiana (0T)
Quarter OT FREE Game Half Quarter OT FREE (Minimu Game	7 9 7 3 THROW 17 11 10 9 10 7 8 3 THROW IM Seven fri 1.000 (8-8) 1.000 (7-7) 1.000 (7-7) 9.41 (16-17) .875 (7-8)	Cheryl Ford Tamika Catchings Tamika Catchings ATTEMPTS Tamika Catchings Betty Lennox Yolanda Griffith Chasity Melvin Swin Cash Tamika Catchings Tamika Catchings Tamika Catchings Tamika Catchings Tamika Catchings Tamika Catchings Tamika Catchings Tamika Catchings Tamika Catchings Cheryl Ford	8/26/06 8/27/07 8/27/07 8/27/07 8/27/07 10/12/04 9/20/05 9/25/04 9/25/04 9/2/03 8/27/07 8/27/07 8/25/07 9/27/04 8/25/07 9/27/04 8/26/06	vs. Detroit* @ Indiana (0T) @ Indiana (0T) @ Indiana (0T) @ Seattle @ Sacramento @ Washington @ Indiana (0T) @ Indiana (0T) @ Indiana vs. Washington @ Charlotte @ Indiana (0T) ws. Detroit
Quarter OT FREE Game Half Quarter OT FREE (Minimu Game	7 9 7 3 3 THROW 17 11 10 10 9 10 7 8 3 THROW 2 THROW 2 5 THROW 2 10 10 7 8 3 3 THROW 2 9 10 10 7 9 10 10 7 9 10 10 8 8 3 3 THROW 17 11 10 10 10 10 10 10 10 10 10 10 10 10	Cheryl Ford Tamika Catchings Tamika Catchings ATTEMPTS Tamika Catchings Betty Lennox Yolanda Griffith Chasity Melvin Swin Cash Tamika Catchings Tamika Catchings Tamika Catchings Tamika Catchings Tamika Catchings CPECENTACG et throws made) Anna Deforge Alana Beard Andrea Stinson Tamika Catchings Cheryl Ford Betty Lennox	8/26/06 8/27/07 8/27/07 8/27/07 8/27/07 10/12/04 9/20/05 9/25/04 9/20/05 8/27/07 8/27/07 8/27/07 8/27/07 8/25/07 9/27/04 8/30/03 8/27/07 8/27/06 10/12/04	vs. Detroit* @ Indiana (0T) @ Indiana (0T) @ Indiana (0T) @ Seattle @ Sacramento @ Washington @ Indiana (0T) @ Indiana (0T) @ Indiana (0T) @ Indiana vs. Washington @ Charlotte @ Indiana (0T) vs. Detroit @ Seattle
Game Half Quarter OT FREE (Minimu Game	7 9 7 3 THROW 17 11 10 9 10 7 8 3 THROW IM Seven fri 1.000 (8-8) 1.000 (7-7) 1.000 (7-7) 9.41 (16-17) .875 (7-8)	Cheryl Ford Tamika Catchings Tamika Catchings ATTEMPTS Tamika Catchings Betty Lennox Yolanda Griffith Chasity Melvin Swin Cash Tamika Catchings Tamika Catchings Tamika Catchings Tamika Catchings Tamika Catchings CPECENTACG et throws made) Anna Deforge Alana Beard Andrea Stinson Tamika Catchings Cheryl Ford Betty Lennox	8/26/06 8/27/07 8/27/07 8/27/07 8/27/07 10/12/04 9/20/05 9/25/04 9/25/04 9/2/03 8/27/07 8/27/07 8/25/07 9/27/04 8/25/07 9/27/04 8/26/06	vs. Detroit* @ Indiana (0T) @ Indiana (0T) @ Indiana (0T) @ Seattle @ Sacramento @ Washington @ Indiana (0T) @ Indiana (0T) @ Indiana vs. Washington @ Charlotte @ Indiana (0T) ws. Detroit
Quarter OT FREE Game Half Quarter OT FREE (Minimu Game	7 9 7 3 3 THROW 17 11 10 10 9 10 7 8 3 THROW 2 THROW 2 5 THROW 2 10 10 7 8 3 3 THROW 2 9 10 10 7 9 10 10 7 9 10 10 8 8 3 3 THROW 17 11 10 10 10 10 10 10 10 10 10 10 10 10	Cheryl Ford Tamika Catchings Tamika Catchings ATTEMPTS Tamika Catchings Betty Lennox Yolanda Griffith Chasity Melvin Swin Cash Tamika Catchings Tamika Catchings Tamika Catchings Tamika Catchings Tamika Catchings CPECENTACG et throws made) Anna Deforge Alana Beard Andrea Stinson Tamika Catchings Cheryl Ford Betty Lennox	8/26/06 8/27/07 8/27/07 8/27/07 8/27/07 10/12/04 9/20/05 9/25/04 9/20/05 8/27/07 8/27/07 8/27/07 8/27/07 8/25/07 9/27/04 8/30/03 8/27/07 8/27/06 10/12/04	vs. Detroit* @ Indiana (0T) @ Indiana (0T) @ Indiana (0T) @ Seattle @ Sacramento @ Washington @ Indiana (0T) @ Indiana (0T) @ Indiana (0T) @ Indiana vs. Washington @ Charlotte @ Indiana (0T) vs. Detroit @ Seattle
Quarter OT FREE Game Half Quarter OT FREE (Minimu Game	7 9 7 3 3 THROW 17 11 10 10 9 10 7 8 3 THROW 2 THROW 2 5 THROW 2 10 10 7 8 3 3 THROW 2 9 10 10 7 9 10 10 7 9 10 10 8 8 3 3 THROW 17 11 10 10 10 10 10 10 10 10 10 10 10 10	Cheryl Ford Tamika Catchings Tamika Catchings ATTEMPTS Tamika Catchings Betty Lennox Yolanda Griffith Chasity Melvin Swin Cash Tamika Catchings Tamika Catchings Tamika Catchings Tamika Catchings Tamika Catchings CPECENTACG et throws made) Anna Deforge Alana Beard Andrea Stinson Tamika Catchings Cheryl Ford Betty Lennox	8/26/06 8/27/07 8/27/07 8/27/07 8/27/07 10/12/04 9/20/05 9/25/04 9/20/05 8/27/07 8/27/07 8/27/07 8/27/07 8/25/07 9/27/04 8/30/03 8/27/07 8/27/06 10/12/04	vs. Detroit* @ Indiana (0T) @ Indiana (0T) @ Indiana (0T) @ Seattle @ Sacramento @ Washington @ Indiana (0T) @ Indiana (0T) @ Indiana (0T) @ Indiana vs. Washington @ Charlotte @ Indiana (0T) vs. Detroit @ Seattle
Quarter OT FREE Game Half Quarter OT FREE (Minimu Game	7 9 7 3 3 THROW 17 11 10 10 9 10 7 8 3 THROW 2 THROW 2 5 THROW 2 10 10 7 8 3 3 THROW 2 9 10 10 7 9 10 10 7 9 10 10 8 8 3 3 THROW 17 11 10 10 10 10 10 10 10 10 10 10 10 10	Cheryl Ford Tamika Catchings Tamika Catchings ATTEMPTS Tamika Catchings Betty Lennox Yolanda Griffith Chasity Melvin Swin Cash Tamika Catchings Tamika Catchings Tamika Catchings Tamika Catchings Tamika Catchings CPECENTACG et throws made) Anna Deforge Alana Beard Andrea Stinson Tamika Catchings Cheryl Ford Betty Lennox	8/26/06 8/27/07 8/27/07 8/27/07 8/27/07 10/12/04 9/20/05 9/25/04 9/20/05 8/27/07 8/27/07 8/27/07 8/27/07 8/25/07 9/27/04 8/30/03 8/27/07 8/27/06 10/12/04	vs. Detroit* @ Indiana (0T) @ Indiana (0T) @ Indiana (0T) @ Seattle @ Sacramento @ Washington @ Indiana (0T) @ Indiana (0T) @ Indiana (0T) @ Indiana vs. Washington @ Charlotte @ Indiana (0T) vs. Detroit @ Seattle
Quarter OT FREE Game Half Quarter OT FREE (Minimu Game	7 9 7 3 3 THROW 17 11 10 10 9 10 7 8 3 THROW 2 THROW 2 5 THROW 2 10 10 7 8 3 3 THROW 2 9 10 10 7 9 10 10 7 9 10 10 8 8 3 3 THROW 17 11 10 10 10 10 10 10 10 10 10 10 10 10	Cheryl Ford Tamika Catchings Tamika Catchings ATTEMPTS Tamika Catchings Betty Lennox Yolanda Griffith Chasity Melvin Swin Cash Tamika Catchings Tamika Catchings Tamika Catchings Tamika Catchings Tamika Catchings CPECENTACG et throws made) Anna Deforge Alana Beard Andrea Stinson Tamika Catchings Cheryl Ford Betty Lennox	8/26/06 8/27/07 8/27/07 8/27/07 8/27/07 10/12/04 9/20/05 9/25/04 9/20/05 8/27/07 8/27/07 8/27/07 8/27/07 8/25/07 9/27/04 8/30/03 8/27/07 8/27/06 10/12/04	vs. Detroit* @ Indiana (0T) @ Indiana (0T) @ Indiana (0T) @ Seattle @ Sacramento @ Detroit @ Indiana (0T) @ Indiana (0T) @ Indiana (0T) @ Indiana vs. Washington @ Charlotte @ Indiana (0T) ys. Detroit @ Seattle

13

Half

Alana Beard 8/20/06 vs. Washington

DEDAL	NDC			
REBOU Game	23	Cheryl Ford	8/24/06	@ Detroit
uanic	20	Tamika Catchings	8/23/07	vs. Indiana (30T)
	14	Tamika Whitmore	8/23/07	vs. Indiana (30T)
	14	Cheryl Ford	9/7/03	@ Detroit
	13	Tamika Catchings	8/27/07	@ Indiana (OT)
Half	16	Cheryl Ford	8/24/06	@ Detroit
Quarter	11	Cheryl Ford	8/24/06	@ Detroit
OT	4	Tamika Catchings	8/23/07	vs. Indiana (30T)
0				
Game	9	REBOUNDS Chasity Melvin	8/20/06	vs. Washington
uamo	8	Cheryl Ford	8/24/06	@ Detroit
	8	Swin Cash	9/7/03	@ Detroit
	7	Natalie Williams		vs. Indiana (OT)
	6	Yolanda Griffith	9/15/05	vs. Sacramento (OT)
Half	6	Chasity Melvin	8/20/06	vs. Washington
Quarter	3	Cheryl Ford	8/24/06	@ Detroit
	3	Chasity Melvin	8/20/06	vs. Washington
	3	Chasity Melvin	8/20/06	vs. Washington
OT	1	Sheri Sam	8/27/07	@ Indiana
DECEN	CIVE	REBOUNDS		
Game	18	Tamika Catchings	8/23/07	vs. Indiana (30T)
	15	Cheryl Ford	8/24/06	@ Detroit
	11	Tamika Catchings	8/25/07	@ Indiana
	11	Tamika Whitmore	8/23/07	vs. Indiana (30T)
	10	Elena Baranova	10/1/04	@ New York
Half	12	Cheryl Ford	8/24/06	@ Detroit
Quarter	8	Cheryl Ford	8/24/06	@ Detroit
OT	3	Tamika Catchings	8/23/07	vs. Indiana (30T)
ASSIS	TS			
Game	8	Ticha Penicheiro	9/14/05	vs. Sacramento
	7	Loree Moore	9/22/08	vs. New York *
Half	6	Loree Moore	9/18/08	@ New York
Quarter	4	Loree Moore	9/22/08	vs. New York
	4		8/25/07	@ Indiana
	4	Tamika Catchings	8/23/07	vs. Indiana (30T)
OT	2	Tully Bevilaqua	8/23/07	vs. Indiana (30T)
STEAL				
Game	4	Cheryl Ford	8/27/06	vs. Detroit
	4	Tamika Catchings	9/10/05	vs. Indiana (OT)
	4	Tully Bevilaqua	9/8/05	@ Indiana
	4	Alana Beard	9/29/04	vs. Washington
	4	Coco Miller	9/27/04	vs. Washington
Half	3	Anna DeForge	8/25/07	@ Indiana*
Quarter	2	Janel McCarville	9/18/08	@ New York*
OT	1	Tully Bevilaqua	8/27/07	@ Indiana*
TURNO				
Game	6	Janel McCarville	9/20/08	vs. New York
	6	Tamika Whitmore	8/25/07	@ Indiana
	6	Tamika Whitmore	8/23/07	vs. Indiana (30T)
	6	Sue Bird	10/8/04	vs. Seattle
	6	Nakia Sanford	9/29/04	vs. Washington
	6	Rushia Brown	8/11/00	vs. Cleveland
Half	5	Janel McCarville	9/20/08	vs. New York
	5	Tamika Whitmore	8/25/07	@ Indiana
Ouerte	5	Nakia Sanford	9/29/04	vs. Washington
Quarter OT	3 2	Janel McCarville Tamika Whitmore	9/20/08 8/23/07	vs. New York* vs. Indiana (30T)
			0/23/0/	vs. IIIuiailä (301)
BLOCK			0.000.000	N. M.
Game	4	Janel McCarville	9/22/08	vs. New York
	4	Alana Beard	9/29/04	vs. Washington
	3	Cheryl Ford	8/27/06	vs. Detroit @ New York

Elena Baranova 10/1/04 @ New York Alana Beard 9/27/04 vs. Washington Janel McCarville 9/22/08 vs. New York*

3

3

3

Half

Quarte		Janel McCarville	9/22/08	vs. New York
	2	Lisa Willis	9/22/08	vs. New York
	2	Janel McCarville	9/18/08	@ New York
OT	None			
		OPPONENT TE	AM HIG	HS
LAR	GEST M	ARGIN OF VIC	TORY	
Game	Total	Score	Date	Opponent
	29	72-43	8/15/00	@ Cleveland
	24	79-55	8/27/06	vs. Detroit
	19	78-59	8/25/07	@ Indiana
	14	74-60 1	0/12/04	@ Seattle
	11	70-59	8/24/06	@ Detroit
	11	66-55	9/18/05	@ Sacramento
LARC	JEST LI	AD AT HALFT	IME	
Game	Total	Score	Date	Opponent
	21	36-15	8/13/00	@ Cleveland
	19	40-21	8/25/07	@ Indiana
	13	44-31	9/5/03	vs. Detroit
	11	42-31	9/18/08	@ New York
	11	48-37	9/5/03	vs. Detroit
	11	32-21	8/15/00	@ Cleveland
POIN	TS			
Game	Total	Date		Opponent
	93	8/27/07		@ Indiana (OT)
	88	8/23/07		vs. Indiana (30T)
	70	9/27/06		vo Dotroit

2

YOFF RECORDS

POINT	s		
Game	Total	Date	Opponent
	93	8/27/07	@ Indiana (OT)
	88	8/23/07	vs. Indiana (30T)
	79	8/27/06	vs. Detroit
	79	9/7/03	@ Detroit
	78	8/25/07	@ Indiana
Half	48	9/7/03	@ Detroit
Quarter	29	8/27/07	@ Indiana (OT)
OT	16	8/27/07	@ Indiana (OT)
MADE	FIELD GO		
Game	34	8/23/07	vs. Indiana (30T)
	32	8/27/06	vs. Detroit
	31	8/27/07	@ Indiana (OT)
	30	8/25/07	@ Indiana
	30	8/15/00	@ Cleveland
Half	18	8/27/06	vs.Detroit
Quarter	10	8/23/07	vs. Indiana (30T)
OT	5	8/27/07	@ Indiana (OT)
FIELD	GOAL AT		
Game	88	8/23/07	vs. Indiana (30T)
	74	10/8/04	vs. Seattle
	73	8/27/07	@ Indiana (OT)
	72	9/10/05	vs. Indiana (OT)
	71	8/27/06	vs. Detroit
	71	8/20/06	vs. Washington
Half	42	10/8/04	vs. Seattle
Quarter	22	8/24/06	@ Detroit
OT	14	9/10/05	vs. Indiana
FIELD	GOAL PE	RCENTAGE	
	08 (30-59)	8/15/00	@ Cleveland
	74 (27-57)	9/22/08	vs. New York
	62 (30-65)	8/25/07	@ Indiana
	51 (32-71)	8/27/06	vs. Detroit
	43 (27-61)	9/18/08	@ New York
	43 (27-61)	10/12/04	@ Seattle
.44	43 (27-61)	9/5/03	vs. Detroit

		DINT FIELD GO		OFFENS
Game	13	9/20/08	vs. New York	Game 2
	10	8/27/07	@ Indiana (OT)	2
	8	8/28/03	vs. Charlotte	1
	8	9/18/08	@ New York	1
	7	8/25/07	@ Indiana*	1
Half	8	9/20/08	vs. New York	Half 1
Quarter	6	9/20/08	vs. New York	Quarter
OT	3	8/23/07	vs. Indiana (30T)	OT
		ELD GOAL AT		DEFENS
Game	29	9/20/08	vs. New York	Game 4
	20	8/27/07	@ Indiana (OT)	3
	20	8/23/07	vs. Indiana (30T)	3
	20	8/18/06	@ Washington	3
	19	9/18/08	@ New York	2
Half	15	9/20/08	vs. New York	Half 1
Quarter	11	9/20/08	vs. New York	1
OT	5 5	8/23/07	vs. Indiana (30T)	Quarter 1 OT
	5	9/10/05	vs. Indiana	UI
		ELD GOAL PER		
	.636 (7-11)	9/5/03	vs. Detroit	ASSIST:
	.600 (6-10)	9/8/05	@ Indiana	Game 2
	.571 (4-7)	9/20/05	@ Sacramento @ Detroit	2
	.545 (6-11)	8/24/06	@ Detroit @ Secremente	1 Half 1
	.545 (6-11)	9/18/05	@ Sacramento	Half 1 Quarter
MADE	FREE THR	ows		Quarter
Game	22	9/27/04	vs. Washington	
	21	8/27/07	@ Indiana (OT)	OT
	19	10/12/04	@ Seattle	
	18	9/7/03	@ Detroit	
	16	9/8/05	@ Indiana*	PERSON
Half	12	8/20/06	vs. Washington	Game 3
0	12	9/27/04	vs. Washington	2
Quarter	8 8	8/27/07	@ Indiana (OT)	2
от	o 4	8/20/06 8/27/07	vs. Washington @ Indiana (OT)	2
01	4	8/23/07	vs. Indiana (30T)	Half 1
			vs. inutatia (501)	Quarter 1
	THROW AT		@ Saattla	OT
Game	27 27	10/12/04 9/7/03	@ Seattle @ Detroit	STEALS
	26			
	26 24	9/25/04 9/27/04	@ Washington	Game 1 1
	24 23	8/27/07	vs. Washington @ Indiana (OT)	1
Half	23 19	8/20/06	vs. Washington	1
	19	9/25/04	@ Washington	1
Quarter	10	8/20/06	vs. Washington	1
gaun tor	10	8/18/06	@ Washington	Half
от	5	8/27/07	@ Indiana (OT)	Quarter
	TUDOW DE			
	THROW PE 1.000 (9-9)	RCENTAGE 10/3/04	vs. New York	OT
)29 (13-14)	8/23/07	vs. Indiana (30T)	TURNOV
)17 (22-24)	9/27/04	vs. Washington	Game 2
)13 (21-23)	8/27/07	@ Indiana (OT)	1
	889 (16-18)	10/10/04	@ Seattle	1
				1
REBO Game	52	8/23/07	vs. Indiana (30T)	1
uanic	52 48	8/24/06	@ Detroit	Half 1
	40 48	8/20/06	vs. Washington	Quarter
	40 44	9/25/04	@ Washington	OT
	44	10/8/04	vs. Seattle	
Half	26	8/20/06	vs. Washington	
	26	8/13/00	@ Cleveland	
Quarter	16	8/24/06	@ Detroit	
OT	8	8/23/07	vs. Indiana (30T)	
	-			

FFEN	ISIVE	E REBOUNDS		
ame	21	9/7/03	@ Detroit	
	20	10/8/04	vs. Seattle	
	18	8/20/06	vs. Washington	
	15	9/10/05	vs. Indiana (OT)	
	15	9/2/05	vs. Detroit	
alf	14	10/8/04	vs. Seattle	
uarter	6	8/20/06	vs. Washington	
T	3	8/23/07	vs. Indiana (30T)	
DEFEN	ISIVE	E REBOUNDS		
ame	41	8/23/07	vs. Indiana (30T)	
	34	8/24/06	@ Detroit	
	31	9/25/04	@ Washington	
	30	8/20/06	vs. Washington	
	29	9/22/08	vs. New York*	
alf	19	8/24/06	@ Detroit	
	19	9/25/04	@ Washington	
uarter	13	8/24/06	@ Detroit	
T	5	8/23/07	vs. Indiana (30T)	
	5	8/23/07	vs. Indiana (30T)	
ASSIS		0/15/00		
ame	24	8/15/00 9/20/08	@ Cleveland	
	20		vs. New York	
- 14	18	8/27/07	@ Indiana (OT)*	
alf	15	8/15/00	@ Cleveland	
uarter	7	9/20/08	vs. New York	
	7 7	8/23/07	vs. Indiana (30T)	
Т	3	8/24/06	@ Detroit	
	3	8/27/07 8/23/07	@ Indiana (OT) vs. Indiana (30T)	
	э	6/23/07	vs. Iliulalla (501)	
		FOULS		
lame	32	8/20/06	vs. Washington	
	29	9/10/05	vs. Indiana (OT)	
	27	9/2/05	vs. Detroit	
	25	8/23/07	vs. Indiana (30T)	
	24	8/26/06	vs. Detroit*	
lalf	19	8/20/06	vs. Washington	
luarter	11	8/20/06	vs. Washington	
T	9	9/10/05	vs. Indiana	
STEAL	S			
lame	11	9/18/08	@ New York	
	11	9/10/05	vs. Indiana (OT)	
	11	9/2/05	vs. Detroit	
	10	8/25/07	@ Indiana	
	10	10/10/04	@ Seattle	
	10	10/3/04	vs. New York	
lalf	8	8/25/07	@ Indiana	
luarter	5	8/25/07	@ Indiana	
	5	8/18/06	@ Washington	
T	2	8/23/07	vs. Indiana (30T)*	
TURN	OVER	IS		
ame	23	8/23/07	vs. Indiana (30T)	
	19	9/18/08	@ New York	
	18	9/20/08	vs. New York	
	18	8/20/06	vs. Washington	
	17	10/8/04	vs. Seattle	
lalf	12	9/20/08	vs. New York	
luarter	9	9/20/08	vs. New York	
T	3	8/23/07	vs. Indiana (30T)	
	3	9/15/05	vs. Sacramento	

Half

1

9/25/04

	ED SHOT			Quarter 0	9/22/08
Game	7	9/22/08	vs. New York	OT 1	8/23/07
	7	10/1/04	@ New York	1	9/15/05
	6	9/29/04	vs. Washington	THREE-POINT I	TIELD GOA
	6	9/27/04	vs. Washington	Game .125 (1-8)	8/26/06
Holf	5 6	8/31/05	@ Detroit @ New York	.143 (1-7)	8/31/05
Half Quarter	3	10/1/04 9/22/08	vs. New York	.143 (2-14)	8/11/00
Quarter	3	9/18/08	@ New York	.167 (1-6)	8/27/06
OT I	None	5/10/00	WINCW TOTA	.200 (4-20)	8/18/06
	lone			.200 (1-5)	10/12/04
	OPI	PONENT TEAM	LOWS	MADE FREE TH	
POINT	s			Game 3	9/20/08
Game	51	10/1/04	@ New York	6	10/8/04
	55	8/13/00	@ Cleveland	6	10/1/04
	56	9/29/04	vs. Washington	7	9/22/08
	57	10/3/04	vs. New York	Half 0 0	8/18/06 8/15/00
	61	8/18/06	@ Washington	Quarter 0	9/22/08
Half	17	10/1/04	@ New York	OT 0	8/23/07
Quarter	7	8/23/07	vs. Indiana (30T)	01 0	0/23/07
OT	0	9/15/05	vs. Sacramento	FREE THROW A	TTEMPTS
MADE	FIELD GO	AIS		Game 5	9/20/08
Game	20	10/1/04	@ New York	7	10/8/04
uame	20	9/29/04	vs. Washington	9	10/3/04
	21	8/30/03	@ Charlotte	10	10/1/04
	22	10/3/04	vs. New York	10	8/11/00
	22	9/27/04	vs. Washington	Half 1	10/3/04
Half	6	10/1/04	@ New York	Quarter 0 OT 0	9/22/08 8/23/07
Quarter	3	8/23/07	vs. Indiana (30T)	UI U	6/23/07
	3	8/20/06	vs. Washington	FREE THROW P	ERCENTAC
OT	0	9/15/05	vs. Sacramento	Game .438 (7-16)	8/18/06
FIELD	GOAL AT	TEMPTS		.444 (8-18)	8/15/00
Game	54	10/3/04	vs. New York	.538 (7-13)	9/22/08
	55	8/28/03	vs. Charlotte	.600 (3-5)	9/20/08
	56	10/1/04	@ New York	.600 (6-10)	10/1/04
	56	9/29/04	vs. Washington	REBOUNDS	
	56	9/27/04	vs. Washington	Game 23	10/3/04
Half	23	9/29/04	vs. Washington	25	10/1/04
Quarter	10	8/26/06	vs. Detroit	25	8/28/03
OT	6	8/23/07	vs. Indiana (30T)	26	9/8/05
FIELD	GOAL PE	RCENTAGE		27	8/30/03
Game .32		8/20/06	vs. Washington	Half 7	8/28/03
	8 (23-66)	8/31/05	@ Detroit	Quarter 5	9/20/08
.35	1 (26-74)	10/8/04	vs. Seattle	5 5	8/26/06 8/18/06
.35	7 (25-70)	8/18/06	@ Washington	OT 2	8/23/07
.35	7 (20-56)	10/1/04	@ New York	01 2	0/23/07
.35	7 (20-56)	9/29/04	vs. Washington	OFFENSIVE RE	
MADE	THREE.P	OINT FIELD GO	ALS	Game 5	9/22/08
Game	1	8/27/06	vs. Detroit	6	8/25/07
	1	8/26/06	vs. Detroit	6	9/5/03
	1	8/31/05	@ Detroit	7 7	9/20/08
	1	10/12/04	@ Seattle	7	9/20/05 10/12/04
	1	9/25/04	@ Washington	Half 1	9/5/03
Half	0	8/27/06	vs. Detroit*	Quarter 0	9/22/08
Quarter	0	9/22/08	vs. New York	0	8/26/06
OT	0	8/23/07	vs. Indiana (30T)	OT 0	8/23/07
	0	9/15/05	vs. Sacramento		0/20/07
THREE	-POINT F	IELD GOAL AT	FEMPTS		
Game	3	9/25/04	@ Washington		
	5	10/12/04	@ Seattle		
	6	8/27/06	vs. Detroit		
	6	10/10/04	@ Seattle		
	7	9/20/05	@ Sacramento*		

@ Washington

08 vs. New York* vs. Indiana (30T) 07 05 vs. Sacramento AL PERCENTAGE vs. Detroit 06 @ Detroit -05 vs. Cleveland 00 HE RE vs. Detroit 06 @ Washington)6 @ Seattle vs. New York vs. Seattle @ New York vs. New York* @ Washington @ Cleveland P vs. New York* vs. Indiana (30T)* vs. New York vs. Seattle vs. New York @ New York vs. Cleveland vs. New York vs. New York* 07 vs. Indiana (30T)* **\GE** 06 @ Washington @ Cleveland 00 08 vs. New York 08 vs. New York Ŋ4 @ New York 04 vs. New York @ New York 04 vs. Charlotte @ Indiana @ Charlotte vs. Charlotte 08 vs. New York 06 vs. Detroit @ Washington 06 vs. Indiana* n7

08 vs. New York @ Indiana vs. Detroit vs. New York @ Sacramento @ Seattle vs. Detroit vs. New York 08 vs. Detroit 06 vs. Indiana (30T)

ConnecticutSun.com

*Most Recent

L.+
11
lar I
1.52.0
11

DEFEN	SIVE R	EBOUNDS	
Game	12	9/8/05	@ Indiana
	14	8/30/03	@ Charlotte
	15	10/3/04	vs. New York
	17	10/1/04	@ New York
	17	9/27/04	vs. Washington
	17	8/28/03	vs. Charlotte
Half	3	9/8/05	@ Indiana
Quarter	3	9/20/08	@ New York
	3	8/18/06	@ Washington
OT	0	9/10/05	vs. Indiana
ASSIS	TS		
Game	6	9/27/04	vs. Washington
	10	8/20/06	vs. Washington
	10	8/31/05	@ Detroit
	10	10/10/04	@ Seattle
	11	9/8/05	@ Indiana*
Half	1	9/27/04	vs. Washington
Quarter	1	8/23/07	vs. Indiana (30T
	1	8/20/06	vs. Washington
ОТ	0	8/23/07	vs. Indiana (30T
	0	9/15/05	vs. Sacramento
PERSC	NAL FO		
Game	10	9/14/05	vs. Sacramento
	13	9/25/04	@ Washington
	13	8/11/00	vs. Cleveland
	15	8/18/06	@ Washington
	15	9/7/03	@ Detroit
Half	5	8/27/07	@ Indiana (OT)*
Quarter	2	9/18/08	@ New York *
OT	1	8/27/07	vs. Indiana (OT)
STEAI			
Game	2	8/31/05	@ Detroit
	3	9/22/08	vs. New York
	4	8/13/00	@ Cleveland
	4 5	8/13/00 8/26/06	@ Cleveland vs. Detroit*
Half			
Half	5	8/26/06	vs. Detroit*
Half Quarter	5 0	8/26/06 8/31/05	vs. Detroit* @ Detroit

	TURNO Game Half Quarter OT	VERS 6 7 7 8 9 2 2 1 1	9/18/0 8/27/0 9/14/0 8/28/0 10/1/0 8/27/0 9/14/0 8/25/0 8/27/0	6 5 3 4 6 5 7		© Sacramento vs. Detroit vs. Charlotte © New York* vs. Detroit vs. Sacramento @ Indiana* @ Indiana (OT)*
	BLOCK Game Half Quarter OT	ED SHOTS 0 0 0 0	8/13/0 8/23/0 9/20/0 8/27/0	7 8		@ Cleveland vs. Indiana * vs. New York * @ Indiana (OT) *
	MI	SCELLANE	OUS PL	.AYO	FF S	STATISTICS
D	Most Playo	ff Wins One Year:		5 (200 5 (200		
ר	Most Playo	ff Losses One Year	r:	3 (200 3 (200		
	Consecutiv	ve Games Won:		5 (Sep	t. 27,	2004 – Oct. 8, 2004)
	Consecutiv	ve Games Lost:		(Aug. 2	25, 20	Games Lost: 3 07 – Sept. 18, 2008) 03 – Sept. 25, 2004)
	Consecutiv	ve Home Games Wo	on:	6 (Sep	t. 27,	2004 – Sept. 10, 2005)
ł	Consecutiv	ve Road Games Wo	n:	2 (Aug	. 31, 2	2005 – Sept. 8, 2005)
	Consecutiv	ve Home Games Lo	st:	1 (Sep 1 (Aug 1 (Sep 1 (Sep	. 27, 2 t. 14,	2006) 2005)
	Consecutiv	ve Road Games Los	it:	3 (Aug	. 25, 2	2007 – Sept. 18, 2008)

ALL-TIME PLAYOFF RESULTS

			2008 EASTERN CO	ONFERENCE SEMIF	INALS VS. NEW	YORK LIBERTY	
Date	Score	Site	High Scorer	High Rebounder	Opp. High Scorer	Opp. High Rebounder	Attend.
9/18	L 72-63	Away	16 Whitmore	6 Jones/Whitmore	19 Christon	10 Kraayeveld	7,649
9/20	W 73-70	Home	16 Jones	6 Whitmore	16 Moore	5 Kraayelveld / McCarville/Larkins	7,234
9/22	L 66-62	Home	19 Whalen	11 Jones	15 Carson	7 McCarville	6,011
			2007 EASTERN	CONFERENCE SEM	IFINALS VS. INI	DIANA FEVER	
Date	Score	Site	High Scorer	High Rebounder	Opp. High Scorer	Opp. High Rebounder	Attend.
8/23	W 93-88 (30T)		25 Sales	11 Dydek	31 DeForge	20 Catchings	7,271
8/25	L 78-59	Away	11 Douglas	6 Sales	26 DeForge	13 Catchings	7,298
8/27	L 93-88 (OT)	Away	27 Douglas	10 Whalen	30 Catchings	13 Catchings	6,012
			2006 EASTER	N CONFERENCE FI	NALS VS. DETR	оіт Shock	
Date	Score	Site	High Scorer	High Rebounder	Opp. High Scorer	Opp. High Rebounder	Attend.
8/24	L 70-59	Away	13 Whalen/Phillips	9 McWilliams-Franklin	21 Nolan	23 Ford	9,476
8/26	W 77-68	Home	18 McWilliams-Franklin	8 Jones	27 Nolan	8 Ford	7,377
8/27	L 79-55	Home	12 McWilliams-Franklin	9 Dydek	16 Smith/Cash	8 Cash/Ford	6,820
		20	006 EASTERN CON	FERENCE SEMIFIN	ials vs. Washi	NGTON MYSTICS	
Date	Score	Site	High Scorer	High Rebounder	Opp. High Scorer	Opp. High Rebounder	Attend.
8/18	W 76-61	Away	22 Whalen	14 McWilliams-Franklin	15 Milton-Jones	9 Milton-Jones	8,547
8/20	W 68-65	Home	16 Douglas	14 McWilliams-Franklin	21 Beard	12 Melvin	7,579
			2005 WNB	A FINALS VS. SAC	RAMENTO MON	ARCHS	
Date	Score	Site	High Scorer	High Rebounder	Opp. High Scorer	Opp. High Rebounder	Attend.
9/14	L 69-65	Home		10 McWilliams-Franklin	25 Griffith	9 Griffith	8,157
9/15	W 77-70 (OT)		24 McWilliams-Franklin	16 McWilliams-Franklin	16 Powell/ Griffith	9 Griffith	8,444
9/18	L 66-55	Away	17 Sales	13 McWilliams-Franklin	19 Griffith	11 Griffith	14,073
9/20	L 62-59	Away	21 Jones	10 McWilliams-Franklin	14 Griffith	10 Griffith	15,002
			2005 EASTER	N CONFERENCE FI	NALS VS. INDIA	NA FEVER	
Date	Score	Site	High Scorer	High Rebounder	Opp. High Scorer	Opp. High Rebounder	Attend.
9/8	W 73-68	Away	24 McWilliams-Franklin	7 Whalen	14 Miller	8 Catchings	8,777
9/10	W 77-67 (OT)	Home	15 McWilliams-Franklin	7 McWilliams-Franklin/ 7 Dydek	21 Catchings	11 Williams	7,588
			2005 EASTERN	CONFERENCE SEM	IFINALS VS. DE	TROIT SHOCK	
_	Score	Site	High Scorer	High Rebounder	Opp. High Scorer	Opp. High Rebounder	Attend.
Date	W 73-62	Away	19 Sales	9 McWilliams-Franklin	14 Nolan	8 Riley	5,930
		Home	27 Whalen	12 Sales	23 Nolan	8 Ford	8,167
Date 8/31 9/2	W 75-67	HUIIIC					
8/31	W 75-67	nome	2004	WNBA FINALS VS	. SEATTLE STOR	M	
8/31 9/2	W 75-67 Score	Site	High Scorer	High Rebounder	Opp. High Scorer	Opp. High Rebounder	Attend.
8/31 9/2 Date 10/8	Score W 68-64		High Scorer 18 Douglas	High Rebounder 9 Sales		Opp. High Rebounder 8 Lennox/ Edwards	9,341
8/31 9/2 Date 10/8 10/10	Score	Site	High Scorer	High Rebounder	Opp. High Scorer	Opp. High Rebounder	

		2004 EASTERN	CONFLICTACE FIN		In LIDLAT I	
Score W 61-51	Site Away	High Scorer 15 Sales	High Rebounder 10 Palmer-Daniels	Opp. High Scorer 17 Robinson	Opp. High Rebounder 11 Baranova	Attend. 12,146
W 60-57	Home	18 McWilliams-Franklin	9 McWilliams-Franklin	19 Johnson	6 Baranova	6,734
	20	004 EASTERN CON	FERENCE SEMIFIN	ALS VS. WASHI	NGTON MYSTICS	
Score L 67-59 W 80-70 W 76-56	Site Away Home Home	High Scorer 16 Whalen 21 Whalen 18 Sales	High Rebounder 9 McWilliams-Franklin 7 Sales 11 McWilliams-Franklin	Opp. High Scorer 17 Melvin 17 Jackson 22 Beard	Opp. High Rebounder 11 Melvin 7 Dales-Schuman 9 Melvin	Attend. 13,263 5,760 5,514
		2003 EASTER	N CONFERENCE FI	NALS VS. DETRO	IT SHOCK	
Score L 73-63 L 79-73	Site Home Away	High Scorer 22 Sales 17 McWilliams-Franklin	High Rebounder 5 Sales/ Douglas 13 McWilliams-Franklin	Opp. High Scorer 17 Riley 20 Cash	Opp. High Rebounder 8 Riley 14 Ford	Attend. 7,101 13,635
		2003 EASTERN C	ONFERENCE SEMIF	'INALS VS. CHAF	LOTTE STING	
Score W 68-66 W 68-62	Site Home Away	High Scorer 20 McWilliams-Franklin 16 McWilliams-Franklin	High Rebounder 9 McWilliams-Franklin 5 Sales	Opp. High Scorer 15 Staley 25 Stinson	Opp. High Rebounder 6 Enis 7 Brown	Attend. 4,266 6,066
	2	000 EASTERN COI	NFERENCE SEMIFI	NALS VS. CLEVE	LAND ROCKERS	
Score W 62-55 L 63-54 L 72-43	Site Home Away Away	High Scorer 16 McWilliams-Franklin 17 A. Johnson 13 Sales	High Rebounder 9 McWilliams-Franklin 9 S. Johnson 8 McWilliams-Franklin	Opp. High Scorer 18 M. Jones 15 M. Jones/ Darling 12 Wauters	Opp. High Rebounder 6 M. Jones/ Brown 10 Melvin 7 M. Jones/ Hall	Attend. 6,265 9,755 9,528
	W 61-51 W 60-57 L 67-59 W 80-70 W 76-56 Core L 73-63 L 79-73 Score W 68-66 W 68-62 W 68-62 W 62-55 L 63-54	W 61-51 Away W 60-57 Home ZC Score Away W 60-57 Site Away W 60-57 Site Away W 60-57 Site Away Score Site Away V 76-56 Site Home J 73-63 Site Home V 68-66 Site Home W 68-66 Site Home W 68-62 Site Home W 68-65 Site Home W 68-66 Site Home W 68-65 Site Home W 68-55 Site Home W 62-55 Site Home	Score W 61-51Site AwayHigh Scorer 15 SalesW 60-57Home18 McWilliams-FranklinCOULE ASTERN CONScore W 76-56Site HomeHigh Scorer 18 SalesCores W 76-56Home Home21 Whalen 18 SalesScore U 73-63Site Home AwayHigh Scorer 17 McWilliams-FranklinScore U 73-63Site Home AwayHigh Scorer 17 McWilliams-FranklinScore W 68-62Site AwayHigh Scorer 10 McWilliams-Franklin 16 McWilliams-FranklinScore W 68-65Site Home AwayHigh Scorer 16 McWilliams-Franklin 16 McWilliams-Franklin 17 A Johnson	Score W 61-51Site AwayHigh Scorer 15 SalesHigh Rebounder 10 Palmer-Daniels 10 McWilliams-FranklinW 60-57Home18 McWilliams-Franklin9 McWilliams-FranklinW 60-57Home18 McWilliams-Franklin9 McWilliams-Franklin2004 EASTERN CONFERENCE SEMIFINScore W 76-56High Scorer HomeHigh Rebounder 9 McWilliams-FranklinV 80-70Home1 Whalen 18 Sales7 Sales 11 McWilliams-FranklinScore V 76-56HomeHigh Scorer 18 SalesHigh Rebounder 9 McWilliams-FranklinScore V 76-56Site HomeHigh Scorer 17 McWilliams-FranklinHigh Rebounder 5 Sales/Douglas 13 McWilliams-FranklinScore W 68-66Site Home 20 McWilliams-FranklinHigh Rebounder 5 Sales/Douglas 13 McWilliams-Franklin9 McWilliams-Franklin 5 SalesScore W 68-62Site Home 20 McWilliams-Franklin 16 McWilliams-FranklinHigh Rebounder 9 McWilliams-Franklin 5 SalesScore W 62-55Site Home 16 McWilliams-Franklin 16 McWilliams-Franklin 17 A. JohnsonHigh Rebounder 9 McWilliams-Franklin 9 McWilliams-Franklin 5 Sales	Score W 61-51Site AwayHigh Scorer 15 SalesHigh Rebounder 10 Palmer-Daniels 10 McWilliams-FranklinOpp. High Scorer 17 RobinsonW 60-57Home18 McWilliams-Franklin9 McWilliams-Franklin19 Johnson2004 EASTERN CONFERENCE SEMIFINALS VS. WASHITScore L 67-59Away16 Whalen9 McWilliams-Franklin17 Melvin 17 JacksonW 80-70Home21 Whalen9 McWilliams-Franklin17 Melvin 17 JacksonW 76-56Home18 Sales11 McWilliams-Franklin17 Melvin 22 BeardCOO3 EASTERN CONFERENCE FINALS VS. DETROScore V 76-56High Scorer 18 SalesHigh Rebounder 9 McWilliams-Franklin0pp. High Scorer 22 BeardCOO3 EASTERN CONFERENCE FINALS VS. DETROScore V 79-73Away17 McWilliams-Franklin 13 McWilliams-Franklin17 Riley 20 CashCOO3 EASTERN CONFERENCE SEMIFINALS VS. CHAERScore W 68-66High Scorer 4 wayHigh Rebounder 16 McWilliams-Franklin0pp. High Scorer 20 McWilliams-FranklinM 68-66 W 68-62High Scorer 4 wayHigh Scorer 16 McWilliams-FranklinHigh Rebounder 5 Sales0pp. High Scorer 25 StinsonScore McWilliams-FranklinM 68-66 W 68-62Home 4 way20 McWilliams-Franklin 16 McWilliams-Franklin9 McWilliams-Franklin 5 Sales15 Staley 25 StinsonCOO9 EASTERN CONFERENCE SEMIFINALS VS. CLEVEW 68-62 W 68-62High Scorer 16 McWilliams-Franklin 16 McWilliam	W 61-51 Away 15 Sales 10 Palmer-Daniels 17 Robinson 11 Baranova W 60-57 Home 18 McWilliams-Franklin 9 McWilliams-Franklin 19 Johnson 6 Baranova 2004 EASTERN CONFERENCE SEMIFINALS VS. WASHINGTON MYSTICS Score L 67-59 Away 16 Whalen 9 McWilliams-Franklin 17 Melvin 11 Melvin Y 80-70 Home 21 Whalen 9 Sales 11 McWilliams-Franklin 17 Melvin 11 Melvin Y 76-56 Home 21 Whalen 9 MeWilliams-Franklin 17 Jackson 7 Dales-Schuman W 76-56 Home 18 Sales 11 McWilliams-Franklin 17 Jackson 7 Dales-Schuman W 76-56 Home 22 Sales 11 McWilliams-Franklin 12 Gash 0pp. High Rebounder V 73-63 Home 22 Sales 13 McWilliams-Franklin 13 McWilliams-Franklin 14 Ford 2003 EASTERN CONFERENCE SEMIFINALS VS. CHARLOTTE STING Score Site High Scorer Opp. High Rebounder 0pp. High Rebounder 17 McWilliams-Franklin 13 McWilliams-Franklin 13 Score 0pp. High Scorer 0pp.

ALL ROUNDS COMBINED

				FI	ELD GOA	LS	3	-POINT	FG	FR	EE THRO	WS	R	EBOUND)S								
PLAYER	G	GS	MIN	FG	FGA	PCT	FG	FGA	PCT	FT	FTA	PCT	OFF	DEF	TOT	AST	PF-DQ	STL	TO	BLK	PTS	AVG	HI
Jones	3	3	98	17	47	.362	0	2	.000	11	12	.917	9	13	22	4	9-0	2	7	1	45	15.0	18
Whalen	3	3	90	12	30	.400	3	12	.250	13	15	.867	3	11	14	12	7-0	4	7	0	40	13.3	19
Whitmore	3	3	87	12	32	.375	0	7	.000	6	9	.667	6	8	14	6	5-0	4	8	0	30	10.0	16
Abrosimova	3	2	63	11	24	.458	0	5	.000	2	4	.500	3	8	11	4	8-0	4	3	0	24	8.0	12
Turner	3	0	57	5	22	.227	4	14	.286	2	2	1.000	3	7	10	1	6-0	0	3	1	16	5.3	6
Gardin	3	3	57	4	10	.400	1	3	.333	2	4	.500	4	3	7	3	6-0	5	1	1	11	3.7	5
Holt	3	1	55	3	16	.188	1	6	.167	4	4	1.000	4	8	12	4	2-0	1	2	0	11	3.7	7
Phillips	3	0	36	3	11	.273	3	6	.500	0	0	-	0	2	2	5	0-0	0	1	1	9	3.0	6
Gruda	3	0	27	4	7	.571	0	0	-	0	0	-	0	4	4	1	2-0	1	4	0	8	2.7	4
Raymond	3	0	28	2	4	.500	0	0	-	0	0	-	3	4	7	1	2-0	1	1	1	4	1.3	4
Carey	1	0	2	0	0	-	0	0	-	0	0	-	0	0	0	0	0-0	0	0	0	0	0.0	00
SUNÍ	3		600	73	203	.360	12	55	.218	40	50	.800	35	68	103	41	47-0	22	38	5	198	66.0	73
OPPONENTS	3		600	81	181	.448	26	60	.433	20	33	.606	21	77	98	49	56-0	20	56	15	208	69.3	72

																	— CA	REER HIG	GHS —			
			— SINGL	E-GAME	HIGHS —	-				— AVER	AGE PER	GAME -	_			(C	=SET, T=	=TIED TH	IS SEASO	N)		
PLAYER	MIN	REB	AST	ST	TO	BL	PTS	MIN	REB	AST	STL	TO	BLK	PTS	FG	FGA	FT	FTA	REB	AST	PTS	
Jones	34	11	2	1	4	1	18	32.7	7.3	1.3	0.67	2.3	0.33	15.0	10	22	5	7	11C	5	21	
Whalen	32	7	6	2	4	0	19	30.0	4.7	4.0	1.33	2.3	0.00	13.3	9	20	15	17	10	10	27	
Whitmore	31	6	4	3	5	0	16	29.0	4.7	2.0	1.33	2.7	0.00	10.0	15	25	10	10	14	4T	41	
Abrosimova	26	5	3	2	1	0	12	21.0	3.7	1.3	1.33	1.0	0.00	8.0	5T	13	6	6	5T	3T	14	
Turner	23	6	1	0	2	1	6	19.0	3.3	0.3	0.00	1.0	0.33	5.3	2T	11C	2C	2C	6C	2	6C	
Gardin	24	4	2	2	1	1	5	19.0	2.3	1.0	1.67	0.3	0.33	3.7	2C	4C	2C	4C	4C	2C	5C	
Holt	25	5	2	1	2	0	7	18.3	4.0	1.3	0.33	0.7	0.00	3.7	1C	8C	4C	4C	5C	2C	7C	
Phillips	15	1	2	0	1	1	6	12.0	0.7	1.7	0.00	0.3	0.33	3.0	4	9	2	3	2	3	13	
Gruda	13	3	1	1	2	0	4	9.0	1.3	0.3	0.33	1.3	0.00	2.7	2C	3C	0C	00	3C	1C	4C	
Raymond	10	4	1	1	1	1	4	9.3	2.3	0.3	0.33	0.3	0.33	1.3	7	12	9	13	9	4	17	
Carey	2	0	0	0	0	0	0	2.0	0.0	0.0	0.00	0.0	0.00	0.0	1	5	2	3	1	4	5	
SUN	200	37	17	10	17	4	73	200.0	34.3	13.7	7.33	12.7	1.67	66.0	36	95	30	38	48	27	93	
OPPONENTS	200	35	20	11	23	7	72	200.0	32.7	16.3	6.67	18.7	5.00	69.3	34	88	22	27	52	24	93	

GAME 1 - SEPTEMBER 18, 2008 - SUN VS. LIBERTY

GIANNIA A	- No alla		ште то,	2000	- 2014									
							REBOUNDS							
SUN	Р	MIN	FGM-A	3PM-A	FTM-A	OFF	DEF	TOT	AST	PF	ST	TO	BS	PTS
Gardin	F	17	0-3	0-1	2-4	0	0	0	0	4	2	0	1	2
Jones	F	33	4-13	0-1	3-3	3	3	6	1	3	1	3	0	11
Whitmore	С	29	6-12	0-4	4-5	2	4	6	1	0	1	5	0	16
Holt	G	19	1-3	0-1	0-0	0	5	5	0	0	1	2	0	2
Whalen	G	28	2-6	0-2	2-3	1	1	2	6	1	2	2	0	6
Turner		20	2-8	2-6	0-0	1	1	2	0	2	0	2	1	6
Gruda		8	1-2	0-0	0-0	0	1	1	1	1	1	1	0	2
Abrosimova		21	4-9	0-3	0-0	0	2	2	0	4	1	1	0	8
Phillips		15	2-5	2-4	0-0	0	1	1	1	0	0	0	1	6
Raymond		10	2-3	0-0	0-0	2	2	4	0	1	1	1	1	4
Carey		DNP												
TOTALS		200	24-64	4-22	11-15	9	20	29	10	16	10	17	4	63
			37.5%	18.2%	73.3%		TEAM REB: 6				TOT	TO: 17 (15	PTS)	
							REBOUNDS							
LIBERTY	Р	MIN	FGM-A	3PM-A	FTM-A	OFF	DEF	TOT	AST	PF	ST	TO	BS	PTS
Christon	F	34	5-12	4-5	5-6	1	3	4	0	1	0	2	0	19
Kraayeveld	F	34	6-11	3-7	0-0	2	8	10	2	1	2	1	0	15
McCarville	С	25	6-12	0-0	1-2	1	4	5	0	4	2	3	3	13
Carson	G	12	0-3	0-0	0-0	1	3	4	0	0	0	1	1	0
Moore	G	35	3-9	0-3	1-2	2	2	4	7	4	3	3	0	7
Larkins		16	3-4	0-0	2-3	1	3	4	0	4	1	2	0	8
Willis		8	0-1	0-1	0-0	0	0	0	1	0	0	3	0	0
Davenport		5	1-2	0-0	1-2	0	1	1	0	1	1	1	0	3
Mitchell		5	0-1	0-0	0-0	0	0	0	0	2	0	2	0	0
Battle		21	3-6	1-3	0-0	1	2	3	3	1	2	0	0	7
Thorn		5	0-0	0-0	0-0	0	0	0	1	0	0	1	0	0
TOTALS		200	27-61	8-19	10-15	9	26	35	14	18	11	19	4	72
			44.3%	42.1%	66.7%		TEAM REB: 13	}			TOT	TO: 17 (15	PTS)	
SCORE BY PERI	ODS	1	2	3	4 FIN		Technicals: N							
Connecticut		11	20		18 63		Officials: Mik	e Price,	Denise Bro	ioks, Roy G	Gulbeyan			
New York		24	18	14	16 72)	Site: Madison	Square	Garden					

							REBOUNDS							
LIBERTY	Р	MIN	FGM-A	3PM-A	FTM-A	OFF	DEF	TOT	AST	PF	ST	TO	BS	PTS
Christon	F	26	4-11	3-6	0-0	0	2	2	0	3	0	4	0	11
Kraayeveld	F	30	3-7	3-6	0-0	3	2	5	5	3	1	2	2	9
McCarville	С	26	5-9	0-1	1-3	1	4	5	1	5	2	6	1	11
Carson	G	11	2-4	0-1	1-1	0	0	0	1	2	0	0	0	5
Moore	G	31	6-14	4-7	0-0	0	3	3	5	2	2	2	0	16
Larkins		15	1-4	0-0	0-0	1	4	5	1	3	0	0	0	2
Willis		10	0-1	0-1	0-0	2	0	2	0	2	0	1	0	0
Mitchell		9	1-3	1-2	0-0	0	0	0	2	0	0	0	0	3
Davenport		9	1-2	0-0	0-0	0	3	3	0	1	0	0	0	2
Battle		15	1-3	1-2	0-0	0	3	3	2	0	0	1	1	3
Thorn		18	3-5	1-3	1-1	0	1	1	3	0	1	2	0	8
TOTALS		200	27-63	13-29	3-5	7	22	29	20	21	6	18	4	70
			42.9%	44.8%	60%		TEAM REB: 9)			TOT TO: 2	0 (18 PTS)		
							REBOUNDS							
SUN	Р	MIN	FGM-A	3PM-A	FTM-A	OFF	DEF	TOT	AST	PF	ST	TO	BS	PTS
Jones	F	30	6-18	0-0	4-5	3	2	5	1	4	1	4	1	16
Gardin	F	15	2-4	1-1	0-0	1	3	4	2	0	1	1	0	5
Whitmore	С	27	2-8	0-1	2-4	4	2	6	1	3	3	0	0	6
Whalen	G	32	4-10	1-3	6-7	2	3	5	4	2	2	4	0	15
Abrosimova	G	26	5-8	0-1	2-4	2	2	4	3	4	2	1	0	12
Holt		25	1-8	1-4	4-4	3	2	5	2	1	0	0	0	7
Gruda		13	2-3	0-0	0-0	0	3	3	0	1	0	1	0	4
Turner		14	1-3	1-2	2-2	0	2	2	1	1	0	1	0	5
Raymond		10	0-1	0-0	0-0	1	2	3	1	0	0	0	0	0
Phillips		8	1-2	1-1	0-0	0	0	0	2	0	0	0	0	3
Carey		DNP												
TOTALS		200	24-65	5-13	20-26	16	21	37	17	16	9	12	1	73
			36.9%	38.5%	76.9%	T	EAM REB: 1	0			TOT TO: 1	2 (15 PTS)		

SCORE BY PERIODS 1 New York 15 Connecticut 25 15

Technicals: Liberty (2): Christon, McCarville Officials: Eric Brewton, Amy Bonner, Tommy Mauer FINAL 70 11 73 Site: Mohegan Sun Arena Attendance: 7,234

GAME 3 - SEPTEMBER 22, 2008 - SUN VS. LIBERTY

2

17 17

3 4

21 22

GAME 2 - SEPTEMBER 20, 2008 - SUN VS. LIBERTY

							REBOUNDS	;						
LIBERTY	Р	MIN	FGM-A	3PM-A	FTM-A	OFF	DEF	TOT	AST	PF	ST	TO	BS	PTS
Christon	F	33	6-16	1-4	0-0	2	4	6	0	3	0	3	0	13
Kraayeveld	F	35	1-3	1-2	0-0	1	5	6	3	2	0	4	0	3
McCarville	С	29	6-13	0-0	0-0	0	7	7	0	3	1	2	4	12
Carson	G	28	7-9	1-2	0-1	0	2	2	2	2	0	0	1	15
Moore	G	25	1-5	1-1	2-2	0	5	5	7	3	0	0	0	5
Mitchell		15	2-3	0-0	2-2	0	0	0	2	1	0	0	0	6
Larkins		16	0-1	0-0	1-6	2	4	6	0	0	0	1	0	1
Battle		8	2-4	0-1	0-0	0	2	2	0	3	1	1	0	4
Willis		3	1-2	0-1	0-0	0	0	0	0	0	1	1	2	2
Thorn		8	1-1	1-1	2-2	0	0	0	1	0	0	1	0	5
Davenport		DNP												
TOTALS		200	27-57	5-12	7-13	5	29	34	15	17	3	13	7	65
			47.4%	41.7%	53.8%		TEAM REB:	6			TOT TO	: 13 (12 PI	S)	
							REBOUNDS	;						
SUN	Р	MIN	FGM-A	3PM-A	FTM-A	OFF	DEF	TOT	AST	PF	ST	TO	BS	PTS
Jones	F	34	7-16	0-1	4-4	3	8	11	2	2	0	0	0	18
Gardin	F	24	2-3	0-1	0-0	3	0	3	1	2	2	0	0	4
Whitmore	С	31	4-12	0-2	0-0	0	2	2	4	2	0	3	0	8
Whalen	G	31	6-14	2-7	5-5	0	7	7	2	4	0	1	0	19
Abrosimova	G	16	2-7	0-1	0-0	1	4	5	1	0	1	1	0	4
Holt		11	1-5	0-1	0-0	1	1	2	2	1	0	0	0	2
Phillips		13	0-4	0-1	0-0	0	1	1	2	0	0	1	0	0
Gruda		6	1-2	0-0	0-0	0	0	0	0	0	0	2	0	2
Raymond		8	0-0	0-0	0-0	0	0	0	0	1	0	0	0	0
Turner		23	2-11	1-6	0-0	2	4	6	0	3	0	0	0	5
Carey		3	0-0	0-0	0-0	0	0	0	0	0	0	0	0	0
TOTALS		200	25-74	3-20	9-9	10	27	37	14	15	3	8	0	62
			33.8%	15.0%	100%		TEAM REB:	8			TOT TO:	9 (10 PTS)		
SCORE BY PERIO	12	1	2 3		FINAL		icals: Nor							-
New York		19	18 12		66		Is: Camero		cott Iward	oski and L	amont Sim	pson		
Connecticut		18	15 12	2 17	62	Site: N	lohegan Su	n Arena						
						Attend	ance: 5.01						C	

OFF RECORD

*Most Recent ConnecticutSun.com

2007 EASTERN CONFERENCE SEMIFINALS - SUN VS. INDIANA FEVER

				FI	ELD GOA	LS	3	-POINT	FG	FR	EE THRO	OWS	R	EBOUND	IS								
PLAYER	G	GS	MIN	FG	FGA	PCT	FG	FGA	PCT	FT	FTA	PCT	OFF	DEF	TOT	AST	PF	DQ	STL	TO	BLK	PTS	AVG
Douglas	3	3	114	18	52	.346	8	28	.286	8	9	.889	6	10	16	10	7	0	10	15	0	52	17.3
Jones	3	3	116	22	44	.500	1	1	1.000	2	3	.667	7	17	24	10	11	0	3	5	2	47	15.7
Whalen	3	3	110	14	43	.326	3	13	.231	9	10	.900	2	19	21	15	8	0	1	11	0	40	13.3
Sales	3	3	104	13	31	.419	4	9	.444	7	10	.700	1	14	15	6	10	0	1	7	0	37	12.3
Dydek	3	3	80	10	25	.400	1	2	.500	0	2	.000	3	16	19	2	4	0	0	3	8	21	7.0
Rasmussen	2	0	38	6	10	.600	0	2	.000	0	0	-	0	4	4	2	5	0	1	0	1	12	6.0
Willingham	3	0	41	6	8	.750	1	1	1.000	3	3	1.000	5	5	10	2	5	0	0	3	1	16	5.3
Mahoney	2	0	11	3	4	.750	0	1	.000	1	2	.500	2	1	3	0	3	0	1	0	0	7	3.5
Carey	3	0	47	2	7	.286	2	6	.333	2	3	.667	0	2	2	9	1	0	1	1	0	8	2.7
Desouza	1	0	7	0	1	.000	0	0	-	0	0	-	0	0	0	1	0	0	0	0	0	0	0.0
Maltsi	3	0	33	0	6	.000	0	6	.000	0	0	-	0	4	4	1	3	0	1	3	3	0	0.0
SUN	3	-	700	94	231	.407	20	69	.290	32	42	.762	26	92	118	58	57	0	19	50	15	240	80.0
FEVER	3	-	700	95	226	.420	24	56	.429	45	50	.900	28	95	123	54	58	1	27	50	7	259	86.3

																	— CA	REER HIC	iHS —			
			— SINGL	E-GAME	HIGHS —					— AVER	AGE PER	GAME —	-			(C	=SET, T	=TIED TH	IS SERIE	S)		
PLAYER	MIN	REB	AST	ST	TO	BL	PTS	MIN	REB	AST	STL	TO	BLK	PTS	FG	FGA	FT	FTA	REB	AST	PTS	
Douglas	48	8	5	8	7	0	27	38.0	5.3	3.3	3.33	5.0	0.00	17.3	9C	21C	6	8	8T	6	27C	
Jones	47	10	5	3	3	1	21	38.7	8.0	3.3	1.00	1.7	0.67	15.7	100	22C	5	7	10C	5C	21T	
Whalen	48	10	10	1	4	0	21	36.7	7.0	5.0	0.33	3.7	0.00	13.3	9T	20C	15	17	10C	10C	27	
Sales	47	6	4	1	4	0	25	34.7	5.0	2.0	0.33	2.3	0.00	12.3	14	22	10	10	12	5	32	
Dydek	36	11	1	0	2	3	11	26.7	6.3	0.7	0.00	1.0	2.67	7.0	6	13	6	7	13	4	17	
Rasmussen	23	3	2	1	0	1	8	19.0	2.0	1.0	0.50	0.0	0.50	6.0	4C	6C	1	2	3T	2C	8C	
Willingham	26	5	2	0	2	1	9	13.7	3.3	0.7	0.00	1.0	0.33	5.3	3C	5	2T	3	6	2C	9C	
Mahoney	11	3	0	1	0	0	7	5.5	1.5	0.0	0.50	0.0	0.00	3.5	3C	4C	1C	2C	3C	OT	7C	
Carey	22	1	4	1	1	0	5	15.7	0.7	3.0	0.33	0.3	0.00	2.7	11	5C	2C	30	11	4T	5C	
Desouza	7	0	1	0	0	0	0	7.0	0.0	1.0	0.00	0.0	0.00	0.0	OT	1T	3	4	1	10	3	
Maltsi	17	2	1	1	3	2	0	11.0	1.3	0.3	0.33	1.0	1.00	0.0	00	4C	00	00	2C	10	00	
SUN	275	48	27	10	18	6	93	233.3	39.3	19.3	6.33	16.7	5.00	80.0	36C	95C	30	38	48C	27C	93C	
OPPONENTS	275	52	18	10	23	3	93	233.3	41.0	18.0	9.00	16.7	2.33	86.3	34C	88C	22	27	52C	24	93C	

GAME 1 - AUGUST 23, 2007 - SUN VS. FEVER

			,											
							REBOUNDS							
FEVER	Р	MIN	FGM-A		FTM-A	OFF	DEF	TOT	AST	PF	ST	TO	BS	PTS
DeForge	F	46	12-22	4-11	3-3	1	2	3	2	5	1	4	0	31
Catchings	F	47	5-17	0-3	4-4	2	18	20	7	2	3	3	1	14
Sutton-Brown	С	14	1-4	0-0	1-2	0	3	3	1	1	0	3	0	3
Bevilagua	G	47	4-7	0-0	2-2	2	2	4	2	6	1	0	0	10
White	G	19	0-1	0-0	0-0	1	1	2	2	1	1	4	1	0
Sam		27	2-7	0-0	0-0	1	1	2	1	4	1	1	0	4
Whitmore		45	9-24	3-4	3-3	3	11	14	2	5	1	6	0	24
Sharp		8	0-2	0-0	0-0	Ō	1	1	0	Ō	Ō	Ō	Ō	0
Bales		5	0-0	0-0	0-0	Ő	Ō	Ō	ŏ	ů	ů	ŏ	Ő	Õ
Hoffman		16	1-4	0-2	0-0	ĭ	2	3	1	1	ő	2	Ő	2
Strother		DN			00	-	2	0	1	1	0	-	0	2
TOTALS		275	34-88	7-20	13-14	11	41	52	18	25	8	23	2	88
		2.0	0.00	. 20				-					-	
							REBOUNDS							
SUN	Ρ	MIN	FGM-A	3PM-A	FTM-A	OFF	DEF	TOT	AST	PF	ST	TO	BS	PTS
lones	F	47	9-22	1-1	1-1	3	7	10	5	3	0	0	1	20
Sales	F	47	8-17	3-6	6-8	0	5	5	4	2	1	4	0	25
Dydek	С	36	5-12	1-2	0-0	3	8	11	1	2	0	2	3	11
Whalen	G	48	4-14	1-4	4-4	1	6	7	10	3	0	3	0	13
Douglas	Ğ	48	4-21	2-12	4-4	4	4	8	4	3	8	5	Ō	14
Rasmussen		23	4-6	0-1	0-0	Ó	3	3	2	2	i	Ō	i	8
Maltsi		13	0-2	0-2	0-0	0	2	2	Ō	1	0	Ō	1	0
Carev		10	0-0	0-0	0-0	Ō	1	1	1	Ō	Ō	Ō	Ō	Ō
Willingham		4	1-1	0-0	0-0	ŏ	i	i	Ô	ŏ	Ő	ŏ	Ő	ž
DeSouza		DN	P – Coach's I	Decision			-	-	-	-		-		-
Mahoney		DN												
TOTALS		275	35-95	8-28	15-17	11	37	48	27	16	10	14	6	93
		275	00-00	0-20	10-17		37	-10	-1	10	.0		0	30
SCORE BY PERIOD	S	1	2	3 4	10T	20T	30T	FINAL	Techn	icals: Non	е			
ndiana	-	7		7 24	9	6	1	88				aryl Humpl	nrev Mike	Price
Connecticut		12		2 12	9	6	12	93		Aohegan S		a.y. numpi		
Johneolioul		12	20 2	.∠ 12	J	U	12	23		dance: 7,2				

GAME 2 - AUGUST 25, 2007 - SUN VS. FEVER REBOUNDS SUN MIN FGM-A 3PM-A FTM-A OFF DEF TOT AST PF ST Jones 25 22 24 23 23 15 3-4 0-0 0-0 2-8 3-7 1-9 Sales 0-1 0-0 1-2 0-2 Dydek Whalen 4-4 0-0 0-0 G G 0-4 1-4 0-1 5-12 2-4 Douglas Rasmussen DeSouza 0-1 0-4 0-0 0-0 0-0 2-3 2-2 1-2 Maltsi 17 0-4 Carey 22 1-5 1-4 3-4 3-4 Willingham 11 1-1 0-1 11 Mahoney TOTALS 200 23-62 3-20 10-15 32 10 16 24 8 REBOUNDS FFVFR FGM-A 3PM-A FTM-A OFF DFF TOT AST PF ST D MIN

							ILD00HD							
FEVER	Р	MIN	FGM-A	3PM-A	FTM-A	OFF	DEF	TOT	AST	PF	ST	TO	BS	PTS
Catchings	F	27	6-14	0-2	3-3	2	11	13	2	3	2	2	0	15
Sam	F	29	3-5	0-0	0-0	2	1	3	1	3	1	1	0	6
Sutton-Brown	С	17	1-8	0-0	0-2	0	1	1	0	0	0	0	1	2
DeForge	G	28	8-11	2-3	8-8	1	6	7	1	1	3	0	0	26
Bevilagua	G	26	3-7	3-6	0-0	0	1	1	3	2	2	2	0	9
Whitmore		25	5-9	2-3	0-0	0	5	5	4	1	0	6	0	12
White		20	1-2	0-0	0-0	0	3	3	4	5	1	2	0	2
Sharp		14	0-4	0-1	0-0	0	0	0	2	1	0	0	0	0
Hoffman		9	3-3	0-0	0-0	1	1	2	0	1	0	0	1	6
Bales		3	0-0	0-0	0-0	0	0	0	0	0	0	0	0	0
Strother		3	0-2	0-1	0-0	0	0	0	1	0	1	0	0	0
TOTALS		200	30-65	7-16	11-13	6	29	35	18	17	10	13	2	78

Site: Conseco Fieldhouse

Attendance: 7,298

Technicals: None Officials: Bob Trammell, Roy Gulbeyan, Cameron Inouye

SCORE BY PERIODS	1	2	3	4	FINAL
Connecticut	13	8	17	21	59
Indiana	23	17	21	17	78

GAME 3 - AUGUST 27, 2007 - SUN VS. FEVER

							REBOUNDS							
SUN	Р	MIN	FGM-A	3PM-A	FTM-A	OFF	DEF	TOT	AST	PF	ST	TO	BS	PTS
Jones	F	44	10-18	0-0	1-2	1	8	9	5	5	3	2	1	21
Sales	F	35	3-6	1-2	0-0	0	4	4	1	5	0	1	0	7
Dydek	С	20	2-6	0-0	0-0	0	3	3	1	2	0	0	2	4
Whalen	G	40	9-20	2-5	1-2	1	9	10	3	4	1	4	0	21
Douglas	G	43	9-19	5-12	4-5	2	5	7	5	2	1	7	0	27
Carey		15	1-2	1-2	0-0	0	1	1	4	1	0	1	0	3
Willingham		26	2-3	0-0	1-1	3	1	4	2	5	0	1	1	5
Maltsi		2	0-0	0-0	0-0	0	0	0	0	0	0	0	0	0
Mahonev		1	0-0	0-0	0-0	0	0	0	0	1	0	0	0	0
DeSouza		DNF	? – Coach's De	cision				-	-	-	-			-
Rasmussen		DNF	^o – Coach's De	cision										
TOTALS		225	36-74	9-21	7-10	1	31	38	21	25	5	16	4	88
							REBOUNDS							
FEVER	Р	MIN	FGM-A	3PM-A	FTM-A	OFF	DEF	TOT	AST	PF	ST	TO	BS	PTS
Catchings	F	43	6-13	2-2	16-17	4	9	13	6	2	0	2	1	30
Sam	F	33	6-7	2-2	0-0	4	3	7	3	5	i	3	Ō	14
Sutton-Brown	С	13	1-5	0-0	2-2	1	2	3	0	1	0	1	1	4
DeForge	Ğ	42	8-16	1-2	1-1	1	3	4	2	1	2	1	Ō	18
Bevilagua	G	43	1-7	1-6	0-0	0	2	2	5	1	3	1	0	3
Whitmore		34	9-22	4-7	2-3	0	5	5	1	5	0	2	0	24
White		15	0-3	0-1	0-0	1	1	2	ī	1	3	2	1	0
Sharp		2	0-0	0-0	0-0	0	0	0	0	0	0	0	0	0
Hoffman		DNF	- Coach's De	cision										
Bales		DNF	- Coach's De	cision										
Strother		DNF	P – Coach's De	cision										
TOTALS		225	31-73	10-20	21-23	11	25	36	18	16	9	12	3	93
											-		-	
SCORE BY PERIODS		1	2 3	4	10T	FINAL		nicals: N						
Connecticut			15 16	17	11	88			Blauch, Tir	ia Napier, I	Kurt Walke	r		
Indiana		17	15 16	29	16	93	Site:	Conseco	Fieldhouse					
							Atter	idance: 6	,012					-

AYOFF RECORDS

TO

18

BS

PTS

59

ALL ROUNDS COMBINED

				FI	ELD GOA	LS	3	-POINT I	G	FR	EE THRO	OWS	R	EBOUND)S								
PLAYER	G	GS	MIN	FG	FGA	PCT	FG	FGA	PCT	FT	FTA	PCT	OFF	DEF	TOT	AST	PF	DQ	STL	TO	BLK	PTS	AVG
McWilliamsFrank	5	5	163	27	63	0.429	0	3	0.000	10	15	0.667	16	31	47	11	17	0	2	9	4	64	12.8
Whalen	5	5	155	19	56	0.339	7	21	0.333	18	25	0.720	3	16	19	11	11	0	4	18	1	63	12.6
Douglas	4	4	124	18	45	0.400	8	27	0.296	4	5	0.800	6	9	15	10	1	0	4	11	1	48	12.0
Dydek	5	5	133	22	48	0.458	0	1	0.000	11	13	0.846	12	24	36	4	17	0	4	8	14	55	11.0
Jones	5	0	113	14	51	0.275	0	2	0.000	7	16	0.438	10	12	22	10	13	0	3	8	3	35	7.0
Phillips	5	1	98	10	22	0.455	7	13	0.538	6	8	0.750	1	6	7	7	10	0	4	6	1	33	6.6
Sales	5	5	153	6	38	0.158	2	15	0.133	11	14	0.786	10	20	30	17	9	0	7	5	3	25	5.0
Willingham	3	0	11	2	5	0.400	1	1	1.000	0	0	0.000	3	1	4	0	0	0	0	1	1	5	1.7
Carey	5	0	29	2	6	0.333	1	5	0.200	0	0	0.000	0	1	1	2	4	0	0	0	0	5	1.0
Summerton	2	0	8	1	2	0.500	0	0	0.000	0	0	0.000	0	1	1	0	0	0	0	0	0	2	1.0
Mahoney	4	0	13	0	4	0.000	0	3	0.000	0	0	0.000	0	2	2	0	2	0	0	2	0	0	0.0
SUN	5		1000	121	340	0.356	26	91	0.286	67	96	0.698	61	123	184	72	84	0	28	72	28	335	67.0
OPPONENTS	5		1000	133	349	0.381	16	57	0.281	61	88	0.693	64	136	200	78	105	1	36	66	9	343	68.6

																	— CAI	REER HIG	iHS —		
		-	- SINGL	E-GAME	HIGHS —					— AVER/	AGE PER	GAME —	-			(C	=SET, T=	TIED TH	S SEASO	N)	
PLAYER	MIN	REB	AST	ST	TO	BL	PTS	MIN	REB	AST	STL	TO	BLK	PTS	FG	FGA	FT	FTA	REB	AST	PTS
McWilliamsFrank	35	14	6	1	3	2	18	32.6	9.4	2.2	0.4	1.8	0.8	12.8	11	23	11	14	17	7	28
Whalen	37	6	3	1	7	1	22	31.0	3.8	2.2	0.8	3.6	0.2	12.6	9	17	12	13	10	13	28
Douglas	36	6	4	2	7	1	17	31.0	3.8	2.5	1.0	2.8	0.3	12.0	11	19	12	14	12	7	28
Dydek	31	11	2	1	3	4	17	26.6	7.2	0.8	0.8	1.6	2.8	11.0	12	20	10	11	16	7	27
Jones	26	8	3	2	2	1	11	22.6	4.4	2.0	0.6	1.6	0.6	7.0	10	19	8	10	12	7	22
Phillips	38	2	3	2	2	1	13	19.6	1.4	1.4	0.8	1.2	0.2	6.6	6	9	5	6	6	6	19
Sales	35	10	5	4	2	2	15	30.6	6.0	3.4	1.4	1.0	0.6	5.0	12	21	13	16	10	8	31
Willingham	7	3	0	0	1	1	3	3.7	1.3	0.0	0.0	0.3	0.3	1.7	6	9	6	8	6	3	12
Carey	7	1	1	0	0	0	3	5.8	0.2	0.4	0.0	0.0	0.0	1.0	5	6	2	2	4	4	13
Summerton	7	1	0	0	0	0	2	4.0	0.5	0.0	0.0	0.0	0.0	1.0	5	7	4	4	5	3	11
Mahoney	7	1	0	0	1	0	0	3.3	0.5	0.0	0.0	0.5	0.0	0.0	4	7	4	4	6	3	9
SUN	200	46	19	8	17	7	77	200.0	36.8	14.4	5.6	14.4	5.6	67.0	38	84	35	47	50	26	103
OPPONENTS	200	48	17	9	18	4	79	200.0	40.0	15.6	7.2	13.2	1.8	68.6	38	83	33	44	51	30	103

2006 EASTERN CONFERENCE FINALS – SUN VS. DETROIT SHOCK

				F	IELD GOA	LS	3	3-POINT	FG	FR	EE THRO	OWS	R	EBOUNE	DS								
PLAYER	G	GS	MIN	FG	FGA	PCT	FG	FGA	PCT	FT	FTA	PCT	OFF	DEF	TOT	AST	PF	DQ	STL	TO	BLK	PTS	AVG
McWillFrank	3	3	79	19	42	.452	0	1	.000	4	5	.800	7	12	19	5	9	0	1	7	2	42	14.0
Dydek	3	3	74	13	29	.448	0	0	-	9	11	.818	6	16	22	4	11	0	2	4	9	35	11.7
Whalen	3	3	82	7	32	.219	3	13	.231	9	12	.750	2	10	12	6	9	0	2	11	0	26	8.7
Phillips	3	1	76	7	16	.438	5	9	.556	4	6	.667	1	4	5	6	6	0	4	4	0	23	7.7
Douglas	2	2	38	5	13	.385	4	11	.364	1	1	1.000	2	4	6	5	0	0	1	3	0	15	7.5
Jones	3	0	60	7	33	.212	0	2	.000	5	8	.625	5	8	13	4	10	0	3	5	2	19	6.3
Sales	3	3	81	5	21	.238	2	8	.250	7	8	.875	4	10	14	9	3	0	2	2	1	19	6.3
Carey	3	0	22	2	3	.667	1	2	.500	0	0	-	0	0	0	1	2	0	0	0	0	5	1.7
Willingham	3	0	17	2	5	.400	1	1	1.000	0	0	-	3	1	4	0	0	0	0	1	1	5	1.7
Summerton	2	0	7	1	2	.500	0	0	-	0	0	-	0	1	1	0	0	0	0	0	0	2	1.0
Mahoney	3	0	11	0	4	.000	0	3	.000	0	0	-	0	2	2	0	2	0	0	2	0	0	0.0
SUN	3	-	600	68	200	.340	16	50	.320	39	51	.765	30	68	98	40	52	0	15	42	15	191	63.7
SHOCK	3	-	600	85	208	409	8	25	320	39	50	780	34	86	120	51	58	0	21	37	6	217	72.3

																	— CA	REER HIO	iHS —		
			— SINGL	E-GAME	HIGHS -	-				— AVER	AGE PER	GAME -	-			(C	=SET, T=	=TIED TH	s seaso	N)	
PLAYER	MIN	REB	AST	ST	TO	BL	PTS	MIN	REB	AST	STL	TO	BLK	PTS	FG	FGA	FT	FTA	REB	AST	PTS
McWillFrank	35	9	3	1	3	2	18	26.3	6.3	1.7	0.33	2.3	0.67	14.0	8	18C	9	11	16	6	24
Dydek	32	9	2	1	2	4	17	24.7	7.3	1.3	0.67	1.3	3.00	11.7	6T	13T	6	7	13	4	17C
Whalen	37	6	3	1	7	0	13	27.3	4.0	2.0	0.67	3.7	0.00	8.7	9	18	15	17	7	9	27
Phillips	39	2	3	2	2	0	13	25.3	1.7	2.0	1.33	1.3	0.00	7.7	4C	9C	2T	3C	2T	3C	13C
Douglas	28	4	3	1	2	0	9	19.0	3.0	2.5	0.50	1.5	0.00	7.5	7	19	6	8	8	6	18
Jones	23	8	3	2	2	1	9	20.0	4.3	1.3	1.00	1.7	0.67	6.3	8	13	5	7	8C	3T	21
Sales	34	6	4	1	1	1	15	27.0	4.7	3.0	0.67	0.7	0.33	6.3	14	22	10	10	12	5	32
Carey	13	0	1	0	0	0	3	7.3	0.0	0.3	0.00	0.0	0.00	1.7	1T	3	OT	OT	1	4	3T
Willingham	10	3	0	0	1	1	3	5.7	1.3	0.0	0.00	0.3	0.33	1.7	2	5	2	3	6	1	6
Summerton	7	1	0	0	0	0	2	3.5	0.5	0.0	0.00	0.0	0.00	1.0	1C	2C	OT	OT	10	OT	2C
Mahoney	7	1	0	0	1	0	0	3.7	0.7	0.0	0.00	0.7	0.00	0.0	OT	3C	OT	OT	10	OT	OT
SUN	200	36	18	8	18	7	77	200.0	32.7	13.3	5.00	14.0	5.00	63.7	33	73C	30	38	46	19	80
OPPONENTS	200	48	17	9	15	4	79	200.0	40.0	17.0	7.00	12.3	2.00	72.3	32C	74	22	27	48T	24	79T

GAME 1 - AUGUST 24, 2006 - SUN VS. SHOCK REBOUNDS SUN MIN FGM-A 3PM-A FTM-A OFF DEF TOT AST PF ST TO BS PTS Sales 34 35 1-6 0-2 2-2 4 12 11 13 13 0-0 McWilliams-Franklin 6-18 0-1 32 39 37 3-4 2-3 3-3 Dydek 4-13 0-0 Phillips 4-9 3-6 2-5 Whalen 4-13 Carey 1-2 0-1 0-0 Jones 16 1-11 0-1 0-0 Willingham 1-1 0-0 0-0 Summerton 0-0 0-0 0-0 Mahoney 0-0 0-0 0-0 Douglas DNP- Coach's Decision TOTALS 200 22-73 5-16 10-12 14 22 36 11 17 5 59 9 7 REBOUNDS SHOCK PTS MIN FGM-A 3PM-A DEF TOT AST ST TO BS Ρ FTM-A OFF PF Cash Ford Riley Smith Nolan 24 3-8 0-0 0-0 6 4 36 4-10 0-0 0-0 3-5 0-0 11 23 24 2-5 4 С 38 7-12 6-18 3-5 3-5 0-0 6-7 17 21 G 39 G Holland-Corn 0-1 0-0 3-3 0-1 0-0 6 0 0 Pierson 24 4-14 11 0-2 0-0 0-0 Braxton 0-0 0-0 Powell 0-0 Batteast DNP- Coach's Decision DNP- Coach's Decision Williams 26-70 TOTALS 200 6-11 12-15 14 34 48 17 16 7 12 70 SCORE BY HALF 2 FINAL Technicals: None 1 Connecticut 32 27 59 70 Officials: June Courteau, Lisa Mattingly, Michael Price Detriot 36 34 Site: The Palace at Auburn Hills Attendance: 9,476 GAME 2 - AUGUST 26, 2006 - SUN VS. SHOCK REBOUNDS SHOCK FGM-A 3PM-A FTM-A OFF DEF AST ST TO PTS MIN TOT PF BS 2-11 4-6 3-11 12-17 1-9 2-6 23 35 Cash Ford 0-1 0-0 0-0 7-8 0 4 15 0-0 1-2 0-4 0-0 0-0 2-2 0-2 4-6 Riley 28 37 6 Nolan 27 Smith 38 21 G Pierson 2-2 1-4 0-0 0-0 0-0 0-0 0-0 Powell 10 Braxton Holland-Corn 0-1 0-1

Batteast			Coach's Dec											
Williams		DNF	P- Coach's Dec	cision										
TOTALS		200	27-67	1-8	13-18	10	24	34	17	24	5	15	1	68
							REBOUNDS	5						
SUN	Р	MIN	FGM-A	3PM-A	FTM-A	OFF	DEF	TOT	AST	PF	ST	TO	BS	PTS
Sales	F	33	4-10	2-4	5-6	0	4	4	4	0	1	0	1	15
McWilliams-Franklin	F	30	7-16	0-0	4-5	0	3	3	1	5	1	1	0	18
Dydek	С	24	6-9	0-0	5-5	1	4	5	2	4	1	1	2	17
Douglas	G	29	2-3	1-2	1-1	1	3	4	3	0	1	2	0	6
Whalen	G	22	0-3	0-1	3-6	0	4	4	3	5	1	4	0	3
Jones		26	3-12	0-0	2-4	3	5	8	3	3	2	2	0	8
Phillips		23	2-3	1-1	2-2	0	1	1	1	1	1	2	0	7
Mahoney		3	0-1	0-0	0-0	0	0	0	0	0	0	1	0	0
Willingham		3	0-1	0-0	0-0	0	0	0	0	0	0	0	0	0
Carey		7	1-1	1-1	0-0	0	0	0	1	0	0	0	0	3
Summerton		DNP	P- Coach's Dec	sision										
TOTALS		200	25-59	5-9	22-29	5	24	29	18	18	8	13	3	77

SCORE BY HALF	1	2	FINAL
Detroit	38	30	68
Connecticut	39	38	77

Technicals: Shock (Team) Officials: Kurt Walker, Roy Gulbeyan, Barb Smith Site: Mohegan Sun Arena Attendance: 7,377

GAME 3 - AUGUST 27, 2006 - SUN VS. SHOCK

FOM 4

....

....

CU.0.04

*Most Recent

Cash Ford Riley Volan	F	29				4 F1	M-A	OFF	DEF		TOT	AST		PF	S		T		BS	1	
Riley		23		7-14	0-2		2-2	1	7		8	3		3		1	2		0		16
	F	34		3-11	0-0		-6	3	5		8	3		2		4	0		3		10
lolan	С	24		3-7	0-0)-0	2	5		7	0		3		1	1		0		6
	G	32		4-7	0-0		-2	0	4		4	5		1	1	0	1		0		9
Smith	G	33	1	5-12	1-4	1	i-5	0	1		1	3		2		2	1		0		16
Pierson		17		3-6	0-0		2-2	1	4		5	1		0	1	0	0		0		8
Braxton		14		5-10	0-0	1)-0	2	1		3	1		3		1	2		1		12
owell		8		0-1	0-0)-0	0	0		0	0		3		0	0		0		0
Villiams		6		1-2	0-0)-0	1	1		2	0		1	1	0	0		0		2
Batteast		3		0-1	0-0)-0	ō	Ō		ō	1		Ō		Ď	0		Ō		ō
folland-Corn		-		ch's Deci	sion			-	-		-	-		-		-	-		-		-
OTALS		200		2-71	1-6	14	-17	10	28		38	17		18	1	9	7		4		79
									REBOUN	nc											
SUN	Р	МІМ	FI	GM-A	3PM-	A FI	M-A	OFF	DEF		тот	AST		PF	s	т	T	0	BS		PTS
ales	F	23		0-5	0-2	1)-0	1	3		4	3		1		0	1		0		0
AcWilliams-Franklin	Ē	30		6-8	0-0		-0	3	4		7	1		2		Ď	3		ŏ		12
)ydek	ċ	26		3-7	0-0		-2	1	8		9	2		4		Ď	2		3		1
Douglas	G	28		3-10	3-9		1-0	1	1		2	2		0		0	1		Ő		9
Vhalen	G	30		3-16	1-7		-3	1	1		2	Ő		4		1	7		Ő		10
ones	u	23		3-10	0-1		-4	1	1		2	1		2		0	1		1		9
Mahonev		7		0-3	0-3)-0	0	1		1	0		2		0	1		0		0
Phillips		16		0-5 1-4	1-2)-1	1	1		2	2		2		1	1		0		3
Villingham		7		1-4	1-1)-0	2	1		3	ő		0		0	0		1		3
Summerton		6		1-5	0-0)-0	0	1		1	0		0		0	0		0		2
		4		0-0	0-0)-0	0	0		0	0		0		0	0		Ő		Ő
Carey		200									33										
TOTALS		200	2	1-68	6-25	/	-10	11	22		33	11		17		2	1	1	5		55
			2	FIN	A1	Tec	hnica	s Fouls:	Shock (La	imbee	r) SUN	(Thiba	ult)								
CORE BY HALF		1																			
							cials.	Sue Blau	ch Boh T	ramme	I Tin:	a Nanie	r								
etroit		46	33		79	Off			ch, Bob T	ramme	ell, Tina	a Napie	r								
						Off Site	: Moh	egan Sun	Arena	ramme	ell, Tina	a Napie	r								
etroit		46	33		79	Off Site	: Moh		Arena	ramme	ell, Tin	a Napie	r								
etroit	TERN	46 37	33 18		79 55	Off Site Att	endan	egan Sun :e: 6,820	Arena					ON N	ЛYS	TIC	cs				
oetroit Connecticut 2006 EAS1		46 37	33 18 FER	ENC ELD GOA	79 55 E SE LS	Off Site Atto MIF 3-P	endano INA DINT FG	egan Sun 2 e: 6,820 LS –	Arena SUN FREE THROV	V.S. 1 NS	WAS	BOUNDS	GTO								
oetroit connecticut 2006 EAST PLAYER	G	46 37 I CON GS MII	33 18 FER FG	ENC IELD GOA FGA	79 55 E SE Ls PCT	Offi Site Atte MIF 3-P FG	endano INA DINT FG FGA	egan Sun ce: 6,820 . LS – PCT F1	Arena SUN FREE THROV FREE THROV	VS. V	WAS RE OFF	BOUNDS	GTC TOT	AST	PF	DQ	STL	то	BLK	PTS	AVG
oetroit Connecticut 2006 EAS1		46 37 I CON GS MII 2 65	33 18 FER	ENC ELD GOA	79 55 E SE LS	Off Site Atto MIF 3-P	endano INA DINT FG	egan Sun 2 e: 6,820 LS –	Arena SUN FREE THROV FREE THROV	V.S. 1 NS	WAS	BOUNDS	GTO				STL 2	TO 7	BLK 1	PTS 37	AVG 18.5
oetroit connecticut 2006 EAST PLAYER	G 2 2	46 37 I CON GS MII 2 65 2 67	33 18 FER FG	ENC ELD GOA FGA 24 32	79 55 E SE Ls PCT	Offi Site Atte MIF 3-P FG	endano INA DINT FG FGA	egan Sun ce: 6,820 . LS – PCT F1	Arena SUN FREE THROV FREE THROV	VS. V	WAS RE OFF	BOUNDS	GTC TOT 7 9	AST	PF	DQ			1 1	37 33	
betroit Connecticut 2006 EAST PLAYER Vhalen	G 2 2 2	46 37 I CON GS MII 2 65 2 67 2 68	33 18 FER FG 12 13 8	ENC IELD GOA FGA 24 32 21	79 55 E SE LS PCT .500	0ffi Site Atto 3-P FG 4 4 0	endano endano INA DINT FG FGA 8 16 2	egan Sun ce: 6,820 LS – PCT F1 500 9 250 3 .000 6	Arena SUN V FREE THROV FTA 13 4 10	VS. 1 NS PCT .692	WAS RE OFF 1 4 9	BOUNDS DEF 6 5 19	GTC TOT 9 28	AST 5 5 6	PF 2	DQ 0 0 0	STL 2 3 1	7	1 1 2	37 33 22	18.5 16.5 11.0
Detroit Connecticut 2006 EAST PLAYER Vhalen Jouglas	G 2 2	46 37 I CON GS MII 2 65 2 67	33 18 FER F FG 12 13	ENC ELD GOA FGA 24 32	79 55 ESE LS PCT .500 .406	0ffi Site Atto 3-P FG 4 4	endano INA DINT FG FGA 8 16	egan Sun ce: 6,820 LS – PCT F1 500 9 250 3	Arena SUN V FREE THROV FTA 13 4	VS. V NS PCT .692 .750	RE OFF 1 4	BOUNDS DEF 6 5	GTC TOT 7 9	AST 5 5	PF 2 1	DQ 0 0	STL 2 3	7 8	1 1	37 33	18.5 16.5
Detroit Connecticut 2006 EAST PLAYER Vhalen Jouglas AcWillFran	G 2 2 2	46 37 I CON GS MII 2 65 2 67 2 68	33 18 FER FG 12 13 8	ENC IELD GOA FGA 24 32 21	79 55 ESE PCT .500 .406 .381	0ffi Site Atto 3-P FG 4 4 0	endano endano INA DINT FG FGA 8 16 2	egan Sun ce: 6,820 LS – PCT F1 500 9 250 3 .000 6	Arena SUN V FREE THROV FTA 13 4 10 2 8	NS PCT .692 .750 .600	WAS RE OFF 1 4 9	BOUNDS DEF 6 5 19 8 4	GTC TOT 9 28	AST 5 5 6	PF 2 1 8	DQ 0 0 0	STL 2 3 1	7 8 2	1 1 2	37 33 22	18.5 16.5 11.0
betroit Connecticut 2006 EAST 2LAYER Vhalen Jouglas AcWillFran Nydek	G 2 2 2 2	46 37 I CON GS MII 2 65 2 67 2 68 2 51	33 18 FER FG 12 13 8 9	ENC ELD GOA FGA 24 32 21 19	79 55 E SE LS PCT .500 .406 .381 .474	0ff Site Attr 3-P FG 4 4 0 0	endano endano INA DINT FG FGA 8 16 2 1	egan Sun ce: 6,820 LS – PCT F1 .500 9 .250 3 .000 6 .000 2	Arena SUN V FREE THROV FTA 13 4 10 2	NS PCT .692 .750 .600 1.000	NAS RE OFF 1 4 9 6	BOUNDS DEF 6 5 19 8	GTC 7 9 28 14	AST 5 5 6 0	PF 2 1 8 6	DQ 0 0 0	STL 2 3 1 2	7 8 2 4	1 1 2 5	37 33 22 20	18.5 16.5 11.0 10.0
betroit connecticut 2006 EAST PLAYER Vhalen buglas AcWillFran Aydek ones shillips	G 2 2 2 2 2 2	46 37 I CON GS MII 2 65 2 67 2 68 2 51 0 48 0 24	33 18 FER FG 12 13 8 9 7 3	ENC FGA 24 32 21 19 18 6	79 55 ESE LS PCT .500 .406 .381 .474 .389 .500	0ff Site Atte 3-P FG 4 4 0 0 0 0	endand Endand INA DINT FG FGA 8 16 2 1 0 4	egan Sun ce: 6,820 LS - PCT F1 500 9 .250 3 .000 6 .000 2 - 22	Arena SUN V FREE THROV FTA 13 4 10 2 8 2	VS PCT .692 .750 .600 1.000 .250 1.000	NAS RE OFF 1 4 9 6 5	BOUNDS DEF 6 5 19 8 4	GTC 7 9 28 14 9 2	AST 5 6 0 6 1	PF 2 1 8 6 3	DQ 0 0 0 0 0	STL 2 3 1 2 0	7 8 2 4 3 2	1 2 5 1 1	37 33 22 20 16 10	18.5 16.5 11.0 10.0 8.0 5.0
betroit connecticut 2006 EAST 24YER Whalen buggas AcWillFran ydek ones s whilips sales	G 2 2 2 2 2 2 2 2 2	46 37 I CON GS MII 2 65 2 67 2 68 2 51 0 48 0 24	33 18 FER FG 12 13 8 9 7	ENC ELD GOA FGA 24 32 21 19 18	79 55 ESE LS PCT .500 .406 .381 .474 .389	0ffi Site Atto 3-P FG 4 4 0 0 0 2	endand Endand DINT FG FGA 8 16 2 1 0 4 7	egan Sun ce: 6,820 LS - PCT F1 500 9 .250 3 .000 6 .000 2 - 2 5.50 2	Arena SUN V FREE THROV FTA 13 4 10 2 8	VS. PCT .692 .750 .600 1.000 .250	RE 0FF 1 4 9 6 5 0	BOUNDS DEF 6 5 19 8 4 2	GTC TOT 9 28 14 9	AST 5 5 6 0 6	PF 2 1 8 6 3 4	DQ 0 0 0 0 0 0	STL 2 3 1 2 0 0	7 8 2 4 3	1 2 5 1	37 33 22 20 16	18.5 16.5 11.0 10.0 8.0
betroit connecticut 2006 EAST PLAYER Vhalen bouglas AcWilfran hydek ones sales arey	G 2 2 2 2 2 2 2 2 2 2 2	46 37 I CON GS MII 2 65 2 67 2 68 2 51 0 48 0 24 2 60 0 15	33 18 FER FG 12 13 8 9 7 3 1	ENC ELD GOA FGA 24 32 21 19 18 6 17	79 55 E SE LS PCT .500 .406 .381 .474 .389 .500 .059	0ffi Site Atto 3-P FG 4 4 0 0 0 2 0	: Moh endand INLA DINT FG FGA 8 16 2 1 0 4 7 3	egan Sun e: 6,820 ILS - PCT F1 500 9 250 3 000 6 2 500 2 500 2 000 4 000 4 000 0	Arena SUN 1 FREE THROV FTA 13 4 10 2 8 2 6 0	VS PCT .692 .750 .600 1.000 .250 1.000	WAS RE OFF 1 4 9 6 5 0 6	BOUNDS DEF 6 5 19 8 4 2 10 1	GT 7 9 28 14 9 2 16	AST 5 6 0 6 1 8 1	PF 2 1 8 6 3 4 6	DQ 0 0 0 0 0 0 0	STL 2 3 1 2 0 0 5 0	7 8 2 4 3 2 3 0	1 2 5 1 1 2 0	37 33 22 20 16 10 6	18.5 16.5 11.0 10.0 8.0 5.0 3.0 0.0
betroit connecticut 2006 EAST VaYER Vhalen buggas kolwilifran bydek ones bydek anes sates sates sates sates	G 2 2 2 2 2 2 2 2 2 2 2 2 2 1	46 37 I CON GS MII 2 65 2 67 2 68 2 51 0 48 0 24 2 60 0 15 0 2	33 18 FER FG 12 13 8 9 7 3 1 0 0	ENC FGA 24 32 21 19 18 6 17 3 0	79 55 E SE LS PCT .381 .474 .389 .500 .059 .000	0ffi Site Attr 3-P FG 4 4 0 0 0 2 0 0 0 0 0 0 0 0 0 0	:: Moh endand INA DINT FG FGA 1 0 4 7 3 0	egan Sun :e: 6,820 ILS - PCT FT .500 9 .250 3 .000 6 .000 2 .500 2 .500 2 .500 2 .000 4 .000 4 .000 - 0 -	Arena SUN 1 FREE THROV FTA 13 4 10 2 8 2 6 0 0 0	NS PCT .692 .750 .600 1.000 .250 1.000 .667 -	NAS RE OFF 1 4 9 6 5 0 6 0 6 0 0 0	BOUNDS DEF 6 5 19 8 4 2 10 1 0	CGTC 7 9 28 14 9 2 16 1 0	AST 5 6 0 6 1 8 1 0	PF 2 1 8 6 3 4 6 2 0	DQ 0 0 0 0 0 0 0 0 0 0	STL 2 3 1 2 0 0 5 0 0	7 8 2 4 3 2 3 0 0	1 2 5 1 1 2 0 0	37 33 22 20 16 10 6 0	18.5 16.5 11.0 10.0 8.0 5.0 3.0 0.0 0.0
Vetroit Connecticut 2006 EAST PLAYER Vhalen Jouglas AcWillFran Dydek ones AcWillFran Dydek Jakes Sarey Atahoney UN	G 2 2 2 2 2 2 2 2 2 2 2 2 2 2 2 2 2 2 2	46 37 CON GS MII 2 65 2 67 2 68 2 51 0 48 0 24 2 60 0 15 0 2 2 - 400	33 18 FER FG 12 13 8 9 7 7 3 1 0 0 53	ENC FGA 24 32 21 19 18 6 17 3 0 140	79 55 E SE PCT .500 .406 .381 .474 .389 .500 .059 .000 - .379	0fff Site Attr 3-P FG 4 4 0 0 0 0 2 0 0 0 0 0 0 0 10	:: Moh endand INA DINT FG FGA 1 0 4 7 3 0 41	egan Sun :e: 6,820 ILS - PCT FT .500 9 .250 3 .000 6 .000 2 - 2 .500 2 .000 4 .000 4 .000 0 .244 28	Arena SUN V FREE THROV FTA 13 4 10 2 8 2 6 0 0 4 5 8 2 6 0 0 8 45 5 5 5 5 5 5 5 5	NS PCT .692 .750 .600 1.000 .250 1.000 .667 - .622	RE OFF 1 4 9 6 5 0 6 0 6 0 0 31	BOUNDS DEF 6 5 19 8 4 2 10 1 0 55	CGTC 7 9 28 14 9 2 16 1 0 86	AST 5 5 6 0 6 1 8 1 0 32	PF 2 1 8 6 3 4 6 2 0 32	DQ 0 0 0 0 0 0 0 0 0 0 0 0	STL 2 3 1 2 0 0 5 0 0 5 0 0 13	7 8 2 4 3 2 3 0 0 30	1 2 5 1 1 2 0 0 13	37 33 22 20 16 10 6 0 0 144	18.5 16.5 11.0 10.0 8.0 5.0 3.0 0.0 0.0 72.0
betroit connecticut 2006 EAST VaYER Vhalen buggas kolwilifran bydek ones bydek anes sates sates sates sates	G 2 2 2 2 2 2 2 2 2 2 2 2 2 1	46 37 I CON GS MII 2 65 2 67 2 68 2 51 0 48 0 24 2 60 0 15 0 2 0 2 - 400	33 18 FER FG 12 13 8 9 7 3 1 0 0	ENC FGA 24 32 21 19 18 6 17 3 0	79 55 E SE LS PCT .381 .474 .389 .500 .059 .000	0ffi Site Attr 3-P FG 4 4 0 0 0 2 0 0 0 0 0 0 0 0 0 0	:: Moh endand INA DINT FG FGA 1 0 4 7 3 0 41	egan Sun :e: 6,820 ILS - PCT FT .500 9 .250 3 .000 6 .000 2 .500 2 .500 2 .500 2 .000 4 .000 4 .000 - 0 -	Arena SUN V FREE THROV FTA 13 4 10 2 8 2 6 0 0 4 5 8 2 6 0 0 8 45 5 5 5 5 5 5 5 5	NS PCT .692 .750 .600 1.000 .250 1.000 .667 -	NAS RE OFF 1 4 9 6 5 0 6 0 6 0 0 0	BOUNDS DEF 6 5 19 8 4 2 10 1 0	CGTC 7 9 28 14 9 2 16 1 0	AST 5 5 6 0 6 1 8 1 0 32	PF 2 1 8 6 3 4 6 2 0	DQ 0 0 0 0 0 0 0 0 0 0 1	STL 2 3 1 2 0 0 5 0 5 0 13 15	7 8 2 4 3 2 3 0 0 30 29	1 2 5 1 1 2 0 0 13 3	37 33 22 20 16 10 6 0	18.5 16.5 11.0 10.0 8.0 5.0 3.0 0.0 0.0
Vetroit Connecticut 2006 EAST PLAYER Vhalen Jouglas AcWillFran Dydek ones AcWillFran Dydek Jakes Sarey Atahoney UN	G 2 2 2 2 2 2 2 2 2 2 2 2 2 2 2 2 2 2 2	46 37 I CON GS MII 2 65 2 67 2 68 2 51 0 48 0 24 2 60 0 15 0 2 - 400 - 400	33 18 FER FG 12 13 8 9 7 3 1 0 0 53 48	ENC ELD GOA FGA 24 32 21 19 18 6 17 3 0 140 141	79 55 E SE LS PCT .500 .406 .381 .474 .389 .500 .059 .000 .059 .000 .379 .340	0fff Site Attr 3-P FG 4 4 0 0 0 0 2 0 0 0 0 0 0 0 10	:: Moh endand INA DINT FG FGA 1 0 4 7 3 0 41	egan Sun :e: 6,820 ILS - PCT FT .500 9 .250 3 .000 6 .000 2 - 2 .500 2 .000 4 .000 4 .000 0 .244 28	Arena SUN 1 FREE THROV FTA 13 4 10 2 8 2 6 0 0 45 38	VS. PCT .692 .750 .600 1.000 .250 1.000 .667 - .622 .579	VAS RE OFF 1 4 9 6 5 0 6 0 0 31 30	BOUNDS DEF 6 5 19 8 4 2 10 1 0 55	CGTC 7 9 28 14 9 2 16 1 0 86	AST 5 5 6 0 6 1 8 1 0 32	PF 2 1 8 6 3 4 6 2 0 32	DQ 0 0 0 0 0 0 0 0 0 0 1	STL 2 3 1 2 0 0 5 0 0 13 15 - CAREL	7 8 2 4 3 2 3 0 0 30 29 ER HIG	1 2 5 1 1 2 0 0 13 3 3	37 33 22 20 16 10 6 0 0 144 126	18.5 16.5 11.0 10.0 8.0 5.0 3.0 0.0 0.0 72.0
Aetroit connecticut 2006 EAST PLAYER Vhalen Jouglas de/WillFran Vydek ones vhillips sales arey Mahoney UW NYSTICS	G 2 2 2 2 2 2 2 2 2 2 2 2 2 2 2 2 2 2 2	46 37 I CON GS MII 2 65 2 67 2 68 2 51 0 48 2 51 0 24 2 60 0 15 0 2 2 - 400 - 400	33 18 FER FG 12 13 8 9 9 7 3 1 0 0 53 48 NGLE-GF	ENC ELD GOA FGA 24 32 21 19 19 18 6 17 3 0 140 140 141 ME HIGH	79 55 E SE LS PCT .500 .406 .381 .474 .389 .500 .059 .000 .379 .340 S —	Offi Site Att: 3-P FG 4 4 4 0 0 0 0 2 0 0 0 0 0 0 0 0 0 0 0 0	:: Moh in A DINT FG B 10 5 6 7 3 0 41 32	egan Sun ce: 6,820 LS - PCT FI 500 9 250 3 000 6 000 2 500 2 500 2 000 4 000 4 0 000 0 244 28 250 22	Arena SUN 1 FREE THROV FTA 13 4 10 2 8 2 6 0 0 45 38 AVERA	NS PCT .692 .750 .600 1.000 .250 1.000 .667 - .622 .579	WAS RE 0FF 1 4 9 6 5 0 6 0 0 0 0 31 30 0 GAME -	BOUNDS DEF 6 5 19 8 4 2 10 1 0 55 50	GTTC 7 9 28 14 9 2 16 1 0 886 80	AST 5 5 6 0 6 1 8 1 0 32 27	PF 2 1 8 6 3 4 6 2 0 32 47	DQ 0 0 0 0 0 0 0 0 0 0 0 0 1	STL 2 3 1 2 0 0 5 0 0 13 15 - CAREL ET, T=TI	7 8 2 4 3 2 3 0 0 29 ER HIGH ED THIS	1 2 5 1 1 2 0 0 13 3 3 HS —	37 33 22 20 16 10 6 0 0 144 126	18.5 16.5 11.0 10.0 8.0 5.0 3.0 0.0 0.0 72.0 63.0
Vetroit Connecticut 2006 EAST PLAYER Vhalen Voglas AcWilfran Vydek AcWilfran Vydek Anoney SUN NYSTICS PLAYER	G 2 2 2 2 2 2 2 2 2 2 2 2 2 2 2 2 2 2 2	46 37 I CON GS MII 2 65 2 67 2 68 2 51 0 48 0 24 2 60 0 15 0 2 - 400 - 400 - S REB A	33 18 FER FG 12 13 8 9 7 3 1 0 0 53 48 NGLE-GF ST S	ENCC ELD GOA 24 22 21 19 18 6 17 3 0 140 141 141 ME HIGH	79 55 E SE PCT .500 .406 .381 .474 .389 .000 .059 .000 .379 .340	Offi Site Attr 3-P FG 4 4 4 0 0 0 0 0 0 0 0 0 0 0 0 0 0 0 0	:: Mohini Mana IN A DINT FG FGA 8 16 2 1 0 4 7 3 0 41 32 S M	egan Sunce: 6,820 ILS – PCT FI 500 9 2500 3 0000 6 000 2 - 2 2 5000 2 5000 4 000 0 - 0 0 244 28 250 22 IN REB	Arena SUN 1 FREE THROV FTA 13 4 10 2 8 2 6 0 0 45 38 - AVERAI AST	NS PCT .692 .750 .600 .600 .607 	WAS RE OFF 1 4 9 6 5 0 6 0 0 0 31 30 CAME - TO	BUINDS BOUNDS DEF 6 5 19 8 4 2 10 1 1 0 55 550 BLK	GTTC TOT 7 9 28 14 9 2 16 1 0 86 80 PTS	AST 5 5 6 0 6 1 8 1 0 32 27 FG	PF 2 1 8 6 3 4 6 2 0 32 47 FGA	DQ 0 0 0 0 0 0 0 0 0 0 0 0 0 0 0 0 0 0 0	STL 2 3 1 2 0 0 5 0 0 5 0 0 13 15 	7 8 2 4 3 2 3 0 0 29 ER HIGH ED THIS FTA	1 2 5 1 1 2 0 0 13 3 3 HS — S SEASON REB	37 33 22 20 16 10 6 0 0 144 126) AST	18.5 16.5 11.0 10.0 8.0 5.0 3.0 0.0 0.0 72.0 63.0 PTS
Aetroit connecticut 2006 EAST PLAYER Vhalen Voglas AcWillFran Vydek ones AcWillFran Vydek ones Arbinips Sales Sarey Malboney UNN MYSTICS PLAYER Vhalen	G 2 2 2 2 2 2 2 2 2 2 2 2 2 2 2 2 2 2 2	46 37 I CON GS MII 2 65 2 67 2 68 2 51 0 48 0 24 2 60 0 15 0 2 - 400 - 400 - 400 REB A	33 18 FER FG 12 13 8 9 7 3 1 0 0 53 48 NGLE-GA ST S 3 1	ENCC ELD GOA FGA 24 32 21 19 18 6 17 3 0 140 141 ME HIGHI T TI 4	79 55 LS PCT 500 .406 .381 .474 .389 .500 .059 .000 .059 .300 .059 .340 .379 .340	Offi Site Attr 3-P FG 4 4 0 0 0 0 0 0 0 0 0 0 0 0 0 0 0 0 0	:: Mohini Mana Mana Mana Mana Mana Mana Mana M	egan Sunce: 6,820 .LS	Arena SUN V FREE THROV FTA 13 4 10 2 8 8 2 6 0 0 45 38 	NS PCT .692 .750 .600 .250 1.000 .667 .579 GE PER I STL 1.00	WAS RE OFF 1 4 9 6 0 6 0 6 0 6 0 6 0 6 0 6 0 6 0 6 0 6 0 6 0 6 0 6 0 6 0 130 30 30 30	BOUNDS DEF 6 5 10 10 10 10 10 10 10 55 50 8 8 4 2 0 0 55 50	GTTC TOT 7 9 28 14 9 2 16 1 0 86 80 PTS 18.5	AST 5 6 0 6 1 8 1 0 32 27 FG 9C	PF 2 1 8 6 3 4 6 2 0 32 47 FG4 180	DQ 0 0 0 0 0 0 0 0 0 0 0 0 0 0 0 0 0 0 0	STL 2 3 1 2 0 0 5 0 0 13 15 - CAREL ET, T=TI FT 15	7 8 2 4 3 2 3 0 0 29 ER HIGH ED THIS FTA 17	1 2 5 1 1 2 0 0 13 3 3 HS — SEASON REB 7	37 33 22 20 16 10 6 0 144 126) AST 9	18.5 16.5 11.0 10.0 8.0 5.0 3.0 0.0 0.0 72.0 63.0 PTS 27
Vetroit Connecticut 2006 EAST VLAVER Vhalen Voglas AcWillFran Vydek ones AcWillFran Vydek ones Alaboney UN VISTICS PLAYER Vhalen VSTICS	G 2 2 2 2 2 2 2 2 2 2 2 2 2 2 2 2 2 2 2	46 37 I CON 65 MII 2 65 2 67 2 68 2 51 0 48 0 24 2 60 0 15 0 2 4 0 24 2 - 400 - 400 - 5 REB 4 6	33 18 FER FG 12 13 8 9 7 7 3 1 0 0 53 48 NGLE-G/ ST ST 2 2	ENCC ELD GOA FGA 24 32 21 19 18 6 17 3 0 140 141 ME HIGH T TI 4 7	79 55 E SE PCT .500 406 .381 .381 .381 .389 .500 .059 .000 .379 .340 .379 .340 .379 .340 .379 .340 .379 .340 .379 .340 .379 .340 .379 .340 .379 .340 .379 .340 .341 .341 .341 .341 .341 .341 .341 .341	Offi Site Atte 3-P FG 4 4 4 0 0 0 2 0 0 0 0 0 0 0 0 0 0 0 0 0	:: Mohina Mana Mana Mana Mana Mana Mana Mana M	egan Sunce: 6,820 LS PCT FT 500 9 250 3 000 6 000 2 - 2 500 2 - 000 4 0 - 2 2 2 2 2 2 2 2 2 2 2 2 2	Arena SUN FREE THROV FTA 13 4 10 2 8 8 2 6 0 0 45 38 AST 2.5	VS. VS PCT .692 .750 .600 1.000 .250 1.000 .667 - .622 .579 GE PER I 1.00 1.00 1.00 1.00	WAS RE 0FF 1 4 9 6 5 0 6 0 31 30	BOUNDS BOUNDS 6 5 19 8 4 2 10 1 0 5 55 550 50 BLK 0,50 0,50	GTC TOT 7 9 28 14 9 2 16 1 0 86 80 PTS 18.5 16.5	AST 5 5 6 0 6 1 8 1 0 32 27 FG 9C 7T	PF 2 1 8 6 3 4 6 2 0 32 47 FGA 18C 19C	DQ 0 0 0 0 0 0 0 0 0 0 0 0 0 0 0 0 0 0 0	STL 2 3 1 2 0 0 5 0 0 13 15 - CAREI ET, T=TII FT I 15 6	7 8 2 4 3 2 3 0 0 29 ER HIGH ED THIS FTA 17 8	1 2 5 1 1 2 0 0 13 3 3 HS — SEASON REB 7 8	37 33 22 20 16 10 6 0 144 126 AST 9 6	18.5 16.5 11.0 10.0 8.0 5.0 3.0 0.0 0.0 72.0 63.0 PTS 27 18
Vetroit Connecticut 2006 EAST PLAYER Vhalen Joydek AcWilFran bydek ones AcWilFran bydek Alabes Sarey Atahoney UN MYSTICS PLAYER Vhalen Vhalen Sagas AcWilFran	G 2 2 2 2 2 2 2 2 2 2 2 2 2 2 2 2 2 2 2	46 37 I CON GS MII 2 655 2 67 2 68 2 51 5 0 48 2 50 2 67 2 68 2 51 0 48 2 60 0 2 2 67 2 68 2 51 0 48 2 60 0 2 2 - 400 - 400 - 400 - 5 KEE A	33 18 FER FG 12 13 13 8 9 7 3 1 0 0 53 48 NGLE-GF ST ST ST 5 1 2 1 1 1 1 1 1 1 1 1 1 1 1 1	ENC ELD GOA 24 32 21 19 19 19 18 6 17 3 0 140 141 141 ME HIGH T TH 4 2 7 7 1	79 55 E SEE PCT .500 .406 .381 .381 .474 .389 .500 .059 .340 .500 .000 .500 .340 .500 .340 .500 .340 .500 .340 .500 .340 .500 .340 .500 .340 .500 .340 .500 .340 .500 .340 .500 .341 .341 .341 .341 .341 .341 .341 .341	Offi Site Atti 3-P FG 4 4 0 0 0 2 0 0 0 0 2 0 0 0 0 0 0 0 0 0	:: Moh endand INA DINT FG FGA 8 10 4 1 0 4 1 0 4 1 0 4 1 3 2 0 4 1 3 3 3 4	egan Sun ee: 6,820 LS – PCT F1 500 9 2250 3 0000 4 0000 2 - 2 500 2 0000 4 0000 0 - 0 0 244 28 250 222 IN REB 5 3.5 5 4.5 .0 14.0 0 14.0	Arena SUN 1 FREE THROV FREE THROV FTA 13 4 10 2 8 2 6 0 0 4 5 38 - AVERAN - AVERAN - AVERAN - - - - - - - - - - - - -	VS. VS PCT .692 .750 .600 1.000 .250 1.000 .667 - .622 .579 GE PER 1.00 1.50 0.50	WAS RE OFF 1 4 9 6 5 0 6 0 0 0 0 31 30 GAME - TO GAME - TO I I I I I I I I	BULK BOUNDS DEF 6 5 19 8 4 2 10 1 0 5 5 50 BLK 0.50 0.50 0.50 1.00	GTC TOT 7 9 28 14 9 2 216 1 0 86 80 PTS 18.5 11.0	AST 5 5 6 0 6 1 8 1 0 32 27 FG 9C 7T 8	PF 2 1 8 6 3 4 6 2 0 32 47 FGA BAC 19C 19C 18	DQ 0 0 0 0 0 0 0 0 0 0 0 0 0 0 0 0 0 0 0	STL 2 3 1 2 0 0 5 0 0 5 0 0 3 3 15 	7 8 2 4 3 2 3 0 0 29 ER HIGI ED THIS FTA 17 8 11	1 2 5 1 1 2 0 0 13 3 3 3 5 SEASON REB 7 8 16	37 33 22 20 16 10 6 0 144 126 AST 9 6 6C	18.5 16.5 11.0 10.0 8.0 5.0 3.0 0.0 0.0 72.0 63.0 PTS 27 18 24
Aetroit Connecticut 2006 EAST PLAYER Whalen byglas AcWillFran ydek arey Mahoney Sales arey Mahoney Sun YSTICS PLAYER Whalen Douglas AcWillFran ydek	G 2 2 2 2 2 2 2 2 2 2 2 2 2 2 2 2 2 2 2	46 37 I CON GS MII 2 665 2 67 2 67 2 67 2 67 2 67 4 00 48 0 48 0 48	33 18 FER FG 12 13 8 9 9 7 3 1 0 0 53 48 NGLE-G/ ST S 1 2 5 1 2 5 3 1 0 0 5 3 1 0 0 5 3 1 1 0 0 5 5 5 6 6 6 6 6 6 6 7 6 6 6 7 6 6 7 7 8 9 7 7 8 9 7 7 8 9 7 7 8 9 7 7 8 9 7 7 8 9 7 7 8 9 7 7 8 9 7 7 8 9 7 7 8 9 7 7 8 9 7 7 8 9 7 7 8 9 7 7 8 9 7 7 8 9 7 7 8 9 7 7 8 9 7 7 8 8 9 7 7 8 8 9 7 7 8 8 9 7 7 8 8 9 7 7 8 8 9 7 7 8 8 8 9 7 7 8 8 8 9 7 7 8 8 8 9 7 7 8 8 8 9 7 7 8 8 8 8 8 8 8 8 9 7 7 8 8 8 8 8 8 8 8 8 8 8 8 8	ENC ELD GOA 24 32 21 19 18 6 17 3 0 140 141 141 ME HIGH T TI 4 4 3 3	79 55 E SE PCT 500 .406 .381 .474 .389 .000 .059 .000 .059 .000 .059 .000 .340 .340 .340 .340 .341 .340 .341 .340 .550 .340 .059 .340 .340 .340 .340 .341 .340 .341 .340 .341 .340 .341 .340 .341 .340 .341 .340 .341 .340 .341 .340 .341 .340 .341 .340 .341 .341 .341 .341 .341 .341 .341 .341	Offi Site Atti 3-P FG 4 4 0 0 0 0 0 0 0 0 0 0 0 0 0 0 0 0 0	:: Moh endand IN A DINT FG FGA 8 10 4 1 0 4 7 3 0 4 4 1 32 S M 32 3 3 4 4 1 32	egan Sunce: 6,820 ILS – PCT FI 5.500 9 2.250 3 0.000 6 0.000 2 - 2 2 5.50 2 0.000 4 0.000 0 2.244 28 2.250 22 IN REB 5 3.5 5 4.5 0. 14.0 5 7.0 0	Arena SUN 1 FREE THROV FREE THROV FTA 13 4 10 2 2 6 0 0 4 5 38 - AVERAI 2.5 3.0 0.0	VS. PCT .692 .750 .600 1.000 .667 - .622 .579 GE PER STL 1.00 0.50 1.00	WAS RE OFF 1 4 9 6 0 6 0 30 30 GAME TO 3.5 4.0 1.0 2.0	BHIN BOUNDOS DEF 6 5 19 8 4 2 10 1 0 555 50 BLK 0.50 0.50 0.50 0.50 0.50 0.50 0.250	GTC 7 28 14 9 2 16 1 0 80 PTS 18.5 16.5 11.0 10.0	AST 55600611 81003227 FG 9C 7T 86T	PF 2 1 8 6 3 4 6 2 0 32 47 FGA 19C 19C 18 13	DQ 0 0 0 0 0 0 0 0 0 0 0 0 0 0 0 0 0 0 0	STL 2 3 1 2 0 0 5 5 0 0 0 5 5 0 0 0 13 15 ET, T=TI 15 6 6 9 9 6	7 8 2 4 3 2 3 0 0 30 29 ER HIGH ED THIS FTA 17 8 11 7	1 2 5 1 1 2 0 0 13 3 3 8 5 SEASON REB 7 8 16 13	37 33 22 20 16 10 6 0 144 126 AST 9 6 6 6 C 4	18.5 16.5 11.0 10.0 8.0 5.0 3.0 0.0 72.0 63.0 PTS 27 18 24 17
Vetroit Connecticut 2006 EAST PLAYER Vhalen Jouglas AcWillFran Nydek ones Sarey Aahoney SUN NYSTICS PLAYER Vhalen Duglas AcWillFran Nydek ones	G 2 2 2 2 2 2 2 2 2 2 2 2 2 2 2 2 2 2 2	46 37 I CON GS MIII 2 65 2 67 2 68 2 51 0 48 4 0 2 40 0 15 0 2 2 60 0 15 0 0 2 2 60 0 15 0 0 2 40 0 15 5 40 0 15 5 40 0 15 5 40 0 15 5 40 0 15 5 40 0 15 5 40 10 10 10 10 10 10 10 10 10 10 10 10 10 1	33 18 FER FG 12 13 8 9 7 3 1 0 0 5 3 1 0 0 5 3 1 0 0 5 3 1 0 0 5 3 1 0 0 5 4 8 8 8 9 7 3 1 0 0 5 4 8 8 9 7 7 3 1 0 0 0 5 8 8 8 9 7 7 3 1 0 0 0 5 8 8 8 8 9 7 7 3 1 0 0 0 5 5 8 8 8 8 8 8 8 8 8 8 8 8 8	ENCC ELD GOA FGA 24 32 19 19 18 6 17 3 0 140 141 141 141 141 141 141 141 141 1	79 555 E SE PCT .500 .589 .500 .599 .500 .599 .500 .599 .500 .599 .340 S - BI 1 1 1 1 1 1 3 4 1	Offi Site Atti 3-P FG 4 4 0 0 0 0 0 0 0 0 0 0 0 0 0 0 0 0 0	:: Moh endand INA FGA 8 16 2 1 0 4 4 7 3 0 4 1 32 3 3 4 4 1 32 3 3 3 3 3 3 3 3 3 3 3 3 3 3 3 3 3	Number Rese 6,820 LLS - - - PCT FI - - JLS - - - VCT FI - - JS00 9 2 - JS00 2 2 - - JS00 2 2 - - - JS00 2 2 -	Arena SUN 1 FREE THROW FTA 13 4 10 2 8 2 6 0 0 4 5 38 - AVERAN AST 2.5 3.0 0.0 0.0 0.0 0.0 0.0 0.0 0.0	VS. VS PCT .692 .750 .600 .600 .667 - .622 .579 STL 1.00 1.50 0.50 0.50 0.50 0.50 0.00 1.000 0.607 - .602 .579	WAS FF 0 0 0 0 0 0 0 0 0 0 0 0 0	BUINDS BOUNDS 6 5 19 8 4 2 10 1 0 555 50 8 8 4 2 10 0 1 0 0 55 50	GTC TOT 7 9 28 14 9 2 16 1 0 86 80 PTS 18.5 16.5 11.0 10.0 8.0	AST 55600611881003227 FG90C7T886T88	PF 2 1 8 6 3 4 6 2 0 32 47 FGA 18C 19C 18 13 13	DQ 0 0 0 0 0 0 0 0 0 0 0 0 0 0 0 0 0 0 0	STL 2 3 1 2 0 0 5 0 0 5 5 0 0 0 13 15 ET, T=TI 15 6 9 9 6 6 5	7 8 2 4 3 2 3 0 0 30 29 ER HIGH ED THIS FTA 17 8 11 7 7	1 1 2 5 1 1 2 0 0 13 3 3 3 5 5 5 5 5 5 5 5 5 5 5 5 5 5 5	37 33 22 20 16 10 6 0 0 4 126 0 0 4 126	18.5 16.5 11.0 10.0 8.0 5.0 3.0 0.0 0.0 72.0 63.0 PTS 27 18 24 17 21
betroit connecticut 2006 EAST PLAYER Vhalen bydek deWilfFran ydek daboney two two Vhalen bydek Vhalen bydek we PLAYER Vhalen bydek ones Sarey Hillips Hillips H	G 2 2 2 2 2 2 2 2 2 2 2 2 2 2 2 2 2 2 2	46 37 I CON GS MIII GS MIII 2 65 2 65 2 67 2 65 8 6 4 6 6 14 11 5 2	33 18 FER FG 12 13 8 9 7 3 1 0 0 53 48 NGLE-GF 51 51 51 51 51 51 51 51 51 51	ENCC ELD GOA FGA 24 21 19 18 6 17 3 0 140 141 141 ME HIGH T TH 4 4 7 1 3 0 2 2 2	79 555 E SE PCT 500 .059 .000 .059 .000 .059 .000 BI 1 1 1 1 3 3 2 BI 1 1 1 1 1 1	Offi Site Atta 3-P FG 4 4 4 0 0 0 0 0 0 0 0 0 0 0 0 0 0 0 0	:: Moh endand INA FGA 8 16 2 1 0 4 7 3 3 0 4 1 2 2 1 0 4 1 2 2 1 0 4 1 2 2 1 0 4 1 2 2 1 0 4 1 2 2 1 2 2 1 2 2 1 2 2 2 2 2 2 2 2 2	Image: 2000 Support Support Fig. 2000 Support PCT Fig. 2000 Support Fig. 2000 Support Fig. 2000 Support Support Support Support Fig. 2000 Support Fig. 2000 Support Support Support Support Support Support Fig. 2000 Support Support Support Support Support Support Support Support Support Support Support Support Support Support Support Support Support Support Support Support Support Support	Arena SUN 1 FREE THROV FRE THROV FRA 13 4 10 2 8 2 6 0 0 45 38 - AVERA 4 5 2.5 2.5 2.5 3.0 0.0 3.0 0.5	VS. VS PCT .692 .750 .600 1.000 .667 - .622 .579 GE PER (1.00 1.00 0.50 1.00 0.00 0.00	Corr RE CFF 1 4 9 6 5 0 6 0 0 0 0 0 0 0 0 0 0 0 0 0	SHIN BOUNDS BOUNDS DEF 6 5 5 19 8 4 2 10 1 1 0 5 5 5 0 5 0 5 0 5 0 5 0 5 0 5	GTC TOT 7 9 28 14 9 2 16 1 0 86 80 PTS 18.5 16.5 11.0 10.0 8.0 8.0 5.0	AST 5 5 6 0 6 1 8 1 0 32 27 7 7 7 7 7 8 8 6 7 7 7 8 8 6 7 8 4	PF 2 1 8 6 3 4 6 2 0 32 47 FG/ 180 190 181 133 133 9	DQ 0 0 0 0 0 0 0 0 0 0 0 0 0 0 0 0 0 0 0	STL 2 3 1 2 0 0 5 0 0 5 5 0 0 13 15 CAREI ET, T=TI I 5 6 9 9 6 5 5 2T	7 8 2 4 3 2 3 0 0 29 ER HIGH ED THIS FTA 8 11 7 7 7 3	1 1 2 5 1 1 2 0 0 13 3 3 3 3 5 5 5 5 5 5 5 5 5 5 5 5 5 5	37 33 22 20 16 10 6 0 0 144 126 AST 9 6 6 6 C 4 3 3 3	18.5 16.5 11.0 10.0 8.0 5.0 3.0 0.0 72.0 63.0 PTS 27 18 24 17 21 13
Vetroit Connecticut 2006 EAST PLAYER Vhalen Jouglas AcWillFran Nydek ones Sarey Aahoney SUN NYSTICS PLAYER Vhalen Duglas AcWillFran Nydek ones	G 2 2 2 2 2 2 2 2 2 2 2 2 2 2 2 2 2 2 2	46 37 I CON GS MII 2 65 2 67 2 65 2 67 2 51 0 48 2 60 0 24 2 60 0 0 24 2 60 0 0 24 2 60 0 0 24 2 60 0 24 2 60 2 40 2 40 2 65 2 67 2 67 2 51 1 0 2 4 0 2 65 2 67 2 65 2 65 2 67 2 65 2 65 2 67 2 65 2 65 2 65 2 65 2 65 2 65 2 65 2 65	33 18 FER FG 12 13 8 9 7 3 1 0 0 53 48 NGLE-GF ST S 1 1 0 0 53 48 1 1 0 0 53 48 1 1 1 1 1 1 1 1 1 1 1 1 1	ENCC ELD GOA FGA 24 32 21 19 18 6 17 3 0 140 141 ME HIGH T TH 4 7 7 1 3 0 2 2 2 2 2 2 2 2 2 2 2 2 2	79 55 LS PCT .500 .406 .381 .500 .406 .389 .500 .500 .389 .500 .500 .389 .500 .500 .500 .389 .500 .500 .389 .500 .500 .500 .500 .500 .500 .389 .500 .500 .500 .500 .500 .500 .500 .50	Offi Site Attr 3-P FG 4 4 4 0 0 0 0 0 0 0 0 0 0 0 0 0 0 0 0	:: Moh endand INA INA INA INA INA INA INA INA INA INA	Num Regen 2500 2 2500 2 2500 2 2500 2 2500 2 2500 2 2500 2 2500 2 2500 2 2500 2 2500 2 2500 2 2500 2 2500 2 2500 2 1000 4 2500 2 1000 4 2 5 5 3 5 5 100 4 100 4 100 4 100 4 100 4 100 4 100 4 100 4 100 4 100 4 100 8	Arena SUN 1 FREE THROV FTA 13 4 10 2 8 2 6 0 0 3 4 5 25 3.0 0.0 3.0 0.0 3.0 0.0 3.0 0.0 3.0 0.0 4.0	VS. 1 (692 (750 (600 (250) (1.000 (667) (579) (522) (579) (522) (579) (522) (579) (522) (579) (522) (579) (522) (52)	Rete OFF 1 4 9 6 5 0 0 0 0 0 0 0 0 0 0 0 0 0	BULK 0,50	PTS 1100 9 2 16 10 86 80 9 9 2 16 10 0 86 80 10.0 10.0 8.0 0 3.0	AST 5 5 6 0 6 1 8 1 0 32 27 7 7 7 7 8 6 7 7 7 8 8 6 7 8 8 4 1 4	PF 2 1 8 6 3 4 6 2 0 32 47 FGJ 18C 19C 18 13 13 9 22	DQ 0 0 0 0 0 0 0 0 0 0 0 0 0 0 0 0 0 0 0	STL 2 3 1 2 0 0 5 0 0 5 0 0 13 15 	7 8 2 4 3 2 3 0 0 0 29 ER HIGH ED THIS FTA 8 11 7 7 3 10	1 1 2 5 1 1 2 0 0 13 3 3 45 5 5 5 5 5 5 5 7 8 5 5 5 1 1 2 0 0 0 13 3 3 45 5 5 5 1 1 2 2 0 0 13 3 3 45 5 1 1 1 2 2 5 5 1 1 1 2 2 0 0 0 13 3 3 4 5 5 1 5 5 1 5 5 1 5 5 1 5 5 1 5 5 1 5 5 1 5	37 33 22 20 16 10 6 0 0 144 126 AST 9 6 6 6 C 4 3 3 5 C	18.5 16.5 11.0 10.0 8.0 5.0 3.0 0.0 0.0 72.0 63.0 PTS 27 18 24 17 13 32
betroit connecticut 2006 EAST PLAYER Vhalen bydek deWilfFran ydek daboney two two Vhalen bydek Vhalen bydek we PLAYER Vhalen bydek ones Sarey Hillips Hillips H	G 2 2 2 2 2 2 2 2 2 2 2 2 2 2 2 2 2 2 2	46 37 I CON GS MII 2 65 2 67 2 65 2 67 2 51 0 48 2 60 0 24 2 60 0 0 24 2 60 0 0 24 2 60 0 0 24 2 60 0 24 2 60 2 40 2 40 2 65 2 67 2 67 2 51 1 0 2 4 0 2 65 2 67 2 65 2 65 2 67 2 65 2 65 2 67 2 65 2 65 2 65 2 65 2 65 2 65 2 65 2 65	33 18 FER FG 12 13 8 9 7 3 1 0 0 53 48 NGLE-GF 51 51 51 51 51 51 51 51 51 51	ENCC ELD GOA FGA 24 21 19 18 6 17 3 0 140 141 ME HIGH T TH 4 4 7 7 1 3 0 2 2 2 2 2 2 2 1 1 1 2 1 1 1 2 1 1 2 1 1 2 1 1 1 1 2 1 1 1 2 1 1 1 2 1 1 1 1 1 1 1 1 1 1 1 1 1	79 55 LS PCT .500 .406 .381 .500 .406 .389 .500 .500 .389 .500 .500 .389 .500 .500 .500 .389 .500 .500 .389 .500 .500 .500 .500 .500 .500 .389 .500 .500 .500 .500 .500 .500 .500 .50	Offi Site Attr 3-P FG 4 4 4 0 0 0 0 0 0 0 0 0 0 0 0 0 0 0 0	:: Moh endand INA FGA 8 16 2 1 0 4 7 3 3 0 4 1 2 2 1 0 4 1 2 2 1 0 4 1 2 2 1 0 4 1 2 2 1 0 4 1 2 2 1 2 2 1 2 2 1 2 2 2 2 2 2 2 2 2	Num Regen 2500 2 2500 2 2500 2 2500 2 2500 2 2500 2 2500 2 2500 2 2500 2 2500 2 2500 2 2500 2 2500 2 2500 2 2500 2 1000 4 2500 2 1000 4 2 5 5 3 5 5 100 4 100 4 100 4 100 4 100 4 100 4 100 4 100 4 100 4 100 4 100 8	Arena SUN 1 FREE THROV FRE THROV FRA 13 4 10 2 8 2 6 0 0 45 38 - AVERA 4 5 2.5 2.5 2.5 3.0 0.0 3.0 0.5	VS. VS PCT .692 .750 .600 1.000 .667 - .622 .579 GE PER (1.00 1.00 0.50 1.00 0.00 0.00	Corr RE CFF 1 4 9 6 5 0 6 0 0 0 0 0 0 0 0 0 0 0 0 0	SHIN BOUNDS BOUNDS DEF 6 5 5 19 8 4 2 10 1 1 0 5 5 50 8 8 4 2 50 8 8 8 4 2 50 0 50 10 10 1 0 5 5 50 0 10 9 8 8 4 2 50 10 5 5 50 10 10 5 5 5 5	GTC TOT 7 9 28 14 9 2 16 1 0 86 80 PTS 18.5 16.5 11.0 10.0 8.0 8.0 5.0	AST 5 5 6 0 6 1 8 1 0 32 27 FG 9C 7T 8 6T 8 4 14 14 1	PF 2 1 8 6 3 4 6 2 0 32 47 FGJ 18C 19C 18C 19C 18 13 13 9 22 3	DQ 0 0 0 0 0 0 0 0 0 0 0 0 0 0 0 0 0 0 0	STL 2 3 1 2 0 0 5 0 0 5 0 0 13 15 	7 8 2 4 3 2 3 0 0 29 ER HIGH ED THIS FTA 8 11 7 7 7 3	1 1 2 5 1 1 2 0 0 13 3 3 3 3 5 5 5 5 5 5 5 5 5 5 5 5 5 5	37 33 22 20 16 10 6 0 144 126 AST 9 6 6 6 C 4 3 3 5 5 C 4	18.5 16.5 11.0 10.0 8.0 5.0 3.0 0.0 0.0 63.0 0 63.0 0 5.0 63.0 0 0 0 8.0 63.0 12.0 63.0 12.0 12.0 12.0 12.0 12.0 12.0 12.0 12
Vetroit Connecticut COOG EAST COOG EAST CAVER Vhalen UVER Vhalen CdWilfran Vydek ones Arbilips Staboney UV VSTICS CAVER Vhalen CVMIFan Vhalen SUN CVMIFAN Ones SUN CVMIFAN Ones SUN CVMIFAN Ones SUN CVMIFAN ONES SUN SUN SUN SUN SUN SUN SUN SUN SUN SU	G 2 2 2 2 2 2 2 2 2 2 2 2 2 2 2 2 2 2 2	46 37 I CON ES MII 2 65 2 67 2 51 0 48 2 65 2 67 2 68 2 51 0 42 4 00 I CON I CON	33 18 FER FG 12 13 8 9 7 3 1 0 0 53 48 NGLE-GF ST S 1 1 0 0 53 48 1 1 0 0 53 48 1 1 1 1 1 1 1 1 1 1 1 1 1	ENCC [ELD GOA FGA 24 19 18 6 17 3 0 140 140 141 ME HIGH 7 7 1 3 0 2 2 0 2 2 0 1 2 1 1 1 1 1 1 1 1 1 1 1 1 1	79 55 E SE SPCT .500 .406 .381 .500 .406 .381 .500 .406 .381 .500 .406 .381 .500 .406 .381 .500 .406 .381 .500 .406 .389 .500 .000 .500 .406 .389 .500 .500 .406 .389 .500 .000 .406 .389 .500 .000 .406 .389 .500 .000 .406 .389 .500 .000 .406 .389 .500 .000 .406 .389 .500 .000 .000 .406 .389 .500 .000 .000 .000 .000 .000 .000 .00	Offi Situ Attu 3-P FG 4 4 0 0 0 0 0 0 0 0 0 0 0 0 0 0 0 0 0	:: Moh endand INA INA INA INA INA INA INA INA INA INA	Rese 6,820 LLS - PCT FIF S500 9 S250 3 0.000 2 0.000 2 0.000 2 0.000 4 0.000 4 2250 222 2250 22 VIN REBE 1.5 3.5 0.00 4 2.5 3.5 0.0 14.0 0.0 4.5 0.0 1.5 0.0 1.5 0.0 1.5	Arena SUN 1 FREE THROV FTA 13 4 10 2 8 2 6 0 0 3 4 5 25 3.0 0.0 3.0 0.0 3.0 0.0 3.0 0.0 3.0 0.0 4.0	VS. 1 (692 (750 (600 (250) (1.000 (667) (579) (522) (579) (522) (579) (522) (579) (522) (579) (522) (579) (522) (52)	Rete OFF 1 4 9 6 5 0 0 0 0 0 0 0 0 0 0 0 0 0	BULK 0,50	TOT 7 9 28 14 9 2 16 1 1 0 886 80 PTS 16.5 11.0 10.0 8.0 5.0 3.0 0.0	AST 55600611 81003227 FG9C77T8867 86784414107	PF 2 1 8 6 3 4 6 2 0 32 47 180 190 190 190 190 190 190 190 190 190 19	DQ 0 0 0 0 0 0 0 0 0 0 0 0 0 0 0 0 0 0 0	STL 2 3 1 2 0 0 5 0 0 5 0 0 5 0 0 13 15 ET , T=TT 15 6 6 9 9 6 5 5 27 10 0	7 8 2 4 3 2 3 0 0 0 29 ER HIGH ED THIS FTA 8 11 7 7 3 10	1 1 2 5 1 1 2 0 0 13 3 3 45 5 5 5 5 5 5 5 7 8 5 5 5 1 1 2 0 0 0 13 3 3 45 5 5 5 1 1 2 2 0 0 13 3 3 45 5 1 5 1 5 5 5 1 1 1 2 2 0 0 0 13 3 3 4 5 5 1 5 5 1 5 5 1 5 5 1 5 5 1 5 5 1 5 5 1 5	37 33 22 20 16 10 6 0 0 144 126 AST 9 6 6 6 C 4 3 3 5 C	18.5 16.5 11.0 10.0 8.0 5.0 3.0 0.0 63.0 0.0 63.0 27 18 24 17 21 13 32 24 17 21 30 00
Vetroit Connecticut 2006 EAST PLAYER Vhalen Joydek AcWilfran Nydek ones Ataines Ataines Varey Atanney UN VTSTICS PLAYER Vhalen bouglas AcWilfran Joydek ones Statifican Videk ones Statifican Joydek arey Ataines	G 2 2 2 2 2 2 2 2 2 2 2 2 2 2 2 2 2 2 2	46 37 I CON 65 MII 2 65 2 57 2 68 0 48 0 48 0 48 0 48 0 48 0 48 0 48 0 4	33 18 FER FG 12 13 8 9 7 3 1 0 0 53 48 NGLE-GF ST SS 1 2 2 3 1 48 0 0 0 53 48 0 0 0 53 48 0 0 0 53 1 1 53 1 53 1 53 1 53 1 53 1 53 1 53 1 53 1 53 1 53 53 1 53 53 5 5 5 5 5 5 5 5 5 5 5 5 5	ENC FGA 24 32 21 19 19 18 6 17 3 0 140 141 141 141 141 141 2 2 2 2 2 2 2 2 2 1 2 2 1 2 2 1 19 9 2 2 4 32 32 32 32 32 32 32 32 32 32 32 32 32	79 55 E SE SPCT 500 406 381 500 406 381 500 000 - 338 500 - 339 340 - 500 - 340 - 500 - 340 - 500 - 340 - 50 - 50 - 50 - 50 - 50 - 50 - 50 - 50 - 50 - 50 - 50 - 50 - 50 - 50 - 50 - 50 - 50 - 50 - 50 - 50 - 5 - 5	Offi Situ Attu 3-P FG 4 4 0 0 0 0 0 0 0 0 0 0 0 0 0 0 0 0 0	Mohiendand M	Rese 6,820 PCT FIT FIG	Arena SUN 1 FREE THROUGH I 13 4 10 2 8 2 6 6 0 0 0 4 5 2 5 5 5 5 5 5 5 5 5 5 5 5 5 5 5 5 5	VS. 1 VS PCT .692 .750 .600 .600 .667 .622 .579 STL 1.00 0.50 1.00 0.50 1.00 0.50 1.00 0.50 1.00 0.5	RE OFF 1 4 9 6 5 0 6 0 0 0 31 30 GAME - TO 3.5 4.0 1.0 2.0 1.5 1.0 0 0 0 0 0 0 0 0 0 0 0 0 0	BLK 0,50 0,50 0,50 0,50 0,50 0,50 0,50 0,5	PTS 10.0 PTS 10.0 86 80 PTS 10.0 10.0 8.0 5.0 0.0	AST 5 5 6 0 6 1 8 1 0 32 27 FG 9C 7T 8 6T 8 4 14 14 1	PF 2 1 8 6 3 4 6 2 0 32 47 FGJ 18C 19C 18C 19C 18 13 13 9 22 3	DQ 0 0 0 0 0 0 0 0 0 0 0 0 0 0 0 0 0 0 0	STL 2 3 1 2 0 0 5 0 0 13 15 	7 8 2 4 3 2 3 0 0 29 29 ER HIGH ED THIS FTA 17 8 11 7 7 3 10 0T	1 1 2 5 1 1 2 0 0 13 3 3 3 4 5 SEASON 7 8 SEASON 7 8 16 13 8 8 16 13 8 2T 12 17	37 33 22 20 16 10 6 0 144 126 AST 9 6 6 6 C 4 3 3 5 5 C 4	18.5 16.5 11.0 10.0 8.0 5.0 3.0 0.0 0.0 63.0 0 63.0 0 5.0 63.0 0 0 0 8.0 63.0 12.0 63.0 12.0 12.0 12.0 12.0 12.0 12.0 12.0 12

REBOUNDS

DEE

TOT

ACT

CT.

τo

GAME 1 - AUGUST 18, 2006 - SUN VS, MYSTICS REBOUNDS SUN FGM-A 3PM-A TOT AST PTS MIN FTM-A **OFF** DEF PF ST тп BS Sales 25 0-7 0-4 1-3 5 1 6 3 10 12 17 22 McWilliams-Franklin 34 5-8 0-1 0-1 0-0 14 10 Dydek 24 6-8 0-1 Douglas 36 7-13 3-7 0-0 1-1 Whalen 35 3-6 1-1 1-2 Phillips 13 1-2 0-0 0 0 11 Jones 26 5-11 0-0 1-2 0-0 Carey 0-1 0-1 Mahoney DNP- Coach's Decision Summerton **DNP-** Coach's Decision Willingham DNP- Coach's Decision TOTALS 200 33-68 7-22 40 19 15 5 17 76 3-7 11 29 6 REBOUNDS MYSTICS 3PM-A DEF AST PF ST TO PTS Ρ MIN FGM-A FTM-A OFF TOT BS Milton-Jones 37 7-14 1-4 0-0 15 Sanford 28 2-6 4-6 0-1 1-6 0-2 Melvin 24 0-0 Beard 27 3-15 1-9 0-3 0-6 3-4 2-2 G 33 Teasley 21 3-7 2-4 0-0 Robinson 8 5-12 0-0 0-1 Miller 27 1-2 0-0 1-2 0-0 12 Koehn Teilane 0-0 0-00 DNP- Coach's Decision Blue Byears DNP- Coach's Decision TOTALS 200 25-70 12 17 61 4-20 7-16 20 32 15 9 11 2 SCORE BY HALF 2 FINAL Technicals: Mystics (Milton-Jones, Adubato) 1 Connecticut 40 36 76 Officials: Lisa Mattingly, Cameron Inouye, Roy Gulbeyan Washington 32 29 61 Site: Verizon Center Attendance: 8,547 GAME 2 - AUGUST 20, 2006 - SUN VS. MYSTICS REBOUNDS MYSTICS MIN FGM-A 3PM-A FTM-A OFF DEF TOT AST PF ST TO BS PTS 2-2 2-5 1-2 6-6 Milton-Jones 32 4-15 3-5 13 Sanford 32 3-9 0-0 8 34 1-9 0-0 1-2 Melvin С 9 12 0 37 7-21 21 Beard G 6-12 0-1 2-3 4-5 Teasley G 34 0-3 0-1 16 0-0 Robinson 16 0-0 0-2 Miller 11 0-1 0-1 0-0 Rlue 3 0 0-0 0-0 0-0 Teilane 0 0 0 0-0 0-0 0-0 Koehn Λ Λ Λ DNP- Coach's Decision Byears 19 TOTALS 200 23-71 4-12 15-22 30 48 10 32 6 18 1 65 REBOUNDS SUN MIN FGM-A 3PM-A FTM-A OFF DEF TOT AST PF ST TO BS PTS Sales 35 1-10 3-13 0-3 3-3 10 5 5 5 McWilliams-Franklin 34 27 6-9 12 0-1 1/ 3-11 2-2 3-4 Dydek 0-0 1-9 11 8 Douglas 32 6-19 16 30 3-6 2-7 2-4 1-2 0-0 1-2 8-12 Whalen 15 1-6 2-2 0-0 Jones 22 Phillips 11 Mahoney 0-0 0-0 0-2 0-0 Carey 8 0-2 DNP- Coach's Decision Summerton Willingham DNP- Coach's Decision TOTALS 200 20-72 3-19 25-38 20 26 46 13 17 12 68 8 7 SCORE BY HALF Technicals: Mystics (Adubato) Sun (Sales) FINAL 1 2

Washington 33 32 34 34 Connecticut

65

68

Officials: Denise Brooks-Clauser, Bob Trammell, Tina Napier Site: Mohegan Sun Arena Attendance: 7,579

ConnecticutSun.com

2010 Media Guide | 95

FF RE -

1,

ALL ROUNDS COMBINED

				FI	ELD GOA	ALS .	3	-POINT	FG	FR	EE THRO	IWS	R	EBOUND	IS								
PLAYER	G	GS	MIN	FG	FGA	PCT	FG	FGA	PCT	FT	FTA	PCT	OFF	DEF	TOT	AST	PF	DQ	STL	TO	BLK	PTS	AVG
McWilliamsFrank	8	8	284	48	94	0.511	1	3	0.333	30	38	0.789	22	53	75	13	23	0	9	16	11	127	15.9
Sales	8	8	270	37	101	0.366	16	38	0.421	25	31	0.806	10	22	32	19	20	0	16	16	8	115	14.4
Douglas	8	8	278	31	67	0.463	15	38	0.395	19	29	0.655	12	25	37	18	17	0	11	8	1	96	12.0
Whalen	7	7	220	19	57	0.333	3	15	0.200	37	48	0.771	6	18	24	23	11	0	6	20	1	78	11.1
Jones	8	0	178	29	60	0.483	0	2	0.000	13	23	0.565	8	20	28	7	23	0	2	11	4	71	8.9
Dydek	8	8	146	14	38	0.368	1	1	1.000	7	11	0.636	8	34	42	4	19	0	3	16	13	36	4.5
Wyckoff	8	0	109	5	12	0.417	4	10	0.400	4	6	0.667	3	12	15	3	13	0	1	5	2	18	2.3
Carey	6	0	71	2	9	0.222	1	6	0.167	0	0	0.000	0	2	2	7	5	0	1	4	0	5	0.8
Summerton	2	0	2	0	0	0.000	0	0	0.000	0	0	0.000	0	0	0	0	0	0	0	0	0	0	0.0
Derevjanik	8	1	82	2	5	0.400	0	1	0.000	2	4	0.500	1	3	4	14	4	0	5	6	0	6	0.8
Willing	3	0	10	0	2	0.000	0	0	0.000	2	2	1.000	0	1	1	0	0	0	0	1	1	2	0.7
SUN	8		1650	187	445	0.420	41	114	0.360	139	192	0.724	70	190	260	108	135	0	54	110	41	554	69.3
OPPONENTS	8		1650	198	524	0.378	34	79	0.430	101	133	0.759	91	166	257	109	168	0	62	89	16	531	66.4

																			r highs		
		-		E-GAME	HIGHS -					— AVER		GAME -					(C=SE		d this s		
PLAYER	MIN	REB	AST	ST	TO	BL	PTS	MIN	REB	AST	STL	TO	BLK	PTS	FG	FGA	FT	FTA	REB	AST	PTS
McWilFrank	41	16	3	3	4	4	24	35.5	9.4	1.6	1.1	2.0	1.4	15.9	11	23	11	14	16	6	28
Sales	37	12	4	4	3	2	23	33.8	4.0	2.4	2.0	2.0	1.0	14.4	14	22	13	16	12	8	32
Douglas	41	8	4	3	2	1	16	34.8	4.6	2.3	1.4	1.0	0.1	12.0	11	18	12	14	12	7	28
Whalen	37	7	5	2	5	1	27	31.4	3.4	3.3	0.9	2.9	0.1	11.1	9	15	15	17	9	13	28
Jones	29	5	2	2	4	2	21	22.3	3.5	0.9	0.3	1.4	0.5	8.9	9	18	8	8	12	7	22
Dydek	29	7	2	1	4	4	12	18.3	5.3	0.5	0.4	2.0	1.6	4.5	12	20	10	11	14	7	27
Nyckoff	27	5	1	1	1	1	9	13.6	1.9	0.4	0.1	0.6	0.3	2.3	7	10	3	4	12	3	17
Carey	21	1	4	1	2	0	3	11.8	0.3	1.2	0.2	0.7	0.0	0.8	2	4	0	0	1	4	5
Summerton	1	0	0	0	0	0	0	1.0	0.0	0.0	0.0	0.0	0.0	0.0	4	6	2	6	5	1	9
Derevjanik	24	2	4	2	2	0	3	10.3	0.5	1.8	0.6	0.8	0.0	0.8	2	7	2	2	5	4	6
Willing	7	1	0	0	1	1	2	3.3	0.3	0.0	0.0	0.3	0.3	0.7	6	10	6	7	7	3	12
SUN	225	36	19	10	16	8	77	206.3	32.5	13.5	6.8	13.8	5.1	69.3	37	84	35	47	46	26	103
OPPONENTS	225	36	17	11	15	5	70	206.3	32.1	13.6	7.8	11.1	2.0	66.4	38	79	33	44	51	30	103

2005 WN	BA F	INA	LS -	- SI	JN V	/S. S	AC	RAN	/EN	ТО	MO	NAR	CHS	5									
				F	IELD GO/	ALS	3	-POINT I	FG	FR	EE THRO	OWS	R	EBOUND)S								
PLAYER	G	GS	MIN	FG	FGA	PCT	FG	FGA	PCT	FT	FTA	PCT	OFF	DEF	TOT	AST	PF	DQ	STL	TO	BLK	PTS	AVG
Sales	4	4	140	23	63	0.365	10	24	0.417	13	17	0.765	4	7	11	12	9	0	7	10	3	69	17.3
McWillFrank	4	4	142	24	48	0.500	0	1	0	10	15	0.667	14	35	49	6	10	0	3	8	6	58	14.5
Douglas	4	4	138	19	42	0.452	6	19	0.316	7	11	0.636	5	13	18	9	10	0	7	4	1	51	12.8
Jones	4	0	92	12	26	0.462	0	1	0	9	15	0.600	5	9	14	2	14	0	2	8	3	33	8.3
Whalen	3	3	74	5	19	0.263	0	4	0	2	4	0.500	2	4	6	9	3	0	3	9	1	12	4.0
Dydek	4	4	63	5	16	0.313	0	0	0	1	1	1.000	3	17	20	3	9	0	2	8	7	11	2.8
Wyckoff	4	0	60	4	10	0.400	3	8	0.375	0	0	0	0	6	6	2	5	0	0	3	2	11	2.8
Derevjanik	4	1	56	2	4	0.500	0	1	0	2	4	0.500	0	2	2	5	2	0	4	5	0	6	1.5
Willingham	2	0	9	0	2	0	0	0	0	2	2	1.000	0	1	1	0	0	0	0	1	0	2	1.0
Carey	4	0	50	1	7	0.143	1	5	0.200	0	0	0	0	2	2	7	5	0	1	3	0	3	0.8
Summerton	1	0	1	0	0	0	0	0	0	0	0	0	0	0	0	0	0	0	0	0	0	0	0
TEAM TOTALS	4	-	825	95	237	0.401	20	63	0.317	46	69	0.667	33	96	129	55	67	0	29	61	23	256	64.0
OPPONENTS	4	-	825	101	256	0.395	18	39	0.462	47	63	0.746	35	93	128	62	66	0	29	43	6	267	66.8

1	GM-A 4-9 2-10 11-17 2-4 0-1 1-3 3-9 4-10 1-4 0-0 8-67	3PM-A 2-3 0-0 0-0 0-0 0-0 0-0 1-4 0-0 0-0 0-0 3-7	FTM-A 0-0 1-1 3-5 2-2 2-2 0-0 2-2 0-0 0-0 0-0 0-0 10-12	0FF 1 2 3 1 0 2 0 0 0 1 0 0	DEF 4 6 1 1 0 0 1 1 1 1 1 1 1 9	TOT 5 6 9 2 1 2 0 1 2 1 2 1 2 1 2 9	AST 2 0 0 8 0 1 3 3 0 17	PF 1 2 1 1 0 0 2 1 0 10	ST 1 2 0 0 1 1 1 1 1 0 8	TO 0 2 0 3 0 0 2 0 0 0 7	BS 1 0 0 0 0 0 0 0 0 0 0 1	PTS 10 5 25 6 2 2 9 8 2 0 69
F	GM-A 4-6 7-17 2-6 6-10 3-9 1-2 1-1 1-3 0-2 0-0 5-56	3PM-A 0-0 4-7 0-0 2-4 0-3 0-0 0-0 0-2 0-0 0-0 0-0 6-16	FTM-A 0-0 5-5 1-1 0-0 1-2 0-0 0-0 0-0 0-0 2-2 0-0 9-10	OFF 3 0 3 0 0 1 0 0 0 0 0 0 7	REBOUNDS DEF 7 2 4 5 0 2 1 0 1 0 0 22 1 0 0 22	TOT 10 2 7 5 0 3 1 0 1 0 2 9	AST 2 4 2 2 2 2 0 1 0 0 0 15	PF 2 2 1 1 3 1 0 0 0 0	ST 1 1 1 2 0 0 0 0 0 0 0 0 0 0 0 0 0 0 0 0	TO 3 3 1 0 1 1 1 1 1 1 1 1 1 1 1 1 1	BS 1 0 4 0 2 0 0 0 0 0 0 7	PTS 8 23 5 14 7 2 2 2 2 0 65
F		DO5 – 1 3PM-A 4-9 0-0 0-0 0-2 0-1	Site: Moh Attendan	Tina Naj egan Sui ce: 8,155			Aichael Prio	PF 2 4 4 4 0	ST 2 0 1 0 0	TO 1 1 0 2 4	BS 0 1 0 0	PTS 16 0 16 9 0
	0-2 4-7 6-10 0-2 0-0 1-3 0-0 27-67	0-1 1-2 0-0 0-0 0-0 0-0 0-0 5-14	0-0 2-2 2-2 2-2 0-0 0-0 0-0 11-16	0 0 1 0 1 0 9	2 4 6 1 0 0 1 26	2 6 2 0 1 1 35	2 2 1 0 0 0 16	0 1 4 0 3 0 0 0 22	0 2 0 0 0 0 0 7	4 4 1 1 0 0 14	1 0 0 0 0 2	0 11 14 2 0 2 0 70
	GM-A 8-17 7-16 0-3 7-15 1-2 1-5 1-3 3-5 Knee	3PM-A 0-1 3-5 0-0 1-5 0-1 0-0 1-2 3-4	FTM-A 8-11 2-2 0-0 1-4 1-2 1-2 1-2 0-0 0-0	OFF 4 3 0 1 0 1 0 0	REBOUNDS DEF 12 0 6 2 0 4 0 2	TOT 16 3 6 3 0 5 0 2	AST 2 4 1 3 4 0 4 1	PF 2 3 0 3 0 4 2 0	ST 1 3 1 3 2 0 0 0	TO 1 2 1 1 2 4 2 1	BS 1 2 0 1 0 0 0 0 0	PTS 24 19 0 16 3 3 3 9
I	1-3 3-5 Knee 8-18	1-2	0-0 0-0 9 Technica	0 0 26 Is: None.	0	0 2 19	4 1 14	20		0	0 2 0 1	

AYOFF RECORDS

PT

*Most Recent ConnecticutSun.com

GAME 3 - SEPTEMBER 18, 2005 - SUN VS. SACRAMENTO

GAME 3 - S	SEPT	EMBE	K 18, 20	105 – 2	SUN VS	. SAC		010						
	_						REBOUNDS							
UN	Р	MIN	FGM-A	3PM-A	FTM-A	OFF	DEF	TOT	AST	PF	ST	TO	BS	PTS
Williams-Franklin	F	35	7-11	0-0	2-4	3	10	13	2	3	0	2	3	16
les	F	36	6-16	2-6	3-6	0	4	4	2	2	2	2	1	17
dek	С	19	3-4	0-0	0-0	0	6	6	0	4	1	2	2	6
iglas	G	31	2-7	1-5	1-1	1	2	3	0	5	0	2	0	6
alen	Ğ	23	1-4	0-1	0-0	Ô	ō	ŏ	2	ĩ	1	5	1	ž
es		24	2-7	0-1	3-6	ĩ	ŏ	ĭ	õ	2	Ô	1	Ō	7
evjanik		12	0-0	0-0	1-2	Ô	1	1	1	ō	1	1	Ő	1
koff		9	0-0	0-0	0-0	Ő	1	1	0 0	1	0	0	1	0
		11	0-3	0-2	0-0	0	1	1	Ö	2	0	0	0	0
rey		DNP	0-3	U-2	0-0	U	1	1	U	L	U	U	U	U
mmerton		DNP												
llingham						-					-			
TALS		200	21-52	3-15	10-19	5	25	30	1	20	5	15	8	55
							REBOUNDS							
NARCHS	Р	MIN	FGM-A	3PM-A	FTM-A	OFF	DEF	тот	AST	PF	ST	то	BS	PTS
vell	F	35	4-14	4-8	0-0	0	1	1	1	0	1	0	0	12
Inson	F	22	3-6	0-0	0-0	2	3	5	3	5	0	Ö	0	6
	Ċ	30	3-0 7-12	0-0	5-8	5	5 6	э 11	2		2	3	1	0 19
fith										2				
/ton	G	16	1-3	0-0	0-0	0	1	1	0	4	1	1	0	2
licheiro	G	31	1-7	0-1	1-2	1	5	6	3	2	1	1	0	3
rson		24	4-7	2-2	6-6	0	4	4	0	1	0	1	0	16
lker		28	3-11	0-0	0-0	1	1	2	4	2	1	0	0	6
nie		9	1-1	0-0	0-0	0	2	2	2	1	0	0	0	2
ga		5	0-3	0-0	0-0	0	0	0	0	1	1	0	0	0
tt-Richardson		DNP												
escher		DNP												
TALS		200	24-64	6-11	12-16	9	23	32	15	18	7	6	1	66
nnecticut cramento AME 4 - \$		31 35	24 31	55 66	Site: ARC Attendance	0 Arena c e: 14,07								
AWIE 4 - 5	SEPI	LWIDE	R 20, 2	005 – 2	SUN VA	5. 3A	REBOUNDS	NIU				_		
IN	Р	MIN	FGM-A	3PM-A	FTM-A	OFF	DEF	TOT	AST	PF	ST	то	BS	PTS
Williams-Franklin	F	35	5-14	0-0	0-0	4	6	10	0	3	1	2	1	10
es	F	34	3-14	1-6	3-4	1	1	2	2	2	1	3	0	10
lek	C	9	0-3	0-0	0-0	0	1	1	0	3	0	2	1	0
ıglas	G	33	4-10	2-5	5-6	3	4	7	4	1	3	0	0	15
alen	G	26	1-6	0-0	1-2	2	4	6	5	1	1	4	0	3
es		27	8-12	0-0	5-7	2	3	5	0	5	0	2	1	21
ckoff		12	0-2	0-2	0-0	0	3	3	0	4	0	1	1	0
revjanik		9	0-1	0-0	0-0	Ō	Ō	Ō	Ō	1	1	1	0	Ō
rey		12	0-1	0-1	0-0	Ő	1	ĭ	3	1	1	Ô	Ő	ŏ
lingham		2	0-0	0-0	0-0	ŏ	Ô	Ô	ŏ	Ô	Ô	ŏ	Ő	ŏ
nmerton		1	0-0	0-0	0-0	Ő	0	Ő	Ő	0	0	Ő	0	0
TALS		200	21-63	3-14	14-19	12	23	35	14	21	8	15	4	59
nLJ		200	21-03	J-14	14-13	14	23	33	14	41	U	IJ	4	13
							REBOUNDS							
INARCHS	Р	MIN	FGM-A	3PM-A	FTM-A	OFF	DEF	TOT	AST	PF	ST	TO	BS	PTS
vell	F	30	5-10	3-5	0-0	0	1	1	0	2	0	2	0	13
inson	F	25	5-8	0-0	2-3	2	4	6	1	3	Ő	3	1	12
ffith	Ċ	28	3-11	0-0	8-10	3	7	10	Û	3	2	2	Û	14
wton	G	16	0-3	0-0	0-10	0	3	3	1	1	ő	1	0	0
	G	25		0-0	1-2	0			3	1	0	1	1	
icheiro	u		2-8				6	6		-			-	5
ker		26	4-7	0-0	1-2	1	0	1	5	4	1	4	0	9
Ison		26	1-6	1-2	2-2	0	1	1	3	1	1	1	0	5
nie		13	0-3	0-0	0-0	1	1	2	0	1	2	0	0	0
iga		10	1-1	0-0	0-0	0	2	2	1	0	1	1	0	2
ott-Richardson		1	1-1	0-0	0-0	0	0	0	0	0	0	0	0	2
lescher		DNP												

7

25

Technicals: None. Officials: Michael Price, Tina Napier, Bryan Enterline

32

14

16

7

15

				FI	ELD GOA	ALS	3	-POINT	FG	FR	EE THRO	DWS	R	EBOUND	IS						
PLAYER	G	GS	MIN	FG	FGA	PCT	FG	FGA	PCT	FT	FTA	PCT	OFF	DEF	TOT	AST	PF	DQ	STL	TO	BLK
McWilliamsFrank	2	2	69	12	25	0.480	1	1	1.000	14	15	0.933	3	6	9	3	9	0	2	4	0
Whalen	2	2	73	5	17	0.294	1	6	0.167	15	20	0.750	3	8	11	6	4	0	1	7	0
Sales	2	2	61	7	18	0.389	4	6	0.667	4	4	1.000	1	4	5	3	6	0	4	3	3
Douglas	2	2	69	5	9	0.556	3	6	0.500	7	11	0.636	3	6	9	6	3	0	2	2	0
Jones	2	0	41	9	16	0.563	0	0	0	1	4	0.250	3	6	9	3	4	0	0	1	1
Dydek	2	2	43	7	11	0.636	0	0	0	4	4	1.000	3	9	12	1	2	0	1	4	3
Wyckoff	2	0	34	0	1	0	0	1	0	4	6	0.667	2	6	8	1	5	0	1	2	0
Carey	2	0	21	1	2	0.500	0	1	0	0	0	0	0	0	0	0	0	0	0	1	0
Summerton	1	0	1	0	0	0	0	0	0	0	0	0	0	0	0	0	0	0	0	0	0
Willingham	1	0	1	0	0	0	0	0	0	0	0	0	0	0	0	0	0	0	0	0	1
Derevjanik	2	0	12	0	1	0	0	0	0	0	0	0	1	1	2	6	1	0	1	0	0
TEAM TOTALS	2	-	425	46	100	0.460	9	21	0.429	49	64	0.766	19	46	65	29	34	0	12	25	8
OPPONENTS	2	-	425	49	133	0.368	10	22	0.455	27	34	0.794	29	31	60	23	53	0	20	21	2

GAME 1 - SEPTEMBER 8, 2005 - SUN VS. INDIANA

62

							REBOUNDS							
SUN	Р	MIN	FGM-A	3PM-A	FTM-A	OFF	DEF	тот	AST	PF	ST	TO	BS	PTS
McWilliams-Franklin		32	7-14	1-1	9-9	0	2	2	1	4	1	1	0	24
Sales	F	28	4-8	1-3	4-4	0	4	1	2	7	2	2	2	13
Dydek	Ċ	20	2-4	0-0	2-2	2	3	5	1	2	0	Á	1	6
Douglas	G	31	3-4	1-2	2-2	2	2	1	3	2	0	0	0	9
Whalen	G	37	2-10	1-2	7-10	2	5	7	2	0	1	3	0	12
Wyckoff	u	18	0-0	0-0	1-2	0	3	3	0	2	1	1	0	1
Jones		16	3-4	0-0	0-2	3	2	5	2	3	Ô	0	1	6
Carev		10	1-2	0-1	0-0	0	Ď	Ő	Ő	Ő	ů.	Ő	Ô	2
Derevjanik		3	0-0	0-0	0-0	Ő	Ő	Ő	2	1	0	Ő	0	0
Summerton		DNP	6.0	00	0.0	0		U U	2	1	v	0	v	U U
Willingham		DNP												
TOTALS		200	22-46	4-11	25-32	9	21	30	13	18	5	11	4	73
TOTALO		200			20 02			00	10	10				10
							REBOUNDS							
FEVER	Р	MIN	FGM-A	3PM-A	FTM-A	OFF	DEF	TOT	AST	PF	ST	TO	BS	PTS
Streimikyte	F	15	2-7	0-0	0-0	3	1	4	0	3	0	1	0	4
Catchings	F	26	2-11	1-2	5-8	4	4	8	2	2	2	3	0	10
Williams	С	31	3-8	0-0	3-4	3	2	5	2	5	1	0	0	9
Miller	G	38	5-7	4-4	0-0	0	0	0	1	4	1	2	0	14
Bevilaqua	G	38	2-9	1-4	2-2	1	1	2	4	3	4	4	0	7
Schumacher		20	6-11	0-0	0-0	3	0	3	0	2	1	0	1	12 12
Jackson		28	3-5	0-0	6-6	0	4	4	2	5	0	0	0	12
White		4	0-3	0-0	0-0	0	0	0	0	0	0	0	0	0
Benningfield		DNP												
Brown		DNP												
Hoffman		DNP												
TOTALS		200	23-61	6-10	16-20	14	12	26	11	24	9	10	1	68
SCORE BY HALF		1	2 To	tal	Technica	Is: None.								
Connecticut		45	28	73	Officials.	Dand Hur	mphrey, June	Courtoou	Tina Nania	ar.				

Connecticut 45 28 Indiana 40 28 68

Officials: Daryl Humphrey, June Courteau, Tina Napier Site: Conseco Fieldhouse Attendance: 8,777



0

0

*Most Recent ConnecticutSun.com

1 DNP 200

1

31

25

22-58

2

28

37

4-7

Total 59 62

14-19

Site: ARCO Arena

Attendance: 15,002

Buescher TOTALS

SCORE BY HALF

Connecticut

Sacramento

GAME 2 - SEPTEMBER 10, 2005 - SUN VS. INDIANA REBOUNDS

FEVER Streimikyte Catchings Williams Miller Bevilaqua White Jackson Schumacher Benningfield Brown Hoffman TOTALS	P F C G G		MIN 22 44 43 44 41 5 24 2 DNP DNP DNP DNP 225	5	GM-A 2-5 3-18 3-15 2-12 1-7 0-5 5-10 0-0 6-72	3PM-, 0-0 1-2 0-1 1-3 1-4 0-1 1-1 0-0 4-12		FTM-A 0-0 4-4 1-3 3-4 0-0 0-0 1-1 2-2 11-14	0F 2 1 7 0 0 2 3 3 0		DEF 3 4 4 4 2 0 2 0 19		TOT 5 5 11 4 2 2 5 0 34		2	PF 3 6 4 5 4 0 6 1 29		ST 1 4 2 2 0 0 0 0 1	TC 1 3 0 2 4 0 0 0 0 0		BS 0 1 0 0 0 0 0		PTS 4 21 17 8 3 0 12 2 67
											-	100	•.		-								
CUN						204					REBOUN		TOT			DE		CT.					DTC
SUN McWilliams-Franklin Sales Dydek Douglas Whalen Wyckoff Jones Derevjanik Carey Summerton Willingham TOTALS SCORE BY HALF Indiana Connecticut	P F F C G G	1 22 3.	9	533		3PM - <i>i</i> 0-0 3-3 0-0 2-4 0-1 0-0 0-0 0-0 0-0 0-0 0 -0 0 -0 1 -2 1 -	T 6	FTM-A 5-6 0-0 2-2 5-8 8-10 3-4 1-2 0-0 0-0 0-0 0-0 0-0 24-32 7 7	0F 3 1 1 1 1 1 1 2 0 1 1 0 0 0 0 0 0 1) Tec Offi Site	DEF 4 0 6 4 3 3 4 1 0 0 25 hnicals cials: E :: Mohe, endanc	s: None Bob Tra gan Su	ammel in Arei	I, Kurt	ST 2 1 0 3 4 1 1 4 0 0 0 0 0 6 6	PF 5 2 0 1 4 3 1 0 0 0 0 0 0 0 16	Smith	ST 1 2 1 2 0 0 0 0 1 0 0 0 7	TC 3 1 0 2 4 4 1 1 0 1 1 0 0 0 1 3		BS 0 1 2 0 0 0 0 0 0 0 0 0 0 1 4		PTS 15 9 12 11 14 3 13 0 0 0 0 0 77
2005 CONI	FER	EN	CE S	EM	IFIN	IALS	- 1	SUN	VS.	DE	TRO	IT S	HO	СК									
					ELD GOA			3-POINT			EE THRO			REBOUN									
PLAYER	G	GS	MIN	FG	FGA	PCT	FG	FGA	PCT	FT	FTA	PCT	OFF	DEF	TOT	AST	PF	DQ	STL	TO	BLK	PTS	AVG
Whalen McWilliamsFrank Douglas Sales Dydek Dydek Wyckoff Derevjanik TEAM TOTALS OPPONENTS	2 2 2 2 2 2 2 2 2 2 2 2 2 2 2 2 2 2 2	2 2 2 0 2 0 0 0	73 73 71 69 45 40 15 14 400 400	9 12 7 7 8 2 1 0 46 48	21 21 16 20 18 11 1 0 108 135	0.429 0.571 0.438 0.350 0.444 0.182 1.000 0 0.426 0.356	2 0 6 2 0 1 1 0 12 6	5 1 13 8 1 1 1 0 30 18	0.400 0.462 0.250 0 1.000 1.000 0 0.400 0.333	20 6 5 8 3 2 0 0 44 27	24 8 7 10 4 6 0 59 36	0.833 0.750 0.714 0.800 0.750 0.333 0 0.746 0.750	1 5 4 5 0 2 1 0 18 27	6 12 6 11 5 8 0 0 48 42	7 17 10 16 5 10 1 0 66 69	8 4 2 0 0 3 24 24	4 4 5 5 8 3 1 34 49	0 0 0 0 0 0 0 0	2 4 2 5 0 0 0 0 13 13	4 2 3 2 4 0 1 24 25	0 5 0 2 0 3 0 0 10 8	40 30 25 24 19 7 3 0 148 129	20.0 15.0 12.5 12.0 9.5 3.5 1.5 0 74.0 64.5

SUN	P	MIN	FGM-A	3PM-A	FTM-A	OFF	REBOUNDS DEF	TOT	AST	PF	ST	то	BS	PTS
AcWilliams-Franklin Sales Dydek Douglas	F F C G	38 37 11 36	7-12 6-12 0-3 4-10	0-0 2-5 0-0 4-8	0-0 5-6 1-2 1-2	2 0 0 3	7 4 3 5	9 4 3 8	3 3 0 1	3 4 4 3	3 1 0 2	0 1 1 1	4 1 0 0	14 19 1 13
Vhalen ones Vyckoff Derevjanik Carey Summerton	G	37 29 7 5 DNP DNP	4-11 5-9 0-0 0-0	0-1 0-1 0-0 0-0	5-7 3-4 0-0 0-0	1 0 0	2 3 0 0	3 3 0 0	5 0 0 1	3 2 2 0	0 0 0	0 1 0 0	0 0 0	13 13 0 0
Villingham F OTALS		DNP 200	26-57	6-15	15-21	6	24	30	13	21	6	4	5	73
SHOCK Cash	P F	MIN 29	FGM-A 2-8	3PM-A 0-0	FTM-A 5-6	OFF 2	REBOUNDS DEF 3	TOT 5	AST 4	PF 3	ST 0	TO 1	BS 2	PTS 9
ford Riley Smith	F C G	19 31 32	3-6 3-7 4-13	0-0 1-1 0-4	0-1 0-0 5-5	2 3 0	4 5 3	6 8 3	1 0 0	5 4 2	0 1 0	1 4 2	1 2 0	6 7 13
lolan Powell	G	40 12	6-17 0-0	0-2 0-0	2-3 0-0	0 0	4 2	4 2	5 0	2 1	0	3 0	0 0	14 0
Braxton Pierson Farris Lambert		15 16 6 DNP	3-9 2-5 0-1	0-0 0-0 0-0	3-4 0-0 0-0	2 3 0	1 1 1	3 4 1	0 0 0	3 2 0	0 1 0	1 0 0	0 0 0	9 4 0
Stinson F OTALS		DNP 200	23-66	1-7	15-19	12	24	36	10	22	2	12	5	62
CORE BY HALF Connecticut Detroit		1 43 33	2 To 30 29	tal 73 62		Barb Sm Palace of	ith, Lisa Mat Auburn Hills		nont Simp:	son				
GAME 2 - S	EPT	EMBE	R 2, 20	05 – SI	UN VS.	DET	ROIT REBOUNDS							
SHOCK Cash Ford Riley	P F F C	MIN 22 30 23	FGM-A 2-5 5-12 4-10	3PM-A 0-1 0-0 2-2	FTM-A 3-5 3-4 0-0	OFF 3 5 0	DEF 1 3 3	TOT 4 8 3	AST 3 1 0	PF 1 6 6	ST 3 1 0	TO 3 2 1	BS 0 1 0	PTS 7 13 10
Smith Volan	G G	35 39	3-13 9-20	2-6 1-2	0-0 4-4	2 1	1 3	3 4	1 2	3 2	2	0 3	0 2	8 23
Pierson Powell Braxton Farris		4 20 21 6	0-0 0-0 2-9 0-0	0-0 0-0 0-0 0-0	0-2 0-0 2-2 0-0	0 2 2 0	2 3 2 0	2 5 4 0	0 5 2 0	3 4 2 0	0 3 0 0	0 2 2 0	0 0 0 0	0 0 6 0
.ambert Stinson F OTALS		DNP DNP 200	25-69	5-11	12-17	15	18	33	14	27	11	13	3	67
							REBOUNDS							
SUN McWilliams-Franklin Sales Dydek Douglas	P F C G	MIN 35 32 29 35	FGM-A 5-9 1-8 2-8 3-6	3PM-A 0-1 0-3 1-1 2-5	FTM-A 6-8 3-4 1-4 4-5	OFF 3 5 2 1	DEF 5 7 5 1	8 12 7 2	AST 1 1 0 2	PF 1 4 1	ST 1 4 0 0	TO 4 2 3 1	BS 1 1 3 0	PTS 16 5 6 12
Whalen lones Derevjanik	G	36 16 9 8 DNP	5-10 3-9 0-0 1-1	2-4 0-0 0-0 1-1	15-17 0-0 0-0 0-0	0 0 1	4 2 0 0	4 2 0 1	3 2 2 0	1 3 1 1	2 0 0 0	4 1 1 0	0 0 0 0	27 6 0 3
Nyckoff Carey														

2010 Media Guide | 98

ALL ROUNDS COMBINED

				FI	ELD GOA	LS	3	-POINT	FG	FR	EE THRO	WS	R	EBOUND	IS								
PLAYER	G	GS	MIN	FG	FGA	PCT	FG	FGA	PCT	FT	FTA	PCT	OFF	DEF	TOT	AST	PF	DQ	STL	TO	BLK	PTS	AVG
Sales	8	8	260	44	102	.431	15	29	.517	15	22	.682	12	31	43	11	22	0	25	20	6	118	14.8
Whalen	8	8	255	30	65	.462	4	11	.364	43	53	.811	5	13	18	41	23	0	11	17	3	107	13.4
McWilliams-Frank	8	8	252	35	87	.402	1	2	.500	12	18	.667	19	40	59	15	22	0	12	13	6	83	10.4
Douglas	8	8	268	23	66	.348	11	37	.297	25	27	.926	9	23	32	22	19	0	10	16	0	82	10.3
Jones	8	0	171	26	53	.491	0	0	_	7	11	.636	8	13	21	11	10	0	5	18	1	59	7.4
Palmer	8	8	156	18	49	.367	3	12	.250	5	8	.625	10	25	35	1	11	0	3	8	3	44	5.5
Willingham	8	0	60	7	18	.389	0	0	_	3	4	.750	8	11	19	1	4	0	0	3	1	17	2.1
Black	8	0	73	4	14	.286	1	1	1.000	0	0	_	2	9	11	7	12	0	4	6	0	9	1.1
Brungo	8	0	101	3	15	.200	2	10	.200	0	0	_	5	8	13	5	5	0	1	2	0	8	1.0
Futrell	2	0	3	1	1	1.000	0	0	_	0	0	_	0	0	0	0	0	0	0	0	0	2	1.0
Derevjanik	1	0	1	0	0	_	0	0	_	0	0	_	0	0	0	0	0	0	0	0	0	0	0.0
SUN	8		1600	191	470	.406	37	102	.363	110	143	.769	78	173	251	114	128	0	71	105	20	529	66.1
OPPONENTS	8		1600	186	477	.390	26	82	.317	108	137	.788	86	176	262	92	147	0	58	112	34	506	63.3

																	— CA	REER HIG	iHS —		
		-	- SINGL	E-GAME	HIGHS —					— AVER	AGE PER	GAME —	-			(C	=SET, T=	TIED TH	s seaso	N)	
PLAYER	MIN	REB	AST	ST	TO	BL	PTS	MIN	REB	AST	STL	TO	BLK	PTS	FG	FGA	FT	FTA	REB	AST	PTS
Sales	35	9	2	7	4	2	32	32.5	5.4	1.4	3.13	2.5	0.75	14.8	14C	22C	10	10	9C	4	32C
Whalen	37	5	9	3	3	2	21	31.9	2.3	5.1	1.38	2.1	0.38	13.4	5C	11C	15C	16C	5C	9C	21C
McWilliams-Frank	38	11	3	4	3	2	18	31.5	7.4	1.9	1.50	1.6	0.75	10.4	8T	17	6	6	13	3C	20
Douglas	37	6	6	3	4	0	18	33.5	4.0	2.8	1.25	2.0	0.00	10.3	6C	13C	6C	6C	6C	6C	18C
Jones	27	5	3	2	4	1	14	21.4	2.6	1.4	0.63	2.3	0.13	7.4	6C	13C	4C	5C	5C	3C	14C
Palmer	30	10	1	1	2	1	16	19.5	4.4	0.1	0.38	1.0	0.38	5.5	7C	13C	3C	4C	10C	2	16C
Willingham	14	6	1	0	1	1	6	7.5	2.4	0.1	0.00	0.4	0.13	2.1	2C	5C	2C	3C	6C	1C	6C
Black	13	3	2	2	2	0	5	9.1	1.4	0.9	0.50	0.8	0.00	1.1	3	8	OT	OT	8	5	6
Brungo	17	3	2	1	1	0	6	12.6	1.6	0.6	0.13	0.3	0.00	1.0	2C	4C	0C	00	3C	2C	6C
Futrell	2	0	0	0	0	0	2	1.5	0.0	0.0	0.00	0.0	0.00	1.0	10	1C	0C	00	0C	0C	2C
Derevjanik	1	0	0	0	0	0	0	1.0	0.0	0.0	0.00	0.0	0.00	0.0	00	00	00	00	00	0C	00
SUN	200	39	19	15	17	6	80	200.0	31.4	14.3	8.88	13.1	2.50	66.1	30	66C	30C	32C	39C	19C	80C
OPPONENTS	200	44	14	10	18	7	74	200.0	32.8	11.5	7.25	14.0	4.25	63.3	30	74C	22C	27T	44C	24	79

2004 WNBA FINALS - SUN VS. SEATTLE

				FI	ELD GOA	LS	1	3-POINT	FG	FR	EE THRO	WS	R	EBOUND)S								
PLAYER	G	GS	MIN	FG	FGA	PCT	FG	FGA	PCT	FT	FTA	PCT	OFF	DEF	TOT	AST	PF	DQ	STL	TO	BLK	PTS	AVG
Sales	3	3	100	22	41	.537	7	11	.636	6	7	.857	6	14	20	2	9	0	10	8	4	57	19.0
Douglas	3	3	102	11	32	.344	5	16	.313	11	13	.846	3	10	13	4	6	0	7	6	0	38	12.7
Whalen	3	3	97	10	27	.370	1	6	.167	9	15	.600	0	5	5	18	9	0	4	6	2	30	10.0
McWilliams-Frank	3	3	98	10	32	.313	0	0	_	2	4	.500	7	12	19	6	8	0	5	5	3	22	7.3
Jones	3	0	59	9	17	.529	0	0	_	1	4	.250	3	3	6	3	4	0	2	9	0	19	6.3
Palmer	3	3	53	7	17	.412	1	6	.167	1	2	.500	3	7	10	0	5	0	1	3	2	16	5.3
Willingham	3	0	26	3	9	.333	0	0	_	1	1	1.000	4	6	10	0	0	0	0	1	0	7	2.3
Futrell	1	0	2	1	1	1.000	0	0	_	0	0	_	0	0	0	0	0	0	0	0	0	2	2.0
Black	3	0	27	1	5	.200	0	0	_	0	0	_	0	4	4	1	6	0	2	3	0	2	0.7
Brungo	3	0	36	0	5	.000	0	3	.000	0	0	_	1	3	4	2	3	0	0	1	0	0	0.0
SUN	3	600		74	186	.398	14	42	.333	31	46	.674	27	64	91	36	50	0	31	42	11	193	64.3
STORM	3	600		77	197	.391	10	27	.370	41	52	.788	36	74	110	37	53	0	22	47	10	205	68.3

																	— CA	REER HIC	GHS —		
		-	- SINGL	E-GAME	HIGHS —	-				- AVER	AGE PER	GAME -	-			(C	=SET. T:	TIED TH	IS SEASO	N)	
PLAYER	MIN	REB	AST	ST	TO	BL	PTS	MIN	REB	AST	STL	TO	BLK	PTS	FG	FGA	FŤ	FTA	REB	AST	PTS
Sales	35	9	2	4	4	2	32	33.3	6.7	0.7	3.33	2.7	1.33	19.0	14C	22C	10	10	9C	4	32C
Douglas	37	6	2	3	4	0	18	34.0	4.3	1.3	2.33	2.0	0.00	12.7	6C	13	6T	6T	6C	6	18C
Whalen	35	3	9	2	2	2	11	32.3	1.7	6.0	1.33	2.0	0.67	10.0	5	11	15	16	5	9C	21
McWilliams-Frank	33	7	3	4	3	2	10	32.7	6.3	2.0	1.67	1.7	1.00	7.3	8	17	6	6	13	3C	20
Jones	25	3	2	1	3	0	12	19.7	2.0	1.0	0.67	3.0	0.00	6.3	6C	13	4	5	5	3	14
Palmer	30	7	0	1	2	1	16	17.7	3.3	0.0	0.33	1.0	0.67	5.3	7C	13C	3	4	10	2	16C
Willingham	12	5	0	0	1	0	5	8.7	3.3	0.0	0.00	0.3	0.00	2.3	2T	5C	2	3	6	1	6
Futrell	2	0	0	0	0	0	2	2.0	0.0	0.0	0.00	0.0	0.00	2.0	1C	10	OT	OT	OT	0T	2C
Black	12	3	1	2	2	0	2	9.0	1.3	0.3	0.67	1.0	0.00	0.7	3	8	OT	OT	8	5	6
Brungo	17	3	2	0	1	0	0	12.0	1.3	0.7	0.00	0.3	0.00	0.0	2	4C	OT	OT	3T	2C	6
SUN	200	33	19	15	16	6	68	200.0	30.3	12.0	10.33	14.0	3.67	64.3	30	66	30	32	39	19T	80
OPPONENTS	200	42	14	10	18	4	74	200.0	36.7	12.3	7.33	15.7	3.33	68.3	30	74C	22	27T	44	24	79

070014						055	REBOUNDS							
STORM	P	MIN	FGM-A	3PM-A	FTM-A	OFF	DEF	TOT	AST	PF	ST	TO	BS	PTS
Jackson	F	40	6-19	2-4	2-2	5	1	6	1	1	2	3	1	16
Sam		24	2-7	0-2	1-1	2	1	3	2	2	2	2		5
Vodichkova	C	21	1-4	0-0	0-0	0	6	6	0	0	1	3	0	2
Bird	G	32	4-11	1-4	3-4	3	3	6	4	5	0	6	0	12
Lennox	G	38	7-17	3-4	0-0	2	6	8	3	3	1	1	0	17
Burse		11	2-5	0-0	0-0	0	2	2	0	2	0	0	2	4
Thompson		16	1-7	0-3	0-0	3	0	3	2	1	0	2	0	2
Bevilaqua		10	2-2	0-0	0-0	0	0	0	0	3	0	0	0	4
Edwards		8	1-2	0-0	0-0	5	3	8	1	0	0	0	0	2
Barnes		DNP												
Greco		DNP												
TOTALS		200	26-74	6-16	6-7	20	22	42	13	17	6	17	3	64
							REBOUNDS							
CUN	Р	MIN	FGM-A	3PM-A	FTM A	OFF	DEF	TOT	AST	PF	67	то	DC	PTS
SUN	F	MIN			FTM-A						ST	TO	BS	
Palmer-Daniel		30 32	7-13	1-3	1-2 1-2	3	4	7	0	2	1	1	1	16
Sales McWilliams-Franklin	F C	32 33	3-7 5-12	0-0 0-0	0-1	4	5	9	2	1	4	4 0	1	7 10
Whalen	G		5-12 4-9	1-2	2-4	0	3	3	3			2		10
	G	32 31	4-9	1-2 3-6	2-4 3-4	0	3 2	3 2	2	2	2	4	2	11
Douglas	G		3-4	3-0 0-0	0-1	0	2		0	1	2	4		6
Jones		13 17	3-4	0-0	0-1	1	2	1	2	1	0	3 0	0	ь 0
Brungo Willingham		4	0-4	0-2	0-0	0	2	3	ő	0	0	0	0	0
Black		8	0-0	0-0	0-0	0	0	0	1	3	2	1	0	0
Derevjanik		DNP	0-1	0-0	0-0	U	U	U	1	3	2	1	U	U
Futrell		DNP												
TOTALS														
				5 1 2	7 14	0	24	22	10	14	15	15	6	69
		200	28-61	5-13	7-14	9	24	33	19	14	15	15	6	68
SCORE BY HALF						-	24	33	19	14	15	15	6	68
SCORE BY HALF		1	2 To	tal	Technica	s: None					15	15	6	68
SCORE BY HALF Seattle		1 29	2 To 35	tal 64	Technical Officials:	Is: None June Cou	rteau, Lisa N				15	15	6	68
SCORE BY HALF Seattle		1	2 To 35	tal	Technical Officials: Site: Moh	l s: None June Cou egan Sun	rteau, Lisa N Arena				15	15	6	68
SCORE BY HALF Seattle Connecticut		1 29 33	2 To 35 35	tal 64 68	Technical Officials: Site: Moh Attendan	Is: None June Cou egan Sun ce: 9,341	rteau, Lisa N Arena (sellout)				15	15	6	68
CORE BY HALF leattle connecticut	осто	1 29 33	2 To 35 35	tal 64 68	Technical Officials: Site: Moh Attendan	Is: None June Cou egan Sun ce: 9,341	rteau, Lisa N Arena (sellout)				15	15	6	68
SCORE BY HALF Seattle Connecticut	осто	1 29 33	2 To 35 35	tal 64 68	Technical Officials: Site: Moh Attendan	Is: None June Cou egan Sun ce: 9,341	rteau, Lisa N Arena (sellout)				15	15	6	68
SCORE BY HALF Seattle Connecticut GAME 2 – O	P P	1 29 33	2 To 35 35	tal 64 68	Technical Officials: Site: Moh Attendan	Is: None June Cou egan Sun ce: 9,341	rteau, Lisa N Arena (sellout) CLE				15 ST	15 T0	6 BS	68 PTS
SCORE BY HALF Seattle Connecticut GAME 2 - O SUN	P F	1 29 33 BER 1	2 To 35 35 0, 2004	tal 64 68 – SUN	Technical Officials: Site: Mohi Attendand	Is: None June Cour egan Sun ce: 9,341	rteau, Lisa M Arena (sellout) TLE REBOUNDS DEF 2	lattingly, I	Michael Pri	ce PF 1		TO 2	BS 1	
SCORE BY HALF Seattle Connecticut GAME 2 – O SUN Palmer-Daniel	Р	1 29 33 BER 1 MIN	2 To 35 35 0,2004 FGM-A	tal 64 68 – SUN 3PM-A	Technical Officials: Site: Moh Attendand VS. S FTM-A	Is: None June Cou egan Sun ce: 9,341 SEATT OFF	rteau, Lisa N Arena (sellout) TLE REBOUNDS DEF	lattingly, I	Michael Pri AST	ce PF 1 3	ST	TO	BS	PTS
SCORE BY HALF Seattle Connecticut GAME 2 - O SUN Palmer-Daniel Sales	P F F C	1 29 33 BER 1 MIN 14 35 32	2 To 35 35 35 0, 2004 FGM-A 0-2	tal 64 68 – SUN 3PM-A 0-1	Technical Officials: Site: Mohr Attendand VS. S FTM-A 0-0	Is: None June Cour egan Sun ce: 9,341 SEATT OFF 0	rteau, Lisa M Arena (sellout) TLE REBOUNDS DEF 2	TOT 2 5 7	Michael Pri AST 0 1	ce PF 1	ST 0	TO 2	BS 1	PTS 0 32 2
SCORE BY HALF Seattle Connecticut GAME 2 - O SUN Palmer-Daniel Sales McWilliams-Franklin	P F F	1 29 33 BER 1 MIN 14 35	2 To 35 35 0, 2004 FGM-A 0-2 14-22	tal 64 68 - SUN 3PM-A 0-1 4-6	Technical Officials: Site: Moh Attendand I VS. S FTM-A 0-0 0-0	Is: None June Cour egan Sun ce: 9,341 SEATT OFF 0 0	rteau, Lisa M Arena (sellout) TLE REBOUNDS DEF 2 5	tot 2 5	Michael Pri AST 0 0	ce PF 1 3	ST 0 4	T0 2 2	BS 1 2	PTS 0 32
SCORE BY HALF Seattle Connecticut GAME 2 - O SUN Palme-Daniel Sales McWilliams-Franklin Douglas	P F F C	1 29 33 DBER 1 MIN 14 35 32 37 37 30	2 To 35 35 CO, 2004 FGM-A 0-2 14-22 1-11 5-10 3-9	tal 64 68 3PM-A 0-1 4-6 0-0 2-4 0-2	Technical Officials: Site: Mohn Attendand VS. S FTM-A 0-0 0-0 0-0 2-3 3-4	Is: None June Coule egan Sun ce: 9,341 JEATT OFF 0 0 0 4 2 0	rteau, Lisa M Arena (sellout) TLE REBOUNDS DEF 2 5 3 3 1	TOT 2 5 7 5 1	Michael Pri AST 0 1 0 7	ce PF 1 3 2	ST 0 4 0 3 1	TO 2 2 3 2 2 2	BS 1 2 1 0 0	PTS 0 32 2 14 9
SCORE BY HALF Seattle Connecticut GAME 2 - O SUN Palmer-Daniel Sales McWilliams-Franklin Douglas Whalen	P F F C G	1 29 33 BER 1 MIN 14 35 32 37 37 37 30 0 7	2 To 35 35 Co, 2004 FGM-A 0-2 14-22 14-22 1-11 5-10	tal 64 68 - SUN 3PM-A 0-1 4-6 0-0 2-4	Technical Officials: Site: Mohi Attendand VS. S FTM-A 0-0 0-0 0-0 2-3	Is: None June Coul egan Sun ce: 9,341 IE ATT OFF 0 0 4 2	rteau, Lisa M Arena (sellout) TLE REBOUNDS DEF 2 5 3 3 3	TOT 2 5 7 5	Michael Pri AST 0 1 0 7 0	ce PF 1 3 2 1	ST 0 4 0 3	T0 2 2 3 2	BS 1 2 1 0	PTS 0 32 2 14
SCORE BY HALF Seattle Connecticut GAME 2 - O SUN Palmer-Daniel Sales Mewilliams-Franklin Douglas Whalen Brungo	P F F C G	1 29 33 DBER 1 MIN 14 35 32 37 37 30	2 To 35 35 CO, 2004 FGM-A 0-2 14-22 1-11 5-10 3-9	tal 64 68 3PM-A 0-1 4-6 0-0 2-4 0-2	Technical Officials: Site: Mohn Attendand VS. S FTM-A 0-0 0-0 0-0 2-3 3-4	Is: None June Coule egan Sun ce: 9,341 JEATT OFF 0 0 0 4 2 0	rteau, Lisa M Arena (sellout) TLE REBOUNDS DEF 2 5 3 3 1	TOT 2 5 7 5 1	Michael Pri AST 0 1 0 7	ce PF 1 3 2 1 4	ST 0 4 0 3 1	TO 2 2 3 2 2 2	BS 1 2 1 0 0	PTS 0 32 2 14 9
SCORE BY HALF Seattle Connecticut GAME 2 - O SUN Sales McWilliams-Franklin Douglas Whalen Brungo Jones	P F F C G	1 29 33 BER 1 MIN 14 35 32 37 37 37 30 0 7	2 To 35 35 35 CO, 2004 FGM-A 0-2 14-22 1-11 5-10 3-9 0-0	tal 64 68 - SUN 3PM-A 0-1 4-6 0-0 2-4 0-2 0-0	Technical Officials: Site: Moh Attendand I VS. S FTM-A 0-0 0-0 0-0 0-0 2-3 3-4 0-0	Is: None June Coui egan Sun ce: 9,341 SEATT OFF 0 0 4 4 2 0 0 0	rteau, Lisa M Arena (sellout) *LE REBOUNDS DEF 2 5 3 3 1 0 1 3 3	TOT 2 5 7 5 1 0	Michael Pri AST 0 1 0 7 0 2 0	Ce PF 1 3 2 1 4 1 2	ST 0 4 0 3 1 0	TO 2 2 3 2 2 0	BS 1 2 1 0 0 0	PTS 0 32 2 14 9 0 1 2
SCORE BY HALF Seattle Connecticut GAIME 2 - C SUN Palmer-Daniel Sales Wralan Brungo Jones Black	P F F C G	1 29 33 DBER 1 MIN 14 35 32 37 30 7 21 212 12	2 To 35 35 0, 2004 FGM-A 0-2 14-22 1-11 5-10 3-9 0-0 0-2	tal 64 68 3PM-A 0-1 4-6 0-0 2-4 0-2 0-0 0-0 0-0	Technical Officials: Site: Moh Attendand VS. S FTM-A 0-0 0-0 0-0 2-3 3-4 0-0 1-2	Is: None June Coule egan Sun ce: 9,341 DEATT OFF 0 0 4 2 0 0 4 2 0 0 1	rteau, Lisa M Arena (sellout) *LE REBOUNDS DEF 2 5 3 3 1 0 0 1	TOT 2 5 7 5 1 0 2	Ast 0 1 0 7 0 2	CCE PF 1 3 2 1 4 1 1	ST 0 4 0 3 1 0 1	TO 2 2 3 2 2 0 3	BS 1 2 1 0 0 0 0	PTS 0 32 2 14 9 0 1
	P F F C G	1 29 33 BER 1 MIN 14 35 32 37 30 7 21 12	2 To 35 35 60, 2004 FGM-A 0-2 14-22 1-11 5-10 3-9 0-0 0-2 1-3	tal 64 68 3PM-A 0-1 4-6 0-0 2-4 0-2 0-0 0-0 0-0 0-0	Technical Officials: Site: Moh Attendand VS. S FTM-A 0-0 0-0 2-3 3-4 0-0 1-2 0-0	Is: None June Coul egan Sun ce: 9,341 SE A T'1 OFF 0 0 4 2 0 0 0 1 0 0	rteau, Lisa M Arena (sellout) *LE REBOUNDS DEF 2 5 3 3 1 0 1 3 3	TOT 2 5 7 5 1 0 2 3	Michael Pri AST 0 1 0 7 0 2 0	Ce PF 1 3 2 1 4 1 2	ST 0 4 0 3 1 0 1 0	TO 2 2 3 2 2 0 3 2 2 0 3 2	BS 1 2 1 0 0 0 0 0	PTS 0 32 2 14 9 0 1 2
SCORE BY HALF Seattle Jonnecticut GAME 2 - O SUN Palmer-Daniel Sales McWilliams-Franklin Ouglas Whalen Brungo Jones Black Willingham	P F F C G	1 29 33 DBER 1 MIN 14 35 32 37 30 7 21 212 12	2 To 35 35 60, 2004 FGM-A 0-2 14-22 1-11 5-10 3-9 0-0 0-2 1-3	tal 64 68 3PM-A 0-1 4-6 0-0 2-4 0-2 0-0 0-0 0-0 0-0	Technical Officials: Site: Moh Attendand VS. S FTM-A 0-0 0-0 2-3 3-4 0-0 1-2 0-0	Is: None June Coul egan Sun ce: 9,341 SE A T'1 OFF 0 0 4 2 0 0 0 1 0 0	rteau, Lisa M Arena (sellout) *LE REBOUNDS DEF 2 5 3 3 1 0 1 3 3	TOT 2 5 7 5 1 0 2 3	Michael Pri AST 0 1 0 7 0 2 0	Ce PF 1 3 2 1 4 1 2	ST 0 4 0 3 1 0 1 0	TO 2 2 3 2 2 0 3 2 2 0 3 2	BS 1 2 1 0 0 0 0 0	PTS 0 32 2 14 9 0 1 2
CORE BY HALF Geattle Connecticut GAME 2 - C SUN Valmer-Daniel Sales How Holliams-Franklin Walen Back Walen Back Willingham Dereyanik	P F F C G	1 29 33 DBER 1 MIN 14 35 32 37 30 0 7 21 12 21 12 2 DNP	2 To 35 35 60, 2004 FGM-A 0-2 14-22 1-11 5-10 3-9 0-0 0-2 1-3	tal 64 68 3PM-A 0-1 4-6 0-0 2-4 0-2 0-0 0-0 0-0 0-0	Technical Officials: Site: Moh Attendand VS. S FTM-A 0-0 0-0 2-3 3-4 0-0 1-2 0-0	Is: None June Coul egan Sun ce: 9,341 SE A T'1 OFF 0 0 4 2 0 0 0 1 0 0	rteau, Lisa M Arena (sellout) *LE REBOUNDS DEF 2 5 3 3 1 0 1 3 3	TOT 2 5 7 5 1 0 2 3	Michael Pri AST 0 1 0 7 0 2 0	Ce PF 1 3 2 1 4 1 2	ST 0 4 0 3 1 0 1 0	TO 2 2 3 2 2 0 3 2 2 0 3 2	BS 1 2 1 0 0 0 0 0	PTS 0 32 2 14 9 0 1 2

TOTALS		200	26-64	6-13	7-10	8	21	29	10	15	9	16	4	65
							REBOUNDS	5						
STORM	Р	MIN	FGM-A	3PM-A	FTM-A	OFF	DEF	TOT	AST	PF	ST	TO	BS	PTS
Jackson	F	37	5-15	1-1	4-4	2	9	11	2	1	1	2	1	15
Sam	F	29	1-6	0-0	0-0	1	3	4	3	4	2	2	0	2
Vodichkova	С	22	2-9	0-0	1-2	4	1	5	2	2	0	2	2	5
Bird	G	31	2-6	0-3	6-7	0	3	3	1	0	3	2	0	10
Lennox	G	31	11-16	0-0	5-5	0	2	2	1	3	1	4	0	27
Burse		12	0-4	0-0	0-0	1	2	3	0	0	2	1	1	0
Thompson		13	3-3	2-2	0-0	1	2	3	0	2	1	2	0	8
Bevilagua		14	0-2	0-0	0-0	0	1	1	1	2	0	1	0	0
Edwards		8	0-0	0-0	0-0	0	0	0	0	2	0	0	0	0
Barnes		3	0-1	0-0	0-0	0	0	0	0	0	0	0	0	0
Greco		DNP												
TOTALS		200	24-62	3-6	16-18	9	23	32	10	16	10	16	4	67

SCORE BY HALF	1	2	Total
Connecticut	30	35	65
Seattle	35	32	67

Technicals: Sun (Mike Thibault) Officials: Bob Trammell, Sally Bell, Tina Napier Site: Key Arena Attendance: 17,072 (sellout)

*Most Recent ConnecticutSun.com

GAME 3 - OCTOBER 12, 2004 - SUN VS. SEATTLE

											REBOU												
SUN	Р		MIN		GM-A	3PM-	A	FTM-A	01		DEI	F	TOT		ST	PF		ST	T		BS		PTS
'almer	F		9		0-2	0-2		0-0	(1		1		0	2		0	0		0		0
ales	F		33		5-12	3-5		5-5	2	2	4		6		0	5		2	2		1		18
AcWilliams-Franklin	С		33		4-9	0-0		2-3	2	7	3		5		2	3		1	2		0		10
Douglas	Ğ		34	()-11	0-6		6-6	1		5		6		2	4		2	ō		Ō		6
Vhalen	Ğ		35		3-9	0-2		4-7	i		ĭ		ĩ		2	3		ĩ	ž		ŏ		10
lones	u		25		5-11	0-0		0-1	2		1		3		1	2		1	3		Ő		12
			12		0-1	0-0		0-0	ć		1		1		0	1		0	0		0		0
Brungo													5		0				1				2
Willingham			10		1-4	0-0		0-0	3		2					0		0	1		0		
Black			7		0-1	0-1		0-0	(1		1		0	1		0	0		0		0
Futrell			2		1-1	0-0		0-0	(J	0		0		0	0		0	0		0		2
Derevjanik			DNP																				
TOTALS			200	2	0-61	3-16		17-22	1	0	19		29		7	21		7	11		1		60
											REBOU	NDC		_									
STORM	Р		MIN	F	GM-A	3PM-	٨	FTM-A	OF		DEI		TOT	Δ.	ST	PF		ST	т	1	BS		PTS
lackson	F		34		5-11	0-0	•	3-5	(7		7		3	4		1	1	,	2		13
Sam	F		29		2-6	0-0		1-2	2		3		5		2	1		0	1		Ő		5
Vodichkova	ċ		21		2-0 5-8	0-0		4-7	1		3		4		0	4		0	2		Ő		14
Bird	G		31		3-6	0-0		2-2	(5		5		6	2		1	2		0		8
Lennox	G		34		3-0 7-17	0-1		2-2 9-11			3		3		o 2	4		2	2		0		° 23
	G																						
Burse			10		1-3	0-0		0-0	1		1		2		0	0		0	0		0		2
Thompson			9		0-1	0-1		0-0	(2		2		1	0		0	0		0		0
Bevilaqua			13		1-3	1-1		0-0	1		2		3		0	2		2	2		0		3
Edwards			14		3-5	0-0		0-0	1	l	3		4		0	1		0	2		1		6
Barnes			4		0-1	0-0		0-0	1		0		1		0	2		0	0		0		0
Greco			1		0-0	0-0		0-0	()	0		0		0	0		0	0		0		0
TOTALS			200	2	7-61	1-5		19-27	7	1	29		36	1	4	20		6	13	3	3		74
					-																		
SCORE BY HALF		1		2		tal			als: Su														
Connecticut		36		24		60			s: June		eau, Li	isa Ma	ttingly,	Roy G	iulbeya	in							
Seattle		37	7	37		74	S	ite: Ke	y Arena														
							A	ttenda	nce: 17	7,072	(Sellou	ut)											
2004 EAS	TFR	NC	ONI	FR	FNC	E EU	ΝА	1 C _	CIII	v v	C N	FIAT	VOR	R.									
					ELD GOA			-POINT I			REE THR		-	EBOUN	20								
PLAYER	G	GS	MIN	FG	FGA	PCT	FG	FGA	PCT	FT	FTA	PCT	OFF	DEF	TOT	AST	PF	DQ	STL	TO	BLK	PTS	AV
McWilliams-Frank	2	2	72	13	27	.481	1	1	1.000	5	7	.714	8	11	19	4	3	0	3	6	1	32	16
Sales	2	2	63	10	26	.385	4	8	.500	ž	4	.500	3	6	9	3	5	ŏ	4	5	1	26	13
Douglas	2	2	71	6	19	.316	2	11	.182	10	10	1.000	3	6	9	6	2	0	1	3	Ô	24	12
Whalen	2	2	68	8	15	.510	1	2	.102	6	8	.750	3	5	8	8	5	0	4	5	0	24	11
Jones	2	Ő	43	4	7	.571	0	Ő	.000	0	Ô	./ 30	3	2	5	3	1	0	1	5	0	8	4
																		0				4	4. 2.
Palmer	2	2	37	2	9	.222	0	2	.000	0	0	_	3	10	13	1	1		2	3	1		
Black	2	0	14	1	1	1.000	0	0	_	0	0	-	0	2	2	2	2	0	2	1	0	2	1.
Willingham	2	0	8	1	3	.333	0	0	-	0	0	_	0	1	1	1	0	0	0	0	1	2	1.
Brungo	2	0	24	0	2	.000	0	0	_	0	0	-	1	1	2	1	1	0	0	0	0	0	0.
SUN	2		400	45	109	.413	8	24	.333	23	29	.793	24	44	68	29	20	0	17	29	4	121	60
LIBERTY	2		400	42	110	.382	9	32	.281	15	19	.789	16	32	48	24	36	0	19	25	9	108	54
	-																				-	,	_
																			- CAREE				
			— SIN	GLE-GA	ME HIGH	IS —					— AVER	AGE PER	GAME -	-				(C=S	ET, T=TI	D THIS	SEASON)	

																	— CA	KFFK HIG	iHS —		
			— SINGL	E-GAME	HIGHS -	-				— AVER	AGE PER	GAME —	-			(C	=SET, T:	=TIED TH	S SEASO	V)	
PLAYER	MIN	REB	AST	ST	TO	BL	PTS	MIN	REB	AST	STL	TO	BLK	PTS	FG	FGA	FT	FTA	REB	AST	PTS
McWilliams-Frank	38	10	2	2	3	1	18	36.0	9.5	2.0	1.50	3.0	0.50	16.0	8T	17	6	6	13	3	20
Sales	34	5	2	2	3	1	15	31.5	4.5	1.5	2.00	2.5	0.50	13.0	14	22	10	10	9	4	32
Douglas	37	5	4	1	2	0	14	35.5	4.5	3.0	0.50	1.5	0.00	12.0	6	13C	6T	6T	6	6	18
Whalen	37	5	5	3	3	0	12	34.0	4.0	4.0	2.00	2.5	0.00	11.5	5T	11	15	16	5C	9	21
Jones	24	4	2	1	4	0	6	21.5	2.5	1.5	0.50	2.5	0.00	4.0	6	13	4	5	5	3	14
Palmer	21	10	1	1	2	1	4	18.5	6.5	0.5	1.00	1.5	0.50	2.0	7	13	3	4	10C	2	16
Black	9	1	1	1	1	0	2	7.0	1.0	1.0	1.00	0.5	0.00	1.0	3	8	OT	OT	8	5	6
Willingham	6	1	1	0	0	1	2	4.0	0.5	0.5	0.00	0.0	0.50	1.0	2	5	2	3	6	1C	6
Brungo	12	1	1	0	0	0	0	12.0	1.0	0.5	0.00	0.0	0.00	0.0	2	4	OT	OT	3	2	6
SUN	200	39	15	9	17	2	61	200.0	34.0	14.5	8.50	14.5	2.00	60.5	30	66	30	32	39C	19	80
OPPONENTS	200	25	13	10	15	7	57	200.0	24.0	12.0	9.50	12.5	4.50	54.0	30	74	22	27	44	24	79

GAME 1 - OCTOBER 1, 2004 - SUN VS. NEW YORK REBOUNDS SUN FGM-A 3PM-A TOT AST ST TO PTS MIN FTM-A OFF DEF PF BS Palmer-Daniel 21 0-5 0-2 0-0 10 0 29 34 37 15 14 10 12 Sales 7-14 5-12 0-2 4-5 1-2 0-0 McWilliams-Franklin 10 Douglas 2-6 2-5 4-4 37 1-1 Whalen 5-10 1-2 Black 5 1-1 0-0 0-0 0-0 0-0 0-0 Jones 19 3-4 0-0 Brungo 12 0-2 0-0 Willingham 6 1-3 0-0 Derevjanik DNP Futrell DNP TOTALS 200 24-57 4-11 9-12 15 39 15 12 61 24 7 8 2 REBOUNDS LIBERTY MIN FGM-A 3PM-A FTM-A OFF DEF TOT AST PF ST TO BS PTS Baranova 31 3-7 0-2 3-7 1-1 0-0 0-2 2-3 10 11 7-14 17 Robinson 33 0-0 1-5 1-3 Donaphin С 19 Hammon G 37 3-11 34 24 2-7 3-10 2-2 0-0 Johnson G 0-2 0-0 Frett 1-2 0-0 Christon 15 1-3 1-2 0-0 Sharp 0-1 3 0-0 0-0 White Λ 0-0 0 Λ 0 Λ DNP Thorn 5-18 13 51 TOTALS 200 20-56 6-10 8 17 25 16 9 9 7 SCORE BY HALF 1 2 Total Technicals: None Connecticut 29 32 61 Officials: June Courteau, Barb Smith, Bob Trammell 34 51 New York 17 Site: Madison Square Garden Attendance: 12,146 GAME 2 - OCTOBER 3, 2004 - SUN VS. NEW YORK REBOUNDS LIBERTY MIN FGM-A 3PM-A DEF TOT AST TO PTS FTM-A OFF PF ST BS 2-2 2-2 0-0 Baranova 31 32 2-7 1-3 11 4-11 1-5 Robinson Donaphin C 21 2-7 1-5 0-0 Λ 0-2 0-0 4-4 Hammon G 34 35 7-13 1-2 19 lohnson G Frett 23 3-6 2-4 0-0 0-0 Christon 12 0-1 Sharp 5 0-0 0-0 0-0 Λ White 0-0 0-0 0-0 0-0 Λ 1-1 Thorn 2 1-1 0 0 3 TOTALS 200 22-54 4-14 9-9 15 23 11 20 10 14 57 8 REBOUNDS SUN MIN FGM-A 3PM-A DEF TOT AST PF ST TO PTS FTM-A **NFF BS** P Palmer-Daniel 16 2-4 0-0 0-0 Δ Sales 34 3-12 3-6 2-2 1-2 11 McWilliams-Franklin 38 8-15 1-1 18 5-7 Whalen 31 3-5 0-0 11 6-6 Douglas 34 4-13 0-6 14 24 Jones 1-3 0-0 0-0 2 Black 9 0-0 0-0 0-0 0-0 Brungo 12 0-0 0-0 Willingham 2 0-0 0-0 0-0 Derevjanik DNP DNP Futrell TOTALS 200 21-52 4-13 14-17 29 14 13 60 9 20 9 16 2 SCORE BY HALF Total Technicals: None 1 2 New York 25 32 57 Officials: Sally Bell, Lamont Simpson, Roy Gulbeyan 26 34 60

Site: Mohegan Sun Arena Attendance: 6,734

Connecticut

*Most Recent ConnecticutSun.com

2004 EASTERN CONFERENCE SEMIFINALS – SUN VS. WASHINGTON MYSTICS

				F	IELD GOA	LS	3	B-POINT	FG	FR	EE THRO	WS	R	EBOUND	IS								
PLAYER	G	GS	MIN	FG	FGA	PCT	FG	FGA	PCT	FT	FTA	PCT	OFF	DEF	TOT	AST	PF	DQ	STL	TO	BLK	PTS	AVG
Whalen	3	3	90	12	23	.522	2	3	.667	28	30	.933	2	3	5	15	9	0	3	6	1	54	18.0
Sales	3	3	97	12	35	.343	4	10	.400	7	11	.636	3	11	14	6	8	0	11	7	1	35	11.7
Jones	3	0	69	13	29	.448	0	0	_	6	7	.857	2	8	10	5	5	0	2	4	1	32	10.7
McWilliams-Frank	3	3	82	12	28	.429	0	1	.000	5	7	.714	4	17	21	5	11	0	4	2	2	29	9.7
Palmer	3	3	66	9	23	.391	2	4	.500	4	6	.667	4	8	12	0	5	0	0	2	0	24	8.0
Douglas	3	3	95	6	15	.400	4	10	.400	4	4	1.000	3	7	10	12	11	0	2	7	0	20	6.7
Brungo	3	0	41	3	8	.375	2	7	.286	0	0	_	3	4	7	2	1	0	1	1	0	8	2.7
Willingham	3	0	26	3	6	.500	0	0	_	2	3	.667	4	4	8	0	4	0	0	2	0	8	2.7
Black	3	0	32	2	8	.250	1	1	1.000	0	0	_	2	3	5	4	4	0	0	2	0	5	1.7
Derevjanik	1	0	1	0	0	_	0	0	_	0	0	_	0	0	0	0	0	0	0	0	0	0	0.0
Futrell	1	0	1	0	0	_	0	0	_	0	0	_	0	0	0	0	0	0	0	0	0	0	0.0
SUN	3		600	72	175	.411	15	36	.417	56	68	.824	27	65	92	49	58	0	23	34	5	215	71.7
MYSTICS	3		600	67	170 .	394	7	23	.304	52	66	.788	34	70	104	31	58	0	17	40	15	193	64.3

																	— CA	REER HIG	HS —		
			— SINGL	E-GAME	HIGHS -					— AVER	AGE PER	GAME -	-			(C	=SET, T	TIED THI	S SEASO	N)	
PLAYER	MIN	REB	AST	ST	TO	BL	PTS	MIN	REB	AST	STL	TO	BLK	PTS	FG	FGA	FT	FTA	REB	AST	PTS
Whalen	31	2	6	2	3	1	21	30.0	1.7	5.0	1.00	2.0	0.33	18.0	5T	11C	15C	16C	5	9	21C
Sales	34	7	2	7	4	1	18	32.3	4.7	2.0	3.67	2.3	0.33	11.7	14	22	10	10	9	4	32
Jones	27	5	3	2	2	1	14	23.0	3.3	1.7	0.67	1.3	0.33	10.7	6	13C	4C	5C 5	С	3C	14C
McWilliams-Frank	36	11	2	2	2	2	11	27.3	7.0	1.7	1.33	0.7	0.67	9.7	8	17	6	6	13	3	20
Palmer	30	6	0	0	1	0	12	22.0	4.0	0.0	0.00	0.7	0.00	8.0	7	13	3C	4C	10	2	16
Douglas	35	5	6	1	3	0	8	31.7	3.3	4.0	0.67	2.3	0.00	6.7	6	13	6	6	6	6C	18
Brungo	14	3	1	1	1	0	6	13.7	2.3	0.7	0.33	0.3	0.00	2.7	2C	4	OT	OT	3T	2	6C
Willingham	14	6	0	0	1	0	6	8.7	2.7	0.0	0.00	0.7	0.00	2.7	2T	5	2C	3C	6C	1	6C
Black	13	3	2	0	1	0	5	10.7	1.7	1.3	0.00	0.7	0.00	1.7	3	8	0T	OT	8	5	6
Derevjanik	1	0	0	0	0	0	0	1.0	0.0	0.0	0.00	0.0	0.00	0.0	00	00	0C	00	0C	0C	00
Futrell	1	0	0	0	0	0	0	1.0	0.0	0.0	0.00	0.0	0.00	0.0	1	1	OT	OT	OT	OT	2
SUN	200	36	19	10	13	3	80	200.0	30.7	16.3	7.67	11.3	1.67	71.7	30	66C	30C	32C	39	19T	80C
OPPONENTS	200	44	14	6	17	6	70	200.0	34.7	10.3	5.67	13.3	5.00	64.3	30	74	22C	27	44C	24	79

GAME 1 - SEPTEMBER 25, 2004 - SUN VS. WASHINGTON

							REBOUND	S						
SUN	Р	MIN	FGM-A	3PM-A	FTM-A	OFF	DEF	TOT	AST	PF	ST	TO	BS	PTS
Sales	F	33	1-9	0-3	2-6	2	2	4	2	3	2	2	0	4
Palmer-Daniel	F	13	1-6	0-0	1-2	1	1	2	0	0	0	1	0	3
McWilliams-	С	29	5-10	0-1	1-2	0	9	9	1	4	1	0	0	11
Franklin						U	Э	-	1		1	U	U	
Douglas	G	31	2-8	1-5	0-0	1	1	2	4	5	1	1	0	5
Whalen	G	30	5-9	2-2	4-4	1	0	1	3	3	2	3	1	16
Jones		27	5-9	0-0	4-5	0	4	4	3	2	0	0	0	14
Brungo		13	0-3	0-3	0-0	0	2	2	0	0	0	0	0	0
Black		10	0-2	0-0	0-0	0	2	2	1	2	0	1	0	0
Willingham		14	2-3	0-0	2-3	4	2	6	0	1	0	1	0	6
Derevjanik		DNP												
Futrell		DNP												
TOTALS		200	21-59	3-14	14-22	9	23	32	14	20	6	9	1	59
_							REBOUND	s						
MYSTICS	Р	MIN	FGM-A	3PM-A	FTM-A	OFF	DEF	TOT	AST	PF	ST	TO	BS	PTS
Page	F	35	4-6	0-0	1-2	1	6	7	3	1	0	0	1	9
Melvin	F	37	5-12	0-0	7-10	4	7	11	4	3	i	0	1	17
Sanford	Ċ	22	1-7	0-0	0-0	4	5	9	Ó	3	ī	i	Ō	2
Dales-Schuman	G	30	4-6	0-1	2-7	2	1	3	2	1	1	4	0	10
Beard	G	35	5-13	0-1	3-3	0	8	8	5	3	2	3	1	13
Smith		19	4-4	1-1	1-2	0	2	2	0	2	0	0	0	10
Miller		16	2-9	0-0	2-2	2	2	4	0	0	1	0	0	6
Jackson		6	0-1	0-0	0-0	0	0	0	0	1	0	1	0	0
Brown		DNP												
Chones		DNP												
Gortman		DNP												
TOTALS		200	25-58	1-3	16-26	13	31	44	14	13	6	9	3	67
SCORE BY HALF		1		otal	Technica									
Connecticut		27	32	59			, Tom Maue	er, Kurt Wal	lker					
Nashington		30	37	67	Site: MCI	Center								
					Attendan	12 263	,							

							REBOUNDS							
MYSTICS Page Melvin Sanford Dales-Schuman Beard Smith Miller Jackson Brown Chones Gortman	P F C G G	MIN 23 32 14 28 31 22 20 28 1 1 DNP	FGM-A 0-1 4-8 1-1 2-8 4-13 1-9 4-6 6-10 0-0 0-0	3PM-A 0-0 0-0 1-5 0-0 0-3 0-0 3-4 0-0 0-0	FTM-A 0-0 4-6 3-3 5-5 7-7 1-1 0-0 2-2 0-0 0-0	OFF 0 1 3 2 4 1 0 0 0	DEF 3 4 1 4 2 1 1 1 0 0	TOT 3 5 2 7 4 5 2 1 0 0	AST 0 0 2 1 0 3 0 0	PF 2 4 5 4 3 1 0 4 0 0	ST 0 0 0 0 1 4 0 0 0	TO 3 0 2 3 4 2 1 0 0	BS 0 2 1 0 3 0 0 0 0 0 0	PTS 0 12 5 10 15 3 8 17 0 0
TOTALS		200	22-56	4-12	22-24	12	17	29	6	23	5	15	6	70
							REBOUNDS							
SUN Palmer-Daniel Sales McWilliams-Franklin Whalen Douglas Black Willingham Derevjanik Futrell TOTALS SCORE BY HALF Washington Connecticut	P F C G G	MIN 30 34 17 29 29 14 26 26 26 26 26 20 DNP DNP DNP 200 1 34 42	36	3PM-A 1-3 1-1 0-0 0-0 1-1 0-0 1-1 0-0 4-7 tal 70 80	FTM-A 3-4 4-4 2-2 15-16 4-4 0-0 2-2 0-0 0-0 30-32 Technical Officials: Site: Mohe Attendance	Sue Blauc egan Sun J	DEF 3 6 1 2 3 2 0 1 1 1 1 1 9 h, Bob Tran Arena	TOT 4 7 1 2 3 1 3 1 24 nmell, John	AST 0 2 6 2 1 1 2 0 1 6 7 0 1 6 7 6 7 6 7 6 7 7 7 7 7 7 7 7 7 7 7 7	PF 2 3 5 2 4 1 1 1 1 20	ST 0 7 1 0 0 0 2 0 0 0 0	TO 1 4 0 0 3 1 2 1 0 12 12	BS 0 1 0 0 0 0 0 0 0 0 0	PTS 12 13 8 21 7 2 12 5 0 80
GAME 3 - S	FDT	FMRF	R 20 20	04 - 9		,	HINC	TON						
dimil 5 - A				- N			REBOUNDS							
MYSTICS Page Melvin Sanford Dales-Schuman Beard Smith Miller Jackson Brown Chones	P F C G G	MIN 32 35 26 29 36 12 15 15 8 2 3	FGM-A 1-9 4-11 2-4 2-6 9-15 0-2 1-4 0-2 1-1 0-1	3PM-A 0-0 0-0 0-3 1-3 0-0 0-0 0-0 0-1 1-1 0-0	FTM-A 0-0 4-5 2-3 3-3 3-3 2-2 0-0 0-0 0-0 0-0 0-0 0-0	OFF 2 3 1 0 1 0 0 0 0 0	DEF 2 7 5 4 3 0 1 0 0 0 0	TOT 4 9 8 5 3 1 1 0 0 0	AST 1 2 0 3 2 0 2 1 0 0 0 0 0 0 0 0 0 0 0 0 0	PF 2 3 4 3 2 2 2 3 0	ST 0 1 1 4 0 0 0 0 0	TO 0 2 6 2 4 0 0 0 0 0	BS 0 1 0 4 0 0 0 0 0	PTS 2 12 6 7 22 2 2 0 3 0

TOTALS		200	20-56	2-8	14-16	9	22	31	11	22	6	14	6	56
							REBOUNDS							
SUN	Р	MIN	FGM-A	3PM-A	FTM-A	OFF	DEF	TOT	AST	PF	ST	то	BS	PTS
Palmer-Daniel	F	23	4-9	1-1	0-0	2	4	6	0	3	0	0	0	9
Sales	F	30	7-15	3-6	1-1	0	3	3	2	2	2	1	Ō	18
McWilliams-Franklin	Ċ	36	4-11	0-0	2-3	4	7	11	2	2	2	2	2	10
Whalen	G	31	4-11	0-1	9-10	1	1	2	6	4	1	3	0	17
Douglas	G	35	3-5	2-4	0-0	2	3	5	6	2	1	3	0	8
Jones		16	3-7	0-0	0-0	1	4	5	1	2	0	2	1	6
Black		9	0-3	0-0	0-0	0	0	0	1	1	0	0	0	0
Brungo		14	2-3	2-3	0-0	3	0	3	1	0	1	0	0	6
Willingham		4	1-2	0-0	0-0	0	1	1	0	2	0	1	0	2
Derevjanik		1	0-0	0-0	0-0	0	0	0	0	0	0	0	0	0
Futrell		1	0-0	0-0	0-0	0	0	0	0	0	0	0	0	0
TOTALS		200	28-66	8-15	12-14	13	23	36	19	18	7	12	3	76

SCORE BY HALF	1	2	Total	
Washington	25	31	56	
Connecticut	41	35	76	

Technicals: None Officials: June Courteau, Barb Smith, Mark Ayotte Site: Mohegan Sun Arena Attendance: 5,514

*Most Recent ConnecticutSun.com U

2003 ALL ROUNDS COMBINED

				FI	ELD GOA	LS	3	-POINT F	G	FR	EE THRO	WS	R	EBOUND	IS								
PLAYER	G	GS	MIN	FG	FGA	PCT	FG	FGA	PCT	FT	FTA	PCT	OFF	DEF	TOT	AST	PF	DQ	STL	TO	BLK	PTS	AVG
McWilliams-Frank	4	4	122	24	47	.511	1	5	.200	16	17	.941	9	21	30	5	10	0	6	6	2	65	16.3
Sales	4	4	131	17	40	.425	0	6	.000	13	18	.722	1	12	13	9	12	0	5	7	3	47	11.8
S. Johnson	4	4	131	13	29	.448	5	10	.500	14	18	.778	3	9	12	19	11	0	7	11	1	45	11.3
Douglas	4	4	126	10	30	.333	3	12	.250	6	7	.857	2	8	10	12	9	0	3	1	1	29	7.3
Palmer	4	0	64	13	22	.591	1	4	.250	2	3	.667	1	11	12	3	9	0	0	7	0	29	7.3
Lobo	2	1	38	4	10	.400	1	4	.250	0	0	_	3	5	8	5	4	0	0	2	4	9	4.5
Wyckoff	4	3	89	7	16	.438	1	6	.167	3	4	.750	3	9	12	5	11	0	2	2	1	18	4.5
A. Johnson	3	0	43	6	9	.667	0	1	.000	0	0	_	0	4	4	4	2	0	1	0	0	12	4.0
Hicks	4	0	27	5	8	.625	0	0	_	0	0	_	3	3	6	1	5	0	0	2	1	10	2.5
Black	4	0	29	4	10	.400	0	0	_	0	0	_	1	1	2	2	2	0	2	0	0	8	2.0
TEAM	4		800	103	221	.466	12	48	.250	54	67	.806	26	83	109	65	75	0	26	38	13	272	68.0
OPPONENTS	4	800	98	238	.412	27	57	.474	57	76	.750	48	78	126	64	71	1	24	49	10	280	70.0	

																	— CA	REER HIG	iHS —		
			— SINGL	E-GAME	HIGHS -	-				— AVER	AGE PER	GAME —	-			(C	=SET, T=	TIED TH	IS SEASO	N)	
PLAYER	MIN	REB	AST	ST	TO	BL	PTS	MIN	REB	AST	STL	TO	BLK	PTS	FG	FGA	FT	FTA	REB	AST	PTS
McWilliams-Frank	37	13	2	3	3	1	20	30.5	7.5	1.3	1.50	1.5	0.50	16.3	8C	17	6C	6C	13C	2T	20C
Sales	35	5	4	4	2	2	22	32.8	3.3	2.3	1.25	1.8	0.75	11.8	7	15C	100	100	5C	4T	22C
S. Johnson	37	3	8	3	5	1	16	32.8	3.0	4.8	1.75	2.8	0.25	11.3	5C	12C	6C	100	9	8C	16C
Douglas	34	5	5	2	1	1	13	31.5	2.5	3.0	0.75	0.3	0.25	7.3	5C	10C	2C	3C	5C	5C	13C
Palmer	25	5	1	0	5	0	13	16.0	3.0	0.8	0.00	1.8	0.00	7.3	5C	11T	2T	3T	9	2	13C
Lobo	31	6	4	0	2	3	9	19.0	4.0	2.5	0.00	1.0	2.00	4.5	6	13	4	8	9	4T	16
Wyckoff	33	6	2	1	2	1	9	22.3	3.0	1.3	0.50	0.5	0.25	4.5	3C	6C	2C	2C	6C	2C	9C
A. Johnson	22	2	2	1	0	0	10	14.3	1.3	1.3	0.33	0.0	0.00	4.0	8	21	3	4	3	4	17
Hicks	12	4	1	0	1	1	4	6.8	1.5	0.3	0.00	0.5	0.25	2.5	2C	4C	0C	00	4C	1C	4C
Black	13	1	1	1	0	0	6	7.3	0.5	0.5	0.50	0.0	0.00	2.0	3T	8	0T	OT	8	5	6T
TEAM	200	30	17	9	12	4	73	200.0	27.3	16.3	6.50	9.5	3.25	68.0	30C	61T	18C	24C	30C	17C	73C
OPPONENTS	200	39	18	7	14	4	79	200.0	31.5	16.0	6.00	12.3	2.50	70.0	30	65C	18C	27C	39T	24	79C

2003 EASTERN CONFERENCE FINALS – SUN VS. DETROIT

				FI	IELD GOA	ALS .	3	-POINT I	G	FR	EE THRO	OWS	R	EBOUND)S								
PLAYER	G	GS	MIN	FG	FGA	PCT	FG	FGA	PCT	FT	FTA	PCT	OFF	DEF	TOT	AST	PF	DQ	STL	TO	BLK	PTS	AVG
McWilliams-Frank	2	2	60	12	28	.429	0	4	.000	5	6	.833	3	14	17	3	6	0	4	4	2	29	14.5
Sales	2	2	68	9	23	.391	0	5	.000	11	12	.917	0	6	6	1	6	0	0	3	0	29	14.5
S. Johnson	2	2	72	7	16	.438	4	7	.571	4	4	1.000	2	4	6	10	7	0	4	2	0	22	11.0
Palmer	2	0	31	8	14	.571	1	3	.333	2	3	.667	0	4	4	1	5	0	0	6	0	19	9.5
Douglas	2	2	64	3	12	.250	1	8	.125	2	2	1.000	2	5	7	5	5	0	3	1	0	9	4.5
Lobo	2	1	38	4	10	.400	1	4	.250	0	0	_	3	5	8	5	4	0	0	2	4	9	4.5
Wyckoff	2	1	34	4	6	.667	0	1	.000	1	2	.500	0	3	3	4	5	0	1	0	0	9	4.5
Hicks	2	0	17	3	3	1.000	0	0	_	0	0	_	2	2	4	1	1	0	0	2	1	6	3.0
A. Johnson	1	0	8	1	3	.333	0	0	_	0	0	_	0	0	0	0	0	0	0	0	0	2	2.0
Black	2	0	8	1	3	.333	0	0	_	0	0	_	0	0	0	1	0	0	1	0	0	2	1.0
SUN	2		400	52	118	.441	7	32	.219	25	29	.862	12	43	55	31	39	0	13	20	7	136	68.0
SHOCK	2		400	54	126	429	14	26	538	30	42	714	27	47	74	36	31	0	12	27	3	152	76.0

																	— CA	REER HIG	iHS —		
			— SINGL	E-GAME	HIGHS -	-				— AVER	AGE PER	GAME —	-			(C	=SET, T=	=TIED TH	IS SEASO	N)	
PLAYER	MIN	REB	AST	ST	TO	BL	PTS	MIN	REB	AST	STL	TO	BLK	PTS	FG	FGA	FT	FTA	REB	AST	PTS
McWilliams-Frank	37	13	2	3	3	1	17	30.0	8.5	1.5	2.00	2.0	1.00	14.5	8C	17	6	6	13C	2T	20
Sales	35	5	1	0	2	0	22	34.0	3.0	0.5	0.00	1.5	0.00	14.5	7	15C	10C	100	5T	4	22C
S. Johnson	37	3	5	3	1	0	16	36.0	3.0	5.0	2.00	1.0	0.00	11.0	5C	12C	6	10	9	8	16C
Palmer	25	4	1	0	5	0	13	15.5	2.0	0.5	0.00	3.0	0.00	9.5	5C	11T	2T	3T	9	2	13C
Douglas	33	5	4	2	1	0	9	32.0	3.5	2.5	1.50	0.5	0.00	4.5	5	10	2T	3	5C	5	13
Lobo	31	6	4	0	2	3	9	19.0	4.0	2.5	0.00	1.0	2.00	4.5	6	13	4	8	9	4T	16
Wyckoff	21	2	2	1	0	0	5	17.0	1.5	2.0	0.50	0.0	0.00	4.5	3	6	2	2T	6	2C	9
Hicks	12	4	1	0	1	1	4	8.5	2.0	0.5	0.00	1.0	0.50	3.0	2C	4	OT	OT	4C	1C	4C
A. Johnson	8	0	0	0	0	0	2	8.0	0.0	0.0	0.00	0.0	0.00	2.0	8	21	3	4	3	4	17
Black	5	0	1	1	0	0	2	4.0	0.0	0.5	0.50	0.0	0.00	1.0	3	8	OT	0T	8	5	6
SUN	200	29	16	7	12	4	73	200.0	27.5	15.5	6.50	10.0	3.50	68.0	30C	61T	18C	24	30	17	73C
OPPONENTS	200	20	18	7	1/	2	79	200.0	37.0	18.0	6.00	13.5	1.50	76.0	30	650	180	270	30T	24	790

							REBOUNDS							
SHOCK	Р	MIN	FGM-A	3PM-A	FTM-A	OFF	DEF	TOT	AST	PF	ST	TO	BS	PTS
Cash	F	27	5-12	0-1	5-6	1	4	5	2	4	1	3	0	15
ord	F	25	2-7	0-0	0-0	1	5	6	0	5	1	2	1	4
iley	С	34	7-13	0-0	3-4	1	7	8	2	1	1	1	0	17
owell	G	33	2-8	0-0	0-0	1	3	4	7	0	1	2	0	4
olan	G	26	5-11	3-6	0-0	1	5	6	3	3	0	0	0	13
alker		13	1-3	0-0	1-1	1	2	3	0	0	2	1	0	3
arris		21	1-3	0-0	3-4	0	3	3	0	2	0	3	0	5
ollan-Corn		19	4-4	4-4	0-0	Ō	Ō	Ō	3	ō	1	Ō	Ō	12
amber		2	0-0	0-0	0-0	õ	Ő	Ő	1	1	Ô	2	ŏ	0
diaye-Diatta		DNP	0 0					°.	•	•	Ŭ	-	ů	•
homas		DNP												
OTALS		200	27-61	7-11	12-15	6	29	35	18	16	7	14	1	73
UTALU		200	27 01	,	12 10			00	10	10	,		•	70
UN	Р	MIN	FGM-A	3PM-A	FTM-A	OFF	REBOUNDS DEF	TOT	AST	PF	ST	TO	BS	PTS
lyckoff	F	21	2-3	0-0	0-0	0	2	2	2	3	1	0	в з 0	4
								2						
ales Williama Franklin	F C	33 23	6-15	0-3	10-10	0	5	5	0	2	0	2	0	22
lcWilliams-Franklin			4-12	0-2	4-5		4	4	1	4	3		1	12
. Johnson	G	35	2-4	0-0	2-2	1	2	3	5	2	1	1	0	6
ouglas	G	31	0-5	0-4	0-0	1	4	5	4	1	1	0	0	0
. Johnson		8	1-3	0-0	0-0	0	0	0	0	0	0	0	0	2
icks		12	2-2	0-0	0-0	2	2	4	1	1	0	1	1	4
almer		25	5-11	1-3	2-3	0	4	4	0	2	0	5	0	13
lack		5	0-1	0-0	0-0	0	0	0	1	0	1	0	0	0
opo		7	0-1	0-0	0-0	0	2	2	1	0	0	0	1	0
oleman		DNP	oc		40.00		07		4-	4-	-	4.5	-	
OTALS		200	22-57	1-12	18-20	4	25	29	15	15	7	12	3	63
CORE BY HALF														
		1	2 To	tal	Technical	s: None								
				tal 73	Technical Officials:		nd, June Cou	ırteau, Mi	chael Price					
etroit		44	29		Officials:	Matt Bola		urteau, Mi	chael Price					
Detroit Connecticut		44	29	73		Matt Bolar egan Sun /		ırteau, Mi	chael Price					
etroit onnecticut	SEPT	44 31	29 32	73 63	Officials: Site: Mohe Attendanc	Matt Bolar egan Sun / ce: 7,101	Arena	ırteau, Mi	chael Price					
etroit	SEPT	44 31	29 32	73 63	Officials: Site: Mohe Attendanc	Matt Bolan egan Sun <i>I</i> ce: 7,101 DETR	Arena OIT	ırteau, Mi	chael Price					
etroit onnecticut GAME 2 – S JUN	Р	44 31 EMBE	29 32 R 7, 200 FGM-A	73 63 D3 – SU 3PM-A	Officials: Site: Mohe Attendand IN VS. FTM-A	Matt Bolan egan Sun / ce: 7,101 DETR OFF	Arena	ТОТ	chael Price	PF	ST	TO	BS	PTS
etroit onnecticut GAME 2 – S UN		44 31 EMBE	29 32 R 7, 200	73 63 03 - SU	Officials: Site: Mohe Attendand	Matt Bolan egan Sun <i>I</i> ce: 7,101 DETR	Arena OIT REBOUNDS	,			ST 0	TO 1	BS 0	PTS 7
etroit onnecticut 3AME 2 - \$ UN ales	Р	44 31 EMBE	29 32 R 7, 200 FGM-A 3-8	73 63 D3 – SU 3PM-A	Officials: Site: Mohe Attendand IN VS. FTM-A	Matt Bolan egan Sun / ce: 7,101 DETR OFF	Arena OIT REBOUNDS DEF	ТОТ	AST 1	PF				
etroit onnecticut 3AME 2 – S UN ales IcWilliams-Franklin	P F F C	44 31 EIMBE MIN 35 37 31	29 32 R 7, 200 FGM-A 3-8 8-16 4-9	73 63 D3 – SU 3PM-A 0-2	Officials: Site: Mohe Attendand IN VS. FTM-A 1-2 1-1 0-0	Matt Bolan egan Sun / ce: 7,101 DETR/ OFF 0	Arena OIT REBOUNDS DEF 1	TOT 1 13 6	AST	PF 4 2 4	0 1 0	1	0 1 3	7 17 9
etroit onnecticut 3AME 2 - S UN ales acWilliams-Franklin obo	P F	44 31 EIMBE MIN 35 37	29 32 R 7, 200 FGM-A 3-8 8-16	73 63 D3 – SU 3PM-A 0-2 0-2	Officials: Site: Mohe Attendand IN VS. FTM-A 1-2 1-1	Matt Bolan egan Sun / ce: 7,101 DETR/ OFF 0 3	Arena OIT REBOUNDS DEF 1 10	TOT 1 13	AST 1 2	PF 4 2	0 1	1	0 1	7 17
etroit onnecticut 3AME 2 – S UN ales lcWilliams-Franklin obo ouglas	P F F C	44 31 EMBE 35 37 31 33	29 32 R 7, 200 FGM-A 3-8 8-16 4-9	73 63 D3 – SU 3PM-A 0-2 0-2 1-4	Officials: Site: Mohe Attendand IN VS. FTM-A 1-2 1-1 0-0	Matt Bolan egan Sun / ce: 7,101 DETR(OFF 0 3 3	Arena OIT REBOUNDS DEF 1 10 3 1	TOT 1 13 6 2	AST 1 2 4 1	PF 4 2 4	0 1 0	1 1 2	0 1 3	7 17 9 9
etroit onnecticut 3AME 2 – S UN ales cWilliams-Franklin obo ouglas Johnson	P F C G	44 31 EIMBE MIN 35 37 31	29 32 R 7, 200 FGM-A 3-8 8-16 4-9 3-7	73 63 D3 – SU 3PM-A 0-2 0-2 1-4 1-4	Officials: Site: Mohe Attendand IN VS. FTM-A 1-2 1-1 0-0 2-2	Matt Bolan egan Sun / ce: 7,101 DETR(OFF 0 3 3 1	Arena OIT REBOUNDS DEF 1 10 3 1 2 1 2 1	TOT 1 13 6 2 3 1	AST 1 2 4	PF 4 2 4 4 5 2	0 1 0 2	1 1 2 1	0 1 3 0 0 0	7 17 9 9 16 5
etroit onnecticut 3AME 2 – S UN ales ales des Verwilliams-Franklin obo ouglas Johnson yekolf	P F C G	44 31 EMBE 35 37 31 33 37 37 31 33 37	29 32 R 7, 200 FGM-A 3-8 8-16 4-9 3-7 5-12	73 63 D3 – SU 3PM-A 0-2 0-2 1-4 1-4 1-4 4-7	Officials: Site: Mohe Attendand IN VS. FTM-A 1-2 1-1 0-0 2-2 2-2 2-2	Matt Bolai egan Sun J ce: 7,101 DETR 0 OFF 0 3 3 1 1	Arena OIT REBOUNDS DEF 1 10 3 1 2	TOT 1 13 6 2 3	AST 1 2 4 1 5	PF 4 2 4 4 5	0 1 0 2 3	1 1 2 1 1	0 1 3 0 0	7 17 9 9 16
etroit onnecticut 3AME 2 – S UN ales CWVIIIams-Franklin obo ouglas Johnson tyekoff almer	P F C G	44 31 EMBE 35 37 31 33 37 37 13 6	29 32 R 7, 200 FGM-A 3-8 8-16 4-9 3-7 5-12 2-3	73 63 39M-A 0-2 0-2 1-4 1-4 4-7 0-1	Officials: Site: Mohe Attendand IN VS. FTM-A 1-2 1-1 0-0 2-2 2-2 1-2	Matt Bola egan Sun / ce: 7,101 DETR OFF 0 3 3 1 1 0	Arena OIT REBOUNDS DEF 1 10 3 1 2 1 2 1	TOT 1 13 6 2 3 1	AST 1 2 4 1 5 2	PF 4 2 4 4 5 2	0 1 0 2 3 0	1 1 2 1 1 0	0 1 3 0 0 0	7 17 9 9 16 5 6
etroit onnecticut GAME 2 - S CUN ales leWilliams-Franklin obo ouglas . Johnson kyckoff almer lack	P F C G	44 31 EMBE MIN 35 37 31 33 37 13	29 32 R 7, 200 FGM-A 3-7 5-12 2-3 3-3	73 63 39M-A 0-2 0-2 1-4 1-4 4-7 0-1 0-0	Officials: Site: Moha Attendand IN VS. FTM-A 1-2 1-1 0-0 2-2 2-2 1-2 0-0	Matt Bolai egan Sun J ce: 7,101 DETR 0 OFF 0 3 3 1 1 1 0 0 0	Arena OIT REBOUNDS DEF 1 10 3 1 2 1 2 1 0	TOT 1 13 6 2 3 1 0	AST 1 2 4 1 5 2 1	PF 4 2 4 4 5 2 3	0 1 0 2 3 0 0	1 1 2 1 1 0 1	0 1 3 0 0 0 0	7 17 9 9 16 5
etroit onnecticut CAME 2 – S UN ales LeWilliams-Franklin obo Lohnson yckolf almer alack icks	P F C G	44 31 EMBE 35 37 31 33 37 13 36 6 3	29 32 R 7, 200 FGM-A 3-8 8-16 4-9 3-7 5-12 2-3 3-3 1-2	73 63 D3 – SU 3PM-A 0-2 0-2 1-4 1-4 1-4 4-7 0-1 0-0 0-0	Officials: Site: Moha Attendance IN VS. FTM-A 1-2 1-1 0-0 2-2 2-2 1-2 0-0 0-0 0-0	Matt Bolai egan Sun / ce: 7,101 DETR OFF 0 3 3 1 1 1 0 0 0 0	Arena OIT REBOUNDS DEF 1 10 3 1 2 1 2 1 0 0 0	TOT 1 13 6 2 3 1 0 0	AST 1 2 4 1 5 2 1 0	PF 4 2 4 4 5 2 3 0	0 1 0 2 3 0 0 0	1 2 1 1 0 1 0	0 1 3 0 0 0 0 0 0	7 17 9 9 16 5 6 2
etroit onnecticut SAME 2 – S UN ales Owiliams-Franklin obo puglas Johnson Janker almer lack icks Johnson	P F C G	44 31 EMBE 35 37 31 33 37 13 6 3 5	29 32 R 7, 200 FGM-A 3-8 8-16 4-9 3-7 5-12 2-3 3-3 1-2	73 63 D3 – SU 3PM-A 0-2 0-2 1-4 1-4 1-4 4-7 0-1 0-0 0-0	Officials: Site: Moha Attendance IN VS. FTM-A 1-2 1-1 0-0 2-2 2-2 1-2 0-0 0-0 0-0	Matt Bolai egan Sun / ce: 7,101 DETR OFF 0 3 3 1 1 1 0 0 0 0	Arena OIT REBOUNDS DEF 1 10 3 1 2 1 2 1 0 0 0	TOT 1 13 6 2 3 1 0 0	AST 1 2 4 1 5 2 1 0	PF 4 2 4 4 5 2 3 0	0 1 0 2 3 0 0 0	1 2 1 1 0 1 0	0 1 3 0 0 0 0 0 0	7 17 9 9 16 5 6 2
etroit onnecticut 3AME 2 – \$ UN ales leWilliams-Franklin obo ouglas Johnson joksoff lack icks Johnson oleman	P F C G	44 31 EMBE MIN 35 37 31 33 37 13 6 3 5 DNP	29 32 R 7, 200 FGM-A 3-8 8-16 4-9 3-7 5-12 2-3 3-3 1-2	73 63 D3 – SU 3PM-A 0-2 0-2 1-4 1-4 1-4 4-7 0-1 0-0 0-0	Officials: Site: Moha Attendance IN VS. FTM-A 1-2 1-1 0-0 2-2 2-2 1-2 0-0 0-0 0-0	Matt Bolai egan Sun / ce: 7,101 DETR OFF 0 3 3 1 1 1 0 0 0 0	Arena OIT REBOUNDS DEF 1 10 3 1 2 1 2 1 0 0 0	TOT 1 13 6 2 3 1 0 0	AST 1 2 4 1 5 2 1 0	PF 4 2 4 4 5 2 3 0	0 1 0 2 3 0 0 0	1 2 1 1 0 1 0	0 1 3 0 0 0 0 0 0	7 17 9 9 16 5 6 2
etroit onnecticut 3AME 2 – \$ UN ales leWilliams-Franklin obo ouglas Johnson joksoff lack icks Johnson oleman	P F C G	44 31 EMBE 35 37 31 33 37 13 6 3 5 DNP DNP	29 32 R 7, 200 FGM-A 3-8 8-16 4-9 3-7 5-12 2-3 3-3 1-2 1-1	73 63 39M-A 0-2 0-2 1-4 1-4 1-4 4-7 0-1 0-0 0-0 0-0 0-0	Officials: Site: Moha Attendand IN VS. FTM-A 1-2 1-1 0-0 2-2 2-2 1-2 0-0 0-0 0-0 0-0 0-0	Matt Bolai egan Sun <i>J</i> se: 7,101 DETR 0 0 0 0 0 0 0 0 0 8	Arena DIT REBOUNDS DEF 1 10 3 1 2 1 0 0 0 0 1 8	TOT 1 13 6 2 3 1 0 0 0	AST 1 2 4 1 5 2 1 0 0	PF 4 2 4 4 5 2 3 0 0	0 1 2 3 0 0 0 0	1 2 1 0 1 0 1	0 1 3 0 0 0 0 0	7 17 9 9 16 5 6 2 2
etroit onnecticut 3 AME 2 - 5 3 AME 2 - 5 3	P F C G	44 31 EMBE 35 37 31 33 37 13 6 3 5 DNP DNP	29 32 R 7, 200 FGM-A 3-8 8-16 4-9 3-7 5-12 2-3 3-3 1-2 1-1	73 63 39M-A 0-2 0-2 1-4 1-4 1-4 4-7 0-1 0-0 0-0 0-0 0-0	Officials: Site: Moha Attendand IN VS. FTM-A 1-2 1-1 0-0 2-2 2-2 1-2 0-0 0-0 0-0 0-0 0-0	Matt Bolai egan Sun <i>J</i> se: 7,101 DETR 0 0 0 0 0 0 0 0 0 8	Arena DIT REBOUNDS DEF 1 10 3 1 2 1 0 0 0 0	TOT 1 13 6 2 3 1 0 0 0	AST 1 2 4 1 5 2 1 0 0	PF 4 2 4 4 5 2 3 0 0	0 1 2 3 0 0 0 0	1 2 1 0 1 0 1	0 1 3 0 0 0 0 0	7 17 9 9 16 5 6 2 2
etroit onnecticut 3AME 2 – 5 UN ales eles UN ouglas Johnson oyckoff almer lack icks Johnson oleman OTALS HOCK	P F C G G	44 31 EMBE 35 37 31 33 37 31 33 37 31 33 37 31 33 37 31 33 37 31 33 37 31 32 37 32 37 31 32 37 32 37 31 32 37 31 32 37 31 32 37 32 37 31 32 37 32 37 31 32 37 32 31 32 37 32 37 31 33 32 33 32 33 32 33 32 33 33 33 33 33	29 32 FGM-A 3-8 8-16 4-9 5-12 2-3 3-3 1-2 1-1 30-61	73 63 39M-A 0-2 0-2 1-4 4-7 0-1 0-0 0-0 0-0 0-0 6-20	0fficials: Site: Moha Attendance IN VS. FTM-A 1-2 1-1 0-0 2-2 2-2 1-2 0-0 0-0 0-0 0-0 0-0 0-0 7-9	Matt Bolai egan Sun J se: 7,101 DET'R OFF 0 3 3 1 1 0 0 0 0 0 0 8 8	Arena DIT REBOUNDS DEF 1 1 0 3 1 2 1 0 0 0 0 18 REBOUNDS DEF	TOT 1 13 6 2 3 1 0 0 0 2 26	AST 1 2 4 1 5 2 1 0 0 0 16 AST	PF 4 2 4 4 5 2 3 0 0 0 24 PF	0 1 0 2 3 0 0 0 0 0 0 0 0	1 2 1 1 0 1 0 1 8	0 1 3 0 0 0 0 0 0 0 4	7 17 9 9 16 5 6 2 2 73 73
etroit onnecticut 3AME 2 - 5 UN ales Johnson obu ouglas Johnson oleman oTALS HOCK ash	P F C G G F	44 31 EMBE 35 37 33 33 37 33 37 33 37 33 37 33 37 20 200 MIN 37	29 32 R 7, 200 FGM-A 3-8 8-16 4-9 3-7 5-12 2-3 3-3 1-2 1-1 30-61 FGM-A 6-13	73 63 39 – SU 39M-A 0-2 0-2 1-4 1-4 1-4 1-4 4-7 0-1 0-0 0-0 0-0 6-20 39M-A 1-1	0fficials: Site: Mohr Attendand IN VS. FTM-A 1-2 1-1 0-0 0-2 2-2 2-2 1-2 0-0 0-0 0-0 0-0 0-0 0-0 7-9 FTM-A 7-9	Matt Bolai ggan Sun / se: 7,101 DETR 0 FFF 0 3 3 1 1 0 0 0 0 0 0 0 8 8	Arena OIT REBOUNDS DEF 1 10 3 1 10 3 1 2 1 0 0 0 0 0 0 0 18 REBOUNDS DEF 2	TOT 1 13 6 2 3 1 0 0 0 0 26 TOT 10	AST 1 2 4 1 5 2 1 0 0 16 AST 6	PF 4 2 4 4 5 2 3 0 0 24 PF 2	0 1 0 2 3 0 0 0 0 0 0 0 0 0 0 0 0 0 0 5 5 7 1	1 1 2 1 1 0 1 0 1 8 8 70 4	0 1 3 0 0 0 0 0 0 0 0 4 BS 0	7 17 9 9 16 5 6 2 2 2 73 73
etroit onnecticut 3 AME 2 – 5 3 AME 2 – 5 3	P F C G G F F	44 31 EMBE 35 37 31 33 37 13 6 5 DNP 200 MIN 37 28	29 32 R 7, 200 FGM-A 3-8 8-16 4-9 3-7 5-12 2-3 3-3 3-3 1-1 2-3 3-3 1-1 30-61 FGM-A 6-13 6-13	73 63 3 - SU 3PM-A 0-2 0-2 1-4 1-4 1-4 4-7 0-1 0-0 0-0 0-0 0-0 6-20 3PM-A 1-1 0-0	Officials: Site: Mohr Attendand IN VS. FTM-A 1-2 1-1 0-0 2-2 2-2 1-2 0-0 0-0 0-0 0-0 7-9 FTM-A 7-9 5-7	Matt Bolai agan Sun J se: 7,101 DETR OFF 0 3 3 1 1 0 0 0 0 0 8 8 0FF 8 5	Arena OIT REBOUNDS DEF 1 10 3 1 2 1 0 0 0 0 18 REBOUNDS DEF 2 9	TOT 1 13 6 2 3 1 0 0 0 26 TOT 10 14	AST 1 2 4 1 5 2 1 0 0 0 16 AST 6 1	PF 4 2 4 4 5 2 3 0 0 0 0 24 PF 2 3	0 1 0 2 3 0 0 0 0 0 0 0 0 0 0 0 0 0 0 0 0 0	1 1 2 1 1 0 1 0 1 8 8 TO 4 1	0 1 3 0 0 0 0 0 0 0 0 0 4 BS 0 0	7 17 9 9 16 5 6 2 2 73 73 PTS 20 17
etroit onnecticut SAME 2 - S UN ales Johnson Johnson Johnson Johnson Johnson Johnson OTALS HOCK ash rd Iey	P F C G G F F F C	44 31 EMBE MIN 35 37 31 33 37 37 31 6 3 3 5 DNP DNP 200 200 8 MIN 37 28 31	29 32 R 7, 200 FGM-A 3-8 8-16 4-9 3-7 5-12 2-3 3-3 1-2 1-1 30-61 FGM-A 6-13 6-13 2-11	73 63 D3 - SU 3PM-A 0-2 0-2 1-4 1-4 4-7 0-1 0-0 0-0 0-0 0-0 6-20 3PM-A 1-1 0-0	Officials: Site: Mohr Attendance IN VS. FTM-A 1-2 1-1 1-1 0-0 2-2 2-2 1-2 0-0 0-0 0-0 0-0 0-0 0-0 0-0 0-0 7-9 FTM-A 7-9 5-7 2-3	Matt Bolai agan Sun / ce: 7,101 DETR 0 5 7,101 DETR 0 3 3 1 1 0 0 0 0 0 0 0 0 8 8 0 0 0 0 0 0 0 0	Arena OIT REBOUNDS DEF 1 10 3 1 10 3 1 2 1 0 0 0 0 0 0 0 18 REBOUNDS DEF 2	TOT 1 13 6 2 3 1 0 0 0 0 26 TOT 10 14 5	AST 1 2 4 1 5 2 1 0 0 16 AST 6 1 1	PF 4 2 4 5 2 3 0 0 0 0 24 PF 2 3 2	0 1 0 2 3 3 0 0 0 0 0 0 0 0 0 0 0 0 0 0 0 0	1 1 2 1 1 0 1 0 1 1 8 8 70 4 1 3	0 1 3 0 0 0 0 0 0 0 0 0 0 4 BS 0 0 2	7 17 9 9 16 5 6 2 2 73 PTS 20 17 6
etroit onnecticut 3AME 2 - 1 3AME 2 - 1 3 3 3 4 4 4 4 5 4 4 4 4 5 4 4 4 4 4 4 4 4	P F C G G F F C G	44 31 EMBE: MIN 35 37 31 33 33 37 13 6 3 3 5 DNP DNP 200 MIN 37 28 31 32	29 32 R 7, 200 FGM-A 3-8 8-16 4-9 3-7 2-3 3-3 3-3 1-2 1-1 30-61 FGM-A 6-13 6-13 6-13 2-11 9	73 63 3 - SU 3PM-A 0-2 1-4 1-4 4-7 0-1 0-0 0-0 0-0 6-20 3PM-A 1-1 0-0 0-0 4-6	Officials: Site: Mohr Attendand IN VS. FTM-A 1-2 1-1 0-0 2-2 1-2 0-0 0-0 0-0 0-0 0-0 7-9 FTM-A 7-9 5-7 2-3 1-2	Matt Bolan gan Sun J ce: 7,101 DETR OFF 0 3 1 1 0 0 0 0 0 0 8 OFF 8 5 3 0	Arena OIT REBOUNDS DEF 1 10 3 1 2 1 0 0 0 0 18 REBOUNDS DEF 2 9 2 1	TOT 1 1 3 6 2 3 1 0 0 0 26 TOT 10 14 5 1	AST 1 2 4 1 5 2 1 0 0 0 16 AST 6 1 3 3	PF 4 2 4 4 5 2 3 0 0 0 24 PF 2 3 2 2 3	0 1 0 2 3 0 0 0 0 0 0 0 0 0 0 0 0 0 0 0 0 0	1 1 2 1 1 0 1 0 1 0 1 1 8 70 4 1 3 1	0 1 3 0 0 0 0 0 0 0 0 4 BS 0 0 0 2 0	7 17 9 9 16 5 6 2 2 2 73 PTS 20 17 6 17
etroit onnecticut SAME 2 – S Johnson Johnson Johnson Johnson Johnson Johnson OTALS HOCK Ash ash ord Johnson OTALS	P F C G G F F F C	44 31 EIMBE: MIN 35 37 31 33 37 31 33 37 31 33 37 31 33 37 31 35 5 DNP DNP 200 EXP 20 EXP 200 EX 20 EX 20 EX 200 EX 20 EX EX 20 EX EX 20 EX 20 EX EX 20 EX EX EX EX EX EX EX EX EX EX EX EX EX	29 32 R 7, 200 FGM-A 3-8 8-8 4-9 3-7 5-12 2-3 3 1-2 1-1 30-61 FGM-A 6-13 6-13 6-13 6-13 6-13 6-13 6-13	73 63 D3 - SU 3PM-A 0-2 0-2 1-4 1-4 4-7 0-1 0-0 0-0 0-0 6-20 3PM-A 1-1 0-0 0-0 6-20	Officials: Site: Mohr Attendand IN VS. FTM-A 1-2 1-2 1-2 1-2 2-2 2-2 2-2 1-2 0-0 0-0 0-0 0-0 0-0 0-0 7-9 FTM-A 7-9 5-7 2-3 1-2	Matt Bolar gan Sun / ce: 7,101 DETR OFF 0 3 1 1 0 0 0 0 0 0 0 8 8 0 0 0 0 0 0 0 0 0	Arena OIT REBOUNDS DEF 1 10 3 1 2 1 0 0 0 0 18 REBOUNDS DEF 2 9 2 1 2 1 2 1 2 1 0 0 0 0 0 0 1 2 1 0 0 0 0 0 0 0 0 0 0 0 0 0	TOT 1 13 6 2 3 1 0 0 0 0 26 TOT 10 14 5 1 4	AST 1 2 4 1 5 2 1 0 0 16 AST 6 1 3 5 5	PF 4 2 4 4 5 2 3 0 0 24 PF 2 3 2 3 2 3 2	0 1 0 2 3 0 0 0 0 0 0 0 0 0 0 0 0 0 0 0 0 0	1 1 2 1 1 0 1 0 1 8 **********************************	0 1 3 0 0 0 0 0 0 0 4 BS 0 0 2 0 0 0	7 17 9 9 16 5 6 2 2 73 73 PTS 20 17 6 17 8
etroit onnecticut 3AME 2 - 5 3AME 2 - 5	P F C G G F F C G	44 31 EMBE: MIN 35 37 31 33 37 33 33 37 33 33 37 33 33 37 28 0NP DNP 200 MIN 37 28 31 32 28 31 32 28 31 32 28 31 32 28 31 32 28 31 32 28 31 32 32 32 31 33 37 31 33 33 33 33 33 33 33 33 33 33 33 33	29 32 R 7, 200 FGM-A 3-8 8-16 4-9 3-7 2-3 3-3 1-2 1-1 30-61 FGM-A 6-13 6-13 6-13 2-11 6-9 3-10 2-5	73 63 D3 - SU 3PM-A 0-2 0-2 1-4 1-4 4-7 0-1 0-0 0-0 0-0 0-0 6-20 3PM-A 1-1 0-0 4-6 1-4 1-2	Officials: Site: Mohr Attendand IN VS. FTM-A 1-2 1-1 0-0 2-2 2-2 1-2 0-0 0-0 0-0 0-0 0-0 0-0 0-0 0-0 0-0 0	Matt Bolan ggan Sun / ce: 7,101 DETR 0 0 0 0 0 0 0 0 0 0 0 0 0	Arena DIT REBOUNDS DEF 1 1 0 0 0 0 18 REBOUNDS DEF 2 9 2 1 2 1 2 1 2 1 0 0 0 0 0 0 1 1 1 0 0 0 0 0 0 0 0 0 0 0 0 0	TOT 1 13 6 2 3 1 0 0 0 26 TOT 10 14 5 1 4 2 3 X X X X X X X X	AST 1 2 4 1 5 2 1 0 0 0 16 AST 6 1 3 5 2	PF 4 2 4 4 5 2 3 0 0 0 24 PF 2 3 2 2 3 2 2 2	0 1 0 2 3 0 0 0 0 0 0 6 ST 1 1 0 0 0 1 0 0 0 0 0 0 0 0 0 0 0 0 0	1 1 2 1 1 0 1 0 1 8 8 70 4 1 3 1 1 2	0 1 3 0 0 0 0 0 0 4 BS 0 2 0 0 0 0 0 0 0 0 0 0 0 0 0	7 17 9 9 16 5 6 2 2 73 PTS 20 17 6 17 6 17 8 6
etroit onnecticut 3AME 2 - 1 3AME 1 - 1	P F C G G F F C G	44 31 MIN 35 37 31 33 37 31 33 37 31 33 37 35 5 DNP DNP 200 MIN 37 200 MIN 32 200 MIN 32 200	29 32 R 7, 200 F6M-A 3-8 8-16 4-9 3-3 7 5-12 2-3 3-3 1-2 1-1 30-61 F6M-A 6-13 2-11 6-9 3-100 2-5	73 63 39M-A 0-2 1-4 4-7 0-1 1-4 4-7 0-1 0-0 0-0 0-0 6-20 3PM-A 1-1 0-0 0-0 0-0 6-20 3PM-A 0-2 3PM-A 0-2 1-4 4-7 0-1 3PM-A 0-2 1-4 4-7 0-1 0-0 0-0 0-0 0-0 0-0 0-0 0-0	Officials: Site: Moh Attendance IN VS. FTM-A 1-2 1-1 0-0 2-2 2-2 1-2 1-2 2-2 1-2 0-0 0-0 0-0 0-0 0-0 0-0 0-0 0-0 0-0 0	Matt Bolan ggan Sun A ce: 7,101 DETR OFF 0 3 3 1 1 0 0 0 0 0 0 0 8 B OFF 8 5 3 0 0 2 1 2	Arena OIT REBOUNDS DEF 1 10 3 1 2 1 0 0 0 0 0 18 REBOUNDS DEF 2 9 2 2 1 2 1 2 1 0 0	TOT 1 13 6 2 3 1 0 0 0 0 26 TOT 10 14 5 1 4 2 2 2	AST 1 2 4 1 5 2 1 0 0 16 AST 6 1 1 3 5 2 0 0	PF 4 2 4 4 5 5 2 3 0 0 0 24 PF 2 3 2 3 2 2 3 2 2 1	0 1 0 2 3 0 0 0 0 0 0 0 0 0 0 5 5 1 1 0 0 1 0 0 1 0 0 0 0	1 1 2 1 1 0 1 0 1 8 **********************************	0 1 3 0 0 0 0 0 0 0 4 BS 0 0 0 2 0 0 0 0 0 0	7 17 9 9 16 5 6 2 2 2 73 73 73 73
etroit onnecticut 3AME 2 - 5 UN ales des des des des des des des d	P F C G G F F C G	44 31 EIM BE: MIN 35 37 31 33 37 37 37 37 37 28 0NP DNP 200 MIN 37 28 81 37 37 28 21 19 1	29 32 R 7, 200 FGM-A 3-8 8-8 8-10 4-9 3-7 5-12 2-3 3-3 1-2 1-1 30-61 FGM-A 6-13 6-13 6-13 6-13 6-13 6-13 6-13 6-13	73 63 D3 - SU 3PM-A 0-2 0-2 1-4 4-7 0-1 0-0 0-0 0-0 0-0 6-20 3PM-A 1-1 0-0 0-0 6-20 3PM-A 1-1 0-0 0-0 0-0 1-4 1-4 1-4 1-2 0-1	Officials: Site: Mohr Attendand IN VS. FTM-A 1-2 1-2 1-2 2-2 2-2 1-2 0-0 0-0 0-0 0-0 0-0 7-9 FTM-A 7-9 5-7 2-3 1-2 1-2 1-2 1-2 1-2 1-2 1-2 1-2 1-2 1-2	Matt Bolan ggan Sun A ce: 7,101 DETR OFF 0 3 3 1 1 0 0 0 0 0 8 S S S S S S S S	Arena DIT REBOUNDS DEF 1 10 3 1 2 1 0 0 0 0 18 REBOUNDS DEF 2 9 2 1 2 1 0 0 0 0 0 0 0 0 0 0 0 0 0	TOT 1 1 3 6 2 3 1 0 0 0 0 2 6 TOT 10 14 5 1 4 2 2 0 0 0 0 0 0 0 0 0 0 0 0 0	AST 1 2 4 1 5 2 1 0 0 0 16 AST 6 1 3 5 2 0 0 0 0 0 0 0 0 0 0 0 0 0	PF 4 2 4 4 5 2 3 0 0 24 PF 2 3 2 3 2 2 1 0	0 1 0 2 3 0 0 0 0 0 6 ST 1 1 0 0 1 0 1 0 1 0 0 0 0 0 0 0 0 0 0 0 0 0	1 1 2 1 1 0 1 0 1 1 8 8 TO 4 1 3 1 1 2 0 0	0 1 3 0 0 0 0 0 0 0 0 0 0 0 0 0	7 17 9 9 16 5 6 2 2 2 73 PTS 20 17 6 17 8 6 5 0
etroit onnecticut 3AME 2 - 5 3AME 2 - 5	P F C G G F F C G	44 31 MIN 35 37 31 33 37 31 33 37 31 33 37 31 35 5 DNP 200 MIN 37 28 31 28 31 28 31 28 31 28 31 31 37 37 37 37 31 37 31 31 37 37 31 37 37 31 31 37 37 31 31 37 37 31 31 37 37 37 31 37 37 37 31 37 37 37 37 37 31 37 37 37 37 37 37 37 37 37 37 37 37 37	29 32 R 7, 200 F6M-A 3-8 8-16 4-9 3-3 7 5-12 2-3 3-3 1-2 1-1 30-61 F6M-A 6-13 2-11 6-9 3-100 2-5	73 63 39M-A 0-2 1-4 4-7 0-1 1-4 4-7 0-1 0-0 0-0 0-0 6-20 3PM-A 1-1 0-0 0-0 0-0 6-20 3PM-A 0-2 3PM-A 0-2 1-4 4-7 0-1 3PM-A 0-2 1-4 4-7 0-1 0-0 0-0 0-0 0-0 0-2 1-4 4-7 0-1 0-0 0-0 0-0 0-0 0-0 0-0 0-0	Officials: Site: Moh Attendance IN VS. FTM-A 1-2 1-1 0-0 2-2 2-2 1-2 1-2 2-2 1-2 0-0 0-0 0-0 0-0 0-0 0-0 0-0 0-0 0-0 0	Matt Bolan ggan Sun A ce: 7,101 DETR OFF 0 3 3 1 1 0 0 0 0 0 0 0 8 B OFF 8 5 3 0 0 2 1 2	Arena OIT REBOUNDS DEF 1 10 3 1 2 1 0 0 0 0 0 18 REBOUNDS DEF 2 9 2 2 1 2 1 2 1 0 0	TOT 1 13 6 2 3 1 0 0 0 0 26 TOT 10 14 5 1 4 2 2 2	AST 1 2 4 1 5 2 1 0 0 16 AST 6 1 1 3 5 2 0 0	PF 4 2 4 4 5 5 2 3 0 0 0 24 PF 2 3 2 3 2 2 3 2 2 1	0 1 0 2 3 0 0 0 0 0 0 0 0 0 0 5 5 1 1 0 0 1 0 0 1 0 0 0 0	1 1 2 1 1 0 1 0 1 8 **********************************	0 1 3 0 0 0 0 0 0 0 4 BS 0 0 0 2 0 0 0 0 0 0	7 17 9 9 16 5 6 2 2 2 73 73 73 73
letroit onnecticut GAME 2 - 5 SUN ales letwiliams-Franklin obo bouglas Lohnson yekoff alamer alamer Jack Lohnson of thus SHOCK SHOCK ash ord tiley Johnson of thus SHOCK aris ambert homas	P F C G G F F C G	44 31 EIM BE: MIN 35 37 31 33 37 31 33 37 31 33 37 31 33 37 31 35 5 DNP DNP 200 EX 20 EX 20 EX 20 EX 20 EX 20 EX EX 20 EX EX EX 20 EX 20 EX 20 EX 20 EX 20 EX 20 EX 20 EX 20 EX 20 EX EX EX EX EX EX EX EX EX EX EX EX EX	29 32 R 7, 200 FGM-A 3-8 8-8 8-10 4-9 3-7 5-12 2-3 3-3 1-2 1-1 30-61 FGM-A 6-13 6-13 6-13 6-13 6-13 6-13 6-13 6-13	73 63 D3 - SU 3PM-A 0-2 0-2 1-4 4-7 0-1 0-0 0-0 0-0 0-0 6-20 3PM-A 1-1 0-0 0-0 6-20 3PM-A 1-1 0-0 0-0 0-0 1-4 1-4 1-4 1-2 0-1	Officials: Site: Mohr Attendand IN VS. FTM-A 1-2 1-2 1-2 2-2 2-2 1-2 0-0 0-0 0-0 0-0 0-0 7-9 FTM-A 7-9 5-7 2-3 1-2 1-2 1-2 1-2 1-2 1-2 1-2 1-2 1-2 1-2	Matt Bolan ggan Sun A ce: 7,101 DETR OFF 0 3 3 1 1 0 0 0 0 0 8 S S S S S S S S	Arena DIT REBOUNDS DEF 1 10 3 1 2 1 0 0 0 0 18 REBOUNDS DEF 2 9 2 1 2 1 0 0 0 0 0 0 0 0 0 0 0 0 0	TOT 1 1 3 6 2 3 1 0 0 0 0 2 6 TOT 10 14 5 1 4 2 2 0 0 0 0 0 0 0 0 0 0 0 0 0	AST 1 2 4 1 5 2 1 0 0 0 16 AST 6 1 3 5 2 0 0 0 0 0 0 0 0 0 0 0 0 0	PF 4 2 4 4 5 2 3 0 0 24 PF 2 3 2 3 2 2 1 0	0 1 0 2 3 0 0 0 0 0 6 ST 1 1 0 0 1 0 1 0 1 0 0 0 0 0 0 0 0 0 0 0 0 0	1 1 2 1 1 0 1 0 1 1 8 8 TO 4 1 3 1 1 2 0 0	0 1 3 0 0 0 0 0 0 0 0 0 0 0 0 0	7 17 9 9 16 5 6 2 2 2 73 PTS 20 17 6 17 8 6 5 0
ietroit onnecticut GAIME 2 – 5 GAIME 2 – 5	P F C G G F F C G	44 31 MIN 35 37 31 33 37 31 33 37 31 33 37 31 35 5 DNP 200 MIN 37 28 31 28 31 28 31 28 31 28 31 31 37 37 37 37 31 37 31 31 37 37 31 37 37 31 31 37 37 31 31 37 37 31 31 37 37 37 31 37 37 37 31 37 37 37 37 37 31 37 37 37 37 37 37 37 37 37 37 37 37 37	29 32 R 7, 200 FGM-A 3-8 8-8 8-10 4-9 3-7 5-12 2-3 3-3 1-2 1-1 30-61 FGM-A 6-13 6-13 6-13 6-13 6-13 6-13 6-13 6-13	73 63 D3 - SU 3PM-A 0-2 0-2 1-4 4-7 0-1 0-0 0-0 0-0 0-0 6-20 3PM-A 1-1 0-0 0-0 6-20 3PM-A 1-1 0-0 0-0 0-0 1-4 1-4 1-4 1-2 0-1	Officials: Site: Mohr Attendand IN VS. FTM-A 1-2 1-2 1-2 2-2 2-2 1-2 0-0 0-0 0-0 0-0 0-0 7-9 FTM-A 7-9 5-7 2-3 1-2 1-2 1-2 1-2 1-2 1-2 1-2 1-2 1-2 1-2	Matt Bolan ggan Sun A ce: 7,101 DETR OFF 0 3 3 1 1 0 0 0 0 0 8 S S S S S S S S	Arena DIT REBOUNDS DEF 1 10 3 1 2 1 0 0 0 0 18 REBOUNDS DEF 2 9 2 1 2 1 0 0 0 0 0 0 0 0 0 0 0 0 0	TOT 1 1 3 6 2 3 1 0 0 0 0 2 6 TOT 10 14 5 1 4 2 2 0 0 0 0 0 0 0 0 0 0 0 0 0	AST 1 2 4 1 5 2 1 0 0 0 16 AST 6 1 3 5 2 0 0 0 0 0 0 0 0 0 0 0 0 0	PF 4 2 4 4 5 2 3 0 0 24 PF 2 3 2 3 2 2 1 0	0 1 0 2 3 0 0 0 0 0 6 ST 1 1 0 0 1 0 1 0 1 0 0 0 0 0 0 0 0 0 0 0 0 0	1 1 2 1 1 0 1 0 1 1 8 8 TO 4 1 3 1 1 2 0 0	0 1 3 0 0 0 0 0 0 0 0 0 0 0 0 0	7 17 9 9 16 5 6 2 2 2 73 PTS 20 17 6 17 8 6 5 0

SCORE BY HALF	1	2	Total	Te
Connecticut	37	36	73	Of
Detroit	48	31	79	Sit

Technicals: None Officials: Sally Bell, Tina Napier, Barb Smith Site: Palace of Auburn Hills Attendance: 13,635

*Most Recent ConnecticutSun.com

2010 Media Guide | 102

.AYOFF RECORDS

Ľ

2003 EASTERN CONFERENCE SEMIFINALS - SUN VS. CHARLOTTE STING

				F	ield goa	LS	3	-POINT I	FG	FR	EE THRO	WS	R	EBOUND	S								
PLAYER	G	GS	MIN	FG	FGA	PCT	FG	FGA	PCT	FT	FTA	PCT	OFF	DEF	TOT	AST	PF	DQ	STL	TO	BLK	PTS	AVG
McWilliams-Frank	2	2	62	12	19	.632	1	1	1.000	11	11	1.000	6	7	13	2	4	0	2	2	0	36	18.0
S. Johnson	2	2	59	6	13	.462	1	3	.333	10	14	.714	1	5	6	9	4	0	3	9	1	23	11.5
Douglas	2	2	62	7	18	.389	2	4	.500	4	5	.800	0	3	3	7	4	0	0	0	1	20	10.0
Sales	2	2	63	8	17	.471	0	1	.000	2	6	.333	1	6	7	8	6	0	5	4	3	18	9.0
A. Johnson	2	0	35	5	6	.833	0	1	.000	0	0	_	0	4	4	4	2	0	1	0	0	10	5.0
Palmer	2	0	33	5	8	.625	0	1	.000	0	0	_	1	7	8	2	4	0	0	1	0	10	5.0
Wyckoff	2	2	55	3	10	.300	1	5	.200	2	2	1.000	3	6	9	1	6	0	1	2	1	9	4.5
Black	2	0	21	3	7	.429	0	0	_	0	0	_	1	1	2	1	2	0	1	0	0	6	3.0
Hicks	2	0	10	2	5	.400	0	0	_	0	0	_	1	1	2	0	4	0	0	0	0	4	2.0
SUN	2	400	51	103	.495	5	16	.313	29	38	.763	14	40	54	34	36	0	13	18	6	136	68.0	
STING	2	400	44	112	.393	13	31	.419	27	34	.794	21	31	52	28	40	1	12	22	7	128	64.0	

																	— CA	REER HIG	iHS —		
		-	— SINGL	E-GAME	HIGHS —					— AVER	AGE PER	GAME —	-			(C	=SET, T=	TIED TH	S SEASO	N)	
PLAYER	MIN	REB	AST	ST	TO	BL	PTS	MIN	REB	AST	STL	TO	BLK	PTS	FG	FGA	FT	FTA	REB	AST	PTS
McWilliams-Frank	33	9	2	1	1	0	20	31.0	6.5	1.0	1.00	1.0	0.00	18.0	8	17	6C	6C	13	2T	20C
S. Johnson	32	3	8	2	5	1	15	29.5	3.0	4.5	1.50	4.5	0.50	11.5	5	12	6C	10C	9	8C	16
Douglas	34	2	5	0	0	1	13	31.0	1.5	3.5	0.00	0.0	0.50	10.0	5C	10C	2T	3C	5	5C	13C
Sales	33	5	4	4	2	2	11	31.5	3.5	4.0	2.50	2.0	1.50	9.0	7	15	10	10	5T	4T	22
A. Johnson	22	2	2	1	0	0	10	17.5	2.0	2.0	0.50	0.0	0.00	5.0	8	21	3	4	3	4	17
Palmer	18	5	1	0	1	0	6	16.5	4.0	1.0	0.00	0.5	0.00	5.0	5	11	2	3	9	2	13
Wyckoff	33	6	1	1	2	1	9	27.5	4.5	0.5	0.50	1.0	0.50	4.5	3C	6C	2C	2T	6C	2	9C
Black	13	1	1	1	0	0	6	10.5	1.0	0.5	0.50	0.0	0.00	3.0	3T	8	0T	OT	8	5	6T
Hicks	7	1	0	0	0	0	2	5.0	1.0	0.0	0.00	0.0	0.00	2.0	2	4C	OT	OT	4	1	4
SUN	200	30	17	9	10	3	68	200.0	27.0	17.0	6.50	9.0	3.00	68.0	30	61	18	24C	30C	17C	73
OPPONENTS	200	27	16	7	14	4	66	200.0	26.0	14.0	6.00	11.0	3.50	64.0	30	65	18	27	39	24	79

							REBOUNDS							
STING	Р	MIN	FGM-A	3PM-A	FTM-A	OFF	DEF	TOT	AST	PF	ST	TO	BS	PTS
nis	F	30	0-3	0-1	4-4	1	5	6	0	3	1	2	1	4
easter	F	27	4-9	3-5	1-2	1	3	4	1	2	0	0	0	12
Sutton-Brown	С	15	2-6	0-0	0-0	1	1	2	0	3	0	1	1	4
Staley	G	33	5-11	3-5	2-5	1	2	3	5	3	3	2	0	15
Stinson	G	29	4-10	1-2	2-2	1	4	5	5	1	1	2	0	- 11
Brown	-	20	3-4	0-0	0-0	Ō	1	1	2	3	2	0	0	6
ewis		18	3-5	1-1	2-2	i	1	2	1	Ō	ō	0	0	9
Viller		13	1-6	0-2	0-0	0	0	0	1	0	0	1	0	2
VicKiver		8	0-0	0-0	0-0	ı 1	ŏ	ĩ	Ô	ĩ	Ő	Ô	ĩ	õ
Smith-Taylor		4	0-0	0-0	0-0	1	0	1	1	0	0	0	0	Ō
Brumfield		3	1-1	0-0	1-2	Ô	ŏ	Ō	Ô	õ	Ő	õ	ŏ	3
TOTALS		200	23-55	8-16	12-17	8	17	25	16	16	ž	8	3	66
							REBOUNDS							
SUN	Р	MIN	FGM-A	3PM-A	FTM-A	OFF	DEF	TOT	AST	PF	ST	то	BS	PTS
	r													
Nyckoff	1	22 30	0-4	0-2	0-0	2	4	6	1 4	2	1	0 2	1	0
Sales	r	30	5-8	0-1	1-2	0	2	2	4	1	1	2	2	11
McWilliams-	С	33	7-11	1-1	5-5	4	5	9	2	2	1	1	0	20
Franklin													-	
S. Johnson	G	27	2-5	0-2	4-4	0	3	3	1	1	1	4	0	8
Douglas	G	28	2-10	1-3	2-3	0	1	1	5	0	0	0	0	7
Palmer		18	2-2	0-0	0-0	0	5	5	1	2	0	1	0	4
A. Johnson		22	5-6	0-1	0-0	0	2	2	2	1	0	0	0	10
Hicks		7	1-4	0-0	0-0	1	0	1	0	1	0	0	0	2
Black		13	3-5	0-0	0-0	1	0	1	1	2	0	0	0	6
Coleman		DNP												
obo		DNP												
TOTALS		200	27-55	2-10	12-14	8	22	30	17	12	4	8	3	68
		200					22	30	17	12	4	0	3	
RE BY HALF		1		tal	Technica									
harlotte		33	33	66	Officials.	Zach Zarh	a, Michael	Prico Tom	Mauor					

Connecticut 28 40

68 Site: Mohegan Sun Arena Attendance: 4,266

GAME 2 - AUGUST 30, 2003 - SUN VS. CHARLOTTE REBOUNDS SUN FGM-A 3PM-A FTM-A OFF DEF TOT AST PF ST TO BS PTS MIN Wyckoff 33 3-6 1-3 2-2 0 9 2 0 2 1-4 6-6 6-10 2-2 0-0 33 29 32 34 3-9 5-8 4-8 0-0 0-0 1-1 1-1 Sales 16 15 13 McWilliams-Franklin S. Johnson Douglas 5-8 1-1 0-0 Hicks 3 0-0 0-0 0-0 Black 0-2 0-0 0-0 0-0 A. Johnson 13 Palmer 15 DNP DNP 3-6 0-1 Coleman Lobo TOTALS 200 24-48 3-6 17-24 24 17 24 10 68 6 18 9 3 REBOUNDS STING MIN FGM-A 3PM-A FTM-A OFF DEF TOT AST PF ST TO BS PTS Ρ Enis 28 4-7 1-2 2-2 11 36 26 25 35 2-2 1-2 0-0 7-7 3-11 0-3 Feaster 1-5 0-0 Brown С Staley 1-6 1-3 2-5 G G 0 Stinson 8-18 25 0-0 0-0 0-0 0-0 Smith-Taylor 1-1 0-0 3 0-1 1-3 0-1 3-4 0-2 0-0 3-4 0-0 Sutton-Brown 17 Lewis 11 Brumfield Δ Miller 10 0-0 0-0 0-0 0-0 0 5 McKiver TOTALS 200 21-57 5-15 15-17 13 62 12 24 14 14 27 5 4

SCORE BY HALF 1 2 40 28 23 39

Connecticut

Charlotte

Total 68 62

Technicals: None Officials: Lisa Mattingly, Bonita Spence, Roy Gulbeyan Site: Charlotte Coliseum Attendance: 6,066



*Most Recent ConnecticutSun.com

PLAYER	G	MIN	FGM-A	PCT	3FGM-A	PCT	FTM-A	PCT	OFF	DEF	TOT	AST	PF	ST	TO	BS	PTS	AVG
McWilliams	3	107	18-38	.474	0-2	.000	7-9	.778	6	17	23	5	8	2	5	3	43	14.3
A. Johnson	3	111	14-42	.333	3-10	.300	3-4	.750	3	1	4	8	7	1	7	1	34	11.3
Sales	3	106	15-31	.484	3-10	.300	0-2	.000	1	8	9	4	9	3	8	0	33	11.0
Dos Santos	3	82	8-16	.500	0-0	_	2-2	1.000	3	5	8	3	9	2	5	7	18	6.0
S. Johnson	3	119	6-27	.222	2-13	.154	4-8	.500	4	17	21	14	9	5	7	2	18	6.0
Wait	2	11	2-3	.667	2-3	.667	0-0	_	0	1	1	1	4	0	1	0	6	3.0
McGhee	3	37	1-7	.143	0-0	_	3-3	1.000	4	1	5	1	3	4	3	0	5	1.7
Roland	3	26	0-5	.000	0-1	.000	2-2	1.000	1	3	4	1	0	1	0	1	2	0.7
Smith	1	1	0-0	-	0-0	_	0-0	_	0	0	0	0	0	0	0	0	0	0.0
MIRACLE	3	600	64-169	.379	10-39	.256	21-30	.700	22	53	75	37	49	18	36	14	159	53.0
ROCKERS	3	600	76-179	.425	12-47	.255	26-42	.619	36	70	106	54	45	21	38	4	190	63.3

			Sing	le Game I	Highs					Aver	age Per G	lame				C	areer Hig	hs (C=Se	.t)	
PLAYER	MIN	REB	AST	ST	TO	BS	PTS	MIN	REB	AST	ST	TO	BS	PTS	FG	FGA	FT	REB	AST	PTS
McWilliams	38	10	2	1	2	2	16	35.7	7.7	1.7	0.67	1.7	1.00	14.3	7c	17c	4c	10c	2c	16c
A. Johnson	37	3	4	1	4	1	17	37.0	1.3	2.7	0.33	2.3	0.33	11.3	8c	21c	3c	3c	4c	17c
Sales	38	4	4	1	4	0	15	35.3	3.0	1.3	1.00	3.0	0.00	11.0	7c	13c	0c	4c	4c	15c
Dos Santos	38	4	2	1	3	4	12	27.3	2.7	1.0	0.67	1.7	2.33	6.0	6c	8c	2c	4c	2c	12c
S. Johnson	40	9	7	2	4	1	7	39.7	7.0	4.7	1.67	2.3	0.67	6.0	2c	10c	3c	9c	7c	7c
Wait	7	1	1	0	1	0	3	5.5	0.5	0.5	0.00	0.5	0.00	3.0	1c	2c	0c	1c	1c	3c
McGhee	15	3	1	2	3	0	3	12.3	0.3	1.7	1.33	1.0	0.00	1.7	1c	3c	2c	3c	1c	3c
Roland	15	2	1	1	0	1	2	8.7	0.3	1.3	0.33	0.0	0.33	0.7	0c	4c	2c	2c	1c	2c
Smith	1	0	0	0	0	0	0	1.0	0.0	0.0	0.00	0.0	0.00	0.0	0c	0c	0c	0c	0c	0c
MIRACLE	200	25	16	7	18	5	62	200.0	25.0	12.3	6.00	13.0	4.67	53.0	26c	61c	9c	25c	16c	62c
OPPONENTS	200	39	24	9	15	3	72	200.0	35.3	18.0	7.00	12.7	1.33	63.0	30c	62c	11c	39c	24c	72c

							REBOUNDS	5						
ROCKERS	Ρ	MIN	FGM-A	3PM-A	FTM-A	OFF	DEF	TOT	AST	PF	ST	TO	BS	PTS
Hall	F	8	0-2	0-2	0-0	1	1	2	0	2	0	0	0	0
Brown	F	27	3-8	0-0	2-2	6	Ō	6	4	2	3	6	Ō	8
Melvin	Ċ	32	6-8	0-0	2-4	ž	ž	4	3	3	õ	ŏ	ı î	14
McConnell-Serio	Ğ	24	1-4	0-3	0-0	õ	2	ż	3	1	ő	ŏ	Ô	2
Jones	Ğ	35	8-24	1-4	1-2	ž	Ā	6	Ő	2	1	ž	Ő	18
Andrade	u	25	2-5	0-1	0-0	ō	5	5	Ő	ō	1	2	Ő	10
Wauters		21	2-5	0-1	0-0	Ö	5	5	Ő	0	1	2	ő	1
Darling		16	1-3	1-2	2-2	1	1	2	1	1	2	1	Ö	5
Bader		10	0-3	0-1	0-0	0 0	0	ő	0	0	0	0	Ö	Ő
Barnes		DNP	0-3	0-1	0-0	U	U	U	U	U	U	0	U	U
Johns		DNP												
			~ ~ ~		7.40	40	4.0			4.0		40		
TOTALS		200	23-62	2-14	7-10	13	18	31	13	13	8	12	1	55
							REBOUNDS							
CUN			FGM-A	-	FTM 4	055			ACT	55	67	70	DC.	DTC
SUN	P	MIN		3PM-A	FTM-A	OFF	DEF	TOT	AST	PF	ST	TO	BS	PTS
Sales	F	38	7-13	1-4	0-2	0	2	2	0	3	1	3	0	15
McWilliams	F	34	7-7	0-0	2-2	2	8	10	2	1	0	2	2	16
Dos Santos	С	38	6-8	0-0	0-0	2	2	4	1	3	1	3	2	12
A. Johnson	G	37	4-9	2-4	3-4	0	0	0	4	2	0	4	0	13
S. Johnson	G	40	2-9	1-3	1-2	0	8	8	5	3	2	2	1	6
McGhee		8	0-3	0-0	0-0	0	0	0	0	2	1	0	0	0
Roland		5	0-1	0-0	0-0	0	1	1	0	0	1	0	0	0
Hamzova		DNP												
Hicks		DNP												
Smith		DNP												
Wait		DNP												
TOTALS		200	26-50	4-11	6-10	4	21	25	12	14	6	14	5	62
		200	20.00		0.0						•		~	
SCORE BY HALF		1	2 To	otal	Technical	Is. None								
Cleveland		29	26	55			Michael	andaraan	Darb Cm:+L					
							, Michael H	enuerson,	Dain Smitt	I				
Orlando		28	34	62	Site: TD V	Vatorhous	o (`ontro							

							REBOUNDS							
UN lewilliams os Santos Johnson Johnson lochee Joland Mait mith amzova licks OTALS	P F C G	MIN 34 38 26 37 39 15 6 4 1 DNP DNP 200	FGM-A 2-5 7-17 1-4 8-21 2-10 1-2 0-0 1-2 0-0 1-2 0-0 22-61	3PM-A 1-1 0-1 0-0 1-5 1-5 1-5 0-0 0-0 1-2 0-0 4-14	FTM-A 0-0 1-2 2-2 0-0 0-1 1-1 2-2 0-0 0-0 0-0 6-8	0FF 0 1 0 1 3 3 0 0 0 0	DEF 3 4 1 0 6 0 2 1 0 17	TOT 3 5 1 9 3 2 1 0 25	AST 4 1 0 2 7 1 0 1 0 1 0 16	PF 3 3 2 4 0 0 1 0	ST 1 1 1 0 2 2 0 0 0 0 7	TO 2 2 0 1 1 0 0 0 0 0 0	BS 0 4 0 0 0 0 0 0	PTS 5 15 4 17 5 3 2 3 0 54
UTALS		200	22-01	4-14	0-0	0	REBOUNDS	ZJ	10	10	1	0	4	J4
DCKERS ndrade rown leconnell-Serio nes arling /auters all ader ader sames OTALS	P F C G G	MIN 28 28 35 25 36 26 13 4 3 1 1 200	FGM-A 1-4 5-8 4-12 1-9 6-13 5-9 1-2 0-1 0-0 0-0 0-0 23-58	3PM-A 0-0 0-1 1-8 2-3 3-5 0-0 0-0 0-0 0-0 0-0 0-0 0-0 6-17	FTM-A 2-3 2-2 4-5 0-0 1-2 2-2 0-0 0-0 0-0 0-0 0-0 0-0 0-0 11-14	OFF 2 4 5 0 3 0 0 0 0 0 0 1 4	DEF 3 5 5 4 3 2 0 0 0 0 25	TOT 5 9 10 4 6 3 2 0 0 0 0 0 0 0 3 9 3 9	AST 4 2 6 2 1 0 0 0 0 0 0 17	PF 4 5 3 0 2 0 0 1 0 0 1 1 5 5 5 5 5 5 5 5 5 5	ST 0 2 0 1 0 1 0 0 0 0 0 4	TO 2 1 1 2 1 0 0 0 0 0 9 9	BS 0 0 0 0 0 0 0 0 0 0 0 0 0 0 0 0 0 0 0	PTS 4 12 12 3 15 15 2 0 0 0 0 63
CORE BY HALF rlando leveland GAME 3 – J		1 15 36 ST 15	27	54 63	Officials: Site: Guno Attendanc	Patty Bro Arena Se: 9,755	s (Dan Hughe derick, Pat Fr	aher, Gar	ry Zielinski					
UN	Р	MIN	FGM-A	3PM-A	FTM-A	OFF	REBOUNDS DEF	TOT	AST	PF	ST	то	BS	PTS
low ales low low Johnson Johnson Iochee Joland Jait Jait Jait Jait Jait Jait Jait Jait	F F C G G	34 35 18 37 40 14 15 7 DNP DNP DNP	6-13 4-14 1-4 2-12 2-8 0-2 0-4 1-1	1-5 0-1 0-0 0-1 0-5 0-0 0-1 1-1	0-0 4-5 0-0 0-0 3-5 2-2 0-0 0-0	1 3 1 2 1 1 1 0	3 5 2 1 3 1 0 0	4 8 3 4 2 1 0	ASI 0 2 2 2 2 2 0 1 0	3 4 3 2 1 0 3	1 1 0 1 1 1 0 0	3 1 2 2 4 3 0 1	0 1 1 1 1 0 1 0	13 12 2 4 7 2 0 3
OTALS		200	16-58	2-14	9-12	10	15	25	9	19	5	16	5	43
OCKERS	Р	MIN	FGM-A	3PM-A	FTM-A	OFF	REBOUNDS DEF	TOT	AST	PF	ST	то	BS	PTS
ndrade rown lelvin lcConnell-Serio ones arling /auters all ader ohns arnes OTALS	F F C G G	30 24 27 20 28 17 25 19 4 3 3 200	3-7 5-8 2-2 2-7 3-9 2-6 5-7 4-8 0-0 3-3 1-2 30-59	0-1 0-0 2-6 1-2 1-4 0-1 0-1 0-1 0-0 0-0 0-1 4-16	1-2 0-0 2-2 0-0 0-1 2-6 2-4 0-0 0-1 1-2 0-0 8-18	0 2 1 0 1 0 1 3 0 1 0 9	1 4 5 1 6 2 2 4 0 1 1 1 2 7	1 6 1 7 2 3 7 0 2 1 36	2 0 3 7 4 3 1 1 0 1 2 24	3 2 3 0 2 3 2 1 1 0 0 0 17	1 3 2 0 3 0 0 0 0 0 0 0 0 0 0 9	3 4 2 1 1 2 0 0 0 0 0 15	0 0 1 0 0 1 1 1 0 0 0 3	7 10 6 7 7 12 8 0 7 2 72

72 Site: Guid Area Attendance: 9,528 2



OPPONENT

DREAM TEAM DIRECTORY

Owner: Kathy Betty President & COO: Toby Wyman General Manager & Head Coach: Marynell Meadors Assistant Coaches: Fred Williams, Carol Ross and Sue Panek Athletic Trainer: Kim Moseley Director of Media Relations: Tonya Alleyne



QUICK FACTS

Arena: Phillips Arena (10,039) Radio: 1230 WFOM/1340 WALR TV: Comcast Sports Southeast (CSS) www.atlantadream.net

OFFICE

225 Peachtree Street NW Suite 2400 Atlanta, GA 30303 Tel: 404-604-6400 Fax: 404-954-6666 Ticket Information: 877-977-7729

Marynell Meadors

ATLANTA DREAM

2009 SEASON SERIES (1-3) CONNECTICUT SUN VS. ATLANTA

PLAYER	G-GS	MIN	FG-FGA	PCT	3FG-FGA	PCT	FT-FTA	PCT	OFF	DEF	TOT	AST	PF-DQ	STL	то	BLK	PTS	AVG	HI
Jones	3-3	94	20-47	.426	0-2	.000	4-7	.571	5	16	21	8	11-0	3	8	0	44	14.7	24
Gruda	2-2	51	8-22	.364	0-0		9-11	.818	3	9	12	1	5-0	1	3	1	25	12.5	16
Whalen	4-4	111	12-34	.353	1-9	.111	20-24	.833	6	13	19	13	5-0	5	10	1	45	11.3	16
White	3-1	60	12-27	.444	4-13	.308	3-4	.750	3	8	11	5	6-0	5	5	1	31	10.3	14
Phillips	4-3	96	10-31	.323	5-18	.278	7-8	.875	5	6	11	4	10-0	8	6	0	32	8.0	17
Jekabsone-	2-1	40	5-15	.333	1-4	.250	4-4	1.000	2	4	6	2	6-0	0	3	0	15	7.5	13
Zogota																			
Gardin	4-4	82	7-21	.333	0-4	.000	10-17	.588	6	15	21	6	7-0	5	6	4	24	6.0	10
Holt	1-0	20	2-6	.333	0-0		2-2	1.000	0	4	4	1	2-0	1	1	0	6	6.0	6
Brown	4-0	57	7-20	.350	2-9	.222	3-3	1.000	0	9	9	6	5-0	5	4	1	19	4.8	11
Turner	2-0	37	2-12	.167	1-7	.143	3-3	1.000	1	2	3	4	2-0	0	2	0	8	4.0	5
Black	3-1	48	3-10	.300	0-0		3-3	1.000	7	11	18	0	6-0	2	6	2	9	3.0	5
Ervin	2-0	18	3-4	.750	0-0		0-0		1	1	2	0	2-0	0	1	0	6	3.0	4
Whitmore	4-1	83	3-26	.115	0-3	.000	3-5	.600	5	4	9	5	3-0	5	4	0	9	2.3	4
Cirone	1-0	4	1-3	.333	0-2	.000	0-1	.000	0	0	0	1	0-0	0	0	0	2	2.0	2
SUN	4	800	95-278	.342	14-71	.197	71-92	.772	44	102	146	56	70-0	40	60	10	275	68.8	82
DREAM	4	800	112-257	.436	11-40	.275	60-72	.833	31	126	157	69	81-0	36	75	13	295	73.8	88

2009 SEASON SERIES (3-1) ATLANTA DREAM VS. CONNECTICUT

PLAYER	G-GS	MIN	FG-FGA	PCT	3FG-FGA	PCT	FT-FTA	PCT	OFF	DEF	TOT	AST	PF-DQ	STL	TO	BLK	PTS	AVG	HI
Holdsclaw	3-3	92	16-42	.381	2-5	.400	7-9	.778	0	12	12	3	7-0	5	9	2	41	13.7	19
Lyttle	4-4	109	22-41	.537	0-0		10-10	1.000	3	29	32	10	10-0	5	12	3	54	13.5	20
de Souza	4-4	107	19-35	.543	0-0		11-16	.688	13	30	43	5	10-0	6	9	5	49	12.3	15
Castro	4-4	102	17-45	.378	3-12	.250	4-5	.800	2	7	9	8	11-0	8	6	0	41	10.3	16
Marques																			
McCoughtry	4-1	59	12-26	.462	1-4	.250	9-9	1.000	4	4	8	7	4-0	7	6	0	34	8.5	18
Lehning	4-1	86	7-14	.500	2-6	.333	5-5	1.000	0	9	9	16	2-0	1	6	0	21	5.3	15
Miller	4-1	63	5-16	.313	2-4	.500	7-7	1.000	1	8	9	7	7-0	1	6	0	19	4.8	6
Price (TOT)	4-0	66	6-13	.462	0-0		4-12	.333	7	10	17	6	5-0	0	5	0	16	4.0	7
Price (ATL)	1-0	11	2-3	.667	0-0		1-2	.500	1	2	3	0	2-0	0	1	0	5	5.0	5
Snow	4-0	57	6-13	.462	0-0		4-4	1.000	1	16	17	3	12-0	0	5	1	16	4.0	6
Latta	2-0	15	2-7	.286	1-3	.333	0-0		0	1	1	1	1-0	2	2	0	5	2.5	5
Lacy	4-0	42	3-10	.300	0-3	.000	1-2	.500	5	5	10	1	6-0	0	4	2	7	1.8	4
Teasley	2-2	51	1-5	.200	0-3	.000	0-0		0	2	2	8	8-0	1	2	0	2	1.0	2
Young	1-0	6	0-0		0-0		1-3	.333	1	1	2	0	1-0	0	2	0	1	1.0	1
DREAM	4	800	112-257	.436	11-40	.275	60-72	.833	31	126	157	69	81-0	36	75	13	295	73.8	88
SUN	4	800	95-278	.342	14-71	.197	71-92	.772	44	102	146	56	70-0	40	60	10	275	68.8	82

SKY TEAM DIRECTORY

Owner: Michael Alter President & CEO: Margaret Stender General Manager & Head Coach: Steven Key Assistant Coaches: Stephanie White and Mike Mitchell Athletic Trainer: Nick Rubel Manager of Media and Web-Based Communications: Matt Kurnick



QUICK FACTS Arena: Allstate Arena (7,000) Radio: WVON

TV: WTTW, WCIU www.chicagosky.com

OFFICE

20 W. Kinzie St. Suite 1010 Chicago, IL 60610 Tel: 312-828-9550 Fax: 312-828-9979 Ticket Information: 877-329-9622

CHICAGO SKY

2009 SEASON SERIES (1-2) CONNECTICUT SUN VS. CHICAGO

PLAYER White	G-GS 2-0	MIN 42	FG-FGA 10-20	PCT .500	3FG-FGA 7-14	PCT .500	FT-FTA 2-4	PCT .500	OFF 2	DEF 6	тот 8	AST 8	PF-DQ 2-0	STL	TO 5	BLK 0	PTS 29	AVG 14.5	HI 16
Jones	3-3	84	21-43	.488	1-2	.500	0-0	.000	3	15	18	2	8-0	1	10	2	43	14.3	17
		23	4-9			.667			1	10		-	1-0	0	10	-	43		
Jekabsone- Zogota	1-0	23	4-9	.444	4-6	.007	0-0			I	2	6	1-0	U	1	0	12	12.0	12
Whitmore	2-0	46	8-16	.500	2-4	.500	6-6	1.000	3	2	5	3	5-0	1	1	1	24	12.0	16
Brown	3-0	54	8-16	.500	4-9	.444	5-6	.833	2	7	9	9	3-0	1	2	0	25	8.3	10
Gardin	3-3	54	8-20	.400	3-9	.333	4-4	1.000	4	10	14	9	5-0	2	3	0	23	7.7	12
Phillips	3-3	66	9-18	.500	1-8	.125	4-4	1.000	4	5	9	11	4-0	4	4	0	23	7.7	13
Gruda	1-1	21	3-7	.429	0-0		1-2	.500	0	3	3	0	3-0	2	4	1	7	7.0	7
Black	3-2	54	6-12	.500	0-0		3-4	.750	3	4	7	0	9-1	2	2	4	15	5.0	7
Turner	2-0	43	3-10	.300	2-7	.286	2-3	.667	2	2	4	6	2-0	3	0	0	10	5.0	7
Whalen	3-3	74	5-15	.333	1-5	.200	2-2	1.000	0	5	5	16	7-0	8	4	0	13	4.3	6
Ervin	2-0	16	4-6	.667	0-0		0-2	.000	1	3	4	0	2-0	0	1	0	8	4.0	8
Holt	1-0	15	2-5	.400	0-0		0-0		0	3	3	1	3-0	0	1	0	4	4.0	4
Cirone	1-0	8	0-1	.000	0-0		2-2	1.000	0	1	1	1	2-0	0	0	0	2	2.0	2
SUN	3	600	91-198	.460	25-64	.391	31-39	.795	25	67	92	72	56-1	24	38	8	238	79.3	91
SKY	3	600	85-189	.450	19-47	.404	34-51	.667	29	75	104	47	51-0	24	47	8	223	74.3	84

2009 SEASON SERIES (2-1) CHICAGO SKY VS. CONNECTICUT

'O BLK PTS AV	G HI
5 0 50 16	.7 25
7 2 28 9	3 23
4 0 27 9	0 11
9 0 26 8	7 17
2 1 20 6	7 11
1 0 19 6	3 14
4 0 17 5	7 11
52144	78
4 0 11 3	77
3 3 7 2	33
3 1 3 1	53
1 0 4 1	32
2011	01
7 8 223 74	.3 84
8 8 238 79	.3 91
5 7 4 9 2 1 4 5 4 3 3 1 2 7	$ \begin{smallmatrix} 0 & 50 & 16 \\ 2 & 28 & 9, \\ 0 & 27 & 9, \\ 0 & 26 & 8, \\ 1 & 20 & 6, \\ 0 & 19 & 6, \\ 0 & 17 & 5, \\ 2 & 14 & 4, \\ 0 & 11 & 3, \\ 3 & 7 & 2, \\ 1 & 3 & 1, \\ 0 & 4 & 1, \\ 0 & 1 & 1, \\ 1 & 8 & 223 & 74 \\ \end{smallmatrix} $

OPPONENT

FEVER TEAM DIRECTORY

Owners: Herb Simon Chief Operating Officer and General Manager: Kelly Krauskopf Head Coach: Lin Dunn Assistant Coach: Gary Kloppenburg Athletic Trainer: Craig Stull Director of Media Relations: Kevin Messenger



OFFICE

QUICK FACTS

Radio: 1070 The Fan

TV: Fox Sports Indiana

www.feverbasketball.com

125 S. Pennsylvania Street Indianapolis, IN 46204 Tel: 317-917-2500 Fax: 317-917-2599 Ticket Information: 877-WNBA-TIX

Arena: Conseco Fieldhouse (9,643)

SPARKS TEAM DIRECTORY

Owners: Carla Christofferson and Katherine Goodman Vice President and General Manager: Penny Toler Head Coach: Jennifer Gillom Assistant Coach: Steve Smith Athletic Trainer: Courtney Watson Director of Communications: Alayne Ingram



Jennifer Gillom

LOS ANGELES SPARKS

2009 SEASON SERIES (1-1) CONNECTICUT SUN VS. LOS ANGELES

PLAYER Jones	G-GS 1-1	MIN 35	FG-FGA 9-17	PCT .529	3FG-FGA 0-2	PCT .000	FT-FTA 6-6	PCT 1.000	0FF	DEF 4	TOT 4	AST 5	PF-DQ 1-0	STL 1	TO 2	BLK 0	PTS 24	AVG 24.0	HI 24
Jekabsone-	2-1	45	11-23	.478	5-9	.556	1-1	1.000	0	4	4	3	3-0	0	3	0	28	14.0	21
Zogota Gruda	2-2	61	12-31	.387	0-0		2-3	.667	7	6	13	3	5-0	3	3	3	26	13.0	14
White	2-1	43	10-22	.455	6-12	.500	0-0		3	3	6	2	5-0	2	2	2	26	13.0	20
Phillips	1-1	30	4-8	.500	2-5	.400	1-1	1.000	0	4	4	1	1-0	5	2	0	11	11.0	11
Whalen	2-2	58	7-16	.438	1-3	.333	5-6	.833	4	2	6	14	6-0	4	1	0	20	10.0	15
Gardin	2-1	39	3-8	.375	2-3	.667	3-4	.750	1	5	6	3	5-0	0	2	1	11	5.5	6
Holt	2-1	37	3-13	.231	2-7	.286	3-4	.750	3	4	7	6	1-0	0	1	0	11	5.5	8
Whitmore	1-0	12	2-6	.333	0-3	.000	0-1	.000	1	3	4	0	0-0	0	0	0	4	4.0	4
Black	2-0	19	0-1	.000	0-0		2-2	1.000	3	3	6	1	3-0	0	3	1	2	1.0	2
Brown	2-0	22	0-5	.000	0-3	.000	0-0		1	1	2	0	1-0	1	2	1	0	0.0	0
SUN	2	400	61-150	.407	18-47	.383	23-28	.821	23	39	62	38	31-0	16	22	8	163	81.5	82
SPARKS	2	400	62-140	.443	9-24	.375	29-33	.879	23	52	75	37	31-0	11	35	13	162	81.0	91

QUICK FACTS

www.lasparks.com

OFFICE

Radio: KTLK AM 1150

888 S. Figueroa St. #2010

Los Angeles, CA 90017

Tel: 213-929-1300

Fax: 213-929-1325

Arena: STAPLES Center (13,141)

TV: Fox Sports West, FSN Prime Ticket

Ticket Information: 877-44-SPARKS

2009 SEASON SERIES (1-1) LOS ANGELES SPARKS VS. CONNECTICUT

PLAYER	G-GS	MIN	FG-FGA	PCT	3FG-FGA	PCT	FT-FTA	PCT	OFF	DEF	TOT	AST	PF-DQ	STL	TO	BLK	PTS	AVG	HI
Thompson	2-2	70	10-26	.385	5-9	.556	7-8	.875	3	12	15	5	4-0	0	3	4	32	16.0	21
Milton-Jones	s 2-2	67	13-25	.520	2-4	.500	2-4	.500	0	7	7	7	6-0	3	5	1	30	15.0	19
Lennox	2-0	48	10-23	.435	1-6	.167	5-5	1.000	7	10	17	6	4-0	2	8	2	26	13.0	17
Parker	2-2	53	9-19	.474	0-0		5-6	.833	4	11	15	6	1-0	2	2	4	23	11.5	20
Leslie	1-1	22	4-11	.364	0-0		0-0		2	6	8	2	2-0	1	2	2	8	8.0	8
Ferdinand-	2-1	20	5-8	.625	0-0		4-4	1.000	1	1	2	2	3-0	1	2	0	14	7.0	12
Harris																			
Wisdom-	2-0	21	5-7	.714	1-1	1.000	0-0		3	2	5	1	2-0	0	3	0	11	5.5	6
Hylton																			
Harrower	1-0	16	2-2	1.000	0-0		0-0		0	0	0	1	1-0	0	3	0	4	4.0	4
Hayden	1-0	13	1-3	.333	0-0		2-2	1.000	2	0	2	0	3-0	0	1	0	4	4.0	4
Quinn	2-1	45	2-12	.167	0-3	.000	4-4	1.000	1	2	3	6	3-0	2	2	0	8	4.0	4
Bobbitt	2-1	25	1-4	.250	0-1	.000	0-0		0	1	1	1	2-0	0	3	0	2	1.0	2
SPARKS	2	400	62-140	.443	9-24	.375	29-33	.879	23	52	75	37	31-0	11	35	13	162	81.0	91
SUN	2	400	61-150	.407	18-47	.383	23-28	.821	23	39	62	38	31-0	16	22	8	163	81.5	82

INDIANA FEVER

2009 SEASON SERIES (2-2) CONNECTICUT SUN VS. INDIANA

PLAYER	G-GS	MIN	FG-FGA	PCT	3FG-FGA	PCT	FT-FTA	PCT	OFF	DEF	TOT	AST	PF-DQ	STL	TO	BLK	PTS	AVG	HI
Gruda	3-3	111	22-33	.667	0-0		7-15	.467	11	13	24	10	8-0	4	13	5	51	17.0	22
Jones	3-3	91	17-33	.515	0-2	.000	9-14	.643	3	11	14	8	12-1	5	8	2	43	14.3	21
Whalen	4-4	104	14-38	.368	3-11	.273	8-8	1.000	2	12	14	14	10-0	4	8	1	39	9.8	15
Phillips	4-3	112	9-30	.300	4-19	.211	9-12	.750	3	7	10	11	10-0	5	5	1	31	7.8	11
Holt	3-3	56	5-14	.357	3-9	.333	9-10	.900	1	12	13	8	4-0	3	2	1	22	7.3	9
Gardin	4-2	72	10-20	.500	0-4	.000	9-18	.500	6	12	18	5	6-0	3	6	1	29	7.3	23
Jekabsone-	4-1	83	11-26	.423	3-9	.333	1-1	1.000	3	15	18	5	12-1	3	10	0	26	6.5	10
Zogota																			
White	4-0	73	8-21	.381	4-12	.333	4-4	1.000	3	2	5	7	12-0	3	5	0	24	6.0	11
Whitmore	2-0	33	3-11	.273	1-2	.500	2-5	.400	1	4	5	2	4-0	0	3	0	9	4.5	8
Brown	4-0	47	6-11	.545	2-5	.400	2-2	1.000	1	6	7	8	7-0	2	8	0	16	4.0	8
Black	4-1	39	3-11	.273	0-0		2-4	.500	5	8	13	0	3-0	2	2	3	8	2.0	4
Ervin	1-0	5	1-1	1.000	0-0		0-0		0	1	1	0	0-0	0	0	0	2	2.0	2
SUN	4	825	109-249	.438	20-73	.274	62-93	.667	39	103	142	78	88-2	34	73	14	300	75.0	95
FEVER	4	825	100-253	.395	20-59	.339	87-105	.829	38	91	129	56	90-0	39	66	15	307	76.8	94

2009 SEASON SERIES (2-2) INDIANA FEVER VS. CONNECTICUT

PLAYER	G-GS	MIN	FG-FGA	PCT	3FG-FGA	PCT	FT-FTA	PCT	OFF	DEF	TOT	AST	PF-DQ	STL	TO	BLK	PTS	AVG	HI	
Douglas	3-3	98	20-48	.417	7-20	.350	14-18	.778	3	10	13	9	6-0	2	3	1	61	20.3	32	
Catchings	4-4	115	13-39	.333	3-8	.375	22-26	.846	7	16	23	12	12-0	7	6	1	51	12.8	23	
Sutton-Brown	2-2	54	7-14	.500	0-0		6-8	.750	2	15	17	0	5-0	1	5	7	20	10.0	14	
Hoffman	4-4	103	12-27	.444	3-5	.600	10-11	.909	6	15	21	3	13-0	5	10	2	37	9.3	15	
Dixon	4-0	66	11-24	.458	0-0		5-5	1.000	2	4	6	4	8-0	1	4	0	27	6.8	13	
Moore	4-2	84	10-18	.556	0-0		5-8	.625	6	7	13	1	14-0	5	9	1	25	6.3	12	
Bevilaqua	4-4	105	7-23	.304	3-10	.300	4-5	.800	1	6	7	10	6-0	6	6	1	21	5.3	8	
January	4-1	78	5-18	.278	1-8	.125	10-11	.909	3	5	8	8	7-0	5	10	0	21	5.3	7	
Murphy	4-0	44	4-19	.211	0-5	.000	10-12	.833	3	4	7	2	7-0	2	0	0	18	4.5	13	
Davenport	4-0	51	8-17	.471	0-0		1-1	1.000	3	8	11	0	7-0	5	8	2	17	4.3	13	
Wirth	3-0	29	3-6	.500	3-3	1.000	0-0		2	1	3	7	5-0	0	1	0	9	3.0	9	
FEVER	4	825	100-253	.395	20-59	.339	87-105	.829	38	91	129	56	90-0	39	66	15	307	76.8	94	
SUN	4	825	109-249	.438	20-73	.274	62-93	.667	39	103	142	78	88-2	34	73	14	300	75.0	95	

OPPONENT

LYNX TEAM DIRECTORY

Owner: Glen Taylor Executive Vice President: Roger Griffith Head Coach: Cheryl Reeve Assistant Coach: Jim Petersen Athletic Trainer: Chuck Barta Public Relations Coordinator: Aaron Seehusen



QUICK FACTS

Arena: Target Center (9,181) Radio: KLCI 106.1 FM TV: Fox Sports North www.lynxbasketball.com

OFFICE

600 First Avenue North Minneapolis, MN 55403 Tel: 612-673-1600 Fax: 612-673-8407 Ticket Information: 612-673-8400

Cheryl Reeve

MINNESOTA LYNX

2009 SEASON SERIES (1-1) CONNECTICUT SUN VS. MINNESOTA

PLAYER	G-GS	MIN	FG-FGA	PCT	3FG-FGA	PCT	FT-FTA	PCT	OFF	DEF	тот	AST	PF-DQ	STL	то	BLK	PTS	AVG	HI
Gruda	2-2	63	19-31	.613	0-0		4-5	.800	8	7	15	4	7-0	1	9	1	42	21.0	21
Whalen	2-2	62	13-21	.619	0-4	.000	10-13	.769	3	8	11	14	7-0	3	4	0	36	18.0	21
Jones	1-1	32	6-13	.462	0-0		4-4	1.000	2	4	6	0	5-0	0	1	0	16	16.0	16
Jekabsone-	2-2	56	9-19	.474	5-10	.500	5-9	.556	0	3	3	7	6-0	1	1	0	28	14.0	15
Zogota																			
White	2-2	53	7-21	.333	3-6	.500	5-6	.833	1	5	6	5	7-0	7	2	2	22	11.0	15
Black	2-0	30	5-10	.500	0-0		6-8	.750	2	6	8	1	4-0	1	0	3	16	8.0	10
Phillips	2-0	31	5-12	.417	1-5	.200	1-1	1.000	0	4	4	3	2-0	0	1	0	12	6.0	7
Gardin	2-1	30	4-8	.500	0-0		3-8	.375	6	0	6	1	2-0	2	1	1	11	5.5	8
Holt	2-0	25	0-6	.000	0-2	.000	3-4	.750	0	1	1	4	3-0	0	0	0	3	1.5	3
Brown	2-0	13	0-2	.000	0-0		0-0		1	0	1	0	0-0	0	0	0	0	0.0	0
Whitmore	1-0	4	0-1	.000	0-0		0-0		1	0	1	0	0-0	0	1	0	0	0.0	0
SUN	2	400	68-144	.472	9-27	.333	41-58	.707	24	38	62	39	43-0	15	20	7	186	93.0	98
LYNX	2	400	66-133	.496	13-39	.333	44-57	.772	22	51	73	35	48-0	13	29	7	189	94.5	95

2009 SEASON SERIES (1-1) MINNESOTA LYNX VS. CONNECTICUT

PLAYER	G-GS	MIN	FG-FGA	PCT	3FG-FGA	PCT	FT-FTA	PCT	OFF	DEF	TOT	AST	PF-DQ	STL	то	BLK	PTS	AVG	HI
Montgomery	2-1	52	15-26	.577	5-10	.500	7-10	.700	3	4	7	7	3-0	0	7	1	42	21.0	24
Wiggins	2-2	57	9-17	.529	3-8	.375	12-14	.857	1	4	5	6	7-0	2	4	0	33	16.5	21
Houston	2-2	48	12-21	.571	1-3	.333	2-6	.333	2	13	15	1	8-0	1	4	0	27	13.5	16
Anosike	2-2	58	6-15	.400	0-0		14-18	.778	6	9	15	4	5-0	7	5	2	26	13.0	19
Humphrey (TOT)	3-0	43	12-22	.545	1-8	.125	6-6	1.000	3	10	13	3	9-0	2	2	0	31	10.3	21
Humphrey (MIN)	2-0	32	10-17	.588	1-6	.167	4-4	1.000	0	8	8	3	7-0	2	1	0	25	12.5	21
Hodges	2-2	71	7-18	.389	3-10	.300	2-2	1.000	2	7	9	5	4-0	0	1	1	19	9.5	10
McCants	2-0	26	4-6	.667	0-0		1-1	1.000	3	2	5	4	5-0	1	1	3	9	4.5	6
Hollingsworth	2-0	22	3-7	.429	0-0		2-2	1.000	4	3	7	0	6-0	0	2	0	8	4.0	4
Miller	2-1	28	0-5	.000	0-2	.000	0-0		0	0	0	4	1-0	0	3	0	0	0.0	0
Montanana	2-0	6	0-1	.000	0-0		0-0		1	1	2	1	2-0	0	1	0	0	0.0	0
LYNX	2	400	66-133	.496	13-39	.333	44-57	.772	22	51	73	35	48-0	13	29	7	189	94.5	95
SUN	2	400	68-144	.472	9-27	.333	41-58	.707	24	38	62	39	43-0	15	20	7	186	93.0	98

LIBERTY TEAM DIRECTORY

Owner: James Dolan President & General Manager: Carol Blazejowski Head Coach: Anne Donovan Assistant Coach: Laurie Byrd Athletic Trainer: Lisa White Coordinator, Communications: Casey Sherman



Anne Donovan

NEW YORK LIBERTY

2009 SEASON SERIES (3-1) CONNECTICUT SUN VS. NEW YORK

PLAYER Gruda Whalen Holt Jekabsone-	G-GS 3-3 4-4 3-0 3-3	MIN 105 131 64 91	FG-FGA 21-50 18-43 14-25 13-31	PCT .420 .419 .560 .419	3FG-FGA 0-0 1-11 3-8 8-18	PCT .091 .375 .444	FT-FTA 1-4 18-21 10-12 7-8	PCT .250 .857 .833 .875	OFF 7 9 4 1	DEF 14 25 6 9	TOT 21 34 10 10	AST 2 19 8 8	PF-DQ 13-1 10-0 5-0 7-0	STL 3 7 1 0	TO 13 7 6 4	BLK 10 0 0	PTS 43 55 41 41	AVG 14.3 13.8 13.7 13.7	HI 24 20 18 23
Zogota White Jones Phillips Turner Gardin Brown Whitmore Black Cirone	3-3 1-1 4-1 1-0 4-4 4-0 4-0 4-0 4-1 1-0	78 27 82 23 92 43 46 54 4	11-29 4-12 11-32 2-9 5-14 5-13 5-17 2-7 0-0	.379 .333 .344 .222 .357 .385 .294 .286	6-18 0-1 7-18 0-6 1-2 4-8 1-3 0-0 0-0	.333 .000 .389 .000 .500 .500 .333 	4-4 2-2 2-3 3-4 8-10 1-2 2-3 0-2 0-0	1.000 1.000 .667 .750 .800 .500 .667 .000	1 3 2 0 7 0 3 6 0	11 3 16 2 12 6 8 9 1	12 6 18 2 19 6 11 15 1	11 1 6 0 4 3 3 1 2	8-1 3-0 6-0 3-0 9-0 1-0 4-0 6-0 0-0	1 2 0 4 1 0 2 0	5 1 7 1 6 0 2 3 0	0 0 0 7 0 0 2 0	32 10 31 7 19 15 13 4 0	10.7 10.0 7.8 7.0 4.8 3.8 3.3 1.0 0.0	15 10 13 7 7 7 11 2 0
Ervin SUN LIBERTY	1-0 4 4	10 850 850	0-2 111-284 105-270	.000 .391 .389	0-0 31-93 25-82	.333 .305	0-0 58-75 61-78	 .773 .782	1 44 32	2 124 111	3 168 143	0 68 60	0-0 75-2 76-2	1 23 28	0 58 56	0 19 15	0 311 296	0.0 77.8 74.0	0 88 85

QUICK FACTS

TV: MSG Network

www.nyliberty.com

Madison Square Garden

Two Pennsylvania Ave. New York, NY 10121-0091

Tel: 212-564-9622

Fax: 212-465-6250

Ticket Information: 212-564-WNBA

OFFICE

Arena: Madison Square Garden (19,763)

2009 SEASON SERIES (1-3) NEW YORK LIBERTY VS. CONNECTICUT

PLAYER	G-GS	MIN	FG-FGA	PCT	3FG-FGA	PCT	FT-FTA	PCT	OFF	DEF	TOT	AST	PF-DQ	STL	TO	BLK	PTS	AVG	HI
Christon	4-4	130	19-49	.388	7-21	.333	21-27	.778	3	15	18	6	13-1	1	2	2	66	16.5	23
McCarville	4-4	123	17-37	.459	1-1	1.000	15-18	.833	10	22	32	10	8-0	3	12	9	50	12.5	22
Carson	4-4	108	15-36	.417	4-11	.364	0-0		4	7	11	5	12-1	5	6	0	34	8.5	16
Kraayeveld	4-4	122	13-35	.371	3-17	.176	4-5	.800	5	24	29	7	8-0	4	9	3	33	8.3	13
Battle	4-0	79	9-18	.500	2-5	.400	10-14	.714	2	10	12	9	8-0	8	5	0	30	7.5	10
Moore	4-3	114	9-32	.281	2-9	.222	2-3	.667	2	13	15	12	3-0	6	11	0	22	5.5	11
Mitchell	4-1	56	7-16	.438	5-11	.455	2-2	1.000	1	4	5	8	4-0	0	1	0	21	5.3	8
Spencer	4-0	23	5-12	.417	1-7	.143	2-2	1.000	1	3	4	0	2-0	0	0	0	13	3.3	5
Vaughn	4-0	58	6-22	.273	0-0		1-3	.333	2	7	9	0	8-0	1	3	1	13	3.3	6
Jackson	4-0	32	4-12	.333	0-0		4-4	1.000	2	6	8	3	6-0	0	4	0	12	3.0	6
Larkins	2-0	5	1-1	1.000	0-0		0-0		0	0	0	0	4-0	0	3	0	2	1.0	2
LIBERTY	4	850	105-270	.389	25-82	.305	61-78	.782	32	111	143	60	76-2	28	56	15	296	74.0	85
SUN	4	850	111-284	.391	31-93	.333	58-75	.773	44	124	168	68	75-2	23	58	19	311	77.8	88

ConnecticutSun.com

OPPONENT

MERCURY TEAM DIRECTORY

Chief Operating Officer and President: Jay Parry General Manager: Ann Meyers Drysdale Head Coach: Corey Gaines Assistant Coaches: Julie Hairgrove and Bridget Pettis Athletic Trainer: Tamara Poole **Communications Manager:** Eric Barkyoumb



OFFICE

201 East Jefferson Street Phoenix. AZ 85004 Tel: 602-514-8333 Fax: 602-379-7540 Ticket Information: 602-379-7878

Arena: US Airways Center (9,473)

Radio: ESPN Radio 860 AM

www.phoenixmercury.com

TV: Fox Sports Arizona

QUICK FACTS

SILVER STARS TEAM DIRECTORY

Owner: Spurts Sports & Entertainment General Manager: Dan Hughes Head Coach: Sandy Brondello Assistant Coach: Olaf Lange Athletic Trainer: LaTonya Holley Media Services Manager: Rachel Askin



Sandy Brondello

QUICK FACTS

Arena: AT&T Center (18,797) Radio: Ticket 760 AM TV: KMYS (My35) www.sasilverstars.com

OFFICE

One AT&T Center San Antonio, TX 78219 Tel: 210-444-5000 Fax: 210-444-5003 Ticket Information: 210-444-5090

PHOENIX MERCURY

2009 SEASON SERIES (0-2) CONNECTICUT SUN VS. PHOENIX

PLAYER	G-GS	MIN	FG-FGA	PCT	3FG-FGA	PCT	FT-FTA	PCT	OFF	DEF	TOT	AST	PF-DQ	STL	TO	BLK	PTS	AVG	HI
Jekabsone-	2-1	60	16-29	.552	4-13	.308	2-2	1.000	0	8	8	3	3-0	1	5	0	38	19.0	23
Zogota																			
Whalen	2-2	55	8-22	.364	2-2	1.000	12-12	1.000	4	8	12	7	6-0	2	2	1	30	15.0	20
Jones	1-1	26	5-17	.294	0-1	.000	4-6	.667	4	2	6	1	2-0	1	3	1	14	14.0	14
Gruda	2-2	56	8-24	.333	0-0		3-8	.375	2	12	14	2	5-0	1	3	4	19	9.5	12
Gardin	2-1	39	4-17	.235	0-1	.000	7-8	.875	9	8	17	3	4-0	3	2	0	15	7.5	14
Whitmore	1-0	15	3-6	.500	0-0		1-1	1.000	1	0	1	2	5-0	0	0	0	7	7.0	7
Brown	2-0	33	5-11	.455	1-4	.250	2-2	1.000	2	3	5	4	3-0	0	0	0	13	6.5	8
Black	2-0	28	4-9	.444	0-0		2-5	.400	3	2	5	1	4-0	1	1	0	10	5.0	9
Phillips	1-1	20	2-7	.286	1-3	.333	0-0		0	2	2	3	1-0	1	0	0	5	5.0	5
White	2-1	43	4-18	.222	1-6	.167	1-1	1.000	1	3	4	3	8-0	3	1	0	10	5.0	7
Holt	2-1	26	0-8	.000	0-4	.000	3-4	.750	2	5	7	4	3-0	1	1	0	3	1.5	3
SUN	2	400	59-168	.351	9-34	.265	37-49	.755	28	53	81	33	44-0	14	19	6	164	82.0	84
MERCURY	2	400	64-141	.454	11-35	.314	51-61	.836	16	71	87	33	41-0	10	29	10	190	95.0	95

2009 SEASON SERIES (2-0) PHOENIX MERCURY VS. CONNECTICUT

PLAYER	G-GS	MIN	FG-FGA	PCT	3FG-FGA	PCT	FT-FTA	PCT	OFF	DEF	TOT	AST	PF-DQ	STL	TO	BLK	PTS	AVG	HI
Pondexter	2-2	54	17-32	.531	1-3	.333	10-11	.909	1	7	8	4	4-0	2	5	1	45	22.5	29
Taurasi	2-2	59	13-29	.448	4-12	.333	8-9	.889	1	17	18	7	5-0	2	3	1	38	19.0	21
Bonner	2-0	48	5-13	.385	0-0		15-18	.833	3	4	7	0	2-0	0	1	2	25	12.5	14
Taylor	1-0	23	3-6	.500	1-2	.500	4-4	1.000	0	2	2	3	3-0	1	3	0	11	11.0	11
Willingham	2-2	41	7-15	.467	0-0		5-5	1.000	5	4	9	1	5-0	0	1	0	19	9.5	10
Ohlde	1-0	17	3-4	.750	0-0		3-4	.750	2	4	6	1	2-0	0	0	1	9	9.0	9
T. Smith	2-2	50	7-13	.538	1-3	.333	2-4	.500	1	14	15	2	4-0	2	1	3	17	8.5	9
Johnson	2-2	49	5-14	.357	1-4	.250	1-2	.500	0	13	13	10	2-0	2	6	0	12	6.0	7
Mazzante	2-0	24	3-9	.333	3-9	.333	0-0		0	5	5	1	5-0	0	1	0	9	4.5	9
B. Smith	1-0	9	0-1	.000	0-0		2-2	1.000	1	1	2	0	4-0	0	0	1	2	2.0	2
Swanier	2-0	26	1-5	.200	0-2	.000	1-2	.500	2	0	2	4	5-0	1	7	1	3	1.5	2
MERCURY	2	400	64-141	.454	11-35	.314	51-61	.836	16	71	87	33	41-0	10	29	10	190	95.0	95
SUN	2	400	59-168	.351	9-34	.265	37-49	.755	28	53	81	33	44-0	14	19	6	164	82.0	84

SAN ANTONIO SILVER STARS

2009 SEASON SERIES (2-0) CONNECTICUT SUN VS. SAN ANTONIO

PLAYER	G-GS	MIN	FG-FGA	PCT	3FG-FGA		FT-FTA	PCT	OFF	DEF	TOT	AST	PF-DQ	STL	TO	BLK	PTS	AVG	HI
Jones	2-2	67	14-34	.412	2-2	1.000	6-6	1.000	4	1	11	8	7-0	3	4	2	36	18.0	19
Gruda	1-1	31	6-12	.500	0-0		0-0		2	5	7	3	4-0	0	1	1	12	12.0	12
Phillips	2-2	53	8-14	.571	2-3	.667	3-4	.750	1	7	8	3	2-0	1	2	1	21	10.5	11
Whalen	2-2	61	9-20	.450	2-6	.333	1-2	.500	1	9	10	8	4-0	1	4	1	21	10.5	12
White	2-0	36	7-13	.538	1-4	.250	5-6	.833	2	4	6	2	2-0	0	1	1	20	10.0	15
Black	2-1	31	5-9	.556	0-0		2-3	.667	7	4	11	1	0-0	0	1	0	12	6.0	11
Whitmore	1-0	23	3-10	.300	0-1	.000	0-0		1	2	3	1	1-0	0	2	0	6	6.0	6
Brown	2-0	19	3-7	.429	2-3	.667	0-0		1	2	3	1	5-0	0	2	0	8	4.0	5
Gardin	2-1	26	2-8	.250	1-5	.200	0-0		1	1	2	2	1-0	2	1	2	5	2.5	5
Holt	1-1	16	0-3	.000	0-2	.000	2-2	1.000	0	2	2	1	1-0	1	1	1	2	2.0	2
Ervin	1-0	4	0-2	.000	0-0		0-0		0	2	2	0	1-0	0	0	0	0	0.0	0
Jekabsone- Zogota	1-0	12	0-2	.000	0-0		0-0		0	0	0	0	2-0	0	0	0	0	0.0	0
Turner	1-0	20	0-4	.000	0-3	.000	0-0		1	4	5	3	1-0	1	0	0	0	0.0	0
SUN	2	400	57-138	.413	10-29	.345	19-23	.826	21	49	70	33	31-0	9	21	9	143	71.5	72
SILVER STARS	2	400	46-129	.357	10-43	.233	20-26	.769	18	50	68	17	30-0	9	28	6	122	61.0	64

2009 SEASON SERIES (0-2) SAN ANTONIO SILVER STARS VS. CONNECTICUT

PLAYER	G-GS	MIN	FG-FGA	PCT	3FG-FGA	PCT	FT-FTA	PCT	OFF	DEF	TOT	AST	PF-DQ	STL	TO	BLK	PTS	AVG	HI
Hammon	1-1	35	8-19	.421	4-10	.400	4-4	1.000	0	2	2	4	1-0	1	0	0	24	24.0	24
Young	2-2	68	12-38	.316	1-5	.200	3-4	.750	5	11	16	2	4-0	1	5	0	28	14.0	22
Frazee	2-0	32	6-10	.600	0-1	.000	5-6	.833	4	5	9	1	3-0	0	1	1	17	8.5	14
Johnson	1-1	28	4-8	.500	0-1	.000	0-0		1	4	5	1	1-0	0	1	0	8	8.0	8
Snell	2-0	49	5-17	.294	2-12	.167	1-2	.500	2	6	8	0	3-0	0	2	1	13	6.5	7
Riley	2-2	44	4-9	.444	0-0		2-2	1.000	1	7	8	2	4-0	0	3	2	10	5.0	10
Lawson-Wade	2-1	43	3-12	.250	3-9	.333	0-0		0	5	5	2	5-0	1	2	0	9	4.5	6
Darling	2-2	48	1-5	.200	0-3	.000	4-4	1.000	1	5	6	5	5-0	3	6	1	6	3.0	6
Perperoglou	2-1	43	2-7	.286	0-2	.000	0-2	.000	3	2	5	0	3-0	2	4	0	4	2.0	2
Mattera	2-0	10	1-4	.250	0-0		1-2	.500	1	3	4	0	1-0	1	3	1	3	1.5	3
SILVER STARS	2	400	46-129	.357	10-43	.233	20-26	.769	18	50	68	17	30-0	9	28	6	122	61.0	64
SUN	2	400	57-138	.413	10-29	.345	19-23	.826	21	49	70	33	31-0	9	21	9	143	71.5	72

STORM TEAM DIRECTORY

Owner: Force 10 Hoops, LLC CEO: Karen Bryant Head Coach & Director of Player Personnel: Brian Agler Assistant Coaches: Shelley Patterson and Nancy Darsch Athletic Trainer: Tom Spencer Public Relations Manager: Jennifer Carroll



QUICK FACTS


Arena: KeyArena at Seattle Center (9,686) Radio: SportsRadio KKNW 1150 AM www.storm.wnba.com

OFFICE

3421 Thorndyke Ave. W. Seattle, WA 98119 Tel: 206-217-WNBA (5622) Fax: 206-281-5817 Ticket Information: 206-217-WNBA (5622)

SHOCK TEAM DIRECTORY

President/Chief Revenue Officer: Steve Swetoha Head Coach/General Manager: Nolan Richardson Assistant Coach: Wayne Stehlik Director of Basketball Operations/ Assistant Coach: Tammy Bagby Media Relations Manager: Pardeep Toor



QUICK FACTS

Arena: BOK Center

OFFICE

Williams Center Tower One One West Third Street Suite 1100 Tulsa, OK 74103 **Tel:** 918-949-9700



Brian Agler

SEATTLE STORM

2009 SEASON SERIES (1-1) CONNECTICUT SUN VS. SEATTLE

PLAYER	G-GS	MIN	FG-FGA	PCT	3FG-FGA	PCT	FT-FTA	PCT	OFF	DEF	TOT	AST	PF-DQ	STL	TO	BLK	PTS	AVG	HI	
Whalen	2-2	63	11-21	.524	3-6	.500	4-4	1.000	1	7	8	12	6-0	3	6	0	29	14.5	18	
Gruda	2-2	71	10-26	.385	0-0		4-7	.571	6	4	10	3	6-0	1	5	3	24	12.0	14	
Gardin	1-1	22	5-9	.556	0-0		0-1	.000	4	4	8	0	2-0	0	1	2	10	10.0	10	
White	2-2	48	6-16	.375	4-11	.364	0-0		1	2	3	3	5-0	2	3	0	16	8.0	10	
Phillips	2-0	37	5-13	.385	1-7	.143	4-4	1.000	3	4	7	3	0-0	3	0	0	15	7.5	9	
Holt	2-0	26	3-8	.375	1-4	.250	6-7	.857	0	5	5	4	7-0	1	0	0	13	6.5	9	
Jekabsone-	2-2	52	5-22	.227	2-10	.200	0-0		1	8	9	5	3-0	0	5	0	12	6.0	8	
Zogota																				
Jones	1-1	34	3-6	.500	0-0		0-0		4	6	10	4	4-0	0	4	2	6	6.0	6	
Whitmore	2-0	26	2-5	.400	1-2	.500	2-2	1.000	1	3	4	1	4-0	2	1	0	7	3.5	7	
Brown	2-0	15	1-5	.200	0-1	.000	2-2	1.000	0	2	2	0	0-0	1	0	0	4	2.0	4	
Black	2-0	6	1-2	.500	0-0		0-0		0	0	0	0	1-0	0	0	0	2	1.0	2	
SUN	2	400	52-133	.391	12-41	.293	22-27	.815	21	45	66	35	38-0	13	26	7	138	69.0	74	
STORM	2	400	45-112	.402	8-26	.308	41-47	.872	19	51	70	22	35-1	16	34	9	139	69.5	86	

2009 SEASON SERIES (1-1) SEATTLE STORM VS. CONNECTICUT

PLAYER	G-GS	MIN	FG-FGA	PCT	3FG-FGA	PCT	FT-FTA	PCT	OFF	DEF	TOT	AST	PF-DQ	STL	TO	BLK	PTS	AVG	HI
Bird	2-2	70	14-28	.500	5-11	.455	0-0		0	4	4	10	2-0	3	6	0	33	16.5	21
Jackson	2-2	59	8-27	.296	2-9	.222	11-12	.917	3	12	15	1	10-1	3	6	4	29	14.5	17
Wright	2-2	63	9-15	.600	0-0		10-11	.909	4	2	6	5	6-0	4	6	0	28	14.0	15
Little	2-2	66	9-18	.500	0-3	.000	7-8	.875	4	12	16	1	2-0	2	3	2	25	12.5	13
Cash	2-2	71	4-15	.267	1-2	.500	10-12	.833	3	11	14	4	6-0	1	5	0	19	9.5	17
Burse	2-0	24	1-4	.250	0-0		1-2	.500	2	4	6	0	3-0	0	3	2	3	1.5	2
Johnson	2-0	35	0-1	.000	0-0		2-2	1.000	1	3	4	1	3-0	3	1	0	2	1.0	2
Batkovic-	2-0	10	0-4	.000	0-1	.000	0-0		2	3	5	0	3-0	0	2	1	0	0.0	0
Brown																			
Robinson	1-0	1	0-0		0-0		0-0		0	0	0	0	0-0	0	1	0	0	0.0	0
STORM	2	400	45-112	.402	8-26	.308	41-47	.872	19	51	70	22	35-1	16	34	9	139	69.5	86
SUN	2	400	52-133	.391	12-41	.293	22-27	.815	21	45	66	35	38-0	13	26	7	138	69.0	74

TULSA SHOCK

2009 SEASON SERIES (2-2) CONNECTICUT SUN VS. DETROIT

PLAYER	G-GS	MIN	FG-FGA	PCT	3FG-FGA	PCT	FT-FTA	PCT	OFF	DEF	TOT	AST	PF-DQ	STL	TO	BLK	PTS	AVG	HI
Jones	3-3	105	23-48	.479	2-3	.667	13-17	.765	8	12	20	9	10-0	2	4	1	61	20.3	23
Whalen	4-4	128	22-47	.468	4-13	.308	13-15	.867	4	10	14	18	10-0	2	10	1	61	15.3	22
Gruda	4-3	114	22-44	.500	0-0		9-15	.600	6	14	20	4	18-1	3	8	7	53	13.3	23
Phillips	4-2	90	13-27	.481	5-13	.385	13-17	.765	6	9	15	5	6-0	7	7	0	44	11.0	19
White	4-2	98	10-29	.345	5-15	.333	13-15	.867	3	8	11	9	8-0	7	2	3	38	9.5	14
Jekabsone-	4-2	87	9-26	.346	2-7	.286	1-2	.500	3	7	10	9	7-0	3	4	0	21	5.3	9
Zogota																			
Gardin	4-3	76	6-17	.353	2-7	.286	6-12	.500	4	15	19	3	10-0	3	7	2	20	5.0	12
Whitmore	2-0	27	3-9	.333	0-0		1-2	.500	1	1	2	3	1-0	0	0	0	7	3.5	4
Holt	2-0	23	2-8	.250	0-2	.000	2-4	.500	3	3	6	0	3-0	0	0	0	6	3.0	4
Black	4-1	68	2-12	.167	0-0		5-9	.556	4	13	17	0	8-0	2	1	6	9	2.3	5
Brown	4-0	34	2-13	.154	0-5	.000	1-2	.500	0	3	3	2	5-0	1	5	1	5	1.3	2
SUN	4	850	114-280	.407	20-65	.308	77-110	.700	42	95	137	62	86-1	30	48	21	325	81.3	95
SHOCK	4	850	121-278	.435	19-38	.500	65-90	.722	50	123	173	67	101-4	26	65	12	326	81.5	92

2009 SEASON SERIES (2-2) DETROIT SHOCK VS. CONNECTICUT

PLAYER	G-GS	MIN	FG-FGA	PCT	3FG-FGA	PCT	FT-FTA	PCT	OFF	DEF	TOT	AST	PF-DQ	STL	TO	BLK	PTS	AVG	HI
Smith	4-4	130	30-54	.556	12-18	.667	6-6	1.000	3	6	9	11	14-1	2	11	0	78	19.5	28
Nolan	3-3	90	18-39	.462	4-7	.571	8-9	.889	2	15	17	11	7-0	3	7	0	48	16.0	20
Zellous	4-0	97	12-36	.333	1-1	1.000	17-22	.773	3	8	11	9	20-2	3	10	2	42	10.5	20
Braxton	4-0	77	12-25	.480	0-0		10-20	.500	8	23	31	3	11-0	0	5	1	34	8.5	14
Ford	4-4	96	12-35	.343	0-0		9-12	.750	14	18	32	7	14-0	3	6	3	33	8.3	12
McWilliams	4-4	116	14-33	.424	0-2	.000	3-6	.500	4	10	14	11	8-0	4	4	3	31	7.8	10
Hornbuckle	4-2	116	12-31	.387	2-8	.250	4-6	.667	9	20	29	8	11-1	7	11	3	30	7.5	11
Kelly (TOT)	2-0	31	5-8	.625	0-0		5-5	1.000	3	5	8	0	6-0	1	3	0	15	7.5	9
Kelly (DET)	1-0	18	3-6	.500	0-0		3-3	1.000	3	5	8	0	3-0	1	3	0	9	9.0	9
Sanni	4-0	34	5-10	.500	0-0		5-6	.833	3	6	9	1	5-0	1	4	0	15	3.8	7
DeForge	2-2	44	2-5	.400	0-1	.000	0-0		1	7	8	2	3-0	1	2	0	4	2.0	2
Haynie	3-1	24	1-4	.250	0-1	.000	0-0		0	5	5	2	4-0	1	1	0	2	0.7	2
Teasley (TO	T) 3-2	60	1-5	.200	0-3	.000	0-0		0	2	2	10	9-0	1	2	0	2	0.7	2
Teasley (DET	T) 1-0	9	0-0		0-0		0-0		0	0	0	2	1-0	0	0	0	0	0.0	0
SHOCK	4	850	121-278	.435	19-38	.500	65-90	.722	50	123	173	67	101-4	26	65	12	326	81.5	92
SUN	4	850	114-280	.407	20-65	.308	77-110	.700	42	95	137	62	86-1	30	48	21	325	81.3	95

MYSTICS TEAM DIRECTORY

Owner: Lincoln Holdings, LLC General Manager: Angela Taylor Head Coach: Julie Plank Assistant Coaches: Marianne Stanley, Trudy Lacey and Vicky Bullett Athletic Trainer: Navin Hettiarachchi Vice President, Communications: Ketsia Colimon



OFFICE

QUICK FACTS

Radio: TBD

Arena: Verizon Center (10,152)

TV: www.washingtonmystics.com

www.washingtonmystics.com

601 F Street NW Washington, DC 20004 Tel: 202-527-7540 Fax: 202-527-7539 Ticket Information: 1-877-DC-HOOP1

WASHINGTON MYSTICS

2009 SEASON SERIES (1-2) CONNECTICUT SUN VS. WASHINGTON

PLAYER G-GS MIN FG-FGA PCT 3FG-FGA PCT PCT OFF DEF TOT AST PF-DQ STL TO BLK PTS AVG FT-FTA Jones 3-3 96 3-3 102 24-47 11-15 .733 11-11 1.000 2 5 8 10 6 12-0 3 4 2 59 19.7 23 12 17 14 11-0 3 6 0 57 19.0 21 .511 0-0 ----4-13 .308 21-42 .500 Whalen Gruda 2-2 69 10-21 .476 0-0 3-7 .429 13 1 7-0 23 11.5 14 ----5 8 1 3 2 Jekabsone- 2-2 51 1-1 7-0 15 .250 19 8-17 .471 2-8 1.000 1 4 5 4 0 8 0 9.5 Zogota 2-2 50 4-16 .250 .222 5-6 .833 13 White 2-9 5-0 15 75 Whitmore 3-0 49 5-17 .294 2-4 .500 7-8 .875 6-0 19 6.3 9 5 2-0 33 4-14 .286 0-5 .000 4-4 1.000 0 12 12 3-0 12 6.0 Holt 3 0 6 .263 .200 Phillips 3-1 78 5-19 2-10 6-8 .750 10 6 5-0 18 6.0 13 5 5 Brown 3-0 30 6-9 .667 1-2 .500 1-1 1.000 3-0 4.7 10 4 14 2 Ω 2 8 1-1 1.000 1-1 1.000 0-0 1-0 1-0 3 Cirone ----3 Λ 3.0 Turner 1-0 21 1-4 .250 1-2 .500 0-0 4-0 3.0 1 2-6 3-1 33 3-1 27 .333 .333 3-6 .500 Gardin 1-3 4-0 - 1 2 27 5 Black 2-5 .400 0-0 ----1-2 .500 3 7-0 0 17 Ervin 1-0 4 0-2 .000 0-0 ----0-0 ----0 1 0 0-0 0 0 Λ Ο 0.0 ٥ 16-57 .281 53-69 650 93-220 .423 .768 27 71 98 52 75-0 SUN 3 21 40 10 255 85.0 96 MYSTICS 3 650 85-208 .409 6-37 .162 64-84 .762 31 93 124 45 67-0 21 55 12 240 80.0 91

2009 SEASON SERIES (2-1) WASHINGTON MYSTICS VS. CONNECTICUT

PLAYER	G-GS	MIN	FG-FGA	PCT	3FG-FGA	PCT	FT-FTA	PCT	OFF	DEF	TOT	AST	PF-DQ	STL	TO	BLK	PTS	AVG	HI	
Beard	3-3	94	20-44	.455	1-6	.167	10-11	.909	2	14	16	11	7-0	8	11	2	51	17.0	26	
Langhorne	3-2	91	18-26	.692	0-0		7-7	1.000	9	17	26	6	7-0	0	5	1	43	14.3	22	
Harding	3-3	114	11-33	.333	0-3	.000	14-17	.824	1	13	14	14	8-0	2	11	0	36	12.0	13	
Currie	3-3	66	5-16	.313	1-7	.143	15-17	.882	6	8	14	4	5-0	2	6	2	26	8.7	14	
Sanford	3-1	72	11-18	.611	0-0		3-10	.300	2	17	19	3	11-0	1	4	1	25	8.3	11	
Coleman	3-0	65	7-19	.368	4-8	.500	2-3	.667	1	10	11	3	5-0	2	5	0	20	6.7	16	
Humphrey	1-0	11	2-5	.400	0-2	.000	2-2	1.000	3	2	5	0	2-0	0	1	0	6	6.0	6	
Ajavon	3-0	42	3-12	.250	0-6	.000	9-11	.818	1	2	3	2	7-0	2	2	0	15	5.0	7	
Melvin	3-3	60	6-20	.300	0-0		2-6	.333	2	8	10	1	11-0	0	3	6	14	4.7	7	
Mosby	2-0	16	2-7	.286	0-1	.000	0-0		4	2	6	0	4-0	2	2	0	4	2.0	4	
Blue	2-0	9	0-5	.000	0-1	.000	0-0		0	0	0	1	0-0	2	2	0	0	0.0	0	
Mann	1-0	10	0-3	.000	0-3	.000	0-0		0	0	0	0	0-0	0	0	0	0	0.0	0	
MYSTICS	3	650	85-208	.409	6-37	.162	64-84	.762	31	93	124	45	67-0	21	55	12	240	80.0	91	
SUN	3	650	93-220	.423	16-57	.281	53-69	.768	27	71	98	52	75-0	21	40	10	255	85.0	96	

ConnecticutSun.com



WNBA HISTORY

LEAGUE

Women's National Basketball Association

LEAGUE OFFICE

645 Fifth Ave., New York, NY 10022 (212) 688-WNBA (9622)

WNBA TEAMS

Eastern Conference Atlanta Dream Chicago Sky Connecticut Sun Indiana Fever New York Liberty Washington Mystics

Western Conference

Los Angeles Sparks Minnesota Lynx Phoenix Mercury San Antonio Silver Stars Seattle Storm Tulsa Shock

HISTORY

On April 24, 1996, women's basketball announced "We Got Next" as the NBA Board of Governors approved the concept of a Women's National Basketball Association (WNBA) to begin play in June of 1997.

Since that day in 1996 there have been many firsts for the WNBA:

Val Ackerman - the first president of the WNBA

 $\begin{array}{l} \textbf{Sheryl Swoopes}-\text{the first player signed to}\\ \text{the WNBA} \end{array}$

Cynthia Cooper – the league's first Most Valuable Player

Houston Comets – the first WNBA Champions

Lisa Leslie – the first WNBA player to dunk (7/30/02 vs. Miami)

Lauren Jackson – the first international player to win MVP (2007)

Candace Parker – the first rookie to earn the league's MVP honor (2008)

Sylvia Fowles – the first goaltending call (vs. LA 6/3/2008)

The inaugural WNBA season tipped off on June 21, 1997, with the New York Liberty taking on the Los Angeles Sparks at the Great Western Forum in Inglewood, California. A crowd of 14,284 watched as Sparks' guard Penny Toler scored the first basket in WNBA history. The Liberty defeated the Sparks, 67-57.

A GROWING GAME

The influence of the WNBA can be seen in the explosive growth of organized women's basketball over the past 12 seasons. An estimated 100 million women play basketball worldwide, and our league reflects this trend, featuring 23 international players from 16 countries and territories at the end of the 2008 season. Female AAU youth basketball participation has increased +277 percent since 1990 (from 28,840 to 108,758 players). Female high school basketball participation has increased 18 percent since 1990 (from 387,802 to 456,967 players). And female NCAA basketball participation has increased 43 percent since 1990 (from 10,551 to 15,096 players).

KEY PERSONNEL

Donna Orender – President

Renee Brown – Chief of Basketball Operations and Player Relations

Christopher Granger – Sr. Vice President, Team Marketing & Business Operations

Christine Godleski – COO

Jamin Dershowitz – General Counsel

Dee Kantner – Supervisor of Officials

Hilary Shaev – Vice President, Marketing

KEY PLAYERS

Top veterans: Alana Beard (Mystics), Seimone Augustus (Lynx), Sue Bird (Storm), Tamika Catchings (Fever), Katie Douglas (Fever), Cheryl Ford (Shock), Becky Hammon (Silver Stars), Ebony Hoffman (Fever), Asjha Jones (Sun), Kara Lawson (Sun), Janel McCarville (Liberty), Cappie Pondexter (Liberty), Nicole Powell (Liberty), Katie Smith (Mystics), Diana Taurasi (Mercury), Tina Thompson (Sparks), Lindsay Whalen (Lynx), Sophia Young (Silver Stars).

Rising young stars: Nicky Anosike (Lynx), DeWanna Bonner (Mercury), Sylvia Fowles (Sky), Lindsey Harding (Mystics), Alexis Hornbuckle (Shock), Charde Houston (Lynx), Angel McCoughtry (Dream), Renee Montgomery (Sun), Candace Parker (Sparks), Candice Wiggins (Lynx), Shavonte Zellous (Shock).

KEY STATS

Ball size: 28.5" (high school and NCAA women's)3-point line: 20'6 1/4" (International)Length of game: Four 10-minute quarters

ALL-STAR GAME

This summer's marquee event "WNBA vs. USA Basketball: The Stars at the Sun" will showcase the world's best female basketball players under one roof when the WNBA's top talent faces the USA Basketball Women's National Team. This special event, hosted by the WNBA and the Connecticut Sun, will take place at the Mohegan Sun Arena in Uncasville, CT on Saturday, July 10. ESPN will broadcast the game with tip-off set for 3:30 p.m. ET. The USA Basketball squad will be coached by Geno Auriemma.

The 2009 WNBA All-Star Game was held at Mohegan Sun Arena in Uncasville, Conn. on Saturday, July 25. It was the ninth such game in league history, and second played at Mohegan Sun, and was played in front of a sellout crowd of 9,518. The West beat the East 130-118 in the highest scoring All-Star Game in WNBA history. Swin Cash of the Seattle Storm claimed MVP honors. Cash, who tallied an All-Star record 22 points on 10-of-16, was one of five former UConn Huskies who were participating in the game.

INSPIRING COACH

The Inspiring Coach Award is an annual honor introduced in 2007 to honor coaches who have positively influenced athletes across numerous levels and whose achievements leave an indelible mark on sports as a whole. The University of Tennessee's Pat Summitt earned the honor in 2009 for her profound impact on female athletes and her demonstrated commitment, passion, and dedication to work, family, and community. Previous winners include Kay Yow and Jody Conradt.

ConnecticutSun.com

INSPIRING WOMEN

The Inspiring Woman Award is an annual honor that celebrates an individual who, on a daily basis, demonstrates her ability to inspire others through her commitment, passion and dedication to work, family, and community. Past honorees include Emmy-award winning journalist Cokie Roberts, *Good Morning America*'s Robin Roberts, Secretary of State Condoleezza Rice, and the WNBA All-Decade Team.

DAWN STALEY AWARD

The Dawn Staley Community Leadership Award was announced in 2006 and is now presented annually to the player who best exemplifies the characteristics of a leader in the community and reflects Staley's contagious leadership, spirit, charitable efforts and love for the game. Tamika Catchings won the inaugural award in 2007 while Tamika Raymond was named the winner for 2008. A member of the WNBA's All-Decade Team, Staley, who retired following the 2006 season, established herself as one of the greatest ambassadors in women's basketball history, while also demonstrating outstanding leadership qualities as a coach on the collegiate level and as a philanthropist and humanitarian.

MARKETING

The WNBA maintains marketing, promotional, and media partnerships with a variety of top companies, each with varying levels of activation and integration in league operations.

Marketing Partners: adidas, EA SPORTS, Gatorade, HP, Kia Motors, NIKE, Peak, Pitney Bowes, Russell, Southwest, Spalding, Starwood, T-Mobile, Toyota

Promotional Partners: 1-800-Flowers, Booz Allen, Meredith, General Mills, OfficeMax, Protégé

ConnecticutSun.com

Media Partners: IHOP, Merck, Sanofi Pasteur

New partners in 2008 included such major companies as Kia Motors, IHOP and Pitney Bowes. HP, Starwood Hotels and Resorts and "Got Milk?" all joined the WNBA as partners for the 2009 season.

The WNBA's marketing partners utilize the league to support women's sports and reach its strong fan base of women, families, and young girls through advertising in WNBA nationally televised games, national promotions, player endorsements, and special events. Through the WNBA's extensive, highly integrated relationship with adidas, the sporting goods and apparel giant not only serves as the official outfitter of the WNBA - having unveiled new uniforms across the league in 2007 – but also as the presenter of the 2007, 2008, and 2009 WNBA Drafts and in 2008 became the first-ever presenting partner of the WNBA's entire postseason, including both the playoffs and Finals.

Two WNBA teams entered the 2009 season as forerunners in the league's Marquee Partnership program, which includes multiyear deals featuring branded sponsorship of game jerseys – the Phoenix Mercury partnering with LifeLock, a giant in the identity theft industry, and the Los Angeles Sparks partnering with Farmers Insurance Group.

ATTENDANCE'TV RATINGS

The WNBA concluded the 2009 regular season with its third consecutive year of increased attendance and second consecutive year of increased viewership on ESPN2. The WNBA regular season on ESPN2 concluded with an average of 269,000 viewers, up 8 percent versus 2008 (248,000 viewers). Regularseason games on ESPN2 saw increases in key demographics, including men 18-34 (+9 percent), men 18-49 (+14 percent), and men 23-54 (+23 percent). For the 2009 WNBA Finals presented by adidas, average viewership on ESPN2 jumped 76 percent from 2008. The five-game series featuring the Indiana Fever and Phoenix Mercury also featured three sellouts and the highest total attendance figure (82,018) in WNBA Finals history.

The WNBA has one of the top five Facebook fanbases among sports leagues, with more than 275,000 fans (www.Facebook.com/wnba).

The WNBA's broadcast coverage in 2009 included live national telecasts of 29 regularseason and postseason contests on ESPN2 and ABC, and another 50 games on NBA TV, as well as games streamed on ESPN360.com.

In addition, fans watched more than two million streams of live and archived games through WNBA LiveAccess, a new feature on WNBA.com that provided fans with free access to more than 200 live game Webcasts – the league's most comprehensive offering – throughout the season.

In July 2007, the WNBA signed a new, eightyear TV deal with ESPN that tips off in 2009 and runs through 2016, the WNBA's 20th season. The agreement, which calls for ABC, ESPN and ESPN2 to telecast WNBA games, includes rights fees, a first for any women's pro team sports league in the U.S.

GLOBAL REACH

Now in its second decade, the WNBA has a wide impact on overseas markets. In 2009, for the third straight year, WNBA games and programming reached a record 203 countries in 32 languages, surpassing the previous total of 198 countries. Included were television agreements in six new countries: Argentina, Bulgaria, Jamaica, Pan Africa, South Korea and China. In addition, for the fourth consecutive year, fans in China were able to view WNBA action via live Webcasts on NBA.com/china. WNBA rosters for the 2009 season featured 18 international players from 11 countries and territories. Among the league's international contingent are the Seattle Storm's Lauren Jackson (Australia), Indiana Fever's Tammy Sutton-Brown (Canada), San Antonio Silver Stars' Sophia Young (St. Vincent), and Los Angeles Sparks' Ticha Penicheiro (Portugal).

OWNERSHIP

Seven WNBA teams now fall under the independent ownership model: the Atlanta Dream, Chicago Sky, Connecticut Sun, Los Angeles Sparks, Seattle Storm, Tulsa Shock and Washington Mystics.

With the announcement on Oct. 20, 2009 that the Detroit Shock would relocate to Tulsa. Okla., Tulsa Pro Hoops L.L.C. will begin play in 2010 and is led by Bill Cameron and David Box. Force 10 Hoops, L.L.C., the entity owned by Seattle businesswomen and civic leaders Anne Levinson, Ginny Gilder, Lisa Brummel and Dawn Trudeau, purchased the Seattle Storm on Feb. 28, 2008. In October 2009, Kathy Betty purchased the Atlanta Dream. In addition, the Los Angeles Sparks opened the 2007 season with new ownership after Kathy Goodman and Carla Christofferson, two long-time season ticket holders, bought the Sparks on Dec. 7, 2006. They joined Sheila Johnson's Washington Mystics, Michael Alter's Chicago Sky, and the Mohegan Tribe's Connecticut Sun as independently owned WNBA franchises.

Seven women serve as owners of WNBA teams: Dr. Sheila Johnson (Washington Mystics); Kathy Goodman and Carla Christofferson (Los Angeles Sparks); Kathy Betty (Atlanta); and Anne Levinson, Ginny Gilder, Lisa Brummel and Dawn Trudeau (Seattle Storm). An eighth, musical artist Michelle Williams, formerly of "Destiny's Child," is a minority owner of the Chicago Sky. Johnson, a co-founder of Black Entertainment Television, became the WNBA's first African-American female owner on May 24, 2005 when she joined Ted Leonsis' Lincoln Holdings LLC, which in turn purchased the Washington Mystics from Washington Wizards' owner Abe Pollin.

KEY HIGHLIGHTS

Diana Taurasi won both the 2009 WNBA MVP award and the 2009 WNBA Finals MVP award. Lisa Leslie of the Los Angeles Sparks became the first WNBA player to capture the regularseason, All-Star and Finals MVP awards during the 2001 season.

In 2008, Candace Parker became the first WNBA player to win Rookie of the Year and Most Valuable Player of the Year in the same season. The first selection in the 2008 WNBA Draft, she earned both honors after leading the league in double-doubles and rebounds per game, while also ranking second in blocks per game and fourth in points per game. She also became just the second player (Lisa Leslie), to dunk in a WNBA game.

While Diana Taurasi of the Phoenix Mercury won her first WNBA MVP award in 2009, there have been several repeat honorees. Lisa Leslie of the Los Angeles Sparks earned the award in 2006, 2001, and 2004. Leslie joined the Houston Comets' Sheryl Swoopes as the only players in WNBA history to capture MVP honors three times. Two players have won the award twice in a career: Houston's Cynthia Cooper (1997, 1998) and Seattle's Lauren Jackson (2003, 2007). The others to capture MVP honors are Yolanda Griffith (then with Sacramento in 1999) and Los Angeles' Candace Parker (2008, when she became the first rookie in league history to earn the award).

Taurasi rewrote the WNBA scoring records in 2006 when she led the league with 25.3 points per contest, became the first WNBA player to top 800 points in a single season (860), and the single-season mark for three-point field-goals (121) and the single-game mark for points (47, a number later equaled by the Storm's Lauren Jackson in 2007).

There is only one player who has reached 6,000 points in her WNBA career. Lisa Leslie, who retired following the 2009 season, ranks at the top of the WNBA's all-time scoring leaders with 6,263 points. The players who have passed the 5,000 point plateau are Tina Thompson, Katie Smith, and Lauren Jackson.

Lauren Jackson became the youngest (26 years, 77 days) and fastest (209 games) to score her 4,000th career point on July 27, 2007. However, that record was broken when Diana Taurasi reached the same milestone on July 27, 2009 in just 197 games.

Sheryl Swoopes, who earned MVP and Defensive Player of the Year honors in 2000 and 2002, made WNBA history with the league's first triple-double (14 points, 15 rebounds, 10 assists) vs. the Detroit Shock on July 27, 1999.

WNBA CARES

Through the WNBA Cares initiative, the league is deeply committed to creating programs that improve the quality of life for all people, with a special emphasis on promoting a healthy lifestyle and positive body image, breast health awareness, youth and family development, and education. WNBA teams and players donate countless dollars and hours each year through league programs including Breast Health Awareness, WNBA Green Week, Go Red For Women, WNBA Fit, and Read to Achieve.

WNBA TIMELINE

1996

APRIL 24, 1996 Women's basketball announces "We Got Next" as the NBA Board of Governors approves the concept of a WNBA.

AUGUST 7, 1996 Val Ackerman is named first president of the WNBA.

OCTOBER 23, 1996 Houston Comets forward Sheryl Swoopes becomes the first player signed by the WNBA.

OCTOBER 30, 1996 WNBA announces eight teams to compete in the inaugural season – Charlotte, Cleveland, Houston, Los Angeles, New York, Phoenix, Sacramento and Utah.

1997

JANUARY 22, 1997 The league's first 16 players are allocated to teams, an elite group comprised of Olympians and collegiate stars.

APRIL 19, 1997 WNBA and Spalding introduce the league's official orange-and-oatmeal game ball during WNBA Pre-Draft Camp at Disney's Wide World of Sports complex in Orlando.

APRIL 28, 1997 Tina Thompson is the first No. 1 draft pick, selected by the Houston Comets in the inaugural WNBA Draft.

JUNE 21, 1997 The New York Liberty and the Los Angeles Sparks tip-off the first WNBA game at the Great Western Forum in Los Angeles. Sparks guard Penny Toler scores the league's first basket at 19:01. New York wins 67-57.

JUNE 23, 1997 Utah Starzz becomes first team to pass the 100-point mark in a 102-89 victory over the Los Angeles Sparks.

JULY 2, 1997 New York Liberty center Rebecca Lobo wins her 100th consecutive personal victory when the Liberty defeat the Houston Comets 70-67. Winning streak comprises Lobo's 35-0 senior season at the University of Connecticut, 60-0 as member of U.S. Olympic Team and 5-0 as a member of the Liberty. The streak ends at 102.

AUGUST 30, 1997 The Houston Comets become the first WNBA Champions, employing the unstoppable Cynthia Cooper and a suffocating defense for a 65-51 victory over the New York Liberty at The Summit.

OCTOBER 1, 1997 The WNBA announces that franchises in Detroit and Washington will join the fold as expansion teams for the 1998 season.

1998

APRIL 22, 1998 The league announces the addition of expansion teams in Orlando and Minnesota for the 1999 season, bringing the total number of teams to 12.

JUNE 19, 1998 Los Angeles Sparks center Lisa Leslie sets a WNBA record by pulling down 21 rebounds in the Sparks' victory over the New York Liberty.

JUNE 21, 1998 Lisa Leslie notches her seventhstraight double-double, setting a WNBA record.

JULY 18, 1998 Houston's Cynthia Cooper becomes the first player to reach 1,000 points during Comets' 75-44 rout of the Sacramento Monarchs.

JULY 29, 1998 Sacramento Monarchs guard Ticha Penicheiro dishes out 16 assists in a 75-67 loss vs. the Cleveland Rockers to set a WNBA record.

AUGUST 29, 1998 In Game 2 of the WNBA Finals, the Houston Comets, trailing the Phoenix Mercury 1-0 in the best-of-three series, erases a 12-point deficit in the final 7:24 to force overtime. Houston wins the series and claims its second of four titles.

WNBA HISTORY

1999

APRIL 29, 1999 The WNBA and WNBPA reaches final accord as the league's first Collective Bargaining Agreement is signed.

JUNE 7, 1999 WNBA announces the addition of four expansion teams for the 2000 season - Indiana, Miami, Portland and Seattle. The WNBA family now includes 16 teams.

JUNE 29, 1999 The Sacramento Monarchs and the Minnesota Lvnx combine for a WNBA-record 21 three-pointers (10 by Sacramento, 11 by Minnesota) in the Monarchs' 86-72 victory over the Lynx.

JULY 14, 1999 Whitney Houston sings the National Anthem in front of an electrified crowd on hand at Madison Square Garden to witness the Inaugural WNBA All-Star Game. The West defeats the East 79-61 and Lisa Leslie is named MVP.

JULY 27, 1999 Shervl Swoopes records the WNBA's first triple-double with 15 points, 14 rebounds and 10 assists in an 85-46 win over Detroit at the Compag Center.

SEPTEMBER 4, 1999 New York Liberty guard Teresa Weatherspoon nails a shot from beyond the midcourt line with 2.4 seconds remaining to give the Liberty a 68-67 victory over the Houston Comets in Game 2 of the WNBA Finals. The shot sends the series to a decisive Game 3. which the Comets win to claim their third straight WNBA title.

2000

JUNE 7, 2000 Cleveland Rockers forward Eva Nemcova ends her record-streak of 66 consecutive free throws with a miss against Orlando. Nemcova did not miss from the foul line from June 14, 1999 to June 5, 2000.

JULY 17, 2000 The West defeats the East 73-61 at the 2000 WNBA All-Star Game, hosted by the Phoenix Mercury at America West Arena. Houston's Tina Thompson captures MVP honors.

AUGUST 25, 2000 Cleveland Rockers guard Suzie McConnell Serio is named the recipient of the first Kim Perrot Sportsmanship Award presented by American General, named in honor of Houston's Kim Perrot, who died of cancer in 1999.

AUGUST 26, 2000 Cynthia Cooper turns in a clutch performance to earn her fourth WNBA Finals MVP as the Houston Comets claim fourth straight title by defeating the New York Liberty. In Game 1 at Madison Square Garden, Cooper converts a crucial three-point play with 25.4 seconds remaining to push the Comets' lead to five. In Game 2, she scores six of her 25 points in overtime and nine of Houston's final 18 points. It marks Cooper's last appearance in the WNBA Finals. She retires as the WNBA's all-time scoring leader.

2001

JUNE 2, 2001 Houston's Van Chancellor becomes first WNBA coach to record 100 victories as the Comets defeat the Detroit Shock 74-73.

JUNE 7, 2001 Utah Starzz center Margo Dvdek records the WNBA's second triple-double. setting a league record for blocked shots in the process as her 12 points. 11 rebounds and 10 blocks leads Utah to an 82-79 win over Orlando.

JULY 3, 2001 Washington and Seattle battle through quadruple overtime – the longest game in WNBA history – before the Mystics edge the Storm 72-69.

JULY 7, 2001 Minnesota Lynx guard Katie Smith sets the WNBA single-game scoring record with a 46-point performance, including six three-pointers, in a 100-95 overtime loss to Los Angeles.

JULY 14, 2001 The West wins the 2001 WNBA All-Star Game in Orlando, defeating the East 80-72. Lisa Leslie earns her second All-Star MVP award.

JULY 30, 2001 Lisa Leslie scores her 2,538th point to become the WNBA's career scoring leader, surpassing Cynthia Cooper.

AUGUST 10, 2001 Katie Smith scores 22 points in Minnesota's 65-51 win over Seattle to break the WNBA single-season scoring record of 686 points set by Cynthia Cooper in 1999.

AUGUST 11, 2001 Los Angeles becomes the first team to go undefeated at home for an entire season, finishing 16-0 at the STAPLES Center.

AUGUST 27, 2001 The Charlotte Sting, after dropping the opener of the Eastern Conference Finals at home, go into Madison Square Garden and take both games against the Liberty to derail New York's hopes of making a third consecutive trip to the WNBA Finals. Charlotte advances to the Finals after a 1-10 season start.

SEPTEMBER 1, 2001 The Los Angeles Sparks claim their first WNBA Championship to give the city of Los Angeles a sweep of professional basketball titles in 2001. Lisa Leslie becomes the first WNBA player to capture all three MVP awards in the same season, joining NBA greats Shaquille O'Neal, Michael Jordan and Willis Reed as the only pro hoopsters to accomplish this feat.

Sparks coach Michael Cooper becomes the first person to claim NBA and WNBA titles, having won five championships as a player with the Lakers.

The WNBA welcomes its 10 millionth fan prior to Game 2 of the WNBA Finals at the STAPLES Center.

NOVEMBER 13, 2001 The Seattle Storm win the first pick in the 2002 WNBA Draft in the inaugural WNBA Draft Lottery.

2002

JUNE 4, 2002 Katie Smith becomes the WNBA's all-time career leader for three-pointers (233), surpassing Cynthia Cooper (232).

JUNE 5, 2002 Teresa Weatherspoon becomes the first WNBA player to record 1,000 assists during the Liberty's 60-59 victory over the Detroit Shock at Madison Square Garden.

JUNE 8, 2002 The Orlando Miracle and the Cleveland Rockers square off for the longest game in WNBA history. The Miracle claims a 103-99 victory in the 2:57 contest that spans three overtime periods.

JUNE 22, 2002 Utah Starzz forward Natalie Williams records the first 20/20 performance in WNBA history when she scores 22 points and grabs 20 rebounds in Utah's 77-61 win over the Sacramento Monarchs at ARCO Arena.

JULY 15, 2002 The West earns its fourth straight victory in the 2002 WNBA All-Star Game in Washington, D.C., edging the East 81-76. Lisa Leslie takes All-Star MVP honors for the second straight year and third time in her career.

JULY 22, 2002 Lisa Leslie becomes the first WNBA player to record 3,000 points during the Sparks' 92-84 victory over Orlando at the STAPLES Center, Leslie records 24 points and 21 rebounds (tying the league record she set on 6/19/98) in the victory.

JULY 30. 2002 Lisa Leslie becomes the first WNBA player to dunk in a game when she throws down a one-handed breakaway layup with 4:44 remaining in the first half in Los Angeles' 82-73 loss to Miami at the STAPLES Center.

AUGUST 9, 2002 Margo Dvdek becomes the first WNBA player to record 500 career blocks.

AUGUST 15, 2002 Washington Mystics forward Chamique Holdsclaw becomes the first player to lead the league in both scoring (19.9 ppg) and rebounding (11.6 rpg) in a single season.

AUGUST 29, 2002 Los Angeles Sparks rookie guard Nikki Teasley nails the game-winning shot in the waning seconds of Game 2 of the WNBA Finals to give the Sparks their second consecutive WNBA Championship, defeating the New York Liberty.

Lisa Leslie earns WNBA Finals MVP honors for the second straight year.

OCTOBER 8, 2002 The NBA Board of Governors votes to restructure the WNBA to allow individual team ownership, to allow teams to be owned by non-NBA owners and to be located in non-NBA markets.

OCTOBER 21, 2002 The WNBA announces that the Miracle will be relocated from Orlando to a city to be designated by the WNBA.

NOVEMBER 27, 2002 The Miami Heat organization elects not to assume ownership of the Sol.

DECEMBER 5, 2002 The WNBA announces that the Utah Starzz will relocate to San Antonio for the 2003 season.

DECEMBER 30, 2002 The Portland Trailblazers organization elects not to assume ownership of the Fire.

2003

JANUARY 10, 2003 San Antonio announces "Silver Stars" as its official team name.

JANUARY 28, 2003 The Connecticut Sun join the WNBA for 2003, as the Mohegan Tribe of Indians become the first non-NBA owner in league history. The Orlando Miracle become the Connecticut Sun. APRIL 24, 2003 The WNBA holds the second annual Draft Lottery and a Dispersal Draft to disseminate players from the Miami Sol and Portland Fire. The Cleveland Rockers win the lottery, while the Detroit Shock make Ruth Riley, formerly of the Sol, the first selection in the Dispersal Draft.

APRIL 25, 2003 At 3 a.m., the WNBA and the WNBAPA sign the league's second Collective Bargaining Agreement. The agreement is for four years, with a league option for a fifth, and gives WNBA players the first free agency rights in the history of women's professional team sports.

APRIL 25, 2003 The league holds the 2003 WNBA Draft, and Cleveland takes Mississippi State's LaToya Thomas as the first overall pick.

MAY 23, 2003 Chamique Holdsclaw breaks the WNBA record for rebounds in a game grabbing 24 in the Washington Mystics season-opening win over the Charlotte Sting. She also added 22 points and become the first WNBA player to record two 20-point, 20-rebound performances in a career.

JUNE 7, 2003 Seattle Storm center Lauren Jackson becomes the youngest player in WNBA history to reach the 1,000 point milestone at age 22.

JUNE 10, 2003 Minnesota's Katie Smith becomes the first WNBA player to record 300 three-point field goals in her career.

JULY 12, 2003 The West captures its fifth straight WNBA All-Star victory at New York's Madison Square Garden by defeating the East All-Stars 84-75, while Los Angeles's Nikki Teasley earns MVP honors.

AUGUST 25, 2003 Nikki Teasley finishes the year averaging 11.5 points, 6.3 assists, and 5.1 rebounds becoming the first player in WNBA history to average more than ten points, five assists, and five rebounds in a season. **SEPTEMBER 14, 2003** Seattle's Lauren Jackson becomes the first international player to win the WNBA's Most Valuable Player award.

SEPTEMBER 16, 2003 The Detroit Shock win their first WNBA title against the Los Angeles Sparks in front of a sell-out crowd and record attendance of 22,076. Detroit's Ruth Riley records a career high 27 points in Game Three and earns the series MVP.

SEPTEMBER 23, 2003 Rebecca Lobo, one of three original WNBA players, (together with Sheryl Swoopes and Lisa Leslie) signed by the league, retires after a seven-year career.

DECEMBER 3, 2003 The Phoenix Mercury win the first pick in the WNBA Draft in the 2004 WNBA Draft Lottery.

DECEMBER 17. 2003 The Board of Governors announces three rules changes. The threepoint line moves from 19' 9" to 20' 6", and the lane is widened from 12' to the NBA width of 16'. The 30-second shot clock resets to 20 seconds (as opposed to 30 seconds under the previous rule) when a defensive foul or other defensive violation occurs with less than 20 seconds remaining on the shot clock.

2004

JANUARY 6, 2004 The WNBA holds a Dispersal Draft to disseminate the players from the Cleveland Rockers. The Phoenix Mercury select forward Penny Taylor with the first overall selection.

APRIL 17, 2004 The league holds the 2004 WNBA Draft, and Phoenix takes the University of Connecticut's Diana Taurasi as the #1 overall pick.

JUNE 17, 2004 Ticha Penicheiro passes Teresa Weatherspoon to take over the number one spot in career assists.

JULY 29, 2004 Lisa Leslie scores her 4,000th career point and becomes the first WNBA player to reach the milestone.

AUGUST 2-31, 2004 The WNBA stops play to give players the opportunity to compete in the 2004 Olympic Games in Athens, Greece.

AUGUST 5, 2004 USA Basketball defeats the WNBA All-Stars 74-58 as the two teams faceoff in the historic game at Radio City Music Hall in New York City. The game was a send off for the US Women's National Team as they prepared to compete in the 2004 Olympic Games in Athens.

SEPTEMBER 10, 2004 Lisa Leslie records the WNBA's third triple-double, tying Margo Dydek's record for blocked shots in the process as her 29 points, 15 rebounds and 10 blocked shots leads Los Angeles to an 81-63 victory over the Detroit Shock.

OCTOBER 12, 2004 The Seattle Storm win their first WNBA title against the Connecticut Sun before a sell-out crowd of 17,072. For the first time in WNBA history, all three games of the WNBA Finals were sell-outs. Seattle guard Betty Lennox averaged 22.3 points for the three games on her way to earning the series MVP.

DECEMBER 1, 2004 The Charlotte Sting beat the odds to win the first pick in the 2005 WNBA Draft in the fourth annual WNBA Draft Lottery. Charlotte had only a 9.7 percent chance of capturing the first pick.

2005

FEBRUARY 8, 2005 NBA Commissioner David Stern announces that the WNBA will be expanding to Chicago for the 2006 season. The Chicago Sky becomes the second WNBA team to be owned and run by an entity outside of the NBA. In 2003, the Connecticut Sun became the first independently owned and operated WNBA team.

WNBA HISTORY

FEBRUARY 15, 2005 Donna Orender is appointed by David Stern as the second president of the WNBA.

APRIL 16, 2005 The league holds the 2005 WNBA Draft, and Charlotte takes the University of Minnesota center Janel McCarville as the #1 overall pick.

MAY 24, 2005 Sheila Johnson, co-founder of Black Entertainment Television, becomes the WNBA's first African-American female owner when she joined Ted Leonsis' Lincoln Holdings LLC, which in turn purchased the Washington Mystics from Washington Wizards' owner Abe Pollin.

JULY 13, 2005 Katie Smith becomes the first woman in U.S. basketball history to score 5,000 points in her professional career (WNBA and ABL).

AUGUST 18, 2005 Anne Donovan becomes the first female WNBA coach – and fourth overall in the league – to win 100 games.

SEPTEMBER 18, 2005 Sheryl Swoopes becomes the first three-time WNBA Most Valuable Player in league history.

SEPTEMBER 20, 2005 The Sacramento Monarchs clinch the 2005 WNBA Championship, bringing the city of Sacramento their first basketball title.

OCTOBER 24, 2005 The Minnesota Lynx beat the odds to win the first pick in the 2006 WNBA Draft in the fifth annual WNBA Draft Lottery. Minnesota had only a 16.7 percent chance of capturing the first pick.

2006

FEBRUARY 1, 2006 The WNBA announces the 2006 WNBA Draft and Pre-Draft Camp will be held in Boston, site of the NCAA Women's Final Four. The WNBA events will conclude a week-long celebration of women's basketball emanating from Boston. APRIL 5, 2006 The league holds the 2006 WNBA Draft, and Minnesota takes the Louisiana State University's Seimone Augustus as the #1 overall pick.

JUNE 13, 2006 The WNBA All-Decade Team is selected by fans, a panel of national and WNBAmarket media and the league's current players and coaches The team is comprised of the 10 best and most influential players from its first 10 years of play. Players named are: Sue Bird, Tamika Catchings, Cynthia Cooper, Yolanda Griffith, Lauren Jackson, Lisa Leslie, Katie Smith, Dawn Staley, Sheryl Swoopes and Tina Thompson. Van Chancellor, who led the Houston Comets to consecutive WNBA championships in the league's first four seasons, was named the WNBA's Coach of the Decade.

JULY 12, 2006 The 2006 WNBA All-Star Game takes place at New York City's Madison Square Garden. Four rookies – Seimone Augustus, Cappie Pondexter, Sophia Young and Candice Dupree – are named All-Stars. The East squad, led by All-Star MVP Katie Douglas of the Connecticut Sun, earns its first–ever victory with a 98-82 decision. Off the court, the inaugural All-Star Salute: Celebrating Inspiration Luncheon is a key highlight of the festivities as former Secretary of State Madeleine Albright is the keynote speaker.

JUNE 23, 2006 In a game against the San Antonio Silver Stars, Los Angeles Sparks center Lisa Leslie scores the 5,000th point in her WNBA career and becomes the first player in WNBA history to reach that milestone.

AUGUST 10, 2006 Diana Taurasi scores a WNBA single-game record 47 points in a tripleovertime game against Houston. Taurasi would also finish the 2006 season with new WNBA records for most points in a single-season (860) and highest scoring average in a single season (25.3). AUGUST 30, 2006 As part of the League's 10th Anniversary season, the WNBA Greatest Moment presented by AOL.com is unveiled during Game 1 of the 2006 WNBA Finals. Fans, who were able to log on to www.aol.com/ wnba, voted Teresa Weatherspoon's half-court, buzzer-beater — a shot that propelled the New York Liberty to victory in Game 2 of the 1999 WNBA Finals and on to a deciding Game 3 against the Houston Comets — as their favorite moment in the WNBA's 10-year history.

SEPTEMBER 3, 2006 Lisa Leslie of the Los Angeles Sparks is named MVP for the third time in her career after having also earned the honor in 2001 and 2004. Leslie joined the Houston Comets' Sheryl Swoopes as the only players in WNBA history to capture MVP honors three times.

SEPTEMBER 9, 2006 The 2006 WNBA Finals see the Detroit Shock earn their second league championship when they topped the Sacramento Monarchs in the first WNBA Finals match up ever to reach a fifth and deciding game. The historic game featured a sellout crowd of 19,671 at Joe Louis Arena in Detroit, the second highest Finals crowd in WNBA history. Detroit's Deanna Nolan is named Finals MVP.

OCTOBER 26, 2006 The Phoenix Mercury wins the sixth annual Draft Lottery and earns the top pick in the 2007 WNBA Draft. It marks the first time that the team whose odds of winning the top pick were mathematically the smallest actually came away with the #1 pick.

NOVEMBER 7, 2006 The WNBA announces the creation of the Dawn Staley Community Leadership Award. The award will be presented to the player who best exemplifies the characteristics of a leader in the community and will reflect Staley's contagious leadership, spirit, charitable efforts and love for the game. **DECEMBER 7, 2006** The WNBA Board of Governors approves the sale of the Los Angeles Sparks to an investment group led by Katherine E. Goodman and Carla J. Christofferson.

DECEMBER 13, 2006 The Charlotte Bobcats Organization announces that it will no longer operate the Charlotte Sting.

2007

JANUARY 8, 2007 The WNBA holds a Dispersal Draft to disseminate the players from the Charlotte Sting. The Chicago Sky select guard Monique Currie with the first overall selection.

JANUARY 30, 2007 Rule changes are announced for the 2007 season and include the following: the backcourt rule requires offensive teams to bring the ball across the mid-court line within eight seconds rather than 10 seconds; the timeout rule requires that officials grant requests for a timeout (full or 20-second) by a player in the game or the head coach; and the teams will now be able to designate 11 active players and up to two inactive players on playoff rosters, with the ability to activate any inactive players on a game-by-game basis.

JANUARY 31, 2007 The WNBA Board of Governors approves the sale of the Houston Comets to Hilton Koch/Hilton Acquisitions, LLC.

FEBRUARY 16, 2007 Electronic Arts announces that six WNBA players are featured in a new videogame *NBA STREET Homecourt*. Sue Bird, Tamika Catchings, Lauren Jackson, Lisa Leslie, Sheryl Swoopes and Diana Taurasi are the first female professional athletes to ever be featured and go head-to-head with their male counterparts in a videogame.

MARCH 31, 2007 Former University of Texas Head Coach Jody Conradt becomes the inaugural recipient of the WNBA Inspiring Coach Award.

ConnecticutSun.com

WNBA

APRIL 4, 2007 The 2007 WNBA Draft presented by adidas takes place in Cleveland, marking the second straight year that the draft was held immediately following the NCAA Women's Division I Championship Game and conducted in the same city as the Final Four. The Phoenix Mercury make Lindsey Harding the top overall pick before trading her to the Minnesota Lynx in exchange for Tangela Smith. The fast-paced draft earned a place in league history when Jessica Davenport, the second overall pick, was subsequently traded from San Antonio to New York in exchange for all-star guard Becky Hammon and a future selection. It marked the first time in WNBA history that the top two picks were traded on Draft Day.

JULY 15, 2007 The 2007 WNBA All-Star Game, the league's eighth such contest, is played in front of a sellout audience on July 15 at the Verizon Center in Washington, D.C. A crowd of 19,487 fans witnessed the East defeat the West, 103-99, as Cheryl Ford of the Detroit Shock clinched the MVP honors. A key highlight of the All-Star festivities in 2007 was the second annual All-Star Salute: Inspiring Women Luncheon, featuring keynote speaker and Secretary of State Dr. Condoleezza Rice.

JULY 15, 2007 Signaling a major milestone in its second decade, the WNBA reaches an eight-year agreement with ESPN to have ABC, ESPN and ESPN2 televise games through the 2016 season. The agreement was announced in conjunction with the 2007 WNBA All-Star Game by Donna Orender, WNBA President, and John Skipper, ESPN Executive Vice President, Content. The agreement extends the WNBA's relationship with ESPN, which began with the league's inaugural season in 1997, to 20 seasons.

JULY 24, 2007 Seattle's Lauren Jackson scores 47 points in a 97-96 overtime loss to the Washington Mystics, tying Diana Taurasi for the WNBA record for most points in a single game.

JULY 27, 2007 Lauren Jackson scores her 4,000th career point during a 89-75 win over the Indiana Fever, becoming the youngest and fastest player in league history to reach the milestone. Jackson reaches the milestone in 209 games.

SEPTEMBER 5, 2007 Lauren Jackson is named MVP of the league for the second time in her career after having also earned the honor in 2003. Jackson led the WNBA in scoring, rebounding and double-doubles and was also named the WNBA's Player of the Week on five occasions. Jackson joined Lisa Leslie, Sheryl Swoopes and Cynthia Cooper as the only players in WNBA history to capture multiple MVP honors.

SEPTEMBER 16, 2007 The 2007 WNBA Finals see the Phoenix Mercury win their first-ever championship behind the play of Diana Taurasi, Penny Taylor and Cappie Pondexter, who was named Finals MVP. The Mercury capped the most exciting WNBA season ever by defeating the defending champion Detroit Shock in five games. It marked the first time that a WNBA Championship has been won on the road, and Mercury head coach Paul Westhead became the first head coach to win both a WNBA title and an NBA title (1980, Los Angeles Lakers). Total attendance for the 2007 WNBA Finals between the Phoenix Mercury and the Detroit Shock was 74,178, establishing a new all-time WNBA Finals record. In addition, Game 5's crowd of 22,076 at The Palace of Auburn Hills tied the all-time, single-game attendance record for the WNBA Finals (also set on Sept. 16 2003 of the 2003 WNBA Finals, Los Angeles at Detroit).

OCTOBER 17, 2007 WNBA President Donna Orender announces that the City of Atlanta was awarded a WNBA expansion team for the 2008 season. The new team will be owned and operated by Atlanta businessman J. Ronald Terwilliger.

OCTOBER 23, 2007 The Los Angeles Sparks win the seventh annual Draft Lottery and earned the top pick in the 2008 WNBA Draft. The Sparks won the lottery for the first time in franchise history, after tying the Minnesota Lynx for fewest wins in 2007.

2008

JANUARY 23, 2008 The Atlanta expansion franchise unveils their team name, logo and colors. The Atlanta Dream's color scheme will consist of sky blue and red.

JANUARY 28, 2008 The WNBA and the WNBAPA sign the league's third collective bargaining agreement covering six seasons, commencing with the 2008 season and continuing through 2013.

JANUARY 29, 2008 Rule changes are announced for the 2008 season and include the following: the inbounding rule will permit a player to pass the ball anywhere (frontcourt or backcourt) on the court during the final minute of the fourth period and the final minute of any overtime period; players not occupying lane spaces shall now remain behind the threepoint line (above the free-throw line extended) during free-throws; and instant-replay rules will now require automatic video reviews by the officiating crew in the case of flagrant fouls that result in ejections and other player altercations.

FEBRUARY 6, 2008 The WNBA holds an Expansion Draft to build the inaugural roster of the Atlanta Dream. The Dream selected one player from each team, including Betty Lennox, Katie Feenstra, Erika DeSouza and Kristin Havnie. The Dream also orchestrated trades for Iziane Castro Margues and Ivory Latta.

FEBRUARY 28, 2008 Force 10 Hoops, L.L.C., the entity owned by Seattle businesswomen and civic leaders Anne Levinson, Ginny Gilder, Lisa Brummel and Dawn Trudeau, purchases the Seattle Storm. Seven WNBA teams now fall under the independent ownership model: the Atlanta Dream, Chicago Sky, Connecticut Sun, Houston Comets, Los Angeles Sparks, Seattle Storm and Washington Mystics. APRIL 4, 2008 North Carolina State Head Coach Seattle Storm. Seven WNBA teams now fall

Kay Yow is honored with the WNBA's Inspiring Coach Award during the Women's Final Four activities in Tampa, Florida.

APRIL 9, 2008 The 2008 WNBA Draft presented by adidas takes place in Tampa, marking the third year that the draft was held immediately following the NCAA Women's Division I Championship Game and conducted in the same city as the Final Four. Candace Parker, Sylvia Fowles and Candice Wiggins were selected as the top three overall picks.

MAY 17, 2008 Candace Parker of the Los Angeles Sparks nearly posts a triple-double in her pro debut vs. Phoenix. She had 34 points, 12 rebounds and 8 assists. Her 34 points broke the record for a rookie in a debut game.

MAY 29, 2008 On May 29 in a double-overtime loss at Indiana, Candace Parker becomes the first player in WNBA history to record a 5x5, which is a total of five or more in five different categories. Parker had 16 points, 16 rebounds, six blocks, five assists and five steals.

JUNE 6, 2008 Tina Thompson of the Houston Comets becomes just the second player in WNBA history to reach the 5,000 point milestone, joining Lisa Leslie.

JUNE 22 & 24, 2008 Candace Parker dunks in back-to-back games, joining Lisa Leslie as the only players to have dunked in a WNBA game.

WNBA HISTORY

JUNE 28, 2008 Lisa Leslie of the Los Angeles Sparks becomes the first WNBA player to record 3,000 career rebounds.

JULY 30, 2008 Robin Roberts, co-anchor of ABC News' *Good Morning America*, is honored as the recipient of the 2008 WNBA Inspiration Award. Roberts is the keynote speaker at the WNBA Inspiring Women Luncheon in San Francisco, an event that also honored the U.S. Olympic Women's Basketball Team and served as a final send-off to the Beijing the Olympic Games.

JULY 28-AUG. 27, 2008 The WNBA stops play to give players the opportunity to compete in the 2008 Olympic Games in Beijing, China. The U.S. Olympic Women's Basketball Team defeated Australia in the gold medal game, while Russia defeated China for the bronze. The United States has now won four consecutive Olympic gold medals.

AUGUST 31, 2008 Katie Smith of the Detroit Shock reaches the 5,000 career point milestone, joining Lisa Leslie and Tina Thompson.

SEPTEMBER 5, 2008 Ticha Penicheiro of the Sacramento Monarchs becomes the first player in WNBA history to record 2,000 career assists.

OCTOBER 3, 2008 Los Angeles Sparks forward Candace Parker is named the Hanns-G 'Go Beyond' Rookie of the Year as well as the WNBA Most Valuable Player presented by T-Mobile. It marks the first time a rookie won both awards in the same year. The top overall pick in the 2008 WNBA Draft, Parker capped a season in which she also earned All-WNBA First Team honors, two Hanns-G 'Go Beyond' Rookie of the Month Awards (May and July), one Player of the Week Award (Aug. 31) and the Peak Performer Rebounding Award. **OCTOBER 5. 2008** The 2008 WNBA Finals see the Detroit Shock sweep the San Antonio Silver Stars in three games. The Shock earned their third championship in six years. Detroit's Katie Smith was named Finals MVP.

DECEMBER 2, 2008 The League announces that the Houston Comets, an original member of the WNBA, would suspend operations.

DECEMBER 9, 2008 The WNBA holds a Dispersal Draft of the Houston Comets players. Teams drafted in inverse order of their regularseason finish in 2008. The Atlanta Dream selected Sancho Lyttle with the first pick, the Washington Mystics chose Matee Ajavon with the second selection and the Chicago Sky took Mistie Williams with the third pick.

DECEMBER 9, 2008 The Atlanta Dream win the eighth annual WNBA Draft Lottery and earned the top pick in the 2009 WNBA Draft. The winning team had 420 chances out of 1,000 to receive the first overall selection. The lottery went exactly according to odds for the first time in WNBA history.

2009

FEBRUARY 5, 2009 The WNBA Board of Governors votes to allow the expanded use of instant replay by game officials. The two modifications will allow referees to use instant replay 1.) to determine at any point during a game whether a field goal was correctly scored as a two- or three-point field goal, and, for the purposes of awarding the correct number of free throws, whether a shooter was fouled while taking a two- or three-point attempt and 2.) when the game clock malfunctions during a play concluding with no time remaining on the clock (0:00) at the end of any quarter or overtime period. APRIL 7, 2009 University of Tennessee head coach Pat Summit is named the recipient of the WNBA's Inspiring Coach Award.

APRIL 9, 2009 The 2009 WNBA Draft presented by adidas takes place at the NBA Entertainment studios in Secaucus, NJ. Angel McCoughtry, Marissa Coleman and Kristi Toliver were selected as the top three overall picks

MAY 13, 2009 WNBA LiveAccess, a new feature on WNBA.com that provides fans with free access to more than 200 live game Webcasts, is launched and allows fans around the world to access live game Webcasts on individual team Web sites.

JUNE 1, 2009 The Phoenix Mercury announces a groundbreaking marquee partnership with LifeLock to launch the first-ever branded jersey in WNBA or NBA history. The LifeLock name will appear on the front of Phoenix Mercury player jerseys and on warm-up suits through the 2011 season.

JUNE 5, 2009 The Los Angeles Sparks reach an agreement with the Farmer's Insurance Group of Companies to become the second team to secure a marquee partnership and wear branded jerseys. The Farmer's Insurance Group of Companies name and logo will appear on player jerseys.

JUNE 14, 2009 Tamika Raymond is named the recipient of the 2009 Dawn Staley Community Leadership Award.

JULY 17, 2009 Sue Bird of the Seattle Storm reaches the 3,000-point plateau, becoming just the third player in league history to score 3,000 points and hand out 1,000 career assists. (Shannon Johnson and Vickie Johnson)

JULY 29, 2009 Cokie Roberts, political commentator for ABC News, senior news analyst for NPR News, and bestselling author, is honored as the recipient of the 2009 WNBA Inspiration Award. Roberts served as the keynote speaker at the WNBA Inspiring Women Luncheon in Chicago. AUGUST 10, 2009 Lisa Leslie of the Los Angeles Sparks becomes the first player in WNBA history to record 6,000 career points.

AUGUST 15, 2009 Lauren Jackson of the Seattle Storm scores her 5,000th point against the Atlanta Dream, becoming the youngest and fastest player in league history to reach the milestone. Jackson joins Lisa Leslie, Tina Thompson and Katie Smith as the WNBA's 5,000 point scorers.

SEPTEMBER 5, 2009 Diana Taurasi of the Phoenix Mercury scores her 4,000th point, eclipsing Lauren Jackson as the youngest and fastest player in league history to reach the milestone. Taurasi accomplishes the feat in 197 games.

SEPTEMBER 26, 2009 Lisa Leslie tallies 22 points and 9 rebounds in the final game of her WNBA career as the Los Angeles Sparks are defeated by the Phoenix Mercury in the Western Conference Finals. Leslie had previously announced that 2009 would be her final season, and retires as the all-time WNBA leader in points (6,263) and rebounds (3,307).

SEPTEMBER 29, 2009 The Mercury's Diana Taurasi wins the WNBA Most Valuable Player Award presented by Kia Motors, marking the first MVP honor of her professional career. Taurasi tallied 20.4 points per game and recorded 20+ points in 20 games in 2009.

OCTOBER 9, 2009 The Phoenix Mercury defeats the Indiana Fever to clinch the WNBA Championship for the second time in three years. Finals MVP Diana Taurasi, Cappie Pondexter and Penny Taylor led the Mercury and held off a late rally by the tenacious Indiana Fever for a 94-86 victory in the deciding Game 5. The 2009 WNBA Finals also featured three sellouts plus the highest total attendance figure (82,018) in WNBA Finals history. Overall, average attendance for the 2009 WNBA Playoffs increased 18.5% over 2008 (9,979 vs. 8,420).





AMERICA RUNS ON DUNKIN"





OCTOBER 20, 2009 The Detroit Shock relocates to Tulsa, Oklahoma under the ownership of Bill Cameron, David Box and Tulsa Pro Hoops, LLC. Nolan Richardson is named the team's general manager and head coach.

OCTOBER 29, 2009 Kathy Betty becomes managing partner of the Atlanta Dream after the investment group Dream Too, LLC purchases the team from Terwilliger.

NOVEMBER 5, 2009 The Minnesota Lynx win the ninth annual WNBA Draft Lottery and earned the top pick in the 2010 WNBA Draft. Minnesota had 428 chances out of 1,000 to receive the first overall selection by virtue of owning New York's combinations (261) in addition to its own (167).

NOVEMBER 20, 2009 The Maloof Family announces that they will no longer operate the Sacramento Monarchs.

DECEMBER 4, 2009 The WNBA Competition Committee and Board of Governors approves the expanded use of instant replay by game officials in the following situations: 1.) To determine at any point during the game whether a 24-second shot clock violation occurred prior to the release of a successful field goal attempt or prior to a foul being committed and 2.) To determine during the last minute of regulation play and the last minute of any overtime period which player last touched the ball prior to it going out-ofbounds or whether the ball was last touched simultaneously by two opponents. **DECEMBER 14, 2009** The WNBA holds a Dispersal Draft of the Sacramento Monarchs players. The New York Liberty selected Nicole Powell with the first pick while the Minnesota Lynx chose Rebekkah Brunson second and the Connecticut Sun took DeMya Walker with the third selection. The Chicago Sky selected Courtney Paris and the San Antonio Silver Stars took Laura Harper to round out the top five picks. Teams drafted in inverse order of their regular-season finish in 2009.

2010

JANUARY 23, 2010 The Tulsa franchise unveils their team name, logo and colors. The Tulsa Shock's color scheme will consist of black, red and gold.

APRIL 8, 2010 The 2010 WNBA Draft presented by adidas takes place at the NBA Entertainment studios in Secaucus, NJ. Tina Charles, Monica Wright, Kelsey Griffin, Epiphanny Prince and Jayne Appel were selected as the top five overall picks.

P Holder LLC. All rights reserved.

ConnecticutSun.com




CONNECTICUT SUN COMMUNITY RELATIONS

CIAC GIRLS HIGH SCHOOL BASKETBALL LUNCHEON & RECOGNITION



On March 17th, the Connecticut Sun hosted the Fifth Annual Connecticut Interscholastic Athletic Conference Girls High School Basketball Luncheon, honoring the players and coaches of the eight teams that would play for state championship titles. Sun Guard Kara Lawson served as the keynote speaker. Approximately 200 guests attended the event, including John Pierson, Sports Anchor for WTNH.

The Connecticut Sun will recognize the accomplishments of the four high school girls' basketball



championship teams on Sunday, June 6. The schools will be honored on court during a halftime ceremony. Sun General Manager Chris Sienko will present each team with a plaque commemorating their special journey, and the Sun will display a framed jersey from each team on the arena concourse throughout the 2010 season.

COMMUNITY MVP AWARD

The Community MVP Award honors an individual or organization that has made an overwhelming impact on the lives of others. The award is presented prior to each Sun home game to those



making exceptional and lasting contributions to our community through their dedication and humanitarian spirit. Last year's award recipients included the Charter Oak Cultural Center, the Diaper Bank, American Farmland Trust and Give 2 the Troops.

COMMUNITY TICKET PROGRAM

The Connecticut Sun Community Ticket Program provides underserved children and local nonprofit organizations the chance to experience a Connecticut Sun game. Because of generous sponsors like Bank of America and Pitney Bowes, over 700 individuals had the opportunity to attend an exciting basketball game and be exposed to positive female role models in 2009.

DONATION & PLAYER APPEARANCE REQUESTS

The Connecticut Sun is committed to partnering with the community in order to enhance the lives of families and youth. Through these partnerships, we provide support in the areas of youth education, fitness and basketball outreach. We strongly believe community involvement is not only the responsibility of our team, but also an opportunity to show our support for the great number of organizations which work tirelessly to help those in need.

In 2009, the Connecticut Sun donated over \$10,000 in autographed items and game tickets to over 130 organizations. Additionally, Sun players and coaches contributed over 200 hours of community service.

Our Community Relations department handles all requests for community donations and appearances (including player, coach, mascot and dance team.) All requests must be received in writing at least 60 days prior to the scheduled event date and must be on organization/company letterhead. **Requests should be sent to:** *Connecticut Sun, c/o Community Relations Requests*

1 Mohegan Sun Blvd. Uncasville, CT, 06382.

Requests can also be faxed to: (860) 862-4010.



FAST BREAK TO READING

The Connecticut Sun & Pitney Bowes partnered together once again to raise awareness around literacy through the "Fast Break to Reading" program. As part of the partnership, Pitney Bowes sponsored five (5) Reading Time-Outs throughout Connecticut. Sun players, along with representatives from Pitney Bowes, were on hand at each event to read to area youth and discuss the importance of education.



GO RED FOR WOMEN

The Connecticut Sun joined forces with the American Heart Association to help fight back against heart disease, the number one killer of women in the United States. Heart disease survivors and supporters received a red and white autographed basketball from Sun players as part of the pre-game ball exchange. Additionally, information about Go Red for Women and the American Heart Association programs and other issues were available through in-game features and along concourse. Also, Sun players wore Go Red for Women T-shirts during warm-ups.

HOLIDAY CARAVAN



PACK THE PLACE PINK

The Connecticut Sun, along with the WNBA, is focused on generating awareness and educating women about breast cancer. As part of the Sun's Breast Health Awareness Initiative, the team partnered with the William Backus Hospital to host a "Pack the Place Pink" game night. In addition to providing pink ribbons to all fans, the Sun players wore special pink uniforms that were auctioned on wnba.com and presented pink and white basketballs to breast cancer survivors. There was also a pre-game reception held for survivors, their families and the medical staff from the Cancer Services division of Backus Hospital.



The Connecticut Sun is dedicated to

serving the community all year long.

We are especially focused on reaching those in need during the holidays.

Throughout December, Head Coach Mike

Thibault and Blaze, the Sun mascot,

to patients at the Ronald McDonald

Children's Hospital. Connecticut

Haven Hospital.

ioined front office staff to deliver gifts

House of Connecticut, UMass Memorial

Children's Medical Center and Yale New

THANKSGIVING WITH THAMES RIVER FAMILY PROGRAM

For the fifth year in a row, the Sun's head coach Mike Thibault and Sun staff



joined over 80 residents of Thames River Family Programs for Thanksgiving dinner. Mohegan Sun sponsored the meal, while Blaze, Sun mascot, entertained the kids for the November 17 event.

CONNECTICUT SUN FOUNDATION

In 2007, the Connecticut Sun established the Connecticut Sun Foundation, a charitable organization dedicated to improving the lives of Connecticut's youth by supporting athletic and educational endeavors. Interests include providing educational scholarships to high school seniors, and grants for the refurbishment of basketball courts and equipment. The Sun takes pride in giving back to the community where our fans live, work and play. We are committed to using our resources to leave a lasting legacy in Connecticut, supporting fitness and education programs that will help to create the foundation for healthy and rewarding lives.

BRIGHT HORIZONS SCHOLARSHIP

Each season the Connecticut Sun Foundation awards a \$10,000 scholarship (\$2,500 annually) to a graduating high school student who will attend an accredited four-year college or university in the state of Connecticut. Applicants for the scholarship must meet a variety of criteria, which

includes but is not limited to, a demonstrated financial need. All applicants must provide information detailing their extracurricular school activities and honors, secure two letters of recommendation that reference their academic and community status as well as a 500-word essay describing the greatest challenge in their community and how they hope to make a positive impact. Previous



winners include Rebecca Wilcox, a 2007 graduate of Terryville High School and current sophomore at the University of Connecticut; Audrey Sperry, a 2008 graduate of Windsor High School and current Connecticut College freshman; and Christina Mezes, a 2009 graduate of Olde Lyme High School and current UConn Husky.

GOLF TOURNAMENT

Last year's Second Annual Connecticut Sun Foundation Golf Tournament raised over \$20,000 for the Foundation's athletic and academic initiatives. The Third Annual Golf Tournament is scheduled for Wednesday, July 21 at the Mohegan Sun Country Club at Pautipaug. Participants will join the entire Sun roster, coaches and front office staff for a round of golf, dinner and a silent auction. All proceeds from the tournament will benefit the Connecticut Sun Foundation.

For more information, visit www.connecticutsun.com and click on "Community".

ConnecticutSun.com



ABOUT MOHEGAN SUN ARENA

Home to the WNBA's Connecticut Sun, the 10,000-seat, state-of-the-art Mohegan Sun Arena opened in November of 2002, and is now internationally recognized as a premier entertainment facility. Ranked fourth in Billboard Magazine's 2008 and 2009 year-end review of the top 10 worldwide venues with a seating capacity of between 5.001-10.000. Mohegan Sun Arena was also ranked fifth in the same category for the entire decade. Poll Star rated the venue 18th on its international rankings chart for 2008, and Billboard also recognized Mohegan Sun Arena for having a top 25 box office score with a remarkable 10 Billy Joel sellouts. Also in 2008, the Board of Directors for the Academy of Country Music selected Mohegan Sun as the "Casino of the Year," for the second time. It was also honored by the ACM in 2005. Kenny Chesney, the 2008 ACM Entertainer of the Year, returned to Mohegan Sun Arena for the second straight year in 2009. The arena has hosted championship boxing, college and professional men's and women's basketball, Davis Cup tennis, professional bull riding and professional bowling. This year, the WNBA All Star Game returns to Mohegan Sun for the second time since. World-renowned performers who have played at the arena include Elton John, Michael Buble, Neil Diamond, Fleetwood Mac, Jimmy Buffett, Britney Spears, Cher, Rascal Flatts, Bon Jovi, Keith Urban, Carrie Underwood, Phil Collins, Shania Twain, Janet Jackson, Aerosmith, Rod Stewart and Justin Timberlake.

ABOUT MOHEGAN SUN AND THE MOHEGAN TRIBE



Mohegan Sun, owned by the Mohegan Tribe, is one of the largest, most distinctive and spectacular entertainment, gaming, shopping and meeting destinations in the United States. Situated on 240 acres along the Thames River in scenic southeastern Connecticut, Mohegan Sun is within easy access of New York, Boston, Hartford and Providence and located 15 minutes from the museums, antique shops and waterfront of Mystic Country. What began with Casino of the Earth in 1996 has evolved into a legendary destination that now includes Casino of the Sky and Casino of the Wind, with nearly 350,000 square feet of total gaming space; The Shops at Mohegan Sun, featuring more than 60 retail shops and dining venues ranging from food court-style to gourmet; the 10,000-seat Mohegan Sun Arena for world-class sporting events and convention space and a world-class spa.

More information is available by calling 1.888.226.7711 or visiting mohegansun.com.

Mohegan Sun Arena

2010 ARENA SEATING CHART





ConnecticutSun.com

INFORMATION

SOLAR POWER



In its seventh season, the Solar Power Dance Team is comprised of twelve energetic and spirited dancers that will be sure to keep Sun fans on their feet!

Andrea Ricci

Directed by Andrea Ricci, Solar Power performs at all Sun home

games. Solar Power will also join the Sun players, coaches and front office staff on various community events throughout the year.

JR. MUNCHKINS



The Jr. Munchkin Dance Team, sponsored by Dunkin' Donuts, returns for their fifth season! This hip hop team comprised of kids ages 7-15 brings a new level of energy to the Mohegan Sun Arena. Watch for them at various games throughout the season!



SENIOR SUN

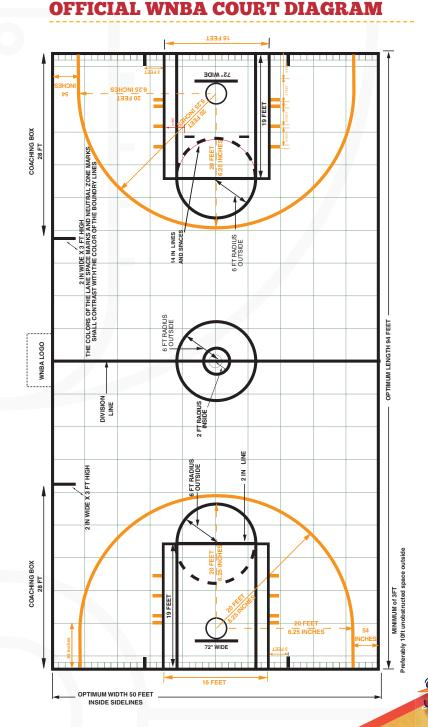
The Senior Sun Dance Team is back again after a great response last year. This group of women and men ages 50 and above are eager to show their stuff! Get ready for the hippest group in town!



Blaze is the official mascot of the Sun. Blaze's sunny disposition has warmed the hearts of thousands. Bright and full of energy, Blaze is up every day at dawn getting ready to entertain fans and cheer on our favorite WNBA team.

APPEARANCES

To schedule Solar Power or Blaze for an upcoming event, contact the Sun at 860.862.4000.



ConnecticutSun.com