HAMILTON TIGER-CATS

2017

MEDIA GUIDE







SEASON SCHEDULE Com Horton



PRE-SEASON

THU JUN. 8 7:30 PM



PRE-SEASON

FRI JUN. 16 7:30 PM





WEEK 1

ര



SUN JUN. 25 4:00 PM

WEEK 2



WEEK 3 ര



SAT JUL. 8 10:00 PM

WEEK 4

VS

SAT JUL. 15

7:30 PM

WEEK 5



THU JUL. 20 7:30 PM

WEEK 6

ര



SAT JUL. 29 9:30 PM

WEEK 7

ര



FRI AUG. 4 9:30 PM

WEEK 8



SAT AUG. 12 7:30 PM

WEEK 9

VS

FRI AUG. 18 7:30 PM

WEEK 10

WEEK 11

VS

MON SEP. 4 6:30 PM

WEEK 12



SAT SEP. 9 6:00 PM

WEEK 13

VS



FRI SEP. 15 7:00 PM

WEEK 14

(Q)



FRI SEP. 22 11:00 PM

WEEK 15

VS



SAT SEP. 30 6:30 PM

WEEK 16 @

FRI OCT. 6 8:30 PM

WEEK 17



7:00 PM

WEEK 18 @



SUN OCT. 22 1:00 PM

WEEK 19

@

FRI OCT. 27 7:00 PM

WEEK 20 VS

FRI NOV. 3 7:00 PM

EASTERN SEMI-FINAL: SUN NOV. 12 - 1:00 PM EASTERN FINAL: SUN NOV. 19 - 1:00 PM 105[™] GREY CUP: SUN NOV. 26 - 6:00 PM

TABLE OF CONTENTS

| TIM HORTONS FIELD SEATING MAP | 2 |
|---------------------------------------|-----|
| CLUB DIRECTORY | 3 |
| Football Operations | 4 |
| Business Operations | 5 |
| Executives | 6 |
| Coaches | 8 |
| Football Operations Cont'd | 22 |
| Business Operations Cont'd | 23 |
| VETERAN PLAYERS | 25 |
| FIRST YEAR PLAYERS | 93 |
| 2016 IN REVIEW | 105 |
| 2016 Game Recaps | 106 |
| AWARDS & HONOURS | 117 |
| CFL All Stars | 118 |
| All-Time Divisional All-Stars | 120 |
| CFL Player Awards Tiger-Cats Nominees | 123 |
| CFL Hall of Fame Inductees | 126 |
| Wall of Honour | 128 |
| RECORDS & HISTORY | 129 |
| Regular Season Results | 130 |
| Regular Season Summary | 148 |
| Playoff History | 150 |
| Grey Cup History | 152 |
| Club Records Regular Season | 155 |
| Season Leaders | 163 |
| All-Time Individual Leaders | 165 |
| Individual Records | 171 |
| Playoff Records | 181 |
| Grey Cup Records | 184 |
| Regular Season Attendance | 186 |
| Coaching and GM History | 188 |
| Draft History | 189 |
| All-Time Roster | 192 |

EDITOR: Aaron Gogishvili

EDITORIAL ASSISTANCE: Spencer Sharkey, Eric Clutsam, Michelle Rechkemmer, Mitch Donais

PUBLISHER: Hamilton Tiger-Cats Football Club

DESIGN & LAYOUT: Sabrina Maharaj — OnPointDesign.ca



PRINTED BY: The Printing House



PHOTOS: John & Eddie Sokolowski, Brandon Taylor

ARCHIVAL PHOTOS: Canadian Football Hall of Fame



CFL STATS & HISTORICAL INFO: Steve Daniel



HAMILTON TIGERCATS

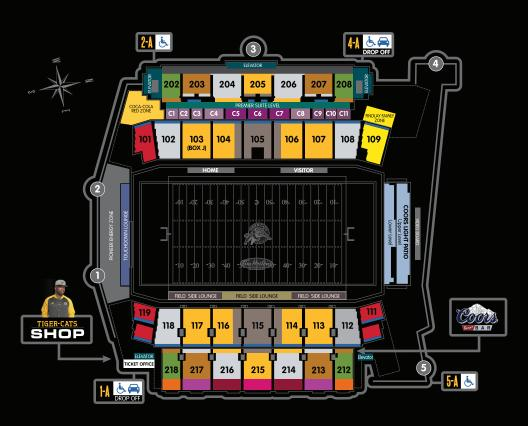


@TICATS



TIM HORTONS FIELD

SEATING MAP







TICATS.CA



HAMILTON TIGERCATS @TICATS





MAMILTONTIGERCATS



| COACHING STAFF | |
|--|-----------------|
| Vice President of Football Operations & Head Coach | Kent Austin |
| Defensive Coordinator | Jeff Reinebold |
| Offensive Coordinator & Receivers Coach | Stefan Ptaszek |
| Special Teams Coordinator | Dennis McKnight |
| Offensive Line Coach | Mike Markuson |
| Running Backs Coach | Corey Grant |
| Defensive Run Game Coordinator & Linebackers Coach | Philip Lolley |
| Defensive Line Coach | Dennis McPhee |
| Defensive Backs Coach | James Stanley |
| Defensive & Special Teams Assistant | William Fields |
| Offensive Quality Control | Jarryd Baines |

| FOOTBALL OPERATIONS | |
|--|-----------------|
| Vice President of Football Operations & Head Coach | Kent Austin |
| General Manager | Eric Tillman |
| Assistant General Manager & Director of Canadian Scouting | Drew Allemang |
| Assistant General Manager & Director of Football Operations | Shawn Burke |
| Coordinator, U.S. Scouting | Rich Massaro |
| Video Coordinator | Matt Allemang |
| Coordinator, Player Services & Football Operations Assistant | Spencer Boehm |
| Coordinator, Football Operations | Alex Russell |
| Assistant Video Coordinator | Fernando Tabora |
| Assistant Video Coordinator | Andrew Wiley |

| MEDICAL, TRAINING & EQUIPMENT | STAFF |
|-------------------------------|-------|
| f High Performance | - |

| Director of High Performance | Matt Nichol |
|--|--------------------------|
| Medical Director & Orthopaedic Surgeon | Dr. Olufemi Ayeni |
| Head Athletic Therapist | Kellen Antoniuk |
| Assistant Athletic Therapist | Claire Toffelmire |
| Assistant Athletic Therapist | Erin McGoldrick |
| Strength & Conditioning Coach | Chris Desrosiers |
| Equipment Manager | Drew Strohschein |
| Assistant Equipment Manager | Justin Vanderlaan |
| Equipment Assistant | Dylan Atack |
| Sports Medicine Physician | Dr. Yan Sim |
| Orthopaedic Surgeon | Dr. Devin Peterson |
| Orthopaedic Surgeon | Dr. Vikram Venkateswaran |
| Physical Medicine Specialist | Dr. Ryan Williams |
| Internal Medicine Specialist | Dr. Jason Cheung |
| Radiologist | Dr. Naveen Parasu |
| Team Chiropractor | Dr. Jason Pajaczkowski |
| Team Chiropractor | Dr. Ralph Sciullo |
| Team Physiotherapist | Daniel Agostinelli |
| Team Dentist | Dr. Jan Chithalen |
| Team Optometrist | Dr. Darlene Ozimok |

TIM HORTONS FIELD

64 MELROSE AVENUE NORTH | HAMILTON, ONTARIO L8L 8C1

info@ticats.ca | ticats.ca

Tiger-Cats Office | 905-547-CATS (2287) Tim Hortons Field | 905-546-2489

Tiger-Cats Shop (Gate 1) | 905-547-2287 Ext. 281 Football Operations Fax | 905-549-6610





EXECUTIVE

| Caretaker | Bob Young |
|---|----------------|
| Chief Executive Officer | Scott Mitchell |
| Executive Vice President | Doug Rye |
| Executive Vice President, Business Operations | Matt Afinec |
| Vice Chairman | Glenn Gibson |

GUEST EXPERIENCE, TICKETING SERVICES & OPERATIONS

| Senior Director, Client Retention, Guest Experience & Ticket Operations | Gerry Fonzo |
|---|--------------------|
| Manager, Ticket Administration & Data Analytics | Jonathan Prinsell |
| Manager, Ticket Operations | Brad Ralph |
| Manager, Guest Experience | Anthony Monteforte |
| Coordinator, Ticket Operations | Anthony Mancuso |

MARKETING, BRAND CONTENT & GAMEDAY

| Senior Director, Fan Experience & Brand Content | Steve Lowe |
|---|---------------------|
| Senior Manager, Marketing & Digital | Mike Hardill |
| Manager, Creative Services | Michelle Rechkemmer |
| Manager, Content & Video Production | Taylor lannarilli |
| Coordinator, Content & Gameday Production | Adam Marshall |
| Coordinator, Events & Gameday Execution | Shelby Vilneff |
| Coordinator, Content | Mitch Donais |
| Coordinator, Marketing | Nick Alessi |
| Coordinator Vidoo Production | Eli Williame |

COMMUNICATIONS & COMMUNITY RELATIONS

| Director, Communications | Aaron Gogishvi |
|---|----------------|
| Coordinator, Communications & Community Relations | Spencer Sharke |

RETAIL OPERATIONS & TIGER-CATS SHOP

| | Director, Retail Operations | Bryan Ramsder |
|---|-----------------------------|-----------------|
| | Manager, Retail Operations | Maria Surian |
| | Co-Leader, Retail Sales | Sidney DeGroo |
| 1 | Co-Leader, Retail Sales | Denise Bradshav |
| | Online/Warehouse Lead | Kevin Jaggard |
| | | |

TICKET SALES & CORPORATE PARTNERSHIPS

| Vice President, Sales & Revenue | Shaun Guest |
|--|-----------------|
| Director, Corporate Partnerships | Kyle Lohnes |
| Director, Business Development | Will Kay |
| Senior Manager, Business Development | Kyle Robinson |
| Senior Manager, Group Sales & Premium Seating | Nicole Demers |
| Manager, Premium Seating & Events | Lyndsay Boyd |
| Manager, Business Development | Bryan Smith |
| Manager, Client Retention & Business Development | Travis Lantz |
| Manager, Group Sales & Premium Seating | Kyle Attard |
| Client Service Manager, Corporate Partnerships | Nikki deCarle |
| Client Service Manager, Corporate Partnerships | Jessica Byrne |
| Account Executive, Ticket Sales & Service | Joel Clark |
| Account Executive, Ticket Sales & Service | Mike Ecclestone |
| Account Executive, Ticket Sales & Service | Braeden Dale |
| Account Executive, Ticket Sales & Service | Wyll McDermott |
| Account Executive, Ticket Sales & Service | Eric Kiely |
| Account Executive, Ticket Sales & Service | Taylor Spilak |

TIM HORTONS FIELD

| Director, Stadium Operations | Steve Day |
|---------------------------------------|----------------|
| Director, Soccer Business Development | Kevin Matchett |
| Manager, Stadium Operations | Mark McGinley |
| Coordinator, Stadium Operations | Colin Gagnier |

FINANCE & ADMINISTRATION

| Senior Accountant Casev Mi | |
|---|------------|
| oution Accountant outly in | itropoulos |
| Accountant Ryan | Fearnside |
| Director, Security S | tew Giffin |
| Coordinator, Facilities Day | e Fogarty |
| Information Technology Coordinator Eval | n Caswell |
| Receptionist Joa | nna Zoric |

1 JARVIS STREET, SUITE 1 | HAMILTON, ONTARIO L8R 3J2 info@ticats.ca | ticats.ca

Tiger-Cats Office | 905-547-CATS (2287) Administrative Fax | 905-547-8423



ROBERT (BOB) YOUNG

CARFTAKER

Bob Young, a Hamilton native and successful technology entrepreneur, is the founder of Vernon Computer Rentals, Red Hat Inc., and Lulu Press Inc., among others. A recent start—up, Lulu Press Inc (www.lulu.com), is an online print—on—demand, self—publishing and distribution platform based out of Raleigh, North Carolina. The company continues to create new and exciting ways of delivering more knowledge at lower cost to the global education oriented consumer.



His most recent project is helping the PrecisionHawk team (www.precisionhawk.com). That team includes company co-founder Christopher Dean who, 10 years ago, was the Tiger-Cats VP of Business operations.

Prior to moving to the United States, Young spent 14 years in the hardware leasing industry in Ontario with two projects he started: Hamilton Rentals, and Vernon Computer Rentals and Sales.

In 1994, his work on open source software led to his co-founding of Red Hat Inc, now a NYSE traded company. As co-founder and formerly CEO and Chairman of Red Hat from 1993–2000, Young was responsible for the early success of the business. Red Hat is credited with driving the global, industry—wide adoption of open source development practices. Young's efforts developing Red Hat into a household name have won him prestigious honors such as Business Week Magazine's "Top Entrepreneurs" in 1999.

He graduated from the University of Toronto in 1976 prior to beginning his high tech career in the computer finance arena.

Among his philanthropic projects: in 1999, he founded The Center for the Public Domain. More recently he and his wife are supporters of the Loran Scholarship Awards (www.loranscholar.ca). He is also an enthusiastic supporter of The Dictionary Of Old English project (www.doe.utoronto.ca).

Young was introduced as the new owner and Caretaker of the Hamilton Tiger—Cats Football Club by the Canadian Football League on October 7, 2003. Of his many accomplishments with the Tiger—Cats, the most significant was helping broker a deal for a new permanent home for the team. The success of that project resulted in the doors opening on the newly constructed Tim Hortons Field in September 2014.





SCOTT MITCHELL

CHIEF EXECUTIVE OFFICE

Scott Mitchell was appointed Chief Executive Officer of the Tiger—Cats on August 6, 2013. He served as the team's President for nearly seven years after joining the organization on January 12, 2007, and is the founder of The Black and Gold Club, now known as the TigerTown Council.

During his time with the Tiger–Cats, Mitchell has led the charge on many of the team's successes including securing plans for Tim Hortons Field, turning the football club into a profitable enterprise, and helping build a team that has made the playoffs seven of the last eight seasons, including back–to–back Grey Cup appearances in 2013 and 2014.



Mitchell, who joined Bob Young's group of companies in 2006, also currently serves as Vice President of Lulu Canada and Chief Executive Officer of Stadium Digital. He was previously Managing Director of MRX Associates.

A passionate advocate of amateur sports, Mitchell sits on a number of amateur sports related boards including the Canadian Athletic Foundation, and also remains active with the development of U Sports.

In recent years, Mitchell formed a partnership with renowned athlete representative Gil Scott. The pair worked together to establish the preeminent football and hockey management agency in Canada, focusing on NFL, CFL and hockey executives as clients.

In 1999, Mitchell created his own sports marketing agency and production company, helping athletes and companies maximize their potential while consulting with a variety of ownership groups and continuing to develop new broadcast properties. Prior to that, he initiated a career in sports broadcasting, management and marketing in Toronto. After getting his start in the broadcasting industry with CBC's Hockey Night in Canada, Mitchell went on to produce an array of professional and amateur sports, including NHL hockey, CFL and CIS football, and NLL lacrosse.

A Greater Toronto Area all—star in Hockey, Mitchell turned down several hockey scholarship offers from American schools to accept a football scholarship with Bucknell University in 1990, where he became one of the first Canadian quarterbacks to attend a Division I U.S. School. After being one of only three players in his class to make Bucknell's traveling team as a freshman and sophomore, Mitchell transferred to the University of Toronto in 1992 and played a key role as a receiver for three seasons. In 1993, he helped lead the Varsity Blues to their first Vanier Cup championship in over 30 years.

Mitchell was selected by the Winnipeg Blue Bombers in the 1994 CFL Canadian College Draft and attended training camp with the Bombers later that year before returning to U of T to complete his degree. A serious neck injury ended his football career prematurely in 1995. Upon graduation, Mitchell embarked on his business career, which began with a stint with the CFL's Baltimore Stallions.

Mitchell and his wife, Annette, have three children: Rhyan, Jake and Bo. His father, Doug, is a former CFL Commissioner and currently serves as governor of the Calgary Stampeders.





RECORD AS A CFL HEAD COACH

| | | REGU | | PLAYOFFS | | | | | |
|----------------------|----------------------------------|-------------|----------------------|--|--------------|--|---|--------|----------------------------------|
| YEAR | TEAM | W | W L T % FINISH | | | | W | L | RESULT |
| 2007 2013 | Saskatchewan Hamilton | 12 10 | 6 8 | 0 | .667 .555 | 2nd in West Division 2nd in East Division | 3 2 | 0 1 | Won Grey Cup Lost in Grey Cup |
| 2014 2015 2016 | Hamilton Hamilton Hamilton | lton 10 8 0 | .500 .555 .388 | 1st in East Division 2nd in East Division 2nd in East Division | 1 1 0 | 1 1 | Lost in Grey Cup Lost in East Final Lost in East Semi-Final | | |
| | ALS | 48 | 42 | • | .533 | PIIN III FAST DIAISION | 7 | 4 | rast iii rast geiiii-Liiigi |



KENT AUSTIN

VICE PRESIDENT OF FOOTBALL OPERATIONS & HEAD COACH

Kent Austin joined the Tiger-Cats on December 17, 2012 as Vice President of Football Operations, General Manager and Head Coach. In four seasons at the helm, he has led Hamilton to a combined 36–36 record, two East Division titles, three Eastern Final appearances, and Grey Cup games in 2013 and 2014. He relinquished the general manager title to Eric Tillman in March 2016, but remains the head of football operations.



Austin was named a finalist for the CFL Coach of the Year award in 2013 when the Ticats became the first team in league history to reach the Grey Cup without a single CFL all—star. The native of Natick, Massachusetts has captured a Grey Cup championship as a player, assistant coach and head coach in his career.

Prior to his time in Hamilton, Austin spent five years in the NCAA from 2008 to 2012, the latter three as Head Coach at Cornell University. In 2011, he guided the Big Red to its first .500 record (5–5) since 2007, while setting a school record by scoring at least 24 points in eight consecutive games and establishing 11 new school records, including passing yards and points scored.

Austin also spent two seasons (2008–09) as Offensive Coordinator at the University of Mississippi, his alma mater. The Rebels averaged 405 yards and 30.8 points per game under Austin's tutelage, scoring the most points in a two-year span in school history. In 2008, he helped Ole Miss engineer its biggest turnaround since 1947, finishing with a 9–4 record one year after a 3–8 campaign.

Austin's first stint as a head coach came in 2007 when he was named the CFL's Coach of the Year after leading the Saskatchewan Roughriders to a 12–6 record and the franchise's first Grey Cup championship in 18 years. His previous CFL experience includes serving as Quarterbacks Coach with the Ottawa Renegades (2003) and Offensive Coordinator with the Toronto Argonauts (2004–06). Two quarterbacks under Austin's guidance have been named the CFL's Most Outstanding Player; Damon Allen in 2004 and Kerry Joseph in 2007.

As a player, he enjoyed a successful 11-year pro career at quarterback that began with the St. Louis Cardinals after they selected him in the 12th round of the 1986 NFL Draft. Following one year with the Cardinals, Austin spent 10 seasons in the CFL with the Saskatchewan Roughriders (1987–93), B.C. Lions (1994), Toronto Argonauts (1995) and Winnipeg Blue Bombers (1996). He is currently the CFL's 12th all—time leading passer with 36,030 yards, while his 198 career touchdown passes ranks 13th in CFL history. He earned Grey Cup rings with the Lions in 1994 and Roughriders in 1989, taking home Grey Cup MVP honours in the Riders' memorable 43–40 win over Hamilton.

Austin played four years at Ole Miss and remains one of the school's most celebrated pivots. He ranks third in career completions (556) and attempts (981), fourth in passing yardage (6,184), and fifth in passing touchdowns (31) and total offense (6,179). During his playing days as a Rebel, he was a three–time SEC Player of the Week and was named to the Academic All–SEC team from 1982–85. He was honoured with the National Football Foundation Scholar–Athlete award in 1985 and was awarded an NCAA Postgraduate scholarship in 1986.

In 2000, he was elected to the University of Mississippi's Sports Hall of Fame. Austin graduated with a bachelor's degree in Business Administration in 1985.

Austin and his wife, Shelley, have three children: Kendall, Kassidy and Wesley.

COACHING HISTORY

2016-PRESENT Vice President of Football Ops & Head Coach | Hamilton Tiger—Cats 2013-15 Vice President of Football Ops, GM & Head Coach | Hamilton Tiger—Cats

2010-12 Head Coach | Cornell

2008-09 Offensive Coordinator I Ole Miss

2007 Head Coach | Saskatchewan Roughriders

2004-06 Offensive Coordinator I Toronto Argonauts

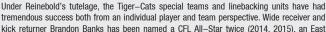
2003 Quarterbacks Coach | Ottawa Renegades

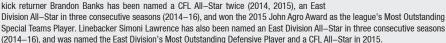


JEFF REINEBOLD

DEFENSIVE COORDINATOR

Jeff Reinebold was named Defensive Coordinator of the Tiger-Cats on January 23, 2017. He originally joined the club as Special Teams Coordinator on February 5, 2013 and added the role of Linebackers Coach in March 2014. Reinebold, who has nearly 35 years of coaching experience, including 12 years at the CFL level, enters his fifth season with the Black and Gold.





The Tiger—Cats have led the CFL in special teams touchdowns in each of the last two seasons. In 2015 specifically, Hamilton scored six touchdowns on special teams, including four punt return majors by Banks, and two additional touchdowns on a blocked punt and an onside punt recovery. Overall, the Tiger—Cats had six blocked kicks, while the rest of the league combined for just 12 in total. Banks also returned a missed single—point convert attempt for the first missed convert return score in the history of the CFL, and had two additional kick return touchdowns negated by penalties.

Prior to joining the Ticats, Reinebold served as Defensive Coordinator for the Montreal Alouettes in 2012.

Reinebold's coaching experience in the CFL and NFL Europe is significant. He began his professional coaching career in 1991 with the B.C. Lions where he spent three seasons as Special Teams Coordinator, Wide Receivers & Defensive Line Coach. In 1994, Reinebold moved on to the expansion Las Vegas Posse as Special Teams Coordinator and Defensive Backs Coach. After the Posse folded in 1995, he remained in the CFL and joined the staff of the Edmonton Eskimos as Special Teams Coordinator and Wide Receivers Coach.

Reinebold would then join the Rhein Fire of NFL Europe later in 1995 for one season, before returning to the Lions in the CFL as their Assistant Head Coach and Defensive Coordinator in 1996. In 1997 and 1998, he would serve as Head Coach of the Winnipeg Blue Bombers.

Reinebold then had another stint with the Fire in NFL Europe from 1999 to 2000, culminating in a World Bowl VII win. In 2001, Reinebold accepted a role as Special Teams Coordinator and Defensive Backs Coach with the Amsterdam Admirals where he would spend three seasons.

In 2003, Reinebold was hired as Special Teams Coordinator and Tight Ends Coach at Louisiana Tech University, before being appointed NFL Europe's Senior Manager of International Player Development and a colour commentator on Sky Sports NFL telecasts from 2004–05.

Reinebold would then join Hawaii's staff as their Defensive Line Coach for two seasons where he was part of UH's 2006 Hawaii Bowl and 2007 Sugar Bowl teams. From 2008 to 2011, Reinebold served as Wide Receivers Coach at SMU where he tutored numerous future pros, including Emmanuel Sanders, a third—round draft pick of the Pittsburgh Steelers in 2010 and Superbowl Champion with the Denver Broncos in 2015.

The South Bend, Indiana, native began his coaching career as Wide Receivers Coach at Western Montana in 1981 and would later take positions at Dartmouth, Montana, Pennsylvania, Rocky Mountain College and New Mexico before making his CFL coaching debut.

Reinebold attended the University of Maine where he played defensive back for the Black Bears, earning three letters as a player before completing his degree from Indiana in 1981. He graduated cum laude with a B.S. in general studies.

COACHING HISTORY

2017 Defensive Coordinator | Hamilton Tiger-Cats

2014-2016 Special Teams Coordinator & Linebackers Coach | Hamilton Tiger—Cats

2013 Special Teams Coordinator | Hamilton Tiger-Cats

2012 Defensive Coordinator & Defensive Backs Coach | Montreal Alouettes

2008-11 Wide Receivers Coach | Southern Methodist University

2006-07 Defensive Line Coach | Hawaii

2003 Special Teams Coordinator & Tight Ends Coach | Louisiana Tech

2001-03 Special Teams Coach | Amsterdam Admirals

1999-2000 Linebackers Coach | Rhein Fire

1997-98 Head Coach | Winnipeg Blue Bombers

1996 Assistant Head Coach & Defensive Coordinator | B.C. Lions

1995 Secondary & Special Teams Coach | Rhein Fire Special Teams & Linebackers Coach | Edmonton Eskimos

1994 Secondary & Special Teams Coach | Las Vegas Posse

1991-93 STs Coordinator, WR & DL Coach | B.C. Lions

1990 Linebackers Coach | New Mexico

1989 Head Coach | Rocky Mountain College

1986-88 Defensive Backs Coach | Pennsylvania

1983-85 Running Backs Coach | Montana

1982 Linebackers Coach | Dartmouth

1981 Wide Receivers Coach | Western Montana



STEFAN PTASZEK

OFFENSIVE COORDINATOR & RECEIVERS COACH

Stefan Ptaszek was named Offensive Coordinator and Receivers Coach of the Tiger-Cats on May 5, 2016.

In his first season with the team, numerous individual players had significant success under Ptaszek's watch. Receiver Andy Fantuz, who registered 101 receptions for 1,059 yards and five touchdowns in 17 games, became the first player in franchise history to record 100 receptions in a single season and was named the East Division's Most Outstanding Canadian. Running



back C.J. Gable and offensive lineman Ryan Bomben were both named East Division All-Stars, and receiver Terrence Toliver set career highs in receptions (65), receiving yards (1,036) and touchdowns (9).

Ptaszek joined the Tiger–Cats after spending 10 seasons (2006–15) as Head Coach at McMaster University, posting an overall record of 73 wins and 29 losses, including playoffs. During that span, he was named the OUA Coach of the Year twice (2012, 2014) and also recognized as the CIS Coach of the Year in 2012. His teams made the playoffs in every season with three Yates Cup (0UA) Championships (2011, 2012, 2014), and, subsequently, three Vanier Cup appearances. Ptaszek became the first coach in school history to lead the Marauders to a national football championship by winning the Vanier Cup in 2011, and he led McMaster to the longest winning streak in CIS history with 21 consecutive victories spanning over the 2011 and 2012 seasons.

In 2015 under Ptaszek's watch, McMaster quarterback Asher Hastings set a new CIS record for TD passes in a season with 31. Two Marauder receivers also had significant success, as Dan Petermann set a team record with 61 receptions and Danny Vandervoort led the CIS with 12 touchdown receptions, also a new school record. McMaster placed 11 players on the OUA 1st and 2nd all—star teams, and saw Vandervoort named a 1st—team All—Canadian.

Prior to joining the Marauders, Ptaszek spent three seasons (2003–05) as Offensive Coordinator at Wilfrid Laurier University, helping coach the Golden Hawks to a Vanier Cup in 2005. He also served as Special Teams Coordinator at the University of British Columbia for two seasons (2001–02), and captured Waterloo County Titles in 1995–96 and 1997–98 with the Burlington Nelson Lords and Southwood Secondary School, respectively.

As a player, Ptaszek played four seasons in the Canadian Football League with the B.C. Lions, Hamilton Tiger–Cats and Toronto Argonauts. He was originally selected by the Lions and current Tiger–Cats General Manager, Eric Tillman, in the first round, ninth overall, in the 1994 CFL Draft. The 5–11, 175–pound receiver played university football at Wilfrid Laurier from 1990–1994 where he was a three–time All–Canadian and a member of the Vanier Cup Championship team in 1991. He was inducted into the Golden Hawk Hall of Fame in 1999, and still holds the Wilfrid Laurier record for career yardage and receptions.

Ptaszek holds an Honours Bachelors Degree in Business Administration from Wilfrid Laurier, Bachelors of Education from the University of Toronto, and Masters of Business Administration (MBA) from the University of British Columbia.

Ptaszek and his wife. Karen, have three children: Christopher, Anna and Stefan.

COACHING HISTORY

2016-PRESENT Offensive Coordinator | Hamilton Tiger-Cats

2006-15 Head Coach | McMaster University

2003-05 Offensive Coordinator | Wilfrid Laurier University

2001-02 Special Teams Coordinator | University of British Columbia

1997-98 Offensive Coordinator | Southwood Secondary School

1995-96 Assistant Coach | Burlington Nelson Lords



DENNIS McKNIGHT

SPECIAL TEAMS COORDINATOR

Dennis McKnight was named Special Teams Coordinator of the Tiger-Cats on February 9, 2017.

McKnight, a coaching veteran of 15 years, has experience at both the CFL and collegiate levels. The former National Football League offensive lineman recently served as Lamar University's Special Teams and Offensive Line Coach over two seasons (2012–13). Prior to that, he spent the 2011 season as the Edmonton Eskimos' Running Backs Coach, helping Jerome Messam rush for over 1,000 yards and earn Most Outstanding Canadian honours.



McKnight spent three seasons at Southern Methodist University as Offensive Line Coach (2008) and Special Teams Coach (2009–10). After not making a bowl game for 25 years, McKnight helped the Mustangs to back—to—back bowl appearances in 2009 and 2010. He also served two separate stints at the University of Hawaii (1999–2000, 2006–07) in a similar role where he helped the Warriors produce one of the top special teams units in the nation all four years. In 2007, the Rainbow Warriors finished the regular season with a 12–0 record and earned a berth in the 2008 Sugar Bowl while being led by the top ranked offense in the country. McKnight's blocking schemes helped quarterback Colt Brennan to a third place finish in the 2007 Heisman Trophy race.

In between his two stops at Hawaii, McKnight coached at Grossmont College (2002–03) and San Diego State (2005–06) as Special Teams Coach and Tight Ends Coach, respectively.

The Dallas, Texas native was an offensive guard in the NFL for 11 seasons from 1982 to 1992, including eight with the San Diego Chargers, two with the Detroit Lions and one with the Philadelphia Eagles. In 1988, McKnight was an alternate for the Pro Bowl as a member of the Chargers.

McKnight actually broke into coaching after his college career ended, spending the 1981 season as a graduate assistant at Southeast Missouri State before his playing career in the NFL. He was an All-Missouri Valley performer as a senior at Drake University where he earned his bachelor's degree in Education in 1981.

COACHING HISTORY

2017 Special Teams Coordinator | Hamilton Tiger-Cats

2016 Head Coach | The Atonement Academy (HS)

2012-13 Special Teams & Offensive Line Coach | Lamar University

2011 Running Backs Coach | Edmonton Eskimos

2009-10 Special Teams Coach | Southern Methodist University

2008 Offensive Line Coach | Southern Methodist University

2006-07 Special Teams & Offensive Line Coach | University of Hawaii

2005-06 Tight Ends Coach I San Diego State

2002-03 Special Teams Coordinator & Offensive Line Coach | Grossmont College

1999-00 Special Teams Coach | University of Hawaii



MIKE MARKUSON

OFFENSIVE LINE COACH

Mike Markuson was named Offensive Line Coach of the Tiger–Cats on April 11, 2016. A coaching veteran of more than 30 years, Markuson was an assistant in the SEC for 14 seasons (1998 to 2011) where he coached eight All–Americans, 15 all–conference honorees and 10 tuture NFL players, including a pair of first–round draft picks and three who were taken in the second round.



 $\label{lem:markuson} \mbox{Markuson, a four-time Broyles Award nominee for the nation's top assistant coach, spent the} \\$

2015 season serving as an offensive line coach with the University of Texas at San Antonio, and was an assistant head coach and offensive line coach at Eastern Illinois in 2014. Prior to his season with Eastern Illinois, Markuson was Offensive Coordinator and Offensive Line coach at Northeast Mississippi Community College in 2013, after spending part of the 2012 season as Offensive Line coach at Wisconsin.

From 1998 to 2011, Markuson was an assistant coach under Houston Nutt at both Arkansas (1998–2007) and Mississippi (2008–11), and was considered one of the nation's top offensive line coaches. Markuson worked two seasons at Ole Miss (2008–09) alongside Kent Austin, who was Offensive Coordinator at the time. During his tenure in the SEC, Markuson helped his teams advance to 10 bowl games in addition to the 2002 and 2006 SEC Championship Games. Among the well–known players he tutored were Michael Oher, the subject of the movie "The Blind Side" and a first–team All–American and first–round draft choice of the Baltimore Ravens in 2009; Shawn Andrews, a two–time first–team All–American and first–round draft pick of the Philadelphia Eagles in 2004; and Jonathan Luigs, the Rimington Trophy winner and a consensus All–American in 2007. All three players also won the Jacob's Award as the SEC's best offensive lineman.

At both SEC schools, Markuson helped develop potent rushing attacks while serving as a run game coordinator for eight seasons and a co-offensive coordinator for another. In his decade at Arkansas, no other league school had a more effective running game than the Razorbacks. The 2006 and 2007 seasons featured the backfield of Darren McFadden and Felix Jones, with both backs rushing for more than 1,000 yards. McFadden won back-to-back Doak Walker Awards and twice was a runner-up for the Heisman Trophy.

Prior to his tenure in the SEC, Markuson spent one season as Offensive Coordinator and Offensive Line Coach at Boise State in 1997. He also tutored the same position for Murray State in 1993–96, helping the Racers win the Ohio Valley Conference in each of his final two years.

He began his college coaching career as Defensive Line Coach at South Dakota State in 1984–85. Markuson then returned to his alma mater, Hamline University in St. Paul, Minn., as an assistant coach for the 1986 season. He was an Offensive Graduate Assistant at Oklahoma State in 1987–88 where he learned from Larry Coker, the coordinator of an offense that featured All—American running backs Thurman Thomas and Barry Sanders, who won the Heisman Trophy and set the Football Bowl Subdivision single—season rushing record in his final year in Stillwater.

Markuson was a graduate assistant for Lou Holtz at Notre Dame for the 1989 season as the Fighting Irish went 12–1 and were ranked No. 2 in the final Associated Press poll. He was Offensive Line Coach at Austin Peay in 1990 before spending the next two years in the same capacity at Alabama A&M, also serving as Offensive Coordinator in 1992.

A three-year football letterwinner at Farmington (Minn.) High School, Markuson served as team co-captain and earned all-conference honors as a senior. He went on to Hamline, where he was a four-year starter at defensive tackle and a two-time honorable mention All-Minnesota Intercollegiate Athletic Conference selection for the Pipers. He also was team co-captain as a senior

Markuson earned a bachelor's degree in psychology from Hamline in 1983 and a master's degree in physical education from South Dakota State in 1986.

COACHING HISTORY

2016-PRESENT Offensive Line Coach | Hamilton Tiger-Cats

2015 Offensive Line Coach | UTSA

2014 Assistant Head Coach & Offensive Line Coach | Eastern Illinois

2013 Offensive Coordinator & Offensive Line Coach | Northeast Mississippi CC 1990 Offensive Line Coach | Austin Peay

2012 Offensive Line Coach | Wisconsin

2008-11 Offensive Line Coach & Run Game Coordinator | Ole Miss

2003-07 Offensive Line Coach & Run Game Coordinator | Arkansas

1998-2002 Offensive Line Coach | Arkansas

1997 Offensive Coordinator | Boise State

1993-96 Offensive Line Coach | Murray State

1992 Offensive Coordinator & Offensive Line Coach | Alabama A&M

1991 Offensive Line Coach | Alabama A&M

1989 Graduate Assistant | Notre Dame

1987-88 Graduate Assistant | Oklahoma State

1986 Defensive Line Coach | Hamline

1984-85 Defensive Line Coach I South Dakota State

1983 Defensive Line Coach | Farmington High School

COREY GRANT

RUNNING BACKS COACH

Corey Grant was named Running Backs and Offensive Quality Control Coach of the Tiger-Cats on March 21, 2013. He has served solely as Running Backs Coach since the 2015 season.

Under Grant's guidance, running back C.J. Gable has been named an East Division All—Star twice (2013, 2016) and was named the East Division's Most Outstanding Rookie in 2013. In 2015, the Tiger—Cats were tied for fourth in the CFL in average yards per carry (4.9) and rushing touchdowns (10) despite the team starting five different running backs throughout the season due to injury.



Prior to joining the Tiger–Cats, Grant served as McMaster University's Wide Receivers Coach for two seasons (2010–11). His coaching career began in 2005 in the Ontario Varsity Football League while he was still playing in the CFL. He served as Offensive Coordinator of the Niagara Spears for six seasons (2005–10), and Head Coach of the Halton Cowboys for two seasons (2012–13). Grant was also the Wide Receivers Coach for the Golden Horseshoe All–Star Football Showcase in 2010.

Grant, who was selected seventh overall by Hamilton in the 1999 CFL Draft, enjoyed an 11–year CFL career with the Ticats (1999–2001, 2009), Montreal Alouettes (2002), and Saskatchewan Roughriders (2002–08). In 182 regular season games, the Hamilton, Ontario native caught 326 passes for 4,479 yards and 17 touchdowns. He would earn two Grey Cup rings in his playing career, his first with the Tiger—Cats in 1999 followed by another with the Kent Austin—led Roughriders in 2007. Grant was also the CFL's East Division's Most Outstanding Rookie in 1999.

COACHING HISTORY

2015-PRESENT Running Backs Coach | Hamilton Tiger-Cats

2013-14 Running Backs & Offensive Quality Control Coach | Hamilton Tiger-Cats

2012-13 Head Coach | Halton Cowboys (OVFL)

2010-11 Wide Receivers Coach | McMaster

2005-10 Offensive Coordinator | Niagara Spears (OVFL)



PHILLIP LOLLEY

DEFENSIVE RUN GAME COORDINATOR & LINEBACKERS COAC

Phillip Lolley was named Defensive Run Game Coordinator and Linebackers Coach of the Tiger-Cats on February 9, 2017.

Lolley has over three decades of coaching experience, most recently serving three seasons under Chris Jones in the CFL as Linebackers Coach for the Saskatchewan Roughriders (2016) and Edmonton Eskimos (2014–15). In 2015, Lolley helped the Eskimos win their first Grey Cup since 2005.



Prior to joining the CFL coaching ranks, Lolley spent 15 years at Auburn University (1999–2013) in various roles, including Director of Football External Relations (2012–13), Cornerbacks Coach (2009–11), Director of NFL Relations (2004–08), Linebackers and Defensive Backs Coach (2000–03), and Strength and Conditioning Coach (1999). Among his top pupils were Jim Thorpe Award winner Carlos Rogers and Junior Rosegreen, both Auburn All–Americans.

Lolley, a 22-year veteran high school coach in the state of Alabama, served as a head coach at three schools, including North Jackson (winning the 1993 4A state championship) from 1988 to 1998, South Choctaw Academy in 1977, and Warrior Academy in Eutaw from 1978 to 1982. He also served as Defensive Coordinator at Demopolis High School from 1982 to 1984 and as Head Coach at Stevenson High School from 1984 to 1987.

The Butler, Alabama native received a bachelor's degree from Livingston College in 1977 and a master's degree in 1981.

COACHING HISTORY

2017 Defensive Run Game Coordinator & Linebackers Coach | Hamilton Tiger-Cats

2016 Linebackers Coach | Saskatchewan Roughriders

2014-15 Linebackers Coach | Edmonton Eskimos

2009-11 Cornerbacks Coach | Auburn University

2000-03 Linebackers & Defensive Backs Coach | Auburn University

1988-98 Head Coach | North Jackson High School

1984-87 Head Coach | Stevenson High School

1982-84 Defensive Coordinator | Demopolis High School

1978-82 Head Coach | Warrior Academy (HS)

1977 Head Coach | South Choctaw Academy (HS)



DENNIS McPHEE

DEFENSIVE LINE COACH

Dennis McPhee was named Defensive Line Coach of the Tiger-Cats on January 10, 2013, joining the Black and Gold for his third tour of duty as a Ticats assistant. The 2017 season marks McPhee's fifth consecutive year and 15th campaign overall with the team dating back to 1995.



Recently under McPhee's guidance, defensive end John Chick was named a CFL All-Star in 2016 and defensive tackle Ted Laurent was named a CFL All-Star and Hamilton's Most Outstanding Canadian in back-to-back seasons (2014, 2015).

McPhee's previous stints with the Tiger—Cats saw him oversee the linebackers from 1995–97, the defensive line from 1998–2001, and the defensive front from 2004–06. Over this span, the Ticats led the CFL in quarterback sacks in 1999, 2000 and 2004, defensive end Joe Montford, who has since been named to the Canadian Football Hall of Fame, was named the CFL's Most Outstanding Defensive Player three times in 1998, 2000 and 2001, and seven players earned CFL All—Star honours. McPhee also won a Grey Cup with the team in 1999.

McPhee has an abundance of Canadian football coaching experience on his resume. He spent the 2012 season as Defensive Coordinator at Western University, following a five—year stint as Head Coach at Waterloo. McPhee has also served as a head coach at St. Francis Xavier, in addition to assistant coaching positions at McMaster, Guelph and St. FX. He was named the Atlantic Conference's Coach of the Year with St. FX in 2002. His first coaching gig was in 1984 when he was named McMaster's Defensive Line Coach.

As a player, McPhee attended training camp with the Toronto Argonauts in 1982 before being released and signed to the Edmonton Eskimos practice roster. He also attended training camp with the Eskimos in 1983 before commencing his coaching career.

Prior to turning pro, he was a two-sport athlete at Saint Mary's University from 1977 to 1982, competing at the varsity level on both the football and hockey teams. McPhee was a five year starter and co-captain in his final two seasons on the football side, and played three years of varsity hockey for the Huskies. He also spent eight years in the Northern Football Conference and was inducted into the NFC's Hall of Fame in 1993.

McPhee's mentors as a young coach were Canadian Football Hall of Famers and Tiger—Cat legends Don Sutherin, Ron Lancaster and Bernie Custis. He and his wife, Joanne Evans, a former Saint Mary's Athlete of the Year, have three children: Macklin, Caelan and Catherine (Katie).

COACHING HISTORY

2013-PRESENT Defensive Line Coach | Hamilton Tiger-Cats

2012 Defensive Coordinator | Western

2007-11 Head Coach | Waterloo

2004-06 Defensive Front Coach | Hamilton Tiger-Cats

2002-03 Head Coach | St. Francis Xavier

1998-2001 Defensive Line Coach | Hamilton Tiger-Cats

1995-97 Linebackers Coach | Hamilton Tiger-Cats

1994 Defensive Coordinator | McMaster

1990-93 Linebackers Coach | Guelph

1989 Defensive Backs Coach | St. Francis Xavier

1985-88 Defensive Line & Linebackers Coach | McMaster

1984 Defensive Line Coach | McMaster



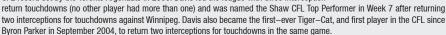
17

JAMES STANLEY

DEFENSIVE BACKS COACH

James Stanley was named Defensive Backs Coach of the Tiger—Cats on February 5, 2013. In three seasons with the Tiger—Cats, Stanley has coached three defensive backs to CFL All—Star status, including Delvin Breaux in 2014, and Emanuel Davis and Craig Butter in 2015.

The Tiger—Cats led the CFL in interceptions (tie—26) in 2015, and the team's six interception return touchdowns, all but one by Stanley's group of defensive backs, was just one shy of the CFL record set by the Toronto Argonauts in 2006. Davis led the league with three interception



Prior to his arrival in Hamilton, Stanley helped the Toronto Argonauts capture the 100th Grey Cup Championship as Linebackers Coach in 2012. He began his CFL coaching career as a defensive assistant with the Calgary Stampeders in 2011, focusing on the team's secondary.

In 2010, Stanley was a Special Teams Quality Control and Defensive Assistant Coach with the United Football League's Hartford Colonials, while later serving as a defensive coaching intern with the Cleveland Browns of the NFL. He also spent part of the 2009 season as a special teams and secondary intern coach with the NFL's Detroit Lions.

In addition to his pro experience, Stanley spent three years as Defensive Backs Coach for the University of Dayton where he coached four All–Conference defensive backs.

As a player, Stanley suited up for four seasons at the University of Toledo, earning trips to two bowl games. Upon graduation in 2002, Stanley served as a spring graduate assistant for his alma mater.

The native of Jackson, Michigan also played four seasons of professional indoor football (2004–07) with various teams in the AFL, AF2, AIFL and NIFL, and was selected with the first overall pick in the Atlantic Indoor Football League draft in 2005.

COACHING HISTORY

2013-PRESENT Defensive Backs Coach | Hamilton Tiger-Cats

2012 Linebackers Coach | Toronto Argonauts

2011 Defensive Assistant | Calgary Stampeders

2010 Defensive Coaching Intern | Cleveland Browns Special Teams Quality Control Coach | Hartford Colonials 2007-10 Secondary Coach | Dayton

2009 Special Teams and Secondary Intern Coach | Detroit Lions

2004-07 Defensive Backs Coach | Fairborn High School



WILLIAM FIELDS

DEFENSIVE & SPECIAL TEAMS ASSISTANT

William Fields was named Defensive and Special Teams Assistant of the Tiger-Cats on February 9, 2017.

Fields, who will enter his third season as a coach in the CFL in 2017, served as Assistant Defensive Backs and Defensive Quality Control Coach with the Montreal Alouettes last season after spending 2015 with the B.C. Lions in the same role. He also served as Defensive Backs Coach at Simon Fraser University in 2014 after making his coaching debut at Cypress Christian High School in Houston, Texas, where he was also Defensive Backs Coach from 2010 to 2013.



The McKeensport, Pennsylvania native had a six-year playing career in the CFL with the Calgary Stampeders (2001–04) and Winnipeg Blue Bombers (2005–06), accumulating 223 defensive tackles and 13 interceptions in 87 career games. Fields, a University of Houston product, won the Grey Cup in 2001 at Olympic Stadium in Montreal as a member of the Stampeders.

COACHING HISTORY

2017 Defensive & Special Teams Assistant | Hamilton Tiger-Cats

2016 Assistant Defensive Backs & Defensive Quality Control Coach | Montreal Alouettes

2015 Assistant Defensive Backs & Defensive Quality Control Coach | B.C. Lions

2014 Defensive Backs Coach | Simon Fraser University

2010-13 Defensive Backs Coach | Cypress Christian High School

JARRYD BAINES

OFFENSIVE QUALITY CONTROL

Jarryd Baines was named to the position of Offensive Quality Control of the Tiger-Cats on April 7, 2016.

Prior to joining the Tiger—Cats, Baines spent two seasons with the Saskatchewan Roughriders, serving as a Defensive Quality Control Coach in 2015 after working as the team's football operations intern in 2014.



As a football operations and officiating Intern for the CFL in 2013, he coordinated the first league—wide player participation records and consulted with Football Canada to construct their Safe Contact video series. The Ottawa, Ontario native began his off—field football career with the CanadaFootballChat.com website as registrar for their Burlington Coaches Clinic in 2013.

Baines played 32 games at linebacker over five years (2008–12) at the University of Guelph under Kyle Walters and Stu Lang. Throughout his CIS career, Guelph's 2012 Team Captain and Defensive Player of the Year posted 128.5 total tackles, five quarterback sacks, three interceptions and seven fumble recoveries. Baines graduated with a bachelor of arts in international development in 2012.

COACHING HISTORY

2016-PRESENT Offensive Quality Control | Hamilton Tiger—Cats 2015 Defensive Quality Control Coach | Saskatchewan Roughriders

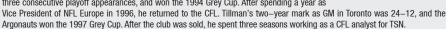


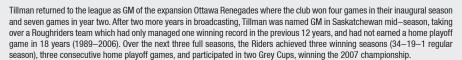
ERIC TILLMAN

GENERAL MANAGER

Eric Tillman, a three time Grey Cup winning General Manager, was promoted to that role with the Tiger–Cats on March 11, 2016. The Mississippi native spent the previous three seasons with the club, most recently serving as the team's Director of U.S. Scouting and U.S. Pro Personnel.

In 1993, as a first—time Canadian Football League GM, Tillman inherited a 3–15 B.C. Lions club. Over the next three seasons, the Lions accumulated a 31–22 regular season record, earned three consecutive playoff appearances, and won the 1994 Grey Cup. After spending a year as





In September of 2010, Tillman was named GM of the Edmonton Eskimos, inheriting a team with a 2–8 record. During his two and half years in Edmonton, the Eskimos achieved a winning regular season record (23–21) and, in 2011, the club hosted its first home playoff game since 2004.

Tillman's overall record as a CFL GM is 128-103-2, and, more impressively, minus two seasons with an Ottawa expansion club, his career GM mark is 117-78. His club's have posted a career playoff record of 11-7, including the three Grey Cup championships.

Known for his ability to secure elite talent through the years, Tillman has either drafted, or found, many household names in Hamilton and across the Canadian Football League, including Mike Morreale, Stef Ptaszek, Ted Laurent, Simoni Lawrence, Brandon Banks, John Chick, Weston Dressler, Marcus Thigpen, Adarius Bowman, Almondo Sewell, Damaso Munoz, Swayze Waters, Kerry Joseph, Korey Banks, Kyries Hebert, Alex Gauthier, Jeremy O'Day, Dave Mudge and 2016 CFL Hall of Fame inductee, Derrell "Mookie" Mitchell.

In addition to his long career in the CFL, Tillman worked for the NFL's Houston Oilers (now the Tennessee Titans), he worked in the NFL office in New York, and spent eight years as Executive Director of the prestigious Senior Bowl from 1984 to 1992. During his tenure with the Mobile, Alabama based all star game, the event featured 107 future NFL first round draft picks, and countless future NFL legends such as Brett Favre, Bo Jackson, Derrick Thomas and Michael Strahan.

Tillman's long relationship with Hamilton's Vice President of Football Operations and Head Coach, Kent Austin, began during those Senior Bowl years when he invited the Ole Miss quarterback to participate in the 1986 game. Eight years later, as GM and starting quarterback, they won a Grey Cup Championship together with the BC Lions. Austin's first assistant coaching position was in Ottawa in 2003 under the veteran GM, and Tillman extended Austin's first head coaching opportunity with the Saskatchewan Roughriders in 2007, where they won another Grey Cup championship.

Like Austin, Tillman is an Ole Miss graduate, and he and his wife Francine have two children, Alexandra and Jackson.

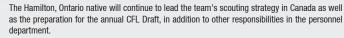
| RECORD | AS A CFL GENE | RAL MANAGER |
|---|---|---|
| RE | GULAR SEASON | PLAYOFFS |
| B.C. Tor Ott SSK EDM HAM | 31-22-1 24-12 11-25 39-23-1 23-21 7-11 | 3-2 (1994 Grey Cup Champions) 2-1 (1997 Grey Cup Champions) 0-0 5-3 (2007 Grey Cup Champions) 1-1 0-1 |
| CAREER | 135-114-2 | 11-8 |



DREW ALLEMANG

ASSISTANT GENERAL MANAGER & DIRECTOR OF CANADIAN SCOUTING

Allemang was promoted by the Tiger–Cats to Assistant General Manager and Director of Canadian Scouting on March 11, 2016. He has been a part of the Tiger–Cats football operations department for eight seasons, most recently serving as Director of Canadian Scouting since 2013.





Allemang previously held titles of Coordinator of Canadian Player Development and Head Canadian Scout, and Coordinator of Football Operations. He also worked as the team's Assistant Equipment Manager in 2008 while volunteering with the personnel department.

Allemang's father, Marv, was an offensive lineman with the Ticats in 1978 and from 1982–86, playing a key role in Hamilton's Grey Cup Championship in 1986. Drew's Uncle, Kent Carter, also played for the Tiger–Cats from 1976–78.

SHAWN BURKE

ASSISTANT GENERAL MANAGER & DIRECTOR OF FOOTBALL OPERATIONS

Burke was promoted by the Tiger-Cats to Assistant General Manager and Director of Football Operations on March 11, 2016 after serving five years solely as the team's Director of Football Operations. He originally joined the organization in 2007 and has served in numerous roles, including Director of Football Administration and Director of Community Relations and Communications.



The native of Guelph, Ontario's responsibilities include negotiation and execution of player contracts, player recruitment, U.S. scouting, supervising the football operations support staff, administrating the salary management system, organizing the team's travel arrangements, planning and implementing training camp, and coordinating free agent workouts and camps.

Burke, a graduate of the Durham College Sports Administration program, also spent four years at Maple Leaf Sports and Entertainment from 2003 to 2007. He began his career with the Raptors Foundation, running their 50/50 program and assisting with numerous charity events. In 2005, he became Coordinator of Youth and Minor Hockey Development for the Toronto Maple Leafs, where his aim was to grow the game of hockey throughout Canada.

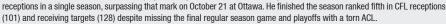


ANDY FANTUZ

COORDINATOR PLAYER DEVELOPMENT


Andy Fantuz, who is currently rehabilitating a torn ACL suffered on October 28, 2016, was added to the Tiger–Cats' football operations department as Coordinator of Player Development on May 18, 2017.

Fantuz, 33, was the East Division's Most Outstanding Canadian in 2016 after posting 101 receptions for 1,059 yards and five touchdowns in 17 games with the Tiger-Cats. The 6-4, 218-pound receiver became the first player in Tiger-Cats franchise history to record 100



The Chatham, Ontario native has appeared in 145 CFL games with the Saskatchewan Roughriders (2006–11) and Tiger–Cats (2012–16), recording 631 receptions for 8,308 yards and 44 touchdowns. He attended training camp with the NFL's Chicago Bears in 2011 before returning to the CFL. In 2010, Fantuz was named the CFL's Most Outstanding Canadian, and a CFL and West Division All–Star after catching 87 passes for 1,380 yards and six touchdowns. He has also played in five Grey Cup games, winning one (2007) and being named the game's Most Outstanding Canadian twice (2007, 2014).

Fantuz was selected by the Riders with the third overall pick in the 2006 CFL Draft after a record—setting CIS career at Western. During his four years with the Mustangs, Fantuz set new CIS and OUA marks for career receiving yards (4,123), single—season receiving yards (1300 in 2002), career receptions (189) and career touchdown receptions (41). He was the recipient of the Hec Crighton award as the top player in CIS football in 2005.





FOOTBALL OPERATIONS Cont'd

FOOTBALL OPERATIONS



RICH MASSARO Coordinator, U.S. Scouting



SPENCER BOEHM Coordinator, Player Services & Football Operations Assistant



ALEX RUSSELL Coordinator, Football Operations



MATT ALLEMANG Video Coordinator



ANDREW WILEY
Assistant Video
Coordinator

MEDICAL & TRAINING STAFF



MATT NICHOL Director of High Performance



DR. OLUFEMI AYENI Medical Director, Team Doctor



KELLEN ANTONIUK Head Athletic Therapist



CLAIRE TOFFELMIRE Assistant Athletic Therapist



ERIN McGOLDRICK Assistant Athletic Therapist



CHRIS DESROSIERS Strength & Conditioning Coach

EQUIPMENT STAFF



DREW STROHSCHEIN Equipment Manager



JUSTIN VANDERLAAN Assistant Equipment Manager



DYLAN ATACK Equipment Assistant

COMMUNICATIONS & COMMUNITY RELATIONS



AARON GOGISHVILI Director, Communications



SPENCER SHARKEY Coordinator, Communications & Community Relations



BUSINESS OPERATIONS



BOB YOUNG Caretaker



SCOTT MITCHELL Chief Executive Officer



DOUG RYE **Executive Vice President**



MATT AFINEC **Executive Vice President, Business Operations**



GLENN GIBSON Vice Chairman



SHAUN GUEST Vice President, Sales & Revenue



KYLE LOHNES Director, Corporate **Partnerships**



WILL KAY **Director, Business** Development



KYLE ROBINSON Senior Manager, **Business Development**



NICOLE DEMERS Senior Manager, Group Sales & Premium Seating



LYNDSAY BOYD Manager, Premium Seating & Events



BRYAN SMITH Manager, **Business Development**



TRAVIS LANTZ Manager, Client Retention & Business Development



KYLE ATTARD Manager, Group Sales & Premium Seating



Client Service Manager, Corporate Partnerships



JESSICA BYRNE Client Service Manager, Corporate Partnerships



JOEL CLARK Account Executive. Ticket Sales & Service



MIKE ECCLESTONE Account Executive, Ticket Sales & Service



BRAEDEN DALE Account Executive, Ticket Sales & Service



Account Executive, Ticket Sales & Service



Account Executive, Ticket Sales & Service



TAYLOR SPILAK Account Executive Ticket Sales & Service

GUEST EXPERIENCE & TICKETING OPERATIONS



GFRRY FONZO Sr. Director, Client Retention, Guest Experience & **Ticket Operations**



JONATHAN PRINSFIL Manager, Ticket Operations & Data Analytics



BRAD RAIPH Manager, **Ticket Operations**



ANTHONY MONTEFORTE ANTHONY MANCUSO Manager, **Guest Experience**



Coordinator. **Ticket Operations**



BUSINESS OPERATIONS



STEVE LOWE Senior Director, Fan Experience & **Brand Content**



MIKE HARDILL Senior Manager, Marketing & Digital



MICHELLE RECHKEMMER Manager, Creative Services



BRYAN RAMSDEN Director. **Retail Operations**



MARIA SURIANI Manager, **Retail Operations**



SIDNEY DeGROOT Co-Leader. Retail Sales



TAYLOR IANNARILLI Manager, Content & Video Production



ADAM MARSHALL Coordinator, Content & **Gameday Production**



SHELBY VILNEFF Coordinator, Events & **Gameday Execution**



DENISE BRADSHAW Co-Leader. **Retail Sales**



KEVIN JAGGARD Online/ Warehouse Lead



MITCH DONAIS Coordinator, Content



NICK ALESSI Coordinator,

Marketing



ELI WILLIAMS Coordinator, Video Production

TIM HORTONS FIELD



STEVE DAY Director, **Stadium Operations**



KEVIN MATCHETT Director, Soccer **Business Operations**



MARK McGINLEY Manager. Stadium Operations

FINANCE & ADMINISTRATION



DAN DEIGHTON Vice President, Finance & Administration



CASEY MITROPOULOUS Senior Accountant



RYAN FEARNSIDE Accountant



COLIN GAGNIER Coordinator, **Stadium Operations**



STEW GIFFIN Director, Security



DAVE FOGARTY Coordinator, Facilities



EVAN CASWELL Information Technology Coordinator



JOANNA ZORIC Receptionist







TICATS.CA | | | | HAMILTON TIGERCATS | | @TICATS





HAMILTONTIGERCATS

GIOVANNI APRILE WIDE RECEIVER

HEIGHT: 6-2 | WEIGHT: 223 | CFL/TICATS: 4/4 | NATIONAL BORN: June 12, 1989 in Scarborough, ON | COLLEGE: Queen's



ACQUIRED From the Winnipeg Blue Bombers on January 28, 2014, in exchange for DB Matt Bucknor.

CAREER

2016 Played in eight regular season games at wide receiver for the Tiger-Cats...Recorded four special teams tackles... Missed eight games due to injury. PLAYOFFS: Played in the Eastern Semi-Final on November 13 vs. Edmonton...Registered one special teams tackle.

2015 Played 13 games for the Tiger-Cats, making two starts...Registered two special teams tackles... **PLAYOFFS:** Played in both of the Tiger-Cats playoff games.

COLLEGE / PERSONAL

COLLEGE Played 29 games in four seasons (2010–13) with the Queen's University Golden Gaels...Registered 120 receptions for 2,155 yards and 15 receiving touchdowns... Posted 37 carries, 262 yards and two rushing touchdowns... Recorded 1,041 return yards and three additional touchdowns with the Gaels...In 2013 registered 19 receptions for 466 yards and five touchdowns...Named a First–Team OUA All—Star in 2012 and a Second—Team OUA All—Star in 2011 and 2013...Participated in the 2011 CIS East—West Bowl...Invited to the 2012 CFL Evaluation Camp and posted the combines third fastest three—cone drill (6.54), fourth highest vertical iump (39.5") and was tied for second among receivers in the

2014 Traded from the Winnipeg Blue Bombers to the Tiger—Cats on January 28, 2014 in exchange for Matt Bucknor DB... Played three regular games in rookie season with the Tiger—Cats...Made CFL debut on October 25 at Toronto. PLAYOFFS: Played in the Eastern Final vs. Montreal.

2013 Elected to return to Queen's University to continue education.

2012 Selected in the third round (16th overall) by the Winnipeg Blue Bombers in the CFL Draft...Participated in training camp with Winnipeg but elected to return to Queen's to continue education.

bench press (14)...Ranked 12th best player in the CFL Amateur Scouting Bureau's final rankings in 2012.

PERSONAL Studied Consecutive Education at Queen's...
Attended Senator O'Connor Secondary School in Toronto.

CAREER HIGHLIGHTS

First CFL Game.....Oct. 25/14 at TOR First CFL Start.....Oct. 2/15 vs. CGY

| | | | | REGUL | AR SEA | SON S | TATIS | TICS | | | | |
|-------------------|------|----|-----|-------|--------|-------|-------|------|-----|-----|----|----|
| RECEIVING RUSHING | | | | | | | | | | | | |
| YEAR | TEAM | GP | REC | YDS | AVG | LG | TD | ATT | YDS | AVG | LG | TD |
| 2014 | HAM | 3 | 0 | 0 | 0.0 | 0 | 0 | 0 | 0 | 0.0 | 0 | 0 |
| 2015 | HAM | 13 | 0 | 0 | 0.0 | 0 | 0 | 0 | 0 | 0.0 | 0 | 0 |
| 2016 | HAM | 8 | 0 | 0 | 0.0 | 0 | 0 | 0 | 0 | 0.0 | 0 | 0 |
| TOTAL | | 24 | 0 | 0 | 0.0 | 0 | 0 | 0 | 0 | 0.0 | 0 | 0 |

PLAYOFF SEASON STATISTICS RECEIVING RUSHING YFAR TFAM GP RFC YNS AVG IG YNS AVG I G TN ATT 2014 HAM 0.0 0.0 0 2015 HAM 2 0 0 0.0 0 0 0.0 0 0 2016 HAM 0 0 0.0 0 0 0.0 0 0 TOTAL 0.0



GREY CUP APPEARANCES

1; 1 with Hamilton in 2014.

MICHAEL ATKINSON DEFENSIVE TACKLE

HEIGHT: 6-1 | WEIGHT: 312 | CFL/TICATS: 4/4 | NATIONAL BORN: March 5, 1989 in Windsor, ON | COLLEGE: Boise State



ACQUIRED Selected by the Hamilton Tiger-Cats in the third round, 20th overall, in the 2012 CFL Draft.

CAREER

2016 Played in 17 regular season games, starting four times, at defensive tackle for the Tiger-Cats...Registered 15 defensive tackles, one quarterback sack, one fumble recovery and one interception...Set a career single game-high with four defensive tackles on October 14 vs. Ottawa...Recorded his first-career interception on October 21 at Ottawa...Missed the final regular season game and playoffs due to injury.

2015 Played eight games in his second season with the Tiger–Cats, registering four defensive tackles...Missed nine games due to injury. **PLAYOFFS:** Played in both of the Tiger–Cats playoff games, collecting one defensive tackle and one sack.

2014 Played eight games, starting in one, in his first season with the Tiger-Cats...Spent the first half of the season on the team's injured list...Recorded two defensive tackles, and one quarterback sack as a rookie...Made CFL debut vs. Edmonton on September 20. PLAYOFFS: Played in both of the Tiger-Cats playoff games, including the 102nd Grey Cup vs. Calgary.

2013 Signed with the Hamilton Tiger—Cats on May 29... Spent the season on the team's injury list.

2012 Selected in the third round, 20th overall, by the Tiger—Cats in the 2012 CFL Draft.

COLLEGE | PERSONAL

COLLEGE Played 34 games in fours years (2008–12) at Boise State...Finished NCAA career with 86 defensive tackles, 12 tackles for a loss, 2.5 quarterback sacks, three pass break ups, three forced fumbles, and an interception as a Bronco... Ranked second among defensive lineman on team with 37 defensive tackles (18 solo, 19 assisted), 1.5 quarterback sacks, two forced fumbles and an interception returned 36 yards for a touchdown as a senior, despite missing the final three games of the season...Named to All–Mountain West First–Team in 2012...Tore ACL during senior season but still performed at Boise State's pro date, posting 36 reps on the bench press.

CAREER HIGHLIGHTS

First CFL Game.....Sept. 20/14 vs. EDM
First CFL Def. Tackle....Sept. 20/14 vs. EDM
First CFL Sack.....Oct. 17/14 vs. OTT
First CFL INT.....Oct. 21/16 at OTT
Most Def. Tackles/Game.....4 (Oct. 14/16 vs. OTT)
Most Sacks/Game.....1 (two times)
Most Def. Tackles/Season....15 (2016)

PERSONAL Born on March 5, 1989 in Windsor, ON.

| | | | | | REGU | LAR SE | ASON | STAT | ISTICS | | | | | |
|-------|------|----|----|----|------|--------|------|------|--------|-----|-----|-----|-----|----|
| YEAR | TEAM | GP | DT | ST | QS | TFL | FF | FR | YDS | TDS | INT | YDS | TDS | KD |
| 2014 | HAM | 8 | 2 | 0 | l | 0 | l | 0 | 0 | 0 | 0 | 0 | 0 | 0 |
| 2015 | HAM | 8 | 4 | 0 | 0 | 0 | 0 | 0 | 0 | 0 | 0 | 0 | 0 | 0 |
| 2016 | HAM | 17 | 15 | 0 | 1 | 0 | 0 | 1 | 0 | 0 | l | l | 0 | 0 |
| TOTAL | | 33 | 21 | 0 | 2 | 0 | l | 1 | 0 | 0 | l | 1 | 0 | 0 |

| | PLAYOFF SEASON STATISTICS | | | | | | | | | | | | | |
|-------|---------------------------|----|----|----|----|-----|----|----|-----|-----|-----|-----|-----|----|
| YEAR | TEAM | GP | DT | ST | QS | TFL | FF | FR | YDS | TDS | INT | YDS | TDS | KD |
| 2014 | HAM | 2 | 0 | 0 | 0 | 0 | 0 | 0 | 0 | 0 | 0 | 0 | 0 | 0 |
| 2015 | HAM | 1 | 1 | 0 | l | 0 | 0 | 0 | 0 | 0 | 0 | 0 | 0 | 0 |
| TOTAL | | 3 | 0 | 0 | 1 | 0 | 0 | 0 | 0 | 0 | 0 | 0 | 0 | 0 |

GREY CUP APPEARANCES

1; 1 with Hamilton in 2014.



BRANDON BANKS WIDE RECEIVER/KICK RETURNER

HEIGHT: 5-7 | WEIGHT: 150 | CFL/TICATS: 5/5 | INTERNATIONAL BORN: December 21, 1987 in Garner, N.C. | COLLEGE: Kansas State



ACQUIRED Signed as a free agent on September 30, 2013.

CAREER

2016 Played in 16 regular season games at wide receiver/ kick returner for the Tiger-Cats...Missed two games due to suspension...Registered 32 receptions for 376 yards with four touchdowns and five carries for 24 yards...Added 61 punt returns for 588 yards with one touchdown, three missed field goal returns for 249 yards with two touchdowns and 55 kickoff returns for 1,245 yards...Recorded a career-high 126-yard missed field goal return touchdown on August 13 at B.C., tving him for second all-time in career missed field goal return touchdowns (3)...Became the Tiger-Cats alltime kickoff return yardage leader (3,047) on November 5, surpassing Wally Zatylny's previous record of 3,012 yards... Finished the season ranked second in CFL kickoff return vards (1.245), first in missed field goal return vards (249) and special teams touchdowns (3), and fifth in punt return yards (588)...Named the Tiger-Cats Most Outstanding Special Teams Player, a CFL East Division All-Star and the CFL's East Division Most Outstanding Special Teams Player. PLAYOFFS: Played in the Eastern Semi-Final on November 13 vs. Edmonton... Registered six punt returns for 73 yards and two kickoff returns for two vards.

2015 Played 18 games in his third season with the Tiger-Cats...Led the CFL with four punt return touchdowns, one shy of the all-time CFL single-season record...Ranked third in the CFL in all-purpose yards (2,073) and punt return yards (930), and had six total touchdowns (one rushing, one receiving, four punt returns)...Posted 22 receptions for 220 yards and one touchdown, while adding 20 carries for 87 yards and a touchdown... Returned a missed single-point convert attempt 127 yards on November 7 at Ottawa for the first missed convert return score in the history of the CFL...Named a CFL All-Star and East Division All-Star as a kick returner for the second consecutive season...Named the CFL's 2015 John Agro Award as the league's Most Outstanding Special Teams Player after receiving 54 first place votes, becoming only the second Tiger-Cats player to win the award, the other being Chris Williams in 2012.

PLAYOFFS: Played in both of the Tiger–Cats playoff games, registering four receptions for 30 yards, 10 punt returns for 113 yards and eight kickoff returns for 171 yards, totaling 314 all–purpose yards.

2014 Played 14 games, starting in six, in his second season with the Tiger-Cats...Led the CFL in combined yards (1,968),

punt return yards (618) and ranked third in kickoff return yards (701)...Was the CFL's only return man to return both a punt and kickoff for touchdowns in 2014...Had 42 receptions for 529 receiving yards and five touchdowns, while adding 15 carries for 97 yards...Named a CFL All—Star and East Division All—Star as a kick returner...Honoured as a CFL Player of the Week three times. **PLAYOFFS**: Played in both of the Tiger—Cats playoff games, including the 102nd Grey Cup vs. Calgary... Had two receptions for 81 yards and a touchdown, and three carries for 35 rushing yards...Added 297 punt return yards and two punt return touchdowns, and 48 kick return yards...Set the CFL record for most punt return yards in a playoff game (226), while tying the record for punt return touchdowns in a playoff game (2).

2013 Played in eight regular season games for the Tiger-Cats after signing as a free agent on September 30...Recorded nine catches for 95 yards while adding six carries for 60 yards and a touchdown...Was tied for second on the team in kickoff returns with 319 yards on 16 returns...Made his CFL debut on October 4 at Toronto...Scored first CFL touchdown on a 45-yard jet sweep on October 26 vs. Montreal...Named CFL Special Teams Player of the Week after returning his first career missed field goal touchdown on a 107-yard return vs. Montreal on October 26. PLAYOFFS: Appeared in all three of the Ticats playoff games, including the 101st Grey Cup vs. Saskatchewan... Recorded one reception for 18 yards while adding a total of 362 return yards on 35 returns...Had seven kickoff returns for 162 yards in the 101st Grey Cup.

2012 Played in 13 games for the Redskins in his third season...Had eight receptions for 15 yards...Added 22 kickoff returns for 527 yards and 26 punt returns for 178 yards.

2011 Played in 16 games in his second season with the Redskins...Caught one pass for 10 yards...Returned 51 kickoffs for 1.174 yards and had 36 punt returns for 328 yards.

2010 Signed as an undrafted free agent by the NFL's Washington Redskins on May 17...Played 12 games for the Redskins as a rookie...Had two receptions for 10 yards... Added 46 kick returns for 1,166 yards and a touchdown, and 38 punt returns for 431 yards.



BRANDON BANKS CONTINUED

COLLEGE | PERSONAL

COLLEGE Played 24 games in two seasons (2008-09) at Kansas State after transferring from Bakersfield College (2006-07)...Had 123 receptions for 1,754 yards and 10 touchdowns...added 57 kickoff returns for 1,625 yards and five touchdowns, 22 punt returns for 213 yards and 18 carries for 236 rushing yards and a touchdown as a Wildcat...Caught 56 passes for 705 yards and a touchdown and returned 39 kickoffs for 1,127 yards and four touchdowns as a senior... Became the second-straight Wildcat to earn offensive newcomer of the year accolades in 2008...Was the sixth player in K-State history to reach 1,000 receiving yards in a singleseason...Ranks fifth all-time in K-State history for allpurpose yards in a single-season with 1,731 yards in 2008... Named first-team Big-12 and a second-team All-American as a senior...Participated in the 2010 NFL Combine where he recorded a 4.37 second 40-yard dash time.

PERSONAL Born on December 21, 1987 in Garner, North Carolina...Attended Garner Magnet High School where he led the Trojans to three consecutive conference championships... Was named to the 2006 USA Today All–USA high school track and field team after posting a 10.42 in the 100 meter and a 21.44 in the 200 meter.

CAREER HIGHLIGHTS

First CFL Game.....Oct. 4/13 @ TOR

First Rec.....0ct. 14/13 vs. TOR

First Touchdown....Oct. 28/13 vs. MTL (45 yards rush)

Longest Rec.....58 yards

(Aug. 20/16 vs. SSK, Zach Collaros)

Most Rec./Game.....6 (three times)

Most Rec. Yards/Game.....111 (Sept. 20/14 vs.EDM)

Most TDs/Game.....2 (Oct. 26/12 vs. MTL)

Most Receptions/Season.....42 (2014)

Most Rec. Yards/Season.....529 (2014)

Most TDs/Season.....7 (2014, 2016)

| | | | | REGUL | AR SEA | SON S | TATIST | TICS | | | | |
|-------|------|----|-----|---------|----------|-------|--------|------|--------|---------|-----|----|
| | | | | | RECEIVIN | G | | | | RUSHING | i | |
| YEAR | TEAM | GP | REC | YDS | AVG | LG | TD | ATT | YDS | AVG | LG | TD |
| 2013 | HAM | 8 | 9 | 95 | 10.6 | 44 | 0 | 6 | 60 | 10 | 45 | 1 |
| 2014 | HAM | 14 | 42 | 529 | 12.6 | 53 | 5 | 15 | 97 | 6.5 | 28 | 0 |
| 2015 | HAM | 18 | 22 | 220 | 10.0 | 44 | l | 20 | 87 | 4.4 | 23 | 1 |
| 2016 | HAM | 16 | 32 | 376 | 11.8 | 58 | 4 | 5 | 24 | 4.8 | 12 | 0 |
| TOTAL | | 56 | 105 | 1220 | 11.6 | 199 | 10 | 46 | 269 | 7.7 | 108 | 2 |
| | | | | KICKOFI | F RETURI | IS | | | PUNT F | RETURNS | | |
| YEAR | TEAM | GP | NO | YDS | AVG | LG | TD | NO | YDS | AVG | LG | TD |
| 2013 | HAM | 8 | 14 | 319 | 22.8 | 42 | 0 | 17 | 107 | 6.3 | 42 | 0 |
| 2014 | HAM | 14 | 30 | 701 | 23.4 | 103 | l | 60 | 618 | 10.3 | 97 | 1 |
| 2015 | HAM | 18 | 45 | 782 | 17.4 | 35 | 0 | 75 | 930 | 12.4 | 96 | 4 |
| 2016 | HAM | 16 | 55 | 1245 | 22.6 | 54 | 0 | 61 | 588 | 9.6 | 86 | 1 |
| TOTAL | | 56 | 144 | 3047 | 21.2 | 103 | - 1 | 213 | 2243 | 10.5 | 97 | 6 |



BRANDON BANKS CONTINUED

| | | | | PLAYO | FF SEA | SON S | TATIST | ICS | | | | |
|-------|------|----|-----|--------|----------|-------|--------|-----|--------|---------|----|----|
| | | | | | RECEIVIN | G | | | | RUSHING | i | |
| YEAR | TEAM | GP | REC | YDS | AVG | LG | TD | ATT | YDS | AVG | LG | TD |
| 2013 | HAM | 3 | 1 | 18 | 18 | 18 | 0 | 1 | -4 | -4.0 | 0 | 0 |
| 2014 | HAM | 2 | 2 | 81 | 40.5 | 45 | l | 3 | 35 | 11.6 | 21 | 0 |
| 2015 | HAM | 2 | 4 | 30 | 15 | 10 | 0 | 0 | 0 | 0.0 | 0 | 0 |
| 2016 | HAM | l | 0 | 0 | 0 | 0 | 0 | l | 3 | 3 | 3 | 0 |
| TOTAL | | 8 | 7 | 129 | 22.2 | 45 | 1 | 5 | 33 | 6.6 | 21 | 0 |
| | | | | KICKOF | F RETURN | IS | | | PUNT I | RETURNS | | |
| YEAR | TEAM | GP | NO | YDS | AVG | LG | TD | NO | YDS | AVG | LG | TD |
| 2013 | HAM | 3 | 11 | 260 | 23.6 | 37 | 0 | 13 | 102 | 7.8 | 26 | 0 |
| 2014 | HAM | 2 | 2 | 48 | 24.0 | 29 | 0 | 11 | 297 | 27.0 | 93 | 2 |
| 2015 | HAM | 2 | 8 | 171 | 22.6 | 46 | 0 | 10 | 113 | 10.5 | 10 | 0 |
| 2016 | HAM | l | 2 | 2 | 1.0 | 4 | 0 | 6 | 73 | 12.2 | 20 | 0 |
| TOTAL | | 8 | 15 | 310 | 20.6 | 46 | 0 | 40 | 585 | 14.6 | 26 | 2 |

GREY CUP APPEARANCES 2; 1 with Hamilton in 2013, 1 with Hamilton in 2014.



VETERAN PLAYERS



HEIGHT: 6-1 | WEIGHT: 212 | CFL/TICATS: 2/2 | NATIONAL

BORN: February 23, 1993 in Vancouver, BC | COLLEGE: Uni. of British Columbia



ACQUIRED Selected by the Hamilton Tiger-Cats in the seventh round, 59th overall, in the 2016 CFL Draft.

CAREER

2016 Selected by the Tiger—Cats in the seventh round, 59th overall, in the 2016 CFL Draft...Dressed in 11 regular season games at linebacker for the Tiger—Cats...Made CFL debut on June 23 at Toronto.

COLLEGE / PERSONAL

COLLEGE Played 21 games over two seasons (2013–14) at Simon Fraser University...Posted 157 tackles, 13 tackles for loss, 3.5 sacks, two forced fumbles and two interceptions... Transferred to the University of British Columbia and played 12 games in 2015...Recorded 101 tackles (48 solo, 53 assisted), six sacks, one forced fumble, two interceptions and three pass break ups... Was part of a team that won the Hardy Cup (Canada West championship), the Uteck Bowl and the Vanier Cup in 2015.

PERSONAL Attended Handsworth Secondary School.

CAREER HIGHLIGHTS

First CFL Game June. 23/16 at TOR

| | | | | | REGU | LAR SE | ASON | STATI | STICS | | | | | |
|-------|------|----|----|----|------|--------|------|-------|-------|-----|-----|-----|-----|----|
| YEAR | TEAM | GP | DT | ST | QS | TFL | FF | FR | YDS | TDS | INT | YDS | TDS | KD |
| 2016 | HAM | ll | 0 | 0 | 0 | 0 | 0 | 0 | 0 | 0 | 0 | 0 | 0 | 0 |
| TOTAL | | 11 | 0 | 0 | 0 | 0 | 0 | 0 | 0 | 0 | 0 | 0 | 0 | 0 |





HEIGHT: 6-5 | WEIGHT: 295 | CFL/TICATS: 8/3 | NATIONAL BORN: May 16, 1987 in Burlington, ON | COLLEGE: Guelph



ACQUIRED From the Montreal Alouettes on May 12, 2015 in exchange for Hamilton's first-round pick (eighth overall) and third-round pick (24th overall) in the 2015 CFL Draft.

CAREER

2016 Started in all 18 regular season games at right guard for the Tiger-Cats...Played in his 100th career CFL game on October 21 at Ottawa...Named the Tiger-Cats Most Outstanding Offensive Lineman and a CFL East Division All-Star. PLAYOFFS: Started the Eastern Semi-Final on November 13 vs. Edmonton.

2015 Played in 12 games, starting 11 at right guard, in his first season with the Tiger-Cats...Registered one catch for eight yards and his second CFL touchdown reception on August 9 vs. Winnipeg...Signed three-year contract extension with Tiger-Cats on October 15...Suffered seasonending injury on October 23 at B.C. and missed last-two regular season games and both Tiger-Cats playoff games.

2014 Played in all 18 games with the Alouettes and recorded three fumble recoveries. PLAYOFFS: Dressed in both of the Alouettes playoff games, including the East Final vs. Hamilton.

2013 Played in all 18 games with the Alouettes. PLAYOFFS: Dressed in the East Semi-Final vs. Hamilton.

2012 Played in all 18 games with the Alouettes...Recorded five receptions for 33 yards and posted his first CFL touchdown on a five-yard reception on Oct. 28 vs. Edmonton...Returned one kickoff for 11 vards and made two special teams tackles. PLAYOFFS: Dressed in the East Final vs. Toronto.

2011 Played two games with Montreal, registering three receptions for 19 yards and recorded his first CFL reception on July 15 vs. Toronto.

2010 Selected by the Montreal Alouettes in the fourth round, 31st overall, in the 2010 CFL Draft.

COLLEGE / PERSONAL

COLLEGE Played four seasons (2006-09) at Guelph University...Earned a spot on the Ontario Conference firstteam All-Star squad in 2009.

PERSONAL Born May 16, 1987 in Burlington, Ontario... Majored in Sociology at Guelph University...In addition to his natural professional position of offensive guard, Bomben can fill in at tackle and tight end.

CAREER HIGHLIGHTS

First CFL Game.....Oct. 4/13 @ TOR

First Rec....Jul. 15/11 vs. TOR

First TD.....Oct. 28/12 vs. EDM (5 yards reception)

Most Receptions/Season.....5 (2012)

Most TDs/Season.....1 (2012)

| | | 5 | | | | | |
|-------|------|------|--------|--------|--------|-----|----|
| | RE | GULA | R SEAS | SON ST | TATIST | ICS | |
| YEAR | TEAM | GP | REC | YDS | AVG | LG | TD |
| 2011 | MTL | 18 | 3 | 19 | 6.3 | 10 | 0 |
| 2012 | MTL | 18 | 5 | 33 | 6.6 | 14 | l |
| 2013 | MTL | 18 | 0 | 0 | 0 | 0 | 0 |
| 2014 | MTL | 18 | 0 | 0 | 0 | 0 | 0 |
| 2015 | HAM | 12 | l | 8 | 8.0 | 8 | 1 |
| 2016 | HAM | 18 | 0 | 0 | 0 | 0 | 0 |
| TOTAL | | 102 | 9 | 60 | 73 | 14 | 2 |

| RE | GULA | R SEAS | SON ST | ATIST | CS | | DEFENCE STATISTICS | | | | | | |
|----|------|--------|--------|-------|----|----|--------------------|-------|------|----|----|----|-----|
| M | GP | REC | YDS | AVG | LG | TD | | YEAR | TEAM | DT | ST | FR | YDS |
| L | 18 | 3 | 19 | 6.3 | 10 | 0 | | 2011 | MTL | l | 0 | 0 | 0 |
| L | 18 | 5 | 33 | 6.6 | 14 | 1 | | 2012 | MTL | 0 | 2 | 0 | 0 |
| L | 18 | 0 | 0 | 0 | 0 | 0 | | 2013 | MTL | l | 0 | 0 | 0 |
| l | 18 | 0 | 0 | 0 | 0 | 0 | | 2014 | MTL | 0 | 0 | 3 | 0 |
| M | 12 | 1 | 8 | 8.0 | 8 | 1 | | 2015 | HAM | l | 0 | 0 | 0 |
| V | 18 | 0 | 0 | 0 | 0 | 0 | | 2016 | HAM | 0 | 0 | 0 | 0 |
| | 102 | 9 | 60 | 7.3 | 14 | 2 | | TOTAL | | 3 | 2 | 3 | 0 |

| KICKOFF RETURNS | | | | | | | | | | | | |
|-----------------|------|----|-----|------|----|----|--|--|--|--|--|--|
| YEAR | TEAM | NO | YDS | AVG | LG | TD | | | | | | |
| 2012 | MTL | l | 11 | 11.0 | 11 | 0 | | | | | | |
| TOTAL | | 1 | 11 | 11.0 | 11 | 0 | | | | | | |
| | | | | | | | | | | | | |

PLAYOFF STATISTICS

Games Played: 1 with Montreal in 2012, 1 with Montreal in 2013, 2 with Montreal in 2014, 1 with Hamilton in 2016.

CFL Total Playoff GP - 5



CRAIG BUTLER DEFENSIVE BACK

HEIGHT: 6-1 | WEIGHT: 201 | CFL/TICATS: 7/4 | NATIONAL BORN: December 19, 1988 in London, ON | COLLEGE: Western



ACQUIRED Signed as a free agent on February 11, 2014.

CAREER

2016 Missed the entire regular season and playoffs due to injury.

2015 Played 15 regular season games with 14 starts at safety in his second season with the Tiger–Cats...Registered 43 defensive tackles, a career–high four quarterback sacks and one interception...Named a CFL All—Star for the first time in his career and took home Divisional All—Star honours for the third time (2011, 2014, 2015). **PLAYOFFS:** Started both of the Tiger–Cats playoff games, registering eight defensive tackles.

2014 Started 17 regular season games with the Tiger—Cats after signing as a free agent on February 11...Registered 40 defensive tackles, seven special teams tackles, one interception, and one forced fumble...Made Ticats debut vs. Saskatchewan on June 26...Named an East Division All—Star. PLAYOFFS: Started both of the Tiger—Cats playoff games, including the 102nd Grey Cup...Recorded five defensive tackles and one special teams tackle in the playoffs.

2013 Started all 18 regular season games in his third season with the Riders...Recorded a career-high 60 defensive tackles, 11 special teams tackles, three quarterback sacks,

four interceptions for 37 yards and two fumble recoveries... Led the Riders in tackles. **PLAYOFFS:** Started all three of the Roughriders playoff games, including their 45–23 101st Grey Cup win vs. Hamilton...Recorded 14 defensive tackles, two special teams tackles and a sack in the playoffs.

2012 Played in all 18 regular season games, starting in five, in his second season with the Riders...Recorded 28 defensive tackles, 11 special teams tackles, three pass knockdowns, three forced fumbles and two interceptions. PLAYOFFS: Started in the Western Semi–Final...Had one forced fumble in the playoffs.

2011 Selected by the Saskatchewan Roughriders in the second round (12th overall) in the 2011 CFL Draft...Appeared in 17 regular season games, starting in 13, in his rookie season with the Roughriders...Had 47 defensive tackles, 12 special team tackles, five interceptions, a quarterback sack and a fumble recovery...Made CFL debut vs. Edmonton on July 3... Recorded first career tackle and interception vs. Montreal on July 9...Named CFL Canadian Player of the Week in week 11... Named a West Division All–Star...Nominated as the Riders Most Outstanding Rookie.

COLLEGE | PERSONAL

COLLEGE Played four seasons (2007–10) at Western... Finished CIS career with a total of 115.5 tackles (98 solo, 35 assisted), four tackles for a loss of 11 yards, 10 interceptions for 118 yards and two touchdowns, one fumble forced, two fumble recoveries and 13 pass breakups...Recorded 46.5 tackles (38 solo, 17 assisted), four tackles for a loss of 11 yards, five interceptions for 52 yards and a touchdown, one fumble forced, one fumble recovery and six pass breakups as a senior...Named a CIS All—Canadian and a first—team OUA All—Star in 2010...Named the MVP of the 2008 Mitchell Bowl... Participated in the 2009 East—West Bowl and was invited to the 2011 CFL E—Camp.

PERSONAL Born December 19, 1988.

CAREER HIGHLIGHTS

First CFL Game.....July 3/11 vs. EDM
First CFL Def. Tackle.....July 9/11 vs. MTL
First CFL ST. Tackle.....Aug. 12/11 vs. CGY
First CFL INT.....July 9/11 vs. MTL (Anthony Calvillo)
Most Def. Tackles/Game.....7 (twice)
Most ST. Tackles/Game.....3 (Aug. 25/12 vs. CGY)
Most INTs/Game.....2 (Sept. 11/11 vs. WPG)
Most Def. Tackles/Season.....60 (2013))
Most ST Tackles/Season.....12 (2011)



CRAIG BUTLER CONTINUED

| REGULAR SEASON STATISTICS | | | | | | | | | | | | | | |
|---------------------------|------|----|-----|----|----|-----|----|----|-----|-----|-----|-----|-----|----|
| YEAR | TEAM | GP | DT | ST | QS | TFL | FF | FR | YDS | TDS | INT | YDS | TDS | KD |
| 2011 | SSK | 17 | 47 | 12 | 1 | 0 | 0 | l | 0 | 0 | 5 | 30 | 0 | 0 |
| 2012 | SSK | 18 | 28 | 11 | 0 | 0 | 1 | 3 | 60 | 0 | 2 | 26 | 0 | 3 |
| 2013 | SSK | 18 | 60 | 11 | 3 | 3 | 0 | 2 | 0 | 0 | 4 | 22 | 0 | 2 |
| 2014 | HAM | 17 | 40 | 7 | 0 | 0 | l | 0 | 0 | 0 | l | 18 | 0 | l |
| 2015 | HAM | 15 | 43 | 0 | 4 | l | 0 | 0 | 0 | 0 | l | 27 | 0 | l |
| 2016 | HAM | 0 | 0 | 0 | 0 | 0 | 0 | 0 | 0 | 0 | 0 | 0 | 0 | 0 |
| TOTAL | | 85 | 218 | 41 | 8 | 4 | 2 | 6 | 60 | 0 | 13 | 123 | 0 | 7 |

| PLAYOFF SEASON STATISTICS | | | | | | | | | | | | | | |
|---------------------------|------|----|----|----|----|-----|----|----|-----|-----|-----|-----|-----|----|
| YEAR | TEAM | GP | DT | ST | QS | TFL | FF | FR | YDS | TDS | INT | YDS | TDS | KD |
| 2012 | SSK | 1 | 0 | 0 | 0 | 0 | l | 0 | 0 | 0 | 0 | 0 | 0 | 0 |
| 2013 | SSK | 3 | 12 | 2 | 1 | 0 | 0 | 0 | 0 | 0 | 0 | 0 | 0 | l |
| 2014 | HAM | 2 | 5 | l | 0 | 0 | 0 | 0 | 0 | 0 | 0 | 0 | 0 | 0 |
| 2015 | HAM | 2 | 6 | 3 | 0 | 0 | 0 | 0 | 0 | 0 | 0 | 0 | 0 | 0 |
| TOTAL | | 6 | 23 | 6 | 1 | 0 | l | 0 | 0 | 0 | 0 | 0 | 0 | l |

GREY CUP APPEARANCES

2; 1 with Saskatchewan in 2013, 1 with Hamilton in 2014.



JUSTIN CAPICCIOTTI DEFENSIVE END

HEIGHT: 6-3 | WEIGHT: 238 | CFL/TICATS: 6/2 | NATIONAL BORN: November 14, 1989 in Toronto, ON | COLLEGE: Simon Fraser



ACQUIRED

From the Saskatchewan Roughriders on October 10, 2016 along with offensive lineman Xavier Fulton in exchange for defensive tackle Linden Gaydosh, wide receiver Tommy Streeter, and fourth and seventh round selections in the 2017 CFL Draft.

CAREER

2016 Signed as a free agent by the Saskatchewan Roughriders on February 11...Played in 14 regular season games with Saskatchewan...Registered 24 defensive tackles, three tackles for loss and two sacks...Traded to the Tiger—Cats on October 10...Played in the final four regular season games, starting one time, at defensive line for the Tiger—Cats... Collected six defensive tackles, one special teams tackle and one forced fumble...Made his Tiger—Cats debut on October 14 vs. Ottawa. PLAYOFFS: Played in the Eastern Semi—Final on November 13 vs. Edmonton...Recorded three defensive tackles, one tackle for loss and one quarterback sack.

2015 Played in 17 games, starting 16 times, with the Ottawa Redblacks...Recorded 43 defensive tackles, one special teams tackle, four tackles for loss, 12 quarterback sacks, one forced fumbled, one fumble recovery and two pass knock downs.... Named a CFL East Division All–Star. PLAYOFFS: Dressed in the Eastern Final on November 22 vs. Hamilton. GREY CUP: Played in the 103rd Grey Cup on November 29 vs. Edmonton at Investors Group Field in Winnipeg...Collected five defensive tackles.

2014 Played in 18 games, starting 14 times, with the Redblacks...Registered 47 defensive tackles, three special teams tackles, three tackles for loss, 11 quarterback sacks and one fumble recovery...Finished the season tied for fourth in CFL sacks.

2013 Played 12 games, starting four times, with the Edmonton Eskimos...Posted 12 defensive tackles, four special teams tackles, two tackles for loss, two quarterback sacks and one pass knock down...Recorded first career CFL sack on September 2 vs. Calgary...Selected by Ottawa in the third round, 21st overall, in the 2013 CFL Expansion Draft.

2012 Selected by Edmonton in the second round, 14th overall, in the 2012 CFL Draft...Played in 10 regular season games, starting one time, with Edmonton...Registered six defensive tackles and four special teams tackles. **PLAYOFFS:** Played in the Eastern Semi-Final on November 11 at Toronto... Recorded one special teams tackle.

COLLEGE / PERSONAL

COLLEGE Played for the Simon Fraser University Clan...In senior year, named Great Northwest Athletic Conference co—Defensive Player of the Year after recording 66 total tackles and 10 quarterback sacks...Finished the 2011 season ranked third in GNAC sacks (10).

PERSONAL Attended Central Technical High School in Toronto, Ontario...Recorded the fastest times among defensive lineman in the 40–yard dash (4.89 seconds) and shuttle (4.18 seconds) at the 2012 CFL Combine.

CAREER HIGHLIGHTS

First CFL Game.....June 30/12 vs. TOR
First CFL Def. Tackle.....June 30/12 vs. TOR
First CFL Sack.....Sept. 2/13 at CGY
First CFL Forced Fumble.....Aug. 23/15 at TOR
Most Def. Tackles/Game.....6 (Aug 29/14 at MTL)
Most Def. Tackles/Season.....47 (2014)

Most Sacks/Game.....3 (twice) Most Sacks/Season.....12 (2015)



AWARDS & HONOURS

JUSTIN CAPICCIOTTI CONTINUED

| | | | | | REGU | LAR SE | ASON | STAT | ISTICS | | | | | |
|-------|------|----|-----|----|------|--------|------|------|--------|-----|-----|-----|-----|----|
| YEAR | TEAM | GP | DT | ST | QS | TFL | FF | FR | YDS | TDS | INT | YDS | TDS | KD |
| 2012 | EDM | 10 | 6 | 4 | 0 | 0 | 0 | 0 | 0 | 0 | 0 | 0 | 0 | 0 |
| 2013 | EDM | 12 | 12 | 4 | 2 | 0 | 0 | 0 | 0 | 0 | 0 | 0 | 0 | 1 |
| 2014 | OTT | 18 | 47 | 3 | 11 | 2 | 0 | 1 | 0 | 0 | 0 | 0 | 0 | 0 |
| 2015 | OTT | 17 | 43 | 1 | 12 | 4 | 1 | 1 | 0 | 0 | 0 | 0 | 0 | 2 |
| 2016 | SSK | 14 | 24 | 0 | 2 | 3 | 0 | 0 | 0 | 0 | 0 | 0 | 0 | 0 |
| 2016 | HAM | 4 | 6 | 1 | 0 | 0 | 1 | 0 | 0 | 0 | 0 | 0 | 0 | 0 |
| TOTAL | | 74 | 138 | 13 | 27 | 9 | 2 | 2 | 0 | 0 | 0 | 0 | 0 | 3 |

| | | | | | PLAY | OFF SE | ASON | STATI | STICS | | | | | |
|-------|------|----|----|----|------|--------|------|-------|-------|-----|-----|-----|-----|----|
| YEAR | TEAM | GP | DT | ST | QS | TFL | FF | FR | YDS | TDS | INT | YDS | TDS | KD |
| 2012 | EDM | l | 0 | 1 | 0 | 0 | 0 | 0 | 0 | 0 | 0 | 0 | 0 | 0 |
| 2015 | OTT | 1 | 0 | 0 | 0 | 0 | 0 | 0 | 0 | 0 | 0 | 0 | 0 | 0 |
| 2016 | HAM | 1 | 3 | 0 | l | 1 | 0 | 0 | 0 | 0 | 0 | 0 | 0 | 0 |
| TOTAL | | 3 | 3 | 1 | 1 | 1 | 0 | 0 | 0 | 0 | 0 | 0 | 0 | 0 |

GREY CUP APPEARANCES

1; 1 with Ottawa in 2015.



SERGIO CASTILLO KICKER/PUNTER

HEIGHT: 5-9 | WEIGHT: 194 | CFL/TICATS: 3/1 | INTERNATIONAL BORN: November 1, 1990 in La Joya, TX | COLLEGE: West Texas A&M



ACQUIRED Signed as a free agent on May 28, 2017.

CAREER

2016 Signed as a free agent by the Ottawa Redblacks on September 11...Appeared in two games for the Redblacks... Punted 13 times for 472 yards and kicked off seven times for 460 yards...Released by Ottawa on September 27.

2015 Attended Rookie Mini-Camp with the National Football League's New Orleans Saints...Served on the Tiger-Cats practice roster from July 30-August 24...Signed as a free agent by the Winnipeg Blue Bombers on August 28...Played

four games, making 10 field goals on 13 attempts and five of six extra point attempts...Punted eight times for 320 yards and kicked off 12 times for 808 yards.

2014 Signed as an undrafted free agent by the NFL's Atlanta Falcons on June 12...Attended training camp with Atlanta... Played in one preseason game...Released by the Falcons on August 9.

COLLEGE | PERSONAL

COLLEGE Played four years at West Texas A&M (2010–13)...Made 80–0f–105 field goals (76.2%), while connecting on 251–of–255 PAT attempts during his career with the Buffaloes...Redshirted in 2009...Set the school record for field goals in a single season (38), broke the West Texas A&M record for consecutive PATs (64) and recorded the second–longest field goal in school history (56 yards) in 2012...Earned All–Lone Star Conference first team honours all four years... Earned Daktronics First Team All–America and Little All–America First Team honours as a junior in 2012.

PERSONAL Born on November 1, 1990 in La Joya, Texas... Attended La Joya HS, where he played football, baseball and soccer...Earned First Team All-District honours as a placekicker and Second Team All-District honours as a

punter...Also played in the school band...Graduated from West Texas A&M with a degree in History.

CAREER HIGHLIGHTS

First CFL Game.....Oct. 10/15 @ BC
First CFL Field Goal.....Oct. 10/15 @ BC
Most Field Goals/Game.....5 (Oct. 10/15 @ BC)
Most Field Goals/Season.....10 (2015)
Longest Field Goal....48 (Nov. 6/15 @ TOR)

| | | | | RE | GULAR S | EASON | STATIS | TICS | | | | |
|-------|------|----|----|-------|---------|-------|--------|------|-----|------|---------|------|
| | | | | | FIELD | GOALS | | | | | PAT | |
| YEAR | TEAM | GP | | ATT | G | PCT | LG | S | | ATT | G | PCT |
| 2015 | WPG | 4 | | 10 | 13 | 13 | 13 | 13 | | 32 | 31 | 97.0 |
| 2016 | OTT | 2 | | 0 | 0 | 0 | 0 | 0 | | 0 | 0 | 0 |
| TOTAL | | 6 | | 10 | 13 | 13 | | 32 | 31 | 97.0 | | |
| | | | | | KICKOFF | S | | | | | PUNTING | |
| YEAR | TEAM | GP | NO | YDS | AVG | LG | S | NO | YDS | AVG | LG | S |
| 2015 | WPG | 4 | 12 | 808 | 808 | 80 | l | 8 | 348 | 45.4 | 59 | 0 |
| 2016 | OTT | 2 | 7 | 460 | 460 | 70 | 0 | 13 | 588 | 43.9 | 90 | l |
| TOTAL | | 0 | 10 | 1 000 | 1.000 | 0.0 | 1 | 0.1 | 000 | 88.0 | 00 | - 1 |



JOHN CHICK DEFENSIVE END

HEIGHT: 6-4 | WEIGHT: 248 | CFL/TICATS: 8/2 | INTERNATIONAL BORN: November 20, 1982 in Gillette, WY | COLLEGE: Utah State



ACQUIRED Signed as a free agent on January 24, 2016.

CAREER

2016 Started all 18 regular season games at defensive end for the Tiger-Cats...Registered 40 defensive tackles, four tackles for loss, 14 quarterback sacks, four forced fumbles, two fumble recoveries and five pass knock downs...Played in 100th career CFL game on August 28th at Calgary...Recorded five defensive tackles, two quarterback sacks and one forced fumble in overtime on October 21 at Ottawa en route to being named a Shaw CFL Top Performer for Week 18 (2nd Place)... Finished the regular season tied for second in CFL sacks (14) and tied for third in forced fumbles (4)...Lead the Tiger-Cats in sacks and was tied for second in pass knock downs (5)... Named the Tiger-Cats Most Outstanding Defensive Player, a CFL East Division All-Star and a CFL All-Star. PLAYOFFS: Started the Eastern Semi-Final on November 13 vs. Edmonton...Recorded two defensive tackles

2015 Started all 18 regular season games for the Saskatchewan Roughriders...Posted 42 defensive tackles, 11 sacks, two tackles for a loss, an interception, a forced fumble and two fumble recoveries...Ranked first on Saskatchewan and fourth (tie) in the CFL in sacks...Released by Saskatchewan on January 14, 2016.

2014 Started all 18 regular season games for Saskatchewan...Led the CFL with 15 sacks and 11 tackles for a loss...Totaled a career-high 45 defensive tackles...Had two forced fumbles...Twice recorded a career-high three sacks in a game (August 7 at Winnipeg & August 16 vs. Montreal)... Named CFL All-Star...Named West Division All-Star... Named Saskatchewan's Most Outstanding Player...Named CFL Defensive Player of the Month for July and August... Named CFL Defensive Player of the Week for Week's five, seven and eight...Named Riders Wireless Age Player of the Year as voted on by the fans. PLAYOFFS: Started West—Semi Final on November 16 at Edmonton...Registered three defensive tackles and a sack.

2013 Signed as a free agent by Saskatchewan on June 2...Started all 18 regular season games for Saskatchewan... Registered 36 defensive tackles, eight sacks, two pass knockdowns, a forced fumble and a fumble recovery. PLAYOFFS: Played two playoff games (West–Semi Final – November 10 vs. B.C. & West Final – November 17 at Calgary) and registered one defensive tackle. GREY CUP: Won second Grey Cup with Saskatchewan on November 24 vs. Hamilton...

Made three defensive tackles and two sacks in Grey Cup game.

2012 Played eight games for the NFL's Jacksonville Jaguars...Spent six games on Jacksonville's physically unable to perform list before being promoted to active roster... Finished season with two tackles.

2011 Signed as a free agent by Jacksonville in September... Played 11 games for Jacksonville and registered eight tackles and 2.5 sacks...Made NFL debut and made one tackle on September 11 vs. Tennessee.

2010 Signed as free agent by the NFL's Indianapolis Colts in January...Attended Indianapolis' training camp and played four preseason games...Spent season with Indianapolis' practice squad.

2009 Played and started 16 games for Saskatchewan... Registered 32 defensive tackles, two special teams tackles, 11 sacks, five pass knockdowns, four tackles for a loss, four forced fumbles and two fumble recoveries...Named CFL's Most Outstanding Defensive Player...Named West Division and CFL All—Star. PLAYOFFS: Registered four defensive tackles and one sack in West Final on November 22 vs. Calgary. GREY CUP: Played in second Grey Cup with Saskatchewan on November 29 vs. Montreal...Made four defensive tackles in Grey Cup game.

2008 Played and started eight games for Saskatchewan... Registered 13 defensive tackles, three sacks, one tackle for a loss and two forced fumbles...Missed 10 regular season games due to injury. PLAYOFFS: Started West–Division Semi–Final on November 8 vs. B.C....Had four defensive tackles and a fumble recovery.

2007 Played 13 games for Saskatchewan in first CFL season and was team's nominee for CFL's Most Outstanding Rookie Award...Registered 23 defensive tackles, five sacks, one tackle for a loss, two pass knockdowns and one fumble recovery (scored a 70-yard touchdown on fumble recovery)... Spent five weeks on Saskatchewan's four-man reserve list...Made CFL debut July 8 vs. Calgary and had one sack. PLAYOFFS: Started one playoff game, the West Division Final, on November 18 at B.C. and made three defensive tackles and two sacks. GREY CUP: Won first Grey Cup with Saskatchewan on November 25 vs. Winnipeg...Made three defensive tackles and one sack in Grey Cup game.

2006 Signed as an undrafted free agent with the NFL's Houston Texans in May...Attended training camp with Houston...Signed with Saskatchewan in December.



JOHN CHICK CONTINUED

COLLEGE | PERSONAL

COLLEGE Played four seasons for the Utah State University Aggies...Was a four year starter at Utah State and in 2002 became the first USU freshman to start a season at defensive end in nine years...Ranked fifth in the NCAA with 12.5 quarterback sacks in senior season...Spent three years at defensive end and played linebacker as a junior...Was a First—Team All—Western Athletic Conference defensive end in senior year...Finished Aggie career with 163 tackles, 39 tackles for a loss and 23.5 quarterback sacks.

PERSONAL Attended Campbell County High School (Gillette, WY) and was named Wyoming defensive lineman of the year...Also played tight end in high school...Diagnosed with Type 1 Diabetes when he was 14 years old...Wears an insulin pump at all times...John and his wife Catherine have eight children...Son of John and Julie Chick.

CAREER HIGHLIGHTS

Most Sacks/Season.....15 (2014)

First CFL Game.....July 8/07 vs. CGY
First CFL Def. Tackle.....July 8/07 vs. CGY
First CFL Sack.....July 8/07 vs. CGY
Most Def. Tackles/Game.....6 (Sept. 15/07 at CGY)
Most Sacks/Game.....3 (twice)
Most Def. Tackles/Season....45 (2014)

| | | | | | REGU | LAR SE | ASON | STAT | ISTICS | | | | | |
|-------|------|-----|-----|----|------|--------|------|------|--------|-----|-----|-----|-----|----|
| YEAR | TEAM | GP | DT | ST | QS | TFL | FF | FR | YDS | TDS | INT | YDS | TDS | KD |
| 2007 | SSK | 13 | 23 | 0 | 5 | 1 | 0 | 1 | 70 | 1 | 0 | 0 | 0 | 2 |
| 2008 | SSK | 8 | 13 | 0 | 3 | l | 2 | 0 | 0 | 0 | 0 | 0 | 0 | 0 |
| 2009 | SSK | 16 | 32 | 2 | 11 | 4 | 4 | 2 | 0 | 0 | 0 | 0 | 0 | 5 |
| 2013 | SSK | 18 | 36 | 0 | 8 | l | l | 1 | 0 | 0 | 0 | 0 | 0 | 2 |
| 2014 | SSK | 18 | 45 | 0 | 15 | 11 | 2 | 0 | 0 | 0 | 0 | 0 | 0 | 0 |
| 2015 | SSK | 18 | 42 | 0 | 11 | 2 | l | 2 | 10 | 0 | 1 | 5.0 | 0 | l |
| 2016 | HAM | 18 | 40 | 0 | 14 | 4 | 4 | 2 | 4 | 0 | 0 | 0 | 0 | 5 |
| TOTAL | | 109 | 231 | 2 | 67 | 24 | 14 | 8 | 84 | l | 1 | 5.0 | 0 | 15 |

| | | | | | PLAY | OFF SE | ASON | STAT | STICS | | | | | |
|-------|------|----|----|----|------|--------|------|------|-------|-----|-----|-----|-----|----|
| YEAR | TEAM | GP | DT | ST | QS | TFL | FF | FR | YDS | TDS | INT | YDS | TDS | KD |
| 2007 | SSK | 1 | 3 | 0 | 2 | 0 | 0 | 0 | 0 | 0 | 0 | 0 | 0 | 0 |
| 2008 | SSK | l | 4 | 0 | 0 | 0 | 0 | 1 | 29 | 0 | 0 | 0 | 0 | 0 |
| 2009 | SSK | l | 4 | 0 | l | 0 | 0 | 0 | 0 | 0 | 0 | 0 | 0 | 0 |
| 2013 | SSK | 2 | 1 | 0 | 0 | 0 | 0 | 0 | 0 | 0 | 0 | 0 | 0 | 0 |
| 2014 | SSK | l | 3 | 0 | l | 0 | 0 | 0 | 0 | 0 | 0 | 0 | 0 | 0 |
| 2016 | HAM | l | 2 | 0 | 0 | 0 | 0 | 0 | 0 | 0 | 0 | 0 | 0 | 0 |
| TOTAL | | 7 | 17 | 0 | 4 | 0 | 0 | 1 | 29 | 0 | 0 | 0 | 0 | 0 |

GREY CUP APPEARANCES

3: 1 with Saskatchewan in 2007*; 1 with Saskatchewan in 2009; 1 with Saskatchewan in 2013* *Won Grey Cup





ZACH COLLAROS QUARTERBACK

HEIGHT: 6-0 | WEIGHT: 219 | CFL/TICATS: 6/4 | INTERNATIONAL BORN: August 27, 1988 in Steubenville, OH | COLLEGE: Cincinnati



ACQUIRED Signed as a free agent on January 30, 2014.

CAREER

2016 Signed a contract extension with the Tiger—Cats through the 2018 CFL season on June 20, 2016... Started 10 games at quarterback for the Tiger-Cats...Completed 232 of 347 passing attempts (66.9%) for 2.938 vards with 18 touchdowns and eight interceptions...Added seven carries for 39 yards...Made his first start of the season on August 13 at B.C...Recorded a career single-game high in passing yards (439) on August 28 vs. Calgary...Missed eight games throughout the season due to injury...Finished the regular season tied for fourth in CFL passing touchdowns (18). PLAYOFFS: Started the Eastern Semi-Final on November 13 vs. Edmonton...Recorded 20 pass completions on 31 attempts for 236 yards and one interception.

Started 12 regular season games for the Tiger-Cats, completing 252 of 359 passing attempts (70.2%) and posting career highs in passing yards (3,376) yards and touchdowns (25), while rushing 28 times for 164 yards and one touchdown...Set the Tiger-Cats franchise record for completion percentage in a single season...Earned Shaw CFL Top Performer of the Month honours once (August – 1st place). and named a Shaw CFL Top Performer of the Week three times (Week 8 - 2nd place, Week 9 - 2nd place, Week 11 - 1st place)...Set a career high with a 63-yard completion to Terrell Sinkfield Jr. on Aug. 21 at Edmonton...Threw for a career-high 400 yards vs. Toronto on Sep. 7... Suffered torn ACL in his right knee on September 19 vs. Edmonton and missed remainder of the season...At the time of the injury, Collaros was leading the CFL in passing yards (3,376), touchdown passes (25) and quarterback rating (113.7), and was second in completion percentage (70.2%)...Was the Tiger-Cats nominee for CFL's Most Outstanding Player for second consecutive season.

2014 Started 13 regular season games in his first season with the Tiger-Cats, after signing with the team as a free agent on January 30...Completed 279 of 424 passing attempts (65.8%) for 3,261 yards and 15 touchdowns, while rushing 57 times for 328 vards and two touchdowns... Made Ticats debut at Saskatchewan on June 26. PLAYOFFS: Started both of the Tiger-Cats playoff games, including the 102nd Grey Cup vs. Calgary...Completed 71.6% of his passes for 541 yards and one touchdown in the playoffs.

2013 Appeared in all 18 regular season games, starting in eight, in his second season with the Argonauts...Completed 190 of 287 passing attempts (66.2%) for 2, 316 yards and 14 touchdowns, while rushing 59 times for 236 yards and five touchdowns...Had a season-high 336 yards on 30 of 43 passing at Montreal on September 8...Named CFL Offensive Player of the Week after completing 25 of 36 passes for 330 yards and four touchdowns at Calgary in week 13 to set his single-game high...Named CFL Offensive Player of the Month for September. PLAYOFFS: Played in the Argonauts Eastern Final loss to Hamilton.

2012 Signed as an undrafted free agent by the NFL's Tampa Bay Buccaneers on April 30...Released by the team on May 7 following mini-camp...Signed as a free agent by the Toronto Argonauts on June 5...Dressed for four regular games in his first season with the Argonauts...Completed seven of 11 passing attempt for 101 yards and a touchdown...Made CFL debut vs. Winnipeg on September 29...Completed first career pass and threw his first career touchdown vs. Hamilton on

COLLEGE / PERSONAL

COLLEGE Played 39 games in five seasons (2007-11) at Cincinnati...Completed 485 of 783 passing attempts for 6,272 yards and 51 touchdowns while rushing 268 times for 1,240 yards and 16 touchdowns with the Bearcats...Went 166 of 272 passing for 1,934 yards and led the Big East with 15 touchdowns as a senior...Added 84 carries for 360 vards and eight touchdowns in his final season at Cincinnati...Set the Cincinnati single-season mark for completion percentage (.750) and passing efficiency (193.53) in 2009...Named firstteam All-Big East after leading the Big East in passing in 2010...Named second-team All-Big East in 2011.

PERSONAL Born on August 27, 1988 to Dean and Michelle Collaros in Steubenville. Ohio...Attended Steubenville high School where he compiled a 41-1 record in three years as the starting quarterback and broke every Big Red passing record on his way to a 30-0 mark and back-to-back state titles in his final two years...Majored in Pre-Accounting at Cincinnati.



ZACH COLLAROS CONTINUED

CAREER HIGHLIGHTS

First CFL Game.....Sept. 29/12 vs. WPG First CFL TD Pass.....Nov. 1/12 vs. HAM

(13 yards, Sammy Tranks)

Longest Pass.....63 yards

(Aug. 21/15 at EDM, Terrell Sinkfield Jr.)

Most Passing Yards/Game.....439 (Aug28/16 vs. CGY)

Most Passing TDs/Game.....4 (three times)

Most Passing Yards/Season.....3,376 (2015)

Most Passing TDs/Season.....25 (2015)

| | | | | | REGUI | LAR SE | ASON | STATI | STICS | | | | | |
|-------|------|----|-------|------|-------|---------|------|-------|-------|-----|-----|--------|----|----|
| | | | | | | PASSING | ì | | | | | RUSHIN | G | |
| YEAR | TEAM | GP | ATT | COMP | PCT | YDS | TD | INT | LG | ATT | YDS | AVG | LG | TD |
| 2012 | TOR | 4 | 7 | 11 | 63.6 | 101 | l | 0 | 21 | 3 | 17 | 5.7 | 8 | 0 |
| 2013 | TOR | 18 | 190 | 287 | 66.2 | 2,316 | 14 | 6 | 56 | 59 | 246 | 4.2 | 21 | 5 |
| 2014 | HAM | 13 | 424 | 279 | 65.8 | 3,261 | 15 | 9 | 50 | 57 | 328 | 5.8 | 22 | 2 |
| 2015 | HAM | 12 | 359 | 252 | 70.2 | 3,376 | 25 | 8 | 63 | 28 | 164 | 5.9 | 18 | l |
| 2016 | HAM | 10 | 347 | 232 | 66.9 | 2,938 | 18 | 8 | 59 | 7 | 39 | 5.6 | 10 | 0 |
| TOTAL | | 45 | 1,428 | 960 | 67.2 | 11,992 | 73 | 31 | 63 | 154 | 794 | 5.1 | 22 | 8 |

| | | | | | PLAY | OFF SE | ASON | STATI | STICS | | | | | |
|-------|------|----|-----|------|------|--------|------|-------|-------|-----|-----|--------|----|----|
| | | | | | | PASSIN | G | | | | | RUSHIN | G | |
| YEAR | TEAM | GP | ATT | COMP | PCT | YDS | TD | INT | LG | ATT | YDS | AVG | LG | TD |
| 2013 | TOR | l | 0 | 0 | 0.0 | 0 | 0 | 0 | 0 | 2 | 3 | 1.5 | 2 | 1 |
| 2014 | HAM | 2 | 60 | 43 | 71.6 | 542 | l | 0 | 45 | 6 | 30 | 5.0 | 8 | 0 |
| 2016 | HAM | l | 31 | 20 | 64.5 | 236 | 0 | l | 47 | l | l | 1.0 | 1 | 0 |
| TOTAL | | 4 | 91 | 63 | 69.2 | 778 | 1 | 1 | 47 | 9 | 34 | 3.7 | 8 | 1 |

GREY CUP APPEARANCES

1; 1 with Hamilton in 2014.



JUNIOR COLLINS WIDE RECEIVER

HEIGHT: 5-11 | WEIGHT: 185 | CFL/TICATS: 3/3 | INTERNATIONAL BORN: November 28, 1991 in Geneva, NY | COLLEGE: Mount Union



ACQUIRED Signed as a free agent on June 15, 2015.

CAREER

2016 Started six regular season games at wide receiver for the Tiger-Cats...Registered 17 receptions for 238 yards and a touchdown...Made his first start of the season on September 24 at Saskatchewan...Collected three receptions for 39 yards and one touchdown on October 14 vs. Ottawa. PLAYOFFS: Started the Eastern Semi-Final on November 13 vs. Edmontom...Recorded four receptions for 32 yards.

2015 Started five games for Tiger-Cats in CFL rookie season...Registered 10 receptions for 142 yards and a touchdown...Returned one punt for 11 yards... Registered three receptions for 73 yards and one touchdown in CFL debut July 26 at Saskatchewan.

2014 Signed a reserve/future contract with the NFL's Pittsburgh Steelers on January 11...Waived by Pittsburgh on June 4 and claimed by the NFL's Cincinnati Bengals...Waived by Cincinnati on August 26...Spent the season as a member of the FXFL's Boston Brawlers.

2013 Signed as an undrafted free agent by the NFL's Miami Dolphins on April 28...Waived by Miami on July 31 and placed on injured reserve...Released by Miami on August 3...Signed to the NFL's Cleveland Browns practice squad on September 2...Released by Cleveland on September 10.

COLLEGE / PERSONAL

COLLEGE Played 52 games in four seasons (2009–2012) for the University of Mount Union Raiders...Recorded 232 receptions for 3,527 receiving yards and 37 touchdowns in his collegiate career, adding 17 punt returns for 240 yards and two touchdowns for the Raiders...In the 2012 Division III playoffs, recorded 43 receptions for 795 yards and 11 touchdowns, all of which were NCAA records for the tournament...Named All—OAC First Team in 2011 and 2012 and was named D3Football. com North Region Offensive Player of the Year in 2012.

PERSONAL Majored in Sports Business at Mount Union... Attended Geneva High School (Geneva, N.Y) and was a four year letter winner who was an all—state, all—conference, and all—area selection...Son of Jasper and Cecilia Collins...Also referred to as Jasper Collins Jr.

CAREER HIGHLIGHTS

First CFL Game.....July 26/15 at SSK First Reception.....July 26/15 at SSK

First TD.....July 26/15 at SSK

Longest Rec.....45 yards (Oct. 21/16 at OTT)

Most Receptions/Game.....6 (Nov. 5/16 vs. MTL)

Most Rec. Yards/Game.....95 (Nov. 5/16 vs. MTL)

Most TDs/Game.....1 (two times)

Most Rec./Season.....17 (2016)

Most Rec. Yards/Season.....238 (2016)

Most Rec. TDs/Season.....1 (two times)



JUNIOR COLLINS CONTINUED

| | | | | REGUL | AR SEA | SON S | TATIS | TICS | | | | |
|-------|------|------|-----|-------|----------|-------|-------|------|--------|---------|------|----|
| | | | | | RECEIVIN | | | | | RUSHING | ì | |
| VEAD | | • | DE0 | VDO | | | | | VDO | | | |
| YEAR | TEAM | G | REC | YDS | AVG | LG | TD | ATT | YDS | AVG | LG | TD |
| 2015 | HAM | 5 | 10 | 142 | 14.2 | 42 | 1 | 0 | 0 | 0 | 0 | 0 |
| 2016 | HAM | 6 | 17 | 238 | 14.0 | 45 | 1 | 0 | 0 | 0 | 0 | 0 |
| TOTAL | | 11 | 27 | 380 | 14.1 | 45 | 2 | 0 | 0 | 0 | 0 | 0 |
| | | | | KIO | CKOFF RE | TURNS | | | PUNT I | RETURNS | | |
| YEAR | TEAM | GP | NO | YDS | AVG | LG | TD | NO | YDS | AVG | LG | TD |
| 2015 | HAM | 5 | 0 | 0 | 0 | 0 | 0 | l | ll | 11.0 | 11 | 0 |
| 2016 | HAM | 6 | 0 | 0 | 0 | 0 | 0 | 3 | 14 | 4.7 | 7 | 0 |
| TOTAL | | - 11 | Π | Π | Π | Π | Π | П | 25 | 6.3 | - 11 | Π |

| | | | | PLAYO | OFF SEA | SON S | TATIST | TICS | | | | |
|-------|------|---|-----|-------|---------|---------|--------|------|---|---|---|---|
| | | | | | | RUSHING | ì | | | | | |
| YEAR | TEAM | G | REC | YDS | YDS | AVG | LG | TD | | | | |
| 2016 | HAM | l | 4 | 32 | 8.0 | 11 | 0 | 0 | 0 | 0 | 0 | 0 |
| TOTAL | | l | 4 | 32 | 8.0 | 11 | 0 | 0 | 0 | 0 | 0 | 0 |



AARON CRAWFORD LONG SNAPPER

HEIGHT: 6-4 | WEIGHT: 263 | CFL/TICATS: 6/5 | NATIONAL BORN: September 23, 1986 in Medicine Hat, AB | COLLEGE: Saint Mary's



ACQUIRED Signed as a free agent on September 3, 2014.

CAREER

2016 Played in all 18 regular season games for the Tiger—Cats...Recorded two special teams tackles. **PLAYOFFS**: Played in the Eastern Semi–Final on November 13 vs. Edmonton.

2015 Played in all 18 regular season games for the Tiger-Cats...Served as the Tiger-Cats long snapper and registered seven special teams tackles. **PLAYOFFS:** Played in both of the Tiger-Cats playoff games (November 15 vs. Toronto & November 22 at Ottawa).

2014 Signed by the Tiger—Cats as a free agent on September 3...Played in 10 regular season games with the Tiger—Cats and registered five special teams tackles. PLAYOFFS: Played in

Eastern Final on November 23 vs. Montreal. **GREY CUP:** Made first Grey Cup appearance with Tiger—Cats on November 30 vs. Calgary.

2013 Re-signed by the Saskatchewan Roughriders on January 31...Was released by Saskatchewan during training camp on June 17...Signed by the Winnipeg Blue Bombers and placed on practice roster on July 22...Released by Winnipeg on August 4...Signed as a free agent by the Tiger-Cats on August 21...Made Tiger-Cats and CFL debut August 24 vs. Winnipeg (at Guelph)...Played four games with the Tiger-Cats before being released on October 12.

2012 Selected by the Toronto Argonauts in the sixth round (40th overall) in the 2012 CFL Draft...Was released by Toronto following training camp on June 20...Signed as a free agent to Saskatchewan's practice roster on October 3.

COLLEGE / PERSONAL

COLLEGE Played 13 games at linebacker in two seasons (2009 & 2011) for the Saint Mary's University Huskies... Registered 55 career solo tackles, 3.5 sacks, two forced fumbles and three fumble recoveries with the Huskies... Recorded 33 tackles (25 solo, 16 assisted) and 1.5 sacks, one forced fumble and two fumble recoveries as a senior.

PERSONAL Attended Crescent Heights High School (Calgary, AB) and named football rookie of the year in 2003 and team captain in 2004...Son of Guy and Jenny Crawford.

CAREER HIGHLIGHTS

Most ST Tackles/Season.....7 (2015)

First CFL Game.....Aug. 24/13 vs. WPG (at Guelph) Most ST Tackles/Game.....3 (Nov. 7/15 at OTT)

| BEALLI | 4 D. O.S. 4 O.O.M. O.S. 4 S. 10 S. 10 O.O. | |
|----------|--|--|
| | | |
| rawiord. | | |

| | | | | | KEGU | LAK 9F | :ASUN | STAT | 191169 | | | | | |
|-------|------|----|-----|----|------|--------|-------|------|--------|-----|-----|-----|-----|----|
| YEAR | TEAM | GP | DT | ST | QS | TFL | FF | FR | YDS | TDS | INT | YDS | TDS | KD |
| 2013 | HAM | 4 | 0 | 0 | 0 | 0 | 0 | 0 | 0 | 0 | 0 | 0 | 0 | 0 |
| 2014 | HAM | 10 | 1 | 5 | 0 | 0 | 0 | 0 | 0 | 0 | 0 | 0 | 0 | 0 |
| 2015 | HAM | 18 | 0 | 7 | 0 | 0 | 0 | 0 | 0 | 0 | 0 | 0 | 0 | 0 |
| 2016 | HAM | 18 | 0 | 3 | 0 | 0 | 0 | 0 | 0 | 0 | 0 | 0 | 0 | 0 |
| TOTAL | | 50 | - 1 | 15 | Π | Π | Π | П | Π | П | Π | П | Π | n |

PLAYOFF SEASON STATISTICS

| YEAR | TEAM | GP | DT | ST | QS | TFL | FF | FR | YDS | TDS | INT | YDS | TDS | KD |
|-------|------|----|----|----|----|-----|----|----|-----|-----|-----|-----|-----|----|
| 2014 | HAM | 1 | 0 | 0 | 0 | 0 | 0 | 0 | 0 | 0 | 0 | 0 | 0 | 0 |
| 2015 | HAM | 2 | 0 | 0 | 0 | 0 | 0 | 0 | 0 | 0 | 0 | 0 | 0 | 0 |
| 2016 | HAM | 1 | 0 | 0 | 0 | 0 | 0 | 0 | 0 | 0 | 0 | 0 | 0 | 0 |
| TOTAL | | 3 | 0 | 0 | 0 | 0 | 0 | 0 | 0 | 0 | 0 | 0 | 0 | 0 |





HEIGHT: 6-1 | WEIGHT: 187 | CFL/TICATS: 4/4 | NATIONAL BORN: May 30, 1990 in Kitchener, ON | COLLEGE: McMaster



ACQUIRED Selected by the Hamilton Tiger-Cats in the sixth round, 45th overall, in the 2013 CFL Draft.

CAREER

2016 Played in all 18 regular season games, starting three times at defensive back for the Tiger-Cats...Recorded nine defensive tackles, 13 special teams tackles, one interception, one fumble recovery and three pass knock downs...Registered three special teams tackles on June 23 at Toronto...Collected three defensive tackles and one pass knock down in his first start of the season on September 24 at Saskatchewan. PLAYDFFS: Played in the Eastern Semi-Final on November 13 vs. Edmonton.

2015 Played in 15 regular season games, starting six times at safety with the Tiger-Cats in his second CFL season... Registered 15 defensive tackles, six special teams tackles, one quarterback sack, one forced fumble and three interceptions on the season...Made first-career CFL start July 2 at Winnipeg and posted his first interception...Named Shaw CFL Top Performer for Week 9 after recording two interceptions, seven defensive tackles, a forced fumble and his first-career CFL quarterback sack on August 21 at Edmonton. PLAYOFFS: Played in both of the Tiger-Cats playoff games, registering one defensive tackles and four special teams tackles.

2014 Played 16 regular season games with the Tiger-Cats in his rookie season...Registered nine special teams tackles... Made CFL debut vs. Calgary on July 18...Recorded first career tackle vs. Winnipeg on July 31. PLAYOFFS: Played in both of the Tiger-Cats playoff games, including the 102nd Grey Cup vs. Calgary...Registered one special teams tackle in the post-season.

2013 Selected by the Hamilton Tiger—Cats in the sixth round (45th overall) of the 2013 CFL Draft....Attended training camp with the team but elected to return to McMaster for final season of CIS eligibility.

COLLEGE / PERSONAL

COLLEGE Played 38 games in five seasons (2009–13) at McMaster...Had 95 defensive tackles (83 solo, 24 assisted), one quarterback sack and 10 interceptions as a Marauder... Registered 26.5 defensive tackles (22 solo, 9 assisted) and two interceptions in 2013...Played a major role in the Marauders back—to—back Yates Cups championships in 2011 and 2012, and Vanier Cup run in 2011...Named first team 0UA All—Star from 2011—13, and was a second team All—Canadian in 2012.

PERSONAL Attended Forest Heights C.I. in Kitchener, Waterloo.

CAREER HIGHLIGHTS

First CFL Game.....July 18/14 at CGY
First INT.....July 2/15 at WPG
First CFL Sack.....Aug. 21/15 at EDM
First CFL Fumble Rec.....July 7/16 vs. WPG
Most ST. Tackles/Game.....3 (Jun. 23/16 vs. TOR)
Most ST. Tackles/Season.....13 (2016)
Most Sacks/Game.....1 (Sep. 13/13 at CGY)
Most Def. Tackles/Season.....15 (2015)
Most Sacks/Season.....1 (2015)
Most INT/Game......2 (Aug. 21/15 at EDM)



| | | | | | REGU | LAR SE | ASON | STAT | ISTICS | | | | | |
|-------|------|----|----|----|------|--------|------|------|--------|-----|-----|-----|-----|----|
| YEAR | TEAM | GP | DT | ST | QS | TFL | FF | FR | YDS | TDS | INT | YDS | TDS | KD |
| 2014 | HAM | 16 | 0 | 9 | 0 | 0 | 0 | 0 | 0 | 0 | 0 | 0 | 0 | 0 |
| 2015 | HAM | 15 | 15 | 7 | 1 | 0 | l | 0 | 0 | 0 | 3 | 86 | 0 | 1 |
| 2016 | HAM | 18 | 9 | 13 | 0 | 0 | 0 | l | 0 | 0 | l | 58 | 0 | 3 |
| TOTAL | | 49 | 24 | 29 | 1 | 0 | 1 | 1 | 0 | 0 | 4 | 144 | 0 | 4 |

| | | | | | PLAY | OFF SE | ASON | STAT | STICS | | | | | |
|-------|------|----|-----|----|------|--------|------|------|-------|-----|-----|-----|-----|----|
| YEAR | TEAM | GP | DT | ST | QS | TFL | FF | FR | YDS | TDS | INT | YDS | TDS | KD |
| 2014 | HAM | 2 | 1 | 0 | 0 | 0 | 0 | 0 | 0 | 0 | 0 | 0 | 0 | 0 |
| 2015 | HAM | 2 | 0 | 4 | 0 | 0 | 0 | 0 | 0 | 0 | 0 | 0 | 0 | 0 |
| 2016 | HAM | 1 | 0 | 0 | 0 | 0 | 0 | 0 | 0 | 0 | 0 | 0 | 0 | 0 |
| TOTAL | | 5 | - 1 | 4 | 0 | 0 | 0 | 0 | 0 | 0 | 0 | 0 | 0 | 0 |

GREY CUP APPEARANCES 1; 1 with Hamilton in 2014.



HEIGHT: 6-0 | WEIGHT: 198 | CFL/TICATS: 2/2 | INTERNATIONAL BORN: December 18, 1992 in Los Angeles, CA | COLLEGE: Southern Illinois



ACQUIRED Signed as a free agent on April 22, 2016.

CAREER

2016 Played 12 regular season games, starting four times, at defensive back for the Tiger-Cats...Registered 19 defensive tackles, 12 special teams tackles, one pass knock down and two fumble recoveries for 29 yards...Recorded one special teams tackle in his CFL debut on August 13 at B.C...Recorded two defensive tackles and two special teams tackles in his first CFL start on August 20 vs. Saskatchewan...Collected his first-career fumble recovery on October 21 at Ottawa...Registered career-high six defensive tackles and first-career pass knockdown on October 28 vs. Edmonton. PLAYOFFS: Started the Eastern Semi-Final on November 13 vs. Edmonton...Recorded five defensive tackles and two pass knock downs.

COLLEGE | PERSONAL

COLLEGE Played one season (2013) for the Southern Illinois University Salukis...In 11 games with Southern Illinois, registered 38 total tackles (32 solo, 12 assisted), two interceptions and five passes broken up...Prior to attending Southern Illinois, played two seasons at El Camino Community College (Torrance, CA)...In second season at El Camino, recorded an interception, four pass breakups, 28 tackles, four tackles for a loss and one fumble recovery return for 30 yards.

PERSONAL Majored in radio/TV at Southern Illinois...Played wide receiver for McEachern High School (Powder Spring, GA) and caught 46 passes for 1,062 yards and 14 yards as a senior...Has four brothers.

CAREER HIGHLIGHTS

First CFL Game.....Aug. 13/16 vs. BC
First CFL Start.....Aug. 20/16 vs. SSK
First CFL Def. Tackle.....Aug. 20/16 vs. SSK
First CFL Fumble Rec.....Oct. 21/16 at OTT
Most Def. Tackles/Game......6 (Oct. 28/16 vs. EDM)
Most ST. Tackles/Game.....3 (Oct. 1/16 vs.CGY)
Most Def. Tackles/Season.....19 (2016)
Most ST. Tackles/Season.....12 (2016)

| | | | | | REGU | LAR SE | ASON | STAT | ISTICS | | | | | |
|-------|------|----|----|----|------|--------|------|------|--------|-----|-----|-----|-----|----|
| YEAR | TEAM | GP | DT | ST | QS | TFL | FF | FR | YDS | TDS | INT | YDS | TDS | KD |
| 2016 | HAM | 12 | 19 | 12 | 0 | 0 | 0 | 2 | 29 | 0 | 0 | 0 | 0 | l |
| TOTAL | | 12 | 19 | 12 | 0 | 0 | 0 | 2 | 29 | 0 | 0 | 0 | 0 | 1 |

| | | | | | PLAY | OFF SE | ASON | STATI | STICS | | | | | |
|-------|------|----|----|----|------|--------|------|-------|-------|-----|-----|-----|-----|----|
| YEAR | TEAM | GP | DT | ST | QS | TFL | FF | FR | YDS | TDS | INT | YDS | TDS | KD |
| 2016 | HAM | l | 5 | 0 | 0 | 0 | 0 | 0 | 0 | 0 | 0 | 0 | 0 | 2 |
| TOTAL | | 1 | 5 | 0 | 0 | 0 | 0 | 0 | 0 | 0 | 0 | 0 | 0 | 2 |



2 D EMANUEL DAVIS DEFENSIVE BACK

HEIGHT: 5-11 | WEIGHT: 182 | CFL/TICATS: 5/5 | INTERNATIONAL BORN: August 9, 1989 in Manteo, N.C. | COLLEGE: East Carolina



ACQUIRED

Signed as a free agent on July 24, 2013.

CAREER

2016 Started 17 regular season games at defensive back for the Tiger-Cats...Registered 55 defensive tackles, two special teams tackles, two tackles for loss, five interceptions, seven pass knock downs, one forced fumble and three fumble recoveries...Recorded two defensive tackles and a 55-yard interception return touchdown on September 5 vs. Toronto... Registered one defensive tackle, one interception and two fumble recoveries on September 16 vs. Montreal en route to being named Shaw CFL Top Performer for Week 13... Finished the regular season ranked third in CFL interceptions (5) and was tied for fourth in fumble recoveries (3)...Lead the Tiger-Cats in interceptions...Named a CFL East Division AII-Star. PLAYOFFS: Started the Eastern Semi-Final on November 13 vs. Edmonton...Collected four defensive tackles.

2015 Started all 18 games for the Tiger-Cats in his third CFL season, registering career highs in defensive tackles (61), quarterback sacks (1), fumble recoveries (1), interceptions (5), and interceptions returned for a touchdown (3), while adding eight special teams tackles. Led the CFL with three interception return touchdowns (no other player had more than one) and 12 pass knock downs, and was tied for fourth overall with five interceptions...Named a CFL All-Star and a Divisional All-Star for the first time in his career...Named the Shaw CFL Top Performer in Week 7 after registering four tackles, two interceptions that were returned for touchdowns and a pass knockdown on August 9 vs. Winnipeg, becoming the first-ever Tiger-Cat, and first

player in the CFL since Byron Parker in September 2004, to return two interceptions for touchdowns in the same game. **PLAYOFFS:** Played in both of the Tiger—Cats playoff games, registering three defensive tackles and an interception.

2014 Played eight games, starting in six, in his second season with the Tiger–Cats…Registered 21 defensive tackles, six special teams tackles, one tackle for a loss and four pass knockdowns.

2013 Signed by the Hamilton Tiger—Cats on June 1... Released by the team following training camp on June 23... Started 12 regular season games with the Tiger—Cats after resigning with the team on July 24... Finished the season second among Ticats defensive backs with 41 tackles, eight special teams tackles, four tackles for a loss, three forced fumbles and five pass knockdowns as a rookie... Had a season—high nine defensive tackles vs. Montreal on October 26... Made CFL debut and recorded his first career tackle on July 27 at Saskatchewan. PLAYOFFS: Started all three of the Tiger—Cats playoff games, including the 101st Grey Cup vs. Saskatchewan... Made eight defensive tackles, one special teams tackle and an interception.

2012 Signed as a undrafted free agent by the NFL's Cleveland Browns on April 30...Was released by the team following training camp on August 27...Signed as a free agent to the Sacramento Mountain Lions of the United Football League on September 22...Placed on the active reserve on September 28.

COLLEGE / PERSONAL

COLLEGE Played 49 games in four seasons (2007–11) at East Carolina...Recorded 230 defensive tackles (143 solo, 87 assisted), 1.5 quarterback sacks, nine interceptions, and returned two interceptions for touchdowns as a Pirate...Had 62 defensive tackles (33 solo, 29 assisted), a quarterback sack and an interception as a senior... Ranks among ECU's top five in all—time pass breakups with (36) and 11th in interceptions (9)...Named second team All—Conference USA in 2010... Redshirted freshman year.

PERSONAL Born Emanuel Edward Davis on August 9, 1988...Studied Communications at ECU.

CAREER HIGHLIGHTS

First CFL Game.....Jul. 27/13 vs. SSK.

First CFL Def. Tackle.....Jul. 27/13 vs. SSK

First CFL INT.....Nov. 10/13 vs. MTL (Troy Smith)

Most Def. Tackles/Game.....9 (Oct. 26/13 vs. MTL)

Most ST. Tackles/Game.....4 (Sept. 7/13 vs. B.C.)

Most Def. Tackles/Season.....61 (2015)

Most ST. Tackles/Season.....9 (2013)

Most INTs/Season.....5 (2015, 2016)



EMANUEL DAVIS CONTINUED

| | | | | | REGU | LAR SI | EASON | ISTAT | ISTICS | | | | | |
|-------|------|----|-----|----|------|--------|-------|-------|--------|-----|-----|-----|-----|----|
| YEAR | TEAM | GP | DT | ST | QS | TFL | FF | FR | YDS | TDS | INT | YDS | TDS | KD |
| 2013 | HAM | 12 | 41 | 9 | 0 | 4 | 0 | 0 | 0 | 0 | 0 | 0 | 0 | 5 |
| 2014 | HAM | 8 | 21 | 6 | 0 | 1 | 0 | 0 | 0 | 0 | 0 | 0 | 0 | 4 |
| 2015 | HAM | 18 | 61 | 8 | 1 | 0 | 0 | l | 0 | 0 | 5 | 176 | 3 | 12 |
| 2016 | HAM | 17 | 55 | 2 | 0 | 2 | l | 3 | 0 | 0 | 5 | 163 | l | 7 |
| TOTAL | | 55 | 178 | 24 | 1 | 7 | l | 4 | 0 | 0 | 10 | 339 | 4 | 28 |

| | | | | | PLAY | OFF SE | ASON | STAT | STICS | | | | | |
|-------|------|----|----|----|------|--------|------|------|-------|-----|-----|-----|-----|----|
| YEAR | TEAM | GP | DT | ST | QS | TFL | FF | FR | YDS | TDS | INT | YDS | TDS | KD |
| 2013 | HAM | 3 | 8 | 2 | l | 0 | 0 | 0 | 0 | 0 | l | 0 | 0 | 0 |
| 2015 | HAM | 2 | 3 | 0 | 0 | 0 | 0 | 0 | 0 | 0 | l | 0 | 0 | 0 |
| 2016 | HAM | l | 4 | 0 | 0 | 0 | 0 | 0 | 0 | 0 | 0 | 0 | 0 | 0 |
| TOTAL | | 4 | 15 | 2 | 1 | 0 | 0 | 0 | 0 | 0 | 2 | 0 | 0 | 0 |

GREY CUP APPEARANCES

1; 1 with Hamilton in 2013.





HEIGHT: 5-10 | WEIGHT: 194 | CFL/TICATS: 2/1 | INTERNATIONAL BORN: June 10, 1992 in Lynn Haven, FL | COLLEGE: Troy State



ACQUIRED From the Montreal Alouettes on February 23, 2017 in exchange for OL Brian Simmons.

CAREER

2016 Played 11 games, starting 10 times, for the Alouettes... Registered 41 tackles, two forced fumbles and four pass knock downs...Recorded a career single–game high six defensive tackles on August 4 vs. B.C....Posted first–career forced fumble on July 15 vs. Hamilton.

2015 Signed as an undrafted free agent by the National Football League's Detroit Lions on August 4.

COLLEGE / PERSONAL

COLLEGE Played four seasons (2011–14) at Troy State University...Appeared in 40 career collegiate games for the Trojans, registering 77 tackles, three tackles for loss, 10 passes defended, two forced fumbles, two fumble recoveries and one interception...Started all 24 games in his final two seasons.

PERSONAL Born Ethan Lewis Davis...Attended Mosley High School in Lynn Haven, Florida...Played football and ran track in high school...As a senior, earned First Team All—Bay County honours in 2010...Majored in sport and fitness management at Troy State University.

CAREER HIGHLIGHTS

First CFL Game.....June 24/16 at WPG First CFL Def. Tackle.....June 24/16 at WPG Most Def. Tackles/Game.....6 (August 4/16 vs. BC)

GP OS TDS YEAR TFAM DT ST TFI FR YNS INT YDS TDS 2016 41 0 0 2 0 TOTAL



TERRELL DAVIS LINEBACKER

HEIGHT: 6-0 | WEIGHT: 233 | CFL/TICATS: 2/2 | NATIONAL BORN: January 9, 1994 in Victoria, BC | COLLEGE: Uni. of British Columbia



ACQUIRED Selected by the Hamilton Tiger-Cats in the third round, 21st overall, in the 2016 CFL Draft.

CAREER

2016 Selected by the Tiger-Cats in the third round, 21st overall, in the 2016 CFL Draft on May 10...Played in all 18 regular season games, starting one time, at linebacker for the Tiger-Cats...Registered seven defensive tackles, two special teams tackles and one quarterback sack...Made CFL debut on June 23 at Toronto...Recorded first career defensive tackle on August 20 vs. Saskatchewan...Made his first-career CFL start, registering six defensive tackles and one quarterback sack on November 5 vs. Montreal. PLAYOFFS: Played in the Eastern Semi-Final on November 13 vs. Edmonton...Recorded a blocked punt.

COLLEGE | PERSONAL

COLLEGE Redshirted in 2012...Played one game at Arizona State University in 2013...Transferred to UBC...Played 16 regular season games over two seasons (2014–15) at both running back and linebacker...Recorded 36 rushes for 186 yards and one touchdown, and had eight receptions for 41 yards in 2014...Converted to linebacker in 2015 finishing third in the CIS with 56.5 tackles...Added 4.5 sacks and seven tackles for loss...Was part of a team that won the Hardy Cup (Canada West championship), the Uteck Bowl and the Vanier Cup in 2015.

PERSONAL Attended Mount Douglas Secondary School... Studied kinesiology.

CAREER HIGHLIGHTS

First CFL Game.....June 23/16 at TOR
First CFL Def. Tackle.....Aug. 20/16 vs. SSK
First CFL ST Tackle.....Oct. 14/16 vs. OTT
First CFL Sack.....Nov. 5/16 vs. MTL
Most Def. Tackles/Game.....6 (Nov. 5/16 vs. MTL)
Most Def. Tackles/Season.....7 (2016)
Most ST Tackles/Game.....1 (two times)
Most ST Tackles/Season.....2 (2016)

| | | | | | REGU | LAR SI | EASON | STAT | ISTICS | | | | | |
|-------|------|----|----|----|------|--------|-------|------|--------|-----|-----|-----|-----|----|
| YEAR | TEAM | GP | DT | ST | QS | TFL | FF | FR | YDS | TDS | INT | YDS | TDS | KD |
| 2016 | HAM | 18 | 7 | 2 | 1 | 0 | 0 | 0 | 0 | 0 | 0 | 0 | 0 | 0 |
| TOTAL | | 18 | 7 | 2 | 1 | 0 | 0 | 0 | 0 | 0 | 0 | 0 | 0 | 0 |

| | | | | | PLAY | UFF SE | ASUN | STAIL | STICS | | | | | |
|-------|------|----|----|----|------|--------|------|-------|-------|-----|-----|-----|-----|----|
| YEAR | TEAM | GP | DT | ST | QS | TFL | FF | FR | YDS | TDS | INT | YDS | TDS | KD |
| 2016 | HAM | l | 0 | 0 | 0 | 0 | 0 | 0 | 0 | 0 | 0 | 0 | 0 | 0 |
| TOTAL | | 1 | 0 | 0 | 0 | 0 | 0 | 0 | 0 | 0 | 0 | 0 | 0 | 0 |



LARRY DEAN LINEBACKER

HEIGHT: 6-0 | WEIGHT: 226 | CFL/TICATS: 2/2 | INTERNATIONAL BORN: August 7, 1988 Tifton, GA | COLLEGE: Valdosta State



ACQUIRED Signed as a free agent on April 26, 2016.

CAREER

Played in all 18 regular season games, starting 17 times, at linebacker for the Tiger-Cats...Registered 78 defensive tackles, one special teams tackle, four tackles for loss, two quarterback sacks, one interception, four pass knock downs, two forced fumbles and four fumble recoveries...Made CFL debut, recording his first-career defensive tackle and first-career sack in start on June 23 at Toronto...Collected a career game-high eight defensive tackles on July 1 vs. BC... Recorded his first-career fumble recovery for 28 yards on July 23 at Edmonton...Registered his first-career interception (31 yards) on September 11 at Toronto...Posted eight defensive tackles, one quarterback sack and two forced fumbles on September 16 vs. Montreal en route to being named a Shaw CFL Top Performer (3rd place) for Week 13...Finished the regular season tied for first in CFL fumble recoveries (4). PLAYOFFS: Started the Eastern Semi-Final on November 13 vs. Edmonton...Recorded nine defensive tackles, one special teams tackle and one quarterback sack.

2015 Signed with the Tampa Bay Buccaneers on April 9... Released by Tampa Bay on September 4.

2014 Released by the Minnesota Vikings on August 30... Signed with the Buffalo Bills on September 16... Played in 13 games for the Bills, registering nine special teams tackles.

2013 Played all 16 games for the Minnesota Vikings for the third consecutive season...Posted a career—high 18 special teams tackles, ranking second on the Vikings, and also had one forced fumble and one fumble recovery...Registered a career—high four special teams tackles in one game on December 8 at Baltimore.

2012 Played 16 games for the Minnesota Vikings...Ranked second on the team with 15 special teams tackles...One of only 11 special teams players on the NFC's Pro Bowl ballot... Played in Wild Card playoff game.

2011 Signed as an undrafted free agent by the Minnesota Vikings on July 27...Played 16 games with the Vikings, ranking fourth on Minnesota with 14 special teams tackles...Made NFL Debut October 16 at Chicago.

COLLEGE / PERSONAL

COLLEGE Played and started in 47 games over four seasons (2007–10) at Valdosta State...Left VSU as the school record holder in career tackles with 368 after supplanting Jessie Tuggle, and set the Gulf South Conference record in career tackles...Named Consensus All–America as a senior...Earned Daktronics National Defensive Player of the Year honors... Named Gulf South Defensive Player of the Year...Helped Valdosta win 2007 Division II national title.

PERSONAL Born August 7, 1988 in Tifton, GA...Attended Tift County High and was twice named Region 1—AAAAA Defensive Player of the Year...Majored in criminal justice, earning his degree from Valdosta State in 2011.

CAREER HIGHLIGHTS

First CFL Game.....June 23/16 at TOR First CFL Def. Tackle.....June 23/16 at TOR

First CFL ST Tackle.....July 1/16 vs. B.C.

First CFL INT.....Sept. 11/16 at TOR (Dan LeFevour)

First CFL QB Sack.....June 23/16 at TOR

First CFL Fumble Rec.....July 15/16 at MTL

First CFL Forced Fumble.....Sept. 16/16 vs. MTL

Most Def. Tackles/Game.....8 (twice)

Most INTs/Game.....1 (Sept. 11/16 at TOR)

Most Forced Fumbles/Game.....2 (Sept. 16/16 vs. MTL)

Most Def. Tackles/Season.....78 (2016)

Most INTs/Season.....1 (2016)

Most QB Sacks/Season.....2 (2016)

Most Force Fumbles/Season.....2 (2016)

Most Fumble Rec./Season.....4 (2016)



LARRY DEAN CONTINUED

| | | | | | REGU | LAR SE | ASON | ISTAT | ISTICS | | | | | |
|------|------|----|----|----|------|--------|------|-------|--------|-----|-----|-----|-----|----|
| YEAR | TEAM | GP | DT | ST | QS | TFL | FF | FR | YDS | TDS | INT | YDS | TDS | KD |

| | | | | | DLAV | OEE OE | A COM | CTAT | OTICO | | | | | |
|-------|------|-----|----|-----|------|--------|--------------|------|-------|-----|-----|-----|-----|----|
| | | | | | PLAY | OFF SE | <u>NUCA:</u> | PIAI | 91169 | | | | | |
| YEAR | TEAM | GP | DT | ST | QS | TFL | FF | FR | YDS | TDS | INT | YDS | TDS | KD |
| 2016 | HAM | 1 | 9 | l | l | 0 | 0 | 0 | 0 | 0 | 0 | 0 | 0 | 0 |
| ΤΠΤΔΙ | | - 1 | q | - 1 | 1 | n | n | П | n | n | n | n | n | П |

HAM

TOTAL



KEVIN ELLIOTT WIDE RECEIVER

HEIGHT: 6-3 | WEIGHT: 213 | CFL/TICATS: 3/2 | INTERNATIONAL BORN: December 21, 1988 in Fayetteville, NC | COLLEGE: Florida A&M



ACQUIRED Signed as a free agent on October 10, 2016.

CAREER

2016 Played in eight regular season games with the Toronto Argonauts...Registered 23 receptions for 294 yards and two touchdowns...Released by Toronto on October 3...Signed as a free agent by the Tiger-Cats on October 10...Started the final three regular season games at wide receiver for the Tiger-Cats...Recorded 15 receptions for 220 yards and one touchdown...Made his Tiger-Cats debut and posted his first-career 100-yard game on October 21 at Ottawa. PLAYOFFS: Started the Eastern Semi-Final on November 13 vs. Edmonton...Registered one reception for eight yards.

2015 Signed as a free agent by Toronto on April 8... Started in 16 regular season games in his first CFL season... Recorded 50 receptions for 642 yards and eight touchdowns... Finished third on the team in receiving yards... Made CFL debut on June 27 vs. Edmonton in Fort McMurray... Missed two games due to injury.

2014 Played in three preseason games with the National Football League's Buffalo Bills...Recorded one reception for 10 yards...Released by Buffalo on August 19...Signed by the Fall Experimental Football League's (FXFL) Brooklyn Bolts...Named a FXFL All—Star.

2013 Played in one preseason game with Buffalo...Suffered a torn ACL on August 16...Place on injured reserve on August 18.

2012 Signed as an undrafted free agent by the NFL's Jacksonville Jaguars on April 30...Played in 13 regular season games with Jacksonville...Registered 10 receptions for 108 yards...Released by the Jaguars on December 14...Signed as a free agent by Buffalo on December 18.

COLLEGE / PERSONAL

COLLEGE Spent five years at Florida A&M University (2007—11)...Appeared in 45 career games at wide receiver with the Rattlers...Registered 173 receptions for 2,472 yards and 20 touchdowns...Set career—highs in receptions (58), receiving yards (817) and touchdowns (7) in 2008...Redshirted as a freshman in 2007.

PERSONAL Attended Colonial High School in Orlando, Florida...Played football, basketball and was a member of the track and field team...Three—sport letter winner, setting school records in high jump and career points and assists in basketball...Son of Tonya and Al Harrison...Has two brothers, Dionte' and Jaylyn Harrison...Studied criminal justice and youth organization at Florida A&M...Runs the Dream Catcher Football Camp and mentors youth at the Englewood Community Centre in Orlando.

CAREER HIGHLIGHTS

First Game.....June 27/15 vs. EDM

First Rec....June 27/15 vs. EDM (Trevor Harris)

First TD.....July 5/15 at SSK (Trevor Harris)

First 100—yard Rec. Game....102 (Oct. 21/16 at OTT)
Longest Rec.....55 vards (Oct. 6/15 vs. OTT)

Most Receptions/Game.....6 (three times)

Most Rec. Yards/Game.....102 (Oct. 21/16 at OTT)

Most Rec. TDs/Game.....2 (Sept. 26/15 at OTT) Most Receptions/Season.....50 (2015)

Most Rec. Yards/Season.....642 (2015)

Most Rec. TDs/Season.....8 (2015)



KEVIN ELLIOTT CONTINUED

| | | | | REGUL | AR SEA | SON S | TATIS | FICS | | | | |
|-------|------|----|-----|-------|----------|-------|-------|------|-----|---------|----|----|
| | | | | | RECEIVIN | IG | | | | RUSHING | ì | |
| YEAR | TEAM | G | REC | YDS | AVG | LG | TD | ATT | YDS | AVG | LG | TD |
| 2015 | TOR | 16 | 50 | 642 | 12.8 | 55 | 8 | 0 | 0 | 0.0 | 0 | 0 |
| 2016 | TOR | 8 | 23 | 294 | 12.8 | 31 | 2 | 0 | 0 | 0.0 | 0 | 0 |
| 2016 | HAM | 3 | 15 | 220 | 14.7 | 39 | l | 0 | 0 | 0.0 | 0 | 0 |
| TOTAL | | 27 | 88 | 1,156 | 13.1 | 55 | 11 | 0 | 0 | 0.0 | 0 | 0 |

| | | | | PLAYO | OFF SEA | SON S | TATIST | TICS | | | | |
|-------|------|---|-----|-------|----------|-------|--------|------|-----|---------|----|----|
| | | | | | RECEIVIN | IG | | | | RUSHING | ì | |
| YEAR | TEAM | G | REC | YDS | AVG | LG | TD | ATT | YDS | AVG | LG | TD |
| 2016 | HAM | l | l | 8 | 8.0 | 8 | 0 | 0 | 0 | 0.0 | 0 | 0 |
| TOTAL | | 1 | 1 | 8 | 8.0 | 8 | 0 | 0 | 0 | 0.0 | 0 | 0 |



MIKE FILER OFFENSIVE LINEMAN

HEIGHT: 6-2 | WEIGHT: 304 | CFL/TICATS: 6/6 | NATIONAL BORN: May 6, 1990 in Brantford, ON | COLLEGE: Mount Allison



ACQUIRED Signed as a free agent on August 12, 2012.

CAREER

2016 Started 12 regular season games at centre for the Tiger-Cats...Missed six games due to injury. **PLAYOFFS:** Started the Eastern Semi-Final on November 13 vs. Edmonton.

2015 Started all 18 regular season games at centre in his fourth season with the Tiger-Cats...Signed three-year contract extension with Tiger-Cats on September 29...Named the Tiger-Cats nominee for Most Outstanding Offensive Lineman. PLAYOFFS: Started both of the Tiger-Cats playoff games.

2014 Started 14 regular season games in his third season with the Tiger-Cats...Missed the first-four games due to injury. **PLAYOFFS:** Started both of the Tiger-Cats playoff games, including the 102nd Grey Cup vs. Calgary.

2013 Played 10 games in his second season with the Black and Gold...Re-signed by the Tiger-Cats as a free agent on December 19.

2012 Selected in the fifth round, 31st overall, in the 2012 CFL Draft by the Calgary Stampeders...Attended training camp and was released by the Stampeders on June 23...Played four games for the Tiger—Cats after signing as a free agent on August 12...Made CFL debut on October 12 vs. B.C.

COLLEGE | PERSONAL

COLLEGE Played four years (2008–11) at Mount Allison... Named an AUS all-star and CIS second-team All-Canadian in 2010...Twice named the Mounties' Lineman of the Year... Played in the 2010 East-West Bowl.

PERSONAL Born in Brantford, Ontario on May 6, 1990... Played football at Brantford Collegiate Institute...Majored in sociology at Mount Allison.

CAREER HIGHLIGHTS

First CFL Game Oct. 12/12 vs. BC

REGULAR SEASON STATISTICS

Games Played: 4 with Hamilton in 2012, 10 with Hamilton in 2013, 14 with Hamilton in 2014, 18 with Hamilton in 2015, 12 with Hamilton in 2016. CFL Total GP - 61

PLAYOFF STATISTICS

Games Played: 2 with Hamilton in 2014, 2 with Hamilton in 2015, 1 with Hamilton with 2016. CFL Total Playoff GP - 5

GREY CUP APPEARANCES

1; 1 with Hamilton in 2014.



XAVIER FULTON OFFENSIVE LINEMAN

HEIGHT: 6-5 | WEIGHT: 287 | CFL/TICATS: 6/2 | INTERNATIONAL BORN: April 18, 1986 in Chicago, IL | COLLEGE: Illinois



.

From the Saskatchewan Roughriders on October 10, 2016 along with defensive lineman Justin Capicciotti in exchange for defensive tackle Linden Gaydosh, wide receiver Tommy Streeter, and fourth and seventh round selections in the 2017 CFL Draft.

CAREER

2016 Resigned with the Saskatchewan Roughriders on May 26...Played in 10 regular season games with Saskatchewan...Traded to the Tiger—Cats on October 10... Started the final four regular season games at left tackle... Made his first start with Hamilton on October 14 vs. Ottawa. PLAYOFFS: Started the Eastern Semi—Final on November 13 vs. Edmonton.

2015 Started in 18 games with Saskatchewan.

2014 Started in 13 games with Saskatchewan. **PLAYOFFS:** Started in the Western Semi–Final at Edmonton.

2013 Started in 17 games with Saskatchewan. PLAYOFFS: Started in the Western Semi–Final vs. B.C. and the West Final at Calgary. GREY CUP: Started in the 101st Grey Cup vs. Hamilton at Mosaic Stadium at Taylor Field...Won first–career Grey Cup.

2012 Signed as an undrafted free agent by the Edmonton Eskimos on March 12...Traded to Saskatchewan on April 23 in exchange for a 6th round selection in the 2013 CFL Draft... Started in 17 games with Saskatchewan....Made CFL debut on June 29 at Hamilton. **PLAYOFFS:** Started in the Western Semi–Final at Calgary.

2011 Played in three preseason games with the National Football League's Washington Redskins...Released by Washington on August 30...Spent time with the United Football League's Virginia Destroyers.

2010 Played in four preseason games with the NFL's Tampa Bay Buccaneers...Released by Tampa Bay on September 4... Signed to the Indianapolis Colts practice roster on September 4...Released by Indianapolis on September 17...Signed as a free agent by the San Francisco 49ers on November 10... Released by San Francisco on November 30...Signed as a free agent by the Washington Redskins on December 20...Signed a futures contract with Washington for the 2011 season on January 3.

2009 Selected in the 5th round, 155th overall by the Tampa Bay Buccaneers in the 2009 NFL Draft on April 26...Played in four preseason games with Tampa Bay.

COLLEGE / PERSONAL

COLLEGE Spent five years at the University of Illinois (2004–08)...Played two seasons at defensive end before switching to offensive tackle in junior year...Played in 40 games, starting 35 times, for the Fighting Illini...Registered 19 total tackles, two tackles for loss, two passes defended and 0.5 sacks...In sophomore year, suffered a season–ending knee injury...Took a medical redshirt year in 2006.

PERSONAL Attended Homewood–Flossmoor High School in Flossmoor, Illinois...Recorded 98 tackles, 7.5 sacks, 17 quarterback hurries, three fumble recoveries, five pass break ups and three blocked field goals...Ranked as a Top–25 Illinois Recruit by Rivals.com and ESPN...Named to All–State team... Named SuperPrep All–Region...Was also a member of the wrestling team...Son of Glen and Alma Fulton...Majored in sociology.

REGULAR SEASON STATISTICS

Games Played: 17 with Saskatchewan in 2012, 17 with Saskatchewan in 2013, 13 with Saskatchewan in 2014, 18 with Saskatchewan in 2015. 10 with Saskatchewan in 2016. 4 with Hamilton in 2016. CFL Total GP - 79

PLAYOFF STATISTICS

Games Played: 1 with Saskatchewan in 2012, 2 with Saskatchewan in 2013, 1 with Saskatchewan in 2014, 1 with Hamilton in 2016. CFL Total Playoff GP - 5

GREY CUP APPEARANCES

1; 1 with Saskatchewan in 2013* *Won Grey Cup





HEIGHT: 6-0 | WEIGHT: 219 | CFL/TICATS: 5/5 | INTERNATIONAL BORN: October 19, 1987 in Sylmar, CA | COLLEGE: USC



ACQUIRED Signed as a free agent on April 2, 2013.

CAREER

2016 Started 15 regular season games at running back for the Tiger–Cats...Registered 126 carries for 693 yards with three touchdowns and 39 receptions for 405 yards with one touchdown...Added five kickoff returns for 100 yards...Recorded a career–high 135 rushing yards on 12 carries, including a career–high 53–yard rush, and added three receptions for 28 yards on September 5 vs. Toronto... Posted six carries for 55 yards with one touchdown and nine receptions for 88 yards on October 28 vs. Edmonton... Missed three games due to injury...Finished the regular season ranked sixth in CFL rushing yards (693)...Named a CFL East Division All–Star. PLAYOFFS: Started the Eastern Semi–Final on November 13 vs. Edmonton...Registered nine carries for 21 yards with one touchdown and four receptions for 53 yards.

2015 Started five regular season games in his third season with the Tiger-Cats...Had 47 carries for 293 yards, and 10 receptions for 82 yards...Missed 13 games overall due to injury, including the first—three games of the season due to a hand injury, and nine games from August 9 to October 18 due to an elbow injury. PLAYOFFS: Started in both of the Tiger-Cats playoff games, posting 22 carries for 117 yards, and seven receptions for 64 yards.

2014 Started seven regular season games in his second season with the Tiger—Cats...Had 30 carries for 138 yards and two touchdowns, while hauling in 18 passes for 224 yards and two touchdowns.

2013 Released by the Nebraska Danger on February 28... Signed as a free agent by the Tiger-Cats on April 2... Started 15 games in his rookie season with the Tiger-Cats... Compiled

a total of 1,622 combined yards as a rookie...Finished the season ranked fourth in the CFL in rushing with 782 yards and seven touchdowns on 130 carries...Added 55 catches for 600 yards and five touchdowns...Led the Ticats in touchdowns (12) and points (72)...Made CFL debut at Toronto on June 28 when he scored his first touchdown on a pass from Henry Burris...Posted 132 yards rushing on 13 carries to record his first career 100-yard rushing game vs. Calgary on September 28...Recorded first 100-yard receiving game with a 106yard receiving performance at B.C. on August 30...Named CFL Offensive Player of the Week after totaling 164 yards from scrimmage vs. Toronto on October 14....Nominated as the East Division Rookie of the Year...Named an East Division All-Star. PLAYOFFS: Started all three of the Tiger-Cats playoff games, including the 101st Grev Cup vs. Saskatchewan...Had 71 yards rushing and two touchdowns while adding 10 receptions for 77 vards and a touchdown.

2012 Signed by the Nebraska Danger of the Indoor Football League on October 24.

2011 Signed with the NFL's New Orleans Saints as an undrafted free agent on July 26...Waived by the Saints during training camp on August 4...Claimed off waivers by the Denver Broncos on August 6...Waived by the Broncos on August 29.

COLLEGE / PERSONAL

COLLEGE Played 41 games in four seasons at the University of Southern California (2006–10)...Had 308 carries for 1,549 rushing yards and 13 touchdowns while making 19 receptions in his career as a Trojan...As a senior he split time in backfield and served as a kick returner...Ranks sixth on USC's all—time kickoff return list with 1,010 yards...Won three Rose Bowl championships in 2006–08...Was the first true freshman in USC history to start a season opener at tailback.

PERSONAL Born Carl Gable Jr on October 19, 1987 in Slymar, California...Attended Sylmar High School in Sylmar, California, where he was a Parade— All American and one of the most sought—after high school recruits in 2006...Majored in sociology at USC.



CAREER HIGHLIGHTS

First CFL Game.....June 28/13 at TOR

First CFL Carry.....June 28/13 at TOR

First CFL TD.....June 28/13 at TOR

First CFL Rec. TD.....June 28/13 vs. TOR (Henry Burris)

First 100-Yard Rush. Game.....132 (Sep.28/13 at CGY)

First 100-Yard Rec. Game.....108 (Sep. 7/13 vs. B.C.)

Longest Carry.....53 yards (Sep. 5/16 vs. TOR)

Longest Rec.....82 yards (Jul. 26/14 vs. OTT)

Most Carries/Game.....20 (July 26/15 vs. SSK)

Most Rushing Yards/Game.....135 (Sep.5/16 vs. TOR)

Most Rec. Yards/Game.....108 (twice)

Most TDs/Game.....2 (multiple times)

Most Rushing Yards/Season.....782 (2013)

Most Rec. Yards/Season.....600 (2013)

Most TDs/Season.....12 (2012)

Most Carries/Season.....130 (2013)

Most Receptions/Season.....55

| | | | | REGUL | AR SEA | SON S | TATIS | TICS | | | | |
|-------|------|----|-----|-------|---------|-------|-------|------|--------|---------|----|----|
| | | | | RU | SHING | | | | RECE | IVING | | |
| YEAR | TEAM | GP | ATT | YDS | AVG | LG | TD | REC | YDS | AVG | LG | TD |
| 2013 | HAM | 15 | 130 | 782 | 6.0 | 34 | 7 | 55 | 600 | 10.9 | 42 | 5 |
| 2014 | HAM | 7 | 30 | 138 | 4.6 | 47 | 2 | 18 | 224 | 12.4 | 82 | 2 |
| 2015 | HAM | 5 | 47 | 293 | 6.2 | 47 | 0 | 10 | 82 | 9.6 | 58 | 0 |
| 2016 | HAM | 15 | 126 | 693 | 5.5 | 53 | 3 | 39 | 405 | 10.4 | 35 | 1 |
| TOTAL | | 42 | 327 | 1,904 | 5.8 | 53 | 12 | 121 | 1,311 | 10.8 | 82 | 8 |
| | | | | KIO | KOFF RE | TURNS | | | PUNT I | RETURNS | ; | |
| YEAR | TEAM | GP | NO | YDS | AVG | LG | TD | NO | YDS | AVG | LG | TD |
| 2013 | HAM | 15 | 12 | 228 | 19.0 | 38 | 0 | 2 | 12 | 6.0 | 11 | 0 |
| 2014 | HAM | 7 | 0 | 0 | 0 | 0 | 0 | 0 | 0 | 0 | 0 | 0 |
| 2015 | HAM | 5 | 0 | 0 | 0 | 0 | 0 | 0 | 0 | 0 | 0 | 0 |
| 2016 | HAM | 15 | 5 | 100 | 20.0 | 27 | 0 | 0 | 0 | 0 | 0 | 0 |
| TOTAL | | 42 | 17 | 328 | 19.3 | 38 | 0 | 2 | 12 | 6.0 | 11 | 0 |
| | | | | | | | | | | | | |

| | | | | PLAYO | FF SEA | SON S | TATIST | TICS | | | | |
|-------|------|----|-----|-------|--------|-------|--------|------|------|-------|----|----|
| | | | | RU | SHING | | | | RECE | IVING | | |
| YEAR | TEAM | GP | ATT | YDS | AVG | LG | TD | REC | YDS | AVG | LG | TD |
| 2013 | HAM | 3 | 21 | 71 | 3.4 | 14 | 1 | 10 | 77 | 7.7 | 17 | l |
| 2015 | HAM | 2 | 22 | 117 | 5.3 | 22 | 0 | 7 | 64 | 9.1 | 17 | 0 |
| 2016 | HAM | l | 9 | 21 | 2.3 | 9 | 0 | 4 | 53 | 13.3 | 34 | 0 |
| TOTAL | | 6 | 52 | 209 | 4.0 | 22 | 1 | 21 | 194 | 9.2 | 34 | 1 |

GREY CUP APPEARANCES

1; 1 with Hamilton in 2013.





HEIGHT: 6-4 | WEIGHT: 296 | CFL/TICATS: 3/3 | NATIONAL BORN: August 19, 1992 in Winnipeg, MB | COLLEGE: Manitoba



ACQUIRED Selected by the Hamilton Tiger-Cats in the first round, ninth overall, in the 2014 Draft.

CAREER

2016 Played in four regular season games at defensive line for the Tiger-Cats...Recorded one defensive tackle in CFL debut on October 1 vs. Calgary. PLAYOFFS: Dressed in the Eastern Semi-Final on November 13 vs. Edmonton.

2015 Invited to rookie camp by the NFL's New York Giants but did not take part due to injury...Signed with the Tiger-Cats on May 27...Missed entire season due to injury.

2014 Selected by the Hamilton Tiger-Cats in the first round, ninth overall, in the CFL Draft...Elected to return to the University of Manitoba for his final year of CIS eligibility... Suffered tom ACL in second game of season on September 26.

COLLEGE | PERSONAL

COLLEGE Played four seasons (2011–14) at University of Manitoba...Recorded 85 defensive tackles and 7.5 quarterback sacks...Had 27.5 defensive tackles (19 solo, 17 assisted), three quarterback sacks, and one forced fumble in 2013...Named a Canada West All–Star in 2013...Participated in the 2013 CIS East–West Bowl as a member of the West team...Was one of two players selected to represent CIS football in the 89th edition of East–West Shrine Game...Invited to the 2014 CFL Combine...Was a member of IFAF's Team World in 2012... Redshirted as a true freshman in 2010.

PERSONAL Born on August 19, 1992 in Winnipeg, Manitoba...Attended Churchill High School...Studied Arts at University of Manitoba.

CAREER HIGHLIGHTS

First CFL Game.....Oct. 1/16 vs. CGY

| | | | | | REGU | LAR SE | ASON | STAT | ISTICS | | | | | |
|-------|------|----|-----|----|------|--------|------|------|--------|-----|-----|-----|-----|----|
| YEAR | TEAM | GP | DT | ST | QS | TFL | FF | FR | YDS | TDS | INT | YDS | TDS | KD |
| 2016 | HAM | 4 | 1 | 0 | 0 | 0 | 0 | 0 | 0 | 0 | 0 | 0 | 0 | 0 |
| TOTAL | | 4 | - 1 | 0 | 0 | 0 | 0 | 0 | 0 | 0 | 0 | 0 | 0 | 0 |

YFAR TEAM OS SUL TNS INT YNS TNS 2016 HAM 0 0 0 0 0 0 0 0 TOTAL



HEIGHT: 6-0 | WEIGHT: 199 | CFL/TICATS: 2/2 | INTERNATIONAL BORN: January 2, 1993 in Myrtle Beach, SC | COLLEGE: Notre Dame



ACQUIRED Signed as a free agent on June 27, 2016.

CAREER

2016 Signed as a free agent by the Tiger–Cats on June 27, 2016...Dressed in five regular season games at quarterback for the Tiger–Cats.

COLLEGE / PERSONAL

COLLEGE Played 24 games, starting in 23, over two seasons (2012, 2014) with the Notre Dame Fighting Irish before transferring to Florida State...Played nine games in the 2015 season at Florida State...Finished with 443 completions on 745 attempts for 5850 yards and 41 touchdowns at Notre Dame, adding 208 rushes for 581 yards and 14 touchdowns... Holds several records at Notre Dame including, singlegame consecutive completions, single—season consecutive completions and career total offensive yards per game...Threw 147 completions on 219 attempts for 1778 yards and 11 touchdowns and three interceptions adding 47 rushes for 146 yards in 2015 with the Seminoles.

PERSONAL Graduated from Notre Dame with a degree in management entrepreneurship in spring 2015.

| | | | | | | REGU | LAR SE | ASON | STATI | STICS | | | | | |
|----|-----|------|----|-----|------|------|--------|------|-------|-------|-----|-----|--------|----|----|
| | | | | | | | PASSIN | G | | | | | RUSHIN | G | |
| YE | AR | TEAM | GP | ATT | COMP | PCT | YDS | TD | INT | LG | ATT | YDS | AVG | LG | TD |
| 20 | 116 | HAM | 5 | 0 | 0 | 0 | 0 | 0 | 0 | 0 | 0 | 0 | 0 | 0 | 0 |
| TO | TAL | | 5 | 0 | 0 | 0 | 0 | 0 | 0 | 0 | 0 | 0 | 0 | 0 | 0 |





HEIGHT: 6-2 | WEIGHT: 221 | CFL/TICATS: 2/2 | NATIONAL BORN: December 3, 1992 in Regina, SK | COLLEGE: Saskatchewan



ACQUIRED Signed as a free agent on January 14, 2016.

CAREER

2016 Played in 10 regular season games at linebacker for the Tiger-Cats...Registered two special teams tackles...Made CFL debut on July 15 at Montreal.

COLLEGE / PERSONAL

COLLEGE Played five seasons for the University of Saskatchewan Huskies (2011–2015)...ln 27 career games with Huskies, registered 88 total tackles (62 solo, 52 assisted), 6.5 tackles for a loss, 3.5 sacks, six pass breakups and a forced fumble...ln 2015, played five games with Huskies posting 27.5 tackles (20 solo, 15 assisted).

PERSONAL Majored in engineering at University of Saskatchewan...Was a CIS Academic All-Canadian in every season with the Huskies.

CAREER HIGHLIGHTS

First CFL Game.....Jul. 15/16 at MTL First CFL ST Tackle.....Jul. 15/16 at MTL

| | | | | | REGU | LAR SE | ASON | STAT | ISTICS | | | | | |
|-------|------|----|----|----|------|--------|------|------|--------|-----|-----|-----|-----|----|
| YEAR | TEAM | GP | DT | ST | QS | TFL | FF | FR | YDS | TDS | INT | YDS | TDS | KD |
| 2016 | HAM | 10 | 0 | 2 | 0 | 0 | 0 | 0 | 0 | 0 | 0 | 0 | 0 | 0 |
| TOTAL | | 10 | 0 | 2 | 0 | 0 | 0 | 0 | 0 | 0 | 0 | 0 | 0 | 0 |



VETERAN PLAYERS

HEIGHT: 6-0 | WEIGHT: 181 | CFL/TICATS: 2/2 | INTERNATIONAL BORN: November 2, 1992 in Bryan, Texas | COLLEGE: Southern University



ACQUIRED Selected by the Hamilton Tiger-Cats in the third round, 18th overall, in the 2016 CFL Draft.

CAREER

2016 Played in eight regular season games, starting one time, at wide receiver for the Tiger-Cats...Recorded two receptions for 27 yards and six kickoff returns for 98 yards... Made CFL debut on June 23 at Toronto...Suffered a foot injury in his first-career CFL start on November 5 vs. Montreal.

COLLEGE / PERSONAL

COLLEGE Played 39 games over four seasons (2012–15) at Southern University, recording 49 receptions for 919 yards and six touchdowns...Added 16 kick returns for 237 yards and one punt return for 32 yards...Was part of the Jaguars NCAA conference championship—winning team in 2013.

PERSONAL Attended James Rudder High School...Studied Mass Communications at Southern University.

CAREER HIGHLIGHTS

First CFL Game.....June 23/16 at TOR

First CFL Rec....Sept. 24/16 at SSK

First CFL Kickoff Ret....Aug. 13/16 at BC

Longest Rec.....21 yards

(Sept. 24/16 at SSK, Zach Collaros)

Longest Kickoff Ret....22 yards (Aug. 13 at BC)

Most Receptions/Game.....1 (two times)

Most Rec. Yards/Game.....21 (Sept. 24/16 at SSK)

Most Receptions/Season.....2 (2016)

Most Rec. Yards/Season.....27 (2016)

Most Kickoff Ret. Yards/Season.....98 (2016)

| | | | | REGUL | AR SEA | SON S | TATIS | TICS | | | | | | |
|-------|------|----|-----|-------|----------|--------|-------|------|-----|----------|-----|----|--|--|
| | | | | | RECEIVIN | G | | | | RUSHING | i | | | |
| YEAR | TEAM | G | REC | YDS | AVG | LG | TD | ATT | YDS | AVG | LG | TD | | |
| 2016 | HAM | | | | | | | | | | | | | |
| TOTAL | | 8 | 2 | 27 | 0 | 0 | 0.0 | 0 | 0 | | | | | |
| | | | | K | ICKOFF R | ETURNS | ; | | PU | INT RETU | RNS | | | |
| YEAR | TEAM | GP | NO | YDS | AVG | LG | TD | NO | YDS | AVG | LG | TD | | |
| 2016 | HAM | 8 | 6 | 98 | 16.3 | 34 | 0 | 0 | 0 | 0 | 0 | 0 | | |
| TOTAL | | 8 | 6 | 98 | 16.3 | 34 | 0 | 0 | 0 | 0 | 0 | 0 | | |



ABDUL KANNEH DEFENSIVE BACK

HEIGHT: 5-10 | WEIGHT: 175 | CFL/TICATS: 4/1 | INTERNATIONAL BORN: September 9, 1990 in London, Eng | COLLEGE: New Mexico Highlands



ACQUIRED Signed as a free agent on February 14, 2017.

CAREER

2016 Started 16 regular season games at defensive back for the Ottawa Redblacks...Missed one game due to injury... Recorded 52 defensive tackles, one quarterback sack, three interceptions and one forced fumble...Recorded two interceptions on October 29 at Winnipeg...Finished the season tied for first on the team in interceptions...Named a CFL East Division All—Star. PLAYOFFS: Started the Eastern Final on November 20 vs. Edmonton...Collected six defensive tackles and one pass knock down. GREY CUP: Won the 104th Grey Cup on November 27 at BMO Field in Toronto...Posted three defensive tackles, one tackle for loss and one quarterback sack.

2015 Started 17 games for the Redblacks in his second CFL season, registering 57 defensive tackles, two special teams tackles, two quarterback sacks, six interceptions, seven pass knock downs, four forced fumbles and three fumble recoveries... Recorded a career single—game high seven defensive tackles on September 26 vs. Toronto... Finished the season tied for first in CFL interceptions, fumble recoveries and forced fumbles... Named a CFL All—Star and Divisional All—Star for the first time in his career. PLAYOFFS: Started the Eastern Final on November 22 vs. Hamilton... Recorded one defensive tackle. GREY CUP Started the 103rd Grey Cup on November 29 at Investors Group Field in Winnipeg... Collected five defensive tackles.

2014 Assigned to the Arena Football League's Orlando Predators on January 17...Signed as a free agent by the Redblacks on April 29...Started 10 games at defensive back for the Redblacks, registering 29 defensive tackles, three pass knock downs and three interceptions for 32 yards...Made CFL debut on August 29 at Montreal, recording four defensive tackles...Recorded first CFL interception on September 26 vs. Montreal.

2013 Signed as an undrafted free agent by the National Football League's Cleveland Browns on May 13...Attended training camp with Cleveland.

COLLEGE / PERSONAL

COLLEGE Played two seasons (2011–12) at New Mexico Highlands University...Recorded 107 career defensive tackles, nine interceptions, four interception return touchdowns and five blocked kicks for the Cowboys...Added 21 kickoff returns for 425 yards with two touchdowns and 13 punt returns for 215 yards...As a senior, earned all—American honours and was invited to play in the NFL Players Association Collegiate Bowl Game.

PERSONAL Born on September 9, 1990 in London, England...Attended Potomac HS in Dumfries, Virginia.

CAREER HIGHLIGHTS

First CFL Game.....Aug. 29/14 at MTL First CFL Def. Tackle.....Aug. 29/14 at MTL

First CFL INT.....Sept. 26/14 vs. MTL (Jonathan Crompton)

That of E in T..... Jopt. 20/ 14 va. WITE (Johannan Grompto

Most Def. Tackles/Game.....7 (twice) Most ST. Tackles/Game......1 (twice)

Most Def. Tackles/Season.....57 (2015)

Most INTs/Game.....2 (Oct. 29/16 at WPG)

Most INTs/Season.....6 (2015)



ABDUL KANNEH CONTINUED

| | | | | | RFGII | I AR SE | ASON | STAT | ISTICS | | | | | |
|-------|------|----|-----|----|-------|----------|---------|------|---------|-----|-----|-----|-----|----|
| | | | | | IILGO | L/III OI | THE CIT | VIAI | 10 1100 | | | | | |
| YEAR | TEAM | GP | DT | ST | QS | TFL | FF | FR | YDS | TDS | INT | YDS | TDS | KD |
| 2014 | OTT | 10 | 29 | 0 | 0 | 0 | 0 | 0 | 0 | 0 | 3 | 32 | 0 | 3 |
| 2015 | OTT | 17 | 57 | 2 | 2 | 0 | 4 | 3 | 10 | 0 | 6 | 51 | 0 | 7 |
| 2016 | OTT | 16 | 52 | 0 | l | 0 | l | 0 | 0 | 0 | 3 | 36 | 0 | 0 |
| TOTAL | | 43 | 138 | 2 | 3 | n | 5 | 3 | 10 | Π | 12 | 119 | n | 10 |

| | | | | | PLAY | OFF SE | ASON | STAT | STICS | | | | | |
|-------|------|----|----|----|------|--------|------|------|-------|-----|-----|-----|-----|----|
| YEAR | TEAM | GP | DT | ST | QS | TFL | FF | FR | YDS | TDS | INT | YDS | TDS | KD |
| 2015 | OTT | l | 1 | 0 | 0 | 0 | 0 | 0 | 0 | 0 | 0 | 0 | 0 | 0 |
| 2016 | OTT | l | 6 | 0 | 0 | 0 | 0 | 0 | 0 | 0 | 0 | 0 | 0 | 1 |
| TOTAL | | 2 | 7 | 0 | 0 | 0 | 0 | 0 | 0 | 0 | 0 | 0 | 0 | 1 |

GREY CUP APPEARANCES

2; 1 with Ottawa in 2015, 1 with Ottawa in 2016*. *Won Grey Cup



LOGAN KILGORE QUARTERBACK

HEIGHT: 6-3 | WEIGHT: 206 | CFL/TICATS: 2/1 | INTERNATIONAL BORN: May 24, 1990 in Rocklin, CA | COLLEGE: Middle Tennessee State



ACQUIRED Signed as a free agent on June 12, 2017.

CAREER

2016 Played in 18 games, starting three times, for the Toronto Argonauts...Registered 63 pass completions on 114 attempts for 728 yards, two touchdowns and 10 interceptions...Made first–career start recorded first 300–yard game on July 13 at Ottawa.

2015 Spent the season on Toronto's practice roster and injured list.

2014 Signed as an undrafted free agent by the National Football League's New Orleans Saints on May 21...Released by New Orleans on August 26.

COLLEGE / PERSONAL

COLLEGE Played four seasons at Middle Tennessee State University (2010–13)...Appeared in 39 career games for the Blue Raiders...Completed 692 passes on 1,135 attempts for 7,849 yards, 53 passing touchdowns and 36 interceptions... Added 96 carries for 210 yards and four touchdowns... Became the first player in Middle Tennessee State history to record three consecutive 2,000 yard seasons (2011–13)...Also played one season at Bakersfield College (2009)...Registered 2,512 passing yards and 22 touchdowns for the Renegades.

PERSONAL Born Logan Robert Kilgore in Rocklin, California...Attended Jesuit High School in Rocklin...Played football and basketball in high school...Son of Bobby and Laura Kilgore...Majored in Business Administration.

CAREER HIGHLIGHTS

First CFL Game.....June 23/16 vs. HAM
First CFL Start.....July 31/16 at OTT
First CFL TD Pass.....July 31/16 at OTT
Longest Pass: 62 yards
(Aug. 12/16 vs. WPG, Diontae Spencer)
Most Passing Yards/Game.....322 (Jul.31/16 at OTT)
Most Passing TDs/Game......1 (twice)
Most Passing Yards/Season.....728 (2016)
Most Passing TDs/Season.....2 (2016)

| | | | | | REGU | LAR SE | ASON | STATI | STICS | | | | | |
|------|--------|----|-----|------|------|--------|------|-------|-------|-----|-----|--------|----|----|
| | | | | | | PASSIN | G | | | | | RUSHIN | G | |
| YEAI | R TEAM | GP | ATT | COMP | PCT | YDS | TD | INT | LG | ATT | YDS | AVG | LG | TD |
| 2016 | TOR | 7 | 114 | 63 | 55.3 | 728 | 2 | 10 | 62 | 5 | 23 | 4.6 | 5 | 0 |
| TOTA | L | 7 | 114 | 63 | 55.3 | 728 | 2 | 10 | 62 | 5 | 23 | 4.6 | 5 | 0 |



JAY LANGA DEFENSIVE BACK

HEIGHT: 5-10 | WEIGHT: 202 | CFL/TICATS: 3/3 | NATIONAL BORN: November 15, 1990 in Etobicoke, ON | COLLEGE: Saint Mary's



ACQUIRED Selected by the Hamilton Tiger-Cats in the third round, 20th overall, in the 2015 CFL Draft.

CAREER

2016 Played in 10 regular season games at defensive back for the Tiger-Cats... Registered 10 special teams tackles... Recorded two special teams tackles and carried a fake punt for 10 yards on August 13 at BC...Missed eight games throughout the season due to injury. **PLAYOFFS:** Played in the Eastern Semi-Final on November 13 vs. Edmonton.

2015 Selected by the Hamilton Tiger-Cats in the third round, 20th overall in the 2014 CFL Draft...Appeared in 16 games with the Tiger-Cats in his rookie CFL season... Registered eight special teams tackles...Made CFL debut on June 26 at Calgary...Missed the final two regular season games and the playoffs due to injury.

COLLEGE / PERSONAL

COLLEGE Played in 23 games in three seasons (2012–14) at Saint Marry's...Finished his University career with 155 total tackles, two quarterback sacks, two forced fumbles and two fumble recoveries...Was named a three—time AUS all—star in 2012, 2013, and 2014 and named the CIB Defensive Player of the Year in 2014...Set an AUS single—season record for tackles in 2014 with 80 tackles in eight games...Recorded 13 tackles in a game against St. Francis Xavier University, setting a school record for most tackles in a game.

PERSONAL Went to Don Bosko High School...Majored in Criminology at Saint Mary's University.

CAREER HIGHLIGHTS

First CFL Game.....June 26/15 at CGY Most ST. Tackles/Game.....2 (three times) Most ST. Tackles/Season.....10 (2016)

| | | | | | DEALU | 40.05 | A G G N | 25-45-1 | TIOO | | | | | |
|-------|------|----|----|----|-------|---------|---------|---------|-------|-----|--------|--------|-----|----|
| | | | | | KEGUI | LAR SE | ASUN : | STATE | STICS | | | | | |
| YEAR | TEAM | GP | DT | ST | QS | TFL | FF | FR | YDS | TDS | INT | YDS | TDS | KD |
| 2015 | HAM | 16 | 0 | 8 | 0 | 0 | 0 | 0 | 0 | 0 | 0 | 0 | 0 | 0 |
| 2016 | HAM | 10 | 0 | 10 | 0 | 0 | 0 | 0 | 0 | 0 | 0 | 0 | 0 | 0 |
| TOTAL | | 26 | 0 | 18 | 0 | 0 | 0 | 0 | 0 | 0 | 0 | 0 | 0 | 0 |
| | | | | | | RUSHIN | IG | | | | RECE | IVING | | |
| YEAR | TEA | M | GP | NO | YDS | AVG | LG | TD | NO | , | /DS | AVG | LG | TD |
| 2016 | HAM | И | 10 | l | 10 | 10.0 | 0 | 0 | 0 | | 0 | 0 | 0 | 0 |
| TOTAL | | | 10 | 1 | 10 | 10.0 | 0 | 0 | 0 | | 0 | 0 | 0 | 0 |
| | | | | | KI | CKOFF R | ETURN | 3 | | P | UNT RI | ETURNS | | |
| YEAR | TEA | M | GP | NO | YDS | AVG | LG | TD | NO | , | /DS | AVG | LG | TD |
| 2015 | HAN | И | 16 | l | 0 | 0 | 0 | 0 | 0 | | 0 | 0 | 0 | 0 |
| TOTAL | | | 16 | 1 | 0 | 0 | 0 | 0 | 0 | | 0 | 0 | 0 | 0 |
| | | | | | | | | | | | | | | |



TED LAURENT DEFENSIVE TACKLE

HEIGHT: 6-1 | WEIGHT: 299 | CFL/TICATS: 7/4 | NATIONAL BORN: January 1, 1988 in Montreal, QC | COLLEGE: Mississippi



ACQUIRED Signed as a free agent on June 1, 2014.

CAREER

2016 Played in 17 regular season games, starting 16 times, at defensive tackle for the Tiger-Cats...Registered 26 defensive tackles, three tackles for loss, eight quarterback sacks, one forced fumble and one fumble recovery...Missed game on June 23 at Tornto due to nijury. PLAYOFFS: Started the Eastern Semi-Final on November 13 vs. Edmonton...Recorded one defensive tackle.

2015 Started 17 regular season games at defensive tackle for the Tiger-Cats, recording 26 defensive tackles, three sacks, one forced fumble and one fumble recovery...Named a CFL All-Star for the second consecutive season... Was also named the Tiger-Cats Most Outstanding Canadian for the second time in as many seasons and earned his third Divisional All-Star nod...Missed game July 26 at Saskatchewan due to injury. PLAYOFFS: Started both of the Tiger-Cats playoff games, posting five defensive tackles and four sacks.

2014 Started 16 regular season games with the Tiger-Cats after signing as a free agent on June 1...Recorded a career-high nine quarterback sacks, while registering 24 defensive tackles, two tackles for a loss and one forced fumble... Nominated as the East Divisions Most Outstanding Canadian and was named a CFL and East Division All-Star. PLAYOFFS: Started both of the Tiger-Cats playoff games, including the 102nd Grey Cup vs. Calgary...Had six tackles and sack in the playoffs.

2013 Started in all 18 regular season games in his third season with the Eskimos...Had 36 defensive tackles, four quarterback sacks and one forced fumble.

2012 Played 12 regular season games, starting seven, in his second season with the Eskimos...Missed six games due to injury...Made 18 defensive tackles, three tackles for a loss, one special teams tackle, and was tied for the team lead in quarterback sacks with six...Named a West Division All—Star and was nominated as the Eskimos Most Outstanding Canadian. PLAYOFFS: Played in Eskimos Eastern Semi—Final loss to Toronto.

2011 Selected in the 2011 CFL Supplemental Draft in exchange for the Edmonton Eskimos second round pick in the 2012 CFL Draft...Played all 18 regular season games, starting in five, in his rookie season with the Eskimos...Registered 19 defensive tackles, a quarterback sack, two tackles for a loss of six yards, a forced fumble and two pass knockdowns. PLAYOFFS: Started both of the Eskimos playoffs games...Had five defensive tackles and a quarterback sack in the playoffs.

COLLEGE | PERSONAL

COLLEGE Played four seasons (2007–10) at 0le Miss... Recorded 57 defensive tackles (27 solo, 30 assisted) 17 tackles for a loss of 61 yards, five quarterback sacks, two forced fumbles and a pass break up with the Rebels...Had 21 (9 solo, 12 assisted), five tackles for a loss of 26 yards, one quarterback sack and a forced fumble as a senior...Participated in the 2011 Fast—West Shrine Game.

PERSONAL Born Farell Ted Laurent to Farell and Yvette Laurent on January 1, 1988...Majored in Criminal Justice at Ole Miss.

CAREER HIGHLIGHTS

First CFL Game.....July 3/11 at SSK
First CFL Def. Tackle.....July 3/11 at SSK
First CFL Sack.....Nov. 4/11 vs. SSK
Most Def. Tackles/Game.....5 (twice)
Most Sacks/Game.....2 (five times)
Most Def. Tackles/Season.....36 (2013)
Most Sacks/Season.....9 (2014)



| TED | LAU | JRENT | COI | NTIN | UED |
|-----|-----|-------|-----|------|-----|
| | | | | | |

| | | | | | REGU | LAR SE | ASON | STAT | ISTICS | | | | | |
|-------|------|----|-----|----|------|--------|------|------|--------|-----|-----|-----|-----|----|
| YEAR | TEAM | GP | DT | ST | QS | TFL | FF | FR | YDS | TDS | INT | YDS | TDS | KD |
| 2011 | EDM | 18 | 119 | 0 | l | 2 | l | 0 | 0 | 0 | 0 | 0 | 0 | 2 |
| 2012 | EDM | 12 | 18 | 1 | 6 | 3 | 0 | 0 | 0 | 0 | 0 | 0 | 0 | 0 |
| 2013 | EDM | 18 | 36 | 0 | 4 | 0 | 0 | 0 | 0 | 0 | 0 | 0 | 0 | 0 |
| 2014 | HAM | 16 | 24 | 0 | 9 | 2 | l | 0 | 0 | 0 | 0 | 0 | 0 | 0 |
| 2015 | HAM | 17 | 26 | 0 | 3 | 2 | l | l | 12 | 0 | 0 | 0 | 0 | 0 |
| 2016 | HAM | 17 | 26 | 0 | 8 | 3 | l | l | 0 | 0 | 0 | 0 | 0 | 0 |
| TOTAL | | 98 | 149 | 1 | 31 | 12 | 4 | 2 | 12 | 0 | 0 | 0 | 0 | 2 |

| | PLAYOFF SEASON STATISTICS | | | | | | | | | | | | | | |
|-------|---------------------------|----|----|----|----|-----|----|----|-----|-----|-----|-----|-----|----|--|
| YEAR | TEAM | GP | DT | ST | QS | TFL | FF | FR | YDS | TDS | INT | YDS | TDS | KD | |
| 2011 | EDM | 2 | 5 | 0 | l | 0 | 0 | 0 | 0 | 0 | 0 | 0 | 0 | 0 | |
| 2012 | EDM | l | 0 | 0 | 0 | 0 | 0 | 0 | 0 | 0 | 0 | 0 | 0 | 0 | |
| 2014 | HAM | 2 | 6 | 0 | l | 0 | 0 | 0 | 0 | 0 | 0 | 0 | 0 | 0 | |
| 2015 | HAM | 2 | 5 | 0 | 4 | 0 | 0 | 0 | 0 | 0 | 0 | 0 | 0 | 0 | |
| 2016 | HAM | 1 | 1 | 0 | 0 | 0 | 0 | 0 | 0 | 0 | 0 | 0 | 0 | 0 | |
| TOTAL | | 8 | 17 | 0 | 6 | 0 | 0 | 0 | 0 | 0 | 0 | 0 | 0 | 0 | |

GREY CUP APPEARANCES 1; 1 with Hamilton in 2014.



SIMONI LAWRENCE LINEBACKER

HEIGHT: 6-1 | WEIGHT: 231 | CFL/TICATS: 6/5 | INTERNATIONAL BORN: February 1, 1989 in Upper Darby, PA | COLLEGE: Minnesota



ACQUIRED Traded from the Edmonton Eskimos on February 5, 2013 along with QB Jeremiah Masoli and 0L Greg Wojt in exchange for LB Nathan Kanya and the rights to 0L Carson Rockhill.

CAREER

2016 Signed a contract extension with the Tiger—Cats through 2017 on May 31, 2016...Started 17 regular season games at linebacker for the Tiger—Cats...Collected 89 defensive tackles, one special teams tackle, five tackles for loss, four quarterback sacks, one interception, four pass knock downs, one forced fumble and one fumble recovery...Posted seven defensive tackles, one tackle for loss, two sacks, a fumble recovery, one pass knockdown and an interception returned for his first—career CFL touchdown on June 23 at Toronto...Named Shaw CFL Top Performer for Week 1...Finished the regular season ranked fourth in CFL defensive tackles (89)...Lead the Tiger—Cats in defensive tackles...Named a CFL East Division AII—Star. PLAYOFFS: Started the Eastern Semi—Final on November 13 vs. Edmonton...Recorded five defensive tackles.

2015 Started in all 18 games at linebacker for the Tiger—Cats, recording career highs in defensive tackles (80) and sacks (5), while adding two interceptions, two fumble recoveries and one forced fumble...Finished the season tied for fourth in the CFL in fumble recoveries and ninth in defensive tackles...Named the East Division's Most Outstanding Defensive Player and a CFL All—Star and for the first time in his career...Named a Divisional All—Star and the Ticats Most Outstanding Defensive Player for the second consecutive season. PLAYOFFS: Started in both of the Tiger—Cats playoff games, registering seven defensive tackles.

2014 Signed as a free agent by the NFL's Minnesota Vikings on February 12...Released by the team on May 13...Attended mini—camp with the NFL's Arizona Cardinals on a tryout basis on May 24...Started 16 regular season games after re—signing with the Tiger—Cats on May 30...Finished the season tied for fifth in the CFL in defensive tackles (78), while registering eight tackles for a loss, three forced fumbles, two fumble recoveries, two interceptions and one pass knockdown en route to being named an East Division All—Star and nominated as the Ticats Most Outstanding Defensive Player. PLAYOFFS: Started in both

of the Tiger—Cats playoff games, including the 102nd Grey Cup vs. Calgary...Registered six defensive tackles.

2013 Played in 12 games, starting in 11, in his first season with the Tiger-Cats after being traded by the Eskimos on February 5....Spent five games on the injured list and was listed on the 4-man reserve for one game...Finished the season third on the team in tackles (52) and led the team in pass knockdowns (6), interceptions (3) and forced fumbles (3)...Made Ticats debut at Toronto on June 28...Recorded first career interception at Toronto on October 4. PLAYOFFS: Started all three of the Tiger-Cats playoffs games, including their Grey Cup loss vs. Saskatchewan...Had a total of 17 tackles in the playoffs.

2012 Played in 15 games, starting one, in his first CFL season with the Eskimos after signing as a free agent on January 10...Spent two weeks on the injured list...Made 15 defensive tackles, 11 special teams tackles and one fumble recovery... Made CFL debut on July 13 against Winnipeg. PLAYOFFS: Started for the Esks at middle linebacker for their Eastern Semi-Final loss to Toronto...Recorded six defensive tackles.

2011 Played three games for the UFL's Las Vegas Locomotives after attending training camp with the NFL's Tampa Bay Buccaneers.

2010 Played eight games for the UFL's Hartford Colonials after being selected with the 22nd overall pick in the 2010 Draft...Signed with the NFL's St. Louis Rams on April 26 and was released on May 24...Signed with the NFL's Philadelphia Eagles on June 8 and was released on August 28...Signed with the NFL's Chicago Bears on December 14 and spent three weeks on their practice roster before joining the NFL's Tampa Bay Buccaneers on December 30.

COLLEGE / PERSONAL

COLLEGE Played two seasons (2008–09) at Minnesota after two seasons (2006–07) at Valley Forge Military Academy...At Minnesota, he served as a defensive co-captain and recorded 151 tackles, 23 tackles for a loss, two

interceptions and six quarterback sacks...Was an All–Big Ten Honorable Mention selection in 2009...Twice named the Seaboard Football Conference Player of the Year at VFMA.

PERSONAL Born on February 1, 1989 in Upper Darby, Pennsylvania...Son of Amanda and Simeon Lawrence...Played running back at Upper Darby High School.



SIMONI LAWRENCE CONTINUED

CAREER HIGHLIGHTS

First CFL Game.....July 13/12 vs. WPG

First CFL Def.....July 13/12 vs. WPG

First CFL ST Tackle.....July 20/12 at B.C.

First CFL INT.....Oct. 4/13 at TOR (Ricky Ray)

First CFL Fumble Rec.....July 26/12 at TOR $\,$

First CFL TD.....June 23/16 at TOR (INT)

Most Def. Tackles/Game.....10 (Jul.31/14 vs. WPG)

Most ST Tackles/Game.....3 (July 26/12 at WPG)

Most INTs/Game.....1 (six times)

Most Forced Fumbles/Game.....1 (three times)

Most Def. Tackles/Season.....89 (2016)

Most ST. Tackles/Season..... 11 (2012)

Most INTs/Season....3 (2013)

Most Force Fumbles/Season.....3 (2013 & 2014)

| | | | | | REGU | LAR SE | ASON | STAT | ISTICS | | | | | |
|-------|------|----|-----|----|------|--------|------|------|--------|-----|-----|-----|-----|----|
| YEAR | TEAM | GP | DT | ST | QS | TFL | FF | FR | YDS | TDS | INT | YDS | TDS | KD |
| 2012 | EDM | 15 | 30 | 11 | 0 | 0 | 0 | 1 | 0 | 0 | 0 | 0 | 0 | 0 |
| 2013 | HAM | 12 | 52 | 3 | 1 | l | 3 | 0 | O | 0 | 3 | 21 | 0 | 6 |
| 2014 | HAM | 16 | 78 | 0 | 3 | 8 | 3 | 2 | 5 | 0 | 2 | 77 | 0 | 1 |
| 2015 | HAM | 18 | 80 | 1 | 5 | 2 | 1 | 2 | 52 | 0 | 2 | 8 | 0 | 0 |
| 2016 | HAM | 17 | 89 | l | 4 | 5 | l | l | 0 | 0 | 1 | 37 | l | 4 |
| TOTAL | | 78 | 329 | 16 | 13 | 16 | 8 | 6 | 57 | 0 | 8 | 143 | l | 11 |

| | | | | | PLAY | OFF SE | ASON | STATI | STICS | | | | | |
|-------|------|----|----|----|------|--------|------|-------|-------|-----|-----|-----|-----|----|
| | | | | | | | | | | | | | | |
| YEAR | TEAM | GP | DT | ST | QS | TFL | FF | FR | YDS | TDS | INT | YDS | TDS | KD |
| 2012 | EDM | l | 6 | 0 | 0 | 0 | 0 | 0 | 0 | 0 | 0 | 0 | 0 | 0 |
| 2013 | HAM | 3 | 17 | 0 | l | 1 | 0 | 0 | 0 | 0 | 0 | 0 | 0 | 0 |
| 2014 | HAM | 2 | 6 | 0 | 0 | 0 | 0 | 0 | 0 | 0 | 0 | 0 | 0 | 0 |
| 2015 | HAM | 2 | 7 | 0 | 0 | 0 | 0 | 0 | 0 | 0 | 0 | 0 | 0 | 0 |
| 2016 | HAM | l | 5 | 0 | 0 | 0 | 0 | 0 | 0 | 0 | 0 | 0 | 0 | 0 |
| TOTAL | | 9 | 34 | 0 | - 1 | - 1 | 0 | 0 | 0 | 0 | 0 | 0 | 0 | 0 |

GREY CUP APPEARANCES

2; 1 with Hamilton in 2013, 1 with Hamilton in 2014.





HEIGHT: 5-10 | WEIGHT: 228 | CFL/TICATS: 6/5 | INTERNATIONAL BORN: August 24, 1988 in San Francisco, CA | COLLEGE: Mississippi



ACQUIRED

Traded from the Edmonton Eskimos on February 5, 2013 along with LB Simoni Lawrence and OL Greg Wojt in exchange for LB Nathan Kanya and the rights to OL Carson Rockhill.

CAREER

2016 Played in all 18 regular season games, starting eight times, at quarterback for the Tiger–Cats...Completed 230 of 332 pass attempts (69.3%) for 2,695 yards with 15 touchdowns and 12 interceptions...Added 44 carries for 180 yards and six ouchdowns...Recorded 31 completions on 38 attempts for a career–high 391 yards and three touchdowns, setting a CFL record with 23 consecutive completions en route to being named the Shaw CFL Top Performer for Week 5...Finished the season ranked tied for sixth in CFL rushing touchdowns (6), tied for seventh in passing touchdowns (15) and eighth in passing yards (2,695). PLAYOFFS: Played in the Eastern Semi–Final on November 13 vs. Edmonton...Registered one completion for 46 yards and added four carries for six yards with one touchdown.

2015 Dressed in six regular season games with the Tiger—Cats...Lone regular season game action came in the final game on November 7 at Ottawa, completing 11 of 21 passes for 148 yards and a touchdown, and adding six carries for 27 rushing yards and a touchdown...The rushing touchdown was the first of his CFL career. PLAYOFFS: Started both of the Tiger—Cats playoff games, completing 42 of 60 passes for 490 yards and two touchdowns, and adding 22 carries for 102 rushing yards and two touchdowns...Led Hamilton to a 25—22 win over Toronto in the Eastern Semi—Final, completing 12—of—18 passes for 141 yards and a touchdown, while adding 58 rushing yards and another touchdown on the ground...Continued his two—pronged attack in the Eastern Final against Ottawa,

passing for 349 yards and two touchdowns, and rushing for 40 yards and another touchdown in a 35–28 loss to the Redblacks.

2014 Dressed all 18 regular season games, starting in one, in his second season with the Tiger–Cats...Completed 21 of 45 passes for 293 yards and one touchdown...Added 14 carries for 57 rushing yards...Made first career start vs. Calgary on July 18. PLAYOFFS: Dressed in both of the Tiger–Cats playoff games, including the 102nd Grey Cup vs. Calgary.

2013 Dressed in all 18 regular season games in his first season with the Tiger-Cats after being acquired via trade on February 5...Completed one of two passing attempts for 12 yards and a touchdown...Added 10 carries for 61 yards rushing....Made CFL debut at Toronto on June 28...Threw irst-career touchdown vs. Montreal on October 26. PLAYOFFS: Dressed in all three of the Tiger-Cats playoffs games, including their Grev Cup loss to Saskatchewan.

2012 Spent the season on the injured list after signing with the Edmonton Eskimos on April 10.

2011 Played in three games with the UFL's Omaha Nighthawks after they selected him in the eighth round of the UFL Draft...Signed with the NFL's San Francisco 49ers on July 29...Attended training camp and was released by the 49ers on August 22.

COLLEGE / PERSONAL

COLLEGE Finished his NCAA career at Ole Miss in 2010 after two seasons at Oregon (2008–09)...Threw for 2,039 yards and 14 touchdowns while rushing for 635 yards and six rushing touchdowns...Finished his NCAA career with 5,930 passing yards, 1,930 rushing yards, 42 passing touchdowns and 29 rushing touchdowns...Earned second—team All—Pac 10 honours and the team's Most Outstanding Player award in 2009...Led Oregon to a Pac—10 Championship and a Rose Bowl appearance in 2009...Named the MVP of the Holiday Bowl in 2008...Also played one season at City College of San Francisco (2007) where he was named Offensive MVP after leading his team to the National Junior College Championship.

PERSONAL Jeremiah Taeatafa Masoli was born on August 24, 1988 in San Francisco, California...Son of Kennedy and Linda Masoli...Played football at Serra High School in San Mateo, California for three years before spending his senior year at St. Louis High School in Hawaii.



JEREMIAH MASOLI CONTINUED

CAREER HIGHLIGHTS

First CFL Game.....June 28/13 at TOR

First CFL TD Pass.....Oct. 26/13 vs. MTL

First CFL Rushing TD.....Nov. 7/15 at OTT

Most Passing Yards/Game 391 (Jul. 23/16 at EDM)

Most Passing TDs/Game.....3 (Aug. 3/16 at WPG)

Most Passing Yards/Season....2,695 (2016)

Most Passing TDs/Season..... 15 (2016)

| | | | | | REGU | LAR SE | ASON | STATI | STICS | | | | | |
|-------|------|----|-----|------|------|--------|------|-------|-------|-----|-----|--------|----|----|
| | | | | | | PASSIN | G | | | | | RUSHIN | G | |
| YEAR | TEAM | GP | ATT | COMP | PCT | YDS | TD | INT | LG | ATT | YDS | AVG | LG | TD |
| 2013 | | | | | | | | | | | | | | |
| 2014 | HAM | 18 | 45 | 21 | 46.7 | 293 | 1 | 3 | 46 | 14 | 57 | 4.1 | 25 | 0 |
| 2015 | HAM | 6 | 21 | 11 | 52.4 | 148 | l | 1 | 28 | 6 | 27 | 4.5 | 9 | l |
| 2016 | HAM | 18 | 332 | 230 | 69.3 | 2,695 | 15 | 12 | 45 | 44 | 180 | 4.1 | 21 | 6 |
| TOTAL | | 60 | 400 | 263 | 65.7 | 3,148 | 18 | 16 | 91 | 74 | 325 | 4.4 | 25 | 7 |

| | | | | | PLAY | OFF SE | ASON | STATI | STICS | | | | | |
|-------|------|----|-----|------|------|--------|------|-------|-------|-----|-----|--------|----|----|
| | | | | | | PASSIN | G | | | | | RUSHIN | G | |
| YEAR | TEAM | GP | ATT | COMP | PCT | YDS | TD | INT | LG | ATT | YDS | AVG | LG | TD |
| 2013 | HAM | 3 | 0 | 0 | 0.0 | 0 | 0 | 0 | 0 | 0 | 0 | 0.0 | 0 | 0 |
| 2014 | HAM | 2 | 0 | 0 | 0.0 | 0 | 0 | 0 | 0 | 0 | 0 | 0 | 0 | 0 |
| 2015 | HAM | 2 | 60 | 42 | 70.0 | 490 | 2 | 1 | 66 | 22 | 102 | 4.5 | 10 | 2 |
| 2016 | HAM | 1 | 1 | l | 100 | 46 | 0 | 0 | 46 | 4 | 6 | 1.5 | 3 | l |
| TOTAL | | 8 | 61 | 43 | 704 | 536 | 2 | 1 | 66 | 26 | 108 | 4.2 | 10 | 3 |

GREY CUP APPEARANCES 2; 1 with Hamilton in 2013, 1 with Hamilton in 2014.



CARL-OLIVIER PRIME FULLBACK

HEIGHT: 6-1 | WEIGHT: 247 | CFL/TICATS: 5/5 | NATIONAL BORN: September 29, 1989 in Laval, QC | COLLEGE: Wagner College



ACQUIRED Selected by the Hamilton Tiger-Cats in the third round, 19th overall, in the 2013 CFL Draft.

CAREER

2016 Played in all 18 regular season games at fullback for the Tiger-Cats...Recorded two receptions for 52 yards, one carry for 19 yards and three special teams tackles... Registered one carry for 19 yards and one reception for 48 yards on November 5 vs. Montreal. PLAYOFFS: Played in the Eastern Semi-Final on November 13 vs. Edmonton.

2015 Played in all 18 regular season games in his third season with the Tiger-Cats...Registered three special teams tackles and returned two kickoffs for 13 yards. PLAYOFFS: Played in both of the Tiger-Cats playoff games.

2014 Played in all 18 regular season games in his second season with the Tiger–Cats, after converting from linebacker to fullback during training camp...Had five carries for 17 yards and three receptions for 15 yards...Registered three special teams tackles. PLAYOFFS: Played in both of the Tiger–Cats playoff games, including the 102nd Grey Cup vs. Calgary.

2013 Selected by the Hamilton Tiger—Cats in the third round, 19th overall, in the CFL Draft...Signed as an undrafted free agent by the NFL's Indianapolis Colts on April 30...Placed on waivers by the Colts on July 29...Recalled from waivers on July 30...Released by the team following training camp on August 26...Played eight games with the Tiger—Cats after signing with the team on September 9...Made seven special teams tackles in his rookie season...Made CFL debut at Calgary on September 13...Recorded first—career tackle vs. Montreal on September 21...Scored first—career touchdown on a 49—yard fumble return at Winnipeg on November 2. PLAYOFFS: Played all three of the Tiger—Cats playoff games, including their Grey Cup loss to Saskatchewan.

COLLEGE | PERSONAL

COLLEGE Played 43 games in four seasons (2009–12) at Wagner College...Finished career with 278 defensive tackles, 3.5 quarterback sacks, four forced fumbles and fumble recoveries, and one interception as a Seahawk...Panked eighth in the Northeastern Conference with a total of 83 defensive tackles (29 solo, 54 assisted), and 0.5 quarterback sacks as a senior.

PERSONAL Born Carl—Olivier Prime in Laval, Quebec... Attended prep school at Kent School in Kent, Connecticut, where he played fullback and tailback.

CAREER HIGHLIGHTS

First CFL Game.....Sep.13/13 at CGY

First CFL Def. Touchdown.....Nov.2/13 at WPG

(49-yard fumble return)

First Def. Fumble Ret.....Nov. 2/13 at WPG

First CFL Carry.....Sept. 20/14 vs. EDM

First CFL Reception.....Sept. 7/14 (Zach Collaros)

Longest CFL Carry.....19 yards (Nov. 5/16 vs. MTL)

Longest CFL Reception.....48 yards (Nov. 5/16 vs. MTL)

Most ST Tackles/Game.....2 (three times)

Most Carries/Games.....5 (Sept. 20/14 vs. EDM)

Most Rushing Yards/Game.....19 (Nov. 5/16 vs. MTL)

Most Rec./Game.....1 (multiple times)

Most Rec. Yards/Game 48 (Nov. 5/16 vs. MTL)

Most Def. Fumble Ret./Game.....2 (Nov. 2/13 at WPG)

Most ST Tackles/Season.....4 (2013)

Most Carries/Season.....5 (2014)

Most Rushing Yards/Season.....19 (2016)

Most Rec./Season.....3 (2014)

Most Rec. Yards/Season.....52 (2016)



CARL-OLIVIER PRIME CONTINUED

| | | | | | REGUI | AR SE | ASON S | STATIS | STICS | | | | | |
|-------|------|----|----|-----|-------|----------|--------|--------|-------|-----|-------|----------|-----|----|
| | | | | | Rl | JSHING | | | | | RECEI | VING | | |
| YEAR | TEAI | M | GP | ATT | YDS | AVG | LG | TD | REC | | YDS | AVG | LG | TD |
| 2013 | HAN | 1 | 8 | 0 | 0 | 0.0 | 0 | 0 | 0 | | 0 | 0.0 | 0 | 0 |
| 2014 | HAN | 1 | 18 | 5 | 17 | 3.4 | 7 | 0 | 3 | | 15 | 5.0 | 9 | 0 |
| 2015 | HAN | 1 | 18 | 0 | 0 | 0.0 | 0 | 0 | 0 | | 0 | 0.0 | 0 | 0 |
| 2016 | HAN | 1 | 18 | l | 19 | 19.0 | 19 | 0 | 2 | | 52 | 26.0 | 48 | 0 |
| TOTAL | | | 62 | 6 | 36 | 6.0 | 19 | 0 | 5 | | 67 | 13.4 | 48 | 0 |
| | | | | | | | | | | | | | | |
| YEAR | TEAM | GP | DT | ST | QS | TFL | FF | FR | YDS | TDS | INT | YDS | TDS | KD |
| 2013 | HAM | 8 | 0 | 7 | 0 | 0 | 0 | 2 | 49 | l | 0 | 0 | 0 | 0 |
| 2014 | HAM | 18 | 0 | 3 | 0 | 0 | 0 | 0 | 0 | 0 | 0 | 0 | 0 | 0 |
| 2015 | HAM | 18 | 0 | 3 | 0 | 0 | 0 | 0 | 0 | 0 | 0 | 0 | 0 | 0 |
| 2016 | HAM | 18 | 0 | 3 | 0 | 0 | 0 | 0 | 0 | 0 | 0 | 0 | 0 | 0 |
| TOTAL | | 62 | 0 | 16 | 0 | 0 | 0 | 2 | 49 | 1 | 0 | 0 | 0 | 0 |
| | | | | | | | | _ | | | | | | |
| | | | | | K | ICKOFF I | RETURN | S | | | PUN | IT RETUR | RNS | |
| YEAR | TEAI | M | GP | NO | YDS | AVG | LG | TD | NO | | YDS | AVG | LG | TD |
| 2013 | HAN | 1 | 8 | 0 | 0 | 0 | 0 | 0 | 0 | | 0 | 0 | 0 | 0 |
| 2014 | HAN | | 18 | 0 | 0 | 0 | 0 | 0 | 0 | | 0 | 0 | 0 | 0 |
| 2015 | HAN | | 18 | 2 | 13 | 6.5 | 15 | 0 | 0 | | 0 | 0 | 0 | 0 |
| 2016 | HAN | 1 | 18 | 0 | 0 | 0 | 0 | 0 | 0 | | 0 | 0 | 0 | 0 |
| TOTAL | | | 62 | 3 | 13 | 6.5 | 15 | N | N | | N | N | N | N |

| | | | | | PLAY | OFF SE <i>F</i> | ASON S | STATIS | STICS | | | | | |
|-------|------|----|----|-----|------|-----------------|--------|--------|-------|-----|-------|------|-----|----|
| | | | | | RU | JSHING | | | | | RECEI | VING | | |
| YEAR | TEA | M | GP | ATT | YDS | AVG | LG | TD | REC | | YDS | AVG | LG | TD |
| 2013 | HAN | И | 3 | 0 | 0 | 0.0 | 0 | 0 | 0 | | 0 | 0.0 | 0 | 0 |
| 2014 | HAN | И | 2 | 0 | 0 | 0.0 | 0 | 0 | 0 | | 0 | 0.0 | 0 | 0 |
| 2015 | HAN | И | 2 | 0 | 0 | 0.0 | 0 | 0 | 0 | | 0 | 0.0 | 0 | 0 |
| 2016 | HAN | И | l | 0 | 0 | 0.0 | 0 | 0 | 0 | | 0 | 0.0 | 0 | 0 |
| TOTAL | | | 7 | 0 | 0 | 0.0 | 0 | 0 | 0 | | 0 | 0.0 | 0 | 0 |
| | | | | | | | | | | | | | | |
| YEAR | TEAM | GP | DT | ST | QS | TFL | FF | FR | YDS | TDS | INT | YDS | TDS | KD |
| 2013 | HAM | 3 | 0 | 0 | 0 | 0 | 0 | 0 | 0 | 0 | 0 | 0 | 0 | 0 |
| 2014 | HAM | 2 | 0 | 0 | 0 | 0 | 0 | 0 | 0 | 0 | 0 | 0 | 0 | 0 |
| 2015 | HAM | 2 | 0 | 0 | 0 | 0 | 0 | 0 | 0 | 0 | 0 | 0 | 0 | 0 |
| 2016 | HAM | l | 0 | 0 | 0 | 0 | 0 | 0 | 0 | 0 | 0 | 0 | 0 | 0 |
| TOTAL | | 7 | 0 | 0 | 0 | 0 | 0 | 0 | 0 | 0 | 0 | 0 | 0 | 0 |

GREY CUP APPEARANCES

2; 1 with Hamilton in 2013, 1 with Hamilton in 2014.



BRANDON REVENBERG

OFFENSIVE LINE

HEIGHT: 6-4 | WEIGHT: 301 | CFL/TICATS: 2/2 | NATIONAL BORN: December 16, 1992 in Essex, ON | COLLEGE: Grand Valley State Uni.



ACQUIRED Selected by the Hamilton Tiger—Cats in the first round, third overall, in the 2016 CFL Draft.

CAREER

2016 Played in all 18 regular season games, starting five times at left guard and one time at right tackle, for the Tiger-Cats...Made CFL debut on June 23 at Toronto...Made his first-career start on September 16 vs. Montreal...Named the Tiger-Cats Most Outstanding Rookie. PLAYOFFS: Started the Eastern Semi-Final on November 13 vs. Edmonton.

COLLEGE / PERSONAL

COLLEGE Played 32 games in three seasons (2012-14) at Grand Valley State University, earning three varsity letters... Played every position on the offensive line during his time at Grand Valley State... Was named to the Academic All-GLIAC team in 2014...Was an Academic All-GLIAC honoree in 2012 and 2013 Redshirted in 2011

PERSONAL Son of Jerry and Cindy Revenberg...Prepped at Essex District High School in Ontario...Named to the Ridley Scouting Top 100 List as the 10th best defensive lineman in Canada...Business major at Grand Valley State.

REGULAR SEASON STATISTICS

Games Played: 18 with Hamilton in 2016. CFL Total GP - 18

PLAYOFF STATISTICS

Games Played: 1 with Hamilton in 2016. CFL Total Playoff GP - 1

CAREER HIGHLIGHTS

First CFL Game.....June 23/16 at TOR First CFL Start.....Sept. 16/16 vs. MTL





HEIGHT: 6-6 | WEIGHT: 317 | CFL/TICATS: 5/5 | NATIONAL BORN: February 28, 1988 in Brandon, MB | COLLEGE: Manitoba



ACQUIRED Signed as a free agent on April 2, 2013.

CAREER

2016 Played in 10 regular season games at offensive line for the Tiger-Cats...Missed two games throughout the season due to injury. **PLAYOFFS:** Dressed in the Eastern Semi-Final on November 13 vs. Edmonton..

2015 Appeared in seven games, making one start at left guard, in his second season with the Tiger-Cats...Missed first-nine games of the season due to injury. **PLAYOFFS:** Appeared in both of the Tiger-Cats playoff games.

2014 Played in all 18 regular season games, starting in three, with the Tiger-Cats...Made CFL debut at Saskatchewan on June 26...Made first CFL start at Edmonton on July 4. **PLAYOFFS:** Played in both of the Tiger-Cats playoff games, including the 102nd Grey Cup vs. Calgary.

2013 Spent the season on the Tiger–Cats practice roster after signing as a free agent on April 2...Re–signed as a free agent by the Tiger–Cats on December 19.

COLLEGE / PERSONAL

COLLEGE Played five seasons (2007–12) for the University of Manitoba Bisons...Helped the Bisons capture the 2007 Vanier Cup...Participated in the 2008 CIS East–West Bowl... Was invited to the 2009 CFL Evaluation Camp...Named team captain in 2011 and 2012.

PERSONAL Attended Crocus Plains Regional Secondary School, in Brandon, MB, where he played on the school's 9-man football team as an offensive and defensive lineman... Captured the Canada Cup in 2005 as a member of Team Manitoba...Majored in Science at the University of Manitoba.

CAREER HIGHLIGHTS

First CFL Game Jun. 26/14 at SSK

REGULAR SEASON STATISTICS

Games Played: 18 with Hamilton in 2014, 7 with Hamilton in 2015, 10 with Hamilton in 2016. CFL Total GP - 35

PLAYOFF STATISTICS

Games Played: 2 with Hamilton in 2014, 2 with Hamilton in 2015, 1 with Hamilton in 2016. CFL Total Playoff GP - 5

GREY CUP APPEARANCES

1; 1 with Hamilton in 2014.





HEIGHT: 6-1 | WEIGHT: 209 | CFL/TICATS: 2/2 | INTERNATIONAL BORN: March 5, 1993 Creamridge, NJ | COLLEGE: Lafayette



ACQUIRED Signed as a free agent on May 28, 2016.

CAREER

2016 Signed as a free agent by the National Football League's Philadelphia Eagles on January 21...Released by Philadelphia on May 3...Signed as a free agent by the Tiger-Cats on May 28...Played in three regular season games, starting one time, at running back for the Tiger-Cats...Registered 16 carries for 79 yards, five receptions for 40 yards and two special teams tackles...Made CFL debut on June 23 at Toronto...Made his first-career CFL start,

recording 16 carries for 79 yards and five receptions for 40 yards on September 16 versus Montreal...Suffered an upper-body injury on September 16...Missed the final six regular season games and Eastern Semi-Final due to injury.

2015 Signed as an undrafted free agent with the NFL's Pittsburgh Steelers on May 8...Suffered an Achilles injury early in training camp...Released by Pittsburgh on August 28... Signed to the Green Bay Packers practice roster on December 8.

COLLEGE / PERSONAL

COLLEGE Played 45 games over four seasons (2011–14) at Lafayette College and was a four—time All—Patriot League selection at running back...Posted 705 carries for 3,504 yards and 31 rushing touchdowns...Added 129 receptions for 1,129 yards and eight receiving touchdowns...Named the Patriot League Rookie of the Year in 2011...Named to the All—Patriot League Second—Team three consecutive years (2011–13) and the All—Patriot League First—Team in his senior year...Selected to play in the NFLPA Collegiate Bowl in 2015.

PERSONAL Born November 15, 1992 in Cleveland, OH...Son of Jan Cote...Honor roll student who was an All–Colonial Valley Conference First—Team selection as a senior...Also earned all—area and third—team all—state laurels...Carried 248 times for 1,717 yards and 26 touchdowns...Holds county record for career yards and touchdowns in a game...Three—time team MVP, playing running back and free safety...Four—year member of wrestling team where he was a two—time county and district champ and was seventh in the state...Earned all—area and all—conference first—team honors...Selected student of the month

while capturing the top scholarship prize, the Jack Stephan Scholarship at the Scholar–Athlete Awards Banquet presented by the Delaware Valley Chapter of the National Football Foundation...Majored in Economics at Lafayette.

CAREER HIGHLIGHTS

First CFL Game.....June 23/16 at TOR

First CFL Carry.....Sep. 16/116 vs. MTL

Longest Carry.....10 yards (Sep. 16/16 vs. MTL)

Longest Reception.....25 vards

(Sep. 16/16 vs. MTL, Zach Collaros)

Most Carries/Game.....16 (Sep. 16/16 vs. MTL)

Most Rushing Yards/Game.....79 (Sep. 16/16 vs. MTL)

Most Receptions/Game.....5 (Sep. 16/16 vs. MTL)

Most Rec. Yards/Game.....40 (Sep. 16/16 vs. MTL)

| | | | | | REGU | LAR SE | ASON S | STATIS | STICS | | | | | |
|-------|------|----|----|-----|------|--------|--------|--------|-------|-----|-------|------|-----|----|
| | | | | | Rl | JSHING | | | | | RECEI | VING | | |
| YEAR | TEA | М | GP | ATT | YDS | AVG | LG | TD | REC | | YDS | AVG | LG | TD |
| 2016 | HAN | Л | 3 | 16 | 79 | 4.9 | 10 | 0 | 5 | | 40 | 8.0 | 25 | 0 |
| TOTAL | | | 3 | 16 | 79 | 4.9 | 10 | 0 | 5 | | 40 | 8.0 | 25 | 0 |
| | | | | | | | | | | | | | | |
| YEAR | TEAM | GP | DT | ST | QS | TFL | FF | FR | YDS | TDS | INT | YDS | TDS | KD |
| 2016 | HAM | 3 | 0 | 2 | 0 | 0 | 0 | 0 | 0 | 0 | 0 | 0 | 0 | 0 |
| TOTAL | | 3 | 0 | 2 | 0 | 0 | 0 | 0 | 0 | 0 | 0 | 0 | 0 | 0 |



NICHOLAS SHORTILL LINEBACKER

HEIGHT: 6-2 | WEIGHT: 227 | CFL/TICATS: 3/1 | NATIONAL BORN: November 16, 1992 in Nobleton, ON | COLLEGE: McMaster



ACQUIRED From the Montreal Alouettes on February 12, 2017 in exchange for linebacker Frederic Plesius.

CAREER

2016 Played 18 games, starting once, for the Montreal Alouettes...Registered five defensive tackles and 17 special teams tackles. **PLAYOFFS:** Appeared in both of the Tiger–Cats playoff games.

2015 Selected by the Alouettes in the second round, 13th overall, in the 2015 CFL Draft...Played 17 games, starting two times, for Montreal...Recorded 17 defensive tackles, 12 special teams tackles and two tackles for loss...Collected a career single-game high 11 defensive tackles on November 1 at Edmonton.

COLLEGE / PERSONAL

COLLEGE Played four seasons at McMaster University (2011–14)...Appeared in 26 career games for the Marauders...Registered 121 total tackles, 22.5 tackles for loss, eight sacks, four interceptions, two interception–return touchdowns, one forced fumble, one fumble recovery and three pass knock downs...Helped lead the team to three Vanier Cup appearances (2011, 2012,2014)...Won Vanier Cup in 2011... Named an OUA All–Star twice (2012, 2014)...Named a CIS All–Canadian and OUA Most Outstanding Defensive Player in 2014.

PERSONAL Born November 16, 1992 in Nobleton, Ontario...
Nicknamed "Bully" for his leadership role on the McMaster
Marauders defence.

CAREER HIGHLIGHTS

First CFL Game.....June 25/15 vs. OTT
First CFL Def. Tackle.....Sept. 20/15 vs. WPG
First CFL ST Tackle.....June 25/15 vs. OTT
Most Def. Tackles/Game.....11 (Nov. 1/15 at EDM)
Most ST Tackles/Game.....2 (multiple times)
Most Def. Tackles/Season.....17 (2015)
Most ST Tackles/Season.....17 (2016)

| | | | | | REGU | LAR SE | ASON | STAT | ISTICS | } | | | | |
|-------|------|----|----|----|------|--------|------|------|--------|-----|-----|-----|-----|----|
| YEAR | TEAM | GP | DT | ST | QS | TFL | FF | FR | YDS | TDS | INT | YDS | TDS | KD |
| 2015 | MTL | 18 | 5 | 17 | 0 | 2 | 4 | 0 | 0 | 0 | 0 | 0 | 0 | 0 |
| 2016 | MTL | 17 | 17 | 12 | 0 | 0 | 0 | 0 | 0 | 0 | 0 | 0 | 0 | 0 |
| TOTAL | | 35 | 22 | 29 | 0 | 2 | 4 | 0 | 0 | 0 | 0 | 0 | 0 | 0 |



2 COURTNEY STEPHEN DEFENSIVE BACK

HEIGHT: 6-1 | WEIGHT: 199 | CFL/TICATS: 5/5 | NATIONAL BORN: October 27, 1989 in Brampton, ON | COLLEGE: Northern Illinois



ACQUIRED Selected by the Hamilton Tiger-Cats in the second round, eighth overall, in the 2012 CFL Draft.

CAREER

2016 Started 12 regular season games at safety for the Tiger-Cats...Registered 38 defensive tackles, eight special teams tackles, two tackles for loss, two quarterback sacks, two interceptions, three pass knock downs and two forced fumbles...Recorded his first-career quarterback sack on July 23 at Edmonton...Suffered a lower-body injury on September 16 vs. Montreal...Missed the final six regular season games due to injury...Selected as the Tiger-Cats nominee for the Jake Gaudaur Veterans' Award for strength, perseverance, courage, comradeship and contribution to Canadian communities. PLAYOFFS: Started the Eastern Semilinal on November 13 vs. Edmonton...Recorded one defensive tackle before leaving the game with an upper-body injury.

2015 Started 16 games with the Tiger-Cats in his third season with the team...Tied for second on the Tiger-Cats with four interceptions...Recorded CFL career highs in defensive tackles (48), interceptions (4) and pass knock downs (4), and added two special teams tackles, his first-career forced fumble and one fumble recovery...Missed two games due to injury...Registered a career-high eight defensive tackles August 21 at Edmonton. PLAYOFFS: Started both of the Tiger-Cats playoff games, registering seven defensive tackles.

2014 Played in 18 regular season games, starting in 16, in his second season with the Tiger-Cats...Had 46 defensive tackles, two special teams tackles, six tackles for a loss, two interceptions and two pass knockdowns...Recorded his first career interception vs. Saskatchewan on September 14. PLAYOFFS: Started both of the Tiger-Cats playoff games, including the 102nd Grey Cup vs. Calgary...Had four tackles and an interception in the playoffs.

2013 Played 14 regular season games, starting in 13, with the Tiger-Cats...Registered 35 defensive tackles, four special teams tackles, one fumble recovery, one forced fumble returned 31 yards and three pass knockdowns as a rookie... Made CFL debut and recorded first career tackle vs. Winnipeg on July 13. PLAYOFFS: Started in the Eastern Semi-Final and Final but missed the Grey Cup due to injury...Had three defensive tackles and a special teams tackle.

2012 Selected by the Hamilton Tiger-Cats in the second round, eighth overall, in the 2012 CFL Draft.

COLLEGE / PERSONAL

COLLEGE Played 16 games in three seasons (2010–12) at Northern Illinois after transferring from the Wilfrid Laurier University (2008–09)...Recorded 17 defensive tackles (12 solo, 5 assisted), an interception and a blocked kick with the Huskies...Redshirted his first year at NUI after transferring from WLU, where he registered 80 defensive tackles (69 solo, 22 assisted), two quarterback sacks, six interceptions, 13 passes broken up and two forced fumbles in two season with the Golden Hawks...Named a second team OUA All–Star and WLU Rookie of the Year in 2008...Was selected as a first team OUA All–Star and second team All–Canadian in 2009.

PERSONAL Born Courtney Stephen to Bertha and George Stephen on October 27, 1989 in Brampton, Ontario...His brother Patrick also played football at Northern Illinois from 1995–98.

CAREER HIGHLIGHTS

First CFL Game.....July 13/13 vs. WPG

First CFL Def. Tackle.....July 13/13 vs. WPG

First CFL INT.....Sept. 14.14 vs. SSK (Tino Suneri)

First CFL Fumble Rec.....Sept. 7/13 vs. B.C.

First CFL Sack.....July 23/16 vs. EDM

Most Def. Tackles/Game.....8 (Aug. 21/15 at EDM)

Most ST. Tackles/Game.....2 (twice)

Most INT/Season.....4 (2015)

Most Def. Tackles/Season.....48 (2015)

Most ST. Tackles/Season.....8 (2016)



COURTNEY STEPHEN CONTINUED

| | | | | | REGU | LAR SI | EASON | STAT | ISTICS | | | | | |
|-------|------|----|-----|----|------|--------|-------|------|--------|-----|-----|-----|-----|----|
| YEAR | TEAM | GP | DT | ST | QS | TFL | FF | FR | YDS | TDS | INT | YDS | TDS | KD |
| 2013 | HAM | 14 | 35 | 4 | 0 | 0 | 0 | l | 31 | 0 | 0 | 0 | 0 | 3 |
| 2014 | HAM | 18 | 46 | 2 | 0 | 6 | 0 | 0 | 0 | 0 | 2 | 19 | 0 | 2 |
| 2015 | HAM | 16 | 48 | 2 | 0 | l | l | 1 | 0 | 0 | 4 | 25 | 0 | 4 |
| 2016 | HAM | 12 | 38 | 8 | 1 | 2 | 2 | 0 | 0 | 0 | 2 | 8 | 0 | 3 |
| TOTAL | | 48 | 167 | 16 | 1 | 9 | 3 | l | 31 | 0 | 8 | 52 | 0 | 12 |

| | | | | | PLAY | OFF SE | ASON | STATI | STICS | | | | | |
|-------|------|----|----|----|------|--------|------|-------|-------|-----|-----|-----|-----|----|
| YEAR | TEAM | GP | DT | ST | QS | TFL | FF | FR | YDS | TDS | INT | YDS | TDS | KD |
| 2013 | HAM | 2 | 3 | 1 | 0 | 0 | 0 | 0 | 0 | 0 | 0 | 0 | 0 | 0 |
| 2014 | HAM | 2 | 4 | 0 | 0 | 0 | 0 | 0 | 0 | 0 | l | O | 0 | 0 |
| 2015 | HAM | 2 | 7 | 0 | 0 | 0 | 0 | 0 | 0 | 0 | 0 | 0 | 0 | 0 |
| 2016 | HAM | 1 | 1 | 0 | 0 | 0 | 0 | 0 | 0 | 0 | 0 | 0 | 0 | 0 |
| TOTAL | | 7 | 15 | 1 | 0 | 0 | 0 | 0 | 0 | 0 | l | 0 | 0 | 0 |

GREY CUP APPEARANCES 1; 1 with Hamilton in 2014.



LUKE TASKER WIDE RECEIVER

HEIGHT: 5-11 | WEIGHT: 189 | CFL/TICATS: 5/5 | INTERNATIONAL BORN: January 18, 1991 in East Aurora, NY | COLLEGE: Cornell



ACQUIRED Signed as a free agent on September 17, 2013.

CAREER

2016 Started 12 regular season games at wide receiver for the Tiger-Cats...Tied a career-high with 76 receptions for 852 yards and five touchdowns...Added two carries for 20 yards...Recorded a career game-high in receptions (11) and receiving yards (146) on July 23 at Edmonton... Missed the final six regular season games due to injury.

2015 Started 14 regular season games in his third season with the Tiger–Cats...Set career highs in receptions (76), receiving yards (1,066) and touchdowns (6), leading the Tiger–Cats in all three categories and ranking sixth in the league in receiving yards...Named an East Division All–Star for the second consecutive season...Registered four 100+ yard receiving games (Aug. 15 vs. B.C., Aug. 21 at EDM, Sep. 7 vs. TOR, Oct. 18 at MTL)...Missed four games due to injury...Tied a career–high with two touchdown receptions on August 15 vs. B.C.... Completed first CFL pass (six yards) October 9 vs. Saskatchewan. PLAYOFFS: Started both of the Tiger–Cats playoff games, registering 10 receptions for 109 yards and a touchdown.

2014 Started 17 regular season games in his second season with the Tiger-Cats...Ranked fifth in the CFL and led the

team in receiving with 72 receptions for 937 yards and was tied for the team lead in receiving touchdowns with five... Named an East Division All–Star...Set a career single–game highs in receptions (9) and receiving yards (139) vs. Toronto on October 25, and receiving touchdowns (2) vs. Saskatchewan on September 14. **PLAYOFFS:** Started both of the Tiger–Cats playoff games, including the 102nd Grey Cup...Caught 11 pass for 140 yards.

2013 Signed as an undrafted free agent by the NFL's San Diego Chargers on April 27...Released by the team following training camp on August 30...Signed as a free agent by the Hamilton Tiger—Cats on September 17...Started three regular season games in his first season with the Tiger—Cats...Missed three games due to injury...Caught 13 passes for 202 yards and one touchdown as a rookie...Made CFL debut vs. Calgary on September 28...Caught first—career touchdown at Toronto on October 4...Recorded first—career 100—yard receiving game vs. Toronto on October 14. PLAYOFFS: Started two of the Tiger—Cats playoff games, including the 101st Grey Cup vs. Saskatchewan...Had five catches for 73 yards in the playoffs.

COLLEGE / PERSONAL

COLLEGE Played four seasons (2009–12) at Cornell... Finished NCAA career with 172 receptions for 2,487 yards and 13 touchdowns...Added 13 carries for 76 yards and three touchdowns, and 13 kickoff returns for 240 yards...Had 75 catches for 1,207 yards and 8 touchdowns as a senior...Was an honourable mention All–Ivy in 2011 after finishing junior season ranked 22nd nationally in receptions per game (5.8) and 23rd in receiving yards per game (83.2), numbers that ranked second and third in the Ivy League...Tied for third all—time at Cornel in receptions in a game with 12.

PERSONAL Born Lucas Steele Tasker to Steve and Sarah Tasker on January 18, 1991 in East Aurora, New York...His father, Steve, was a seven—time Pro Bowl player for the Buffalo Bills, playing 13 years in the NFL and is now a colour analyst for CBS Sports...Attended St. Francis High School in Athol Springs, New York, where he was named the school's team captain and a first—team all—state as a defensive back...Studied at the College of Agriculture and Life Sciences at Cornell.

CAREER HIGHLIGHTS

First CFL Game Sep. 28/13 vs. CGY

First Rec....Sep. 28/13 vs. CGY

First TD.....Oct. 4/13 at TOR (Henry Burris)

First 100-yard Rec. Game....113 (Oct.14/13 vs. TOR)

Longest Rec.....64 yards (Oct. 23/15 at B.C.)

Most Receptions/Game.....11 (Jul .23/16 vs. EDM)

Most Rec. Yards/Game.....146 (Jul. 23/16 vs. EDM)

Most Rec. TDs/Game.....2 (twice)

Most Receptions/Season.....76 (2015, 2016)

Most Rec. Yards/Season.....1,066 (2015)

Most Rec. TDs/Season.....6 (2015)



LUKE TASKER CONTINUED

| | | | | REGUL | AR SEA | SON S | TATIS | TICS | | | | |
|-------|------|----|-----|-------|----------|-------|-------|------|-----|---------|----|----|
| | | | | | RECEIVIN | IG | | | | RUSHING | i | |
| YEAR | TEAM | G | REC | YDS | AVG | LG | TD | ATT | YDS | AVG | LG | TD |
| 2013 | HAM | 4 | 13 | 202 | 15.5 | 39 | 1 | 0 | 0 | 0.0 | 0 | 0 |
| 2014 | HAM | 17 | 72 | 937 | 13.0 | 50 | 5 | 1 | 13 | 13.0 | 13 | 0 |
| 2015 | HAM | 14 | 76 | 1,066 | 14.0 | 64 | 6 | 0 | 0 | 0.0 | 0 | 0 |
| 2016 | HAM | 12 | 76 | 852 | 11.2 | 39 | 5 | 2 | 20 | 10.0 | 12 | 0 |
| TOTAL | | N7 | 927 | 2 057 | 19.0 | eп | 17 | 2 | 22 | 11.0 | 12 | П |

| | | | | PLAYO | OFF SEA | SON S | TATIST | TICS | | | | | | |
|-------|-------------------|---|-----|-------|---------|-------|--------|------|-----|-----|----|----|--|--|
| | RECEIVING RUSHING | | | | | | | | | | | | | |
| YEAR | TEAM | G | REC | YDS | AVG | LG | TD | ATT | YDS | AVG | LG | TD | | |
| 2013 | HAM | 3 | 5 | 73 | 14.6 | 25 | 0 | 0 | 0 | 0.0 | 0 | 0 | | |
| 2014 | HAM | 2 | 11 | 140 | 12.7 | 25 | 0 | 0 | 0 | 0.0 | 0 | 0 | | |
| 2015 | HAM | 2 | 10 | 109 | 10.9 | 22 | l | 0 | 0 | 0.0 | 0 | 0 | | |
| TOTAL | | 7 | 26 | 323 | 12.8 | 25 | 1 | 0 | 0 | 0.0 | 0 | 0 | | |

GREY CUP APPEARANCES

2; 1 with Hamilton in 2013, 1 with Hamilton in 2014.



MERCER TIMMIS RUNNING BACK

HEIGHT: 6-2 | WEIGHT: 220 | CFL/TICATS: 2/2 | NATIONAL BORN: January 19, 1994, Burlington, ON | COLLEGE: University of Calgary



ACQUIRED Selected by the Hamilton Tiger-Cats in the second round, 14th overall, in the 2016 CFL Draft.

CAREER

2016 Selected by the Hamilton Tiger-Cats in the second round, 14th overall, in the 2016 CFL Draft...Attended minicamp with the NFL's Carolina Panthers on a tryout basis but was not signed by the team...Played in nine regular season games at running back for the Tiger-Cats...Made his CFL debut on August 20 vs. Saskatchewan....Recorded three carries for six yards. PLAYOFFS: Played in the Eastern Semi-Final on November 13 vs. Edmonton...Recorded one defensive tackle, one special teams tackle and returned one kickoff for 20 yards.

CAREER HIGHLIGHTS

First CFL Game Aug. 20/16 vs. SSK First CFL Carry.....Aug. 20/16 vs. SSK First CFL ST Tackle.....Sep. 11/16 at TOR Most Carries/Game.....3 (Aug. 20/16 vs. SSK)

Most ST Tackles/Game.....2 (twice) Most ST Tackles/Season.....7 (2016)

COLLEGE / PERSONAL

COLLEGE Played four seasons (2012-15) at the University of Calgary, posting 392 carries for 2,987 yards and 43 touchdowns...Named a CIS first team All-Canadian and Canada West all-star in the last three years of his career with the Dinos...Participated in the 2015 CIS East-West Bowl... Helped lead his team to Hardy Cup (Canada West championship) and Mitchell Bowl wins, and a Vanier Cup appearance in 2013. PERSONAL Born January 19, 1994 to Brian and Jennifer in Hamilton, ON, but grew up in Burlington...Full name Mercer Edward Timmis...Attended Canisius High School in Buffalo, NY...Represented Canada at the 2012 Junior World Championship in July, winning a gold medal in a 23-17 win over the USA in Austin, Texas...Scored the gold medal-winning touchdown on a 10-yard run with 5:10 remaining in the game...Majored in finance in the Haskayne School of Business.

| | | | | | | ILLUUI | LAR SE | IO OIL | 71111 | 01100 | | | | | |
|---|-----------------------|-------------|---------|---------|---------|---------------------------|---------------------------------|------------------------|-------------------|---------------|----------|-------------------------|-------------------------|----------|---------|
| | | | | | | Rl | JSHING | | | | | RECEI | VING | | |
| | YEAR | TEA | M | GP | ATT | YDS | AVG | LG | TD | REC | | YDS | AVG | LG | TD |
| | 2016 | HAN | M | 9 | 3 | 6 | 2.0 | 7 | 0 | 0 | | 0 | 0 | 0 | 0 |
| | TOTAL | | | 9 | 3 | 6 | 2.0 | 7 | 0 | 0 | | 0 | 0 | 0 | 0 |
| , | YEAR | TEAM | GP | DT | ST | OS | TFL | FF | FR | YDS | TDS | INT | YDS | TDS | KD |
| | 2016 | HAM | 9 | 0 | 7 | 0 | 3 | 0 | 0 | 0 | 0 | 0 | 0 | 0 | 0 |
| | TOTAL | | 9 | 0 | 7 | 0 | 3 | 0 | 0 | 0 | 0 | 0 | 0 | 0 | 0 |
| | | | | | | | | | | | | | | | |
| | | | | | | | | | | | | | | | |
| | | | | | | PLAY | OFF SEA | ASON S | STATIS | STICS | | | | | |
| | YEAR | TEAM | GP | DT | ST | PLAY QS | OFF SE/ TFL | ASON S FF | FR FR | YDS | TDS | INT | YDS | TDS | KD |
| | YEAR 2016 | TEAM Ham | GP 1 | DT 1 | ST 1 | | | | | | TDS O | INT O | YDS O | TDS O | KD O |
| | | | | ٥. | ٠. | QS | TFL | FF | FR | YDS | | | | | |
| | 2016 | | | ٥. | 1 | QS O | TFL O | FF O O | FR O O | YDS O | 0 | 0 | 0 | 0 | 0 |
| | 2016 | | 1 | ٥. | 1 | QS O | TFL O | FF O O | FR O O | YDS O | 0 | 0 | 0 | 0 | 0 |
| | 2016 Total | нам | 1 1 | 1 | 1 | QS O O | TFL O O | FF O O | FR 0 0 | YDS O | 0 | O O Punt R | 0 0 ETURNS | 0 | 0 |
| | 2016 TOTAL YEAR | HAM | 1 1 | 1 | 1 | QS O O KI YDS | TFL 0 0 CKOFF R AVG | FF O O ETURNS | FR O O S | YDS O O | 0 | O O PUNT R YDS | O O ETURNS AVG | O O | 0 0 |



HEIGHT: 6-5 | WEIGHT: 211 | CFL/TICATS: 3/3 | INTERNATIONAL BORN: May 7, 1988 in Hempstead, TX | COLLEGE: Louisiana State



ACQUIRED Signed as a free agent on April 8, 2015.

CAREER

2016 Started 13 games at wide receiver for the Tiger—Cats...Recorded 65 receptions for 1,036 yards and nine touchdowns...Recorded a career—high 183 yards on nine receptions and two touchdowns on August 28 at Calgary...Missed four games throughout the season due to injury...Finished the season tied for fifth in CFL receiving touchdowns (9)...Set career—highs in receptions (65), receiving yards (1,036) and touchdowns in a single season. PLAYOFFS: Started the Eastern Semi—Final on November 13 vs. Edmonton...Registered one reception for nine yards.

2015 Signed by the Hamilton Tiger—Cats on April 8...Started 13 games for the Tiger—Cats in his rookie CFL season... Caught 48 passes for 679 yards and six touchdowns...Named the Tiger—Cats nominee for Most Outstanding Rookie as a unanimous selection...Made CFL debut June 26 at Calgary and registered five receptions for 44 yards...Recorded first—career touchdown reception July 2 at Winnipeg...Posted first—career 100—yard receiving game with 106 yards on July 16 at Montreal...Left game October 2 vs. Calgary due to injury, and missed the final five regular season games and the playoffs.

2014 Released by the Chicago Bears on July 31.

2013 Signed as a free agent by the NFL's Chicago Bears on January 7...Released by the team on August 31...Signed a free agent to the San Diego Chargers practice squad on September 5...Released by the team on September 10...Signed as a free agent to the Chicago Bears practice squad on October 28...Re—signed by the Bears on December 30.

2012 Re-signed by the NFL's Detroit Lions on January 10... Released by the team on August 27...Signed as a free agent by the United Football League's Omaha Nighthawks on September 21

2011 Signed as an undrafted free agent by the NFL's Houston Texans on July 28...Placed on the team's injured reserve list on September 4...Released by the team on September 12... Signed as a free agent to the NFL's Detroit Lions practice squad on November 8.

COLLEGE / PERSONAL

COLLEGE Played 53 games in four seasons (2007–10) at Louisiana State...Finished his NCAA career with 126 receptions for 1,820 yards and 12 touchdowns with the Tigers...Led team in receiving with 41 receptions for 579 yards and five touchdowns as a senior...Set the Cotton Bowl record for touchdowns with three in LSU's 41–24 victory over Texas A&M in 2011...Named the Cotton Bowl's Most Outstanding Offensive Player...Honoured as a Freshman All–SEC selection in 2007.

PERSONAL Born Terrence Lee Toliver to Terry Toliver and Sheila Williams on May 7, 1988 in Hempstead, Texas... Attended Hempstead High School where he was ranked the nation's number one receiver by ESPN.com.

CAREER HIGHLIGHTS

First CFL Game.....June 26/15 at CGY
First Rec....June 26/15 at CGY (Zach Collaros)
First TD.....July 2/15 at WPG (Zach Collaros)
First 100—yard Rec. Game....106 (July 16/15 at MTL)
Longest Rec.....59 yards (Sept. 11/16 at TOR)
Most Receptions/Game.....9 (Aug. 28/16 at CGY)
Most Rec. Yards/Game.....183 (Aug. 28/16 at CGY)
Most Rec. TDs/Game.....2 (Aug 28/16 at CGY)
Most Receptions/Season.....65 (2016)
Most Rec. Yards/Season.....1,036 (2016)
Most Rec. TDs/Season.....9 (2016)



TERRENCE TOLIVER CONTINUED

| | | | | REGUL | AR SEA | SON S | TATIS | TICS | | | | |
|-------|------|----|-----|-------|----------|-------|-------|------|-----|---------|----|----|
| | | | | | RECEIVIN | G | | | | RUSHING | ì | |
| YEAR | TEAM | G | REC | YDS | AVG | LG | TD | ATT | YDS | AVG | LG | TD |
| 2015 | HAM | 13 | 48 | 679 | 14.1 | 58 | 6 | 0 | 0 | 0.0 | 0 | 0 |
| 2016 | HAM | 13 | 65 | 1036 | 15.9 | 59 | 9 | 0 | 0 | 0.0 | 0 | 0 |
| TOTAL | | 26 | 113 | 1,715 | 15.2 | 59 | 15 | 0 | 0 | 0.0 | 0 | 0 |

| | | | | PLAY | OFF SEA | SON S | TATIS | TICS | | | | |
|-------|------|---|-----|------|----------|-------|-------|------|-----|---------|----|----|
| | | | | | RECEIVIN | IG | | | | RUSHING | ì | |
| YEAR | TEAM | G | REC | YDS | AVG | LG | TD | ATT | YDS | AVG | LG | TD |
| 2016 | HAM | l | l | 9 | 9.0 | 9 | 0 | 0 | 0 | 0.0 | 0 | 0 |
| TOTAL | | 1 | 1 | 9 | 9.0 | 9 | 0 | 0 | 0 | 0.0 | 0 | 0 |



HEIGHT: 6-3 | WEIGHT: 245 | CFL/TICATS: 3/3 | INTERNATIONAL BORN: April 6, 1987 in Fairfax, VA | COLLEGE: William & Mary



ACQUIRED Signed as a free agent on December 17, 2014.

CAREER

2016 Started 17 regular season games at defensive end for the Tiger-Cats...Registered 56 defensive tackles, three special teams tackles, five tackles for loss, two interceptions, five pass knock downs, two forced fumbles and one fumble recovery...Posted his first-career sacks (3) and added a career game-high 11 defensive tackles, two forced fumbles and one pass knockdown on July 15 at Montreal, en route to being named Shaw CFL Top Performer for Week 4...Registered his first-career interception (12 yards) on August 20 vs. Saskatchewan...Finished the regular season ranked third on the team in tackles (59) and sacks (7), and tied for second in interceptions (2). PLAYOFFS: Started the Eastern Semi-Final on November 13 vs. Edmonton... Registered three defensive tackles and one tackle for loss.

2015 Started six regular season games at defensive end for the Tiger-Cats in his first-full CFL season... Registered 15 defensive tackles, one fumble recovery and two pass knock downs...Made CFL debut on July 2 at Winnipeg and recorded two tackles...Missed 12 games throughout the regular season and both of the Tiger-Cats playoff games due to injury...Signed a three-year contract extension with the Tiger-Cats on December 18.

2014 Signed as a free agent by the NFL's Arizona Cardinals on January 9...Released by the team on August 30...Signed as a free agent by the Hamilton Tiger–Cats on October 6...Released by the team on November 14...Re–signed as a free agent by the Hamilton Tiger–Cats on December 17.

 $2013\,$ Re–signed by the New York Giants on April 15... Released by the team on August 31.

2012 Re-signed by the New York Giants on February 8... Appeared in 16 games for the Giants...Recorded 12 defensive tackles (9 solo, 3 assisted), one quarterback sack and one forced fumble.

2011 Released by the New York Giants on September 3... Re–signed to the Giants practice squad on September 4.

2010 Selected by the NFL's New York Giants in the sixth round, 184th overall, in the 2010 NFL Draft...Signed by the New York Giants on June 22...Placed on injured reserve after suffering an elbow injury on August 31.

COLLEGE / PERSONAL

COLLEGE Played 47 games in four seasons (2006–09) at the College of William and Mary...Registered a total of 283 tackles (151 solo, 132 assisted), 31 quarterback sacks, eight pass breakups, four forced fumbles, one interception and one blocked kick with the Tribe...Had 78 defensive tackles (50 solo, 28 assisted), 27 tackles for a loss, 14 quarterback sacks, four pass breakups and one forced fumble en route to being named an All–American...Named to the All–CAA First Team and an ECAC All–Star as a junior and senior...Holds the school record for career sacks (31) and career starts (47).

PERSONAL Born on April 6, 1987 in Fairfax, Virginia to Charles and Ann Hill...Studied Kinesiology at William & Mary.

CAREER HIGHLIGHTS

First CFL Game.....July 2/15 at WPG
First CFL Def. Tackle.....July 2/15 at WPG
First CFL Sack.....July 15/16 at MTL
First CFL INT.....Aug. 20/16 vs. SSK
Most Def. Tackles/Game.....11 (July 15/16 at MTL)
Most Def. Tackles/Season.....56 (2016
Most Sacks/Game.....3 (July 15/16 at MTL)
Most Sacks/Season.....7 (2016)



ADRIAN TRACY CONTINUED

| | | | | | REGU | LAR SE | ASON | STAT | ISTICS | | | | | |
|-------|------|----|----|----|------|--------|------|------|--------|-----|-----|-----|-----|----|
| YEAR | TEAM | GP | DT | ST | QS | TFL | FF | FR | YDS | TDS | INT | YDS | TDS | KD |
| 2015 | HAM | 6 | 15 | 0 | 0 | 0 | 0 | l | 19 | 0 | 0 | 0 | 0 | 2 |
| 2016 | HAM | 17 | 56 | 3 | 7 | 5 | 2 | 1 | 0 | 0 | 2 | 23 | 0 | 5 |
| TOTAL | | 23 | 71 | 3 | 7 | 5 | 2 | 2 | 19 | 0 | 2 | 23 | 0 | 7 |

| | | | | | PLAY | OFF SE | ASON | STATI | STICS | | | | | |
|-------|------|----|----|----|------|--------|------|-------|-------|-----|-----|-----|-----|----|
| YEAR | TEAM | GP | DT | ST | QS | TFL | FF | FR | YDS | TDS | INT | YDS | TDS | KD |
| 2016 | HAM | l | 3 | 0 | 0 | l | 0 | 0 | 0 | 0 | 0 | 0 | 0 | 0 |
| TOTAL | | 1 | 3 | 0 | 0 | 1 | 0 | 0 | 0 | 0 | 0 | 0 | 0 | 0 |



BRIAN TYMS WIDE RECEIVER

HEIGHT: 6-3 | WEIGHT: 204 | CFL/TICATS: 2/2 | INTERNATIONAL BORN: February 21, 1989 in Kent, WA | COLLEGE: Florida A&M



ACQUIRED Signed as a free agent on October 24, 2016.

CAREER

2016 Signed as a free agent by the National Football League's Indianapolis Colts on April 8...Released by Indianapolis on August 5...Signed as a free agent by the Tiger-Cats on October 24...Played in one regular season game at wide receiver for the Tiger-Cats...Registered four receptions for 33 yards and his first-career touchdown in CFL debut on November 5 vs. Montreal. PLAYOFFS: Started the Eastern Semi-Final on November 13 vs. Edmonton...Registered eight receptions for 114 yards.

2015 Resigned by the NFL's New England Patriots on March 11...Placed on the injured reserve on August 25 due to a foot injury.

2014 Released by the Cleveland Browns on March 5... Signed as a free agent by New England on July 27... Played in 11 regular season games, starting two times, at wide receiver for the Patriots... Registered five receptions for 82 yards

and one touchdown...Dressed in one postseason game vs. Baltimore on January 10...Won Super Bowl XLIX on February 1, 2015 at University of Phoenix Stadium in Glendale, Arizona.

2013 Signed as a free agent by the Miami Dolphins on January 2...Played in five preseason games with Miami, registering 11 receptions for 106 yards and one carry for seven yards...Released by the Dolphins on August 31... Signed as a free agent by Cleveland on October 22...Played in seven regular season games for the Browns, registering two receptions for 12 yards.

2012 Signed as an undrafted free agent by the San Francisco 49ers on May 4...Played in three preseason games for San Francisco, recording three receptions for 32 yards...Released by the 49ers on August 27...Added to Miami's practice roster on September 11.

COLLEGE / PERSONAL

COLLEGE Played two seasons at Florida A&M University (2010–11)...Made the team as a walk–on...Appeared in 22 career games, starting 13 times, at wide receiver for the Rattlers...Registered 45 receptions for 661 yards and four touchdowns...Prior to enrolling at Florida A&M, attended Broward Community College and Tallahassee Community College.

PERSONAL Attended Dillard High School in Fort Lauderdale, Florida...Started playing football in grade 12...Also played basketball and was a member of the track and field team... Went to state championships for basketball and high jump... In senior year, received an honorable mention in first season playing football.

| | | | | REGUL | AR SEA | SON S | TATIS | TICS | | | | |
|-------|------|---|-----|-------|----------|-------|-------|------|-----|---------|----|----|
| | | | | | RECEIVIN | IG | | | | RUSHING | ì | |
| YEAR | TEAM | G | REC | YDS | AVG | LG | TD | ATT | YDS | AVG | LG | TD |
| 2016 | HAM | 1 | 4 | 33 | 8.6 | 24 | 1 | 0 | 0 | 0.0 | 0 | 0 |
| TOTAL | | 1 | 4 | 33 | 8.6 | 24 | 1 | 0 | 0 | 0.0 | 0 | 0 |

| | | | | PLAYC | FF SEAS | SON S | TATIST | TICS | | | | |
|-------|------|-------------------------------|-----|-------|----------|-------|--------|------|-----|---------|----|----|
| | | | | | RECEIVIN | IG | | | | RUSHING | i | |
| YEAR | TEAM | G | REC | YDS | AVG | LG | TD | ATT | YDS | AVG | LG | TD |
| 2016 | HAM | l | 8 | 114 | 14.3 | 47 | l | 0 | 0 | 0.0 | 0 | 0 |
| TOTAL | | 1 8 114 14.3 47 1 0 0 0.0 0 0 | | | | | | | | | | |





DEMOND WASHINGTON

DEFENSIVE BACK

HEIGHT: 5-10 | WEIGHT: 175 | CFL/TICATS: 6/2 | INTERNATIONAL BORN: September 30, 1987 in Tallassee, AL | COLLEGE: Auburn



ACQUIRED Signed as a free agent on February 11, 2016.

CAREER

2016 Signed as a free agent by the Tiger-Cats on February 11...Suffered an injury in training camp... Missed the entire regular season and playoffs due to injury.

2015 Played and started 17 games for the Winnipeg Blue Bombers, registering 67 defensive tackles, one sack, three interceptions, three pass knock downs and a forced fumble...Ranked second (tie) on Winnipeg in defensive tackles...Returned six kickoffs for 111 yards (18.5 avg.).

2014 Played and started 17 games for Winnipeg, registering 70 defensive tackles, two tackles for a loss, three forced fumbles and one fumble recovery...Recorded a 37-yard fumble return for a touchdown on June 26 vs. Toronto...Returned nine kickoffs for 304 yards (33.8) and one touchdown...Recorded a 96-yard kickoff return for a touchdown on July 3 vs. Ottawa... Returned eight punts for 43 yards (5.4 avg.)...Ranked second on Winnipeg and 12th in CFL defensive tackles.

2013 Played and started 16 games for Winnipeg, registering 79 defensive tackles, six tackles for a loss, two sacks, two interceptions, five pass knock downs, one forced fumble and one fumble recovery...Established career-highs for defensive tackles, tackles for a loss and pass knock

downs...Returned three kickoffs for 35 yards...returned 13 punts for 155 yards (11.9 avg.) and one touchdown... Registered 35 yards on three missed field goal returns.

2012 Signed as free agent by Winnipeg on April 24... Played 17 games, starting in eight, for Winnipeg in rookie CFL season...Registered 30 defensive tackles, two sacks, one interception, one forced fumble and one fumble recovery... Returned 66 kickoffs for 1,243 yards (18.8 avg.)...Returned 57 punts for 588 yards (10.3 avg.) and two touchdowns... Registered 17 yards on one missed field goal return.

2011 Signed as a free agent with NFL's Kansas City Chiefs on July 26...Attended Kansas City's training camp and was one of the final preseason cuts.

COLLEGE / PERSONAL

COLLEGE Played two seasons for the Auburn University Tigers (2009–10)...In 27 career games at Auburn, registered 91 career tackles, 7.5 tackles for a loss, two sacks, three interceptions and one fumble recovery...In senior year, helped Auburn capture National Championship...Also in senior year, served as Auburn's primary kick returner, registering 1,117 return yards which ranked fourth in the country in 2010...Prior to career at Auburn played two seasons (2008–09) at Mississippi Gulf Coast Junior College...In 12 games during his freshman season at Gulf Coast rushed for 1,182 yards and 12 touchdowns on 172 carries, and returned two punts for touchdowns...Helped lead Gulf Coast to National Championship...Played defense as sophomore and had 55 tackles and three interceptions, returning them all for touchdowns.

PERSONAL In high school had an injury plagued senior season, but as a junior scored 27 touchdowns...Named to the 2005 Class 4A all—state first team as an athlete by the Alabama Sports Writers Association...Son of Cynthia McCantz.



DEMOND WASHINGTON CONTINUED

CAREER HIGHLIGHTS

First CFL Game.....June 29/12 at BC

First CFL Def. Tackle.....Jul. 6/12 at MTL

First CFL INT.....Aug. 24/12 vs. BC (Travis Lulay)

First CFL Sack Jul. 26 vs. EDM

Most Def. Tackles/Game.....10 (Oct. 16/15 at OTT)

Most ST. Tackles/Game 2 (Sept. 8/13 vs. SSK)

Most Def. Tackles/Season.....73 (2013)

Most ST. Tackles/Season.....4 (2013, 2014)

Most INT/Season....3 (2015)

Most Sacks/Season....2 (2012, 2013)

| | | | | | REGUL | AR SE | ASON | STATI | STICS | | | | | |
|-------|------|----|-----|----|-------|---------|-------|-------|-------|-----|--------|--------|-----|----|
| YEAR | TEAM | GP | DT | ST | QS | TFL | FF | FR | YDS | TDS | INT | YDS | TDS | KD |
| 2012 | WPG | 17 | 30 | 2 | 2 | l | l | l | 0 | 0 | l | 0 | 0 | 3 |
| 2013 | WPG | 16 | 79 | 4 | 2 | 6 | 1 | 1 | 2 | 0 | 2 | 47 | 0 | 5 |
| 2014 | WPG | 17 | 70 | 4 | 0 | 2 | 3 | l | 37 | 1 | 0 | 0 | 0 | 3 |
| 2015 | WPG | 17 | 67 | 1 | 1 | l | l | 0 | 0 | 0 | 3 | 0 | 0 | 3 |
| 2016 | HAM | 0 | 0 | 0 | 0 | 0 | 0 | 0 | 0 | 0 | 0 | 0 | 0 | 0 |
| TOTAL | | 67 | 246 | 11 | 5 | 10 | 6 | 3 | 39 | 1 | 6 | 47 | 0 | 14 |
| | | | | | | | | | | | | | | |
| | | | | | KI | CKOFF R | ETURN | S | | P | UNT RE | ETURNS | | |
| YEAR | TEA | M | GP | NO | YDS | AVG | LG | TD | NO | Y | 'DS | AVG | LG | TD |
| 2012 | WP | G | 17 | 66 | 1,243 | 18.8 | 45 | 0 | 57 | 5 | 188 | 10.3 | 82 | 2 |
| 2013 | WP | G | 16 | 3 | 35 | 11.7 | 15 | 0 | 13 | | 155 | 11.9 | 80 | l |
| 2014 | WP | G | 17 | 9 | 304 | 33.8 | 96 | l | 8 | | 43 | 5.4 | 16 | 0 |
| 2015 | WP | G | 17 | 6 | 111 | 18.5 | 23 | 0 | 0 | | 0 | 0 | 0 | 0 |
| TOTAL | | | 67 | 84 | 1.693 | 20.2 | 96 | - 1 | 78 | 7 | 186 | 10.1 | 82 | 3 |





HEIGHT: 6-5 | WEIGHT: 293 | CFL/TICATS: 3/3 | NATIONAL BORN: February 10, 1990 in Toronto, ON | COLLEGE: Toronto



ACQUIRED Signed as a free agent on April 21, 2015.

CAREER

2016 Played in two preseason games with the Tiger-Cats...Spent the entire season on the practice roster.

2015 Signed with the Hamilton Tiger—Cats on April 21... Converted from defensive line to offensive line at training camp and spent the entire season on the Tiger—Cats practice roster.


COLLEGE / PERSONAL

COLLEGE Played 27 games in four seasons (2011–14) at the University of Toronto at both defensive tackle and defensive end...Registered 64.5 defensive tackles (56 solo, 17 assisted), nine tackles for a loss of 51 yards, 4.5 quarterback sacks, two forced fumbles, one fumble recovery and one blocked kick with the Varsity Blues...Had 19 defensive tackles (15 solo, 8 assisted), one quarterback sack and one forced fumble in 2014.

PERSONAL Born on February 10, 1990 in Toronto, Ontario...Attended Humberside C.I in Toronto, Ontario, where he played football, basketball and rugby.



FIRSTUEAR PLAYERS







HAMILTONTIGERCATS

DAMARR AULTMAN **WIDE RECEIVER**

HEIGHT: 5-11 | WEIGHT: 192 | CFL/TICATS: 1/1 | INTERNATIONAL BORN: January 13, 1992 in Wheatley Heights, NY | COLLEGE: Maine



ACQUIRED

Signed as a free agent on April 25, 2017.

CAREER

2016 Resigned by the National Football League's Miami Dolphins on January 8...Released by the Dolphins on April 29...Attended training camp with the Saskatchewan Roughriders before being released on June 19.

2015 Signed as an undrafted free agent by the Miami Dolphins...Played in four preseason games for Miami... Registered six receptions for 88 yards...Assigned to the team's practice roster on September 22.

COLLEGE | PERSONAL

COLLEGE Played four seasons at the University of Maine (2011-14)...Redshirted as a true freshman in 2010...Played in 42 career collegiate games for the Black Bears, registering 162 receptions for 2.061 vards and 18 touchdowns...Added 60 kickoff returns for 1,440 yards and two touchdowns.

PERSONAL Attended Half Hollow Hills West High School in Dix Hills, New York...Played wide receiver and defensive back on the football team and ran track in high school...Served as captain of the football team...Earned All-Long Island, All-Tri State and All-State honours as a wide receiver...Son of Shuwanda and David Alan Aultman...Majored in Accounting



DAVON COLEMAN DEFENSIVE TACKLE

HEIGHT: 6-1 | WEIGHT: 282 | CFL/TICATS: 1/1 | INTERNATIONAL BORN: January 11, 1991 in Cleveland, OH | COLLEGE: Arizona State



ACOURED

Signed as a free agent on April 19, 2017.

CAREER

2016 Signed by the National Football League's Tampa Bay Buccaneers on February 5...Released by Tampa Bay on May 17...Signed by the New York Giants on July 29...Released by the Giants on August 30.

2015 Played in two games with the NFL's Dallas Cowboys... Released by Dallas on September 28...Signed by the Chicago Bears and added to the practice roster on December 22.

2014 Signed as an undrafted free agent by Dallas on May 13...Played in two games, starting once, for the Cowboys... Registered three defensive tackles...Made NFL debut on September 7 vs. San Francisco and collected two tackles... Added to the Cowboys practice roster on November 25.

COLLEGE / PERSONAL

COLLEGE Played one season at Fort Scott Community College (2010)...Recorded 65 tackles, 8.5 tackles for loss, 2.5 sacks, two forced fumbles, two pass breakups and one interception in his freshman year...Transferred to Arizona State University and played three seasons for the Sun Devils (2011-13)...Appeared in 39 games, starting 22 times, registering 166 career tackles, 31 tackles for loss, 16 sacks, one forced fumble, one fumble recovery, one blocked extra point and one blocked field goal... Was an Honorable Mention All-Pac-12 in 2013

PERSONAL Attended Glenville High School in Cleveland, OH...Earned honourable mention All-Ohio honours in his senior year in high school...Also participated in wrestling... Majored in Interdisciplinary Studies with an emphasis in criminal justice and sociology at Arizona State... Graduated with a BIS Degree (Sociology/Criminal Justice) in 2014.



HEIGHT: 6-1 | WEIGHT: 230 | CFL/TICATS: 1/1 | INTERNATIONAL BORN: February 23, 1987 in Richmond, VA | COLLEGE: Clemson



ACQUIRED

Signed as a free agent on March 7, 2017.

CAREER

2016 Released by the National Football League's San Diego Chargers on March 3...Signed with the Baltimore Ravens on July 27...Released by the Ravens on August 29.

2015 Played in 10 games, starting three times, for San Diego...Registered 15 total tackles and one pass defended.

2014 Signed as free agent by the Chargers on March 13... Played in 16 games, starting seven times... Collected 56 total tackles, one sack, one forced fumble and one pass defended.

2013 Appeared in 10 games in his third season with the NFL's Indianapolis Colts...Registered 14 total tackles, one fumble recovery and one pass defended...Played in two postseason games, starting the Divisional Playoff game at New England... Posted four total tackles.

2012 Played in 14 games, starting 12 times, for Indianapolis...
Recorded 52 total tackles, four passes defended and added his first career—sack on September 16 vs. Minnesota.

2011 Played in 16 games, starting 15 times, for the Colts... Collected 104 total tackles, one forced fumble, one fumble recovery and two passes defended...Posted a career single—game high 18 total tackles on October 3 vs. Tampa Bay.

2010 Selected in the seventh round, 240th overall, by the Indianapolis Colts...Signed to a four year contract by the Colts on April 24...Played in 12 games, starting nine times... Registered 47 total tackles, one forced fumble and one fumble recovery...Made his NFL debut on September 19 vs. the New York Giants...Started the Wild Card playoff game on January 8 vs. the New York Jets...Collected eight total tackles.

COLLEGE | PERSONAL

COLLEGE Played four years at Clemson University (2006–09)...Appeared in 52 career collegiate games, starting 27 times, for the Tigers...Registered 263 tackles, 14 tackles for loss, three sacks and one interception...Collected a career—high 103 total tackles as a senior (2009)...Ranked seventh in ACC solo tackles with 55 in 2009.

PERSONAL Born in Richmond, Virginia...Attended Manchester High School in Midlothian, Virginia...Holds the record as Manchester's all—time leading rusher...Earned first—team All—AAA Region honours.



FELIX FAUBERT-LUSSIER WIDE RECEIVER

HEIGHT: 6-1 | WEIGHT: 212 | CFL/TICATS: 1/1 | NATIONAL BORN: October 14, 1991 in Montreal QC | COLLEGE: Laval



ACQUIRED

Selected by the Hamilton Tiger—Cats in the fifth round, 39th overall, in the 2016 CFL Draft.

CAREER

2016 Selected by the Tiger-Cats in the fifth round, 39th overall, in the 2016 CFL Draft...Spent time on the Tiger-Cats practice roster...Released by the team on August 17... Returned to Laval University...Won the 52nd Vanier Cup with Laval on November 26 at Tim Hortons Field.

COLLEGE / PERSONAL

COLLEGE Played 31 games for Laval University from 2012 to 2015...Posted 99 receptions for 1,383 yards and 14 touchdowns...Won back—to—back Dunsmore Cups (RSEQ championship), Uteck Bowls and Vanier Cups with Laval in 2012 and 2013... Was named a RSEQ All—Star in 2014 and 2015... Led his team in receptions (42) and touchdown receptions (3), and was second in receiving yards (514) in 2015.

PERSONAL Attended College Jean-Eudes (High School)... Majored in political science at Laval.



HEIGHT: 6-4 | WEIGHT: 272 | CFL/TICATS: 1/1 | NATIONAL BORN: July 9, 1994 in Dunnville, ON | COLLEGE: Laurier



ACQUIRED

Selected by the Hamilton Tiger-Cats in the seventh round, 58th overall, in the 2017 CFL Draft.

COLLEGE / PERSONAL

COLLEGE Spent four years at Sir Wilfrid Laurier University (2013–16)...Missed the entire 2016 season due to injury... Appeared in 15 career collegiate games over three seasons for the Golden Hawks...Member of 2016 OUA Men's Football Championship team...Appeared in three career playoff games for the Golden Hawks.

PERSONAL Born in Dunnville, Ontario...Attended Lakeshore Catholic High School in Port Colborne, Ontario...Arts major at Sir Wilfrid Laurier University.



WILL HILL DEFENSIVE BACK

HEIGHT: 6-2 | WEIGHT: 205 | CFL/TICATS: 1/1 | INTERNATIONAL BORN: March 7, 1990 in West Orange, NJ | COLLEGE: Florida



ACQUIRED

Signed as a free agent on April 13, 2017.

CAREER

2016 Suspended for 10 games on March 16...Released by the National Football League's Baltimore Ravens on March 16, 2016.

2015 Resigned by the Baltimore Ravens on August 27... Played in 16 games, starting 14 times, for the Ravens... Posted 64 tackles, one sack, six passes defended and one interception... Returned a blocked field goal for a touchdown on October 11 vs. Cleveland.

2014 Suspended for six games on May 30...Released by the NFL's New York Giants on June 2...Signed as a free agent by the Baltimore Ravens on July 25...Played in 10 games, starting eight times, for the Ravens....Registered 42 total tackles, one interception–return touchdown and four passes defended... Started two postseason games for Baltimore, collecting six total tackles and two passes defended.

2013 Played in 12 games, starting ten times, for the Giants... Missed the first four regular season games due to suspension... Recorded a career high 77 total tackles, and added two forced fumbles, one fumble recovery, two interceptions, one interception—return touchdown and two passes defended.

2012 Signed as an undrafted free agent by the Giants on May 14...Played in 12 games, registering 38 total tackles, one forced fumble, one fumble recovery and two passes defended...Missed four games from October 8 to November 5 due to suspension.

2011 Signed by the Arena Football League's Arizona Rattlers on September 28 but did not play.

COLLEGE / PERSONAL

COLLEGE Played three seasons at the University of Florida (2008–10)...Appeared in 38 career collegiate games, starting 15 times, for the Gators...Recorded 144 total tackles, four interceptions, three passes defended, one forced fumble and 1.5 sacks...Led the team in special teams tackles twice (2008, 2009)...Named to the 2008 SEC All–Freshman Team.

PERSONAL Born in West Orange, New Jersey...Attended St. Peter's Preparatory School in Jersey City, New Jersey... Played quarterback, safety and kick returner in high school... Also participated in track and field...Majored in Social and Behavioural Sciences at the University of Florida.



RICHARD LEONARD DEFENSIVE BACK

HEIGHT: 5-8 | WEIGHT: 173 | CFL/TICATS: 1/1 | INTERNATIONAL BORN: September 2, 1991 in Miami, FL | COLLEGE: Florida International



ACQUIRED

Signed as a free agent on January 16, 2017.

CAREER

2016 Signed as an undrafted free agent by the National Football League's Houston Texans on May 6...Attended training camp with the team before being released on released on August 11.

COLLEGE / PERSONAL

COLLEGE Spent five years at Florida International University (2011–15)...Redshirted as a junior in 2013...Appeared in 49

career collegiate games, starting 32 times, for the Panthers... Registered 205 total tackles, 6.5 tackles for loss, 37 passes defended, three forced fumbles, five fumble recoveries, nine interceptions and two interception—return touchdowns... Added 86 kickoff returns for 2,145 yards and one touchdown and 37 punt returns for 577 yards and two touchdowns... Earned First—Team All—Conference USA Honours twice (2014, 2015)

PERSONAL Born in Miami, Florida...Attended Miami Killian High School in Miami, Florida...Played football and basketball in high school...Played in the USA vs. The World All—Star Game in 2010...Son of Raymond and Minerva Leonard...Majored in Sports Management at Florida International.



KEON LYN DEFENSIVE BACK

HEIGHT: 6-1 | WEIGHT: 205 | CFL/TICATS: 1/1 | INTERNATIONAL BORN: March 5, 1992 in Miami, FL | COLLEGE: Syracuse



ACQUIRED

Signed as a free agent on January 16, 2017.

CAREER

2016 Played in six games with the Arena Football League's Jacksonville Sharks...Recorded 19.5 total tackles, four passes defended and two forced fumbles...Also spent time on the National Football League's Washington Redskins practice roster.

2015 Signed as a free agent by the Winnipeg Blue Bombers on April 16...Released by Winnipeg on April 30...Signed by the AFL's Jacksonville Sharks on July 15...Played in one game with Jacksonville, registering one pass defended...Signed as a free agent by the NFL's New York Jets on August 7...Released by New York on September 5...Added to the Jets practice roster on September 6...Removed from New York's practice

roster on September 30...Added to the Tampa Bay Buccaneers practice roster on October 20...Removed from Tampa Bay's practice roster on November 27.

2014 Signed as an undrafted free agent by the NFL's Indianapolis Colts on May 11...Released by Indianapolis on June 3.

COLLEGE | PERSONAL

COLLEGE Played four seasons (2010–13) at Syracuse University...Appeared in 38 career collegiate games, starting 24 times, for the Orange...Registered 89 total tackles, five tackles for loss, 13 passes defended, two forced fumbles, one sack, three interceptions and one interception—return touchdown...Member of the 2012 Fall Athletic Director's Honour Roll.

PERSONAL Born Keondrick Louis Lyn in Miami, Florida... Attended Miramar High School in Miramar, Florida...Played football and ran track in high school...As a senior, led the Miramar football team to the state championship and earned Broward County All—Star honours in 2009.



HEIGHT: 6-1 | WEIGHT: 249 | CFL/TICATS: 1/1 | NATIONAL BORN: August 14, 1995 in Medicine Hat, AB | COLLEGE: Calgary



ACQUIRED

Selected by the Hamilton Tiger—Cats in the first round, fourth overall, in the 2017 CFL Draft.

COLLEGE | PERSONAL

COLLEGE Played four seasons at the University of Calgary (2013–16)...Appeared in 26 career collegiate games for the Dinos...Registered 67 total tackles, nine sacks, and 17 tackles for loss...Played in the CIS East West Bowl in 2016...Named a Canada West All–Star twice (2014, 2016)...Won the Hardy Cup and Mitchell Bowl twice (2013, 2016)...Played the 2013 season at running back before converting to defensive line in 2014.

PERSONAL Born Connor Adam McGough in Medicine Hat, Alberta...Son of Tim and Cindy...Studied in the Faculty of Arts at the University of Calgary...Attended Crescent Heights High School in Calgary, Alberta.



JASON NEILL DEFENSIVE LINE

HEIGHT: 6-3 | WEIGHT: 277 | CFL/TICATS: 1/1 | INTERNATIONAL BORN: October 28, 1992 in Flower Mound, TX | COLLEGE: Texas-San Antoniol



ACQUIRED

Signed as a free agent on April 19, 2017.

CAREER

2016 Signed as an undrafted free agent by the National Football League's Dallas Cowboys on May 6...Attended minicamp with Dallas...Signed as a free agent by the Cleveland Browns on August 1...Attended training camp with the Cleveland...Added to the Calgary Stampeders practice roster on September 27.

COLLEGE | PERSONAL

COLLEGE Spent five years at the University of Texas—San Antonio (2011–15)...Played in 45 career games for the Roadrunners...Registered 112 total tackles, 23.5 tackles for loss, one interception returned for a touchdown, 14 sacks, three forced fumbles and three pass break ups...In junior year, suffered a knee injury in the season—opener and missed the rest of the season...Graduated as the Roadrunners all—time leader in tackles for loss and sacks.

PERSONAL Attended Marcus High School in Flower Mound, Texas...Started as a quarterback before moving to defensive line in junior year...Recorded 66 tackles, five sacks and one interception as a senior, earning District 8–5A Defensive Player of the Year honours in 2010...Majored in exercise science at the University of Texas—San Antonio.



HEIGHT: 6-3 | WEIGHT: 281 | CFL/TICATS: 1/1 | NATIONAL BORN: January 27, 1993 in Enugu, Nigeria | COLLEGE: St. Francis Xavier



ACQUIRED

Selected by the Hamilton Tiger—Cats in the third round, 21st overall, in the 2017 CFL Draft.

COLLEGE / PERSONAL

COLLEGE Played four seasons at St. Francis Xavier University (2013–16)...Appeared in 27 career collegiate games for the X-Men...Registered 53 total tackles, 6.5 sacks, 7.5 tackles for loss, one forced fumble, and three pass knock downs... Member of the X-Men AUS championship-winning team in 2016.

PERSONAL Born in Enugu, Nigeria and emigrated to Prince Edward Island to pursue post—secondary education...Attended Holland College in Charlottetown, Prince Edward Island before transferring to St. Francis Xavier...Tried out for the X—Men basketball team before playing football...Majored in Marketing and Business Administration at St. Francis Xavier.



JUSTIN ROGERS DEFENSIVE BACK

HEIGHT: 5-11 | WEIGHT: 184 | CFL/TICATS: 1/1 | INTERNATIONAL BORN: January 16, 1988 in Baton Rouge, LA | COLLEGE: Richmond



ACQUIRED

Signed as a free agent on May 25th, 2017.

CAREER

2015 Resigned by the National Football League's Washington Redskins...Appeared in one game for Washington...Registered four total tackles...Released by the Redskins on October 8.

2014 Signed as a free agent by the NFL's Kansas City Chiefs on June 5...Attended training camp with the Chiefs...Released by the team on August 30...Signed as a free agent with the Washington Redskins on December 10...Appeared in three games for the Redskins, recording one tackle.

2013 Started five games for the NFL's Buffalo Bills...Posted 23 total tackles, five passes defended, and one interception... Released by the Bills on November 19...Claimed off waivers by the Houston Texans on November 20...Appeared in one game for Houston...Released by the Texans on November 29... Signed as a free agent by the Miami Dolphins on December 10...Released by the Dolphins on December 19.

2012 Played in all 16 games, starting once, for the Bills... Collected 37 total tackles, five passes defended and one interception...Added two kickoff returns for 55 yards and three punt returns for 14 yards.

2011 Selected in the 7th round, 206th overall by the Buffalo Bills in the 2011 NFL Draft...Signed by Buffalo on July 28... Appeared in 13 games, starting once, for the Bills...Registered 16 total tackles, four passes defended and one interception... Added 13 kickoff returns for 373 yards.

COLLEGE / PERSONAL

COLLEGE Played four seasons at the University of Richmond (2007–10)...Redshirted as a freshman in 2006...Played in 52 career collegiate games, starting 37 times...Registered 162 total tackles, nine tackles for loss, 12 interceptions, three interception return touchdowns, 28 pass break ups, four forced fumbles, one fumble recovery returned for a touchdown, 0.5 sacks and one blocked kick...Added 26 punt returns for 351 yards and 112 kickoff returns for 2561 yards and two touchdowns...Earned First–Team All–Conference honours for consecutive years...Holds the Richmond record for career interceptions (12)...In senior year, became the Colonial Athletic Association (CAA) leader in all–time kickoff return yards (2561).

PERSONAL Born in Baton Rouge, Louisiana...Attended Redemptorist High School in Baton Rouge... Played football and basketball, and ran track...Was a three–time letter winner in football and basketball and a two–time letter winner in track...Served as captain of the football team in senior year... Earned first–team All–District honours and was selected as the All–Metro MVP...Son of Diary Rogers.





JALEN SAUNDERS

WIDE RECEIVER/KICK RETURNER

HEIGHT: 5-9 | WEIGHT: 171 | CFL/TICATS: 1/1 | INTERNATIONAL BORN: September 30, 1992 in Elk Grove, CA | COLLEGE: Oklahoma



ACQUIRED

Signed as a free agent on May 23, 2017.

CAREER

2016 Did not play.

2015 Traded from the National Football League's New Orleans Saints to the New England Patriots on September 1... Released by New England on September 5...Added to the Chicago Bears practice roster on September 7... Released by Chicago on October 6... Suspended four games on November 11... Suspended 10 games on December 11.

2014 Selected by the New York Jets in the fourth round, 104th overall, in the 2014 NFL Draft...Signed by the Jets on May 16...Played in three regular season games for New York...Registered six punt returns for 26 yards...Released by the team on September 29...Added to the Arizona Cardinals practice roster on October 1...Released by Arizona on

Ocotber 25...Added to the Seattle Seahawks practice roster on November 4...Signed as a free agent by the New Orleans Saints November 19...Appeared in six games for the Saints...

COLLEGE / PERSONAL

COLLEGE Played two seasons at Fresno State (2010–11)... Played in 26 games, starting nine times, for the Bulldogs... Registered 80 receptions for 1,527 yards and 15 touchdowns... Added six punt returns for 69 yards...Transferred to the University of Oklahoma and played two seasons for the Sooners (2012–13)...Played in 22 games, starting 21 times, recording 123 receptions for 1,558 yards and 11 touchdowns...Added 25 punt returns for 396 yards and three touchdowns.

PERSONAL Attended Pleasant Grove High School in Elk Grove, California...Played football and ran track in high school...Named the Delta River League All-Purpose Player of the Year...Son of Walter and Yolanda Saunders...Majored in Multidisciplinary Studies at Oklahoma.



JACOB SCARFONE WIDE RECEIVER

HEIGHT: 6-1 | WEIGHT: 204 | CFL/TICATS: 1/1 | NATIONAL BORN: April 10, 1994 in London, ON | COLLEGE: Guelph



ACQUIRED

Selected by the Hamilton Tiger—Cats in the sixth round, 47th overall. in the 2017 CFL Draft.

COLLEGE / PERSONAL

COLLEGE Spent four years at Guelph University (2013–16)... Appeared in 19 career collegiate games for the Gryphons... Missed the entire 2016 season due to injury...Registered 65 receptions for 1,060 yards and 11 touchdowns over three seasons...Led the Gryphons in receiving in 2015, recording 57 receptions for 940 yards and 10 touchdowns. PERSONAL Born in London, Ontario...Majored in Economics and Finance at Guelph University...Attended St. Thomas Aquinas High School in London, Ontario.



HEIGHT: 6-4 | WEIGHT: 312 | CFL/TICATS: 1/1 | NATIONAL BORN: December 1, 1992 in Manning, AB | COLLEGE: Calgary



ACQUIRED

Selected by the Hamilton Tiger–Cats in the second round, 13th overall, in the 2017 CFL Draft.

COLLEGE / PERSONAL

COLLEGE Played four seasons at the University of Calgary (2013–16)...Started 31 games over his four-year collegiate career with the Dinos...Named a Canada West All-Star twice (2014, 2015)...Received U Sports First Team All-Canadian honours in 2015...Played in the CIS East West Bowl in 2016... Won the Hardy Cup (Canada West Championship) and Mitchell Bowl twice (2013, 2016).

PERSONAL Born Braden Mitchell Schram in Manning, Alberta...Son of Byron and Kelly...Attended Paul Rowe Junior Senior High School in Manning, Alberta...Played for the Peace River Pioneers before attending the University of Calgary... Majored in Sociology at the University of Calgary.



JORDAN SWINDLE OFFENSIVE LINE

HEIGHT: 6-7 | WEIGHT: 299 | CFL/TICATS: 1/1 | INTERNATIONAL BORN: March 16, 1994 in Jacksonville, FL | COLLEGE: Kentucky



ACQUIRED

Signed as a free agent on April 25, 2017.

CAREER

2016 Signed as an undrafted free agent by the National Football League's St. Louis Rams on May 6...Attended training camp and was released by the Rams on August 29.

COLLEGE / PERSONAL

COLLEGE Played four seasons at the University of Kentucky (2012–15)...Three–year starter for the Wildcats – two at right tackle 2013–14, one at left tackle (2015)...Member of the SEC Academic Honour Roll in 2013. 2014 and 2015.

PERSONAL Born in Jacksonville, Florida...Attended Creekside High School in St. Johns, Florida...Played football and lacrosse, and participated in shot put and discus throw for the track and field team in high school... Earned Second Team All–State honours as a senior...Majored in Kinesiology at the University of Kentucky.



SEAN THOMAS-ERLINGTON RUNNING BACK

HEIGHT: 5-9 | WEIGHT: 217 | CFL/TICATS: 1/1 | NATIONAL BORN: July 28, 1992 in Montreal, QC | COLLEGE: Montreal



ACOUIRED

Selected by the Hamilton Tiger-Cats in the eighth round, 66th overall, in the 2017 CFL Draft.

COLLEGE / PERSONAL

COLLEGE Played four seasons at the University of Montreal (2013-16)...Appeared in 28 career collegiate games for the Carabins...Registered 253 carries for 1,405 yards and 16 touchdowns... Won Vanier Cup in 2014... Ranked first in RSEQ rushing touchdowns with five in 2015...Named a RSEQ All-Star in 2015...Played in the CIS East West Bowl in 2016 and was named East Team Offensive MVP...Won the Dunsmore Cup (RSEQ Championship) with the Carabins twice (2014, 2015).

PERSONAL Attended high school at Collège Letendre in Laval, Quebec...Majored in Physical Education at the University of Montreal.



JUSTIN VAUGHN **DEFENSIVE TACKLE**

HEIGHT: 6-5 | WEIGHT: 285 | CFL/TICATS: 1/1 | NATIONAL BORN: June 3, 1994 in Hamilton, ON | COLLEGE: Fordham



ACCULIRED

Selected by the Hamilton Tiger-Cats in the fifth round, 38th overall, in the 2017 CFL Draft.

COLLEGE | PERSONAL

COLLEGE Played four seasons at Fordham University (2013— 16)...Appeared in 41 career collegiate games, starting 23 times, for the Rams...Registered 82 tackles, 21 tackles for loss, 7.5 sacks and one pass defended...Earned First Team All-Patriot League Honours and was named Fordham's defensive player of the year in 2016...Also named to the Football Championship Subdivision (FCS) All-Star team in 2016.

PERSONAL Born in Hamilton, Ontario...Son of Mike and Katie Vaughn...Has two younger brothers, Myles and Quincy... Attended Sir Allen MacNab Secondary School in Hamilton, where he served as the captain of the football team...Also attended Niagara Academy Prep School (2012-13)...Ranked as a top-100 player in Ontario...Majored in Sociology at Fordham University.



2016 1 REVIEW

TICATS.CA



HAMILTON TIGERCATS @TICATS





HAMILTONTIGERCATS



JUNE 23, 2016 AT BMO FIELD | HAMILTON 42 VS TORONTO 20 | ATT: 24,812



| GAME #1 | 1 | 2 | 3 | 4 | FINAL |
|----------|----|---|----|----|-------|
| HAMILTON | 12 | 6 | 14 | 10 | 42 |
| TORONTO | 0 | 6 | 14 | 0 | 20 |

| Q | TIME | TM | | S | CORING PLAY | C-1/C-2 | HAM | TOR |
|---|-------|-----|-----|---------------|-----------------------------|------------|-----|-----|
| 1 | 5:03 | HAM | SFT | Team | Hajrullahu Team Loss | | 2 | 0 |
| | 6:06 | HAM | TD | 83 Fantuz | 39-yard pass (Masoli) | Maher | 9 | 0 |
| | 10:33 | HAM | FG | 6 Maher | 39 yards | | 12 | 0 |
| 2 | 2:56 | HAM | FG | 6 Maher | 38 yards | | 15 | 0 |
| | 6:20 | HAM | FG | 6 Maher | 50 yards | | 18 | 0 |
| | 11:40 | TOR | FG | 70 Hajrullahu | 40 yards | | 18 | 3 |
| | 15:00 | TOR | FG | 70 Hajrullahu | 51 yards | | 18 | 6 |
| 3 | 1:09 | HAM | TD | 21 Lawrence | 37-yard interception return | Maher | 25 | 6 |
| | 9:40 | TOR | TD | 21 Hazelton | 1-yard pass (Ray) | Hajrullahu | 25 | 13 |
| | 10:26 | TOR | TD | 21 Hazelton | 10-yard pass (Ray) | Hajrullahu | 25 | 20 |
| | 14:28 | HAM | TD | 16 Banks | 19-yard pass (Masoli) | Maher | 32 | 20 |
| 4 | 7:29 | HAM | TD | 2 Owens | 30-yard pass (Masoli) | Maher | 39 | 20 |
| | 13:45 | HAM | FG | 6 Maher | 33 yards | | 42 | 20 |

| TEAM STATISTICS | HAM | TOR |
|-------------------|--------|-------|
| First downs | 20 | 18 |
| Rushing yards-att | 61-15 | 1-7 |
| Passing yards | 318 | 295 |
| Team losses | 23 | 38 |
| Net offence | 356 | 258 |
| Touchdowns | 4 | 2 |
| Time of Poss'n | 31:38 | 28:22 |
| Pass att/comp | 37-27 | 38-27 |
| Completion % | 73% | 71% |
| Turnovers | l | 4 |
| Fumbles/lost | 1-1 | 2-2 |
| Interceptions | 0 | 1 |
| T/O on downs | 0 | 1 |
| Penalties/yards | 13-133 | 8-60 |
| Sacks Allowed | 2 | 6 |
| C-1 att/good | 4-4 | 2-2 |
| FG att/good | 4-4 | 2-2 |
| Punt ret/yds | 6-76 | 5-40 |
| Kickoff ret/yds | 5-128 | 5-93 |

| | | INDIVIDUAL STATISTICS |
|-----------|-----|--|
| Rushing | HAM | Gable 11-48, Masoli 3-10, Owens 1-3 |
| | TOR | Fajardo 2-2, Whitaker 3-2, Shaw 1-(-4) |
| Receiving | HAM | Fantuz 7-99-1, Tasker 8-81, Owens 6-67-1, |
| _ | | Banks 4-50-1, Watt 1-16, Toliver 1-5 |
| | TOR | Shaw 7-109, Hazelton 7-61-2, Gurley 5-59, |
| | | Miles 4-37, Whitaker 3-26, Durie 1-3 |
| Passing | HAM | Masoli 27-37-318, 3 TD |
| | TOR | Ray 26-36-282, 2 TD, 1 INT; Kilgore 1-2-13 |

GAME RECAP WEEK 2

JULY 1, 2016 AT TIM HORTONS FIELD | HAMILTON 3 VS BC 28 | ATT: 24,123



| GAME #2 | 1 | 2 | 3 | 4 | FINAL |
|----------|---|---|----|----|-------|
| HAMILTON | 2 | 0 | 1 | 0 | 3 |
| BC | Д | 3 | 11 | 10 | 28 |

TEAM STATISTICS HAM

First downs

BC 22

| 0 | TIME | TM | | SCO | RING PLAY | C-1/C-2 | HAM | BC |
|---|-------|-----|-----|--------------------|---------------------------|---------|-----|----|
| 1 | 4:26 | HAM | \$1 | 6 Maher | 37-yard missed field goal | | l | 0 |
| | 7:44 | BC | \$1 | 3 Leone | 36-yard missed field goal | | l | 1 |
| | 9:14 | BC | FG | 3 Leone | 44 yards | | 1 | 4 |
| | 10:57 | HAM | \$1 | 6 Maher | 89-yard punt single | | 2 | 4 |
| 2 | 5:45 | BC | FG | 3 Leone | 34-yard missed field goal | | 2 | 5 |
| | 10:50 | BC | SFT | Team | Maher concedes safety | | 2 | 7 |
| 3 | 3:41 | BC | FG | 3 Leone | 31 yards | | 2 | 10 |
| | 6:51 | BC | TD | 35 Murray-Lawrence | e 2-yard run | Leone | 2 | 17 |
| | 7:22 | BC | \$1 | 3 Leone | 85-yard kickoff single | | 2 | 18 |
| | 13:27 | HAM | \$1 | 6 Maher | 41-yard missed field goal | | 3 | 18 |
| 4 | 7:38 | BC | TD | 84 Arceneaux | 16-yard pass (Jennings) | Leone | 3 | 25 |
| | 12:11 | BC | FG | 3 Leone | 21 yards | | 3 | 28 |

| Rushing yards-att | 49-8 | 127-29 |
|-------------------|--------|--------|
| Passing yards | 248 | 228 |
| Team losses | 37 | 22 |
| Net offence | 260 | 333 |
| Touchdowns | 0 | 2 |
| Time of Poss'n | 24:07 | 35:53 |
| Pass att/comp | 39-26 | 27-16 |
| Completion % | 67% | 59% |
| Turnovers | 4 | 2 |
| Fumbles/lost | 3-2 | 3-2 |
| Interceptions | 2 | 0 |
| T/O on downs | 0 | 0 |
| Penalties/yards | 13-105 | 7-40 |
| Sacks Allowed | 4 | l |
| C-1 att/good | 0-0 | 2-2 |
| FG att/good | 3-0 | 5-3 |
| Punt ret/yds | 4-14 | 4-81 |
| Kickoff ret/yds | 3-51 | 2-55 |
| | | |

| INDIVIDUAL STATISTICS | | |
|-----------------------|-----|---|
| Rushing | HAM | Gable 7-48, Masoli 1-1 |
| | BC | Johnson 12-76, Murray-Lawrence 13-39-1, Jennings 3-12 |
| Receiving | HAM | Tasker 7-70, Owens 6-69, Fantuz 7-57, |
| | | Underwood 3-46, Banks 1-3, Gable 2-3 |
| | BC | Gore 4-116, Arceneaux 6-46-1, Moore 3-44, |
| | | Burnham 2-21, Johnson 1-1 |
| Passing | HAM | Masoli 26-39-248, 2 INT |
| | BC | Jennings 16-27 228, 1 TD |



GAME RECAP WEEK 3



| GAME #3 | 1 | 2 | 3 | 4 | FINAL |
|----------|---|----|----|---|-------|
| HAMILTON | 7 | 3 | 14 | 0 | 24 |
| WINNIPEG | 4 | 18 | 6 | 0 | 28 |

| 0 | TIME | TM | | | SCORING PLAY | C-1/C-2 | HAM | WPG |
|---|-------|-----|-----|------------|-----------------------------|---------|-----|-----|
| 1 | 0:01 | WPG | Sl | 9 Medlock | 90-yard kickoff single | | 0 | l |
| | 2:40 | HAM | TD | 16 Banks | 120-yard missed FG return | Maher | 7 | 1 |
| | 9:17 | WPG | FG | 9 Medlock | 25 yards | | 7 | 4 |
| 2 | 7:12 | WPG | FG | 9 Medlock | 18 yards | | 7 | 7 |
| | 12:50 | WPG | \$1 | 9 Medlock | 50-yard field goal miss | | 7 | 8 |
| | 13:06 | WPG | TD | 31 Leggett | 50-yard interception return | Medlock | 7 | 15 |
| | 14:13 | WPG | TD | 12 Smith | 8-yard pass (Willy) | Medlock | 7 | 22 |
| | 15:00 | HAM | FG | 6 Maher | 48 yards | | 10 | 22 |
| 3 | 2:52 | HAM | TD | 83 Fantuz | 7-yard pass (Masoli) | Maher | 17 | 22 |
| | 8:01 | WPG | FG | 9 Medlock | 38 yards | | 17 | 25 |
| | 11:29 | HAM | TD | 2 Owens | 34-yard pass (Masoli) | Maher | 24 | 25 |
| | 14:55 | WPG | FG | 9 Medlock | 46 yards | | 24 | 28 |

| | | INDIVIDUAL STATISTICS |
|-----------|-----|---|
| Rushing | HAM | Gable 7-30, Masoli 3-13, Banks 1-1 |
| | WPG | Harris 13-63, Willy 2-2, Smith 2-(-3) |
| Receiving | HAM | Owens 5-92-1, Tasker 8-91, Fantuz 7-89-1, |
| | | Banks 3-41, Underwood 4-40, Gable 1-12, Woodson 1-2 |
| | WPG | Davis 8-74, Adams 4-68, Smith 7-44-1, |
| | | Harris 6-41, Dressler 4-36, Kohlert 2-16 |
| Passing | HAM | Masoli 29-39-367, 2 TD, 2 INT |
| | WPG | Willy 32-42-279, 1 TD |
| | | |

| HAM | WPG |
|--------|--|
| 22 | 26 |
| 44-11 | 62-17 |
| 367 | 279 |
| 25 | 22 |
| 386 | 319 |
| 3 | 2 |
| 26:27 | 33:33 |
| 39-29 | 42-32 |
| 74% | 76% |
| 6 | 2 |
| 4-4 | 3-2 |
| 2 | 0 |
| 0 | 0 |
| 9-79 | 10-80 |
| 4 | 2 |
| 3-3 | 2-2 |
| 1-1 | 6-4 |
| 1-(-8) | 4-54 |
| 4-122 | 4-79 |
| | 22 44-11 367 25 386 3 26:27 39-29 74% 6 4-4 2 0 9-79 4 3-3 1-1 1-(-8) |

GAME RECAP **WEEK 4**

JULY 15, 2016 PERCIVAL MOLSON MEMORIAL STADIUM | HAMILTON 31 VS MONTREAL 7 | ATT: 20,098



| | GAME #4 | 1 | 2 | 3 | 4 | FINAL |
|---|----------|---|---|----|----|-------|
| Ī | HAMILTON | 0 | 5 | 14 | 12 | 31 |
| | MONTRFAI | 3 | 1 | 3 | N | 7 |

| Q | TIME | TM | | SCORING PLAY | | C-1/C-2 | HAM | MTL |
|---|-------|-----|-----|--------------|---------------------------|---------|-----|-----|
| l | 10:57 | MTL | FG | 14 Bede | 43 yards | | 0 | 3 |
| 2 | 10:50 | MTL | \$1 | 14 Bede | 43-yard missed field goal | | 0 | 4 |
| | 14:30 | HAM | SFT | Team | Bede concedes safety | | 2 | 4 |
| | 15:00 | HAM | FG | 6 Maher | 56 yards | | 5 | 4 |
| | 3:47 | HAM | TD | 16 Banks | 86-yard punt return | Maher | 12 | 4 |
| | 9:44 | MTL | FG | 14 Bede | 36 yards | | 12 | 7 |
| | 12:10 | HAM | TD | 32 Gable | 9-yard rush | Maher | 19 | 7 |
| 4 | 1:46 | HAM | FG | 6 Maher | 40 yards | | 22 | 7 |
| | 7:28 | HAM | FG | 6 Maher | 10 yards | | 25 | 7 |
| | 11:04 | HAM | FG | 6 Maher | 41 yards | | 28 | 7 |
| | 13:07 | HAM | FG | 6 Maher | 43 yards | | 31 | 7 |
| | | | | | | | | |

| | | INDIVIDUAL STATISTICS |
|-----------|-----|---|
| Rushing | HAM | Gable 17-61-1, Masoli 1-8, Tasker 1-8, Woodson 1-4, Mathews 2-3 |
| | MTL | Rutley 10-29, Adams Jr. 4-18, Cato 4-17 |
| Receiving | HAM | Underwood 4-68, Owens 5-52, Gable 4-37, Fantuz 2-18, |
| | | Banks 1-15, Watt 2-12, Tasker 1-6 |
| | MTL | Cunningham 6-63, Rutley 4-60, Carter 3-50, |
| | | Lewis 5-33, Giguere 3-24, Beaulieu 1-8 |
| Passing | HAM | Masoli 19-27-208, 1 INT |
| | MTL | Cato 18-25-203; Adams Jr. 4-9-35 |
| | | • |

| TEAM OTATIOTION | 11444 | MATE |
|-------------------|-------|-------|
| TEAM STATISTICS | HAM | MTL |
| First downs | 17 | 17 |
| Rushing yards-att | 84-22 | 64-18 |
| Passing yards | 208 | 238 |
| Team losses | 25 | 63 |
| Net offence | 267 | 239 |
| Touchdowns | 2 | 0 |
| Time of Poss'n | 26:41 | 33:19 |
| Pass att/comp | 27-19 | 34-2 |
| Completion % | 70% | 65% |
| Turnovers | 1 | 5 |
| Fumbles/lost | 0-0 | 3-2 |
| Interceptions | 1 | 0 |
| T/O on downs | 0 | 3 |
| Penalties/yards | 10-77 | 14-12 |
| Sacks Allowed | 3 | 8 |
| C-1 att/good | 2-2 | 0-0 |
| FG att/good | 5-5 | 3-2 |
| Punt ret/yds | 5-95 | 6-69 |
| Kickoff ret/yds | 4-95 | 4-89 |
| | | |





JULY 23, 2016 THE BRICK FIELD AT COMMONWEALTH STADIUM | HAMILTON 37 VS EDMONTON 31 | ATT: 32,083



| GAME #5 | 1 | 2 | 3 | 4 | FINAL |
|----------|----|----|----|----|-------|
| HAMILTON | 3 | 3 | 14 | 17 | 37 |
| EDMONTON | 10 | 14 | 7 | 0 | 31 |

| 0 | TIME | TM | | SCORING PLAY | | C-1/C-2 | HAM | EDM |
|---|-------|-----|----|--------------|-----------------------|-------------|-----|-----|
| 1 | 2:01 | HAM | FG | 6 Maher | 44 yards | | 3 | 0 |
| | 6:52 | EDM | TD | 18 Watson | 5-yard pass (Reilly) | Whyte | 3 | 7 |
| | 11:55 | EDM | FG | 6 Whyte | 42 yards | | 3 | 10 |
| 2 | 8:09 | EDM | TD | 87 Walker | 22-yard pass (Reilly) | Whyte | 3 | 17 |
| | 13:08 | EDM | TD | 30 White | 1-yard run | Whyte | 3 | 24 |
| | 14:56 | HAM | FG | 6 Maher | 17 yards | | 6 | 24 |
| 3 | 3:38 | EDM | TD | 4 Bowman | 10-yard pass (Reilly) | Whyte | 6 | 31 |
| | 6:32 | HAM | TD | 80 Toliver | 26-yard pass (Masoli) | Maher | 13 | 31 |
| | 11:31 | HAM | TD | 9 Mathews | 1-yard run | Maher | 20 | 31 |
| 4 | 1:19 | HAM | TD | 83 Fantuz | 23-yard pass (Masoli) | | 26 | 31 |
| | 5:11 | HAM | TD | 83 Fantuz | 6-yard pass (Masoli) | Owens (rec) | 34 | 31 |
| | 11:34 | HAM | FG | 6 Maher | 21 yards | | 37 | 31 |

| TEAM STATISTICS | HAM | EDM |
|-------------------|-------|-------|
| First downs | 23 | 30 |
| Rushing yards-att | 39-11 | 71-15 |
| Passing yards | 391 | 354 |
| Team losses | 7 | 31 |
| Net offence | 423 | 394 |
| Touchdowns | 4 | 4 |
| Time of Poss'n | 27:30 | 32:30 |
| Pass att/comp | 38-31 | 42-32 |
| Completion % | 82% | 76% |
| Turnovers | 0 | 1 |
| Fumbles/lost | 2-0 | 1-1 |
| Interceptions | 0 | 0 |
| T/O on downs | 0 | 0 |
| Penalties/yards | 5-50 | 10-96 |
| Sacks Allowed | 0 | 3 |
| C-1 att/good | 3-2 | 4-4 |
| FG att/good | 3-3 | 1-1 |
| Punt ret/yds | 5-62 | 2-30 |
| Kickoff ret/yds | 5-113 | 5-116 |

| INDIVIDUAL STATISTICS | | | | | |
|-----------------------|-----|--|--|--|--|
| Rushing | HAM | Gable 8-35, Mathews 2-2-1, Masoli 1-2 | | | |
| | EDM | White 8-30-1, Reilly 5-24, Lynch 1-11, McCarty 1-6 | | | |
| Receiving | HAM | Tasker 11-146, Fantuz 6-80-2, Banks 3-64, | | | |
| | | Owens 5-51, Toliver 4-37-1, Gable 1-7, Watt 1-6 | | | |
| | EDM | Walker 12-140-1, Bowman 9-111-1, Watson 4-35, | | | |
| | | Getzlaf 2-31, White 4-26, Adjei 1-11 | | | |
| Passing | HAM | Masoli 31-38-391, 3 TD | | | |
| | EDM | Reilly 32-42-354, 3 TD | | | |

GAME RECAP WEEK 7

AUGUST 3, 2016 INVESTORS GROUP FIELD | HAMILTON 11 VS WINNIPEG 37 | ATT: 24,041



| GAME #6 | 1 | 2 | 3 | 4 | FINAL |
|----------|----|----|---|---|-------|
| HAMILTON | 0 | 0 | 8 | 3 | 11 |
| WINNIPEG | 21 | 13 | 0 | 3 | 37 |

| 0 | TIME | TM | | SCORING PLAY | | C-1/C-2 | HAM | WPG |
|---|-------|-----|----|--------------|-----------------------------|--------------|-----|-----|
| 1 | 1:47 | WPG | TD | 17 Roberts | 19-yard interception return | Medlock | 0 | 7 |
| | 3:36 | WPG | TD | 89 Denmark | 12-yard pass (Nichols) | Medlock | 0 | 14 |
| | 10:03 | WPG | TD | 19 Mayo | 13-yard pass (Nichols) | Medlock | 0 | 21 |
| 2 | 5:59 | WPG | TD | 33 Harris | 3-yard run | Medlock | 0 | 28 |
| | 9:58 | WPG | FG | 9 Medlock | 16 yards | | 0 | 31 |
| | 12:58 | WPG | FG | 9 Medlock | 31 yards | | 0 | 34 |
| 3 | 7:31 | HAM | TD | 9 Mathews | 1-yard run | Fantuz (rec) | 8 | 34 |
| 4 | 3:28 | HAM | FG | 6 Maher | 45 yards | | 11 | 34 |
| | 12:12 | WPG | FG | 9 Medlock | 19 yards | | 11 | 34 |

| INDIVIDUAL STATISTICS | | | | | | |
|--|---|---|--|--|--|--|
| Rushing HAM Gable 5-31, Tasker 1-12, Mathews 4-9-1 | | | | | | |
| | WPG | Harris 18-49-1, Nichols 3-10 | | | | |
| Receiving | Receiving HAM Tolvier 7-120, Fantuz 7-60, Owens 4 | | | | | |
| | | Gable 2-39, Tasker 3-36, Watt 3-24, Banks 1-11 | | | | |
| | WPG | Mayo 7-84-1, Denmark 7-69-1, Adams 2-37, Feoli Gudino 2-16, | | | | |
| | | Kohlert 1-16, Davis 1-14, Normand 1-11, Harris 2-(-1) | | | | |
| Passing HAM Masoli 27-46-335, 3 IN | | Masoli 27-46-335, 3 INT | | | | |
| | WPG | Nichols 23-31-246, 2 TD | | | | |

| TEAM STATISTICS | HAM | WPG |
|-------------------|-------|-------|
| First downs | 24 | 19 |
| Rushing yards-att | 52-10 | 59-21 |
| Passing yards | 335 | 246 |
| Team losses | 29 | 16 |
| Net offence | 358 | 289 |
| Touchdowns | l | 4 |
| Time of Poss'n | 27:53 | 32:07 |
| Pass att/comp | 46-27 | 31-23 |
| Completion % | 59% | 74% |
| Turnovers | 6 | 0 |
| Fumbles/lost | 3-2 | 0-0 |
| Interceptions | 3 | 0 |
| T/O on downs | l | 0 |
| Penalties/yards | 9-91 | 6-66 |
| Sacks Allowed | 4 | 2 |
| C-1 att/good | 0-0 | 4-4 |
| FG att/good | 1-1 | 3-3 |
| Punt ret/yds | 5-19 | 7-134 |
| Kickoff ret/yds | 7-176 | 1-25 |
| | | |



HAMILTON'S BYE WEEKS WERE 6 AND 16 IN 2016.

GAME RECAP

WEEK 8



| GAME #7 | 1 | 2 | 3 | 4 | FINAL |
|----------|----|----|----|----|-------|
| HAMILTON | 6 | 6 | 10 | 16 | 38 |
| B.C. | 16 | 16 | 3 | 10 | 45 |

| 0 | TIME | TM | | 5 | SCORING PLAY | C-1/C-2 | HAM | BC |
|---|-------|-----|-----|--------------|-------------------------|---------------|-----|----|
| 1 | 1:41 | BC | TD | 16 Burnham | 38-yard pass (Jennings) | Johnson (run) | 0 | 8 |
| | 5:05 | HAM | FG | 6 Maher | 27 yards | | 3 | 8 |
| | 9:57 | HAM | FG | 6 Maher | 54 yards | | 6 | 8 |
| | 12:05 | BC | \$1 | 3 Leone | 78-yard punt single | | 6 | 9 |
| | 15:00 | BC | TD | 24 Johnson | 6-yard run | Leone | 6 | 16 |
| 2 | 2:07 | BC | SFT | Team | Maher concedes safety | | 6 | 18 |
| | 3:51 | BC | TD | 84 Arceneaux | 35-yard pass (Jennings) | Leone | 6 | 25 |
| | 7:45 | HAM | TD | 8 Masoli | 1-yard run | | 12 | 25 |
| | 12:41 | BC | TD | 24 Johnson | 1-yard fumble recovery | Leone | 12 | 32 |
| 3 | 6:11 | HAM | TD | 17 Tasker | 6-yard pass (Collaros) | Maher | 19 | 32 |
| | 7:48 | BC | \$1 | 3 Leone | 76-yard punt single | | 19 | 33 |
| | 10:23 | HAM | FG | 6 Maher | 42 yards | | 22 | 33 |
| | 13:24 | BC | SFT | Team | Maher concedes safety | | 22 | 35 |
| 4 | 2:03 | BC | FG | 3 Leone | 27 yards | | 22 | 38 |
| | 6:10 | HAM | TD | 80 Toliver | 31-yard pass (Collaros) | Fantuz (rec) | 30 | 38 |
| | 11:27 | HAM | TD | 16 Banks | 126-yard miss FG return | Tasker (rec) | 38 | 38 |
| | 13:37 | BC | TD | 84 Arceneaux | 30-yard pass (Jennings) | Leone | 38 | 45 |

| | INDIVIDUAL STATISTICS | | | | | | |
|--|--|---|--|--|--|--|--|
| Rushing HAM Gable 6–15, Collaros 2–13, Langa 1–10, Banks 1–2, Masoli 2–2 | | | | | | | |
| BC Johnson 15-62, Jennings 3-24, Murray-Lawrence 1-1 | | | | | | | |
| Receiving | Receiving HAM Owens 4-95, Tasker 8-86-1, Gable 5-68, | | | | | | |
| | | Toliver 3-58-1, Fantuz 4-24 | | | | | |
| | BC | Arceneaux 5-105-2, Burnham 2-71-1, Gore 6-63, Boldewijn 3-32, | | | | | |
| | | lannuzzi 2–18, Rainey 1–9, Lumbala 1–8 | | | | | |
| Passing | Passing HAM Collaros 24-40-331, 2 TD 1 INT | | | | | | |
| | BC | Jennings 20-32-306, 3 TD, 1 INT | | | | | |
| | | · | | | | | |

| TEAM STATISTICS | HAM | BC |
|-------------------|-------|-------|
| First downs | 17 | 22 |
| Rushing yards-att | 42-12 | 87-19 |
| Passing yards | 331 | 306 |
| Team losses | 74 | 10 |
| Net offence | 299 | 383 |
| Touchdowns | 4 | 5 |
| Time of Poss'n | 32:16 | 27:44 |
| Pass att/comp | 40-24 | 32-20 |
| Completion % | 60% | 63% |
| Turnovers | 3 | l |
| Fumbles/lost | 1-1 | 1-0 |
| Interceptions | l | l |
| T/O on downs | l | 0 |
| Penalties/yards | 9-70 | 9-92 |
| Sacks Allowed | 5 | l |
| C-1 att/good | 1-1 | 4-4 |
| FG att/good | 3-3 | 2-1 |
| Punt ret/yds | 4-41 | 3-56 |
| Kickoff ret/yds | 7-127 | 8-159 |

GAME RECAP WEEK 9

AUGUST 20, 2016 TIM HORTONS FIELD | HAMILTON 53 VS SASKATCHEWAN 7 | ATT: 24,166



| GAME #8 | 1 | 2 | 3 | 4 | FINAL |
|--------------|----|----|---|----|-------|
| HAMILTON | 13 | 14 | 7 | 19 | 53 |
| SASKATCHEWAN | 0 | 4 | 3 | 0 | 7 |

| Q | TIME | TM | | SCORING PLAY | | C-1/C-2 | HAM | SSK |
|---|-------|-----|-----|--------------|-------------------------|---------|-----|-----|
| 1 | 5:03 | HAM | FG | 6 Maher | 22 yards | | 3 | 0 |
| | 9:31 | HAM | TD | 83 Fantuz | 37-yard pass (Collaros) | Maher | 10 | 0 |
| | 14:05 | HAM | FG | 6 Maher | 12 yards | | 13 | 0 |
| 2 | 2:20 | HAM | TD | 16 Banks | 58-yard pass (Collaros) | Maher | 20 | 0 |
| | 7:55 | SSK | FG | 21 Crapigna | 43 yards | | 20 | 3 |
| | 12:01 | SSK | \$1 | 18 Bartel | 52-yard punt single | | 20 | 4 |
| | 14:57 | HAM | TD | 2 Owens | 5-yard pass (Collaros) | Maher | 27 | 4 |
| 3 | 2:43 | SSK | FG | 21 Crapigna | 24 yards | | 27 | 7 |
| | 5:46 | HAM | TD | 80 Toliver | 47-yard pass (Collaros) | Maher | 34 | 7 |
| 4 | 0:16 | HAM | TD | 2 Owens | 13-yard pass (Collaros) | Maher | 41 | 7 |
| | 5:58 | HAM | SFT | Team | Bartel concedes safety | | 43 | 7 |
| | 10:50 | HAM | FG | 6 Maher | 16 yards | | 46 | 7 |
| | 14:14 | HAM | TD | 17 Tasker | 1-yard pass (Masoli) | Maher | 53 | 7 |

| ı | INDIVIDUAL STATISTICS | | | | | | |
|---|-----------------------|-----|--|--|--|--|--|
| | Rushing | HAM | Gable 8-31, Woodson 5-27, Masoli 3-20, Timmis 3-6, Banks 1-4 | | | | |
| | | SSK | Ford 3-24, Durant 4-19, Lawrence 2-3, Bridge 1-2 | | | | |
| I | Receiving | HAM | Toliver 5-139-1, Fantuz 4-77-1, Banks 3-67-1, Owens 4-58-2, | | | | |
| ı | | | Tasker 5-38-1, Gable 4-35, Watt 1-7 | | | | |
| I | | SSK | Holley 5-80, Roosevelt 4-61, Bagg 3-28, Ford 3-20, | | | | |
| | | | Lawrence 2-19, Chambers 2-16, Moore 1-13, Collins 1-11 | | | | |
| ١ | Passing | HAM | Collaros 23-30-381, 5 TD; Masoli 3-5-40, 1 TD | | | | |
| | | SSK | Durant 18-28-235, 4 INT; Gale 3-5-13, 1 INT | | | | |
| • | | | | | | | |

| TEAM STATISTICS | HAM | SSK |
|-------------------|-------|--------|
| First downs | 25 | 15 |
| Rushing yards-att | 88-20 | 48-10 |
| Passing yards | 421 | 248 |
| Team losses | 2 | 53 |
| Net offence | 507 | 243 |
| Touchdowns | 6 | 0 |
| Time of Poss'n | 34:07 | 25:53 |
| Pass att/comp | 35-26 | 33-21 |
| Completion % | 74% | 64% |
| Turnovers | l | 7 |
| Fumbles/lost | 0-0 | 2-1 |
| Interceptions | 0 | 5 |
| T/O on downs | l | l |
| Penalties/yards | 9-72 | 13-100 |
| Sacks Allowed | l | 4 |
| C-1 att/good | 6-6 | 0-0 |
| FG att/good | 3-3 | 2-2 |
| Punt ret/yds | 4-20 | 4-25 |
| Kickoff ret/yds | 1-19 | 7-158 |
| | | |



FIRST YEAR PLAYERS



AUGUST 28, 2016 MCMAHON STADIUM | HAMILTON 24 VS CALGARY 30 | ATT: 26,271



| GAME #9 | 1 | 2 | 3 | 4 | FINAL |
|----------|----|---|---|----|-------|
| HAMILTON | 7 | 0 | 3 | 14 | 24 |
| CALGARY | 10 | 6 | 0 | 14 | 30 |

| | | | | | | h-1 | | | |
|----|---------|-----|----|---------------|-----------------------------|---------------|-------|-----|-----------------|
| 0 | TIME | TM | | SC | ORING PLAY | C-1/C-2 | HAM | CGY | TEAM STATISTI |
| 1 | 7:46 | CGY | FG | 30 Paredes | 13 yards | | 0 | 3 | First downs |
| | 14:36 | HAM | TD | 80 Toliver | 21-yard pass (Collaros) | Maher | 7 | 3 | Rushing yards-a |
| | 15:00 | CGY | TD | 89 Daniels | 76-yard pass (Mitchell) | Paredes | 7 | 10 | Passing yards |
| 2 | 12:17 | CGY | FG | 30 Paredes | 17 yards | | 7 | 13 | Team losses |
| | 13:44 | CGY | FG | 30 Paredes | 41 yards | | 7 | 16 | Net offence |
| 3 | 4:06 | HAM | FG | 6 Maher | 47 yards | | 10 | 16 | Touchdowns |
| 4 | 0:08 | CGY | TD | 33 Messam | 2-yard run | Grant (rec) | 10 | 24 | Time of Poss'r |
| | 5:30 | CGY | FG | 30 Paredes | 14 yards | | 10 | 27 | Pass att/comp |
| | 10:41 | HAM | TD | 80 Toliver | 26-yard pass (Collaros) | | 16 | 27 | Completion % |
| | 14:13 | HAM | TD | 17 Tasker | 5-yard pass (Collaros) | Tasker (rec) | | 27 | Turnovers |
| | 14:28 | CGY | FG | 30 Paredes | 45 yards | | 24 | 30 | Fumbles/lost |
| | | | | INDIVIDI | IAL OTATIOTION | | | | |
| | | | | | JAL STATISTICS | | | | Interceptions |
| R | ushing | HAM | | Gable 4- | 25, Collaros 2-14, Masoli 5 | i-10, Banks 1 | -5 | | T/O on downs |
| | | CGY | | Mess | Penalties/yard | | | | |
| Re | ceiving | HAM | | Toliver 9-183 | Sacks Allowed | | | | |
| | | | | | Coates 2-23, Watt 1-7, Gal | | | | C-1 att/good |
| | | CGY | | Daniels 5-1 | 108-1, Grant 6-46, Parker 3 | -46, Durant | 4-45, | | book tte 33 |

Messam 5-44, McDaniel 2-33, Power 1-2, Harrison 1-(-1)

Collaros 34-53-439, 3 TD

Mitchell 27-37-323, 1 TD

| TEAM STATISTICS | HAM | CGY |
|-------------------|--------|-------|
| First downs | 26 | 19 |
| Rushing yards-att | 54-12 | 52-16 |
| Passing yards | 439 | 323 |
| Team losses | 12 | 3 |
| Net offence | 481 | 372 |
| Touchdowns | 3 | 2 |
| Time of Poss'n | 32:36 | 27:24 |
| Pass att/comp | 53-34 | 37-27 |
| Completion % | 64% | 73% |
| Turnovers | 1 | 0 |
| Fumbles/lost | 4-0 | 0-0 |
| Interceptions | 0 | 0 |
| T/O on downs | l | 0 |
| Penalties/yards | 14-125 | 5-22 |
| Sacks Allowed | 0 | 0 |
| C-1 att/good | l-l | l-l |
| FG att/good | l-l | 5-5 |
| Punt ret/yds | 4-32 | 6-54 |
| Kickoff ret/yds | 5-106 | 3-63 |

GAME RECAP WEEK 11

Passing

HAM

CGY

SEPTEMBER 5, 2016 TIM HORTONS FIELD | HAMILTON 49 VS TORONTO 36 | ATT: 24,512

| A | |
|---|--|
| | |

| GAME #10 | 1 | 2 | 3 | 4 | FINAL |
|----------|----|----|----|----|-------|
| HAMILTON | 7 | 10 | 14 | 18 | 49 |
| TORONTO | 10 | 20 | 6 | 0 | 36 |

| 0 | TIME | TM | | SC | ORING PLAY | C-1/C-2 | HAM | TOR |
|---|-------|-----|----|---------------|-------------------------|--------------|-----|-----|
| 1 | 4:05 | HAM | TD | 8 Masoli | 2-yard run | Maher | 7 | 0 |
| | 8:01 | TOR | FG | 70 Hajrullahu | 42 yards | | 7 | 3 |
| | 11:51 | TOR | TD | 30 Gordon | 58-yard fumble recovery | Hajrullahu | 7 | 10 |
| 2 | 3:54 | TOR | FG | 70 Hajrullahu | 30 yards | | 7 | 13 |
| | 6:57 | TOR | TD | 81 Gurley | 12-yard pass (Ray) | Hajrullahu | 7 | 20 |
| | 10:51 | TOR | TD | 3 Whitaker | 6-yard pass (Ray) | Hajrullahu | 7 | 27 |
| | 12:32 | HAM | TD | 16 Banks | 3-yard pass (Collaros) | Maher | 14 | 27 |
| | 14:04 | TOR | FG | 70 Hajrullahu | 38 yards | | 14 | 30 |
| | 15:00 | HAM | FG | 6 Maher | 31 yards | | 17 | 30 |
| 3 | 4:20 | HAM | TD | 80 Tolvier | 2-yard pass (Collaros) | Maher | 24 | 30 |
| | 9:09 | TOR | TD | 81 Gurley | 27-yard pass (Ray) | | 24 | 36 |
| | 12:14 | HAM | TD | 17 Tasker | 39-yard pass (Collaros) | Maher | 31 | 36 |
| 4 | 5:50 | HAM | TD | 2 Owens | 10-yard pass (Collaros) | Fantuz (rec) | 39 | 36 |
| | 8:53 | HAM | TD | 20 Davis | 55-yard INT return | Maher | 46 | 36 |
| | 14:16 | HAM | FG | 6 Maher | 39 yards | | 49 | 36 |

| Rushing yards-att | 152-17 | 54-11 |
|-------------------|--------|-------|
| Passing yards | 359 | 386 |
| Team losses | 32 | 22 |
| Net offence | 479 | 418 |
| Touchdowns | 6 | 4 |
| Time of Poss'n | 29:22 | 30:38 |
| Pass att/comp | 35-28 | 41-31 |
| Completion % | 80% | 76% |
| Turnovers | 4 | 3 |
| Fumbles/lost | 3-2 | 0-0 |
| Interceptions | 1 | 2 |
| T/O on downs | 1 | 1 |
| Penalties/yards | 7-65 | 9-86 |
| Sacks Allowed | 2 | 3 |
| C-1 att/good | 5-5 | 3-3 |
| FG att/good | 2-2 | 3-3 |
| Punt ret/yds | 2-0 | 1-5 |
| Kickoff ret/yds | 7-156 | 8-189 |
| | | |

TEAM STATISTICS HAM TOR First downs

31 24

| | | INDIVIDUAL STATISTICS |
|-----------|-----|--|
| Rushing | HAM | Gable 12-135, Woodson 1-8, Masoli 3-7-1, Collaros 1-2 |
| | TOR | Whitaker 8-50, Lefevour 2-3, Durie 1-1 |
| Receiving | HAM | Tasker 5-122-1, Toliver 5-64-1, Owens 6-63-1, Fantuz 5-48, |
| | | Gable 3-28, Banks 2-17-1, Coates 1-13, Prime 1-4 |
| | TOR | Spencer 8-132, Shaw 5-90, Gurley 8-86-2, Whitaker 6-39-1, |
| | | Coombs 2-20, Dupuis 1-14, Cross 1-5 |
| Passing | HAM | Collaros 28-35-359, 4 TD, 1 INT |
| Cq. | TOR | Ray 31-41-386, 3 TD, 2 INT |

AWARDS & HONOURS

GAME RECAP

WEEK 12



| GAME #11 | 1 | 2 | 3 | 4 | FINAL |
|----------|----|----|----|---|-------|
| HAMILTON | 0 | 20 | 0 | 1 | 21 |
| TORONTO | 10 | 6 | 17 | 0 | 33 |

| 0 | TIME | TM | | SC | ORING PLAY | C-1/C-2 | HAM | TOR |
|---|-------|-----|-----|---------------|--------------------------|------------|-----|-----|
| 1 | 5:13 | TOR | TD | 81 Gurley | 15-yard pass (Lefevour) | Hajrullahu | 0 | 7 |
| | 11:50 | TOR | FG | 70 Hajrullahu | 36 yards | | 0 | 10 |
| 2 | 3:34 | TOR | FG | 70 Hajrullahu | 24 yards | | 0 | 13 |
| | 5:45 | HAM | TD | 80 Tolvier | 59-yard pass (Collaros) | Maher | 7 | 13 |
| | 10:49 | HAM | FG | 6 Maher | 51 yards | | 10 | 13 |
| | 12:02 | HAM | TD | 8 Masoli | 1-yard rush | Maher | 17 | 13 |
| | 13:40 | HAM | FG | 6 Maher | 23 yards | | 20 | 13 |
| | 15:00 | TOR | FG | 70 Hajrullahu | 16 yards | | 20 | 16 |
| 3 | 1:22 | TOR | TD | 3 Whitaker | 36-yard rush | Hajrullahu | 20 | 23 |
| | 4:21 | TOR | TD | 3 Whitaker | 6-yard rush | Hajrullahu | 20 | 30 |
| | 13:40 | TOR | FG | 70 Hajrullahu | 30 yards | | 20 | 33 |
| 4 | 5:25 | HAM | \$1 | 6 Maher | 48-yard missed FG single | | 21 | 33 |

| | INDIVIDUAL STATISTICS |
|-----|--|
| HAM | Gable 6-41, Masoli 3-11-1, Collaros 1-4 |
| TOR | Whitaker 12-75-2, Lefevour 10-39, Coombs 1-4 |
| HAM | Tolvier 5-111-1, Owens 7-101, Gable 2-33, Tasker 3-24, |
| | Banks 2-13, Fantuz 2-13, Coates 1-5 |
| TOR | Elliott 6-91, Gurley 3-67-1, Shaw 6-66, Spencer 6-61, |
| | Coombs 2-22, Whitaker 3-19, Dupuis 1-3 |
| HAM | Collaros 22-39-300, 1 TD, 2 INT |
| TOR | Lefevour 27-36-329, 1 TD, 2 INT |
| | TOR HAM TOR |

| HAM | TOR |
|--------|--|
| 17 | 26 |
| 56-10 | 118-23 |
| 300 | 329 |
| 21 | 6 |
| 335 | 441 |
| 2 | 3 |
| 23:01 | 36:59 |
| 39-22 | 36-27 |
| 56% | 75% |
| 4 | 2 |
| 2-2 | 1-0 |
| 2 | 2 |
| 0 | 0 |
| 13-114 | 9-90 |
| 1 | 3 |
| 2-2 | 3-3 |
| 3-2 | 4-4 |
| 5-66 | 5-14 |
| 4-72 | 3-56 |
| | 17 56-10 300 21 335 2 23:01 39-22 56% 4 2-2 2 0 13-114 1 2-2 3-2 5-66 |

GAME RECAP WEEK 13

SEPTEMBER 16, 2016 TIM HORTONS FIELD | HAMILTON 20 VS MONTREAL 17 | ATT: 23,612



| GAME #12 | 1 | 2 | 3 | 4 | FINAL |
|----------|---|---|---|---|-------|
| HAMILTON | 0 | 8 | 6 | 6 | 20 |
| MONTREAL | 8 | 1 | 0 | 8 | 17 |

| 0 | TIME | TM | | | SCORING PLAY | C-1/C-2 | HAM | MTL |
|---|-------|-----|-----|-----------|-----------------------------|---------|-----|-----|
| 1 | 9:18 | MTL | \$1 | 30 Fera | 33-yard missed FG single | | 0 | 1 |
| | 11:27 | MTL | TD | 89 Carter | 46-yard blocked punt return | Fera | 0 | 8 |
| 2 | 1:22 | MTL | 81 | 30 Fera | 51-yard punt single | | 0 | 9 |
| | 2:50 | HAM | \$1 | 6 Maher | 63-yard punt single | | l | 9 |
| | 10:16 | HAM | TD | 17 Tasker | 8-yard pass (Collaros) | Maher | 8 | 9 |
| 3 | 7:54 | HAM | FG | 6 Maher | 16 yards | | 11 | 9 |
| | 10:23 | HAM | FG | 6 Maher | 27 yards | | 14 | 9 |
| 4 | 2:06 | MTL | FG | 30 Fera | 49 yards | | 14 | 12 |
| | 5:02 | HAM | FG | 6 Maher | 51 yards | | 17 | 12 |
| | 9:05 | MTL | SFT | Team | Maher concedes safety | | 17 | 14 |
| | 11:36 | MTL | FG | 30 Fera | 40 yards | | 17 | 17 |
| | 15:00 | HAM | FG | 6 Maher | 10 yards | | 20 | 17 |
| | | | | | | | | |

| | | INDIVIDUAL STATISTICS |
|-----------|-----|--|
| Rushing | HAM | Scheuerman 16-79, Masoli 2-8, Collaros 1-6 |
| | MTL | Sutton 11-71, Gigure 1-9, Cato 1-7, Adams Jr. 2-2, Logan 1-0 |
| Receiving | HAM | Fantuz 4-65, Watt 3-51, Owens 2-48, Tasker 6-44-1, |
| | | Scheuerman 5-40, Toliver 3-30, Banks 2-13 |
| | MTL | Cunningham 7-63, Sutton 5-44, Carter 4-39, |
| | | Gigure 2-19, Lewis 1-3 |
| Passing | HAM | Collaros 25-36-291, 1 TD, 2 INT |
| | MTL | Cato 19-27-168, 1 INT |
| | • | ` |

| TEAM STATISTICS | HAM | MTL |
|-------------------|-------|-------|
| First downs | 20 | 17 |
| Rushing yards-att | 93-19 | 89-16 |
| Passing yards | 291 | 168 |
| Team losses | 33 | 31 |
| Net offence | 351 | 226 |
| Touchdowns | l | 1 |
| Time of Poss'n | 31:49 | 28:11 |
| Pass att/comp | 36-25 | 27-19 |
| Completion % | 69% | 70% |
| Turnovers | 3 | 3 |
| Fumbles/lost | l-l | 2-2 |
| Interceptions | 2 | 1 |
| T/O on downs | 0 | 0 |
| Penalties/yards | 4-45 | 3-30 |
| Sacks Allowed | 2 | 4 |
| C-1 att/good | 1-1 | 1-1 |
| FG att/good | 4-4 | 3-2 |
| Punt ret/yds | 3-42 | 3-41 |
| Kickoff ret/yds | 2-53 | 3-82 |
| NIONOTT TEL/YUS | P-00 | 0*06 |



FIRST YEAR PLAYERS







| GAME #13 | 1 | 2 | 3 | 4 | FINAL |
|-------------|----|---|---|---|-------|
| HAMILTON | 7 | 3 | 0 | 8 | 18 |
| SAKATCHEWAN | 10 | 7 | 0 | 3 | 20 |

TEAM STATISTICS

First downs

Rushing yards-att

Passing yards

Team losses

Net offence Touchdowns HAM SSK

20 23

43-7 72-17

310 378

4 19

349 431

2 2 30:51 29:09 40-26 40-30 75% 65% 1 1 0-0 0-0 1 1 0 0 6-45 6-55

1 2 2-2 2-2 3-1 2-2

6-30 5-25

2-52 4-59

HAM CGY

21 20

39-7 109-17

271 299

| 0 | TIME | TM | | SC | C-1/C-2 | HAM | SSK | |
|---|-------|-----|-----|--------------|--------------------------|----------|-----|----|
| 1 | 2:51 | SSK | FG | 121 Crapigna | 48 yards | | 0 | 3 |
| | 10:51 | HAM | TD | 16 Banks | 16-yard pass (Collaros) | Maher | 7 | 3 |
| | 12:24 | SSK | TD | 12 Edwards | 46-yard pass (Durant) | Crapigna | 7 | 10 |
| 2 | 5:24 | HAM | FG | 6 Maher | 33 yards | | 10 | 10 |
| | 9:47 | SSK | TD | 4 Durant | 1-yard rush | Crapigna | 10 | 17 |
| 4 | 3:26 | HAM | \$1 | 6 Maher | 53-yard missed FG single | | 11 | 17 |
| | 11:27 | HAM | TD | 8 Masoli | 21-yard rush | Maher | 18 | 17 |
| | 15:00 | SSK | FG | 21 Crapigna | 29 yards | | 18 | 20 |

| h | 11.00 | | TD | 0.14 1: | 01 1 | | 10 | 107 | | iouonuowna |
|---|--|-----|----|---------------|-------------------------|---------------|---------------|-----|-----|-----------------|
| | 11:27 | HAM | TD | 8 Masoli | 21-yard rush | Maher | 18 | 17 | - | Time of Poss'n |
| L | 15:00 | SSK | FG | 21 Crapigna | 29 yards | | 18 | 20 | - 1 | Pass att/comp |
| | | | | | | | | | ١ | |
| | | | | INDIVIDUA | L STATISTICS | | | | - | Completion % |
| Γ | Rushing | | | Turnovers | | | | | | |
| Γ | - | SSK | | Stee | | | Fumbles/lost | | | |
| l | Receiving | HAM | | Fantuz 9-11 | | | Interceptions | | | |
| | _ | | | Collins 2- | | İ | T/O on downs | | | |
| Γ | | SSK | | Holley 8-110, | Bagg 8-96, Edwards 7- | -88-1, Demski | 3-60, | | ı | Penalties/yards |
| L | | | | Chamb | oers 1-12, Lankford 2-1 | 1, Steele 1-1 | | | ١ | Sacks Allowed |
| l | Passing HAM Collaros 26-40-310, 1 TD, 1 INT | | | | | | | | ı | C-1 att/good |
| L | SSK Durant 23-31-326, 1 TD; Gale 7-9-52, 1 INT | | | | | | | | | FG att/good |
| | | | | | | | | | | Punt ret/yds |
| | | | | | | | | | | |

GAME RECAP

WEEK 15

OCTOBER 1, 2016 TIM HORTONS FIELD | HAMILTON 17 VS CALGARY 36 | ATT: 23,741



| GAME #14 | 1 | 2 | 3 | 4 | FINAL |
|----------|----|---|---|---|-------|
| HAMILTON | 3 | 6 | 0 | 8 | 17 |
| CALGARY | 13 | 9 | 7 | 7 | 36 |

TEAM STATISTICS

First downs

Rushing yards-att

Passing yards

Kickoff ret/yds

| Q | TIME | TM | | SCORIN | G PLAY | C-1/C-2 | HAM | CGY |
|---|-------|-----|-----|------------------------|----------------------|--------------|-----|-----|
| 1 | 13:59 | CGY | TD | 89 Daniels 16 | -yard pass(Mitchell) | Jorden (rec) | 0 (| 8 |
| | 8:30 | CGY | SFT | Team Ma | her conceded safety | | 0 | 10 |
| | 10:31 | CGY | FG | 30 Paredes | 41 yards | | 0 | 13 |
| | 14:12 | HAM | FG | 6 Maher | 48 yards | | 3 | 13 |
| 2 | 10:42 | HAM | FG | 6 Maher | 43 yards | | 6 | 13 |
| | 12:24 | CGY | TD | 89 Daniels 59- | yard pass (Mitchell) | | 6 | 19 |
| | 13:58 | HAM | FG | 6 Maher | 58 yards | | 9 | 19 |
| | 14:48 | CGY | FG | 30 Paredes | 44 yards | | 9 | 22 |
| 3 | 6:27 | CGY | TD | 33 Messam | 1-yard rush | Paredes | 9 | 29 |
| 4 | 11:30 | HAM | TD | 8 Masoli | 4-yard rush | Fantuz (rec) | 17 | 29 |
| | 12:00 | CGY | TD | 87 Charbonneau Campeau | 51-yd onside KR | Paredes | 17 | 36 |

| | | INDIVIDUAL STATISTICS | |
|-----------|-----|--|-----|
| Rushing | HAM | Masoli 4-26-1, Ford 3-13 | П |
| | CGY | Messam 9-59-1, Daniels 1-25, Harrison 4-19, Finch 2-4, Tate 1-2 | |
| Receiving | HAM | Fantuz 15-130, Toliver 3-33, Banks 3-31, Chiles 5-25, Watt 3-16, | П |
| | | Ford 1-13, Collins 1-9, Jones 1-6 | П |
| | CGY | Daniels 5-123-2, Jorden 6-69, Messam 4-43, McDaniel 3-34, | H |
| | | Durant 1-13, Charbonneau Campeau 1-11, Parker 1-6 | |
| Passing | HAM | Masoli 16-28-151; Collaros 16-22-120, 1 INT | |
| | CGY | Mitchell 20-29-293, 2 TD, 2 TD; Tate 1-1-6 | j l |





AWARDS & HONOURS

GAME RECAP WEEK 17



| GAME #15 | 1 | 2 | 3 | 4 | FINAL |
|----------|---|----|----|---|-------|
| HAMILTON | 7 | 0 | 14 | 8 | 29 |
| OTTAWA | 3 | 17 | 7 | 3 | 30 |

| 0 | TIME | TM | | SC | ORING PLAY | C-1/C-2 | HAM | OTT |
|---|-------|-----|-----|------------|--------------------------|---------|-----|-----|
| 1 | 3:14 | HAM | TD | 80 Toliver | 33-yard pass (Masoli) | Maher | 7 | 0 |
| | 8:17 | OTT | FG | 30 Milo | 31 yards | | 7 | 3 |
| 2 | 1:49 | OTT | TD | 1 Burris | 1-yard rush | Milo | 7 | 10 |
| | 7:01 | OTT | TD | 1 Burris | 5-yard rush | Milo | 7 | 17 |
| | 14:44 | OTT | FG | 30 Milo | 27 yards | | 7 | 20 |
| 3 | 4:17 | HAM | TD | 15 Chiles | 5-yard pass (Masoli) | Maher | 14 | 20 |
| | 10:05 | HAM | TD | 32 Gable | 6-yard rush | Maher | 21 | 20 |
| | 11:44 | OTT | TD | 9 Jackson | 62-yard pass (Burris) | Milo | 21 | 27 |
| 4 | 5:39 | HAM | TD | 87 Collins | 20-yard pass (Masoli) | Maher | 28 | 27 |
| | 9:08 | OTT | FG | 30 Milo | 35 yards | | 28 | 30 |
| | 12:37 | HAM | \$1 | 6 Maher | 47-yard missed FG single | | 29 | 30 |

| TEAM STATISTICS | HAM | OTT |
|-------------------|--------|--------|
| First downs | 23 | 27 |
| Rushing yards-att | 105-16 | 103-22 |
| Passing yards | 278 | 393 |
| Team losses | 8 | 18 |
| Net offence | 375 | 478 |
| Touchdowns | 4 | 3 |
| Time of Poss'n | 27:08 | 32:52 |
| Pass att/comp | 32-25 | 39-27 |
| Completion % | 78% | 69% |
| Turnovers | 3 | l |
| Fumbles/lost | 1-1 | l-l |
| Interceptions | 2 | 0 |
| T/O on downs | 0 | 0 |
| Penalties/yards | 5-45 | 3-20 |
| Sacks Allowed | 2 | 2 |
| C-1 att/good | 4-4 | 3-3 |
| FG att/good | 1-0 | 3-3 |
| Punt ret/yds | 5-221 | 4-27 |
| Kickoff ret/yds | 5-328 | 5-110 |

| | INDIVIDUAL STATISTICS |
|-----|---|
| HAM | Gable 11-66-1, Masoli 3-22, Banks 1-12, Mathews 1-5 |
| OTT | Madu 14-66, Burris 8-37-2 |
| HAM | Toliver 6-96-1, Fantuz 8-66, Chiles 4-43-1, Collins 3-39-1, |
| | Banks 1-15, Gable 2-13, Watt 1-6 |
| OTT | Jackson 5-106-1, Criner 3-85, Sinopli 6-63, Ellingson 4-58, |
| | Paden 3-43, Madu 5-39, Lavoie 1-(-1) |
| HAM | Masoli 25-32-278, 3 TD, 2 INT |
| OTT | Burris 27-39-393, 1 TD |
| | OTT HAM OTT |

GAME RECAP WEEK 18

OCTOBER 21, 2016 TD PLACE STADIUM | HAMILTON 39 VS OTTAWA 36 | ATT: 24,210



| GAME #16 | - 1 | 2 | 3 | 4 | OT | FINAL |
|----------|-----|----|---|----|----|-------|
| HAMILTON | 3 | 9 | 7 | 14 | 6 | 39 |
| OTTAWA | 10 | 17 | 0 | 6 | 3 | 36 |
| | | | | | | |

| 0 | TIME | TM | | SC | ORING PLAY | C-1/C-2 | HAM | OTT |
|----|-------|-----|-----|-----------|--------------------------|---------|-----|-----|
| 1 | 3:04 | OTT | FG | 30 Milo | 46 yards | | 0 | 3 |
| | 8:02 | HAM | FG | 6 Maher | 38 yards | | 3 | 3 |
| | 13:04 | OTT | TD | 9 Jackson | 11-yard pass (Burris) | Milo | 3 | 10 |
| 2 | 1:14 | HAM | FG | 6 Maher | 12 yards | | 6 | 10 |
| | 3:41 | OTT | FG | 30 Milo | 34 yards | | 6 | 13 |
| | 11:00 | OTT | TD | 86 Criner | 18-yard pass (Burris) | Milo | 6 | 20 |
| | 13:46 | HAM | TD | 84 Elliot | 4-yard pass (Masoli) | | 12 | 20 |
| | 14:55 | OTT | TD | 37 Madu | 2-yard rush | Milo | 12 | 27 |
| 3 | 2:54 | HAM | TD | 9 Mathews | 1-yard rush | | 18 | 27 |
| | 12:58 | HAM | \$1 | 6 Maher | 37-yard missed FG single | | 19 | 27 |
| 4 | 3:04 | HAM | TD | 15 Chiles | 19-yard pass (Masoli) | Maher | 26 | 27 |
| | 6:20 | OTT | TD | 9 Jackson | 4-yard pass (Burris) | | 26 | 33 |
| | 10:45 | HAM | TD | 32 Gable | 5-yard pass (Masoli) | Maher | 33 | 33 |
| OT | 15:00 | HAM | FG | 6 Maher | 18 yards | | 36 | 33 |
| | 15:00 | OTT | FG | 30 Milo | 45 yards | | 36 | 36 |
| | 15:00 | HAM | FG | 6 Maher | 38 yards | | 39 | 36 |
| | | | | | | | | |

| | | | INDIVIDUAL STATISTICS |
|---|-----------|-----|--|
| | Rushing | HAM | Gable 14-61, Chiles 1-20, Mathews 5-5-1, Masoli 1-4 |
| | | OTT | Madu 15-85-1, Burris 4-20, Van 2-9 |
| J | Receiving | HAM | Elliot 5-102-1, Toliver 7-89, Fantuz 8-67, Collins 1-45, |
| ı | | | Chiles 4-31-1, Lawrence 1-20, Gable 1-5-1 |
| ı | | OTT | Jackson 10-102-2, Ellingson 5-75, Paden 4-74, Criner 2-53-1, |
| | | | Sinopli 4-48, Madu 3-29, Lavoie 2-23, Macdonell 1-14 |
| | Passing | HAM | Masoli 27-41-359, 3 TD, 2 INT |
| | | OTT | Burris 31-41-418, 3 TD, 2 INT |

| TEAM STATISTICS | HAM | OTT |
|-------------------|-------|-------|
| First downs | 26 | 33 |
| Rushing yards-att | 90-21 | 114-2 |
| Passing yards | 359 | 418 |
| Team losses | 1 | 18 |
| Net offence | 448 | 514 |
| Touchdowns | 4 | 4 |
| Time of Poss'n | 28:41 | 31:1 |
| Pass att/comp | 41-27 | 41-3 |
| Completion % | 66% | 76% |
| Turnovers | 2 | 5 |
| Fumbles/lost | 0-0 | 3-3 |
| Interceptions | 2 | 2 |
| T/O on downs | 0 | 0 |
| Penalties/yards | 3-47 | 9-89 |
| Sacks Allowed | l | 4 |
| C-1 att/good | 3-2 | 4-3 |
| FG att/good | 5-4 | 3-3 |
| Punt ret/yds | 2-7 | 2-1 |
| Kickoff ret/yds | 6-105 | 4-48 |
| | | |



GAME RECAP

WEEK 19



| GAME #17 | 1 | 2 | 3 | 4 | FINAL |
|----------|----|---|----|----|-------|
| HAMILTON | 10 | l | 0 | 15 | 26 |
| EDMONTON | 6 | 6 | 10 | 7 | 29 |

| | | | _ | | | | | | | | |
|----|---------|-----|-----|---|-------------------------------|----------------|------|-------------|-------------------|-------|--------|
| Q | TIME | TM | | SC | ORING PLAY | C-1/C-2 | HAM | EDM | TEAM STATISTICS | HAM | EDM |
| 1 | 3:50 | HAM | TD | 32 Gable | 6-yard rush | Maher | 7 | 0 | First downs | 21 | 24 |
| | 10:46 | HAM | FG | 6 Maher | 40 yards | | 10 | 0 | Rushing yards-att | 59-11 | 159-21 |
| | 12:20 | EDM | TD | 87 Walker | 21-yard pass (Reilly) | | 10 | 6 | Passing yards | 273 | 239 |
| 2 | 0:39 | HAM | \$1 | 6 Maher | 28-yard missed FG single | 9 | 11 | 6 | Team losses | 0 | 27 |
| | 3:51 | EDM | FG | 6 Whyte | 16 yards | | ll | 9 | Net offence | 332 | 371 |
| | 10:07 | EDM | FG | 6 Whyte | 18 yards | | ll | 12 | Touchdowns | 3 | 3 |
| 3 | 4:15 | EDM | FG | 6 Whyte | 43 yards | | ll | 15 | Time of Poss'n | 29:36 | 30:24 |
| | 7:11 | EDM | TD | 13 Reilly | 1-yard rush | Whyte | 11 | 22 | Pass att/comp | 40-26 | 31-18 |
| 4 | 2:29 | EDM | TD | 87 Walker | 7-yard pass (Reilly) | Whyte | 11 | 29 | Completion % | 65% | 58% |
| | 6:54 | HAM | TD | 80 Toliver | 1-yard pass (Collaros) | | | 29 | Turnovers | 1 | 1 |
| | 13:51 | HAM | TD | 8 Masoli | 1-yard rush | Maher | 26 | 29 | Fumbles/lost | 2-1 | 2-1 |
| | | | | INDIVIDI | JAL STATISTICS | | | | Interceptions | 0 | 0 |
| R | ushing | HAM | | | Gable 6-55-1. Masoli 5 | -4-1 | | | T/O on downs | 0 | 0 |
| | | EDM | | | White 15-132, Reilly 6- | 27-1 | | | Penalties/uards | 9-93 | 4-61 |
| Re | ceiving | HAM | | Gable 9- | 88, Elliot 5-72, Toliver 7-71 | l-1, Collins 4 | -29, | | Sacks Allowed | 0 | 2 |
| | _ | | | Watt 1-13 | | | | | C-1 att/good | 2-2 | 3-2 |
| | | EDM | | Zylstra 6-86, Walker 7-79-2, Bowman 4-63, Bailey 1-11 | | | | FG att/good | 2-1 | 3-3 | |
| P | assing | HAM | | | Collaros 26-40-273, 1 | TD | | | | | |
| | | EDM | | | Reilly 18-31-239, 2 1 | TD | | | Punt ret/yds | 5-80 | 6-69 |
| | | | _ | | | | | | Kickoff ret/yds | 5-66 | 4-45 |

GAME RECAP WEEK 20

NOVEMBER 5, 2016 TIM HORTONS FIELD | HAMILTON 25 VS MONTREAL 32 | ATT: 24,113

| _ | |
|---|--|
| | |
| | |

GAME #18 FINAL HAMILTON 0 11 8 25 6 MONTREAL 7 7 0 18 32

| 0 | TIME | TM | | SC | ORING PLAY | C-1/C-2 | HAM | MTL |
|---|-------|-----|-----|---------------|-------------------------|--------------|-----|-----|
| 1 | 6:23 | MTL | TD | O Logan | 86-yard punt return | Bede | 0 | 7 |
| | 9:55 | HAM | FG | 6 Maher | 25 yards | | 3 | 7 |
| | 13:27 | HAM | FG | 6 Maher | 43 yards | | 6 | 7 |
| 2 | 9:44 | MTL | TD | 15 Giguere | 18-yard pass (Adams Jr) | Bede | 6 | 14 |
| 3 | 2:41 | HAM | FG | 6 Maher | 51 yards | | 9 | 14 |
| | 12:18 | HAM | TD | 82 Tyms | 24-yard pass (Mathews) | Elliot (rec) | 17 | 14 |
| 4 | 0:20 | MTL | TD | 15 Giguere | 37-yard pass (Adams Jr) | Bede | 17 | 21 |
| | 5:10 | HAM | \$1 | 6 Maher | 54-yard punt single | | 18 | 21 |
| | 5:53 | HAM | TD | 18 Woodson | 5-yard rush | Maher | 25 | 21 |
| | 8:04 | MTL | TD | 85 Cunningham | 41-yard pass (Adams Jr) | Bede | 25 | 28 |
| | 13:50 | MTL | FG | 14 Bede | 16 yards | | 25 | 31 |
| | 13:55 | MTL | \$1 | 14 Bede | 87-yard kickoff single | | 25 | 32 |

| | INDIVIDUAL STATISTICS | | | | | | |
|-----------|--|--|--|--|--|--|--|
| Rushing | HAM | Woodson 6-23-1, Prime 1-19, Gable 4-11, Mathews 2-2 | | | | | |
| | MTL | Rutley 6-25, Adams Jr 6-24, Logan 3-10, Mcdaniel 2-6 | | | | | |
| Receiving | HAM | Collins 6-95, Prime 1-48, Elliot 5-46, Tyms 4-33-1, Chiles 3-32, | | | | | |
| | | Gable 1-31, Banks 3-21, Timmis 1-14, Watt 1-8, Woodson 1-7 | | | | | |
| | MTL Giguere 5-93-2, Lewis 4-67, Cunningham 3-58-1, Logan 1-21, | | | | | | |
| | | Rutley 2-9, Underwood 1-9 | | | | | |
| Passing | HAM | Mathews 18-29-201, 1 TD, 1 INT; Collaros 8-12-134 | | | | | |
| | MTL | Adams Jr 16-28-257, 3 TD | | | | | |

| riist uuwiis | 10 | 10 |
|-------------------|--------|-------|
| Rushing yards-att | 55-13 | 65-17 |
| Passing yards | 335 | 257 |
| Team losses | 26 | 9 |
| Net offence | 364 | 313 |
| Touchdowns | 2 | 4 |
| Time of Poss'n | 33:48 | 26:12 |
| Pass att/comp | 41-26 | 28-16 |
| Completion % | 63% | 57% |
| Turnovers | 2 | 3 |
| Fumbles/lost | 1-0 | 2-2 |
| Interceptions | 1 | 0 |
| T/O on downs | l | l |
| Penalties/yards | 12-104 | 7-48 |
| Sacks Allowed | 5 | 1 |
| C-1 att/good | 1-1 | 4-4 |
| FG att/good | 3-3 | 1-1 |
| Punt ret/yds | 5-25 | 7-175 |
| Kickoff ret/yds | 5-105 | 4-69 |
| | | |

TEAM STATISTICS HAM MTL



GAME RECAP WEEK 21




| EASTERN SEMI-FINAL | 1 | 2 | 3 | 4 | FINAL |
|--------------------|---|----|---|----|-------|
| HAMILTON | 3 | 0 | 6 | 12 | 21 |
| EDMONTON | 7 | 11 | 3 | 3 | 24 |

| 0 | TIME | TM | | SCO | ORING PLAY | C-1/C-2 | HAM | EDM |
|---|-------|-----|-----|----------|------------------------|------------|-----|-----|
| 1 | 11:55 | EDM | TD | 30 White | 11-yard rush | Whyte | 0 | 7 |
| | 14:41 | HAM | FG | 6 Maher | 24 yards | | 3 | 7 |
| 2 | 2:55 | EDM | TD | 30 White | 19-yard rush | Whyte | 3 | 14 |
| | 3:15 | EDM | \$1 | 11 Shaw | 94-yard kickoff single | | 3 | 15 |
| | 15:00 | EDM | FG | 6 Whyte | 17 yards | | 3 | 18 |
| 3 | 6:16 | HAM | TD | 32 Gable | 2-yard rush | | 9 | 18 |
| | 12:17 | EDM | FG | 6 Whyte | 42 yards | | 9 | 21 |
| 4 | 0:40 | HAM | FG | 6 Maher | 24 yards | | 12 | 21 |
| | 10:29 | HAM | TD | 8 Masoli | 2-yard rush | Tyms (rec) | 20 | 21 |
| | 10:59 | HAM | \$1 | 6 Maher | 86-yard kickoff single | | 21 | 21 |
| | 14:43 | EDM | FG | 6 Whyte | 9 yards | | 21 | 24 |

| | | INDIVIDUAL STATISTICS |
|-----------|-----|---|
| Rushing | HAM | Gable 9-21-1, Woodson 2-10, Masoli 4-6-1, Banks 1-3, Collaros 1-1 |
| | EDM | White 20-160-2, Reilly 5-20, Lynch 1-0 |
| Receiving | HAM | Tyms 8-114, Watt 3-66, Gable 4-53, Collins 4-32, Toliver 1-9, |
| | | Elliot 1-8 |
| | EDM | Bowman 3-44, Walker 3-40, Zylstra 3-30, Miller 2-26, White 1-12 |
| Passing | HAM | Collaros 20-31-236, 1 INT; Masoli 1-1-46 |
| | EDM | Reilly 10-19-133; Franklin 2-4-19 |
| | | |

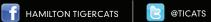
| TEAM STATISTICS | |
|---|---|
| Rushing yards-att 41-17 180-2 Passing yards 282 152 Team losses 13 37 Net offence 310 295 Touchdowns 2 2 Time of Poss'n 29:47 30:13 | ١ |
| Passing yards 282 152 Team losses 13 37 Net offence 310 295 Touchdowns 2 2 Time of Poss'n 29.47 30:13 | |
| Team losses 13 37 Net offence 310 295 Touchdowns 2 2 Time of Poss'n 29:47 30:13 | 6 |
| Net offence 310 295 Touchdowns 2 2 Time of Poss'n 29:47 30:13 | |
| Touchdowns 2 2 Time of Poss'n 29:47 30:13 | |
| Time of Poss'n 29:47 30:13 | |
| | |
| Dana att /aama 20 01 02 1 | 3 |
| Pass att/comp 32-21 23-1 | 2 |
| Completion % 66% 52% | 1 |
| Turnovers 3 1 | |
| Fumbles/lost 1-1 4-0 | |
| Interceptions 1 0 | |
| T/O on downs 1 1 | |
| Penalties/yards 7-77 3-15 | |
| Sacks Allowed 1 2 | |
| C-1 att/good 1-0 2-2 | |
| FG att/good 3-2 3-3 | |
| Punt ret/yds 6-73 3-24 | ļ |
| Kickoff ret/yds 3-22 3-25 | |







ANARDS & HONOURS







HAMILTONTIGERCATS

CFL ALL-STARS

| 2010 | |
|-------------------------------------|----------|
| 2016 John Chick | DE |
| JUIIII GIIIGK | DE |
| 2015 | |
| Ted Laurent | DT |
| Simoni Lawrence | LB |
| Emanuel Davis | DB |
| Craig Butler | DB |
| Brandon Banks | KR |
| 0044 | |
| 2014 | WD. |
| Brandon Banks | KR Dt |
| Ted Laurent | DB DB |
| Delvin Breaux | UD |
| 2012 | |
| Chris Wiliams | KR |
| Olifia Milliania | NII . |
| 2011 | |
| Justin Hickman | DE |
| | |
| 2010 | |
| Arland Brure III | WR |
| Marwan Hage | C |
| Markeith Knowlton | LB |
| | |
| 2009 | IND |
| Arland Brure III | WR |
| Dan Goodspeed | OT LB |
| Jamall Johnson Markeith Knowlton | LB |
| Markettii kiiowitoii | LU |
| 2008 | |
| Nick Setta | Р |
| Chris Thompson | НВ |
| | |
| 2005 | |
| Adriano Belli | DT |
| Corey Holmes | KR |
| 0004 | |
| 2001 | 0 |
| Rob Hitchcock | S |
| Joe Montford** Paul Osbaldiston | DE K |
| Chris Shelling | K LB |
| UIIII OIICIIIIII | LU |
| 2000 | |
| Joe Montford | DE |
| | |
| 1999 | |
| Darren Flutie | SB |
| Rob Hitchcock | S |
| Danny McManus | QB |
| Joe Montford | DE |
| Onlyin Tingle | I D |

| 1998 | |
|------------------------------------|-------|
| Eric Carter | CB |
| Carl Coulter | CB |
| Joe Montford | DE |
| Paul Osbaldiston | K |
| Orlondo Steinauer | НВ |
| Calvin Tiggle | LB |
| Gerald Vaughn | НВ |
| | |
| 1997 | |
| Darren Flutie | SB |
| 1000 | |
| 1996 | 20 |
| Mac Cody | SB |
| Paul Osbaldiston | P |
| 1995 | |
| Eric Carter | CB |
| Eric Garter Earl Winfield | WR |
| Edil Willilleiu | **** |
| 1994 | |
| Tim Cofield | DE |
| Tilli oonida | DL |
| 1993 | |
| Tim Cofield | DE |
| John Motton | LB |
| | |
| 1992 | |
| Tim Cofield | DE |
| 1989 | |
| Tony Champion | WR |
| | DE |
| Grover Covington Rocky DiPietro | SB |
| Miles Gorrell | OT OT |
| Jason Riley | OG |
| Mike Walker | DT |
| MING MUNGI | UI |
| 1988 | |
| Grover Covington | DE |
| Howard Fields | НВ |
| Mike Walker | DT |
| Earl Winfield | ST |
| | |
| 1987 | |
| Mike Walker | DT |
| 1000 | |
| 1986 | 0.0 |
| Less Browne | CB |
| Grover Covington | DE |
| Rocky DiPietro | SB |

| | 1005 | |
|---|-------------------------------|----------|
| | 1985 | DD |
| | Paul Bennett | DB |
| | Less Browne | CB |
| | Grover Covington | DE |
| | Howard Fields Ben Zambiasi | DB IR |
| | ben Zamdiasi | LD |
| | 1984 | |
| _ | | P |
| | Bernie Ruoff | r |
| | 1983 | |
| | Johnny Shepherd | RB |
| | oulling onepheru | טוו |
| | 1982 | |
| | Keith Baker | WR |
| | David Shaw | DB |
| | Ben Zambiasi | LB |
| | | |
| | 1981 | |
| | David Shaw | DB |
| | Harold Woods | DB |
| | Ben Zambiasi | LB |
| | | |
| | 1980 | |
| | David Shaw | DB |
| | Bernie Ruoff | K |
| | Ben Zambiasi | LB |
| | 1979 | |
| | Larry Butler | OG |
| | Ben Zambiasi | LB |
| | Dell Zulliblasi | LD |
| | 1978 | |
| | Ben Zambiasi | LB |
| | | |
| | 1977 | |
| | Ken Clark | P |
| | Jimmy Edwards | RB |
| | 1976 | |
| | Jimmy Edwards | RB |
| | Lewis Porter | DB |
| | David Shaw | DB |
| | -5.10 0.1011 | |
| | 1974 | |
| | Tomy Gabriel | TE |
| | | |
| | 1973 | |
| | Lewis Porter | TE |
| | | |



LB HB DB

Mike Streeter

^{**} DENOTES UNANIOMOUS SELECTION (NOT AVAILABLE PRIOR TO 1982)

AWARDS & HONOURS

| 1972 | | |
|------------------|----|--|
| Al Brenner | DB | |
| Dave Buchanan | RB | |
| Tony Gabriel | TE | |
| Garney Henley | WR | |
| Johnny Williams | DB | |
| | | |
| 1971 | | |
| Garney Henly | DB | |
| | | |
| 1970 | | |
| Tommy Joe Coffey | SE | |
| Bill Danychuk | OG | |
| Garney Henley | DB | |
| Ellison Kelly | OT | |
| Angelo Mosca | DT | |
| | | |
| 1969 | | |

Garney Henley

Tommy Joe Coffey

Bill Danychuk

Garney Henley Billy Ray Locklin

Ellison Kelly

SB

OT

SE

OG

DB DE

| DT | |
|----|-------------------------------|
| υı | |
| SE | |
| DB | |
| DE | |
| | |
| | |
| DT | |
| DB | |
| DE | |
| OG | |
| | |
| | |
| DT | |
| DB | |
| LB | |
| DE | |
| OT | |
| DB | |
| | DB DE DT DB DE OG DT DB DE OG |

| 1964 | |
|---------------|----|
| John Barrow | DT |
| Tommy Grant | FL |
| Garney Henley | DB |
| Ellison Kelly | OG |
| Bobby Kuntz | LB |
| Chet Miksza | C |
| Peter Neumann | E |
| Hal Paterson | E |
| Don Sutherin | DB |

| 1963 | | |
|--------------|----|--|
| Hal Paterson | E | |
| John Barrow | OG | |
| Hal Paterson | E | |
| Don Sutherin | DB | |

ALL-TIME DIVISIONAL ALL-STARS

Α

Allemang, Marvin - Centre, '85, '86 Anderson, Jerry - Defensive Back, '80

R ------

Baker, Keith - Wide Receiver, '82, '83 Banks, Brandon - Kick Returner, '14, '15 Barlet, Josh - Punter, '12, '13 Barrow, John - Offensive Tackle, '57, '58, '59, '60; Defensive Tackle, '57, '58, '59, '60, '61, '62, '65, '66, '67, '69; Middle Guard, '63, '64 Bell, Eddie - Linebacker, '59 Belli, Adriano - Defensive Tackle, '05 Bender, Walter - Running Back, '86 Bennett, Paul - Defensive Back, '85 Beswick, Marc - Linebacker, '13 Bethea, Willie - Running Back, '67 Bevan, Eddie - Guard, '51, '52; Defensive Guard, '53, '54, '55 Bomben, Ryan - Guard, '15, '16 Boudreaux, Brandon, '13 Brenner, AI - Defensive Back, '72, '74 Breaux, Delvin - Defensive Back, '14 Brown, Dick - Defensive Back, '53 Browne, Less - Defensive Back, '85; Cornerback, '86 Bruce, Arland III - Receiver, '09, '10 Buchanan, Dave - Running Back, '72 Burley, Ecomet - Defensive Tackle, '81 Burns, Chris - Guard, '99, '00 Butler, Craig - Defensive Back, '14, '15 Butler, Larry - Guard, '76, '77, '78, '79

C -----

Carpenter, Jack - Tackle, '51 Carter, Eric - Cornerback, '95, '98, '99 Carteri, Carmelo - Linebacker, '81 Ceppetelli, Gene - Centre, '67 Chalupka, Ed - Guard, '72, '73, '74 Champion, Tony - Wide Receiver, '86, '89 Cheatwood, Tim - Defensive End, '03, '04 Chick, John - Defensive End, '16 Clark, Ken - Punter, '77 Clements, Tom - Quarterback, '81 Cobourne, Avon - Running Back, '12 Cody. Maclin - Slotback, '96 Cody, Tay - Defensive Back, '06 Coffey, Tommy Joe - Offensive End, '67, '68, '69, '70 Cofield, Tim - Defensive End, '93, '94 Congi, Luca - Kicker, '12 Coulter, Carl - Centre, '98, '98 Covington, Grover - Defensive End, '81, '85, '86, '87, '88, '89, '90 Crawford, Rufus - Running Back, '81 Crisson, Stan - Offensive End, '65 Curcillo, Tony - Linebacker, '57, '58 Cureton, Hardiman - Linebacker, '61; Offensive Guard, '62; Offensive Tackle, '63

Custis, Bernie - Quarterback, '51; Running Back '54

D

Danjean, Ernie - Linebacker, '59 Danychuk, Bill - Guard, '67, '68, '70; Offensive Tackle, '72, '73 Davis, Emanuel - Defensive Back, '15, '16 Davis, Troy - Running Back, '02, '03, '04 Dekker, Paul - Offensive End, '58, '59, '60, '61 Denman, Alex - Guard, '31 DiPietro, Rocky - Slotback, '81, '82, '86, '89 Dyakowski, Peter - Guard, '12

E

Ealey, Chuck - Quarterback, '72 Edwards, Jimmy - Running Back, '76, '77, '78 Ettinger, Red - Linebacker, '54 Evanshen, Terry - Wide Receiver, '75 Evaire, Ken - Slotback, '92 Ezerins, Leo - Linebacker, '86

.

Faloney, Bernie - Quarterback, '58, '59, '61, '64 Fedosoff, John - Defensive Back, '55 Fields, Howard - Defensive Back, '82, '83, '85, '87, '88 Fields, Jeff – Defensive Tackle, '92 Filchock, Frank - Quarterback, '47 Fleming, Dave - Running Back, '70 Flick, D.J. - Wide Receiver, '04 Flutie, Darren - Slotback, '98, '99 Fulton, Ed - Offensive Tackle, '81, '82

G -----

Gabriel, Tony - Tight End, '72, '73, '74 Gable, C.J. - Running Back, '13, '16 Gilchrist, Cookie - Running Back, '56, '57 Goldston, Ralph - Defensive Back, '56, '57, '58, '59 Goodspeed, Dan - Offensive Tackle, '09 Gorrell, Miles - Offensive Tackle - '86, '88 Grant, Bakari - Receiver, '13 Grant, Tommy - Running Back, '63; Flanker, '64 Grigsby, Nic - Running Back, '14 Gregus, Bill - Running Back, '50 Grigg, Andrew - Wide Receiver, '98, '01 Groom, Dick - End, '45, '46

H ------

Hack, Dave - Offensive Tackle, '99, '00, '01, '02, '04 Hage, Marwan - Centre, '07, '10 Hamilton, Brandon, Cornerback, '03 Henley, Garney - Defensive Back, '63, '64, '65, '66, '67, '68, '69, '70, '71; Wide Receiver, '72 Hickman, Justin - Defensive End, '11 Hitchcock, Rob - Safety, '99, '01, '02 Holman, Jon - Guard, '72 Hood, Robert - End. '49 Howell, Ron - Flying Wing, '58; Flanker, '59



.......

Isbister, Bob - Running Back, '39

J

Johnson, Jamall – Linebacker, '09'11 Johnson, Ron – Wide Receiver, '84 Jones, Edgar – Running Back, '50 Jordan, Stephen – Defensive Back, '89

K ------

Karcz, Zeno – Linebacker, '62, '65 Kelly, Ellison – Guard, '61, '62, '63, '64; Offensive Tackle, '68, '69, '70 Kerrigan, Mike – Quarterback, '86, '89 Knowtton, Markeith – Linebacker, '08, '09, '10 Krouse, Bob – Linebacker, '67 Kuntz, Bobby – Running Back, '62; Linebacker, '64 Kusserow, Lou – Defensive Back, '53, '54, 55; Running Back, '55

........

Lamar, Jason – Linebacker, '01 Lawrence, Simoni – Linebacker, '14, '15, '16 Laurent, Ted – Defensive Tackle, '14, '15, '16 Locklin, Billy Ray – Defensive End, '65, '66, '68 Lumsden, Jesse – Running Back, '07

M -----

Mackrides, Bill — Quarterback, '52
Martin, Willie — Offensive Tackle, '80
Mazza, Vince — End, '50, '51; End, '52;
Defensive Tackle, '53; Offensive Tackle '53, '54
Medlock, Justin — Kicker, '11, '15
McAdoo, Derrick — Running Back, '89
McDougall, Gerry — Running Back, '89
McDougall, Gerry — Running Back, '57, '58
McManus, Danny — Quarterback, '99
Milksza, Chet — Centre, '54
Moffatt, Alan — Guard, '80
Montford, Joe — Defensive End, '98*, '99, '00*, '01*
Moreno, Zeke — Linebacker, '07
Mosca, Angelo — Defensive Tackle, '63, '65, '66, '70
Motton, John — Middle Linebacker, '92, '93
Murray, Rico — Defensive Back, '14

N -----

Nagurski, Bronko – Offensive Tackle,62' '63, '64, '65 Neumann, Pete – Defensive End, '53, '54, '55, '56, '57, '58, '59, '61, '64 Norwood, Eric – Defensive End – '14

0 -----

Osbaldiston, Paul – Kicker, '89, '90, '98, '99, '00, '01; Punter, '96 O'Shea, Mike – Linebacker, '94, '95, '00

P

Patterson, Hal – Offensive End, '62, '63, '64, '65, '66 Paul, Leroy – Defensive Back, '81 Petterson, Leif – Slotback, '79 Philbreck, Mike – Defensive Tackle, '96, '00, '01 Porter, Lewis – Defensive Back, '73, '76 Priestner, John – Linebacker, '81

R -----

Ramsey, Ray – Offensive End, '54 Remegis, Eddie – Guard, '45, '47 Riley, Jason – '86, '88, '89, '92 Robinson, Frank – Linebacker, '87, '89 Rogers, Sam – Special Teams, '95 Ruoff, Bernie – Kicker 80', '81, '83, '84, '85; Punter, '82, '83, '84

Samples, Mike - Defensive End, '76

S ------

Sanderson, Dale - Centre, '89 Sazio, Ralph - Tackle, '50 Schmidt, Blaine - Guard, '96 Scott, Vince - Guard, '49, '50, '52; Defensive Guard, '53, '54, '55, '56, '57, '58; Middle Guard, '59 Setta, Nick - Kicker/Punter, '07, "08 Shaw, David - Defensive Back, '76, '80, '81, '82 Shelling, Chris - Defensive Back '00; Linebacker, 01 Shepherd, Johnny - Running Back, '83 Simmons, Brian - Guard, '14 Simpson, Jim – End. '37 Sorrell, Henry - Linebacker, '69 Sprague, Dave - Tackle, '32 St. Germain, Val - Guard, '98 Stala, Dave-Receiver, '10 Stapler, Steve - Wide Receiver, '85, '87 Steinauer, Orlondo - Cornerback, '97; Defensive Back, '98 Streeter, Mark - Defensive Back, '86 Suminski, Dave - Guard, '57, '59 Sutherin, Don - Defensive Back, '61, '62, '64, '65

T

Tasker, Luke – Wide Receiver, '15 Thompson, Chris – Halfback, '08 Tiggle, Calvin – Linebacker, '98, '99 Timmis, Brian – Tackle, '32, '34 Toohy, Ralph – Linebacker – 53 Truant, Ray – Defensive Back, '56 Turner, Doug – Centre, '40 Turville, Frank – Running Back, '34



ALL-TIME DIVISIONAL ALL-STARS

V ------

Vaughn, Gerald - Defensive Back, '98, '99

W -----

Waggoner, Hal - Running Back, '51, '52 Walker, Mike - Defensive Tackle, '86, '87, '88, '89 Walton, Chuck - Guard, '65, '66 Waszczuk, Henry - Centre, '80, '81, '82, '84 Watton, Ron - Centre, '62 Wayte, Billy - Defensive Back, '65 Welch, Huck - Running Back, '35, '36, '37 Wells, George - Defensive End, '72 Whitehead, Willie - Defensive End, '97 Williams, Chris - Wide Receiver. '11, '12, Kick Returner, '12 Williams, Renauld, Linebacker '11, '12 Williams, Ronald - Running Back, '98, '99, '00 Wilson, Seymour - End, '33, '34, '36 Winfield, Earl - Wide Receiver, '88, '90, '94, '95*; Special Teams, '88 Wiseman, Todd - Safety, '92 Wojt, Greg, Guard/Tackle, '13 Wood, Duane - Defensive Back, '59 Woods, Harold - Defensive Back, '80, '81 Woodson, Sean - Linebacker, '01 Wright, Felix - Defensive Back, '84

Z ••••••

Zambiasi, Ben – Linebacker, '78, '79, '80, '81, '82, '84, '85, '86 Zatylny, Wally – Special Teams, '89



CFL PLAYER AWARDS

TIGER-CATS NOMINEES

| | | MOST OU | TSTANDING PLAYER | | | |
|------|-------------------|---------|------------------|-----|------|-------------------|
| | | | | | | |
| 2016 | Andy Fantuz | 1993 | Earl Winfield | | 1970 | Tommy Joe Coffey* |
| 2015 | Zach Collaros | 1992 | John Motton | | 1969 | Tommy Joe Coffey |
| 2014 | Zach Collaros | 1991 | Paul Osbaldiston | | 1968 | Tommy Joe Coffey |
| 2013 | Henry Burris | 1990 | Earl Winfield | | 1967 | Tommy Joe Coffey* |
| 2012 | Chris Williams | 1989 | Tony Champion* | | 1966 | Garney Henley |
| 2011 | Justin Hickman | 1988 | Earl Winfield* | - 1 | 1965 | Garney Henley* |
| 2010 | Kevin Glenn | 1987 | Steve Stapler | i i | 1964 | Tommy Grant |
| 2009 | Arland Bruce III | 1986 | Less Browne | i | 1963 | Garney Henley |
| 2008 | Chris Thompson | 1985 | Ken Hobart* | | 1962 | Hal Paterson |
| 2007 | Zeke Moreno | 1984 | Rufus Crawford | - 1 | 1961 | Bernie Faloney** |
| 2006 | Tay Cody | 1983 | Johnny Shepherd | | 1960 | John Barrow |
| 2005 | D.J. Flick | 1982 | Tom Clements | | 1959 | Bernie Faloney* |
| 2004 | Troy Davis | 1981 | Tom Clements* | i i | 1958 | Bernie Faloney |
| 2003 | Tim Cheatwood | 1980 | Jerry Anderson | | 1957 | Cookie Gilchrist |
| 2002 | Troy Davis | 1979 | Tom Clements | - 1 | 1956 | Cookie Gilchrist |
| 2001 | Danny McManus | 1978 | Ray Nettles | - 1 | | |
| 2000 | Joe Montford | 1977 | Jimmy Edwards** | - 1 | | |
| 1999 | Danny McManus** | 1976 | Jimmy Edwards* | i i | | |
| 1998 | Danny McManus | 1975 | Garney Henley | | | |
| 1997 | Orlondo Steinauer | 1974 | Andy Hopkins | - 1 | | |
| 1996 | Maclin Cody | 1973 | Andy Hopkins | | | |
| 1995 | Earl Winfield | 1972 | Garney Henley** | - 1 | | |
| 1994 | Earl Winfield | 1971 | Garney Henley | 1 | | |
| | ' | | | • | | |
| | | | | | | |

| MOST OUTSTANDING CANADIAN | | | | | | | | | |
|---------------------------|---------------------|------|-------------------|------|-----------------|--|--|--|--|
| 2016 | Andy Fantuz* | 2000 | Mike Philbrick | 1984 | Bernie Ruoff | | | | |
| 2015 | Ted Laurent | 1999 | Rob Hitchcock | 1983 | Bernie Ruoff | | | | |
| 2014 | Ted Laurent* | 1998 | Mike Morreale** | 1982 | Rocky DiPietro | | | | |
| 2013 | Brian Bulcke | 1997 | Mike Philbrick | 1981 | Rocky DiPietro | | | | |
| 2012 | Luca Congi | 1996 | Paul Osbaldiston | 1980 | Rocky DiPietro | | | | |
| 2011 | Dave Stala* | 1995 | Michael O'Shea | 1979 | Leif Petterson* | | | | |
| 2010 | Dave Stala* | 1994 | Michael O'Shea | 1978 | Neil Lumsden | | | | |
| 2009 | Marwan Hage | 1993 | Michael O'Shea | 1977 | Ken Clark | | | | |
| 2008 | Ray Mariuz | 1992 | Ken Evraire* | 1976 | Ken Clark | | | | |
| 2007 | Jesse Lumsden | 1991 | Paul Osbaldiston | 1 | | | | | |
| 2006 | Rob Hitchcock | 1990 | Paul Osbaldiston* | İ | | | | | |
| 2005 | Agustin Barrenechea | 1989 | Rocky DiPietro** | i | | | | | |
| 2004 | Mike Morreale | 1988 | Rocky DiPietro | | | | | | |
| 2003 | Julian Radlein | 1987 | Rocky DiPietro | | | | | | |
| 2002 | Rob Hitchcock | 1986 | Rocky DiPietro* | 1 | | | | | |
| 2001 | Andrew Grigg | 1985 | Paul Bennett** | i | | | | | |





CFL PLAYER AWARDS

TIGER-CATS NOMINEES

| | | MOST OUTSTAN | NDING OFFENSIVE LIF | NEMAN | |
|--|---|--|---|--|---|
| 2016 2015 2014 2013 2012 2011 2010 2009 | Ryan Bomben Mike Filer Brian Simmons Greg Wojt Tim O'neill Peter Dyakowski Marwan Hage* | 2001 2000 1999 1998 1997 1996 1995 1994 | Dave Hack Dave Hack Dave Hack Carl Coulter Tom Nutten Blaine Schmidt Dale Sanderson Dave Richardson | 1986 1985 1984 1983 1982 1981 1980 1979 | Miles Gorrell* Marv Allemang Henry Waszczuk Ross Francis Ed Fulton Henry Waszczuk Henry Waszczuk Larry Bulter |
| 2008 2007 2006 2005 2004 2003 2002 | Marwan Hage Marwan Hage George Hudson Wayne Smith Dave Hack Dave Hack Dave Hack | 1993 1992 1991 1990 1989 1988 1987 | Dave Richardson Jason Riley Dale Sanderson Miles Gorrell Miles Gorrell Dale Sanderson Miles Gorrell | 1978 1977 | Larry Butler Larry Butler |

| MOCT | NUTETA | NUING | DECEN | ICIVE D | IVALD |
|------|--------|-------|-------|---------|-------|

| 2016 John Chick 1994 Tim Cofield* In 1974 the Most Outstanding 2015 Simoni Lawrence* 1993 Tim Cofield Lineman Award was split into the 2014 Simoni Lawrence 1992 John Motton Most Outstanding Offensive Lineman 2013 Brian Bulcke 1991 Peter Giftopoulos and Most Outstanding Defensive Player. 2012 Renauld Williams 1990 Gary Wilkerson Player. 2011 Justin Hickman 1988 Lance Shields 1972 Ed Chalupka Bill Danychuk 2009 Markeith Knowlton 1987 Frank Robinson 1970 Angelo Mosca* 1971 Bill Danychuk 2008 Chris Thompson 1986 Less Browne 1969 Henry Sorrell 2007 Zeke Moreno 1985 Paul Bennett* 1968 Billy Ray Locklin 2006 Tay Cody 1984 Ben Zambiasi 1967 John Barrow* 2005 Adriano Belli 1983 Ben Zambiasi 1966 Billy Ray Locklin 2004 Dedric Mathis 1982 Ben Zambiasi 1966 Billy Ray Locklin 2004 Dedric Mathis 1982 Ben Zambiasi 1065 John Barrow* 2002 Rob Hitchcock 1980 Jerry Anderson 1963 Angelo Mosca* 2001 Joe Montford** 1978 Ray Nettles 1962 John Barrow* 1960 John Barrow* 1979 Galvin Tiggle** 1977 Mike Samples 1996 Mike Philbrick 1974 Fred Grambau 1995 Eric Carter 1973 Ed Chalupka |
|--|
| |



^{**} Denotes winner * Denotes runner up

125

| 2016 Brandon Revenberg 1999 2015 Terrence Toliver 1998 2014 Taylor Reed 1997 2013 C.J. Gable* 1996 2012 Josh Bartel 1995 2011 Chris Williams** 1994 2010 Marcus Thigpen* 1993 2009 Marquay McDaniel 1992 2008 Prechae Rodriguez 1991 2007 Nick Setta 1990 2006 Lawrence Gordon 1989 2005 Jesse Lumsden 1988 2004 Wayne Smith 1987 2003 Julian Radlein* 1986 2002 Tony Miles 1985 2001 Paul Lambert 1984 2000 Willie Fells 1983 | Corey Grant* Seth Dittman Archie Amerson Justin Ring Rob Hitchcock Hassan Bailey Michael O'Shea** David Lucas John Motton Bobby Dawson Stephen Jordon** Darrell Corbin Johnnie Jones Paul Osbaldiston Mike Derks Rod Skillman Johnny Shepherd** | 1982 1981 1980 1979 1978 1977 1976 1975 1974 1973 | Jeff Arp Howard Fields Jim Muller Jim Reid Ben Zambiasi* John Martini Allan Moffatt Angelo Santucci George Campbell Louis Clare Chuck Ealey** |
|--|---|--|---|

| | | | MOST OUTSTANDING SPECIAL TEAMS PLAYER | | | | | | |
|--|--------------|-----------------------------------|---------------------------------------|--------------|---------------------------------|--|------|------------------|--|
| | 2016 2015 | Brandon Banks* Brandon Banks** | | 2014 2013 | Justin Medlock Marc Beswick* | | 2012 | Chris Williams** | |





CANADIAN FOOTBALL HALL OF FAME INDUCTEES

PLAYERS

| NAME | POSITION | INDUCTED | CAREER |
|---------------------|-------------|----------|---------------------------------|
| Ben L. Simpson | HB/K | 1963 | 1904-10* |
| Brian Timmis | | 1963 | 1924-38 |
| David Sprague | RB | 1963 | 1930-32* |
| Ernie Cox | C | 1963 | 1919-31* |
| Frank Leadlay | | 1963 | 1915*, 19-20*,26*,30* |
| Joe (King) Krol | RB, QB, K | 1963 | 1942-44 |
| Ross Graig | RB | 1963 | 1909-10*, 11-28, 13-15*, 19-20* |
| Dr. Tom Casey | RB, DB | 1964 | 1949* |
| Huck Welch | RB/K | 1964 | 1928-29*, 35-37* |
| Robert Isbister | FW | 1965 | 1903-05*, 06-15, 19 |
| Johnny Ferraro | K/P, QB, FB | 1966 | 1934-35 |
| A.H (Cap) Fear | WB | 1967 | 1928-1932 |
| John Barrow | T, DT | 1967 | 1957-70 |
| Hal Patterson | WR | 1971 | 1961-67 |
| Bernie Faloney | QB | 1974 | 1957-64 |
| Tommy Joe Coffey | WR, K | 1977 | 1967-72 |
| Garney Henley | DB, WR | 1979 | 1960-75 |
| Pete Neumann | DE | 1979 | 1951-64 |
| Vince Scott | MG, G | 1982 | 1950-62 |
| Jake Gaudaur | C, LB | 1984 | 1950-51, 53 |
| Terry Evanshen | WR | 1984 | 1974-77 |
| Tony Gabriel | TE | 1984 | 1971-74 |
| Angelo Mosca | DT | 1987 | 1958-59, 62-72 |
| Jerry Keeling | QB | 1989 | 1975 |
| Don Sutherin | DB, K | 1992 | 1958, 60-66 |
| Ellison Kelly | G, T | 1992 | 1960-70 |
| Tom Clements | QB | 1994 | 1979, 81-83 |
| Dieter Brock | QB | 1995 | 1983-84 |
| Tommy Grant | WR, RB | 1995 | 1956-68 |
| Rocky DiPietro | SB | 1997 | 1978-91 |
| Bernie Custis | RB | 1998 | 1951-54 |
| Ralph Sazio | T, DT | 1998 | 1950-53 |
| Grover Covington | DE | 2002 | 1981-91 |
| Paul Bennett | DB | 2002 | 1984-87 |
| Ben Ambiasi | LB | 2004 | 1978-87 |
| Ed George | Ī | 2005 | 1979-80 |
| Ray Nettles | LB | 2005 | 1978 |
| Matt Dunigan | QB | 2006 | 1996 |
| Darren Flutie | WR | 2007 | 1998-2002 |
| Danny McManus | QB | 2011 | 1998-2005 |
| Terry Vaughn | WR | 2011 | 2006 |
| Damon Allen | QB | 2012 | 1992 |
| Eric Lapointe | RB | 2012 | 1999 |
| Joe Montford | DE | 2012 | 1996-01, 04 |
| Earl Winfield | WR | 2013 | 1987-97 |
| Miles Gorrell | T T | 2013 | 1985-91, 96 |
| Mike O'Shea | LB | 2016 | 1993-95, 2000 |
| Anthony Calvillo | QB | 2016 | 1995-97 |
| MILLIIVIIY VAIVIIIV | ÃΩ | 6010 | 1000-07 |



BUILDERS

| NAME | INDUCTED |
|---------------------|----------|
| Leonard (Lew) Back | 1971 |
| J.G. (Jake) Gaudaur | 1984 |
| Jimmie Simpson | 1986 |
| Harold E. Ballard | 1987 |
| Bernie Custis | 1992 |
| David Braley | 2012 |
| Bob O'Billovich | 2015 |





WALL OF HONOUR

PLAYERS

| NAME | INDUCTED | CAREER |
|------------------|----------|--------------------------------|
| NAME | INDUCTED | CAREER |
| Rocky DiPietro | 1997 | 1978-91 |
| Bernie Faloney | 1997 | 1957-64 |
| Ellison Kelly | 1998 | 1960-70 |
| Angelo Mosca | 1998 | 1958-59, 1962-72 |
| Tommy Joe Coffey | 1999 | 1967-72 |
| Garney Henley | 2000 | 1960-75 |
| John Barrow | 2001 | 1957-70 |
| Ben Zambiasi | 2002 | 1978-87 |
| Grover Covington | 2004 | 1981-91 |
| Jake Gaudaur | 2004 | 1940*, 1948-49*, 1950-51, 1953 |
| Earl Winfield | 2005 | 1987-97 |
| Bill Danychuk | 2006 | 1965-75 |
| Bob Krouse | 2007 | 1963-75 |
| Joe Zuger | 2007 | 1962-71 |
| Less Browne | 2008 | 1984-88 |
| Don Sutherin | 2008 | 1958, 1960-66 |
| Vince Scott | 2009 | 1949*, 1950, 1952-62 |
| Tommy Grant | 2010 | 1956-68 |
| Pete Neumann | 2011 | 1951-64 |
| Paul Osbaldiston | 2011 | 1986-2003 |
| Willie Bethea | 2012 | 1963-70 |

BUILDERS

| NAME | INDUCTED | CAREER |
|--------------|----------|---------|
| Ralph Sazio | 2003 | 1963-80 |
| Jake Gaudaur | 2004 | 1952-67 |



The Hamilton Tiger—Cats retired Angelo Mosca's jersey number 68 in a halftime ceremony at the team's August 27, 2015 game against the Montreal Alouettes at Tim Hortons Field. Mosca joined Bernie Faloney, who had his uniform number 10 retired by the Tiger—Cats in 1999, as the only players in the 148—year history of the organization to have their numbers retired.



RECORDS & HISTORY







HAMILTONTIGERCATS

HAMILTON TIGER-CATS REGULAR SEASON RECORD — 1950 TO 2016

| TEAM | SINCE | GP | W | L | T | OTL | PF | PA | PTS | PCT |
|--------------|---------|-------|-----|-----|----|-----|--------|--------|------|-------|
| 1950-2016 | 1950 | 1,078 | 514 | 547 | 17 | 3 | 24,520 | 25,695 | 1048 | 0.477 |
| HOME | 1950 | 539 | 308 | 224 | 7 | 2 | 12,826 | 11,742 | 865 | 0.571 |
| ROAD | 1950 | 539 | 206 | 323 | 10 | l | 11,694 | 13,953 | 674 | 0.382 |
| BC | 1961 | 91 | 35 | 53 | 3 | l | 2,154 | 2,524 | 74 | 0.385 |
| Calgary | 1961 | 91 | 30 | 61 | 0 | 2 | 2,005 | 2,550 | 62 | 0.330 |
| Edmonton | 1961 | 91 | 33 | 57 | l | 0 | 2,085 | 2,361 | 67 | 0.363 |
| Montreal | 1950 | 185 | 85 | 93 | 7 | 0 | 3,945 | 4,146 | 177 | 0.459 |
| Ottawa | 1950 | 173 | 99 | 72 | 0 | 0 | 3,811 | 3,650 | 198 | 0.572 |
| Saskatchewan | 1961 | 90 | 42 | 44 | 4 | 0 | 2,306 | 2,237 | 88 | 0.467 |
| Toronto | 1950 | 227 | 131 | 34 | 2 | 0 | 5,098 | 4,848 | 264 | 0.577 |
| Winnipeg | 1961 | 115 | 53 | 62 | 0 | 0 | 2,739 | 2,887 | 98 | 0.461 |
| Other teams | 1993-95 | 17 | 6 | ll | 0 | 0 | 380 | 483 | 12 | 0.353 |

EARLIER HAMILTON CLUBS (IRFU) — 1907 TO 1949

| TEAM | YEARS | GP | W | L | T | PF | PA | PTS | PCT |
|-------------------|-----------|-----|-----|----|----|-------|-------|-----|------|
| HAMILTON TIGERS | 1907-1947 | 219 | 120 | 88 | 11 | 2,664 | 2,030 | 251 | .573 |
| Home | | 110 | 73 | 32 | 5 | 1,546 | 914 | 151 | .686 |
| Road | | 109 | 47 | 56 | 6 | 1,118 | 1,116 | 100 | .459 |
| HAMILTON WILDCATS | 1948-1949 | 24 | 1 | 22 | 1 | 235 | 524 | 3 | .063 |
| Home | | 12 | l | 10 | l | 115 | 236 | 3 | .125 |
| Road | | 12 | 0 | 12 | 0 | 120 | 288 | 0 | .000 |



| 1950 | | | | | | | | |
|--------|--|-------------------|------------|----|----|--|--|--|
| 7-5-0 | 7-5-0 • 1st Lost East Final to Toronto Carl Voyles | | | | | | | |
| | Hom | ie rec: 4-2 Awa | ıy rec: 3- | 3 | | | | |
| Sep 02 | A | Ottawa | W | 26 | 17 | | | |
| Sep 04 | Н | Toronto | W | 13 | 6 | | | |
| Sep 09 | Н | Ottawa | L | 15 | 23 | | | |
| Sep 16 | A | Toronto | L | 8 | 48 | | | |
| Sep 23 | Н | Montreal | W | 18 | 12 | | | |
| Oct 01 | A | Montreal | L | 18 | 31 | | | |
| Oct 07 | A | Toronto | W | 29 | 23 | | | |
| Oct 09 | Н | Toronto | L | 19 | 20 | | | |
| Oct 14 | Н | Ottawa | W | 32 | 0 | | | |
| Oct 22 | A | Montreal | L | 13 | 16 | | | |
| Oct 28 | Н | Montreal | W | 29 | 18 | | | |
| Nov 04 | _ A | Ottawa | W | 11 | 3 | | | |

| | | 195 | 1 | | |
|-----------|--------|-------------------|-----------|---------|------|
| 7-5-0 • 2 | nd L | ost East Final to | Ottawa | Carl Vo | yles |
| | Hon | ne rec: 4-2 Awa | y rec: 3- | 3 | |
| Aug 29 | Н | Montreal | W | 37 | 6 |
| Sep 03 | Н | Toronto | W | 27 | 6 |
| Sep 08 | A | Toronto | W | 21 | 2 |
| Sep 15 | Н | Ottawa | W | 11 | 6 |
| Sep 23 | A | Montreal | L | 16 | 17 |
| Sep 29 | A | Ottawa | L | 18 | 20 |
| Oct 06 | A | Toronto | W | 22 | 6 |
| Oct 08 | Н | Toronto | L | 0 | 10 |
| Oct 14 | A | Montreal | W | 21 | 7 |
| Oct 20 | Н | Ottawa | L | 16 | 32 |
| Oct 27 | A | Ottawa | l | 9 | 13 |
| Nov 03 | H | Montreal | W | 31 | 6 |

9-2-1 • 1st | Lost East Final to Toronto | Carl Voyles Home rec: 5-1 | Away rec: 4-1-1 Sep 01 Toronto 13 33 Sep 06 8 A Ottawa W 30 Sep 13 H Montreal W 30 12 Sep 20 A Toronto T 13 13 Sep 27 Ottawa W 27 13 Oct 05 Montreal W 26 A 0 Toronto W 27 18 Oct 11 Oct 13 Н Toronto W 25 16 21 Oct 18 Montreal W Oct 26 Montreal 21 A L 18 H W Nov 01 Ottawa 25 23 Nov 08 Ottawa W 13

| | | 1953 | 3 | | |
|------------|-------|-------------------|------------|--------|-------|
| 8-6-0 • 2n | d V | Von Grey Cup vs V | /pg 12-6 | Carl V | oyles |
| | Ho | ne rec: 5-2 Awa | y rec: 3-4 | 4 | |
| Aug 29 | Н | Ottawa | W | 14 | 10 |
| Sep 07 | Н | Toronto | W | 14 | 12 |
| Sep 11 | Α | Montreal | L | 0 | 17 |
| Sep 16 | Н | Toronto | L | 20 | 21 |
| Sep 19 | A | Toronto | W | 12 | 9 |
| Sep 26 | Н | Montreal | W | 20 | 15 |
| Oct 03 | Α | Ottawa | L | 6 | 31 |
| Oct 10 | Α | Toronto | W | 26 | 0 |
| Oct 12 | Н | Toronto | L | 12 | 30 |
| Oct 17 | Α | Ottawa | W | 33 | 24 |
| Oct 24 | Α | Toronto | L | 5 | 17 |
| Oct 31 | Н | Montreal | W | 31 | 18 |
| Nov 08 | A | Montreal | L | 18 | 31 |
| Nov 14 | H | Ottawa | W | 18 | 8 |



| 1954 | | | | | | | | | |
|-----------|---|-------------------|-----------|----|----|--|--|--|--|
| 9-5-0 • 2 | 9-5-0 · 2nd Lost East Final to Montreal Carl Voyles | | | | | | | | |
| | Hom | ne rec: 5-2 Awa | y rec: 4- | 3 | | | | | |
| Aug 28 | Н | Montreal | L | 6 | 24 | | | | |
| Sep 04 | A | Toronto | W | 17 | 6 | | | | |
| Sep 06 | Н | Toronto | L | 7 | 21 | | | | |
| Sep 11 | A | Montreal | L | 3 | 21 | | | | |
| Sep 18 | Н | Montreal | W | 7 | 6 | | | | |
| Sep 25 | A | Ottawa | W | 38 | 12 | | | | |
| Oct 02 | Н | Ottawa | W | 45 | 0 | | | | |
| Oct 09 | Н | Toronto | W | 34 | 6 | | | | |
| Oct 11 | A | Toronto | W | 22 | 13 | | | | |
| Oct 16 | A | Montreal | L | 11 | 46 | | | | |
| Oct 23 | Н | Ottawa | W | 25 | 17 | | | | |
| Oct 30 | A | Ottawa | W | 30 | 9 | | | | |
| Nov 06 | A | Montreal | L | 15 | 19 | | | | |
| Nov 13 | Н | Toronto | W | 15 | 7 | | | | |

| 1955 | | | | | | |
|--------|---------|--------------------|-----------|----------|-----|--|
| 8-4-0 | 2nd L | ost East S/F to 1. | Toronto | Carl Voy | les | |
| | Hom | ie rec: 6-0 Awa | y rec: 2- | 4 | | |
| Sep 03 | A | Toronto | L | 6 | 31 | |
| Sep 05 | Н | Toronto | W | 37 | 12 | |
| Sep 10 | Н | Ottawa | W | 23 | 12 | |
| Sep 17 | A | Montreal | L | 20 | 38 | |
| Sep 24 | Н | Montreal | W | 22 | 13 | |
| Oct O1 | A | Ottawa | W | 40 | 0 | |
| Oct 08 | Н | Toronto | W | 15 | 11 | |
| Oct 10 | A | Toronto | l | 15 | 16 | |
| Oct 15 | Н | Ottawa | W | 28 | l | |
| Oct 22 | A | Ottawa | W | 21 | 12 | |
| Oct 29 | A | Montreal | l | 16 | 41 | |
| Nov 05 | Н | Montreal | W | 28 | 6 | |

| | | 1950 | 6 | | |
|-----------|---------|--------------------|------------------|-----------|------|
| 7-7-0 • 2 | nd Lo | st East Final to N | N ontreal | │ Jim Tri | mble |
| | Hom | ie rec: 4-3 Awa | ıy rec: 3- | 4 | |
| Aug 22 | H | Ottawa | L | 21 | 29 |
| Aug 29 | A | Toronto | W | 18 | 0 |
| Sep 03 | Н | Toronto | W | 31 | 21 |
| Sep 08 | A | Ottawa | W | 21 | 0 |
| Sep 12 | H | Toronto | L | 21 | 22 |
| Sep 14 | A | Toronto | L | 19 | 41 |
| Sep 22 | A | Montreal | L | 14 | 56 |
| Sep 29 | Н | Montreal | L | 43 | 44 |
| Oct 06 | H | Toronto | W | 42 | 6 |
| Oct 08 | A | Toronto | W | 34 | 29 |
| Oct 13 | H | Ottawa | W | 40 | 24 |
| Oct 20 | A | Montreal | L | 14 | 82 |
| Oct 27 | H | Montreal | W | 50 | 14 |
| Nov 03 | A | Ottawa | L | 15 | 17 |

| | | <mark></mark> 1957 | 7 | | | | | | |
|-------------|-------------------------------|--------------------|----------|-------|--------|--|--|--|--|
| 10-4-0 • 1: | st Wo | n Grey Cup over | Winnipeg | Jim T | rimble | | | | |
| | Home rec: 6-1 Away rec: 4-3 | | | | | | | | |
| Aug 20 | A | Ottawa | L | 7 | 20 | | | | |
| Aug 24 | Н | Montreal | W | 22 | 6 | | | | |
| Sep 02 | Н | Toronto | W | 35 | 8 | | | | |
| Sep 06 | A | Toronto | W | 20 | 9 | | | | |
| Sep 14 | Н | Ottawa | W | 18 | 14 | | | | |
| Sep 21 | A | Montreal | L | 8 | 18 | | | | |
| Sep 28 | Н | Montreal | L | 8 | 14 | | | | |
| Oct 05 | A | Ottawa | W | 18 | 17 | | | | |
| Oct 12 | Н | Toronto | W | 38 | 14 | | | | |
| Oct 14 | A | Toronto | W | 22 | 16 | | | | |
| Oct 19 | Н | Montreal | W | 18 | 15 | | | | |
| Oct 26 | A | Montreal | W | 19 | 17 | | | | |
| Nov 02 | A | Ottawa | L | 4 | 9 | | | | |
| Nov 09 | Н | Ottawa | W | 13 | 12 | | | | |



| 10-3-1 • 1st Lost Grey Cup to Winnipeg Ji | m Trimbl | е |
|---|----------|----|
| | | |
| Home rec: 7-0 Away rec: 3-3-1 | | |
| Aug 19 A Montreal W | 27 | 14 |
| Aug 23 H Ottawa W | 13 | 7 |
| Sep 01 H Toronto W | 31 | 24 |
| Sep 05 A Toronto W | 26 | 17 |
| Sep 14 H Ottawa W | 24 | 18 |
| Sep 20 A Montreal T | 21 | 21 |
| Sep 27 H Montreal W | 35 | 29 |
| Oct 04 A Ottawa W | 14 | l |
| Oct 11 H Toronto W | 28 | 15 |
| Oct 13 A Toronto L | 0 | 37 |
| Oct 18 H Montreal W | 29 | 10 |
| Oct 25 A Montreal L | 12 | 28 |
| Nov Ol A Ottawa L | 8 | 14 |
| Nov 08 H Ottawa W | 23 | 0 |

| | | 1959 | 9 | | |
|--------|---------|-------------------|------------|---------|------|
| 10-4-0 | 1st L | ost Grey Cup to V | Vinnipeg | Jim Tri | mble |
| | Hor | ne rec: 6-1 Awa | y rec: 4-6 | } | |
| Aug 18 | Н | Montreal | W | 22 | 16 |
| Aug 21 | A | Toronto | W | 16 | 7 |
| Aug 29 | Н | Ottawa | W | 34 | 10 |
| Sep 07 | Н | Toronto | W | 37 | 3 |
| Sep 12 | A | Montreal | L | 21 | 27 |
| Sep 16 | Н | Montreal | W | 25 | 13 |
| Sep 20 | A | Toronto | W | 34 | 17 |
| Sep 26 | A | Ottawa | W | 23 | 14 |
| Oct 03 | Н | Ottawa | L | 7 | 9 |
| Oct 10 | A | Toronto | W | 13 | 7 |
| Oct 12 | Н | Toronto | W | 20 | 7 |
| Oct 17 | A | Ottawa | L | 16 | 17 |
| Oct 24 | Н | Montreal | W | 16 | 0 |
| Oct 31 | A | Montreal | L | 14 | 15 |

1960 4-10-0 - 4th \mid Did not make playoffs \mid Jim Trimble Home rec: 2-5 | Away rec: 2-5 Aug 16 Aug 20 Aug 29 Montreal l 23 10 H Ottawa 6 35 L A Ottawa 29 21 Sep 05 H Toronto 21 12 32 Sep 11 Toronto 16 Sep 14 23 29 Montreal W 22 A Sep 17 Sep 24 Montreal 30 H Ottawa 21 35 L Oct 01 Ottawa W 27 18 Oct 07 A Toronto L 14 24 Oct 10 Toronto W 20 16 Oct 15 A Montreal 21 43 L Oct 22 H Montreal 22 30 L Oct 29 H Ottawa W 26 24

| | | 196 I | | | |
|--------|---------|--------------------|---------|---------|------|
| 10-4-0 | 1st L | ost Grey Cup to W. | innipeg | Jim Tri | mble |
| | Hoi | ne rec: 5-2 Away | rec: 5- | 2 | |
| Aug 15 | Н | BC | W | 30 | 21 |
| Aug 20 | A | Toronto | W | 28 | 24 |
| Aug 31 | A | Winnipeg | W | 30 | 9 |
| Sep 04 | H | Toronto | W | 21 | 19 |
| Sep 11 | Н | Edmonton | W | 32 | 15 |
| Sep 16 | A | Calgary | W | 37 | 36 |
| Sep 18 | A | Saskatchewan | W | 22 | 15 |
| Sep 23 | Н | Montreal | L | 7 | 28 |
| Sep 30 | A | Ottawa | l | 21 | 47 |
| Oct 09 | H | Ottawa | L | 10 | 14 |
| Oct 15 | A | Toronto | W | 37 | 10 |
| Oct 22 | Н | Montreal | W | 15 | 5 |
| Oct 28 | Н | Ottawa | W | 44 | 29 |
| Nov 04 | A | Montreal | L | 6 | 21 |



| 1962 | | | | | | | | | |
|-----------|---|--------------|---|----|----|--|--|--|--|
| 9-4-1 • 1 | 9-4-1 • 1st Lost Grey Cup to Winnipeg Jim Trimble | | | | | | | | |
| | Home rec: 4-2-1 Away rec: 5-2 | | | | | | | | |
| Aug 09 | A | Ottawa | W | 28 | 16 | | | | |
| Aug 18 | Н | Toronto | W | 29 | 23 | | | | |
| Aug 24 | A | Montreal | W | 31 | 11 | | | | |
| Sep 03 | Н | Montreal | T | 25 | 25 | | | | |
| Sep 10 | Н | Winnipeg | L | 10 | 16 | | | | |
| Sep 14 | A | Edmonton | W | 16 | 15 | | | | |
| Sep 17 | A | BC | W | 31 | 6 | | | | |
| Sep 24 | Н | Calgary | L | 21 | 38 | | | | |
| Sep 29 | A | Ottawa | L | 0 | 27 | | | | |
| Oct 06 | A | Toronto | L | 9 | 10 | | | | |
| Oct 15 | Н | Saskatchewan | W | 67 | 21 | | | | |
| Oct 21 | Н | Toronto | W | 27 | 24 | | | | |
| Oct 27 | A | Montreal | W | 24 | 20 | | | | |
| Nov 04 | Н | Ottawa | W | 40 | 34 | | | | |

| 1963 10-4-0 · 1st Won Grey Cup over BC Ralph Sazio | | | | | | | |
|---|---|--------------------|---|----|----|--|--|
| | | ne rec: 7-0 Away | | | | | |
| Aug 10 | Н | Montreal | W | 30 | 7 | | |
| Aug 15 | Α | Saskatchewan | l | 3 | 5 | | |
| Aug 19 | A | Calgary | L | 31 | 35 | | |
| Aug 24 | Н | Ottawa | W | 20 | 16 | | |
| Sep 02 | Н | Toronto | W | 7 | l | | |
| Sep 07 | A | Ottawa | L | 27 | 28 | | |
| Sep 15 | Α | Toronto | l | 7 | 15 | | |
| Sep 21 | Н | BC | W | 38 | 21 | | |
| Sep 29 | Н | Montreal | W | 24 | 14 | | |
| Oct 07 | A | Winnipeg | W | 26 | 14 | | |
| Oct 14 | Н | Edmonton | W | 28 | 17 | | |
| Oct 20 | A | Toronto | W | 11 | 10 | | |
| Oct 26 | Н | Ottawa | W | 11 | 10 | | |
| Nov 03 | A | Montreal | W | 49 | 21 | | |

| 1964 | | | | | | | | | | |
|--|--------|---|--------------|---|----|----|--|--|--|--|
| 10-3-1 • 1st Lost Grey Cup to BC Ralph Sazio | | | | | | | | | | |
| Home rec: 5-2 Away rec: 5-1-1 | | | | | | | | | | |
| | Aug 08 | Н | Montreal | L | 5 | 33 | | | | |
| | Aug 14 | A | Ottawa | L | 10 | 13 | | | | |
| | Aug 21 | Н | Winnipeg | W | 32 | 29 | | | | |
| | Aug 27 | A | Montreal | W | 32 | 1 | | | | |
| | Sep 07 | Н | Toronto | W | 24 | 8 | | | | |
| | Sep 15 | Н | Calgary | L | 18 | 20 | | | | |
| | Sep 20 | A | Toronto | W | 27 | 14 | | | | |
| | Sep 26 | A | BC | Ţ | 16 | 16 | | | | |
| | Sep 28 | A | Edmonton | W | 43 | 14 | | | | |
| | Oct 04 | Н | Saskatchewan | W | 17 | 15 | | | | |
| | Oct 12 | Н | Ottawa | W | 23 | ì | | | | |
| | Oct 17 | A | Ottawa | W | 34 | 16 | | | | |
| | Oct 24 | H | Toronto | W | 27 | 7 | | | | |
| | Nov O1 | Δ | Montreal | W | 21 | 1Л | | | | |

| 10-4-0 • 1st Won Grey Cup over Winnipeg Ralph Sazio Home rec: 8-1 Away rec: 4-3 Aug 07 H Montreal W 18 9 Aug 13 A Toronto W 17 7 | |
|--|--|
| Aug 07 H Montreal W 18 9 Aug 13 A Toronto W 17 7 | |
| Aug 13 A Toronto W 17 7 | |
| | |
| n 01 | |
| Aug 21 H Ottawa W 27 1 | |
| Aug 28 A Calgary L 11 18 | |
| Aug 31 A Saskatchewan W 30 6 | |
| Sep 06 H Montreal W 17 2 | |
| Sep 11 A Ottawa L 13 28 | |
| Sep 19 A Toronto W 33 O | |
| Sep 28 H Edmonton L 3 9 | |
| Oct 03 A Winnipeg L 21 26 | |
| Oct 11 H Ottawa W 25 23 | |
| Oct 17 H BC W 25 7 | |
| Oct 23 A Montreal W 6 2 | |
| Oct 31 H Toronto W 35 21 | |



| 1966 | | | | | | | | | |
|---|-------------------------------|--------------|---|----|----|--|--|--|--|
| 9-5-0 • 2nd Lost East Final to Ottawa Ralph Sazio | | | | | | | | | |
| | Home rec: 6-1 Away rec: 3-4 | | | | | | | | |
| Aug 28 | A | Toronto | W | 18 | 8 | | | | |
| Sep 04 | Н | Calgary | W | 21 | 3 | | | | |
| Sep 06 | Н | Toronto | W | 23 | 10 | | | | |
| Sep 11 | A | Montreal | l | 8 | 16 | | | | |
| Sep 18 | Н | Ottawa | W | 16 | 12 | | | | |
| Sep 25 | A | Ottawa | L | 16 | 27 | | | | |
| Oct 02 | Н | Montreal | W | 33 | 4 | | | | |
| Oct 09 | Н | Saskatchewan | W | 29 | 7 | | | | |
| Oct 11 | A | Edmonton | W | 28 | 7 | | | | |
| Oct 16 | A | BC | L | 10 | 17 | | | | |
| Oct 23 | Н | Winnipeg | W | 8 | 7 | | | | |
| Oct 30 | A | Ottawa | L | 18 | 20 | | | | |
| Nov 06 | A | Montreal | W | 31 | 14 | | | | |
| Nov 13 | Н | Toronto | L | 5 | 8 | | | | |

| 1967 | | | | | | | | |
|-------------------------------|-----|------------------|--------|---------|------|--|--|--|
| 10-4-0 | 1st | Won Grey Cup ove | r Sask | Ralph S | azio | | | |
| Home rec: 5-2 Away rec: 5-2 | | | | | | | | |
| Aug 12 | Н | Edmonton | L | 14 | 20 | | | |
| Aug 17 | Α | Montreal | W | 17 | 16 | | | |
| Aug 23 | Н | Ottawa | W | 22 | 17 | | | |
| Sep 04 | Н | Toronto | W | 12 | 9 | | | |
| Sep 10 | A | Toronto | W | 23 | 15 | | | |
| Sep 17 | А | Ottawa | W | 16 | 14 | | | |
| Sep 23 | Н | Montreal | W | 19 | l | | | |
| Oct 01 | Н | Ottawa | L | 8 | 17 | | | |
| Oct 07 | A | Calgary | L | 10 | 34 | | | |
| Oct 09 | А | Saskatchewan | L | 21 | 22 | | | |
| Oct 15 | Н | BC | W | 22 | 17 | | | |
| Oct 22 | Α | Winnipeg | W | 31 | 4 | | | |
| Oct 29 | Н | Montreal | W | 26 | 4 | | | |
| Nov 05 | A | Toronto | W | 9 | 5 | | | |

| 1968 | | | | | | | | |
|---|---|--------------|---|----|----|--|--|--|
| 6-7-1 • 3rd Lost East S/F at Toronto Joe Restic | | | | | | | | |
| Home rec: 3-4 Away rec: 3-3-1 | | | | | | | | |
| Aug Ol | Н | Ottawa | L | 13 | 53 | | | |
| Aug 10 | A | Montreal | W | 31 | 25 | | | |
| Aug 17 | Н | Saskatchewan | W | 9 | 3 | | | |
| Aug 28 | A | Montreal | L | 21 | 23 | | | |
| Sep 02 | Н | Toronto | L | 15 | 18 | | | |
| Sep 08 | A | Toronto | W | 20 | 6 | | | |
| Sep 18 | A | Calgary | L | 14 | 35 | | | |
| Sep 28 | Н | Edmonton | W | 31 | 7 | | | |
| Sep 30 | Н | BC | W | 16 | 13 | | | |
| Oct 05 | A | Winnipeg | W | 23 | 13 | | | |
| Oct 13 | Н | Ottawa | L | 23 | 36 | | | |
| Oct 19 | A | Ottawa | L | 24 | 27 | | | |
| Oct 27 | Н | Toronto | L | l | 12 | | | |
| Nov O2 | A | Montreal | T | 21 | 21 | | | |
| | | | | | | | | |

| 1969 | | | | | | | | |
|---|---|--------------|---|----|----|--|--|--|
| 8-5-1 • 3rd Lost East S/F at Toronto Joe Restic | | | | | | | | |
| Home rec: 4-2-1 Away rec: 4-3 | | | | | | | | |
| Jul 31 | A | Toronto | W | 34 | 28 | | | |
| Aug 09 | Н | Montreal | T | 22 | 22 | | | |
| Aug 16 | Н | BC | W | 25 | 0 | | | |
| Aug 25 | A | Calgary | W | 27 | 26 | | | |
| Sep 01 | Н | Ottawa | W | 27 | 22 | | | |
| Sep 10 | A | Winnipeg | W | 17 | 7 | | | |
| Sep 14 | A | Saskatchewan | W | 31 | 29 | | | |
| Sep 21 | Н | Montreal | L | 35 | 41 | | | |
| Sep 30 | Н | Edmonton | W | 17 | 12 | | | |
| Oct 04 | A | Ottawa | L | 20 | 28 | | | |
| Oct 13 | Н | Toronto | l | 7 | 17 | | | |
| Oct 19 | A | Toronto | L | 8 | 51 | | | |
| Oct 26 | A | Montreal | L | 9 | 25 | | | |
| Nov O1 | Н | Ottawa | W | 28 | 7 | | | |



| 1970 | | | | | | | | | |
|-----------|--|--------------------|----------|-----|----|--|--|--|--|
| 8-5-1 • 1 | 8-5-1 • 1st Lost East Final to Montreal Joe Restic | | | | | | | | |
| | Hom | ie rec: 5-2 Away | rec: 3-3 | }-1 | | | | | |
| Jul 29 | A | Ottawa | W | 17 | 15 | | | | |
| Aug 08 | Н | Saskatchewan | L | 22 | 23 | | | | |
| Aug 13 | A | Toronto | L | 3 | 29 | | | | |
| Aug 22 | Н | Winnipeg | W | 27 | 6 | | | | |
| Sep 07 | Н | Montreal | W | 17 | 12 | | | | |
| Sep 12 | A | Montreal | L | 23 | 38 | | | | |
| Sep 16 | Н | Calgary | W | 39 | 18 | | | | |
| Sep 23 | A | BC | W | 26 | 14 | | | | |
| Sep 26 | A | Edmonton | L | 13 | 34 | | | | |
| Oct 04 | Н | Toronto | L | 14 | 33 | | | | |
| Oct 12 | Н | Ottawa | W | 24 | 17 | | | | |
| Oct 17 | A | Ottawa | W | 22 | 15 | | | | |
| Oct 25 | Н | Toronto | W | 27 | 7 | | | | |
| Nov O1 | A | Montreal | T | 18 | 18 | | | | |

| 1971 | | | | | | | | |
|---|---|--------------|---|----|----|--|--|--|
| 7-7-0 • 2nd Lost East Final to Toronto Al Dorow | | | | | | | | |
| Home rec: 5-2 Away rec: 2-5 | | | | | | | | |
| Jul 29 | Н | Edmonton | W | 17 | 15 | | | |
| Aug 11 | A | Ottawa | W | 20 | 17 | | | |
| Aug 25 | Н | Montreal | L | 8 | 12 | | | |
| Sep 01 | A | Montreal | L | 24 | 25 | | | |
| Sep 06 | Н | Toronto | W | 30 | 17 | | | |
| Sep 12 | A | Toronto | L | 14 | 23 | | | |
| Sep 18 | Н | Montreal | W | 10 | 9 | | | |
| Sep 26 | Н | Ottawa | W | 19 | 7 | | | |
| Oct 03 | A | Calgary | L | 1 | 17 | | | |
| Oct 06 | A | Saskatchewan | L | 20 | 28 | | | |
| Oct 11 | Н | BC | W | 36 | 3 | | | |
| Oct 17 | A | Winnipeg | l | 4 | 18 | | | |
| Oct 23 | Н | Ottawa | l | 16 | 40 | | | |
| Oct 31 | A | Toronto | W | 23 | 15 | | | |

| 1972 | | | | | | | | | |
|--|-----|--------------------|---------|----|----|--|--|--|--|
| 11-3-0 • 1st Won Grey Cup over Sask Jerry Williams | | | | | | | | | |
| | Hoi | me rec: 6-1 Away | rec: 5- | 2 | | | | | |
| Jul 31 | Н | Saskatchewan | W | 20 | 17 | | | | |
| Aug 08 | A | BC | L | 17 | 19 | | | | |
| Aug 11 | A | Edmonton | L | 27 | 30 | | | | |
| Aug 19 | Н | Montreal | L | 23 | 25 | | | | |
| Aug 24 | A | Montreal | W | 25 | 12 | | | | |
| Sep 04 | Н | Ottawa | W | 17 | 16 | | | | |
| Sep 10 | A | Toronto | W | 22 | 18 | | | | |
| Sep 16 | A | Ottawa | W | 30 | 22 | | | | |
| Sep 24 | Н | Toronto | W | 41 | 14 | | | | |
| Oct O1 | A | Ottawa | W | 25 | 20 | | | | |
| Oct 07 | Н | Calgary | W | 50 | 24 | | | | |
| Oct 14 | A | Montreal | W | 31 | 26 | | | | |
| Oct 21 | Н | Winnipeg | W | 18 | 3 | | | | |
| Nov 05 | Н | Toronto | W | 26 | 16 | | | | |

| 1973 | | | | | | | | |
|---------|-------------------------------|--------------------|-----------|------------|----|--|--|--|
| 7-7-0 • | 4th 1 | Did not make playo | offs Je | rry Willia | ms | | | |
| | Home rec: 3-4 Away rec: 4-3 | | | | | | | |
| Aug Ol | Н | Montreal | L | 9 | 18 | | | |
| Aug 07 | A | Montreal | L | 14 | 21 | | | |
| Aug 13 | A | Ottawa | W | 25 | 16 | | | |
| Aug 22 | Н | Toronto | W | 38 | 4 | | | |
| Sep 03 | Н | BC | W | 44 | 24 | | | |
| Sep 09 | A | Toronto | L | 7 | 16 | | | |
| Sep 15 | Н | Ottawa | L | 19 | 21 | | | |
| Sep 24 | Н | Edmonton | L | 17 | 22 | | | |
| Sep 30 | A | Calgary | W | 31 | 29 | | | |
| Oct 03 | A | Winnipeg | W | 21 | 18 | | | |
| Oct 08 | Н | Ottawa | L | 13 | 16 | | | |
| Oct 14 | A | Toronto | W | 16 | 11 | | | |
| Oct 28 | A | Saskatchewan | L | 25 | 34 | | | |
| Nov 04 | H | Montreal | W | 25 | 13 | | | |



| 1974 | | | | | | | | |
|--|---|--------------|---|----|----|--|--|--|
| 7-9-0 • 3rd Lost East S/F at Ottawa Jerry Williams | | | | | | | | |
| Home rec: 6-2 Away rec: 1-7 | | | | | | | | |
| Jul 24 | A | Montreal | L | 12 | 20 | | | |
| Jul 30 | Н | Toronto | W | 29 | 22 | | | |
| Aug 06 | A | Ottawa | l | 25 | 30 | | | |
| Aug 14 | A | Toronto | l | 6 | 17 | | | |
| Aug 20 | Н | Montreal | W | 11 | 7 | | | |
| Aug 25 | A | Montreal | L | 10 | 29 | | | |
| Sep 02 | Н | Ottawa | W | 11 | 10 | | | |
| Sep 07 | A | Ottawa | W | 16 | 10 | | | |
| Sep 11 | Н | Calgary | W | 27 | 0 | | | |
| Sep 18 | Н | Saskatchewan | W | 23 | 10 | | | |
| Sep 25 | A | Edmonton | L | 29 | 31 | | | |
| Sep 29 | A | BC | L | 10 | 32 | | | |
| Oct 06 | Н | Ottawa | L | 21 | 33 | | | |
| Oct 14 | Н | Winnipeg | L | 12 | 19 | | | |
| Oct 27 | A | Toronto | l | 11 | 19 | | | |
| Nov 03 | Н | Toronto | W | 26 | 24 | | | |
| | | | | | | | | |

| 1975 | | | | | | | | | |
|---|---|--------------|---|----|----|--|--|--|--|
| 5-10-1 • 3rd Lost East S/F at Montreal Jerry Williams | | | | | | | | | |
| Home rec: 3-5 Away rec: 2-5-1 | | | | | | | | | |
| Jul 23 | Н | Montreal | L | 23 | 33 | | | | |
| Jul 30 | Н | Ottawa | L | 9 | 31 | | | | |
| Aug 05 | A | Montreal | W | 15 | 8 | | | | |
| Aug 13 | A | Toronto | L | 7 | 27 | | | | |
| Aug 19 | Н | Montreal | L | 13 | 35 | | | | |
| Sep Ol | Н | Toronto | W | 20 | 11 | | | | |
| Sep 07 | A | Ottawa | L | 31 | 56 | | | | |
| Sep 14 | Н | Edmonton | L | 3 | 17 | | | | |
| Sep 21 | A | Saskatchewan | T | 28 | 28 | | | | |
| Sep 24 | A | Winnipeg | L | 32 | 34 | | | | |
| Oct O1 | Н | Ottawa | L | 11 | 16 | | | | |
| Oct 08 | A | Ottawa | L | 4 | 31 | | | | |
| Oct 12 | Н | BC | W | 14 | 8 | | | | |
| Oct 18 | A | Calgary | W | 25 | 23 | | | | |
| Oct 25 | A | Toronto | L | 23 | 27 | | | | |
| Nov O1 | Н | Toronto | W | 26 | 10 | | | | |

| 1976 | | | | | | | | | |
|-------------|--------|----------------------|---------|------------|------|--|--|--|--|
| 8-8-0 • 2no | d Lo | st East Final to Ott | awa 🗀 | Dickson, S | Shaw | | | | |
| | Hor | me rec: 4-4 Away | rec: 4- | 4 | | | | | |
| Jul 21 | Н | Ottawa | L | 16 | 42 | | | | |
| Jul 29 | A | BC | l | 14 | 39 | | | | |
| Aug 07 | Н | Saskatchewan | l | 8 | 24 | | | | |
| Aug 12 | A | Montreal | W | 12 | 11 | | | | |
| Aug 18 | A | Toronto | L | 11 | 14 | | | | |
| Aug 25 | Н | Calgary | W | 18 | ll | | | | |
| Aug 31 | A | Edmonton | L | 1 | 5 | | | | |
| Sep 06 | Н | Winnipeg | W | 17 | 15 | | | | |
| Sep 12 | A | Toronto | L | 22 | 31 | | | | |
| Sep 19 | A | Ottawa | W | 28 | 21 | | | | |
| Sep 25 | Н | Toronto | W | 29 | 14 | | | | |
| Oct 03 | A | Montreal | W | 26 | 19 | | | | |
| Oct 11 | Н | Montreal | L | 9 | 34 | | | | |
| Oct 24 | Н | Ottawa | l | 10 | 48 | | | | |
| Oct 31 | A | Ottawa | W | 25 | 6 | | | | |
| Nov 07 | Н | Toronto | W | 23 | 14 | | | | |

| S-11-0 • 2nd Did not make playoffs Bob Shaw Home rec: 4-4 Away rec: 1-7 | Ið / / | | | | | | | | |
|--|---|----|-------------------|-----------|----|----|--|--|--|
| Jul 12 H Toronto W 21 20 Jul 19 A Calgary L 11 13 Aug 02 H Montreal L 11 21 Aug 10 A Toronto L 1 22 Aug 16 A Ottawa L 17 31 Aug 24 H Edmonton W 27 22 Aug 30 A Winnipeg L 19 20 Sep 05 H Ottawa L 18 33 Sep 10 A Toronto W 25 12 Sep 18 A Saskatchewan L 17 38 Sep 25 H Montreal W 20 19 Oct 10 H Toronto L 2 43 Oct 23 H BC W 31 21 Oct 23 H Montreal L 11 18 | 5-11-0 • 2nd Did not make playoffs Bob Shaw | | | | | | | | |
| Jul 19 A Calgary L 11 13 Aug 02 H Montreal L 11 21 Aug 10 A Toronto L 1 22 Aug 16 A Ottawa L 17 31 Aug 24 H Edmonton W 27 22 Aug 30 A Winnipeg L 18 33 Sep 05 H Ottawa L 18 33 Sep 10 A Toronto W 25 12 Sep 18 A Saskatchewan L 17 38 Sep 25 H Montreal W 20 19 Oct 10 H Toronto L 2 43 Oct 15 A Ottawa L 28 36 Oct 23 H BC W 31 21 Oct 29 A Montreal L 11 18 | | Но | me rec: 4-4 Awa | y rec: 1- | 7 | | | | |
| Aug 02 H Montreal L 11 21 Aug 10 A Toronto L 1 22 Aug 16 A Ottawa L 17 31 Aug 24 H Edmonton W 27 22 Aug 30 A Winnipeg L 19 20 Sep 05 H Ottawa L 18 33 Sep 10 A Toronto W 25 12 Sep 18 A Saskatchewan L 17 38 Sep 25 H Montreal W 20 19 Oct 10 H Toronto L 2 43 Oct 15 A Ottawa L 28 36 Oct 23 H BC W 31 21 Oct 29 A Montreal L 11 | Jul 12 | Н | Toronto | W | 21 | 20 | | | |
| Aug 10 A Toronto L 1 22 Aug 16 A Ottawa L 17 31 Aug 24 H Edmonton W 27 22 Aug 30 A Winnipeg L 18 33 Sep 05 H Ottawa L 18 33 Sep 10 A Toronto W 25 12 Sep 18 A Saskatchewan L 17 38 Sep 25 H Montreal W 20 19 Oct 10 H Toronto L 2 43 Oct 15 A Ottawa L 28 36 Oct 23 H BC W 31 21 Oct 29 A Montreal L 11 18 | Jul 19 | A | Calgary | L | 11 | 13 | | | |
| Aug 16 A Ottawa L 17 31 Aug 24 H Edmonton W 27 22 Aug 30 A Winnipeg L 18 33 Sep 05 H Ottawa L 18 33 Sep 10 A Toronto W 25 12 Sep 18 A Saskatchewan L 17 38 Sep 25 H Montreal W 20 19 Oct 10 H Toronto L 2 43 Oct 15 A Ottawa L 28 36 Oct 23 H BC W 31 21 Oct 29 A Montreal L 11 18 | Aug O2 | Н | Montreal | L | 11 | 21 | | | |
| Aug 24 H Edmonton W 27 22 Aug 30 A Winnipeg L 19 20 Sep 05 H Ottawa L 18 33 Sep 10 A Toronto W 25 12 Sep 18 A Saskatchewan L 17 38 Sep 25 H Montreal W 20 19 Oct 10 H Toronto L 2 43 Oct 15 A Ottawa L 28 36 Oct 23 H BC W 31 21 Oct 29 A Montreal L 11 18 | Aug 10 | Α | Toronto | L | l | 22 | | | |
| Aug 30 A Winnipeg L 19 20 Sep 05 H Ottawa L 18 33 Sep 10 A Toronto W 25 12 Sep 18 A Saskatchewan L 17 38 Sep 25 H Montreal W 20 19 Oct 10 H Toronto L 2 43 Oct 15 A Ottawa L 28 36 Oct 23 H BC W 31 21 Oct 29 A Montreal L 11 18 | Aug 16 | A | Ottawa | L | 17 | 31 | | | |
| Sep 05 H Ottawa L 18 33 Sep 10 A Toronto W 25 12 Sep 18 A Saskatchewan L 17 38 Sep 25 H Montreal W 20 19 Oct 10 H Toronto L 2 43 Oct 15 A Ottawa L 28 36 Oct 23 H BC W 31 21 Oct 29 A Montreal L 11 18 | Aug 24 | Н | Edmonton | W | 27 | 22 | | | |
| Sep 10 A Toronto W 25 12 Sep 18 A Saskatchewan L 17 38 Sep 25 H Montreal W 20 19 Oct 10 H Toronto L 2 43 Oct 15 A Ottawa L 28 36 Oct 23 H BC W 31 21 Oct 29 A Montreal L 11 18 | Aug 30 | A | Winnipeg | L | 19 | 20 | | | |
| Sep 18 A Saskatchewan L 17 38 Sep 25 H Montreal W 20 19 Oct 10 H Toronto L 2 43 Oct 15 A Ottawa L 28 36 Oct 23 H BC W 31 21 Oct 29 A Montreal L 11 18 | Sep 05 | Н | Ottawa | L | 18 | 33 | | | |
| Sep 25 H Montreal W 20 19 Oct 10 H Toronto L 2 43 Oct 15 A Ottawa L 28 36 Oct 23 H BC W 31 21 Oct 29 A Montreal L 11 18 | Sep 10 | A | Toronto | W | 25 | 12 | | | |
| Oct 10 H Toronto L 2 43 Oct 15 A Ottawa L 28 36 Oct 23 H BC W 31 21 Oct 29 A Montreal L 11 18 | Sep 18 | A | Saskatchewan | L | 17 | 38 | | | |
| Oct 15 A Ottawa L 28 36 Oct 23 H BC W 31 21 Oct 29 A Montreal L 11 18 | Sep 25 | Н | Montreal | W | 20 | 19 | | | |
| Oct 23 H BC W 31 21 Oct 29 A Montreal L 11 18 | Oct 10 | Н | Toronto | L | 2 | 43 | | | |
| Oct 29 A Montreal L 11 18 | Oct 15 | A | Ottawa | l | 28 | 36 | | | |
| | Oct 23 | Н | BC | W | 31 | 21 | | | |
| Nov 06 H Ottawa L 24 25 | Oct 29 | A | Montreal | l | 11 | 18 | | | |
| | Nov 06 | Н | Ottawa | L | 24 | 25 | | | |



| | | 1978 | } | | | | | | |
|---------------------------------|---------|--------------------|-----------|------------|-------|--|--|--|--|
| 5-10-1 • 3r | d Los | st East S/F at Mon | treal I | Dimitroff, | Payne | | | | |
| Home rec: 5-3 Away rec: 0-7-1 | | | | | | | | | |
| Jul 12 | A | Toronto | L | 22 | 34 | | | | |
| Jul 19 | Н | Saskatchewan | W | 27 | 23 | | | | |
| Jul 26 | A | Montreal | L | 12 | 24 | | | | |
| Aug 01 | A | BC | Ţ | 22 | 22 | | | | |
| Aug 09 | Н | Winnipeg | L | 7 | 29 | | | | |
| Aug 15 | A | Ottawa | L | 6 | 32 | | | | |
| Aug 23 | Н | Ottawa | L | 8 | 36 | | | | |
| Sep 04 | Н | Toronto | W | 19 | 16 | | | | |
| Sep 10 | A | Edmonton | L | 16 | 56 | | | | |
| Sep 17 | A | Montreal | L | 4 | 14 | | | | |
| Sep 23 | Н | Montreal | W | 17 | 6 | | | | |
| Oct 09 | Н | Ottawa | W | 25 | 5 | | | | |
| Oct 14 | A | Toronto | L | 7 | 21 | | | | |
| Oct 22 | Н | Calgary | L | 1 | 35 | | | | |
| Oct 28 | A | Ottawa | L | 9 | 34 | | | | |
| Nov 05 | Н | Toronto | W | 23 | 16 | | | | |

| | | 1979 |) | | | | | | | |
|--------|---|--------------|-----------|----|----|--|--|--|--|--|
| 6-10-0 | 6-10-0 • 3rd Lost East S/F at Ottawa John Payne | | | | | | | | | |
| | Home rec: 3-5 Away rec: 3-5 | | | | | | | | | |
| Jul 11 | A | Ottawa | L | 19 | 30 | | | | | |
| Jul 18 | Н | Toronto | L | 11 | 18 | | | | | |
| Jul 25 | A | Saskatchewan | W | 24 | 20 | | | | | |
| Aug 01 | Н | Montreal | L | 8 | 21 | | | | | |
| Aug 08 | A | Toronto | L | 0 | 25 | | | | | |
| Aug 14 | A | Winnipeg | ı | 21 | 27 | | | | | |
| Aug 21 | Н | BC | L | 16 | 22 | | | | | |
| Sep 03 | Н | Ottawa | W | 16 | 9 | | | | | |
| Sep 08 | A | Ottawa | i | 4 | 44 | | | | | |
| Sep 16 | Н | Montreal | ı | 14 | 21 | | | | | |
| Sep 23 | Н | Edmonton | l | 21 | 22 | | | | | |
| Sep 29 | A | Toronto | W | 17 | 16 | | | | | |
| Oct 08 | Н | Toronto | W | 42 | 3 | | | | | |
| Oct 14 | A | Calgary | W | 26 | 16 | | | | | |
| Oct 21 | H | Ottawa | W | 21 | 3 | | | | | |
| Nov 04 | A | Montreal | Ĺ | 20 | 41 | | | | | |

| 1980 | | | | | | | | | | |
|--|---|--------------|---|----|----|--|--|--|--|--|
| 8-7-1 • 1st Lost Grey Cup to Edmonton John Payne | | | | | | | | | | |
| Home rec: 5-3 Away rec: 3-4-1 | | | | | | | | | | |
| Jul 15 | Н | Ottawa | W | 41 | 23 | | | | | |
| Jul 22 | A | Montreal | L | 14 | 17 | | | | | |
| Jul 30 | Н | Saskatchewan | L | 18 | 19 | | | | | |
| Aug 05 | A | Ottawa | W | 13 | 3 | | | | | |
| Aug 13 | A | Toronto | W | 18 | 16 | | | | | |
| Aug 20 | Н | Winnipeg | L | 13 | 34 | | | | | |
| Aug 26 | A | BC | T | 17 | 17 | | | | | |
| Sep 01 | Н | Toronto | W | 23 | 2 | | | | | |
| Sep 07 | A | Edmonton | L | 18 | 53 | | | | | |
| Sep 13 | Н | Montreal | L | 14 | 25 | | | | | |
| Sep 21 | A | Montreal | L | 10 | 49 | | | | | |
| Sep 28 | Н | Ottawa | W | 29 | 24 | | | | | |
| Oct 13 | Н | Calgary | W | 30 | 28 | | | | | |
| Oct 19 | A | Toronto | W | 25 | 24 | | | | | |
| Oct 25 | A | Ottawa | L | 26 | 27 | | | | | |
| Nov O2 | Н | Toronto | W | 23 | 16 | | | | | |

| 1981 | | | | | | | | | | |
|---|---|--------------|---|----|----|--|--|--|--|--|
| 11-4-1 • 1st Lost East Final to Ottawa Frank Kush | | | | | | | | | | |
| Home rec: 5-2-1 Away rec: 6-2 | | | | | | | | | | |
| Jul 05 | A | Winnipeg | W | 33 | 23 | | | | | |
| Jul 11 | Н | Ottawa | W | 47 | 10 | | | | | |
| Jul 17 | Α | Calgary | L | 6 | 26 | | | | | |
| Jul 25 | Н | Toronto | W | 57 | 13 | | | | | |
| Aug Ol | A | Edmonton | L | 5 | 41 | | | | | |
| Aug 08 | Н | Calgary | W | 28 | 16 | | | | | |
| Aug 16 | A | BC | W | 37 | 23 | | | | | |
| Aug 29 | Н | Montreal | W | 16 | 11 | | | | | |
| Sep 07 | Н | Edmonton | T | 34 | 34 | | | | | |
| Sep 12 | A | Montreal | W | 26 | 10 | | | | | |
| Sep 20 | Н | Winnipeg | W | 25 | 13 | | | | | |
| Sep 26 | A | Ottawa | W | 30 | 16 | | | | | |
| Oct 04 | A | Saskatchewan | W | 30 | 26 | | | | | |
| Oct 12 | Н | Saskatchewan | L | 12 | 28 | | | | | |
| Oct 25 | Н | BC | L | 7 | 34 | | | | | |
| Oct 31 | A | Toronto | W | 21 | ll | | | | | |



| 1982 | | | | | | | | | |
|---|---|--------------|---|----|----|--|--|--|--|
| 8-7-1 • 2nd Lost East S/F to Ottawa Bud Riley | | | | | | | | | |
| Home rec: 5-2-1 Away rec: 3-5 | | | | | | | | | |
| Jul 10 | A | BC | L | 34 | 51 | | | | |
| Jul 17 | Н | Ottawa | W | 20 | 14 | | | | |
| Jul 24 | A | Winnipeg | W | 36 | 25 | | | | |
| Jul 31 | Н | Calgary | L | 12 | 30 | | | | |
| Aug 06 | Α | Montreal | L | 10 | 21 | | | | |
| Aug 13 | Н | Toronto | W | 37 | 27 | | | | |
| Aug 21 | A | Saskatchewan | L | 15 | 18 | | | | |
| Sep 06 | Н | Montreal | W | 28 | 9 | | | | |
| Sep 10 | A | Toronto | W | 30 | 25 | | | | |
| Sep 19 | Н | Edmonton | L | 14 | 32 | | | | |
| Oct 03 | A | Ottawa | W | 18 | 13 | | | | |
| Oct 11 | Н | Saskatchewan | T | 24 | 24 | | | | |
| Oct 17 | A | Calgary | L | 48 | 55 | | | | |
| Oct 24 | Н | BC | W | 35 | 22 | | | | |
| Oct 30 | A | Edmonton | L | 11 | 14 | | | | |
| Nov 07 | Н | Winnipeg | W | 24 | 21 | | | | |

| | | 1983 | } | | | | | | |
|---------------------------------|---------|----------------------|----------|----------|------|--|--|--|--|
| 5-10-1 · | 3rd I | Lost East Final at 1 | Toronto | Riley, B | runo | | | | |
| Home rec: 3-5 Away rec: 2-5-1 | | | | | | | | | |
| Jul 09 | Н | Edmonton | L | 32 | 35 | | | | |
| Jul 16 | A | Saskatchewan | W | 50 | 19 | | | | |
| Jul 22 | A | Winnipeg | L | 18 | 29 | | | | |
| Jul 30 | Н | BC | L | 20 | 34 | | | | |
| Aug 06 | Α | Toronto | W | 31 | 18 | | | | |
| Aug 13 | Н | Ottawa | W | 24 | 22 | | | | |
| Aug 21 | A | Calgary | L | 15 | 29 | | | | |
| Sep 05 | Н | Montreal | W | 35 | 30 | | | | |
| Sep 11 | A | Edmonton | L | 21 | 50 | | | | |
| Sep 18 | Н | Toronto | L | 16 | 50 | | | | |
| Sep 25 | A | Ottawa | L | 25 | 29 | | | | |
| Oct O1 | Н | Winnipeg | L | 19 | 34 | | | | |
| Oct 15 | Н | Saskatchewan | W | 34 | 22 | | | | |
| Oct 22 | А | BC | L | 16 | 41 | | | | |
| Oct 30 | Н | Calgary | L | 12 | 35 | | | | |
| Nov 06 | A | Montreal | T | 21 | 21 | | | | |

| | | 1984 | | | | | | | |
|---------|---------------------------------|--------------------|---------|------------|----|--|--|--|--|
| 6-9-1 • | 2nd | Lost Grey Cup to V | Vinnipe | g Al Bru | no | | | | |
| | Home rec: 3-4-1 Away rec: 3-5 | | | | | | | | |
| Jun 30 | A | Montreal | W | 49 | 31 | | | | |
| Jul 08 | Н | Saskatchewan | T | 27 | 27 | | | | |
| Jul 14 | A | Ottawa | L | 9 | 31 | | | | |
| Jul 20 | Α | Calgary | L | 18 | 23 | | | | |
| Jul 28 | Н | Winnipeg | L | 20 | 42 | | | | |
| Aug 12 | Н | Toronto | L | 22 | 30 | | | | |
| Aug 19 | Н | BC | L | 11 | 19 | | | | |
| Aug 24 | A | Edmonton | L | 14 | 35 | | | | |
| Sep 03 | Н | Montreal | W | 30 | 11 | | | | |
| Sep 09 | Α | BC | L | 11 | 46 | | | | |
| Sep 15 | A | Winnipeg | L | 16 | 48 | | | | |
| Sep 23 | Н | Calgary | W | 29 | 26 | | | | |
| Oct 07 | Н | Edmonton | L | 21 | 28 | | | | |
| Oct 14 | A | Saskatchewan | W | 31 | 8 | | | | |
| Oct 20 | Н | Ottawa | W | 20 | 14 | | | | |
| Oct 27 | A | Toronto | W | 25 | 20 | | | | |

| | | เฮบป | | • • | |
|--------|--------|---------------------|---------|----------|----|
| 8-8- | 0 • 1s | t Lost Grey Cup t | o BC | Al Bruno | |
| | Ho | me rec: 4-4 Away | rec: 4- | 4 | |
| Jul 06 | Н | BC | L | 8 | 42 |
| Jul 11 | A | Winnipeg | L | 11 | 16 |
| Jul 26 | Н | Toronto | L | 10 | 35 |
| Aug 02 | A | Montreal | W | 39 | 11 |
| Aug 10 | A | Saskatchewan | L | 29 | 33 |
| Aug 18 | Н | Winnipeg | L | 10 | 28 |
| Aug 24 | A | BC | l | 11 | 21 |
| Sep 02 | Н | Montreal | W | 19 | 16 |
| Sep 08 | A | Edmonton | l | 17 | 27 |
| Sep 15 | A | Toronto | W | 41 | 10 |
| Sep 22 | Н | Ottawa | W | 32 | 11 |
| Sep 29 | A | Calgary | W | 30 | 13 |
| Oct 05 | Н | Edmonton | L | 12 | 17 |
| Oct 14 | Н | Saskatchewan | W | 51 | 14 |
| Oct 26 | A | Ottawa | W | 36 | 4 |
| Nov O2 | Н | Calgary | W | 21 | 17 |



| | | 1986 | ; | | | | | | |
|--|---|--------------|---|----|----|--|--|--|--|
| 9-8-1 • 2nd Won Grey Cup over Edm Al Bruno | | | | | | | | | |
| Home rec: 6-3 Away rec: 3-5-1 | | | | | | | | | |
| Jun 26 | A | Toronto | L | 20 | 21 | | | | |
| Jul 03 | Н | Ottawa | l | 2 | 18 | | | | |
| Jul 12 | Н | Winnipeg | W | 28 | 11 | | | | |
| Jul 18 | A | Calgary | L | 21 | 23 | | | | |
| Jul 25 | Н | BC | L | 21 | 36 | | | | |
| Aug 07 | A | Winnipeg | L | 30 | 36 | | | | |
| Aug 16 | Н | Saskatchewan | W | 23 | 21 | | | | |
| Aug 21 | A | Montreal | W | 28 | 23 | | | | |
| Sep O1 | Н | Montreal | W | 42 | 7 | | | | |
| Sep 07 | A | Toronto | L | 23 | 25 | | | | |
| Sep 14 | A | Saskatchewan | T | 21 | 21 | | | | |
| Sep 21 | Н | Calgary | W | 20 | 15 | | | | |
| Sep 27 | A | Ottawa | W | 31 | 11 | | | | |
| Oct 04 | Н | Edmonton | L | 23 | 24 | | | | |
| Oct 10 | A | Edmonton | L | 9 | 28 | | | | |
| Oct 18 | A | BC | W | 23 | 17 | | | | |
| Oct 26 | Н | Toronto | W | 20 | 10 | | | | |
| Nov 07 | Н | Ottawa | W | 20 | 19 | | | | |

| | | 1987 | / | | |
|------------|--------|---------------------|---------|----------|-----------|
| 7.11.0 • 3 | rd L | ost East S/F at Tor | | Rrunn Sc | hmitz |
| 7-11-0 3 | _ ' | | | | 111111112 |
| | HO | me rec: 3-6 Away | rec: 4- | b | |
| Jun 26 | A | Ottawa | L | 32 | 36 |
| Jul 05 | Н | Edmonton | L | 33 | 36 |
| Jul 12 | Α | Edmonton | W | 40 | 30 |
| Jul 17 | Н | Toronto | L | 27 | 30 |
| Jul 26 | Α | Saskatchewan | W | 28 | 25 |
| Jul 31 | Н | BC | W | 21 | 20 |
| Aug 14 | Н | Winnipeg | W | 26 | 14 |
| Aug 21 | A | Toronto | W | 28 | 25 |
| Aug 29 | Н | Ottawa | W | 28 | 23 |
| Sep 07 | Н | Toronto | ı | 19 | 25 |
| Sep 20 | A | Toronto | Ĺ | 29 | 39 |
| Sep 27 | Н | Calgary | Ĩ | 17 | 33 |
| Oct 04 | A | Winnipeg | l | 14 | 47 |
| Oct 11 | Н | Saskatchewan | ī | 20 | 23 |
| Oct 17 | A | BC | Ī | 11 | 25 |
| Oct 24 | A | Ottawa | W | 28 | 2 |
| Nov O1 | H | Calgary | Ĺ | 33 | 34 |
| Nov O6 | Ä | Calgary | Ĺ | 36 | 42 |

| | | | 1000 |) | | | | | |
|------|--|-----|-------------------|------------|----|----|--|--|--|
| 1988 | | | | | | | | | |
| | 9.9.0 • 3rd Lost East S/F at Winnipeg Al Bruno | | | | | | | | |
| | | Hom | e rec: 6-3 Away | y rec: 3-6 | 3 | | | | |
| | Jul 16 | Н | Toronto | W | 29 | 24 | | | |
| - 1 | Jul 21 | A | Winnipeg | L | 9 | 21 | | | |
| | Jul 30 | A | Calgary | W | 45 | 20 | | | |
| F | lug 05 | Н | Calgary | L | 14 | 38 | | | |
| F | lug 12 | H | Edmonton | W | 22 | 14 | | | |
| ŀ | lug 16 | A | Toronto | L | 5 | 19 | | | |
| F | lug 27 | Н | Ottawa | W | 51 | 24 | | | |
| 9 | Sep O1 | А | Ottawa | W | 46 | 20 | | | |
| 5 | Sep 05 | Н | Toronto | W | 56 | 28 | | | |
| | Sep 11 | A | Edmonton | L | 13 | 37 | | | |
| 5 | Sep 18 | Н | Ottawa | W | 35 | 25 | | | |
| 5 | Sep 25 | А | Saskatchewan | L | 24 | 26 | | | |
| - (| Oct O1 | Н | BC | L | 23 | 24 | | | |
| - (| Oct 07 | А | BC | L | 21 | 25 | | | |
| (| Oct 16 | H | Winnipeg | L | 29 | 35 | | | |
| (| ot 21 | Н | Saskatchewan | W | 24 | 21 | | | |
| (| Oct 29 | A | Ottawa | W | 23 | 15 | | | |
| 1 | lov O6 | А | Toronto | Ĺ | 9 | 49 | | | |

| 1989 | | | | | | | |
|--------|---------|--------------------|---------|---------|----|--|--|
| 12-6-0 |) • 1st | Lost Grey Cup to | Sask | Al Brun | 0 | | |
| | Ho | me rec: 7-2 Away | rec: 5- | 4 | | | |
| Jul 12 | A | Toronto | W | 24 | 15 | | |
| Jul 20 | Н | Winnipeg | W | 28 | 22 | | |
| Jul 28 | A | Saskatchewan | W | 34 | 17 | | |
| Aug 04 | Н | BC | W | 44 | 38 | | |
| Aug 10 | A | Calgary | L | 8 | 40 | | |
| Aug 18 | Н | Saskatchewan | W | 46 | 40 | | |
| Aug 23 | A | Edmonton | L | 14 | 37 | | |
| Aug 28 | Н | Calgary | L | 22 | 34 | | |
| Sep 04 | Н | Toronto | W | 23 | 18 | | |
| Sep 10 | A | Ottawa | L | 23 | 40 | | |
| Sep 17 | Н | Ottawa | W | 52 | 34 | | |
| Sep 22 | A | Winnipeg | W | 20 | 19 | | |
| Sep 29 | Н | Edmonton | L | 12 | 33 | | |
| Oct 06 | A | BC | L | 27 | 46 | | |
| Oct 15 | Н | Winnipeg | W | 29 | 21 | | |
| Oct 22 | A | Ottawa | W | 32 | 22 | | |
| Oct 29 | Н | Toronto | W | 45 | 14 | | |
| Nov 04 | A | Toronto | W | 36 | 27 | | |



| Home rec: 3-6 Away rec: 3-6 | 1990 | | | | | | |
|--|------------|---------|--------------------|----------|-----------|--------|--|
| Jul 12 A Saskatchewan L 35 38 Jul 19 H Ottawa W 29 26 Jul 28 H Toronto L 29 41 Aug 03 A Galgary L 35 40 Aug 09 A Ottawa W 31 30 Aug 15 H Winnipeg W 20 10 Aug 20 A BC W 36 34 Aug 25 H Saskatchewan L 33 46 Sep 03 H Ottawa L 17 40 Sep 09 A Winnipeg L 18 29 Sep 15 H Toronto L 16 39 Sep 22 H BC L 4 34 Sep 29 A Toronto L 39 60 Oct 08 H Edmonton W 37 33 | 6-12-0 - 4 | 4th [| Did not make playo | ffs Br | uno, Becl | cman . | |
| Jul 19 H Ottawa W 29 26 Jul 28 H Toronto L 29 41 Aug 03 A Galgary L 35 40 Aug 09 A Ottawa W 31 30 Aug 15 H Winnipeg W 20 10 Aug 20 A BC W 36 34 Aug 25 H Saskatchewan L 33 46 Sep 03 H Ottawa L 17 40 Sep 09 A Winnipeg L 16 39 Sep 15 H Toronto L 16 39 Sep 22 H BC L 4 34 Sep 29 A Toronto L 39 60 Oct 08 H Edmonton W 25 23 Oct 14 A Ottawa W 37 33 <tr< td=""><td></td><td>Ho</td><td>me rec: 3-6 Away</td><td>rec: 3-</td><td>6</td><td></td></tr<> | | Ho | me rec: 3-6 Away | rec: 3- | 6 | | |
| Jul 28 H Toronto L 29 41 Aug 03 A Calgary L 35 40 Aug 09 A Ottawa W 31 30 Aug 15 H Winnipeg W 20 10 Aug 25 A BC W 36 34 Aug 25 H Saskatchewan L 17 40 Sep 03 H Ottawa L 17 40 Sep 09 A Winnipeg L 18 29 Sep 15 H Toronto L 16 39 Sep 22 H BC L 4 34 Sep 29 A Toronto L 39 60 Oct 08 H Edmonton W 25 23 Oct 14 A Ottawa W 37 33 Oct 21 H Galgary L 42 48 Oct 28 A Edmonton L 15 25 | Jul 12 | A | Saskatchewan | L | 35 | 38 | |
| Aug 03 A Galgary L 35 40 Aug 09 A Ottawa W 31 30 Aug 15 H Winnipeg W 20 10 Aug 20 A BC W 36 34 Aug 25 H Saskatchewan L 13 46 Sep 03 H Ottawa L 17 40 Sep 09 A Winnipeg L 18 29 Sep 15 H Toronto L 16 39 Sep 22 H BC L 4 34 Sep 29 A Toronto L 39 60 Oct 08 H Edmonton W 25 23 Oct 14 A Ottawa W 37 33 Oct 21 H Galgary L 42 48 Oct 28 A Edmonton L 15 25 | Jul 19 | Н | Ottawa | W | 29 | 26 | |
| Aug 09 A Ottawa W 31 30 Aug 15 H Winnipeg W 20 10 Aug 20 A BC W 36 34 Aug 25 H Saskatchewan L 33 46 Sep 03 H Ottawa L 17 40 Sep 09 A Winnipeg L 18 29 Sep 15 H Toronto L 16 39 Sep 22 H BC L 4 34 Sep 29 A Toronto L 39 60 Oct 08 H Edmonton W 25 23 Oct 14 A Ottawa W 37 33 Oct 21 H Galgary L 42 48 Oct 28 A Edmonton L 15 25 | Jul 28 | Н | Toronto | L | 29 | 41 | |
| Aug 15 H Winnipeg W 20 10 Aug 20 A BC W 36 34 Aug 25 H Saskatchewan L 33 46 Sep 03 H Ottawa L 17 40 Sep 09 A Winnipeg L 18 29 Sep 15 H Toronto L 16 39 Sep 22 H BC L 4 34 Sep 29 A Toronto L 39 60 Oct 08 H Edmonton W 25 23 Oct 14 A Ottawa W 37 33 Oct 21 H Calgary L 42 48 Oct 28 A Edmonton L 15 25 | Aug 03 | A | Calgary | L | 35 | 40 | |
| Aug 20 A BC W 36 34 Aug 25 H Saskatchewan L 33 46 Sep 03 H Ottawa L 17 40 Sep 09 A Winnipeg L 16 39 Sep 15 H Toronto L 16 39 Sep 22 H BC L 4 34 Sep 29 A Toronto L 39 60 Oct 08 H Edmonton W 25 23 Oct 14 A Ottawa W 37 33 Oct 21 H Calgary L 42 48 Oct 28 A Edmonton L 15 25 | Aug 09 | A | Ottawa | W | 31 | 30 | |
| Aug 25 H Saskatchewan L 33 46 Sep 03 H Ottawa L 17 40 Sep 09 A Winnipeg L 18 29 Sep 15 H Toronto L 16 39 Sep 22 H BC L 4 34 Sep 29 A Toronto L 39 60 Oct 08 H Edmonton W 25 23 Oct 14 A Ottawa W 37 33 Oct 21 H Galgary L 42 48 Oct 28 A Edmonton L 15 25 | | H | Winnipeg | W | 20 | 10 | |
| Sep 03 H Ottawa L 17 40 Sep 09 A Winnipeg L 18 29 Sep 15 H Toronto L 16 39 Sep 22 H BC L 4 34 Sep 29 A Toronto L 39 60 Oct 08 H Edmonton W 25 23 Oct 14 A Ottawa W 37 33 Oct 21 H Calgary L 42 48 Oct 28 A Edmonton L 15 25 | Aug 20 | | BC | W | 36 | 34 | |
| Sep 09 A Winnipeg L 18 29 Sep 15 H Toronto L 16 39 Sep 22 H BC L 4 34 Sep 29 A Toronto L 39 60 Oct 08 H Edmonton W 25 23 Oct 14 A Ottawa W 37 33 Oct 21 H Galgary L 42 48 Oct 28 A Edmonton L 15 25 | Aug 25 | Н | Saskatchewan | l | 33 | 46 | |
| Sep 15 H Toronto L 16 39 Sep 22 H BC L 4 34 Sep 29 A Toronto L 39 60 Oct 08 H Edmonton W 25 23 Oct 14 A Ottawa W 37 33 Oct 21 H Galgary L 42 48 Oct 28 A Edmonton L 15 25 | Sep 03 | Н | | L | 17 | 40 | |
| Sep 22 H BC L 4 34 Sep 29 A Toronto L 39 60 Oct 08 H Edmonton W 25 23 Oct 14 A Ottawa W 37 33 Oct 21 H Galgary L 42 48 Oct 28 A Edmonton L 15 25 | | A | Winnipeg | L | 18 | 29 | |
| Sep 29 A Toronto L 39 60 Oct 08 H Edmonton W 25 23 Oct 14 A Ottawa W 37 33 Oct 21 H Calgary L 42 48 Oct 28 A Edmonton L 15 25 | Sep 15 | Н | Toronto | l | 16 | 39 | |
| Oct 08 H Edmonton W 25 23 Oct 14 A Ottawa W 37 33 Oct 21 H Galgary L 42 48 Oct 28 A Edmonton L 15 25 | Sep 22 | Н | BC | l | 4 | 34 | |
| Oct 14 A Ottawa W 37 33 Oct 21 H Galgary L 42 48 Oct 28 A Edmonton L 15 25 | | | Toronto | L | 39 | 60 | |
| Oct 21 H Galgary L 42 48 Oct 28 A Edmonton L 15 25 | | H | Edmonton | W | 25 | 23 | |
| Oct 28 A Edmonton L 15 25 | Oct 14 | A | Ottawa | W | 37 | 33 | |
| | | Н | | L | 42 | 48 | |
| Nov NA A Winninga I 15 32 | Oct 28 | A | | l | 15 | 25 | |
| noro: n rennipog t 10 06 | Nov 04 | A | Winnipeg | L | 15 | 32 | |

| 1991 | | | | | | | | |
|-------------------------------|--------|--------------------|----------|----------|-------|--|--|--|
| 3-15-0 • 4 | th D | id not make playof | fs Bec | kman, Gr | egory | | | |
| Home rec: 2-7 Away rec: 1-8 | | | | | | | | |
| Jul 13 | H | Winnipeg | l | 9 | 23 | | | |
| Jul 18 | A | Toronto | L | 18 | 41 | | | |
| Jul 26 | A | Saskatchewan | L | 16 | 52 | | | |
| Aug 02 | Н | Calgary | L | 11 | 21 | | | |
| Aug 10 | Н | Edmonton | L | 13 | 38 | | | |
| Aug 16 | Α | Winnipeg | L | 24 | 25 | | | |
| Aug 24 | Н | Ottawa | L | 19 | 24 | | | |
| Aug 29 | A | Ottawa | l | 14 | 38 | | | |
| Sep 02 | Н | Toronto | W | 48 | 24 | | | |
| Sep 07 | Α | Toronto | L | 25 | 52 | | | |
| Sep 14 | Н | Ottawa | L | 26 | 33 | | | |
| Sep 22 | А | Calgary | L | 17 | 28 | | | |
| Sep 28 | Н | BC | l | 27 | 37 | | | |
| Oct 04 | Α | Edmonton | L | 17 | 18 | | | |
| Oct 14 | Н | Saskatchewan | W | 42 | 21 | | | |
| Oct 19 | A | Winnipeg | l | 14 | 68 | | | |
| Oct 27 | Н | Toronto | l | 34 | 39 | | | |
| Nov 02 | A | BC | W | 26 | 17 | | | |

| | | 1992 |) | | | | | |
|-------------|-------------------------------|----------------------|---------|--------|-------|--|--|--|
| 11-7-0 • 2r | ıd La | ast East Final at Wi | innipeg | John G | egory | | | |
| | Home rec: 5-4 Away rec: 6-3 | | | | | | | |
| Jul 09 | Н | Winnipeg | L | 33 | 36 | | | |
| Jul 16 | A | Calgary | L | 22 | 34 | | | |
| Jul 23 | A | Toronto | W | 39 | 30 | | | |
| Jul 30 | Н | Saskatchewan | W | 38 | 24 | | | |
| Aug 06 | A | BC | W | 27 | 25 | | | |
| Aug 12 | Н | Edmonton | L | 28 | 30 | | | |
| Aug 19 | Н | Winnipeg | W | 21 | 20 | | | |
| Aug 27 | A | Winnipeg | W | 37 | 35 | | | |
| Sep 07 | Н | Toronto | W | 27 | 24 | | | |
| Sep 13 | A | Ottawa | L | 31 | 44 | | | |
| Sep 19 | Н | Ottawa | L | 25 | 54 | | | |
| Sep 25 | A | Edmonton | W | 26 | 25 | | | |
| Oct 03 | Н | BC | W | 34 | 20 | | | |
| Oct 11 | A | Saskatchewan | W | 44 | 6 | | | |
| Oct 18 | A | Winnipeg | ı | 15 | 24 | | | |
| Oct 25 | Н | Ottawa | L | 9 | 31 | | | |
| Nov O1 | Н | Calgary | W | 32 | 17 | | | |
| Nov 08 | A | Toronto | W | 48 | 35 | | | |
| | | | | | | | | |

| | | <mark></mark> 1993 | ··· | | | | |
|-------------------------------|-----|----------------------|------|------------|----------|--|--|
| 6-12-0 • 2nd | Las | t East Final at Winn | ipeg | Gregory, S | Sutherin | | |
| Home rec: 4-5 Away rec: 2-7 | | | | | | | |
| Jul 10 | Н | Sacramento | W | 30 | 14 | | |
| Jul 16 | Α | Ottawa | W | 21 | 20 | | |
| Jul 22 | A | Toronto | W | 25 | 9 | | |
| Jul 29 | Н | Winnipeg | L | 11 | 40 | | |
| Aug 06 | Н | Saskatchewan | L | 10 | 37 | | |
| Aug 14 | A | Sacramento | L | 10 | 46 | | |
| Aug 20 | Н | Calgary | L | 12 | 31 | | |
| Aug 25 | Α | Edmonton | L | 8 | 46 | | |
| Aug 28 | Α | Winnipeg | L | 11 | 35 | | |
| Sep 06 | Н | Toronto | W | 23 | 21 | | |
| Sep 11 | A | BC | L | 25 | 55 | | |
| Sep 17 | Н | Edmonton | W | 34 | 10 | | |
| Sep 24 | Α | Calgary | L | 3 | 26 | | |
| Oct 02 | Α | Winnipeg | L | 10 | 61 | | |
| Oct 11 | Н | Toronto | W | 28 | 20 | | |
| Oct 17 | A | Saskatchewan | L | 10 | 33 | | |
| Oct 24 | Н | BC | L | 19 | 36 | | |
| Nov 07 | Н | Ottawa | L | 26 | 27 | | |



| 1994 | | | | | | |
|-------------------|---------|--------------------|----------|----------|--------|--|
| 4-14-0 - 5 | ith D | id not make playof | fs Gre | gory, Su | therin | |
| | Ho | me rec: 2-7 Away | rec: 2- | 7 | | |
| Jul 09 | A | Edmonton | l | 11 | 26 | |
| Jul 14 | Н | Sacramento | l | 22 | 25 | |
| Jul 21 | A | BC | L | 25 | 42 | |
| Jul 28 | Н | Ottawa | L | 25 | 53 | |
| Aug 05 | Н | Shreveport | W | 38 | 15 | |
| Aug 10 | A | Baltimore | L | 15 | 30 | |
| Aug 20 | A | Shreveport | W | 30 | 26 | |
| Aug 27 | Н | Baltimore | L | 17 | 28 | |
| Sep 05 | Н | Toronto | L | 19 | 31 | |
| Sep 10 | A | Ottawa | W | 28 | 18 | |
| Sep 17 | Н | Winnipeg | L | 21 | 38 | |
| Sep 24 | Α | Las Vegas | L | 21 | 25 | |
| Oct 02 | A | Toronto | L | 36 | 39 | |
| Oct 09 | Н | Edmonton | L | 32 | 33 | |
| Oct 16 | Н | Calgary | W | 27 | 24 | |
| Oct 22 | Α | Winnipeg | L | 44 | 46 | |
| Oct 30 | A | Calgary | L | 10 | 47 | |
| Nov 06 | H | Saskatchewan | Ĺ | 14 | 16 | |

| | | 1995 | | | |
|------------|---------|---------------------|---------|---------|-------|
| | | | | | |
| 8-10 • 4th | ı N L | Lost North S/F at C | algary | Don Sut | herin |
| | Но | me rec: 5-4 Away | rec: 3- | 6 | |
| Jun 30 | A | Saskatchewan | W | 37 | 16 |
| Jul 08 | Н | Birmingham | W | 31 | 13 |
| Jul 15 | A | Birmingham | L | 28 | 51 |
| Jul 24 | Н | Memphis | L | 21 | 23 |
| Jul 28 | Н | Edmonton | L | 18 | 26 |
| Aug 03 | A | Toronto | W | 20 | 16 |
| Aug 11 | Н | Shreveport | W | 30 | 20 |
| Aug 19 | Н | San Antonio | W | 35 | 31 |
| Aug 25 | A | Winnipeg | W | 36 | 33 |
| Sep 02 | Н | Baltimore | L | 14 | 41 |
| Sep 09 | Н | Toronto | W | 33 | 27 |
| Sep 16 | A | BC | L | 14 | 49 |
| Sep 23 | A | San Antonio | l | 7 | 45 |
| Sep 29 | Н | Winnipeg | L | 20 | 24 |
| Oct 07 | A | Shreveport | L | 14 | 26 |
| Oct 15 | Н | BC | W | 43 | 14 |
| Oct 21 | A | Ottawa | L | 9 | 30 |
| Oct 29 | A | Baltimore | L | 17 | 24 |

| 1996 | | | | | | | | |
|---|---|--------------|---|----|----|--|--|--|
| 8-10-0 • 3rd Lost East S/F at Montreal Don Sutherin | | | | | | | | |
| Home rec: 5-4 Away rec: 3-6 | | | | | | | | |
| Jun 28 | Н | Ottawa | W | 35 | 23 | | | |
| Jul 04 | A | Toronto | W | 38 | 36 | | | |
| Jul 14 | Н | Saskatchewan | W | 27 | 24 | | | |
| Jul 20 | A | Calgary | L | 22 | 40 | | | |
| Jul 27 | A | BC | W | 28 | 24 | | | |
| Aug 02 | Н | BC | L | 25 | 30 | | | |
| Aug 07 | A | Montreal | L | 22 | 29 | | | |
| Aug 16 | Н | Calgary | L | 10 | 47 | | | |
| Aug 23 | A | Edmonton | L | 8 | 35 | | | |
| Sep 02 | Н | Toronto | L | 7 | 38 | | | |
| Sep 08 | A | Winnipeg | L | 15 | 33 | | | |
| Sep 15 | Н | Edmonton | W | 20 | 14 | | | |
| Sep 22 | A | Ottawa | W | 24 | 21 | | | |
| Sep 29 | Н | Montreal | W | 39 | 38 | | | |
| Oct 06 | A | Saskatchewan | L | 26 | 37 | | | |
| Oct 18 | Н | Winnipeg | W | 25 | 15 | | | |
| Oct 25 | Ä | Montreal | ï | 41 | 45 | | | |
| Nov O2 | Н | Toronto | ī | 14 | 47 | | | |

| 1997 | | | | | | |
|------------|--------|---------------------|----------|----------|------|--|
| 2-16-0 - 4 | th D | lid not make playof | fs Sut | herin/Bo | wman | |
| | | Home rec: Away | rec: | | | |
| Jun 27 | A | Montreal | L | 17 | 27 | |
| Jul 06 | Н | Toronto | l | 15 | 20 | |
| Jul 11 | Н | Winnipeg | L | 18 | 33 | |
| Jul 17 | A | Toronto | L | 20 | 27 | |
| Jul 25 | A | Winnipeg | W | 36 | 21 | |
| Aug 02 | Н | BC | L | 24 | 42 | |
| Aug 08 | Н | Saskatchewan | L | 20 | 30 | |
| Aug 16 | A | Montreal | L | 26 | 36 | |
| Aug 21 | A | Edmonton | L | 24 | 28 | |
| Sep O1 | Н | Toronto | L | 3 | 46 | |
| Sep 06 | Н | Montreal | L | 18 | 38 | |
| Sep 14 | A | Toronto | L | 9 | 34 | |
| Sep 21 | Н | Calgary | l | 21 | 25 | |
| Sep 26 | A | BC | L | 33 | 34 | |
| Oct 05 | Н | Winnipeg | W | 27 | 25 | |
| Oct 13 | A | Calgary | L | 13 | 31 | |
| Oct 19 | A | Saskatchewan | L | 19 | 22 | |
| Oct 25 | Н | Edmonton | L | 19 | 30 | |



| 1998 | | | | | | | | | | |
|---------------------------------|--------|--------------------|-------|----------|-------|--|--|--|--|--|
| 12-5-1 • 1 | st L | ost Grey Cup to Ca | lgary | Ron Land | aster | | | | | |
| Home rec: 6-2-1 Away rec: 6-3 | | | | | | | | | | |
| Jul 01 | A | Calgary | L | 20 | 21 | | | | | |
| Jul 08 | Н | Winnipeg | W | 33 | 13 | | | | | |
| Jul 17 | A | Winnipeg | W | 29 | 7 | | | | | |
| Jul 23 | A | Montreal | W | 23 | 21 | | | | | |
| Jul 30 | Н | Saskatchewan | W | 26 | 8 | | | | | |
| Aug 07 | A | Edmonton | W | 39 | 10 | | | | | |
| Aug 13 | Н | Edmonton | W | 48 | 23 | | | | | |
| Aug 20 | Α | Toronto | L | 6 | 42 | | | | | |
| Aug 27 | Н | BC | W | 18 | 8 | | | | | |
| Sep 07 | Н | Toronto | W | 26 | 7 | | | | | |
| Sep 13 | A | Montreal | W | 30 | 9 | | | | | |
| Sep 20 | Н | Montreal | Ţ | 31 | 31 | | | | | |
| Sep 26 | A | BC | L | 31 | 34 | | | | | |
| Oct 04 | Н | Winnipeg | W | 35 | 21 | | | | | |
| Oct 11 | Н | Calgary | L | 18 | 35 | | | | | |
| Oct 16 | A | Saskatchewan | W | 34 | 31 | | | | | |
| Oct 23 | A | Toronto | W | 45 | 8 | | | | | |
| Nov O1 | Н | Montreal | L | ll | 22 | | | | | |

| | | 1999 | | | |
|-------------|-------|--------------------|---------|---------|---------|
| 11-7-0 • 2n | d W | on Grey Cup over C | algary | Ron Lar | ncaster |
| | Но | me rec: 7-2 Away | rec: 4- | 5 | |
| Jul 08 | A | Winnipeg | W | 39 | 9 |
| Jul 16 | Н | Montreal | l | 16 | 22 |
| Jul 23 | A | Toronto | L | 21 | 24 |
| Jul 29 | Н | Edmonton | W | 54 | 8 |
| Aug 05 | Н | Saskatchewan | W | 63 | 17 |
| Aug 12 | A | Montreal | L | 17 | 24 |
| Aug 19 | Н | BC | l | 33 | 38 |
| Aug 27 | A | Edmonton | W | 30 | 23 |
| Sep 06 | Н | Toronto | W | 35 | 28 |
| Sep 12 | A | Montreal | L | 19 | 52 |
| Sep 18 | Н | Winnipeg | W | 65 | 15 |
| Sep 25 | Н | Montreal | W | 39 | 13 |
| Oct O1 | A | Calgary | L | 17 | 21 |
| Oct 10 | A | Winnipeg | W | 43 | 16 |
| Oct 16 | Н | Toronto | W | 18 | 2 |
| Oct 24 | A | Saskatchewan | W | 42 | 12 |
| Oct 30 | A | BC | L | 21 | 26 |
| Nov 06 | H | Calgary | W | 31 | 28 |

| | | 2000 | | | |
|------------|--------|---------------------|-----------|----------|-------|
| | | | | | |
| 9-9-0 • 2n | d Lo | ost East S/F to Win | nipeg | Ron Lanc | aster |
| | Ho | me rec: 5-4 Away | / rec: 4- | 5 | |
| Jul 07 | Н | BC | L | 26 | 33 |
| Jul 14 | А | Edmonton | W | 28 | 21 |
| Jul 21 | Н | Saskatchewan | W | 40 | 34 |
| Jul 28 | А | Toronto | W | 23 | 17 |
| Aug 04 | Н | Edmonton | L | 10 | 16 |
| Aug 11 | А | Saskatchewan | W | 29 | 23 |
| Aug 18 | Н | Montreal | W | 37 | 26 |
| Aug 25 | А | Winnipeg | Ĩ | 33 | 38 |
| Sep 04 | Н | Toronto | W | 42 | 12 |
| Sep 10 | А | Montreal | W | 15 | 9 |
| Sep 16 | A | Calgaru | L | 38 | 41 |
| Sep 23 | Н | Winnipeg | W | 43 | 6 |
| Sep 30 | Н | Montreal | ï | 16 | 32 |
| Oct 07 | А | Toronto | L | 12 | 29 |
| Oct 13 | H | Toronto | Ĺ | 8 | 32 |
| Oct 20 | Ä | Winnipeg | ĺ | 24 | 27 |
| Oct 28 | A | BC | Ĺ | 22 | 28 |
| Nov 05 | Ĥ | Calgary | W | 24 | 22 |

| | | <mark> Z</mark> UU | | | |
|-------------|--------|----------------------|---------|---------|--------|
| 11-7-0 • 2n | d Lo | ost East Final at Wi | nnipeg | Ron Lan | caster |
| | Ho | me rec: 7-2 Away | rec: 4- | 5 | |
| Jul 06 | A | Saskatchewan | L | 28 | 30 |
| Jul 12 | Н | BC | W | 26 | 5 |
| Jul 20 | A | Toronto | W | 24 | 18 |
| Jul 26 | Н | Winnipeg | W | 24 | 19 |
| Aug 02 | Н | Edmonton | L | 14 | 24 |
| Aug 10 | A | Montreal | L | 17 | 27 |
| Aug 16 | Н | Winnipeg | L | 17 | 20 |
| Aug 24 | A | Edmonton | W | 20 | 12 |
| Sep 03 | Н | Toronto | W | 26 | 13 |
| Sep 08 | A | Winnipeg | L | 31 | 63 |
| Sep 22 | Н | Calgary | W | 29 | 26 |
| Sep 30 | Н | Montreal | W | 21 | 20 |
| Oct 08 | A | Calgary | W | 35 | 33 |
| Oct 14 | A | Winnipeg | L | 17 | 24 |
| Oct 21 | Н | Saskatchewan | W | 30 | 24 |
| Oct 28 | A | Montreal | W | 38 | 18 |
| Nov 03 | Н | Toronto | W | 31 | 20 |
| Nov 06 | A | BC | L | 12 | 24 |



REGULAR SEASON RESULTS

| 2002 | | | | | | | | | |
|-------------------------------|--|--------------|---|----|----|--|--|--|--|
| 7-11-0 • | 7-11-0 • 3rd Did not make playoffs Ron Lancaster | | | | | | | | |
| Home rec: 6-3 Away rec: 1-8 | | | | | | | | | |
| Jun 29 | Н | BC | W | 27 | 15 | | | | |
| Jul 05 | A | Winnipeg | l | 15 | 24 | | | | |
| Jul 12 | Н | Calgary | W | 34 | 31 | | | | |
| Jul 18 | A | BC | L | 21 | 51 | | | | |
| Jul 25 | A | Ottawa | l | 37 | 38 | | | | |
| Aug 01 | Н | Saskatchewan | W | 34 | 31 | | | | |
| Aug 07 | A | Edmonton | L | 5 | 33 | | | | |
| Aug 11 | Α | Saskatchewan | L | 14 | 30 | | | | |
| Aug 22 | Н | Ottawa | W | 30 | 9 | | | | |
| Sep 02 | Н | Toronto | W | 22 | 14 | | | | |
| Sep 08 | Α | Montreal | L | 30 | 32 | | | | |
| Sep 15 | Н | Montreal | W | 35 | 28 | | | | |
| Sep 22 | A | Toronto | L | 21 | 28 | | | | |
| Sep 29 | Н | Edmonton | L | 33 | 34 | | | | |
| Oct 04 | A | Calgary | L | 5 | 43 | | | | |
| Oct 14 | Н | Toronto | L | 28 | 29 | | | | |
| Oct 20 | A | Montreal | W | 29 | 26 | | | | |
| Oct 27 | H | Winnipeg | L | 7 | 28 | | | | |

| | | 2003 | } | | | | | | | |
|----------|--|--------------|---|----|----|--|--|--|--|--|
| 1-17-0 • | 1-17-0 • 4th Did not make playoffs Ron Lancaster | | | | | | | | | |
| | Home rec: 1-8 Away rec: 0-9 | | | | | | | | | |
| Jun 20 | Н | Ottawa | L | 17 | 27 | | | | | |
| Jun 30 | A | Toronto | L | 8 | 49 | | | | | |
| Jul 05 | Н | Edmonton | L | 20 | 37 | | | | | |
| Jul 11 | Н | Calgary | L | 11 | 17 | | | | | |
| Jul 16 | A | Edmonton | L | 15 | 52 | | | | | |
| Jul 20 | A | Saskatchewan | L | 9 | 42 | | | | | |
| Aug 02 | Н | Winnipeg | L | 20 | 37 | | | | | |
| Aug 08 | A | Montreal | L | 17 | 30 | | | | | |
| Aug 16 | Н | Montreal | L | 10 | 28 | | | | | |
| Aug 22 | A | BC | L | 25 | 47 | | | | | |
| Sep 01 | Н | Toronto | L | 11 | 19 | | | | | |
| Sep 06 | A | Ottawa | L | 28 | 45 | | | | | |
| Sep 12 | Н | Saskatchewan | W | 27 | 24 | | | | | |
| Sep 16 | A | Toronto | L | 14 | 24 | | | | | |
| Sep 27 | Н | Montreal | L | 17 | 30 | | | | | |
| Oct 03 | А | Calgary | L | 12 | 32 | | | | | |
| Oct 10 | A | Winnipeg | L | 9 | 14 | | | | | |
| Oct 18 | Н | BC | L | 23 | 29 | | | | | |

| 2004 | | | | | | | | | | |
|---------------------------------|------------|--------------------|---|----------|-------|--|--|--|--|--|
| 9-8-1 | · 3rd Lo | ost East S/F to To | | Greg Mar | shall | | | | | |
| Home rec: 4-4-1 Away rec: 5-4 | | | | | | | | | | |
| Jun 18 | A | BC | W | 38 | 36 | | | | | |
| Jun 25 | H | Winnipeg | W | 32 | 22 | | | | | |
| Jul 04 | A | Calgary | W | 41 | 34 | | | | | |
| Jul 10 | Н | Toronto | L | 6 | 34 | | | | | |
| Jul 17 | A | Edmonton | L | 30 | 51 | | | | | |
| Jul 23 | Н | Montreal | L | 13 | 34 | | | | | |
| Jul 31 | A | Saskatchewan | L | 24 | 33 | | | | | |
| Aug 13 | Н | BC | L | 11 | 49 | | | | | |
| Aug 19 | A | Ottawa | W | 31 | 19 | | | | | |
| Aug 27 | H | Calgary | W | 26 | 7 | | | | | |
| Sep 06 | i H | Toronto | Ţ | 30 | 30 | | | | | |
| Sep 12 | A | Montreal | L | 18 | 47 | | | | | |
| Sep 19 | H | Saskatchewan | l | 30 | 32 | | | | | |
| Oct 01 | Н | Edmonton | W | 30 | 27 | | | | | |
| Oct 08 | A | Winnipeg | W | 20 | 13 | | | | | |
| Oct 15 | Н | Ottawa | W | 20 | 17 | | | | | |
| Oct 21 | A | Toronto | L | 31 | 38 | | | | | |
| Oct 30 | A | Ottawa | W | 24 | 19 | | | | | |

| 2005 | | | | | | | | | |
|--|---|--------------|---|----|----|--|--|--|--|
| 5-13-0 • 4th Did not make playoffs Greg Marshall | | | | | | | | | |
| Home rec: 5-4 Away rec: 0-9 | | | | | | | | | |
| Jun 22 | A | Montreal | L | 17 | 31 | | | | |
| Jul 02 | Н | Saskatchewan | L | 15 | 23 | | | | |
| Jul 17 | A | Saskatchewan | L | 18 | 32 | | | | |
| Jul 23 | Н | BC | L | 20 | 28 | | | | |
| Jul 30 | A | Edmonton | L | 36 | 36 | | | | |
| Aug 06 | Н | Ottawa | L | 24 | 28 | | | | |
| Aug 13 | A | Winnipeg | L | 20 | 44 | | | | |
| Aug 19 | A | BC | L | 26 | 39 | | | | |
| Aug 26 | Н | Winnipeg | W | 24 | 39 | | | | |
| Sep 05 | Н | Toronto | W | 3 | 30 | | | | |
| Sep 10 | A | Toronto | Ï | 18 | 48 | | | | |
| Sep 17 | Н | Calgaru | ī | 9 | 39 | | | | |
| Sep 30 | Н | Edmonton | W | 21 | 14 | | | | |
| Oct 07 | A | Ottawa | L | 33 | 43 | | | | |
| Oct 14 | A | Calgary | Ĺ | 27 | 34 | | | | |
| Oct 21 | Н | Ottawa | W | 13 | 32 | | | | |
| Oct 27 | Ä | Toronto | Ĺ | 19 | 34 | | | | |
| Nov 04 | Н | Montreal | W | 19 | 9 | | | | |



| 2006 | | | | | | | | | | |
|--|----|--------------------|---------|----|----|--|--|--|--|--|
| 4-14-0 • 4th Did not make playoffs Marshall, Lancaster | | | | | | | | | | |
| | Ho | me rec: 2-7 Away | rec: 2- | 7 | | | | | | |
| Jun 17 | A | Toronto | L | 17 | 27 | | | | | |
| Jun 24 | Н | Montreal | L | 14 | 32 | | | | | |
| Jun 29 | A | Calgary | L | 22 | 23 | | | | | |
| Jul 06 | A | Montreal | L | 21 | 27 | | | | | |
| Jul 14 | Н | Calgary | W | 20 | 17 | | | | | |
| Jul 20 | A | Montreal | L | 38 | 41 | | | | | |
| Jul 28 | Н | Winnipeg | L | 0 | 29 | | | | | |
| Aug 04 | A | Winnipeg | W | 26 | 11 | | | | | |
| Aug 12 | Н | Toronto | L | 2 | 20 | | | | | |
| Aug 19 | A | Saskatchewan | L | 15 | 46 | | | | | |
| Aug 26 | Н | Saskatchewan | L | 8 | 51 | | | | | |
| Sep 04 | Н | Toronto | L | 6 | 40 | | | | | |
| Sep 09 | A | Toronto | L | 9 | 11 | | | | | |
| Sep 16 | Н | Edmonton | W | 27 | 22 | | | | | |
| Sep 22 | A | Edmonton | W | 20 | 18 | | | | | |
| Sep 30 | Н | BC | L | 8 | 28 | | | | | |
| Oct 15 | Н | Winnipeg | L | 22 | 29 | | | | | |
| Oct 21 | A | BC | L | 17 | 23 | | | | | |
| | | | | | | | | | | |

| | | . 2007 | / . | | |
|--------|-----|--------------------|------------|----|------|
| 3-15-0 | 4th | Did not make play | | | affe |
| | Ho | me rec: 3-6 Away | rec: 0- | 3 | |
| Jun 30 | A | Calgary | L | 9 | 37 |
| Jul 07 | Н | Toronto | L | 5 | 30 |
| Jul 14 | Н | Montreal | l | 20 | 29 |
| Jul 19 | A | BC | L | 18 | 22 |
| Jul 27 | A | Winnipeg | l | 18 | 36 |
| Aug 03 | Н | Winnipeg | W | 43 | 22 |
| Aug 11 | A | Edmonton | L | 17 | 19 |
| Aug 25 | A | Montreal | L | 9 | 27 |
| Sep 03 | Н | Toronto | L | 14 | 32 |
| Sep 08 | A | Toronto | L | 22 | 35 |
| Sep 15 | Н | Winnipeg | L | 4 | 34 |
| Sep 21 | Н | Calgary | W | 24 | 20 |
| Sep 29 | A | Winnipeg | L | 19 | 21 |
| Oct 08 | A | Montreal | L | 19 | 27 |
| Oct 14 | Н | Saskatchewan | L | 23 | 40 |
| Oct 21 | A | Saskatchewan | L | 11 | 38 |
| Oct 26 | Н | BC | l | 19 | 27 |
| Nov 03 | Н | Edmonton | W | 21 | 18 |

| | | 2008 | } | | |
|-------------|-------|---------------------|---------|------------|---------|
| 3-15-0 • 4t | h D | id not make playoff | s Taa | ffe, Belle | feuille |
| | Ho | me rec: 2-7 Away | rec: 1- | В | |
| Jun 26 | Н | Montreal | L | 10 | 33 |
| Jul 03 | Α | Toronto | W | 32 | 13 |
| Jul 12 | Н | Saskatchewan | L | 28 | 33 |
| Jul 17 | Α | Calgary | L | 16 | 43 |
| Jul 25 | Н | Edmonton | l | 13 | 19 |
| Jul 31 | Α | Montreal | l | 33 | 40 |
| Aug 07 | Н | Toronto | W | 45 | 21 |
| Aug 14 | A | Winnipeg | L | 24 | 37 |
| Sep 01 | Н | Toronto | l | 31 | 34 |
| Sep 06 | Н | BC | l | 12 | 35 |
| Sep 13 | A | Edmonton | L | 33 | 38 |
| Sep 19 | Н | Winnipeg | L | 23 | 25 |
| Sep 27 | A | BC | l | 10 | 40 |
| Oct 04 | Н | Montreal | W | 44 | 38 |
| Oct 13 | A | Montreal | L | 11 | 42 |
| Oct 19 | A | Saskatchewan | L | 29 | 30 |
| Oct 24 | Н | Calgary | l | 17 | 28 |
| Nov O1 | A | Winnipeg | L | 30 | 44 |
| | | | | | |

| | | <u></u> | | | |
|--------|-------|--------------------|---------|------------|----|
| 9-9-0 | · 2nd | Lost East S/F to E | BC M. | Bellefeuil | le |
| | Hoi | ne rec: 6-3 Away | rec: 3- | 6 | |
| Jul 01 | Н | Toronto | L | 17 | 30 |
| Jul 10 | Α | BC | W | 31 | 28 |
| Jul 18 | Н | Winnipeg | W | 25 | 13 |
| Jul 23 | Α | Montreal | L | 8 | 21 |
| Jul 31 | Н | BC | W | 30 | 18 |
| Aug 08 | Н | Edmonton | W | 28 | 21 |
| Aug 16 | A | Saskatchewan | L | 23 | 33 |
| Aug 29 | A | Edmonton | L | 30 | 31 |
| Sep 07 | Н | Toronto | W | 34 | 15 |
| Sep 11 | A | Toronto | L | 22 | 25 |
| Sep 18 | Н | Calgary | W | 24 | 17 |
| Sep 25 | Н | Montreal | L | 8 | 42 |
| Oct 03 | A | Calgary | L | 14 | 15 |
| Oct 12 | Н | Winnipeg | L | 28 | 38 |
| Oct 18 | A | Montreal | L | 38 | 41 |
| Oct 23 | A | Toronto | W | 26 | 17 |
| Oct 31 | Н | Saskatchewan | W | 24 | 6 |
| Nov 08 | A | Winnipeg | W | 39 | 17 |
| | | | | | |



REGULAR SEASON RESULTS

| | | 2010 |) | | |
|-----------|--------|--------------------|-----------|-----------|-------|
| 9-9-0 • 2 | nd L | ost East S/F to To | ronto | M.Bellefe | uille |
| | Hoi | ne rec: 5-4 Away | / rec: 4- | 5 | |
| Jul 02 | A | Winnipeg | L | 29 | 49 |
| Jul 10 | Н | Calgary | L | 22 | 23 |
| Jul 16 | Н | Winnipeg | W | 28 | 7 |
| Jul 22 | A | Montreal | L | 14 | 37 |
| Jul 31 | Α | Saskatchewan | L | 24 | 37 |
| Aug 07 | Н | Winnipeg | W | 29 | 22 |
| Aug 13 | A | Winnipeg | W | 39 | 28 |
| Aug 20 | A | Toronto | W | 16 | 12 |
| Sep 06 | Н | Toronto | W | 28 | 13 |
| Sep 11 | Н | Montreal | L | 6 | 27 |
| Sep 18 | A | BC | W | 35 | 31 |
| Sep 25 | Н | Saskatchewan | L | 25 | 32 |
| Oct 03 | A | Edmonton | L | 35 | 37 |
| Oct 08 | Н | Edmonton | W | 36 | 11 |
| Oct 15 | A | Toronto | W | 30 | 3 |
| Oct 22 | Н | Montreal | W | 40 | 3 |
| Oct 29 | A | Calgary | L | 24 | 55 |
| Nov 06 | Н | BC | L | 21 | 23 |

| | | . 2011 | | | |
|--------|----|----------------------|---------|-------------|----|
| | | rd Lost East Final | | ellefeuille | |
| | Но | me rec: 6-3 Away | rec: 2- | 7 | |
| Jul 01 | Н | Winnipeg | L | 16 | 24 |
| Jul 09 | A | Edmonton | L | 10 | 28 |
| Jul 16 | Н | Saskatchewan | W | 33 | 3 |
| Jul 22 | A | BC | W | 39 | 31 |
| Jul 29 | Н | Montreal | W | 34 | 26 |
| Aug 06 | A | Calgary | l | 20 | 32 |
| Aug 13 | Н | Toronto | W | 37 | 32 |
| Aug 26 | A | Winnipeg | L | 27 | 30 |
| Sep 05 | Н | Montreal | W | 44 | 21 |
| Sep 11 | A | Montreal | L | 13 | 43 |
| Sep 16 | Н | Edmonton | l | 23 | 38 |
| Sep 25 | Н | Calgary | W | 55 | 36 |
| Oct 01 | A | Toronto | W | 27 | 12 |
| Oct 07 | Н | Winnipeg | L | 17 | 33 |
| Oct 16 | A | Montreal | l | 25 | 27 |
| Oct 22 | Н | BC | W | 42 | 10 |
| Oct 29 | A | Saskatchewan | L | 3 | 19 |
| Nov 03 | A | Toronto | L | 16 | 33 |

| | | <u> 2012</u> | <u> </u> | | |
|------------|--------|---------------------|-----------|----------|--------|
| 6-12-0 • 4 | th D | id not make the pla | yoffs | George (| Cortez |
| | Ho | me rec: 5-4 Away | / rec: 1- | В | |
| Jun 29 | Н | Saskatchewan | L | 16 | 43 |
| Jul 06 | A | BC | L | 36 | 39 |
| Jul 14 | Н | Toronto | W | 36 | 27 |
| Jul 21 | Н | Montreal | W | 39 | 24 |
| Jul 28 | A | Saskatchewan | W | 35 | 34 |
| Aug 09 | Н | Calgary | L | 20 | 31 |
| Aug 16 | A | Winnipeg | l | 25 | 32 |
| Aug 23 | A | Montreal | L | 29 | 31 |
| Sep 03 | Н | Toronto | L | 30 | 33 |
| Sep 08 | A | Toronto | l | 31 | 45 |
| Sep 15 | Н | Edmonton | W | 51 | 8 |
| Sep 21 | A | Winnipeg | L | 12 | 34 |
| Sep 28 | Н | Montreal | W | 41 | 28 |
| Oct 05 | A | Edmonton | L | 20 | 35 |
| Oct 12 | Н | BC | L | 17 | 37 |
| Oct 20 | A | Calgary | L | 32 | 34 |
| Oct 27 | Н | Winnipeg | W | 28 | 18 |
| Nov O1 | А | Toronto | | 40 | 43 |

| | | <mark> 20</mark> 13 | } | | |
|----------|-----|---------------------|---------|---------|------|
| 10-8-0 • | 2nd | Lost Grey Cup to | Sask. | Kent Au | stin |
| | Hoi | ne rec: 6-3 Away | rec: 4- | 5 | |
| Jun 28 | A | Toronto | L | 34 | 39 |
| Jul 7 | Н | Edmonton | L | 20 | 30 |
| Jul 13 | Н | Winnipeg | W | 25 | 20 |
| Jul 21 | A | Saskatchewan | L | 0 | 37 |
| Jul 27 | Н | Saskatchewan | L | 20 | 32 |
| Aug 2 | A | Edmonton | W | 30 | 29 |
| Aug 16 | A | Winnipeg | W | 37 | 18 |
| Aug 24 | Н | Winnipeg | W | 37 | 14 |
| Aug 30 | A | BC | L | 26 | 29 |
| Sep 7 | Н | BC | W | 37 | 29 |
| Sep 13 | A | Calgary | l | 22 | 26 |
| Sep 21 | Н | Montreal | W | 28 | 26 |
| Sep 28 | Н | Calgary | l | 11 | 35 |
| Oct 4 | A | Toronto | W | 33 | 19 |
| Oct 14 | Н | Toronto | W | 24 | 18 |
| Oct 20 | А | Montreal | L | 5 | 36 |
| Oct 26 | Н | Montreal | W | 27 | 24 |
| Nov 2 | A | Winnipeg | W | 37 | 7 |



| | | 2014 | | | |
|-----------|--------|--------------------|-----------|---------|-------|
| 9-9-0 • 1 | st L | ost Grey Cup to Ca | algary. | Kent Au | ıstin |
| | Hoi | me rec: 7-2 Away | / rec: 2- | 7 | |
| Jun 29 | A | Saskatchewan | L | 10 | 31 |
| Jul 4 | A | Edmonton | L | 24 | 38 |
| Jul 18 | A | Calgary | L | 7 | 10 |
| Jul 26 | Н | Ottawa | W | 33 | 23 |
| Jul 31 | Н | Winnipeg | L | 26 | 27 |
| Aug 8 | A | B.C. | L | 29 | 36 |
| Aug 16 | Н | Calgary | L | 20 | 33 |
| Sep 1 | Н | Toronto | W | 13 | 12 |
| Sep 7 | A | Montreal | L | 31 | 38 |
| Sep 14 | Н | Saskatchewan | W | 28 | 3 |
| Sep 20 | Н | Edmonton | W | 25 | 23 |
| Sep 27 | A | Winnipeg | W | 16 | 11 |
| Oct 4 | Н | B.C. | W | 19 | 17 |
| Oct 10 | A | Toronto | L | 33 | 34 |
| Oct 17 | Н | Ottawa | W | 16 | 6 |
| Oct 25 | A | Toronto | L | 24 | 26 |
| Oct 31 | A | Ottawa | W | 34 | 25 |
| Nov 8 | Н | Montreal | W | 29 | 15 |
| | | | | | |

| | | <u>201</u> | 5 | | |
|---------|-------|--------------------|--------------|------|--------|
| 10-8-0 | • 2nd | Lost in East Final | to Ottawa | Kent | Austin |
| | Н | ome rec: 5-4 Av | vay rec: 5-4 | 4 | |
| Jun 26 | A | Calgary | L | 23 | 24 |
| Jul 2 | A | Winnipeg | W | 52 | 26 |
| Jul 16 | A | Montreal | L | 13 | 17 |
| Jul 26 | A | Saskatchewar | ı W | 31 | 21 |
| Aug 3 | H | Toronto | W | 34 | 18 |
| Aug 9 | H | Winnipeg | W | 38 | 8 |
| Aug 15 | H | BC | W | 52 | 22 |
| Aug 21 | A | Edmonton | W | 49 | 20 |
| Aug 27 | H | Montreal | L | 23 | 26 |
| Sept 7 | H | Toronto | W | 42 | 12 |
| Sept 11 | . A | Toronto | W | 35 | 27 |
| Sept 19 |) H | Edmonton | L | 18 | 25 |
| Oct 2 | H | Calgary | L | 20 | 23 |
| Oct 9 | H | Saskatchewar | ı W | 30 | 15 |
| Oct 18 | A | Montreal | W | 23 | 11 |
| Oct 23 | A | BC | L | 13 | 40 |
| Nov 1 | H | Ottawa | L | 6 | 12 |
| Nov 7 | A | Ottawa | L | 28 | 44 |

| | | <mark> 2016</mark> | <u>}</u> | | |
|--------------|-----|----------------------|-----------|----------|----------|
| 7-11-0 • 2nd | Los | t East Semi-Finals t | o Edmont | on Ken | t Austin |
| | Hon | ne rec: 3-6 Awa | y rec: 4- | 5 | |
| Jun 23 | A | Toronto | W | 42 | 20 |
| Jul 1 | Н | B.C. | L | 3 | 28 |
| Jul 7 | Н | Winnipeg | l | 24 | 28 |
| Jul 15 | A | Montreal | W | 31 | 7 |
| Jul 23 | A | Edmonton | W | 37 | 31 |
| Aug 3 | A | Winnipeg | L | 11 | 37 |
| Aug 13 | A | B.C. | L | 38 | 45 |
| Aug 20 | Н | Saskatchewan | W | 53 | 7 |
| Aug 28 | A | Calgary | L | 24 | 30 |
| Sep 5 | Н | Toronto | W | 49 | 36 |
| Sep 11 | A | Toronto | L | 21 | 33 |
| Sep 16 | Н | Montreal | W | 20 | 17 |
| Sep 24 | A | Saskatchewan | L | 18 | 20 |
| Oct 1 | Н | Calgary | L | 17 | 36 |
| Oct 14 | Н | Ottawa | L | 29 | 30 |
| Oct 21 | A | Ottawa | W | 39 | 36 |
| Oct 28 | Н | Edmonton | L | 26 | 29 |
| Nov 5 | Н | Montreal | L | 25 | 32 |



REGULAR SEASON SUMMARY

| | | Н | AMILT | ON TIG | ER-CAT | S | | | | HOME | | | AWAY | | SCO | RING |
|------|----|----|-------|--------|--------|---|-----|------|---|------|---|---|------|---|-----|------|
| YEAR | FN | PI | GP | W | L | T | PTS | PCT | W | L | T | W | L | T | PF | PA |
| 1950 | 1 | Р | 12 | 7 | 5 | 0 | 14 | .583 | 4 | 2 | 0 | 3 | 3 | 0 | 231 | 217 |
| 1951 | Τl | P | 12 | 7 | 5 | 0 | 14 | .583 | 4 | 2 | O | 3 | 3 | 0 | 229 | 131 |
| 1952 | 1 | P | 12 | 9 | 2 | 1 | 19 | .792 | 5 | 1 | 0 | 4 | 1 | 1 | 268 | 162 |
| 1953 | Τl | P | 14 | 8 | 6 | 0 | 16 | .571 | 5 | 2 | 0 | 3 | 4 | 0 | 229 | 243 |
| 1954 | 2 | P | 14 | 9 | 5 | 0 | 18 | .643 | 5 | 2 | 0 | 4 | 3 | 0 | 275 | 207 |
| 1955 | 2 | P | 12 | 8 | 4 | 0 | 16 | .667 | 6 | 0 | 0 | 2 | 4 | 0 | 271 | 193 |
| 1956 | 2 | P | 14 | 7 | 7 | 0 | 14 | .500 | 4 | 3 | 0 | 3 | 4 | 0 | 383 | 385 |
| 1957 | l | P | 14 | 10 | 4 | 0 | 20 | .714 | 6 | 1 | 0 | 4 | 3 | 0 | 250 | 189 |
| 1958 | l | P | 14 | 10 | 3 | l | 21 | .750 | 7 | 0 | 0 | 3 | 3 | 1 | 291 | 235 |
| 1959 | l | P | 14 | 10 | 4 | 0 | 20 | .714 | 6 | 1 | 0 | 4 | 3 | 0 | 298 | 162 |
| 1960 | 4 | | 14 | 4 | 10 | 0 | 8 | .286 | 2 | 5 | 0 | 2 | 5 | 0 | 273 | 377 |
| 1961 | 1 | P | 14 | 10 | 4 | 0 | 20 | .714 | 5 | 2 | 0 | 5 | 2 | 0 | 340 | 293 |
| 1962 | l | P | 14 | 9 | 4 | l | 19 | .679 | 4 | 2 | 1 | 5 | 2 | 0 | 358 | 286 |
| 1963 | 1 | P | 14 | 10 | 4 | 0 | 20 | .714 | 7 | 0 | 0 | 3 | 4 | 0 | 312 | 214 |
| 1964 | 1 | P | 14 | 10 | 3 | l | 21 | .750 | 5 | 2 | 0 | 5 | 1 | 1 | 329 | 201 |
| 1965 | 1 | P | 14 | 10 | 4 | 0 | 20 | .714 | 6 | 1 | 0 | 4 | 3 | 0 | 281 | 153 |
| 1966 | 2 | P | 14 | 9 | 5 | 0 | 18 | .643 | 6 | 1 | 0 | 3 | 4 | 0 | 264 | 160 |
| 1967 | l | P | 14 | 10 | 4 | 0 | 20 | .714 | 5 | 2 | 0 | 5 | 2 | 0 | 250 | 195 |
| 1968 | 3 | P | 14 | 6 | 7 | 1 | 13 | .464 | 3 | 4 | 0 | 3 | 3 | 1 | 262 | 292 |
| 1969 | 3 | P | 14 | 8 | 5 | l | 17 | .607 | 4 | 2 | l | 4 | 3 | 0 | 307 | 315 |
| 1970 | l | P | 14 | 8 | 5 | l | 17 | .607 | 5 | 2 | 0 | 3 | 3 | 1 | 292 | 279 |
| 1971 | 2 | P | 14 | 7 | 7 | 0 | 14 | .500 | 5 | 2 | 0 | 2 | 5 | 0 | 242 | 246 |
| 1972 | l | P | 14 | 11 | 3 | 0 | 223 | .786 | 6 | 1 | 0 | 5 | 2 | 0 | 372 | 262 |
| 1973 | 4 | | 14 | 7 | 7 | 0 | 14 | .500 | 3 | 4 | 0 | 4 | 3 | 0 | 304 | 263 |
| 1974 | 3 | P | 16 | 7 | 9 | 0 | 14 | .438 | 6 | 2 | 0 | l | 7 | 0 | 279 | 313 |
| 1975 | 3 | P | 16 | 5 | 10 | l | ll | .344 | 3 | 5 | 0 | 2 | 5 | l | 284 | 395 |
| 1976 | 2 | P | 16 | 8 | 8 | 0 | 16 | .500 | 4 | 4 | 0 | 4 | 4 | 0 | 269 | 348 |
| 1977 | 4 | | 16 | 5 | 11 | 0 | 10 | .313 | 4 | 4 | 0 | l | 7 | 0 | 283 | 394 |
| 1978 | 3 | P | 16 | 5 | 10 | l | ll | .344 | 5 | 3 | 0 | 0 | 7 | l | 225 | 403 |
| 1979 | 3 | P | 16 | 6 | 10 | 0 | 12 | .375 | 3 | 5 | 0 | 3 | 5 | 0 | 280 | 338 |
| 1980 | 1 | P | 16 | 8 | 7 | 1 | 17 | .531 | 5 | 3 | 0 | 3 | 4 | 1 | 332 | 377 |
| 1981 | l | P | 16 | 11 | 4 | l | 23 | .719 | 5 | 2 | l | 6 | 2 | 0 | 414 | 335 |
| 1982 | 2 | P | 16 | 8 | 7 | l | 17 | .531 | 5 | 2 | 1 | 3 | 5 | 0 | 396 | 401 |
| 1983 | 3 | P | 16 | 5 | 10 | l | 11 | .344 | 3 | 5 | 0 | 2 | 5 | l | 389 | 498 |
| 1984 | 2 | P | 16 | 6 | 9 | l | 13 | .406 | 3 | 4 | 1 | 3 | 5 | 0 | 353 | 439 |
| 1985 | 1 | P | 16 | 8 | 8 | 0 | 16 | .500 | 4 | 4 | 0 | 4 | 4 | 0 | 377 | 315 |
| 1986 | 2 | P | 18 | 9 | 8 | l | 19 | .528 | 6 | 3 | 0 | 3 | 5 | 1 | 405 | 366 |
| 1987 | 3 | P | 18 | 7 | 11 | 0 | 14 | .389 | 3 | 6 | 0 | 4 | 5 | 0 | 470 | 509 |
| 1988 | 3 | P | 18 | 9 | 9 | 0 | 18 | .500 | 6 | 3 | 0 | 3 | 6 | 0 | 478 | 465 |
| 1989 | l | P | 18 | 12 | 6 | 0 | 24 | .667 | 7 | 2 | 0 | 5 | 4 | 0 | 519 | 517 |



| | | | | HAM | ILTON 1 | IGER- | CATS | | | HOME | | | AWAY | , | SCO | RING |
|------|----|----|----|-----|---------|-------|------|------|---|------|---|---|------|---|-----|------|
| YEAR | FN | PI | GP | W | L | T | PTS | PCT | W | L | T | W | L | T | PF | PA |
| 1990 | 4 | | 18 | 6 | 12 | 0 | 12 | .333 | 3 | 6 | 0 | 3 | 6 | 0 | 476 | 628 |
| 1991 | 4 | | 18 | 3 | 15 | 0 | 6 | .167 | 2 | 7 | 0 | 1 | 8 | 0 | 400 | 599 |
| 1992 | 2 | P | 18 | 11 | 7 | 0 | 22 | .611 | 5 | 4 | 0 | 6 | 3 | 0 | 536 | 514 |
| 1993 | 2 | P | 18 | 6 | 12 | 0 | 12 | .333 | 4 | 5 | 0 | 2 | 7 | 0 | 316 | 567 |
| 1994 | 5 | | 18 | 4 | 14 | 0 | 8 | .222 | 2 | 7 | 0 | 2 | 7 | 0 | 435 | 562 |
| 1995 | 4N | P | 18 | 8 | 10 | 0 | 16 | 444 | 5 | 4 | 0 | 3 | 6 | 0 | 427 | 509 |
| 1996 | 3 | P | 18 | 8 | 10 | 0 | 16 | 444 | 5 | 4 | 0 | 3 | 6 | 0 | 426 | 576 |
| 1997 | 4 | | 18 | 2 | 16 | 0 | 4 | .111 | l | 8 | 0 | 1 | 8 | 0 | 362 | 549 |
| 1998 | l | P | 18 | 12 | 5 | l | 25 | .694 | 6 | 2 | l | 6 | 3 | 0 | 503 | 351 |
| 1999 | 2 | P | 18 | 11 | 7 | 0 | 22 | .611 | 7 | 2 | 0 | 4 | 5 | 0 | 603 | 378 |
| 2000 | 2 | P | 18 | 9 | 9 | 0 | 20 | .556 | 5 | 4 | 0 | 4 | 5 | 0 | 470 | 446 |
| 2001 | 2 | P | 18 | 11 | 7 | 0 | 22 | .611 | 7 | 2 | 0 | 4 | 5 | 0 | 440 | 420 |
| 2002 | 3 | | 18 | 7 | 11 | 0 | 15 | .417 | 6 | 3 | 0 | l | 8 | 0 | 427 | 524 |
| 2003 | 4 | | 18 | l | 17 | 0 | 2 | .056 | l | 8 | 0 | 0 | 9 | 0 | 293 | 583 |
| 2004 | 3 | P | 18 | 9 | 8 | l | 19 | .528 | 4 | 4 | 1 | 5 | 4 | 0 | 455 | 542 |
| 2005 | 4 | | 18 | 5 | 13 | 0 | 10 | .278 | 5 | 4 | 0 | 0 | 9 | 0 | 383 | 583 |
| 2006 | 4 | | 18 | 4 | 14 | 0 | 8 | .222 | 2 | 7 | 0 | 2 | 7 | 0 | 292 | 495 |
| 2007 | 4 | | 18 | 3 | 15 | 0 | 6 | .167 | 3 | 6 | 0 | 0 | 9 | 0 | 315 | 515 |
| 2008 | 4 | | 18 | 3 | 15 | 0 | 6 | .167 | 2 | 7 | 0 | 1 | 8 | 0 | 441 | 593 |
| 2009 | 2 | P | 18 | 9 | 9 | 0 | 18 | .500 | 6 | 3 | 0 | 3 | 6 | 0 | 449 | 428 |
| 2010 | 2 | P | 18 | 9 | 9 | 0 | 18 | .500 | 5 | 4 | 0 | 4 | 5 | 0 | 481 | 450 |
| 2011 | 3 | P | 18 | 8 | 10 | 0 | 16 | .444 | 6 | 3 | 0 | 2 | 7 | 0 | 481 | 478 |
| 2012 | 4 | | 18 | 6 | 12 | 0 | 12 | .333 | 5 | 4 | 0 | 1 | 8 | 0 | 538 | 576 |
| 2013 | 2 | P | 18 | 10 | 8 | 0 | 20 | .556 | 6 | 3 | 0 | 4 | 5 | 0 | 453 | 468 |
| 2014 | 1 | P | 18 | 9 | 9 | 0 | 18 | .500 | 7 | 2 | 0 | 2 | 7 | 0 | 417 | 395 |
| 2015 | 2 | P | 18 | 10 | 8 | 0 | 20 | .556 | 5 | 4 | 0 | 5 | 4 | 0 | 530 | 391 |
| 2016 | 2 | P | 18 | 7 | ll | 0 | 14 | .389 | 3 | 6 | 0 | 4 | 5 | 0 | 507 | 502 |



PLAYOFF HISTORY

| YEAR | DATE | HA | RES | PF | OPPONENT | PA | SERIES / GAME RESULTS | PF | P |
|------|--------|----|-----|----|----------|----|----------------------------|----|----|
| 1950 | Nov 11 | Н | W | 13 | Toronto | 11 | 1st game East Final series | | |
| | Nov 15 | A | l | 6 | Toronto | 24 | Lost East Final series | 19 | 3 |
| 1951 | Nov 10 | A | W | 24 | Toronto | 7 | 1st game East S/F series | | |
| | Nov 12 | Н | l | 7 | Toronto | 21 | Won East S/F series | 31 | 2 |
| | Nov 14 | Н | l | 7 | Ottawa | 17 | 1st game East Final series | | |
| | Nov 17 | A | l | 9 | Ottawa | 11 | Lost East Final series | 16 | 2 |
| 1952 | Nov 15 | Н | l | 6 | Toronto | 22 | 1st game East Final series | | |
| | Nov 19 | A | W | 27 | Toronto | 11 | 2nd game East Final series | | |
| | Nov 22 | A | l | 7 | Toronto | 12 | Lost East Final series | 40 | 4 |
| 1953 | Nov 18 | Н | W | 37 | Montreal | 12 | 1st game East Final series | | |
| | Nov 22 | A | W | 22 | Montreal | 11 | Won East Final series | 59 | 2 |
| 1954 | Nov 17 | Н | l | 9 | Montreal | 14 | 1st game East Final series | | |
| | Nov 20 | A | l | 19 | Montreal | 24 | Lost East Final series | 28 | 3 |
| 1955 | Nov 12 | Н | l | 28 | Toronto | 32 | Lost East Semi-Final | | |
| 1956 | Nov 7 | Н | W | 46 | Ottawa | 21 | Won East Semi-Final | | |
| | Nov 10 | Н | l | 21 | Montreal | 30 | 1st game East Final series | | |
| | Nov 17 | A | l | 41 | Montreal | 48 | Lost East Final series | 62 | 7 |
| 1957 | Nov 16 | A | W | 17 | Montreal | 10 | 1st game East Final series | | |
| | Nov 23 | Н | W | 39 | Montreal | 1 | Won East Final series | 56 | l |
| 1958 | Nov 15 | А | W | 35 | Ottawa | 7 | 1st game East Final series | | |
| | Nov 22 | Н | W | 19 | Ottawa | 7 | Won East Final series | 54 | l |
| 1959 | Nov 14 | A | L | 5 | Ottawa | 17 | 1st game East Final series | | |
| | Nov 21 | Н | W | 21 | Ottawa | 7 | Won East Final series | 26 | 2 |
| 1961 | Nov 18 | A | L | 7 | Toronto | 25 | 1st game East Final series | | |
| | Nov 25 | Н | W | 48 | Toronto | 2 | Won East Final series | 55 | 2 |
| 1962 | Nov 17 | A | W | 28 | Montreal | 17 | 1st game East Final series | | |
| | Nov 25 | Н | W | 30 | Montreal | 21 | Won East Final series | 58 | 3 |
| 1963 | Nov 16 | A | W | 45 | Ottawa | 0 | 1st game East Final series | | |
| | Nov 24 | Н | L | 18 | Ottawa | 35 | Won East Final series | 63 | 3 |
| 1964 | Nov 14 | A | L | 13 | Ottawa | 30 | 1st game East Final series | | |
| | Nov 21 | Н | W | 26 | Ottawa | 8 | Won East Final series | 39 | 3 |
| 1965 | Nov 14 | A | W | 18 | Ottawa | 13 | 1st game East Final series | | |
| | Nov 20 | Н | W | 17 | Ottawa | 7 | Won East Final series | 35 | 2 |
| 1966 | Nov 6 | Н | W | 24 | Montreal | 14 | Won East Semi-Final | | |
| | Nov 13 | Н | L | 1 | Ottawa | 30 | 1st game East Final series | | |
| | Nov 19 | А | l | 16 | Ottawa | 42 | Lost East Final series | 17 | 7 |
| 1967 | Nov 19 | A | W | 11 | Ottawa | 3 | 1st game East Final series | | |
| | Nov 25 | Н | W | 26 | Ottawa | 0 | Won East Final series | 37 | 3 |
| 1968 | Nov 9 | A | l | 21 | Toronto | 33 | Lost East Semi-Final | | |
| 1969 | Nov 9 | A | l | 9 | Toronto | 15 | Lost East Semi-Final | | |
| 1970 | Nov 15 | A | l | 22 | Montreal | 32 | 1st game East Final series | | |
| | Nov 21 | Н | ī | 4 | Montreal | 11 | Lost East Final series | 26 | 4: |
| 1971 | Nov 7 | H | W | 23 | Ottawa | 4 | Won East Semi-Final | | |
| | Nov 14 | Н | ĺ | 8 | Toronto | 23 | 1st game East Final series | | |
| | Nov 20 | A | Ī | 17 | Toronto | 17 | Lost East Final series | 25 | 41 |
| 1972 | Nov 14 | Ä | i | 7 | Ottawa | 19 | 1st game East Final series | | |
| - ' | Nov 20 | H | W | 23 | Ottawa | 8 | Won East Final series | 30 | 2' |



| YEAR | DATE | НА | RES | PF | OPPONENT | PA | SERIES / GAME RESULTS | PF | PA |
|------|--------|----|-----|----|----------|----|----------------------------|----|----|
| 1974 | Nov 10 | А | L | 19 | Ottawa | 21 | Lost East Semi-Final | | |
| 1975 | Nov 9 | А | ı | 12 | Montreal | 35 | Lost East Semi-Final | | |
| 1976 | Nov 13 | Н | W | 23 | Montreal | 0 | Won East Semi-Final | | |
| | Nov 21 | А | ı | 15 | Ottawa | 17 | Lost East Final | | |
| 1978 | Nov 11 | А | l | 20 | Montreal | 35 | Lost East Semi-Final | | |
| 1979 | Nov 11 | А | l | 26 | Ottawa | 29 | Lost East Semi-Final | | |
| 1980 | Nov 16 | Н | W | 24 | Montreal | 13 | Won East Final | | |
| 1981 | Nov 15 | Н | l | 13 | Ottawa | 17 | Lost East Final | | |
| 1982 | Nov 14 | Н | l | 20 | Ottawa | 30 | Lost East Semi-Final | | |
| 1983 | Nov 13 | А | W | 33 | Ottawa | 31 | Won East Semi-Final | | |
| | Nov 20 | А | l | 36 | Toronto | 41 | Lost East Final | | |
| 1984 | Nov 4 | Н | W | 17 | Montreal | 11 | Won East Semi-Final | | |
| | Nov 11 | A | W | 14 | Toronto | 13 | Won East Final | | |
| 1985 | Nov 17 | Н | W | 50 | Montreal | 26 | Won East Final | | |
| 1986 | Nov 16 | Н | L | 17 | Toronto | 31 | 1st game East Final series | | |
| | Nov 23 | А | W | 42 | Toronto | 25 | Won East Final series | 59 | 56 |
| 1987 | Nov 15 | A | L | 13 | Toronto | 29 | Lost East Semi-Final | | |
| 1988 | Nov 13 | А | L | 28 | Winnipeg | 35 | Lost East Semi-Final | | |
| 1989 | Nov 19 | Н | W | 14 | Winnipeg | 10 | Won East Final | | |
| 1992 | Nov 15 | Н | W | 29 | Ottawa | 28 | Won East Semi-Final | | |
| | Nov 22 | A | L | 11 | Winnipeg | 59 | Lost East Final | | |
| 1993 | Nov 14 | Н | W | 21 | Ottawa | 10 | Won East Semi-Final | | |
| | Nov 21 | A | L | 19 | Winnipeg | 20 | Lost East Final | | |
| 1995 | Nov 4 | А | L | 13 | Calgary | 30 | Lost North Semi-Final | | |
| 1996 | Nov 10 | A | L | 11 | Montreal | 22 | Lost East Semi-Final | | |
| 1998 | Nov 15 | Н | W | 22 | Montreal | 20 | Won East Final | | |
| 1999 | Nov 14 | Н | W | 27 | Toronto | 6 | Won East Semi-Final | | |
| | Nov 21 | A | W | 27 | Montreal | 26 | Won East Final | | |
| 2000 | Nov 12 | Н | l | 20 | Winnipeg | 22 | Lost East Semi-Final | | |
| 2001 | Nov 11 | Н | W | 24 | Montreal | 12 | Won East Semi-Final | | |
| | Nov 18 | A | L | 13 | Winnipeg | 28 | Lost East Final | | |
| 2004 | Nov 5 | Α | l | 6 | Toronto | 24 | Lost East Semi-Final | | |
| 2009 | Nov 15 | Н | L | 27 | B.C. | 34 | Lost East Semi-Final | | |
| 2010 | Nov 14 | Н | L | 13 | Toronto | 16 | Lost East Semi-Final | | |
| 2011 | Nov 13 | A | W | 52 | Montreal | 44 | Won East Semi-Final (OT) | | |
| | Nov 20 | Α | l | 3 | Winnipeg | 19 | Lost East Final | | |
| 2013 | Nov 11 | Н | W | 19 | Montreal | 16 | Won East Semi-Final (OT) | | |
| | Nov 18 | A | W | 36 | Toronto | 24 | Won East Final | | |
| 2014 | Nov 23 | Н | W | 40 | Montreal | 24 | Won East Final | | |
| 2015 | Nov 15 | H | W | 25 | Toronto | 22 | Won East Semi-Final | | |
| | Nov 22 | A | L | 28 | Ottawa | 35 | Lost East Final | | |
| 2016 | Nov 13 | H | L | 21 | Edmonton | 24 | Lost East Semi-Final | | |
| | | | | | | | | | |



GREY CUP HISTORY

| VEAD | DATE | OUT | 204011 | | | OPPONENT | |
|------|---------|------------------------------|-------------------|---------|-------|------------------|----|
| YEAR | DATE | SITE | COACH | ATC | | OPPONENT | |
| | | | MILTON TIGER-C | | | | |
| 2014 | Nov 30 | Vancouver - B.C. Place Stad | Kent Austin | L | 16 | Calgary | 20 |
| 2013 | Nov 25 | Regina – Mosaic Stadium | Kent Austin | L | 23 | Saskatchewan | 45 |
| 1999 | Nov 28 | Vancouver - B.C. Place Stad | Ron Lancaster | W | 32 | Calgary | 21 |
| 1998 | Nov 22 | Winnipeg - Winnipeg Stad | Ron Lancaster | L | 24 | Calgary | 26 |
| 1989 | Nov 26 | Toronto - SkyDome | Al Bruno | L | 40 | Saskatchewan | 43 |
| 1986 | Nov 30 | Vancouver - B.C. Place Stad | Al Bruno | W | 39 | Edmonton | 15 |
| 1985 | Nov 24 | Montréal - Olympic Stadium | Al Bruno | L | 24 | B.C. | 37 |
| 1984 | Nov 18 | Edmonton - Commonwealth | Al Bruno | L | 17 | Winnipeg | 47 |
| 1980 | Nov 23 | Toronto - Exhibition Stadium | John Payne | L | 10 | Edmonton | 48 |
| 1972 | Dec 3 | Hamilton - Ivor Wynne Stad | Jerry Williams | W | 13 | Saskatchewan | 10 |
| 1967 | Dec 2 | Ottawa - Lansdowne Park | Ralph Sazio | W | 24 | Saskatchewan | 1 |
| 1965 | Nov 27 | Toronto - Exhibition Stadium | Ralph Sazio | W | 22 | Winnipeg | 16 |
| 1964 | Nov 28 | Toronto - Exhibition Stadium | Ralph Sazio | L | 24 | B.C. | 34 |
| 1963 | Nov 30 | Vancouver - Empire Stadium | Ralph Sazio | W | 21 | B.C. | 10 |
| 1962 | Dec 1-2 | Toronto - Exhibition Stadium | Jim Trimble | L | 27 | Winnipeg | 28 |
| 1961 | Dec 2 | Toronto - Exhibition Stadium | Jim Trimble | OTL | 14 | Winnipeg | 21 |
| 1959 | Nov 28 | Toronto - Exhibition Stadium | Jim Trimble | L | 7 | Winnipeg | 21 |
| 1958 | Nov 29 | Vancouver - Empire Stadium | Jim Trimble | L | 28 | Winnipeg | 35 |
| 1957 | Nov 30 | Toronto - Varsity Stadium | Jim Trimble | W | 32 | Winnipeg | 7 |
| 1953 | Nov 28 | Toronto - Varsitu Stadium | Carl Voules | W | 12 | Winnipeg | 6 |
| | | HAMILTON FLY | ING WILDCATS (| SERVICE | TEAM) | 7.2 | |
| 1944 | Nov 25 | Hamilton - Civic Stadium | Eddie McLean | ı | 6 | Mtl St. Hya-Donn | 7 |
| 1943 | Nov 27 | Toronto - Varsity Stadium | Lew Hayman | W | 23 | Winnipeg RCAF | 14 |
| | | HAM | IILTON TIGERS (I | RFU) | | | |
| 1935 | Dec 7 | Hamilton - AAA Cricket Grds | Fred Veale | L | 12 | Winnipeg 'Pegs | 18 |
| 1932 | Dec 3 | Hamilton - AAA Cricket Grds | Billy Hughes | W | 25 | Regina | 6 |
| 1929 | Nov | Hamilton - AAA Cricket Grds | Mike Rodden | W | 14 | Regina | 3 |
| 1928 | Nov | Hamilton - AAA Cricket Grds | Mike Rodden | W | 30 | Regina | 0 |
| 1927 | Nov | Toronto - Varsity Stadium | Mike Rodden | ı | 6 | Balmy Beach | 9 |
| 1915 | Nov | Toronto - Varsity Stadium | Liz Marriott | W | 13 | Toronto Rwg Club | 7 |
| 1913 | Nov | Hamilton - AAA Cricket Grds | Liz Marriott | W | 44 | Toronto Parkdale | 2 |
| | | HAM | ILTON ALERTS (O | RFU) _ | | | _ |
| 1912 | Nov | Hamilton - AAA Cricket Grds | Liz Marriott | W | 11 | Toronto Argos | 2 |
| | | HAH | MILTON TIGERS (II | RFU) | | | |
| 1910 | Nov | Hamilton - AAA Cricket Grds | Seppi Dumoulin | l | 7 | Univ of Toronto | 16 |
| | | | | | | | |



GREY CUP STATISTICS

| | | | HAMIL | TON TE | AM STA | ATISTIC | S – 195 | 3 TO 2 | 014: (8 | 10) | | | | |
|------|-----|----------|-------|--------|--------|---------|---------|--------|---------|------|----|----|----|----|
| YEAR | | QB START | FD | RS | PS | NET | CAR | ATT | CM | PCT | IN | TD | SA | TO |
| 2014 | Ham | Collaros | 21 | 47 | 342 | 389 | 16 | 33 | 25 | 75.7 | 0 | l | 3 | 0 |
| 2013 | Ham | Burris | 18 | 57 | 272 | 284 | 8 | 43 | 20 | 46.5 | 1 | 0 | 3 | 3 |
| 1999 | Ham | McManus | 22 | 80 | 347 | 413 | 27 | 34 | 22 | 64.7 | 0 | 2 | 0 | 0 |
| 1998 | Ham | McManus | 22 | 78 | 288 | 366 | 19 | 40 | 20 | 50.0 | 1 | 1 | 0 | l |
| 1989 | Ham | Kerrigan | 24 | 89 | 303 | 359 | 23 | 37 | 23 | 62.2 | 1 | 3 | 3 | 2 |
| 1986 | Ham | Kerrigan | 16 | 80 | 309 | 358 | 23 | 35 | 16 | 45.7 | 3 | 2 | 2 | 5 |
| 1985 | Ham | Hobart | 17 | 213 | 184 | 351 | 24 | 35 | 11 | 31.4 | 2 | 2 | 8 | 5 |
| 1984 | Ham | Brock | 14 | 24 | 209 | 195 | 9 | 43 | 23 | 53.5 | 1 | 1 | 5 | 2 |
| 1980 | Ham | Marler | 12 | 112 | 151 | 201 | 16 | 29 | 9 | 31.0 | 4 | 0 | 6 | 6 |
| 1972 | Ham | Ealey | 23 | 101 | 291 | 379 | 30 | 29 | 18 | 62.1 | 2 | 1 | 2 | 2 |
| 1967 | Ham | Zuger | 11 | 70 | 164 | 212 | 26 | 21 | 8 | 38.1 | 1 | 1 | 2 | 1 |
| 1965 | Ham | Zuger | 6 | 149 | 71 | 207 | 31 | 5 | 2 | 40.0 | 0 | 1 | 3 | 5 |
| 1964 | Ham | Faloney | 24 | 211 | 224 | 431 | 35 | 34 | 18 | 52.9 | 1 | 2 | 2 | 4 |
| 1963 | Ham | Faloney | 19 | 182 | 261 | 438 | 32 | 20 | 13 | 65.0 | 1 | 2 | 2 | 2 |
| 1962 | Ham | Zuger | 21 | 248 | 249 | 497 | 32 | 30 | 12 | 40.0 | 0 | 1 | 0 | 3 |
| 1961 | Ham | Faloney | 19 | 85 | 330 | 352 | 29 | 34 | 19 | 55.9 | 0 | 2 | 6 | l |
| 1959 | Ham | Faloney | 11 | 113 | 97 | 180 | 35 | 21 | 9 | 42.9 | 0 | 0 | 3 | 4 |
| 1958 | Ham | Faloney | 23 | 175 | 233 | 369 | 29 | 25 | 16 | 64.0 | 2 | 2 | 3 | 4 |
| 1957 | Ham | Faloney | 10 | 160 | 67 | 213 | 32 | 15 | 5 | 33.3 | 0 | 0 | 2 | 2 |
| 1953 | Ham | Songin | 19 | 152 | 183 | 317 | 29 | 23 | 11 | 47.8 | l | l | l | 2 |

Notes

- 1. Team statistics video edited in 2010 by the CFL for accuracy. Some minor changes made from original data.
- 2. Net offence includes the impact of team losses i.e. sacks, safety touches etc.

| | | | OPI | PONENT | TEAM | STATIS | STICS - | 1953 T | 0 2014 | | | | | |
|------|-----|-----------------|-----|--------|------|--------|---------|--------|--------|------|----|----|----|----|
| YEAR | | QB START | FD | RS | PS | NET | CAR | ATT | CM | PCT | IN | TD | SA | TO |
| 2014 | Cgy | Mitchell | 22 | 50 | 334 | 384 | 17 | 34 | 25 | 73.5 | 1 | 0 | 0 | l |
| 2013 | Ssk | Durant | 28 | 268 | 245 | 497 | 35 | 24 | 17 | 70.8 | 0 | 3 | 2 | l |
| 1999 | Cgy | Dickenson | 18 | 56 | 321 | 366 | 13 | 39 | 24 | 63.2 | 1 | 2 | 1 | 2 |
| 1998 | Cgy | Garcia | 29 | 152 | 259 | 394 | 29 | 34 | 22 | 64.7 | 0 | 0 | 0 | l |
| 1989 | Ssk | Austin | 28 | 41 | 474 | 482 | 14 | 44 | 26 | 59.1 | 2 | 3 | 3 | 2 |
| 1986 | Edm | Dunigan | 18 | 76 | 286 | 241 | 19 | 38 | 18 | 47.4 | 2 | l | 13 | 11 |
| 1985 | BC | Dewalt | 15 | 121 | 394 | 497 | 28 | 28 | 14 | 50.0 | 0 | 3 | 2 | 1 |
| 1984 | Wpg | Clements | 27 | 177 | 311 | 483 | 32 | 32 | 23 | 71.9 | 2 | 2 | 0 | 3 |
| 1980 | Edm | Moon | 30 | 205 | 428 | 606 | 27 | 39 | 23 | 59.0 | 1 | 4 | 4 | 6 |
| 1972 | Ssk | Lancaster | 23 | 111 | 243 | 329 | 30 | 29 | 20 | 69.0 | 2 | 1 | 0 | 3 |
| 1967 | Ssk | Lancaster | 11 | 120 | 119 | 184 | 37 | 20 | 8 | 40.0 | 3 | 0 | 3 | 6 |
| 1965 | Wpg | Ploen | 18 | 185 | 65 | 179 | 49 | 12 | 7 | 58.3 | 1 | 0 | 3 | 5 |
| 1964 | BC | Карр | 16 | 161 | 153 | 283 | 25 | 22 | 10 | 45.5 | 1 | 1 | 2 | 2 |
| 1963 | BC | Карр | 21 | 117 | 250 | 339 | 25 | 34 | 18 | 52.9 | 1 | 1 | 2 | 4 |
| 1962 | Wpg | Ploen | 21 | 96 | 272 | 325 | 21 | 30 | 18 | 60.0 | 1 | 2 | 5 | 2 |
| 1961 | Wpg | Ploen | 26 | 284 | 222 | 476 | 57 | 22 | 12 | 54.5 | 1 | 0 | 5 | 3 |
| 1959 | Wpg | Ploen | 13 | 150 | 123 | 234 | 42 | 12 | 5 | 41.7 | 0 | l | 4 | 3 |
| 1958 | Wpg | Van Pelt | 27 | 252 | 195 | 444 | 41 | 19 | 11 | 57.9 | 0 | l | 0 | 3 |
| 1957 | Wpg | Ploen | 21 | 199 | 183 | 347 | 47 | 28 | 15 | 53.6 | 2 | l | 4 | 10 |
| 1953 | Wpg | Jacobs | 25 | 99 | 354 | 427 | 20 | 48 | 31 | 64.6 | 2 | 0 | 2 | 4 |



GREY CUP HISTORY

GREY CUP STATISTICS

| | | | | HAN | IILTON | SCORII | NG & 0 | THER S | TATIST | ICS | | | | | |
|------|-----|-----|-----|--------|--------|--------|--------|--------|--------|-----|----|----|----|----|-----|
| YEAR | | FGA | FM | PEN | TD | C1 | FG | S | ST | | 2 | 3 | 4 | OT | BL |
| 2014 | Ham | 4 | 4/3 | 7-75 | l | 1 | 0 | 0 | 0 | 0 | 7 | 0 | 9 | | +() |
| 2013 | Ham | 3 | 3/2 | 8-96 | 2 | 2 | 3 | 0 | 0 | 3 | 3 | 7 | 10 | | +3 |
| 1999 | Ham | 4 | 1/0 | 5-25 | 3 | 3 | 3 | 2 | 0 | 10 | 11 | 4 | 7 | | +22 |
| 1998 | Ham | 4 | 1/0 | 2-8 | 2 | 1 | 3 | 2 | 0 | 3 | 13 | 2 | 6 | | +8 |
| 1989 | Ham | 4 | 2/1 | 4-28 | 4 | 4 | 4 | 0 | 0 | 13 | 14 | 3 | 10 | | +12 |
| 1986 | Ham | 6 | 2/2 | 6-61 | 3 | 3 | 6 | 0 | 0 | 17 | 12 | 7 | 3 | | +36 |
| 1985 | Ham | l | 1/1 | 5-5 | 3 | 3 | l | 0 | 0 | 0 | 14 | 0 | 10 | | +l |
| 1984 | Ham | 1 | 2/1 | 7-20 | 2 | 2 | 1 | 0 | 0 | 14 | 3 | 0 | 0 | | +14 |
| 1980 | Ham | 4 | 1/1 | 9-90 | 0 | 0 | 3 | 1 | 0 | 3 | 6 | l | 0 | | +0 |
| 1972 | Ham | 2 | 0/0 | 6-67 | l | 1 | 2 | 0 | 0 | 10 | 0 | 0 | 3 | | +10 |
| 1967 | Ham | l | 1/0 | 10-85 | 3 | 2 | 0 | 4 | 0 | 7 | 10 | 0 | 7 | | +23 |
| 1965 | Ham | 0 | 7/5 | 5-40 | 2 | 2 | 0 | 2 | 3 | 10 | 0 | 12 | 0 | | +10 |
| 1964 | Ham | 0 | 4/2 | 3-35 | 3 | 2 | 0 | 2 | 1 | 0 | 1 | 7 | 16 | | +0 |
| 1963 | Ham | l | 0/0 | 7-70 | 3 | 3 | 0 | 0 | 0 | 0 | 14 | 7 | 0 | | +18 |
| 1962 | Ham | 2 | 2/1 | 9-105 | 4 | 2 | 0 | 1 | 0 | 6 | 13 | 8 | 0 | 0 | +5 |
| 1961 | Ham | 0 | 2/0 | 4-18 | 2 | 2 | 0 | 0 | 0 | 7 | 0 | 7 | 0 | | +7 |
| 1959 | Ham | 2 | 2/1 | 2-5 | 0 | 0 | 2 | 1 | 0 | 0 | 1 | 6 | 0 | | +4 |
| 1958 | Ham | 1 | 4/2 | 12-112 | 4 | 4 | 0 | 0 | 0 | 14 | 0 | 7 | 7 | | +ll |
| 1957 | Ham | l | 4/2 | 8-64 | 5 | 2 | 0 | 0 | 0 | 13 | 0 | 0 | 19 | | +0 |
| 1953 | Ham | 1 | 3/1 | 1-5 | 2 | 2 | 0 | 0 | 0 | 6 | 0 | 6 | 0 | | +6 |

| | | | | OPP | ONENT | SCORI | NG & 0 | THER S | TATIST | ICS | | | | | |
|------|-----|-----|-----|------|-------|-----------|--------|--------|--------|-----|----|----|----|----|-----|
| YEAR | | FGA | FM | PEN | TD | C1 | FG | S | ST | | 2 | 3 | 4 | OT | BL |
| 2014 | Cgy | 2 | 2/2 | 7-48 | 2 | 2 | 0 | 0 | 0 | 7 | 10 | 3 | 0 | | +17 |
| 2013 | Ssk | 1 | 3/1 | 7-55 | 6 | 6 | l | 0 | 0 | 7 | 24 | 0 | 14 | | +29 |
| 1999 | Cgy | 1 | 1/1 | 3-25 | 3 | 3 | 0 | 0 | 0 | 0 | 0 | 14 | 7 | | +0 |
| 1998 | Cgy | 5 | 1/0 | 3-37 | 2 | 1 | 4 | 1 | 0 | 4 | 6 | 7 | 9 | | +7 |
| 1989 | Ssk | 5 | 0/0 | 3-36 | 4 | 4 | 4 | 1 | 1 | l | 21 | 12 | 9 | | +7 |
| 1986 | Edm | 0 | 8/7 | 9-54 | 2 | 1 | 0 | 0 | 0 | 0 | 0 | 7 | 8 | | +0 |
| 1985 | BC | 6 | 2/1 | 9-41 | 3 | 3 | 5 | 1 | 0 | 10 | 13 | 3 | 11 | | +19 |
| 1984 | Wpg | 4 | 2/1 | 9-63 | 5 | 5 | 4 | 0 | 0 | 3 | 27 | 3 | 14 | | +30 |
| 1980 | Edm | 2 | 3/3 | 4-30 | 6 | 6 | 2 | 0 | 0 | 10 | 14 | 10 | 14 | | +38 |
| 1972 | Ssk | 2 | 1/1 | 6-35 | l | 1 | 1 | 0 | 0 | 0 | 10 | 0 | 0 | | +0 |
| 1967 | Ssk | 1 | 2/2 | 4-38 | 0 | 0 | 0 | 1 | 0 | l | 0 | 0 | 0 | | +0 |
| 1965 | Wpg | 2 | 1/1 | 5-15 | 2 | 1 | 1 | 0 | 0 | 0 | 13 | 0 | 3 | | +2 |
| 1964 | BC | 0 | 2/1 | 6-40 | 5 | 4 | 0 | 0 | 0 | 7 | 13 | 14 | 0 | | +26 |
| 1963 | BC | 1 | 3/1 | 3-17 | l | 1 | 1 | 0 | 0 | 0 | 3 | 0 | 7 | | +0 |
| 1962 | Wpg | 0 | 1/1 | 5-40 | 4 | 4 | 0 | 0 | 0 | 0 | 21 | 7 | 0 | 7 | +8 |
| 1961 | Wpg | 2 | 5/2 | 5-45 | 2 | 2 | 2 | 1 | 0 | 0 | 1 | 3 | 10 | | +7 |
| 1959 | Wpg | 1 | 5/2 | 4-37 | 2 | 2 | 1 | 4 | 0 | 3 | 0 | 0 | 18 | | +14 |
| 1958 | Wpg | 2 | 3/3 | 6-36 | 4 | 4 | 2 | 1 | 0 | 7 | 13 | 7 | 8 | | +7 |
| 1957 | Wpg | 0 | 8/6 | 4-55 | l | 1 | 0 | 0 | 0 | 0 | 0 | 0 | 7 | | +() |
| 1953 | Wpg | 1 | 4/1 | 3-20 | l | 1 | 0 | 0 | 0 | 0 | 0 | 6 | 0 | | +0 |



REGULAR SEASO

WON-LOSS RECORD

| Seasons Played Since 1950 | 67 | 1950 to 2016 | 53 playoff seasons |
|----------------------------|-------|-------------------------------|--------------------|
| First place finishes | 19 | First: 1950 | Most recent: 2014 |
| Consecutive playoff years | 12 | 1961-1972, 1978-1989 | |
| Highest winning percentage | .792 | 1952 (9-2-1) | |
| | .786 | 1972 (11-3-0) | |
| Consecutive seasons .500+ | 13 | 1961 to 1973 | |
| Most wins | 12 | 1989, 1998 | |
| | 11 | 1972, 1981, 1992, 1999, 2001 | |
| Fewest losses | 2 | 1952 (9-2-1) | |
| | 3 | 1958, 1964, 1972 | |
| Most standings points | 25 | 1998 (12-5-1) | |
| | | | |
| Most losses | 17 | 2003 (1-17) | |
| | 16 | 1997 (2-16) | |
| Most ties | 1 | 17 times | |
| | | | |
| Most wins, home | 7 | 1958, 1963, 1989, 1999, 2001 | |
| Best winning pct., home | 1.000 | (6-0) 1955, (7-0), 1958, 1963 | |
| Most wins, away | 6 | 1981, 1992, 1998 | |
| Best winning pct., away | .750 | 1981 (6-2-0) | |
| Most losses, home | 8 | 1997, 2003 | |
| Most losses, away | 9 | 2003, 2007 | |

CONSECUTIVE

| Wins | 10 | Aug 24/72 to Nov 5/72 | Ended: Aug 1/73 vs Mtl |
|-----------------------|----|--------------------------------|-------------------------|
| | 9 | Sep 28/64 to Aug 21/65 | Ended: Aug 28/65 at Cgy |
| Losses | 13 | Oct 27/02 to Sep 6/03 | Ended: Sep 12/03 vs Ssk |
| Unbeaten streak | 11 | Sep 20/64 to Aug 21/65 (1 tie) | Ended: Aug 28/65 at Cgy |
| Winless streak | 13 | Oct 27/02 to Sep 6/03 | Ended: Sep 12/03 vs Ssk |
| Losses, single season | 12 | Jun 20/03 to Sep 6/03 | Ended: Sep 12/03 vs Ssk |
| | | | |
| Home wins | 14 | Oct 12/57 to Sep 16/59 | Ended: Oct 3/59 vs Ott |
| Road wins | 5 | Aug 24/72 to Oct 14/72 | Ended: Aug 7/73 at Mtl |
| | 5 | Aug 16/81 to Oct 31/81 | Ended: Jul 10/82 |
| Home losses | 9 | Sep 29/02 to Sep 1/03 | Ended: Sep 12/03 |
| Road losses | 13 | Jun 22/05 to Jul 20/06 | Ended: Aug 4/06 |



REGULAR SEASON

OVERTIME - 1986 TO 2016

| All-time record | 12-7-4 | 1986 to 2016 | |
|----------------------------|--------|--------------------------|-------------------------------|
| Most OT games, one season | 4 | 2002 (3-1) | |
| First overtime game | 21-21 | Hamilton at Saskatchewan | Sep 14/86 |
| First overtime win | 20-19 | Hamilton at Winnipeg | Sep 22/89 |
| Most recent overtime | 39-36 | Hamilton at Ottawa | Oct 21/16 |
| Most points for one OT | 10 | Hamilton vs Toronto | Sep 6/04 (30-30, 10-10 in OT) |
| Most points against one OT | 21 | BC vs Hamilton | Jul 21/94 (42-25, 0-17 in OT) |

SCORING

| | | SEASON | |
|-------------------------------|-------|--------------------------|-----------------------------|
| Most points for | 603 | 1999 | 33.5 ppg |
| | 538 | 2012 | 29.9 ppg |
| Most points against | 628 | 1990 | 34.9 ppg |
| | 599 | 1991 | 33.3 ppg |
| Fewest points for | 292 | 2006 | 16.2 ppg |
| Fewest points against | 351 | 1998 (18 gm) | 19.5 ppg |
| | 153 | 1965 (14 gm) | 10.9 ppg |
| Highest differential | +12.5 | 1999 | 33.5 PF, 21.0 PA |
| | | SINGLE GAME | |
| Most points for | 67 | Hamilton vs Saskatchewan | Oct 15/62 (67-21) |
| | 65 | Hamilton vs Winnipeg | Sep 18/99 (65-15) |
| | 63 | Hamilton vs Saskatchewan | Aug 5/99 (63-17) |
| | 52 | Hamilton at Winnipeg | Jul 2/15 (road record) |
| Most points allowed | 82 | Montreal vs Hamilton | Oct 20/56 (14-82) |
| | 68 | Winnipeg vs Hamilton | Oct 19/91 (14-68) |
| Most points, combined overall | 103 | Hamilton at Calgary | Oct 17/82 (48-55) |
| Most points, combined at home | 91 | Hamilton vs Calgary | Sep 25/11 (55-36) |
| Fewest points for | 0 | 7 shutouts against | Jul 28/06 vs Wpg (0-29) |
| Fewest points against | 0 | 12 shutouts for | Last: Sep 11/74 vs Cqu 27-0 |
| Fewest points, combined | 6 | Hamilton at Edmonton | Aug 31/76 (Lost 5-1) |
| | | ONE HALF | |
| Most points for, any half | 46 | Hamilton vs Saskatchewan | Oct 15/62 (1st half, 46-7) |
| | 42 | Hamilton vs Winnipeg | Sep 18/99 (2nd half, 42-0) |
| Most points allowed, any half | 54 | Montreal vs Hamilton | Oct 20/56 (7-54, 1st half) |
| Most points for, 1st half | 46 | Hamilton vs Saskatchewan | Oct 15/62 (46-7) |
| | 41 | Hamilton at Toronto | Nov 8/92 (41-14) |
| Most points for, 2nd half | 42 | Hamilton vs Winnipeg | Sep 18/99 (42-0) |



| | | ONE QUARTER | |
|----------------------------------|------|--------------------------|------------------------------|
| Most points for, any quarter | 38 | Hamilton at Toronto | Nov 8/92 (2nd Q, CFL rec) |
| | 31 | Hamilton vs Toronto | Nov 8/92 (4th Q) |
| Most points for, 1st Q | 25 | Hamilton at Montreal | Jun 30/84 |
| | 25 | Hamilton at Calgary | Jul 4/04 |
| Most points for, 2nd Q | 38 | Hamilton at Toronto | Nov 8/92 (CFL record) |
| Most points for, 3rd Q | 24 | Hamilton at Ottawa | Sep 25/54 |
| | 24 | Hamilton vs Edmonton | Oct 9/94 |
| Most points for, 4th Q | 31 | Hamilton vs Toronto | Nov 8/92 |
| Most points allowed, any quarter | 34 | Montreal vs Hamilton | Oct 20/56 (2nd Q) |
| | 33 | Winnipeg vs Hamilton | Oct 22/94 (3rd 0) |
| | | SCORING MARGINS | 73 (3.12) |
| Largest victory margin | +50 | Hamilton vs Winnipeg | Sep 18/99 (65-15) |
| | +46 | Hamilton vs Saskatchewan | Oct 15/62 (67-21) |
| | +46 | Hamilton vs Edmonton | Jul 29/99 (54-8) |
| | +46 | Hamilton vs Saskatchewan | Aug 5/99 (63-17) |
| | +46 | Hamilton vs Saskatchewan | Aug 20/16 (53-7) |
| | +45 | Hamilton vs Ottawa | Oct 2/54 (45-0) |
| | +40 | Hamilton at Ottawa | Oct 1/55 (40-0, road record) |
| Largest defeat, overall | -68 | Hamilton at Montreal | Oct 20/56 (14-82) |
| | -54 | Hamilton at Winnipeg | Oct 19/91 (14-68) |
| Largest defeat, home | -43 | Hamilton vs Toronto | Sep 1/97 (3-46) |
| 11.9001 10.001, 10.110 | -43 | Hamilton vs Saskatchewan | Aug 26/06 (8-51) |
| Largest shutout win | 45-0 | Hamilton vs Ottawa | Oct 2/54 |
| Largest shutout loss | 0-48 | Hamilton at Toronto | Sep 10/05 |
| Targoot onatout 1000 | 0 10 | nomincon at 1010mto | 00p 10, 00 |
| Largest margin, in any quarter | +38 | Hamilton at Toronto | Nov 8/92 (38-0, CFL rec) |
| Largest margin, in any half | +42 | Hamilton vs Winnipeg | Sep 18/99 (42-0, 1st H) |
| targest margin, in any nan | +39 | Hamilton vs Saskatchewan | Oct 15/62 (46-7, 2nd H) |
| | - 00 | LEADS & DEFICITS | 00t 10/0E (40-1, Ellu II) |
| Largest lead, after 1st 0 | +25 | Hamilton at Montreal | Jun 30/84 (25-0) |
| Largest lead, arter 15t y | +25 | Hamilton at Galgaru | Jul 4/04 (25-0) |
| Largest lead, after 2nd 0 | +39 | Hamilton vs Saskatchewan | Oct 15/62 (46-7) |
| Largest lead, after 3rd Q | +39 | Hamilton vs BG | , - (- , |
| Laryest leau, arter oru y | +33 | NAIIIIILUII VS DU | Aug 15/15 (51-12) |
| Largest deficit, after 1st Q | -28 | Hamilton at Winnipeg | Oct 19/91 (0-28) |
| Largest deficit, after 2nd Q | -47 | Hamilton at Montreal | Oct 20/56 (7-54) |
| Largest deficit, after 3rd Q | -75 | Hamilton at Montreal | Oct 20/56 (7-82) |
| | | BY TYPE - SEASON | |
| Touchdowns | 65 | 1999 | 29 pass, 26 rush, 10 other |
| | 58 | 2012 | 43 pass, 6 rush, 9 other |
| Converts (1-pt & 2-pt) | 64 | 1999 | 63 kicks, 1 two-point |
| Converts (2-pt) | 7 | 1978 | 00 mono, 2 mo point |
| Field Goals | 54 | 1989 | |
| Sinales | 27 | 1976 | |
| | 7 | 2000 | |



REGULAR SEASON

| | | SINGLE GAME | |
|--------------------------|--------|---|-----------------------------|
| Touchdowns | 10 | Hamilton vs Saskatchewan | Oct 15/62 (10 by pass) |
| | | | (CFL TD pass record) |
| | 9 | Hamilton vs Winnipeg | Sep 18/99 (4 rush, 5 pass) |
| | 8 | Hamilton vs Saskatchewan | Aug 5/99 (4 off, 4 returns) |
| Converts (1-pt & 2-pt) | 9 | Hamilton vs Winnipeg | Sep 18/99 |
| Converts (2-pt) | 2 | Hamilton vs BC | Oct 18/03 |
| | 2 | Hamilton vs BC | Aug 13/16 |
| Field Goals | 8 | Hamilton at Ottawa | Sep 22/96 |
| | 7 | Hamilton vs BC | Oct 22/11 |
| | 7 | Hamilton at Saskatchewan | Jul 6/01 |
| Singles | 12 | Hamilton at Montreal AAA | Oct 29/10 (1910) |
| Safety touches | 3 | Several times | Last: vs Ssk Aug 26/06 |
| | | ALL-TIME SCORING | |
| Total Points | 24,520 | 1950 to 2016 | |
| Total Touchdowns | 2,629 | | |
| Converts - 1pt | 2,314 | | |
| Converts - 2pt | 72 | | |
| Field goals | 1,740 | | |
| Singles | 992 | | |
| Safety touches | 143 | | |
| Touchdowns: | 2,629 | | |
| - Passing | 1,416 | | |
| - Rushing | 889 | | |
| - Interception returns | 131 | | |
| - Fumble returns | 118 | | |
| - Punt-Missed FG returns | 62 | 53 punts, 9 missed FGs | |
| - Kickoff returns | 12 | | |
| - Other returns | 2 | Own team kick recovery, Missed single-point convert (CFL First) | |

FIRST DOWNS/NET OFFENCE

| SEASON 2013 | |
|--------------------------|--|
| | |
| 9010 | |
| 6010 | |
| 2016 | |
| 2009 | |
| | |
| 1957 | |
| 1996 | |
| 2011 | |
| | |
| 1999 | 410.3 per game |
| 2004 | 404.8 per game |
| 2012 | 378.6 per game |
| 1991 | 445.5 per game |
| 2008 | 440.2 per game |
| SINGLE GAME | |
| Hamilton at Toronto | Aug 21/87 |
| | |
| Hamilton vs Saskatchewan | Oct 15/62 |
| Hamilton at Montreal | Oct 25/96 |
| Montreal vs Hamilton | Oct 20/56 |
| | 2009 1957 1996 2011 1999 2004 2012 1991 2008 SINGLE GAME Hamilton vs Saskatchewan Hamilton at Montreal |



RUSHING

| | | SEASON | |
|------------------------------|-------|--------------------------|------------------------|
| Attempts | 579 | 1957 | |
| | 525 | 1958 | |
| Rushing yards | 2,937 | 1957 | 579 carries |
| | 2,871 | 1955 | 508 carries |
| | 2,532 | 2008 | 391 carries |
| Touchdowns rushing | 28 | 1955 | |
| | 27 | 1950 | |
| | 26 | 1999 | |
| Average per carry | 6.5 | 2008 | 2,532 yds, 391 carries |
| | 6.2 | 2007 | 2,180 yds, 351 carries |
| Rushing yards allowed | 2,817 | 1960 | |
| | | SINGLE GAME | |
| Total first downs | 42 | Hamilton at Toronto | Aug 21/87 |
| | | | |
| Most net yards, game | 680 | Hamilton vs Saskatchewan | Oct 15/62 |
| | 625 | Hamilton at Montreal | Oct 25/96 |
| Most net yards, game allowed | 799 | Montreal vs Hamilton | Oct 20/56 |

PASSING

| | | OFACON | |
|------------------------|-------|------------------|-------------------|
| | | SEASON | |
| Attempts | 771 | 1995 | |
| | 711 | 1996 | |
| Completions | 434 | 1995 | |
| | 418 | 2013 | |
| Completion percent | 68 | 2015 | (395/581) |
| | 65.8 | 2013 | (418/635) |
| | 64.6 | 2014 | (402/622) |
| | 64.6 | 2012 | (391/605) |
| Passing yards | 5,834 | 2016 | |
| | 5,743 | 1996 | |
| | 5,608 | 1995 | |
| | 5,516 | 2004 | |
| Touchdown passes | 43 | 2012 | |
| | 35 | 1956 | |
| | 34 | 1995, 2010, 2016 | |
| Interceptions thrown | 45 | 1990 | CFL record (tied) |
| | 41 | 2000 | |
| Pass efficiency rating | 104.2 | 2012 | _ |
| | 101.7 | 1972 | |
| Passing yards allowed | 5,856 | 2008 | |



REGULAR SEASON

| | | SINGLE GAME | |
|-----------------------|------|--------------------------|------------------------|
| Attempts | 64 | Hamilton at Birmingham | Jul 15/95 |
| | 58 | Hamilton vs Saskatchewan | Jul 8/84 |
| Completions | 37 | Hamilton vs Saskatchewan | Jul 8/84 |
| | 37 | Hamilton at Montreal | Oct 25/96 |
| | 37 | Hamilton at Toronto | Nov 1/12 |
| Percentage | 90.0 | Hamilton vs Montreal | Jul 21/12 (27 of 30) |
| | 87.5 | Hamilton vs Montreal | Sep 28/12 (28 of 32) |
| | | | |
| Passing yards | 572 | Hamilton vs Saskatchewan | Oct 15/62 |
| | 542 | Hamilton at Montreal | Oct 25/96 |
| | 525 | Hamilton vs Winnipeg | Jun 25/04 |
| Touchdown passes | 10 | Hamilton vs Saskatchewan | Oct 15/62 (CFL record) |
| Interceptions thrown | 7 | Hamilton at Toronto | Oct 13/58 |
| | 6 | Three times | Last: Jul 23/04 vs Mtl |
| | | | |
| Passing yards allowed | 586 | Montreal vs Hamilton | Oct 16/54 |
| | 561 | Montreal at Hamilton | Sep 29/56 |

KICKING

| | | SEASON | |
|----------------------------|-------|--------------------------|--------------------------|
| Field goals attempted | 74 | 1989 | CFL record |
| | 64 | 1992 | |
| Field goals made | 54 | 1989 | |
| | 52 | 1990 | |
| Field goal percentage made | 89.4 | 2015 | 42 of 47 |
| | 89.1 | 2011 | 49 of 55 |
| | 88.9 | 2012 | 40 of 45 |
| Field goals missed | 25 | 2004 | 28 of 53 |
| Field goal miss singles | 17 | 1988, 1992 | |
| | | | |
| Punts | 174 | 1986 | |
| Punting yardage | 7,700 | 1971 | 148 punts, 7,156 yards |
| Punting average | 48.4 | 1971 | 130 punts, 6,261 yards |
| (excl. missed FG yds) | 48.2 | 1968 | |
| | | | |
| Punt singles | 17 | 1967 | |
| | | | |
| No of kickoffs | 104 | 2009 | |
| Kickoff yardage | 5,946 | 2009 | 69 kickoffs, 4,226 yards |
| Kickoff average | 62.0 | 2015 | 84 kickoffs, 5212 yards |
| Kickoff singles | 4 | 1981, 1984 | |
| | | SINGLE GAME | |
| Field goals attempted | 8 | Hamilton at Ottawa | Sep 22/96 |
| Field goals made | 8 | Hamilton at Ottawa | Sep 22/96 |
| Punts | 17 | Hamilton vs Montreal | Nov 5/55 |
| Punting yards | 785 | Hamilton at Ottawa | Oct 30/54 |
| No of kickoffs | 11 | Hamilton vs Saskatchewan | Oct 15/62 |



KICK RETURNS

| | | SEASON | |
|------------------------------|-------|----------------------|----------------------------|
| Punt returns | 147 | 1957 | |
| Punt return yards | 1,412 | 1975 | |
| Punt return average | 13.9 | 2012 | 87 rets, 1,208 yards |
| | 12.4 | 2015 | 85 rets, 1056 yards |
| Punt return TDs | 5 | 1988, 2012 | CFL record (tied) |
| | | | |
| Kickoff returns | 108 | 1990 | |
| Kickoff return yards | 2,040 | 2012 | |
| Kickoff return average | 26.3 | 1966 | 33 rets, 869 yards |
| | 25.6 | 1972 | 44 rets, 1,125 yards |
| Kickoff return TDs | 2 | 1972 | CFL record (tied) |
| Total kick return TDs | 6 | 1988, 2012 | 5 punts, 1 FG miss |
| FG miss returns (since 1986) | 11 | 2001, 2003 | |
| FG miss return yards | 384 | 2010 | 7 returns, 2 TDs |
| FG miss return TDs | 2 | 2010, 2016 | |
| | | SINGLE GAME | |
| Punt returns | 16 | Hamilton at Ottawa | Oct 30/54 |
| Punt return TDs | 2 | Hamilton at Toronto | Sep 20/59 |
| | 2 | Hamilton vs Edmonton | Sep 17/93 |
| | | | |
| Kickoff returns | 11 | Hamilton at Montreal | Oct 20/56 |
| Kickoff return yards | 225 | Hamilton at Calgary | Oct 20/12 |
| Kickoff return TDs | 1 | 11 times | Last: Oct. 31/14 at Ottawa |
| | | | |
| FG miss returns (since 1986) | 3 | Hamilton at Calgary | Oct 3/03 |
| FG miss return yards | 155 | Hamilton at Winnipeg | Jul 2/10 |



REGULAR SEASON

TURNOVERS & OTHER

| | | SEASON | |
|--|-----------|----------------------|--------------------------------|
| Turnovers, most made | 81 | 1987 | Fum: 29, Int: 35, Downs: 17 |
| | 80 | 1990 | · |
| Turnovers, fewest made | 30 | 1973 | Fum: 9, Int: 14, Downs: 7 |
| | 33 | 1972 | |
| Turnovers, most by opponents | 80 | 1985 | Fum: 21, Int: 46, Downs: 13 |
| Turnovers, fewest by opponents | 34 | 2012 | Fum: 12, Int: 13, Downs: 9 |
| | | | |
| Turnover ratio, highest | +31 | 1972 | T/Os: 33, Oppt T/Os: 64 |
| | +26 | 1985 | T/Os: 54, Oppt T/Os: 80 |
| Turnover ratio, lowest | -36 | 1995 | T/Os: 76, Oppt T/Os: 40 |
| | | | |
| Own fumbles | 62 | 1957 | CFL record |
| Own fumbles lost | 33 | 1957 | |
| Opponents fumbles recovered | 41 | 1992 | CFL record |
| Interceptions thrown | 45 | 1990 | GFL record (tied) |
| Interceptions made | 46 | 1985 | |
| | | | |
| No of penalties | 262 | 2004 | CFL record |
| Penalty yards | 2,096 | 2004 | |
| | | | |
| QB sacks allowed, most | 76 | 1984 | |
| QB sacks allowed, fewest | 7 | 1999 | CFL record |
| QB sacks made, most | 80 | 1988 | |
| | | SINGLE GAME | |
| Turnovers, most made | 10 | Hamilton vs Ottawa | Oct 23/71 (3 Fm, 4 Int, 3 dns) |
| Turnovers, most by opponents | 10 | Ottawa at Hamilton | Oct 23/71 (8 Fm, 2 Int, 0 dns) |
| Turnovers, most combined | 20 | Hamilton vs Ottawa | |
| | | | |
| Interceptions thrown | 7 | Hamilton at Toronto | Oct 13/58 |
| Interceptions made | 7 | Hamilton at Winnipeg | Jul 12/86 |
| Fumbles lost | 6 | Hamilton at Montreal | Aug 16/97 |
| Fumbles lost, opponent | 8 | Ottawa at Hamilton | Oct 23/71 |
| No of penalties made | 0.0 | Hamilton a Milania | 1 10/00 (001 |
| • | 27 | Hamilton vs Winnipeg | Jul 9/92 (CFL record) |
| Penalty yards | 265 | Hamilton vs Winnipeg | Jul 9/92 (CFL record) |
| No of penalties, opponent Penaltu uards, opponent | 23 257 | Ottawa vs Hamilton | Aug 19/04 |
| No of penalties made, both tms | 20. | Toronto vs Hamilton | Sep 8/12 |
| | 46 445 | Hamilton vs Winnipeg | Jul 9/92 (CFL record) |
| Penalty yards, both teams | 440 | Hamilton vs Winnipeg | Jul 9/92 (CFL record) |
| OB sacks allowed, most | 11 | Hamilton vs Ottawa | Oct 25/92 |
| OB sacks made, most | 9 | Several times | uct 45/94 Last: 1988 |
| An sacks mans, mast | y | general rilles | T921: 1900 |



SEASON LEADERS

| | SCORII | VG | RUSHII | NG | RECEIV | NG | PASS | ING |
|------|-------------|-----|-------------|-------|------------|-------|-----------|-------|
| YEAR | PLAYER | PTS | PLAYER | YDS | PLAYER | YDS | PLAYER | YDS |
| 1950 | Jones | 108 | | | | | | |
| 1951 | Logan | 51 | | | | | | |
| 1952 | Logan | 55 | | | | | | |
| 1953 | Logan | 61 | | | | | | |
| 1954 | Logan | 57 | Hapes | 572 | Ramsey | 770 | Songin | 2,500 |
| 1955 | Kusserow | 40 | Kusserow | 743 | Truant | 332 | Wirkowski | 1,329 |
| 1956 | Oneschuk | 53 | Gilchrist | 832 | Waggoner | 585 | Curcillo | 1,726 |
| 1957 | Oneschuk | 61 | McDougall | 1,053 | Dekker | 478 | Faloney | 1,759 |
| 1958 | McDougall | 53 | McDougall | 1,109 | Grant | 756 | Faloney | 2,852 |
| 1959 | Howell | 60 | McDougall | 1,010 | Howell | 624 | Faloney | 2,187 |
| 1960 | McDougall | 79 | McDougall | 557 | Dekker | 790 | Faloney | 3,075 |
| 1961 | Sutherin | 69 | Hickman | 447 | McDougall | 632 | Faloney | 2,565 |
| 1962 | Sutherin | 78 | Kuntz | 813 | Patterson | 881 | Cosentino | 1,182 |
| 1963 | Grant | 42 | Bethea | 435 | Patterson | 841 | Faloney | 2,305 |
| 1964 | Sutherin | 94 | Baker, A | 726 | Grant | 1,029 | Faloney | 1,939 |
| 1965 | Sutherin | 82 | Bethea | 598 | Grant | 558 | Cosentino | 876 |
| 1966 | Sutherin | 67 | Cohee | 635 | Grant | 683 | Zuger | 1,252 |
| 1967 | Coffey | 107 | Bethea | 737 | Coffey | 683 | Zuger | 2,771 |
| 1968 | Coffey | 111 | Bethea | 607 | Coffey | 800 | Zuger | 2,616 |
| 1969 | Coffey | 148 | Fleming | 641 | Coffey | 1,110 | Zuger | 1,562 |
| 1970 | Coffey | 113 | Fleming | 614 | Fleming | 692 | Zuger | 1,073 |
| 1971 | Coffey | 76 | Wesolowski | 332 | Coffey | 423 | Zuger | 1,632 |
| 1972 | Sunter | 93 | Buchanan, D | 1,163 | Henley | 881 | Ealey | 2,573 |
| 1973 | Sunter | 102 | Hopkins | 1,223 | Henley | 639 | Ealey | 2,312 |
| 1974 | Sunter | 141 | Hopkins | 943 | Gabriel | 795 | Etter | 1,446 |
| 1975 | Sunter | 109 | Hopkins | 463 | Evanshen | 970 | Keeling | 1,851 |
| 1976 | Clark | 85 | Edwards | 1,046 | Harris | 550 | Jones, J | 1,773 |
| 1977 | Jambrosic | 96 | Edwards | 1,581 | Harris | 771 | Jones, J | 2,156 |
| 1978 | Jambrosic | 58 | Edwards | 840 | Skolrood | 661 | Jones, J | 2,060 |
| 1979 | Lumsden | 84 | Rowland | 814 | Pettersen | 838 | Clements | 1,809 |
| 1980 | Ruoff | 136 | Graves | 658 | DiPietro | 869 | Marler | 1,914 |
| 1981 | Ruoff | 152 | Crawford | 400 | Baker, K | 1,218 | Clements | 4,536 |
| 1982 | Ruoff | 142 | Bragagnolo | 384 | Baker, K | 1,282 | Clements | 4,706 |
| 1983 | Ruoff | 149 | Shepherd | 1,069 | Johnson, R | 914 | Clements | 2,416 |
| 1984 | Ruoff | 145 | Lindsey | 308 | DiPietro | 1,063 | Brock | 3,966 |
| 1985 | Ruoff | 154 | Hobart (QB) | 928 | Stapler | 690 | Hobart | 2,522 |
| 1986 | Osbaldiston | 92 | Bender | 618 | Champion | 1,216 | Kerrigan | 3,193 |
| 1987 | Ruoff | 115 | Jones, J | 408 | Stapler | 1,516 | Porras | 3,293 |



SEASON LEADERS

| | SCORII | VG | RUSHIN | IG | RECEIV | /ING | PASS | SING |
|------|-------------|-----|---------------|-------|-------------|-------|-----------|-------|
| YEAR | PLAYER | PTS | PLAYER | YDS | PLAYER | YDS | PLAYER | YDS |
| 1988 | Osbaldiston | 178 | Sartin | 460 | Winfield | 1,213 | Kerrigan | 2,764 |
| 1989 | Osbaldiston | 233 | McAdoo | 1,039 | Champion | 1,656 | Kerrigan | 3,635 |
| 1990 | Osbaldiston | 212 | McAdoo | 752 | Winfield | 1,054 | Kerrigan | 3,655 |
| 1991 | Osbaldiston | 172 | Morris | 591 | Winfield | 874 | Kerrigan | 2,242 |
| 1992 | Osbaldiston | 196 | Allen (QB) | 850 | Evraire | 1,081 | Allen | 3,858 |
| 1993 | Osbaldiston | 136 | Perkins | 812 | Winfield | 1,076 | McPherson | 2,242 |
| 1994 | Osbaldiston | 181 | Hood | 415 | Winfield | 1,211 | Rosenbach | 2,083 |
| 1995 | Osbaldiston | 147 | Hall | 581 | Winfield | 1,496 | Calvillo | 2,831 |
| 1996 | Osbaldiston | 178 | Calvillo (QB) | 311 | Cody | 1,426 | Calvillo | 2,571 |
| 1997 | Osbaldiston | 118 | Amerson | 630 | Wimbley | 637 | Calvillo | 2,177 |
| 1998 | Osbaldiston | 187 | Williams, R | 807 | Flutie | 1,386 | McManus | 4,864 |
| 1999 | Osbaldiston | 203 | Williams, R | 1,025 | Flutie | 1,155 | McManus | 5,318 |
| 2000 | Osbaldiston | 178 | Williams, R | 1,264 | Amerson | 1,198 | McManus | 4,200 |
| 2001 | Osbaldiston | 183 | Williams, R | 607 | Flutie | 1,206 | McManus | 4,465 |
| 2002 | Osbaldiston | 160 | Davis, T | 1,143 | Amerson | 970 | McManus | 4,531 |
| 2003 | Osbaldiston | 87 | Davis, T | 1,206 | Amerson | 960 | McManus | 2,869 |
| 2004 | Boreham | 99 | Davis, T | 1,628 | Yeast | 1,184 | McManus | 5,034 |
| 2005 | Boreham | 117 | Davis, T | 792 | Flick | 1,245 | McManus | 2,544 |
| 2006 | Boreham | 100 | Holmes | 369 | Vaughn | 695 | Maas | 3,204 |
| 2007 | Setta | 167 | Lumsden, J | 743 | Ralph | 721 | Maas | 1,749 |
| 2008 | Setta | 143 | Lumsden, J | 584 | Rodriguez | 1,099 | Printers | 1,693 |
| 2009 | Setta | 166 | Cobb | 1,217 | Bruce III | 1,043 | Glenn | 3,077 |
| 2010 | DeAngelis | 144 | Cobb | 1,173 | Bruce III | 1,303 | Glenn | 5,106 |
| 2011 | Medlock | 197 | Cobourne | 961 | Williams, C | 1,064 | Glenn | 3,963 |
| 2012 | Congi | 171 | Cobourne | 737 | Williams, C | 1,298 | Burris | 5,367 |
| 2013 | Congi | 122 | Gable | 782 | Grant | 947 | Burris | 4,927 |
| 2014 | Medlock | 179 | Madu | 348 | Tasker | 937 | Collaros | 3,261 |
| 2015 | Medlock | 181 | Holley | 309 | Tasker | 1066 | Collaros | 3,376 |
| 2016 | Maher | 171 | Gable | 693 | Fantuz | 1059 | Collaros | 2,938 |



ALL-TIME INDIVIDUAL LEADERS

SINCE 1954

GAMES PLAYED 1950-2016

| | YEARS | GM | | YEARS | GM | SEASONS | YEARS | NO |
|------------------|-------|-----|------------------|-------|-----|------------------|-------|----|
| Paul Osbaldiston | 86-03 | 296 | Grover Covington | 81-91 | 168 | Paul Osbaldiston | 86-03 | 18 |
| Garney Henley | 60-75 | 216 | Lee Knight | 87-97 | 166 | Garney Henley | 60-75 | 16 |
| Rocky DiPietro | 78-91 | 204 | Ed Gataveckas | 81-90 | 157 | Chet Miksza | 52-68 | 15 |
| Rob Hitchcock | 95-06 | 200 | Henry Waszczuk | 75-84 | 156 | Vince Scott | 49-62 | 14 |
| John Barrow | 57-70 | 192 | Jason Riley | 84-93 | 152 | Pete Neumann | 51-64 | 14 |
| Pete Neumann | 51-64 | 184 | Peter Dyakowski | 07-16 | 148 | John Barrow | 57-70 | 14 |
| Chet Miksza | 52-68 | 181 | Ellison Kelly | 60-70 | 147 | Rocky DiPietro | 78-91 | 14 |
| Bob Krouse | 63-75 | 174 | Bill Danychuk | 65-75 | 145 | Tommy Grant | 56-68 | 13 |
| Dale Sanderson | 85-97 | 174 | Mike Morreale | 97-06 | 144 | Angelo Mosca | 58-72 | 13 |
| Vince Scott | 49-62 | 170 | Ben Zambiasi | 78-87 | 142 | Bob Krouse | 63-75 | 13 |
| Tommy Grant | 56-68 | 168 | Danny McManus | 98-05 | 141 | Dale Sanderson | 85-97 | 13 |
| Angelo Mosca | 58-72 | 168 | | | | | | |

SCORING

| | YEARS | PTS | TD | C1 | C2 | FG | S | BEST | PTS |
|------------------|--------------|-------|----|-----|----|-----|-----|------------|-----|
| Paul Osbaldiston | 86-03 | 2,859 | 0 | 652 | 0 | 655 | 242 | 1989 | 233 |
| Bernie Ruoff | 80-87 | 1,069 | 0 | 245 | 0 | 230 | 134 | 1985 | 154 |
| Tommy Joe Coffey | 67-72 | 603 | 36 | 128 | 0 | 75 | 34 | 1969 | 148 |
| Justin Medlock | 11, 14-15 | 557 | 0 | 133 | 0 | 135 | 17 | 2011 | 197 |
| Earl Winfield | 87-97 | 522 | 87 | 0 | 0 | 0 | 0 | 3 times | 78 |
| Nick Setta | 07-09 | 476 | 0 | 103 | 0 | 111 | 40 | 2007 | 167 |
| Don Sutherin | 58-66 | 450 | l | 167 | 0 | 76 | 49 | 1964 | 94 |
| lan Sunter | 72-75 | 445 | 0 | 115 | 0 | 98 | 36 | 1974 | 141 |
| Garney Henley | 60-75 | 336 | 56 | 0 | 0 | 0 | 0 | 1962 | 72 |
| Tommy Grant | 56-68 | 324 | 54 | 0 | 0 | 0 | 0 | 1960, 1966 | 48 |
| Gerry McDougall | 57-61, 65-66 | 320 | 45 | 31 | 0 | 5 | 4 | 1960 | 79 |
| Jamie Boreham | 04-06 | 316 | 0 | 84 | 0 | 71 | 19 | 2005 | 117 |
| Dave Fleming | 65-74 | 300 | 50 | 0 | 0 | 0 | 0 | 1968 | 72 |
| Luca Congi | 12-13 | 293 | 0 | 87 | 0 | 67 | 5 | 2012 | 171 |
| Ronald Williams | 98-01 | 276 | 46 | 0 | 0 | 0 | 0 | 1999, 2000 | 90 |
| Rocky DiPietro | 78-91 | 274 | 45 | 0 | 2 | 0 | 0 | 1981 | 36 |
| Archie Amerson | 97-05 | 274 | 45 | 0 | 2 | 0 | 0 | 1998 | 48 |
| | | | | | | | | | |

TOUCHDOWNS

| | | YEARS | TOT | RUSH | PASS | OFF | PNT | KO | FG | INT | FUM |
|---|-----------------|--------------|-----|------|------|-----|-----|----|----|-----|-----|
| | Earl Winfield | 87-97 | 87 | 0 | 75 | 75 | ll | l | 0 | 0 | 0 |
| | Garney Henley | 60-75 | 56 | 6 | 42 | 48 | 0 | 0 | 0 | 5 | 3 |
| | Tommy Grant | 56-68 | 54 | 2 | 51 | 53 | 0 | l | 0 | 0 | 0 |
| | Dave Fleming | 65-74 | 50 | 28 | 21 | 49 | 0 | 0 | 0 | 0 | l |
| | Ronald Williams | 98-01 | 46 | 43 | 3 | 46 | 0 | 0 | 0 | 0 | 0 |
| | Gerry McDougall | 57-61, 65-66 | 45 | 29 | 15 | 44 | 0 | 0 | 0 | 0 | l |
| | Rocky DiPietro | 78-91 | 45 | 0 | 45 | 45 | 0 | 0 | 0 | 0 | 0 |
| L | Archie Amerson | 97-05 | 45 | 8 | 37 | 45 | 0 | 0 | 0 | 0 | 0 |



ALL-TIME INDIVIDUAL LEADERS

SINCE 1954

PASSING

| | YEARS | ATTS | COM | PCT | INT | TD | LG | YDS | EFF |
|------------------|--------------|-------|-------|------|-----|-----|-----|--------|------|
| Danny McManus | 98-05 | 4,256 | 2,367 | 55.6 | 166 | 164 | 92 | 33,825 | 78.1 |
| Mike Kerrigan | 86-91, 95-96 | 2,393 | 1,274 | 52.2 | 139 | 97 | 77 | 17,761 | 66.7 |
| Bernie Faloney | 57-64 | 2,060 | 1,065 | 51.7 | 135 | 121 | 96 | 17,425 | 72.7 |
| Tom Clements | 79-83 | 1,603 | 977 | 60.9 | 68 | 82 | 86 | 13,467 | 87.3 |
| Joe Zuger | 62-71 | 1,618 | 814 | 50.3 | 95 | 76 | 108 | 12,676 | 67.8 |
| Kevin Glenn | 09-11 | 1,479 | 936 | 63.3 | 41 | 70 | 71 | 12,146 | 93.3 |
| Henry Burris | 12-13 | 1,172 | 765 | 65.3 | 37 | 67 | 95 | 10,294 | 99.1 |
| Zach Collaros | 14-16 | 1,130 | 763 | 67.5 | 25 | 48 | 63 | 9,575 | 98.6 |
| Anthony Calvillo | 95-97 | 928 | 528 | 56.9 | 45 | 44 | 82 | 7,579 | 79.1 |
| Jimmy Jones | 76-78 | 861 | 477 | 55.4 | 34 | 30 | 76 | 5,989 | 72.4 |
| Chuck Ealey | 72-74 | 692 | 400 | 57.8 | 30 | 38 | 76 | 5,897 | 86.0 |
| Todd Dillon | 89-94 | 886 | 468 | 52.8 | 33 | 26 | 75 | 5,867 | 68.0 |
| Tom Porras | 85-88 | 754 | 425 | 56.4 | 34 | 31 | 81 | 5,615 | 75.0 |

COMBINED YARDS

| | YEARS | RUSH | PASS | SCRIMM | PR | KOR | FGM | TOTAL |
|-----------------|--------------|-------|--------|--------|-------|-------|-----|--------|
| Earl Winfield | 87-97 | 67 | 10,119 | 10,186 | 2,834 | 1,650 | 128 | 14,798 |
| Tommy Grant | 56-68 | 559 | 6,461 | 7,020 | 1,195 | 1,998 | 0 | 10,213 |
| Rocky DiPietro | 78-91 | 25 | 9,761 | 9,786 | 3 | 29 | 0 | 9,818 |
| Archie Amerson | 97-05 | 356 | 6,266 | 6,622 | 921 | 2,043 | 0 | 9,586 |
| Garney Henley | 60-75 | 552 | 4,657 | 5,209 | 2,944 | 947 | 0 | 9,100 |
| Rufus Crawford | 79-85 | 1,544 | 2,847 | 4,391 | 2,461 | 2,184 | 0 | 9,036 |
| Troy Davis | 01-05 | 5,296 | 1,511 | 6,807 | 0 | 1,184 | 0 | 7,991 |
| Dave Fleming | 65-74 | 3,398 | 3,624 | 7,022 | 137 | 787 | 0 | 7,946 |
| Brandon Banks | 13-16 | 268 | 1,220 | 1,488 | 2,243 | 3,047 | 433 | 7,211 |
| Gerry McDougall | 57-61, 65-66 | 4,270 | 2,272 | 6,542 | 0 | 465 | 0 | 7,007 |
| Steve Stapler | 81-88 | -10 | 5,789 | 5,779 | 443 | 776 | 0 | 6,998 |
| Jimmy Edwards | 76-78 | 3,467 | 976 | 4,443 | 1,488 | 1,017 | 0 | 6,948 |
| Wally Zatylny | 88-95 | -18 | 1,764 | 1,746 | 1,777 | 3,012 | 102 | 6,637 |



RUSHING

| | YEARS | ATTS | YARDS | AVG | LG | TD | BEST | YARDS |
|------------------|--------------|-------|-------|-----|----|----|------|-------|
| Troy Davis | 01-05 | 1,053 | 5,296 | 5.0 | 75 | 30 | 2004 | 1,628 |
| Gerry McDougall | 57-61, 65-66 | 845 | 4,270 | 5.1 | 88 | 29 | 1958 | 1,109 |
| Willie Bethea | 63-70 | 781 | 3,919 | 5.0 | 55 | 20 | 1967 | 737 |
| Ronald Williams | 98-01 | 748 | 3,703 | 5.0 | 70 | 43 | 2000 | 1,264 |
| Jimmy Edwards | 76-78 | 641 | 3,467 | 5.4 | 87 | 15 | 1977 | 1,581 |
| Dave Fleming | 65-74 | 744 | 3,398 | 4.6 | 47 | 28 | 1969 | 641 |
| Andy Hopkins | 73-75 | 552 | 2,629 | 4.8 | 97 | 13 | 1973 | 1,223 |
| DeAundra' Cobb | 09-10 | 443 | 2,390 | 5.4 | 52 | 13 | 2009 | 1,217 |
| Bernie Faloney | 57-64 | 477 | 2,151 | 4.5 | 51 | 25 | 1960 | 465 |
| Derrick McAdoo | 89-91, 95 | 515 | 2,116 | 4.1 | 45 | 18 | 1989 | 1,039 |
| C.J. Gable | 13-16 | 333 | 1,906 | 5.7 | 53 | 12 | 2013 | 782 |
| Jesse Lumsden | 05-08 | 285 | 1,797 | 6.3 | 75 | 9 | 2007 | 743 |
| Cookie Gilchrist | 56-57 | 334 | 1,790 | 5.4 | 76 | 10 | 1957 | 938 |
| Ken Hobart | 85-87 | 228 | 1,761 | 7.7 | 44 | 13 | 1985 | 928 |
| Avon Cobourne | 11-12 | 326 | 1,698 | 5.2 | 46 | 10 | 2011 | 961 |
| Archie Amerson | 97-04 | 356 | 1,654 | 4.6 | 70 | 8 | 1998 | 703 |

RECEIVING

| | YEARS | REC | YARDS | AVG | LG | TD | BEST | YARDS |
|------------------|--------------|-----|--------|------|-----|----|------|-------|
| Earl Winfield | 87-97 | 573 | 10.119 | 17.7 | 81 | 75 | 1995 | 1,496 |
| Rocky DiPietro | 78-91 | 706 | 9,761 | 13.8 | 80 | 45 | 1982 | 1,160 |
| Tommy Grant | 56-68 | 324 | 6,461 | 19.9 | 91 | 51 | 1984 | 1,029 |
| Archie Amerson | 97-04 | 431 | 6,266 | 14.5 | 75 | 37 | 2000 | 1,198 |
| Darren Flutie | 98-02 | 405 | 5,796 | 14.3 | 73 | 26 | 1998 | 1,386 |
| Steve Stapler | 81-88 | 348 | 5,789 | 16.6 | 83 | 40 | 1987 | 1,516 |
| Tony Champion | 85-92 | 340 | 5,498 | 16.2 | 83 | 37 | 1989 | 1,656 |
| Andrew Grigg | 95-02 | 318 | 5,293 | 16.6 | 81 | 27 | 2001 | 1,150 |
| Mike Morreale | 97-01, 04-06 | 402 | 5,179 | 12.9 | 92 | 19 | 1998 | 1,076 |
| Garney Henley | 60-75 | 243 | 4,657 | 19.2 | 96 | 42 | 1972 | 881 |
| Tommy Joe Coffey | 67-72 | 261 | 4,126 | 15.8 | 83 | 35 | 1969 | 1,110 |
| Andy Fantuz | 12-16 | 342 | 3,997 | 11.7 | 64 | 21 | 2016 | 1,059 |
| Keith Baker | 81-84 | 238 | 3,763 | 15.8 | 81 | 31 | 1982 | 1,282 |
| Paul Dekker | 56-62 | 234 | 3,718 | 15.9 | 61 | 27 | 1960 | 790 |
| Dave Fleming | 65-74 | 233 | 3,624 | 15.6 | 108 | 21 | 1968 | 768 |
| Hal Patterson | 61-67 | 163 | 3,407 | 20.9 | 95 | 22 | 1962 | 881 |
| D.J. Flick | 04-06 | 200 | 3,085 | 15.4 | 80 | 16 | 2005 | 1,245 |



ALL-TIME INDIVIDUAL LEADERS

SINCE 1954

RECEPTIONS

| | VEADO | DEC | VADDO | AVC | 10 | TD | DECT | DEC |
|------------------|--------------|-----|--------|------|----|----|---------|-----|
| | YEARS | REC | YARDS | AVG | LG | TD | BEST | REC |
| Rocky DiPietro | 78-91 | 706 | 59,761 | 13.8 | 80 | 45 | 1986 | 86 |
| Earl Winfield | 87-97 | 573 | 10,119 | 17.7 | 81 | 75 | 1995 | 92 |
| Archie Amerson | 97-04 | 431 | 6,266 | 14.5 | 75 | 37 | 2003 | 75 |
| Darren Flutie | 98-02 | 405 | 5,796 | 14.3 | 73 | 26 | 1998 | 98 |
| Mike Morreale | 97-01, 04-06 | 402 | 5,179 | 12.9 | 92 | 19 | 2004 | 75 |
| Steve Stapler | 81-88 | 348 | 5,789 | 16.6 | 83 | 40 | 1987 | 85 |
| Andy Fantuz | 12-16 | 342 | 3,997 | 11.7 | 64 | 21 | 2016 | 101 |
| Tony Champion | 85-92 | 340 | 5,498 | 16.2 | 83 | 37 | 1989 | 95 |
| Tommy Grant | 56-68 | 324 | 6,461 | 19.9 | 91 | 51 | 2 times | 44 |
| Andrew Grigg | 95-02 | 318 | 5,293 | 16.6 | 81 | 27 | 2001 | 77 |
| Tommy Joe Coffey | 67-72 | 261 | 4,126 | 15.8 | 83 | 35 | 1969 | 71 |

PUNT RETURNS

| | YEARS | NO | YARDS | AVG | LG | TD | BEST | YARDS |
|----------------|-------|-----|-------|------|-----|----|------|-------|
| Garney Henley | 60-75 | 361 | 2,944 | 8.2 | 80 | 0 | 1965 | 657 |
| Earl Winfield | 87-97 | 281 | 2,834 | 10.1 | 101 | 11 | 1988 | 865 |
| Rufus Crawford | 79-85 | 277 | 2,461 | 8.9 | 94 | 2 | 1984 | 1,107 |
| Ron Howell | 54-62 | 388 | 2,442 | 6.3 | 90 | 5 | 1955 | 580 |
| Brandon Banks | 13-16 | 213 | 2,243 | 10.5 | 97 | 6 | 2015 | 930 |
| Wally Zatylny | 88-95 | 219 | 1,777 | 8.0 | 66 | 3 | 1989 | 523 |
| Dave Shaw | 75-82 | 163 | 1,767 | 10.8 | 102 | 1 | 1982 | 421 |
| Paul Bennett | 84-87 | 185 | 1,554 | 8.4 | 99 | 1 | 1986 | 728 |
| Jimmy Edwards | 76-78 | 138 | 1,488 | 10.8 | 103 | l | 1976 | 690 |
| Chris Williams | 11-12 | 90 | 1,198 | 13.3 | 89 | 5 | 2012 | 1,117 |
| Tommy Grant | 56-68 | 209 | 1,195 | 5.7 | 83 | 0 | 1963 | 271 |

KICKOFF RETURNS

| | YEARS | NO | YARDS | AVG | LG | TD | BEST | YARDS |
|----------------|-------|-----|-------|------|-----|----|------|-------|
| Brandon Banks | 13-16 | 144 | 3,047 | 21.2 | 103 | l | 2016 | 1,245 |
| Wally Zatylny | 88-95 | 159 | 3,012 | 18.9 | 93 | l | 1989 | 793 |
| Lewis Porter | 71-78 | 103 | 2,764 | 26.8 | 98 | l | 1972 | 614 |
| Howard Fields | 81-88 | 101 | 2,215 | 21.9 | 54 | 0 | 1985 | 535 |
| Rufus Crawford | 79-85 | 101 | 2,184 | 21.6 | 46 | 0 | 1984 | 788 |
| Archie Amerson | 97-05 | 99 | 2,043 | 20.6 | 57 | 0 | 2000 | 948 |
| Tommy Grant | 56-68 | 80 | 1,998 | 25.0 | 105 | l | 1962 | 615 |
| Earl Winfield | 87-97 | 75 | 1,650 | 22.0 | 100 | l | 1988 | 532 |
| Craig Yeast | 04-06 | 92 | 1,894 | 20.6 | 93 | 0 | 2004 | 805 |
| Marcus Thigpen | 10-11 | 86 | 1,643 | 19.1 | 93 | 1 | 2011 | 859 |
| Sam Rogers | 95-97 | 77 | 1,570 | 20.4 | 50 | 0 | 1995 | 923 |



PUNTING

| | YEARS | NO | YARDS | AVG | LG | S | BEST | YARDS |
|------------------|-----------|-------|--------|------|----|----|------|-------|
| Paul Osbaldiston | 86-03 | 2,127 | 88,452 | 41.6 | 97 | 78 | 1994 | 6,671 |
| Joe Zuger | 62-71 | 1,075 | 48,930 | 45.5 | 85 | 17 | 1971 | 6,840 |
| Bernie Ruoff | 80-87 | 979 | 43,875 | 44.8 | 96 | 42 | 1984 | 7,302 |
| Cam Fraser * | 54-61, 69 | 951 | 42,869 | 45.1 | 84 | 75 | 1957 | 7,222 |
| Ken Clark | 75-78 | 449 | 20,648 | 46.0 | 94 | 31 | 1976 | 6,531 |
| Nick Setta | 07-09 | 365 | 16,322 | 44.7 | 97 | 25 | 2007 | 5,725 |

FIELD GOALS

| | YEARS | FGA | FGM | PCT | LG | S | BEST | FGM |
|------------------|-----------|-----|-----|------|----|-----|-------|-----|
| Paul Osbaldiston | 86-03 | 903 | 655 | 72.5 | 57 | 150 | 1989 | 54 |
| Bernie Ruoff | 80-87 | 336 | 230 | 68.5 | 57 | 77 | 1984 | 34 |
| Nick Setta | 07-09 | 139 | 111 | 79.9 | 53 | 12 | 2007 | 45 |
| Justin Medlock | 11, 14-15 | 152 | 135 | 89.0 | 57 | 15 | 2011 | 49 |
| lan Sunter | 72-75 | 169 | 98 | 58.0 | 48 | 23 | 1974 | 35 |
| Don Sutherin | 58-66 | 171 | 76 | 44.4 | 44 | 44 | 1965 | 19 |
| Tommy Joe Coffey | 67-72 | 148 | 75 | 50.7 | 46 | 34 | Twice | 18 |
| Jamie Boreham | 04-06 | 105 | 71 | 67.6 | 50 | 9 | 2006 | 26 |
| Luca Congi | 12-13 | 81 | 67 | 82.7 | 48 | 2 | 2012 | 40 |
| Brett Maher | 16 | 50 | 41 | 82.0 | 58 | 7 | 2016 | 41 |

KICKOFFS

| | YEARS | NO | YARDS | AVG | LG | S | BEST | YARDS |
|------------------|-----------|-------|--------|------|-----|----|------|-------|
| Paul Osbaldiston | 86-03 | 1,223 | 69,777 | 57.1 | 100 | 4 | 1989 | 5,622 |
| Bernie Ruoff | 80-87 | 450 | 26,208 | 58.2 | 92 | 15 | 1981 | 4,226 |
| Don Sutherin | 58-66 | 308 | 17,818 | 57.9 | 85 | 4 | 1961 | 3,414 |
| Nick Setta | 07-09 | 227 | 13,329 | 58.7 | 95 | 3 | 2009 | 5,448 |
| Justin Medlock | 11, 14-15 | 254 | 15,226 | 59.9 | 95 | 4 | 2011 | 5,524 |
| Doug Mitchell | 67-74 | 207 | 11,870 | 57.3 | 89 | 3 | 1970 | 2,838 |
| Jamie Boreham | 04-06 | 179 | 10,577 | 59.1 | 95 | 0 | 2005 | 4,490 |
| Luca Congi | 12-13 | 160 | 9,373 | 58.6 | 86 | 1 | 2012 | 5,524 |



ALL-TIME INDIVIDUAL LEADERS

SINCE 1954

TACKLES

| | YEARS | TOT TKL |
|-------------------|--------------|---------|
| Rob Hitchcock | 95-06 | 606 |
| Joe Montford | 96-01, 03-04 | 460 |
| Jamall Johnson | 09-13 | 460 |
| Michael O'Shea | 93-95, 00 | 368 |
| Markeith Knowlton | 08-13 | 368 |
| Calvin Tiggle | 96-99 | 343 |
| Chris Shelling | 98-03 | 324 |
| John Motton | 91-94 | 313 |

SPECIAL TEAMS TACKLES

| | YEARS | ST |
|------------------|-------|-----|
| Rob Hitchcock | 95-06 | 122 |
| Marc Beswick | 09-14 | 122 |
| Ray Mariuz | 06-11 | 96 |
| Jarrett Smith | 98-03 | 79 |
| Kyle Walters | 97-03 | 78 |
| Sandy Beverdige | 03-10 | 77 |
| Paul Bushey | 91-94 | 68 |
| Richard Nurse | 90-95 | 58 |
| Frederic Plesius | 13-16 | 58 |

INTERCEPTIONS

| | YEARS | INT | YDS |
|----------------|-------|-----|-----|
| Garney Henley | 60-75 | 60 | 916 |
| Rob Hitchcock | 95-06 | 36 | 475 |
| Al Brenner | 71-74 | 35 | 485 |
| Don Sutherin | 58-66 | 35 | 369 |
| Less Browne | 84-88 | 33 | 415 |
| Ralph Goldston | 56-64 | 31 | 350 |
| Lance Shields | 86-90 | 31 | 266 |
| Lewis Porter | 71-77 | 24 | 479 |
| Dave Shaw | 75-82 | 23 | 355 |
| Ben Zambiasi | 78-87 | 23 | 415 |

QB SACKS

| | YEARS | QS |
|------------------|--------------|-----|
| Grover Covington | 81-91 | 157 |
| Joe Montford | 96-01, 03-04 | 115 |
| Mike Walker | 82-89 | 82 |
| Rod Skilman | 84-90 | 46 |
| Tim Cheatwood | 02-06 | 41 |
| Justin Hickman | 09-11, 14-15 | 36 |
| Tim Cofield | 93-94 | 35 |
| Mike Philbrick | 94-01 | 33 |
| Mitchell Price | 83-87, 91 | 30 |
| Ben Zambiasi | 78-87 | 26 |
| Gonzalo Floyd | 96-02 | 22 |



INDIVIDUAL RECORDS

SCORING

| Gareer, total points | 2,859 | Paul Osbaldiston | 1986-2003 | FG: 655, C1: 652, S:242 |
|----------------------|-------|------------------|------------|-------------------------|
| Season, total points | 233 | Paul Osbaldiston | 1989 | FG: 54, C1: 47, S:24 |
| | 212 | Paul Osbaldiston | 1990 | FG: 52, C1: 41, S:15 |
| | 203 | Paul Osbaldiston | 1999 | FG: 43, C1: 63, S:11 |
| | 197 | Justin Medlock | 2011 | FG: 49, C1: 46, S:4 |
| | 196 | Paul Osbaldiston | 1992 | FG: 41, C1: 52, S:21 |
| | 104 | Chris Williams | 2012 | (Non-kicker) |
| Game, total points | 26 | Terry Evanshen | HAM vs OTT | Sep 7/75 |
| | 24 | Garney Henley | HAM vs SSK | Oct 15/62 |
| | 24 | Kalin Hall | HAM vs BC | Oct 15/95 |
| | 24 | Paul Osbaldiston | HAM at OTT | Sep 22/96 |
| | 24 | Tony Akins | HAM at WPG | Oct 10/99 |

TOUCHDOWNS

| Career, Touchdowns | 87 | Earl Winfield | 1987-1997 | |
|--------------------|----|------------------------|------------|-----------------|
| Season | 17 | Chris Williams | 2012 | |
| | 15 | Tony Champion | 1989 | |
| | 15 | Ronald Williams | 1999 | |
| | 15 | Ronald Williams | 2000 | |
| | 13 | 7 times | Last: 1998 | Ronald Williams |
| Game | 4 | Garney Henley | HAM vs SSK | Oct 15/62 |
| | 4 | Terry Evanshen | HAM vs OTT | Sep 7/75 |
| | 4 | Kalin Hall | HAM vs BC | Oct 15/95 |
| | 4 | Tony Akins | HAM at WPG | Oct 10/99 |

CONVERTS

| Career, Converts 652 Paul Osbaldiston 1986-2003 Career, Convert atts 655 Paul Osbaldiston 1986-2003 Career, Convert pct. 100.0 Jamie Boreham 2004-2006 84 of 84 100.0 Luca Congi 2012-2013 87 of 87 99.5 Paul Osbaldiston 1986-2003 652 of 655 Season, Converts 63 Paul Osbaldiston 1999 | | | | |
|--|--------------------|--------------------|------------|---------------------|
| Career, Convert pct. 100.0 Jamie Boreham 2004-2006 84 of 84 100.0 Luca Congi 2012-2013 87 of 87 99.5 Paul Osbaldiston 1986-2003 652 of 655 Season, Converts 63 Paul Osbaldiston 1999 | er, Converts 6 | 2 Paul Osbaldiston | 1986-2003 | |
| 100.0 Luca Congi 2012-2013 87 of 87 99.5 Paul Osbaldiston 1986-2003 652 of 655 Season, Converts 63 Paul Osbaldiston 1999 | r, Convert atts 6 | 5 Paul Osbaldiston | 1986-2003 | |
| 99.5 Paul Osbaldiston 1986-2003 652 of 655 Season, Converts 63 Paul Osbaldiston 1999 | r, Convert pct. 10 | .O Jamie Boreham | 2004-2006 | 84 of 84 |
| Season, Converts 63 Paul Osbaldiston 1999 | 10 | .O Luca Congi | 2012-2013 | 87 of 87 |
| 100 100 100 100 100 100 100 100 100 100 | 99 | 5 Paul Osbaldiston | 1986-2003 | 652 of 655 |
| | on, Converts 6 | Paul Osbaldiston | 1999 | |
| 52 Paul Osbaldiston 1992 | 5 | Paul Osbaldiston | 1992 | |
| 50 Paul Osbaldiston 1998 | 5 | Paul Osbaldiston | 1998 | |
| 49 Paul Osbaldiston 1988 | | Paul Osbaldiston | 1988 | |
| 49 Luca Congi 2012 | 4 | l Luca Congi | 2012 | |
| 49 Justin Medlock 2015 | Į. | Justin Medlock | 2015 | |
| Game, Converts 9 Paul Osbaldiston HAM vs WPG Sep 18/99 (9 for 9) | ne, Converts | Paul Osbaldiston | HAM vs WPG | Sep 18/99 (9 for 9) |
| 8 Bernie Ruoff HAM vs TOR Jul 25/81 | | Bernie Ruoff | HAM vs TOR | Jul 25/81 |
| 8 Paul Osbaldiston HAM vs SSK Aug 5/99 | | Paul Osbaldiston | HAM vs SSK | Aug 5/99 |



INDIVIDUAL RECORDS

FIELD GOALS

| Career, Field goals | 655 | Paul Osbaldiston | 1986-2003 | 903 attempts |
|----------------------|------|------------------|---------------|------------------------------|
| Season, Field goals | 54 | Paul Osbaldiston | 1989 | |
| | 52 | Paul Osbaldiston | 1990 | |
| | 49 | Justin Medlock | 2011 | |
| | 47 | Paul Osbaldiston | 2001 | |
| | 45 | Nick Setta | 2007 | |
| Career, FG pct. made | 89.1 | Justin Medlock | 2011, 2014-15 | Min. 100 attempts |
| | 79.9 | Nick Setta | 2007-2009 | Min. 100 attempts |
| Season, FG pct. made | 89.4 | Justin Medlock | 2015 | 42 of 47 |
| | 89.1 | Justin Medlock | 2011 | 49 of 55 |
| | 88.9 | Luca Congi | 2012 | 40 of 45 |
| | 84.9 | Nick Setta | 2007 | 45 of 53 |
| FGs Attempted, Game | 9 | Paul Osbaldiston | HAM at OTT | Sep 22/96 (8 of 9) |
| FGs Made, Game | 8 | Paul Osbaldiston | HAM at OTT | Sep 22/96 (8 of 9) |
| | 7 | Paul Osbaldiston | HAM at SSK | Jul 6/01 |
| | 7 | Justin Medlock | HAM vs BC | Oct 22/11 |
| Longest FG Made | 58 | Brett Maher | HAM at CGY | Oct 1/16 (Tim Hortons Field) |
| | 57 | Bernie Ruoff | HAM at CGY | Jul 20/84 (McMahon St) |
| | 57 | Paul Osbaldiston | HAM at WPG | Nov 4/90 (Winnipeg St) |
| | 57 | Paul Osbaldiston | HAM at CGY | Oct 13/97 (McMahon St) |
| | 57 | Justin Medlock | HAM at MTL | Sep 11/11 (Molson St) |
| | 56 | Paul Osbaldiston | HAM vs CGY | Aug 2/91 (Ivor Wunne) |

RUSHING

| Gareer, Rushing yards | 5,296 | Troy Davis | 2001-2005 | |
|------------------------|-------|-----------------|------------|------------------------|
| Season, Rushing yards | 1,628 | Troy Davis | 2004 | |
| | 1,581 | Jimmy Edwards | 1977 | |
| | 1,264 | Ronald Williams | 2000 | |
| | 1,223 | Andy Hopkins | 1973 | |
| | 1,217 | DeAundra' Cobb | 2009 | |
| | 1,206 | Troy Davis | 2003 | |
| | 1,173 | DeAundra' Cobb | 2010 | |
| Season, Rush yds QB | 928 | Ken Hobart | 1985 | |
| | | | | |
| Career Avg per att | 7.7 | Ken Hobart | 1985-1987 | 228 carries, 1,761 yds |
| Season Avg per att | 7.9 | Ken Hobart | 1985 | Min: 50 carries |
| Season Avg per att, RB | 7.6 | Jesse Lumsden | 2006 | 98 carries, 743 yards |
| | | | | |
| Game, Rushing yards | 233 | Troy Davis | HAM vs TOR | Sep 6/04 |
| | 213 | Gerry McDougall | HAM vs MTL | Sep 28/57 |
| | 212 | Jesse Lumsden | HAM vs WPG | Aug 3/07 |
| | 187 | Eric Lapointe | HAM at WPG | Jul 8/99 |
| Gareer, 100+ rush yds | 18 | Troy Davis | 2001-2005 | |
| | 11 | Ronald Williams | 1998-2001 | |
| Season, 100+ rush yds | 8 | Jimmy Edwards | 1977 | |
| | 7 | Troy Davis | 2004 | |



| RUSHING CONT'D | | | | |
|----------------------|-------|-----------------|------------|-----------|
| Longest Rush | 99 | Bob Jarus | HAM vs TOR | Oct 10/60 |
| | 97 | Andy Hopkins | HAM vs OTT | Sep 17/73 |
| | 91 | Eric Lapointe | HAM at WPG | Jul 8/99 |
| | 90 | Art Baker | HAM at SSK | Aug 31/65 |
| | 89 | Terry Grant | HAM at TOR | Oct 1/11 |
| | | Chevon Walker | HAM vs SSK | Jun 29/12 |
| | | | | |
| Career Rushing atts | 1,053 | Troy Davis | 2001-2005 | |
| Season, Rushing atts | 324 | Troy Davis | 2004 | |
| | 267 | Ronald Williams | 2000 | |
| | 263 | Dave Buchanan | 1972 | |
| | 250 | Jimmy Edwards | 1977 | |
| | 246 | Derrick McAdoo | 1989 | |
| Game, Rushing atts | 33 | Obie Graves | HAM vs TOR | Sep 1/80 |
| | 32 | Troy Davis | HAM vs TOR | Sep 6/04 |
| | | | | |
| Career Rushing TDs | 43 | Ronald Williams | 1998-2001 | |
| Season | 14 | Ronald Williams | 1999 | |
| | 13 | Ronald Williams | 2000 | |
| | 13 | Ronald Williams | 1998 | |
| | 11 | Derrick McAdoo | 1989 | |
| Game | 3 | Many times | | |

RECEIVING

| Career, Receiving yards | 10,119 | Earl Winfield | 1987-1997 | |
|-------------------------|--------|------------------|------------|-------------------|
| Season, Receiving yards | 1,656 | Tony Champion | 1989 | 95 for 1,656 yds |
| | 1,516 | Steve Stapler | 1987 | 85 for 1,516 yds |
| | 1,496 | Earl Winfield | 1995 | 92 for 1,496 yds |
| | 1,426 | Mac Cody | 1996 | 80 for 1,426 yds |
| | 1,386 | Darren Flutie | 1998 | 98 for 1,386 yds |
| | 1,303 | Arland Bruce III | 2010 | 86 for 1,303 yds |
| | 1,298 | Chris Williams | 2012 | 83 for 1,298 yds |
| | 1,282 | Keith Baker | 1982 | 80 for 1,282 yds |
| | 1,245 | D.J. Flick | 2005 | 80 for 1,245 yds |
| | 1,218 | Keith Baker | 1981 | 68 for 1,218 yds |
| | | | | |
| Career, Avg reception | 20.9 | Hal Patterson | 1961-1967 | 163 for 3,407 yds |
| | 19.9 | Tommy Grant | 1956-1968 | 324 for 6,461 yds |
| Season, Avg reception | 25.2 | Tommy Grant | 1958 | 30 for 756 yds |
| | 25.0 | Ron Howell | 1959 | 25 for 624 yds |
| | 24.5 | Garney Henley | 1972 | 36 for 881 yds |
| Game, Receiving yards | 275 | Larry Thompson | HAM at WPG | Aug 25/95 |
| | 272 | Arland Bruce III | HAM at SSK | Jul 31/10 |
| | 257 | Tony Akins | HAM at WPG | Oct 10/99 |
| | 228 | Hal Patterson | HAM vs SSK | Oct 15/62 |
| | 225 | Craig Yeast | HAM at TOR | Oct 21/04 |
| | 207 | Archie Amerson | HAM at OTT | Jul 25/02 |



INDIVIDUAL RECORDS

| CEIVING CONT'D | | | | |
|------------------------|-----|---------------------|------------|-----------|
| Career, 100+ rec'q yds | 41 | Earl Winfield | 1987-1997 | |
| Season, 100+ rec'q yds | 8 | Tony Champion | 1989 | |
| 0000011, 100 100 g guo | 7 | Chris Williams | 2012 | |
| | • | omio vimano | 2010 | |
| Longest completion | 108 | Zuger-Fleming | HAM vs TOR | Sep 6/71 |
| | 96 | Faloney-Henley | HAM vs OTT | Sep 24/60 |
| | 95 | Cosentino-Patterson | HAM at MTL | Aug 24/62 |
| | 95 | Burris-Walker | HAM at BC | Jul 6/12 |
| | 93 | Burris-Williams | HAM at TOR | Nov 1/12 |
| | | | | |
| Career Receptions | 706 | Rocky DiPietro | 1978-1991 | |
| Season, Receptions | 101 | Andy Fantuz | 2016 | |
| | 98 | Darren Flutie | 1998 | |
| | 95 | Tony Champion | 1989 | |
| | 92 | Earl Winfield | 1995 | |
| | 86 | Rocky DiPietro | 1986 | |
| | 86 | Arland Bruce III | 2010 | |
| | 85 | Rocky DiPietro | 1982 | |
| | 85 | Steve Stapler | 1987 | |
| | 85 | Dave Stala | 2010 | |
| Game, Receptions | 16 | Arland Bruce III | HAM at SSK | Jul 31/10 |
| • | 15 | Andy Fantuz | HAM vs CGY | Oct 1/16 |
| | 12 | Jimmu Edwards | HAM at BC | Jul 29/76 |
| | 12 | Prechae Rodriguez | HAM vs MTL | Oct 13/08 |
| | 11 | Earl Winfield | HAM at BAL | Oct 29/95 |
| | 11 | Archie Amerson | HAM vs MTL | Aug 16/03 |
| | 11 | Arland Bruce III | HAM vs WPG | Aug 7/10 |
| | | | | |
| Gareer, Receiving TDs | 75 | Earl Winfield | 1987-1997 | |
| Season, Receiving TDs | 15 | Tony Champion | 1989 | |
| | 13 | Terry Evanshen | 1975 | |
| | 13 | Steve Stapler | 1987 | |
| | 13 | Earl Winfield | 1990 | |
| | 13 | Earl Winfield | 1995 | |
| Game, Receiving TDs | 4 | Garney Henley | HAM vs SSK | Oct 15/62 |
| | 4 | Terry Evanshen | HAM at OTT | Sep 7/75 |
| | 4 | Tony Akins | HAM at WPG | Oct 10/99 |



PASSING

| Career, Passing yards | 33,825 | Danny McManus | 1998-2005 | |
|-----------------------|------------|--------------------------------------|--------------|--------------|
| Season, Passing yards | 5,367 | Henry Burris | 2012 | |
| | 5,318 | Danny McManus | 1999 | |
| | 5,106 | Kevin Glenn | 2010 | |
| | 5,034 | Danny McManus | 2004 | |
| | 4,927 | Henry Burris | 2013 | |
| | 4,864 | Danny McManus | 1998 | |
| | 4,706 | Tom Clements | 1992 | |
| | 4,536 | Tom Clements | 1981 | |
| | 4,531 | Danny McManus | 2002 | |
| Game, Passing yards | 542 | Anthony Calvillo | HAM at MTL | Oct 25/96 |
| | 525 | Danny McManus | HAM vs WPG | Jun 25/04 |
| | 518 | Anthony Calvillo | HAM at SSK | Oct 6/96 |
| | 513 | Danny McManus | HAM at OTT | Jul 25/02 |
| | 506 | Kevin Glenn | HAM at MTL | Oct 18/09 |
| | 498 | Rickey Foggie | HAM vs WPG | Oct 5/97 |
| | 497 | Henry Burris | HAM at TOR | Nov 1/12 |
| Gareer, Pass attempts | 4,256 | Danny McManus | 1998-2005 | |
| Season, Pass attempts | 611 | Danny McManus | 1999 | |
| | 604 | Henry Burris | 2012 | |
| | 604 | Danny McManus | 2002 | |
| | 602 | Kevin Glenn | 2010 | |
| | 590 | Danny McManus | 2004 | |
| Game, Pass attempts | 60 | Anthony Calvillo | HAM at SSK | Jul 16/95 |
| | 58 | Dieter Brock | HAM vs SSK | Jul 8/84 |
| | 53 | Anthony Calvillo | HAM vs TOR | Sep 9/95 |
| | 53 | Zach Collaros | HAM at CGY | Aug 28/16 |
| | 51 | Anthony Calvillo | HAM at SSK | Oct 6/96 |
| | 51 | Danny McManus | HAM vs MTL | Jul 16/99 |
| | 51 | Danny McManus | HAM at OTT | Jul 25/02 |
| Career, Completions | 2.367 | Danny Mallanya | 1998-2005 | |
| Season, Completions | 391 | Danny McManus | 2012 | |
| ocason, compictions | 388 | Henry Burris Kevin Glenn | 2010 | |
| | 300 374 | | 2013 | |
| | 364 | Henry Burris Dannu McManus | 2013 1999 | |
| | 356 | Tom Clements | 1982 | |
| Game, Completions | 37 | Dieter Brock | HAM vs SSK | Jul 8/84 |
| uame, vompierions | 37 | | HAM at MTL | Oct 25/96 |
| | 37 35 | Anthony Calvillo Anthony Calvillo | HAM at BHM | Jul 15/95 |
| | อบ | HILLIUNG GAIVING | NAMI OL DNIM | JUI 10/80 |
| Career, Completion % | 67.5 | Zach Collaros | 2014-16 | 763 of 1,130 |
| | 65.3 | Henry Burris | 2012-2013 | 765 of 1,172 |
| Min, 700 atts | 63.3 | Kevin Glenn | 2009-2011 | 936 of 1,479 |
| | 60.9 | Tom Clements | 1979, 81-83 | 977 of 1,603 |
| Season, Completion % | 70.4 | Zach Collaros | 2015 | 252 of 359 |
| | 66.9 | Zach Collaros | 2016 | 232 of 347 |
| | 65.8 | Henry Burris | 2013 | 374 of 568 |
| | 65.8 | Zach Collaros | 2014 | 279 of 424 |
| | 65.2 | Tom Clements | 1982 | |
| | | | | |
| | 64.7 | Henry Burris | 2012 | |



AWARDS & HONOURS

INDIVIDUAL RECORDS

| PASSING CONT'D | | | | |
|-----------------------|-----|----------------|------------|-----------|
| Gareer, TD passes | 164 | Danny McManus | 1998-2005 | |
| Season, TD passes | 43 | Henry Burris | 2012 | |
| | 33 | Kevin Glenn | 2010 | |
| | 29 | Danny McManus | 2004 | |
| | 28 | Danny McManus | 1999 | |
| | 27 | Tom Clements | 1981 | |
| Game, TD passes | 8 | Joe Zuger | HAM vs SSK | Oct 15/62 |
| | | | | |
| Career, Interceptions | 166 | Danny McManus | 1998-2005 | |
| Season, Interceptions | 32 | Mike Kerrigan | 1990 | |
| | 31 | Bernie Faloney | 1960 | |
| | 30 | Danny McManus | 2002 | |
| | 30 | Danny McManus | 2004 | |
| Game, Interceptions | 7 | Bernie Faloney | HAM at TOR | Oct 13/58 |
| | 6 | Many times | | |

PUNTING

| Career, Punting yards | 88,452 | Paul Osbaldiston | 1986-2003 | |
|-----------------------|--------|------------------|------------|-----------|
| Career, Punts | 2,127 | Paul Osbaldiston | 1986-2003 | |
| Career, Punting avg. | 46.0 | Ken Clark | 1975-1978 | |
| | | | | |
| Season, Punting yards | 7,302 | Bernie Ruoff | 1984 | |
| | 7,222 | Cam Fraser | 1957 | |
| Game, Punting yards | 785 | Cam Fraser | HAM vs OTT | Sep 14/58 |
| | 781 | Cam Fraser | HAM vs TOR | Nov 13/54 |
| | 766 | Cam Fraser | HAM vs MTL | Nov 5/55 |
| | | | | |
| Season, Punts | 165 | Paul Osbaldiston | 1994 | |
| | 164 | Paul Osbaldiston | 1993 | |
| | 158 | Paul Osbaldiston | 1988 | |
| Game, Punts | 17 | Cam Fraser | HAM vs MTL | Nov 5/55 |
| | 16 | Cam Fraser | HAM vs TOR | Nov 13/54 |
| Season, Punting avg. | 48.5 | Joe Zuger | 1971 | |
| | 48.4 | Joe Zuger | 1968 | |
| | 48.2 | Joe Zuger | 1969 | |
| | | | | |
| Longest punt | 97 | Paul Osbaldiston | HAM at WPG | Jul 5/02 |
| | 97 | Nick Setta | HAM at SSK | Oct 21/07 |
| | 97 | Nick Setta | HAM at CGY | Jul 17/08 |
| | 96 | Bernie Ruoff | HAM at OTT | Sep 25/83 |
| | 94 | Ken Clark | HAM vs TOR | Nov 7/76 |



KICKOFFS

| Career, Kickoff yards | 69,777 | Paul Osbaldiston | 1986-2003 | |
|-----------------------|--------|-------------------|------------|------------------|
| Career, Kickoffs | 1,223 | Paul Osbaldiston | 1986-2003 | |
| Career, Kickoff avg. | 59.1 | Jamie Boreham | 2004-2006 | |
| | | | | |
| Season, Kickoff yards | 5,622 | Paul Osbaldiston | 1989 | |
| | 5,602 | Justin Medlock | 2011 | |
| | 5,524 | Luca Congi | 2012 | |
| | | | | |
| Season, Kickoffs | 96 | Paul Osbaldiston | 1994 | |
| | 96 | Nick Setta | 2009 | |
| | 96 | Luca Congi | 2012 | |
| | 93 | Justin Medlock | 2011 | |
| Game, Kickoffs | 10 | Paul Osbaldiston | HAM vs WPG | Sep 18/99 |
| | | | | |
| Season, Kickoff avg. | 62.4 | Zenon Andrusyshyn | 1972 | 27 for 1,686 yds |
| | 62.0 | Doug Mitchell | 1969 | 34 for 2,109 yds |
| | 62.0 | Justin Medlock | 2014 | 72 for 4,461 yds |
| | 62.0 | Justin Medlock | 2015 | 84 for 5212yds |
| | 61.2 | Bernie Ruoff | 1981 | |
| | | | | |
| Longest kickoff | 100 | Paul Osbaldiston | HAM at SSK | Jul 26/91 |
| | 95 | Many times | | |

PUNT RETURNS

| Career, Punt return yds | 2,944 | Garney Henley | 1960-1975 | |
|--------------------------|-------|----------------|------------|----------------------|
| Career, Punt returns | 388 | Ron Howell | 1954-1962 | |
| Career, Punt return avg. | 13.3 | Chris Williams | 2011-2012 | |
| Career, Punt return TDs | 11 | Earl Winfield | 1987-1997 | |
| | | | | |
| Season, Punt return yds | 1,117 | Chris Williams | 2012 | |
| | 1,108 | Rufus Crawford | 1984 | |
| | 930 | Brandon Banks | 2015 | |
| | 865 | Earl Winfield | 1988 | |
| | 728 | Paul Bennett | 1986 | |
| Game, Punt return yds | 226 | Brandon Banks | HAM vs MTL | Nov 23/14 (playoffs) |
| | 179 | Sam Rogers | HAM vs MEM | Jul 25/95 |
| | 158 | Chris Williams | HAM vs TOR | Sep 3/12 |
| | 156 | Rufus Crawford | HAM vs MTL | Sep 13/94 |
| | | | | |
| Season, Punt returns | 100 | Rufus Crawford | 1984 | |
| | 91 | Paul Bennett | 1986 | |
| | 83 | Garney Henley | 1966 | |
| Game, Punt returns | 13 | Rufus Crawford | HAM vs MTL | Sep 3/84 |
| | | | | |
| Season, Punt return avg. | 14.3 | Chris Williams | 2012 | 78 for 1,117 yds |
| (Min. 30 returns) | 13.0 | Jimmy Edwards | 1976 | 53 for 690 yds |
| | | | | |
| Season, Punt return TDs | 5 | Chris Williams | 2012 | |
| | 4 | Earl Winfield | 1988 | |
| | 4 | Brandon Banks | 2015 | |



INDIVIDUAL RECORDS

| PUNT RETURNS CONT'D | | | | |
|-------------------------|-----|----------------|------------|----------------------|
| Game, Punt return TDs | 2 | Brandon Banks | HAM vs MTL | Nov 23/14 (playoffs) |
| | 2 | Earl Winfield | HAM at TOR | Sep 20/59 |
| | 2 | Ron Howell | HAM vs EDM | Sep 17/93 |
| | | | | |
| Season, Kick return TDs | 6 | Chris Williams | 2012 | 5 punts, 1 FG miss |
| | 5 | Earl Winfield | 1988 | 4 punts, 1 kickoff |
| | 4 | Marcus Thigpen | 2010 | 1 punt, 1 K/O, 1 FG |
| Longest punt return | 113 | Sam Rogers | HAM vs MEM | Jul 25/95 |
| | 108 | Ernie White | HAM at MTL | Aug 16/60 |
| | 104 | Craig Yeast | HAM at BC | Aug 22/03 |
| | 103 | Jimmy Edwards | | In 1976 |
| | 102 | Dave Shaw | HAM vs MTL | Sep 13/80 |
| | 101 | Dave Shaw | HAM at OTT | Sep 26/81 |
| | 99 | Paul Bennett | HAM at OTT | Oct 26/85 |

KICKOFF RETURNS

| -, | Dianaon Danno | | |
|-------|---|--|--|
| 213 | Brandon Banks | 2013-2016 | |
| 26.8 | Lewis Porter | 1971-1978 | |
| 1 | 11 players tied | | |
| | | | |
| 1,245 | Brandon Banks | 2016 | |
| 1,208 | Steve Fisher | 2002 | |
| 1,172 | Tre Smith | 2008 | |
| 1,152 | Marquay McDaniel | 2009 | |
| 203 | Craig Yeast | HAM at TOR | Oct 27/05 |
| 196 | Kelvin Means | HAM at BHM | Jul 15/95 |
| 191 | Nate Curry | HAM at TOR | Sep 8/07 |
| 177 | Onrea Jones | HAM at CGY | Oct 20/12 |
| | | | |
| 57 | Tre Smith | 2008 | |
| 57 | Marquay McDaniel | 2009 | |
| 7 | Many times | | |
| | , | | |
| 34.1 | Lewis Porter | 1972 | |
| 31.8 | Dave Clarke | 1972 | |
| 105 | Tommy Grant | HAM vs MTL | Sep 3/62 |
| 103 | Brandon Banks | HAM at OTT | Oct 31/14 |
| 102 | Dave Clarke | | In 1972 |
| 100 | Earl Winfield | HAM vs TOR | Sep 5/88 |
| 98 | Lewis Porter | HAM vs TOR | Nov 5/72 |
| | 1,245 1,208 1,172 1,152 203 196 191 177 57 57 7 34.1 31.8 105 103 102 100 | 213 Brandon Banks 26.8 Lewis Porter 1 11 players tied 1.245 Brandon Banks 1,208 Steve Fisher 1,172 Tre Smith 1,152 Marquay McDaniel 203 Craig Yeast 196 Kelvin Means 191 Nate Curry 177 Onrea Jones 57 Tre Smith 57 Marquay McDaniel 7 Many times 34.1 Lewis Porter 31.8 Dave Clarke 105 Tommy Grant 103 Brandon Banks 102 Dave Clarke 100 Earl Winfield | 213 Brandon Banks 2013-2016 26.8 Lewis Porter 1971-1978 1 11 players tied 1.245 Brandon Banks 2016 1,208 Steve Fisher 2002 1,172 Tre Smith 2008 1,152 Marquay McDaniel 2009 203 Craig Yeast HAM at TOR 196 Kelvin Means HAM at BHM 191 Nate Curry HAM at CGY 57 Tre Smith 2008 57 Marquay McDaniel 2009 7 Many times 34.1 Lewis Porter 1972 31.8 Dave Clarke 1972 105 Tommy Grant HAM vs MTL 103 Brandon Banks HAM at OTT 102 Dave Clarke 100 Earl Winfield HAM vs TOR |

INTERCEPTIONS

| Career, Interceptions | 60 | Garney Henley | 1960-1975 | |
|-----------------------|----|---------------|-----------|--|
| Season, Interceptions | 15 | Al Brenner | 1972 | |
| | 12 | Gerald Bess | 1984 | |
| | 12 | Paul Bennett | 1985 | |
| | 12 | Less Browne | 1985 | |
| | 11 | Don Sutherin | 1961 | |



| INTERCEPTIONS CONT'D | | | | |
|------------------------------|-----|----------------------|------------|-----------|
| Season, Interceptions Cont'd | 10 | G.Henley, E.Carter | 1970, 1995 | |
| Game, Interceptions | 4 | Don Sutherin | HAM vs EDM | Sep 11/61 |
| | 4 | Al Brenner | HAM vs TOR | Nov 5/72 |
| | 4 | Less Browne | HAM at MTL | Aug 21/86 |
| | | | | |
| Career, Int return yds | 916 | Garney Henley | 1960-1975 | |
| Season, Int return yds | 246 | Paul Bennett | 1985 | |
| | 240 | Gerald Vaughn | 1999 | |
| | 207 | Mark Streeter | 1986 | |
| | | | | |
| Gareer, Int return TDs | 5 | Garney Henley | 1960-1975 | |
| | 4 | Emanuel Davis | 2013-16 | |
| Longest Interception ret | 119 | Lewis Porter | HAM vs OTT | Oct 8/73 |
| | 115 | Charlie Brown | HAM vs BC | Aug 16/69 |
| | 109 | Jason Goss | HAM at CGY | Jun 29/06 |
| | 109 | Paul Bennett | HAM at SSK | Aug 10/85 |

FUMBLE RETURNS

| Gareer, Fumble returns | 19 | Ben Zambiasi | 1978-1987 | |
|------------------------|-----|-------------------|--------------|-----------------------|
| | 18 | Joe Montford | 96-01, 03-04 | |
| | 15 | Howard Fields | 1981-1988 | |
| | 13 | Markeith Knowlton | 2008-2013 | |
| Season, Fumble returns | 6 | Terry Wright | 1992 | |
| | 6 | Markeith Knowlton | 2010 | |
| Gareer, Fumble ret yds | 224 | Joe Montford | 96-01, 03-04 | |
| | 160 | Terry Wright | 1991-1994 | |
| | 141 | Stevie Baggs | 2010-2011 | |
| Season, Fumble ret yds | 141 | Stevie Baggs | 2010 | |
| | 132 | Eric Norwood | 2015 | |
| | 99 | Joe Montford | 1999 | |
| | 98 | John Williams | 1970 | |
| | 98 | Harold Woods | 1981 | |
| | | | | |
| Longest Fumble return | 106 | Eric Norwood | HAM at EDM | Aug 21/15 |
| | 98 | Harold Woods | HAM vs EDM | Sep 7/81 |
| | 85 | Grant McKee | HAM at EDM | Sep 14/62 |
| | 84 | Tim Beamer | HAM vs OTT | Sep 15/73 (blkd punt) |
| | 80 | Geoff Tisdale | HAM vs MTL | Oct 4/08 |
| | 80 | Stevie Baggs | HAM vs MTL | Oct 22/10 |
| | | | | |

SACKS & TACKLES

| Career, QB Sacks | 157 | Grover Covington | 1981-1991 | |
|------------------|-----|------------------|-----------|--|
| Season, QB Sacks | 26 | Joe Montford | 1999 | |
| | 25 | Grover Covington | 1988 | |
| | 21 | Mike Walker | 1986 | |
| | 21 | Joe Montford | 1998 | |
| | 20 | Joe Montford | 2000 | |
| | 19 | Tim Cofield | 1993 | |
| | 19 | Joe Montford | 2001 | |
| | | | | |



INDIVIDUAL RECORDS

| 01/0 0 7401/150 0011717 | | | | |
|-------------------------|-----|-------------------|--------------|-----------|
| ACKS & TACKLES CONT'D | | | | |
| Game, QB Sacks | 5 | Tim Cofield | HAM vs TOR | Sep 6/93 |
| | 4 | Joe Montford | HAM at TOR | Jul 22/93 |
| | 4 | Joe Montford | HAM at WPG | Oct 10/99 |
| Career, Total Tackles | 606 | Rob Hitchcock | 1995-2006 | |
| (Since 1987) | 460 | Joe Montford | 96-01, 03-04 | |
| Season, Total Tackles | 126 | Zeke Moreno | 2007 | |
| | 117 | Jamall Johnson | 2009 | |
| | 111 | Jamall Johnson | 2010 | |
| | 108 | Calvin Tiggle | 1999 | |
| | 100 | ourm riggio | 1000 | |
| Career, Def. Tackles | 484 | Rob Hitchcock | 1995-2006 | |
| (Since 1991) | 424 | Joe Montford | 96-01, 03-04 | |
| | 361 | Jamall Johnson | 2009-2012 | |
| | 358 | Markeith Knowlton | 2008-2012 | |
| | 338 | Calvin Tiggle | 1996-1999 | |
| | 329 | Mike O'Shea | 1993-95, 00 | |
| Season, Def. Tackles | 114 | Zeke Moreno | 2007 | |
| | 108 | Jamall Johnson | 2009 | |
| | 106 | Calvin Tiggle | 1999 | |
| | 101 | Jamall Johnson | 2010 | |
| Game, Def. Tackles | 15 | Calvin Tiggle | HAM at BC | Aug 19/99 |
| | 14 | Markeith Knowlton | HAM vs MTL | Jun 26/08 |
| | 13 | Darrell Patterson | HAM at OTT | Aug 9/90 |
| | 13 | Calvin Tiggle | HAM at CGY | Jul 20/96 |
| | | - | | |
| Career, Sp Team Tackles | 122 | Rob Hitchcock | 1995-2006 | |
| | 122 | Marc Beswick | 2009-2014 | |
| Season, Sp Team Tackles | 37 | Dylan Barker | 2009 | |
| | 27 | Marc Beswick | 2011 | |
| | 25 | Dean Noel | 1996 | |
| Game, Sp Team Tackles | 7 | Terry Wright | HAM vs OTT | Sep 14/91 |
| | 6 | Paul Bushey | HAM at EDM | Oct 4/91 |

BLOCKED KICKS

| Career, Blocked kicks | 10 | Gerald Vaughn | 1997-2001 | |
|-----------------------|----|---------------|------------|----------|
| Season, Blocked kicks | 10 | - | | |
| Game, Blocked kicks | 4 | Gerald Vaughn | 2000 | L. 1000 |
| uallie, diockeu kicks | 2 | John Vilunas | | In 1970 |
| | 2 | Donnie Thomas | | In 1977 |
| | 2 | Gerald Vaughn | HAM at CGY | Oct 8/01 |



PLAYOFF RECORDS

BY SERIES & OPPONENTS

| RECORD | FIRST | LAST | GP | W | L | T | PF | PA | SERIES |
|-------------|-------|------|----|----|----|---|-------|-------|------------------|
| Overall | 1950 | 2016 | 89 | 42 | 46 | 1 | 1,842 | 1,765 | 52 years |
| | | | | | | | | | |
| Home | 1950 | 2016 | 44 | 27 | 17 | 0 | 967 | 730 | |
| Road | 1950 | 2015 | 45 | 15 | 29 | 1 | 933 | 1,070 | |
| | | | | | | | | | |
| Semi-Finals | 1951 | 2016 | 31 | 14 | 18 | 0 | 701 | 713 | 31 years (14-17) |
| Finals | 1950 | 2015 | 57 | 28 | 28 | 0 | 1,169 | 1,087 | 36 years (20-16) |
| OPPONENTS: | | | | | | | | | |
| Vs West: | 1995 | 2009 | 2 | 0 | 2 | 0 | 40 | 64 | |
| B.G. | 2009 | 2009 | 1 | 0 | 1 | 0 | 27 | 34 | |
| Calgary | 1995 | 1995 | 1 | 0 | 1 | 0 | 13 | 30 | |
| Edmonton | 2016 | 2016 | 1 | 0 | 1 | 0 | 21 | 24 | |
| | | | | | | | | | |
| Vs East: | 1950 | 2015 | 86 | 42 | 43 | 1 | 1,754 | 1,672 | |
| Montreal | 1953 | 2014 | 26 | 17 | 9 | 0 | 654 | 529 | |
| Ottawa | 1951 | 2015 | 29 | 15 | 14 | 0 | 590 | 504 | |
| Toronto | 1950 | 2015 | 24 | 9 | 14 | 1 | 457 | 486 | |
| Winnipeg | 1988 | 2011 | 7 | 1 | 6 | 0 | 108 | 193 | |

SINGLE GAME RECORD

| SCORING | HAM | GAME | DATE | OPP | GAME | DATE |
|----------------------|-----|-------------|----------------|-----|------------|----------------|
| Margin of victory | +46 | Ham vs Tor | Nov 25/61 | +48 | Wpg vs Ham | Nov 22/92 |
| | +45 | Ham at Ott | Nov 16/63 | +29 | Ott at Ham | Nov 13/66 |
| Most points, game | 52 | Ham at Mtl | Nov 3/11 | 59 | Wpg vs Ham | Nov 22/92 |
| Most points, half | 35 | Ham at Ott | Nov 16/63 (H1) | 37 | Wpg vs Ham | Nov 22/92 (H1) |
| Most points, quarter | 22 | Ham vs Mtl | Nov 17/85 (Q1) | 23 | Wpg vs Ham | Nov 22/92 (Q2) |
| | | | | | | |
| Most touchdowns | 7 | Ham vs Mtl | Nov 17/85 | 7 | Mtl vs Ham | Nov 17/56 |
| Most converts | 7 | Ham vs Mtl | Nov 17/85 | 6 | Two times | |
| Most field goals | 5 | Ham vs Ott | Nov 26/72 | 6 | Tor vs Ham | Nov 15/87 |
| Most singles | 6 | Ham at Ott | Nov 13/83 | 4 | Tor vs Ham | Nov 15/87 |
| Most safeties | l | Seven times | | 1 | Ten times | |



PLAYOFF RECORDS

PLAYOFF SINGLE GAME RECORDS

| TEAM · MOST | HAM | | | OPP | GAME | DATE |
|----------------------|------|------------|------------|------|-------------|------------|
| First downs | 37 | Ham vs Tor | Nov 25/61 | 32 | Mtl at Ham | Nov 10/56 |
| Yards rushing | 413 | Ham vs Mtl | Nov 23/57 | 330 | Tor vs Ham | Nov 9/68 |
| Yards passing | 540 | Ham at Mtl | Nov 17/56 | 513 | Mtl vs Ham | Nov 13/11 |
| Net offence yards | 746 | Ham at Mtl | Nov 17/56 | 589 | Mtl vs Ham | Nov 20/54 |
| Rush attempts | 54 | Two times | Last: 1957 | 45 | Wpg vs Ham | Nov 22/92 |
| Pass attempts | 52 | Ham vs BC | Nov 15/09 | 50 | Tor vs Ham | Nov 11/84 |
| Pass completions | 35 | Ham at Tor | Nov 23/86 | 30 | Mtl vs Ham | Nov 13/11 |
| Completion pct. | 78.6 | Ham vs Mtl | Nov 17/85 | 77.3 | Ott vs Ham | Nov 21/76 |
| TD passes | 5 | Two times | Last: 1961 | 6 | Ott vs Ham | Nov 19/66 |
| Interceptions thrown | 8 | Ham at Ott | Nov 19/66 | 6 | Ott at Ham | Nov 22/58 |
| Rushing TDs | 5 | Ham vs Ott | Nov 7/56 | 5 | Two times | Last: 1992 |
| Turnovers | 11 | Ham at Mtl | Nov 17/56 | 9 | Mtl at Ham | Nov 4/84 |
| Fumbles | 7 | Ham vs Ott | Nov 15/92 | 9 | Ott at Ham | Nov 7/56 |
| Fumbles lost | 4 | Two times | Last: 1964 | 5 | Two times | Last: 1984 |
| Field goal attempts | 6 | Two times | Last:1993 | 7 | Wpg vs Ham | Nov 22/92 |
| No of punts | 22 | Ham at Tor | Nov 11/84 | 17 | Two times | Last: 1984 |
| QB sacks | 9 | Ham vs Mtl | Nov 17/85 | 9 | Wpg vs Ham | Nov 22/92 |
| TEAM - FEWEST | | | | | | |
| Points | l | Ham vs Ott | Nov 13/66 | 0 | Three times | Last: 1976 |
| First downs | 6 | Ham vs Mtl | Nov 4/84 | 5 | Ott at Ham | Nov 25/67 |
| Yards rushing | 5 | Ham at Ott | Nov 18/72 | 9 | Ott vs Ham | Nov 15/58 |
| Yards passing | 29 | Ham at Mtl | Nov 16/57 | 6 | Ott vs Ham | Nov 14/64 |
| Net offence yards | 92 | Ham vs Mtl | Nov 4/84 | 87 | Ott at Ham | Nov 25/67 |
| Rush attempts | 8 | Ham vs BC | Nov 15/09 | 13 | Tor at Ham | Nov 25/61 |
| Pass attempts | 8 | Ham vs Ott | Nov 21/64 | 4 | Ott vs Ham | Nov 14/64 |
| Pass completions | 3 | Two times | Last: 1964 | l | Ott vs Ham | Nov 14/64 |



PLAYOFF SINGLE GAME INDIVIDUAL RECORDS

| INDIVIDUAL | | PLAYER | GAME | DATE |
|------------------------|-----|--------------------------------------|------------|-----------|
| Points | 18 | C.Gilchrist, J.Waggoner, G.McDougall | Last: 1985 | Nov 17/85 |
| | | J.Shepherd and S.Stapler | | |
| Kicking points | 17 | lan Sunter | Ham vs Ott | Nov 26/72 |
| Touchdowns | 3 | Seven times (Last: S.Stapler) | Last: 1985 | Nov 17/85 |
| Field goal attempts | 6 | lan Sunter | Ham vs Ott | Nov 26/72 |
| | 6 | Paul Osbaldiston | Ham at Wpg | Nov 21/93 |
| Field goals made | 5 | lan Sunter | Ham vs Ott | Nov 26/72 |
| Converts | 7 | Bernie Ruoff | Ham vs Mtl | Nov 17/85 |
| Singles | 6 | Bernie Ruoff (2 FG, 3 punt, 1 K/O) | Ham at Ott | Nov 13/83 |
| No of rushes | 28 | Ronald Williams | Ham vs Tor | Nov 14/99 |
| Yards rushing | 173 | Gerry McDougall | Ham vs Ott | Nov 15/58 |
| No of receptions | 15 | Tony Gabriel (15/188) | Ham at Ott | Nov 10/74 |
| Yards receiving | 251 | John Waggoner (7/251) | Ham at Mtl | Nov 17/56 |
| Pass attempts | 51 | Kevin Glenn | Ham vs BC | Nov 15/09 |
| Pass completions | 35 | Mike Kerrigan | Ham at Tor | Nov 23/86 |
| Yards passing | 518 | Tony Curcillo | Ham at Mtl | Nov 17/56 |
| TD Passes | 5 | Bernie Faloney | Ham vs Tor | Nov 25/61 |
| Longest rush | 69 | Cookie Gilchrist | Ham vs Mtl | Nov 23/57 |
| Longest pass play | 100 | Ed Songin to Ray Truant | Ham vs Mtl | Nov 18/53 |
| Longest FG made | 56 | Bernie Ruoff | Ham at Tor | Nov 11/84 |
| Longest punt | 83 | Joe Zuger | Ham vs Mtl | Nov 6/66 |
| Longest punt return | 93 | Archie Amerson | Ham vs Mtl | Nov 11/01 |
| | 93 | Brandon Banks | Ham vs Mtl | Nov 23/14 |
| Longest kickoff return | 98 | Ron Howell | Ham vs Tor | Nov 12/55 |
| Longest Fumble return | 102 | Ben Zambiasi | Ham at Mtl | Nov 11/78 |



GREY CUP RECORDS

TEAM RECORDS

| CATEGORY | HAM | GAME | OPP | GAME |
|-------------------|--------|---------------------------|------|---------------------------|
| Margin of victory | +25 | 1957 vs Winnipeg | +38 | 1980 vs Edmonton |
| Most pts, game | 40 | 1989 vs Saskatchewan | 48 | 1980 vs Edmonton |
| Most pts, half | 29 | 1986 vs Edmonton (H1) | 31 | 2013 vs Saskatchewan |
| Most pts, quarter | 19 | 1957 vs Winnipeg | 27 | 1984 vs Winnipeg |
| Most touchdowns | 5 | 1957 vs Winnipeg | 6 | 2 times (last 2013 v Ssk) |
| Most converts | 4 | 2 times | 6 | 2 times (last 2013 v Ssk) |
| Most field goals | 6 | 1986 vs Edmonton | 5 | 1985 vs BC |
| | | | | |
| First downs | 24 | 2 times (last 1989 v Ssk) | 30 | 1980 vs Edmonton |
| Yards rushing | 248 | 1962 vs Winnipeg | 284 | 1961 vs Winnipeg |
| Yards passing | 347 | 1999 vs Calgary | 474 | 1989 vs Saskatchewan |
| Net offence | 497 | 1962 vs Winnipeg | 606 | 1980 vs Edmonton |
| Pass attempts | 43 | 2 times (last 2013 v Ssk) | 48 | 1953 vs Winnipeg |
| Pass completions | 25 | 2014 vs Calgary | 31 | 1953 vs Winnipeg |
| Interceptions | 4 | 1980 vs Edmonton | 3 | 1967 vs Saskatchewan |
| Fumbles | 7 | 1965 vs Winnipeg | 8 | 2 times (last 1986 v Edm) |
| Fumbles lost | 5 | 1965 vs Winnipeg | 7 | 1986 vs Edmonton |
| Turnovers | 6 | 1980 vs Edmonton | 11 | 1986 vs Edmonton |
| No of punts | 19 | 1961 vs Winnipeg | 17 | 1959 vs Winnipeg |
| Average punt | 46.7 | 1989 vs Saskatchewan | 46.5 | 1989 vs Saskatchewan |
| Penalties | 12-112 | 1958 vs Winnipeg | 9-63 | 1984 vs Winnipeg |
| Sacks | 13 | 1986 vs Edmonton (GC rec) | 8 | 1985 vs BC |



INDIVIDUAL RECORDS

| RECORD | | SINGLE GAME | YEAR | TOTAL | CAREER | GM |
|---------------------|------|---------------------------|------|-------|------------------|----|
| Points scored | 21 | Paul Osbaldiston | 1986 | 63 | Paul Osbaldiston | 4 |
| Touchdowns | 2 | 7 times (last R.Williams) | 1998 | 3 | Ronald Williams | 2 |
| No of rushes | 21 | 2 times (last D.McAdoo) | | 54 | Gerry McDougall | 5 |
| Yards rushing | 125 | Ken Hobart | 1985 | 232 | Gerry McDougall | 5 |
| No of receptions | 8 | Tony Champion | 1989 | 18 | Hal Patterson | 5 |
| Yards receiving | 130 | Steve Stapler | 1986 | 337 | Hal Patterson | 5 |
| Pass attempts | 42 | Dieter Brock | 1984 | 147 | Bernie Faloney | 6 |
| Pass completions | 25 | Zach Collaros | 2014 | 79 | Bernie Faloney | 6 |
| Yards passing | 347 | Danny McManus | 1999 | 1,204 | Bernie Faloney | 6 |
| Completion pct. | 75.7 | Zach Collaros | 2014 | 56.8 | Danny McManus | 2 |
| Interceptions | 3 | Dave Marler | 1986 | 3 | Several QBs | |
| TD passes | 3 | Mike Kerrigan | 1989 | 8 | Bernie Faloney | 6 |
| Field goal attempts | 6 | Paul Osbaldiston | 1986 | 18 | Paul Osbaldiston | 4 |
| Field goals md | 6 | Paul Osbaldiston | 1986 | 16 | Paul Osbaldiston | 4 |
| No of punts | 17 | Joe Zuger | 1967 | 53 | Joe Zuger | 5 |
| Def. tackles | 12 | Vince Scott | 1957 | 48 | John Barrow | 9 |
| Sacks | 5 | Grover Covington | 1986 | 7 | John Barrow | 9 |
| Interceptions | 2 | Ray Bawel | 1957 | 2 | Ray Bawel | 1 |

| SINGLE PLAY | | | |
|---------------------|----|--------------------------|------|
| Longest rush | 74 | Garney Henley | 1962 |
| Longest pass play | 90 | B.Faloney to Paul Dekker | 1961 |
| Longest punt | 78 | Joe Zuger | 1964 |
| Longest FG made | 48 | Bernie Ruoff | 1980 |
| Longest punt return | 45 | Brandon Banks | 2014 |
| Longest KO return | 37 | Brandon Banks | 2013 |
| Longest Int return | 39 | Bob Richardson | 1972 |
| Longest Fumble ret | 72 | Ralph Goldston | 1958 |

INDIVIDUAL CAREER GREY CUP GAME PARTICIPATION

| PLAYER | GP | YEARS | PLAYER | GP | YEARS |
|----------------|----|----------------------|----------------|----|----------------------|
| John Barrow | 9 | 57-59, 61-65, 67 | Zeno Karcz | 7 | 58-59, 61-65 |
| Tommy Grant | 9 | 57-59, 61-65, 67 | Garney Henley | 7 | 61-65, 67, 72 |
| Chet Miksza | 8 | 53, 57-59, 61-64 | Jimmy Simpson | 6 | 28-29, 32, 35, 43-44 |
| Angelo Mosca | 8 | 58-59, 62-65, 67, 72 | Vince Scott | 6 | 53, 57-59, 61-62 |
| Pete Neumann | 7 | 53, 57-59, 61-63 | Bernie Faloney | 6 | 57-59, 61, 63-64 |
| Geno Denobile | 7 | 57-59, 61-64 | Don Sutherin | 6 | 58, 61-65 |
| Ralph Goldston | 7 | 57-59, 61-64 | Ellison Kelly | 6 | 61-65, 67 |



REGULAR SEASON ATTENDANCE

TIGER-CATS ATTENDANCE

| YEAR | G | TOTAL | AVG | HIGH | YEAR | G | TOTAL | AVG | HIGH |
|------|---|---------|--------|--------|------|---|---------|--------|--------|
| 1950 | 6 | | | | 1984 | 8 | 127,075 | 15,884 | 22,201 |
| 1951 | 6 | | | | 1985 | 8 | 120,113 | 15,014 | 17,566 |
| 1952 | 6 | | | | 1986 | 9 | 155,283 | 17,254 | 24,430 |
| 1953 | 7 | | | | 1987 | 9 | 152,992 | 16,999 | 24,770 |
| 1954 | 7 | | | | 1988 | 9 | 132,802 | 14,756 | 18,300 |
| 1955 | 6 | | | | 1989 | 9 | 155,094 | 17,233 | 25,968 |
| 1956 | 7 | | | | 1990 | 9 | 140,900 | 15,656 | 20,387 |
| 1957 | 7 | | | | 1991 | 9 | 124,505 | 13,834 | 18,461 |
| 1958 | 7 | 127,857 | 18,265 | 21,227 | 1992 | 9 | 174,212 | 19,357 | 30,003 |
| 1959 | 7 | 144,067 | 20,581 | 24,759 | 1993 | 9 | 157,863 | 17,540 | 21,762 |
| 1960 | 7 | 144,432 | 20,633 | 26,253 | 1994 | 9 | 151,959 | 16,884 | 24,242 |
| 1961 | 7 | 164,840 | 23,549 | 27,646 | 1995 | 9 | 195,411 | 21,712 | 24,280 |
| 1962 | 7 | 164,251 | 23,464 | 26,411 | 1996 | 9 | 183,470 | 20,386 | 27,517 |
| 1963 | 7 | 177,213 | 25,316 | 28,007 | 1997 | 9 | 122,489 | 13,610 | 18,377 |
| 1964 | 7 | 168,018 | 24,003 | 27,156 | 1998 | 9 | 174,950 | 19,439 | 30,065 |
| 1965 | 7 | 162,758 | 23,251 | 27,755 | 1999 | 9 | 180,467 | 20,052 | 28,895 |
| 1966 | 7 | 163,333 | 23,333 | 29,003 | 2000 | 9 | 180,513 | 20,057 | 28,830 |
| 1967 | 7 | 155,961 | 22,280 | 27,125 | 2001 | 9 | 167,480 | 18,609 | 26,283 |
| 1968 | 7 | 168,643 | 24,092 | 29,960 | 2002 | 9 | 159,287 | 17,699 | 25,327 |
| 1969 | 7 | 169,345 | 24,192 | 30,314 | 2003 | 9 | 133,771 | 14,863 | 21,323 |
| 1970 | 7 | 175,005 | 25,001 | 29,755 | 2004 | 9 | 250,596 | 27,844 | 29,220 |
| 1971 | 7 | 194,163 | 27,738 | 34,535 | 2005 | 9 | 252,018 | 28,002 | 29,600 |
| 1972 | 7 | 224,636 | 32,091 | 35,217 | 2006 | 9 | 240,572 | 26,730 | 29,010 |
| 1973 | 7 | 222,418 | 31,774 | 35,347 | 2007 | 9 | 208,805 | 23,201 | 28,644 |
| 1974 | 8 | 227,547 | 28,443 | 32,790 | 2008 | 9 | 187,061 | 20,785 | 25,911 |
| 1975 | 8 | 189,913 | 23,739 | 30,215 | 2009 | 9 | 202,784 | 22,532 | 30,293 |
| 1976 | 8 | 203,799 | 25,475 | 35,394 | 2010 | 9 | 215,010 | 23,890 | 30,319 |
| 1977 | 8 | 195,162 | 24,395 | 34,390 | 2011 | 9 | 213,087 | 23,676 | 26,964 |
| 1978 | 8 | 206,714 | 25,839 | 31,777 | 2012 | 9 | 231,515 | 25,724 | 31,032 |
| 1979 | 8 | 174,568 | 21,821 | 27,293 | 2013 | 9 | 119,683 | 13,298 | 15,123 |
| 1980 | 8 | 188,349 | 23,544 | 30,479 | 2014 | 9 | 138,341 | 15,371 | 24,186 |
| 1981 | 8 | 201,267 | 25,158 | 30,121 | 2015 | 9 | 217,649 | 24,183 | 24,390 |
| 1982 | 8 | 154,429 | 19,304 | 28,799 | 2016 | 9 | 216,012 | 24,001 | 24,512 |
| 1983 | 8 | 138,727 | 17,341 | 25,128 | ı | | | | |

| SUMMARY | SITE | YRS | GM | TOTAL | AVERAGE |
|--------------|---|-----|-----|------------|---------|
| 1958 to 2016 | Civic / Ivor Wynne Std / Guelph / Ron Joyce Stadium / Tim Hortons Field | 58 | 496 | 10,391,184 | 20,950 |

NOTABLES:

First Tiger-Cats home game at Civic Stadium: September 4, 1950 vs Toronto

Civic Stadium renamed for Ivor Wynne in 1970

Final home game at Ivor Wynne Stadium: October 27, 2012 vs Winnipeg (Attendance 29,722)

2013 season played at University of Guelph Alumni Stadium (during construction of Tim Hortons Field)

First three games of 2014 season played at Ron Jyce Stadium at McMaster University (during completion of Tim Hortons Field)

First Tiger-Cats home game at Tim Hortons Field: September 1, 2014 vs. Toronto

Largest single game attendance - 35,394: November 7, 1976 vs Toronto

Largest season total attendance - 252,018 in 2005.

Largest season average per game attendance -32,091 in 1972.



ALL-TIME HIGHEST ATTENDANCE MARKS

| DATE | OPPONENT | ATTEND | DATE | OPPONENT | ATTEND |
|-----------|----------|--------|-----------|----------|--------|
| Nov 7/76 | Toronto | 35,394 | Sep 24/72 | Toronto | 34,410 |
| Aug 22/73 | Toronto | 35,347 | Oct 10/77 | Toronto | 34,390 |
| Nov 5/72 | Toronto | 35,217 | Oct 8/73 | Ottawa | 34,050 |
| Sep 4/72 | Ottawa | 34,772 | Oct 21/72 | Winnipeg | 33,946 |
| Sep 6/71 | Toronto | 34,535 | Aug 25/71 | Montreal | 33,321 |





COACHING & GM HISTORY

COACHING HISTORY

| | | FIN | ISHES | | REGULAI | R SEASO | N RECO | RD | POST | SEASON |
|---------------------|--------------|-----|-------|-----|---------|---------|--------|------|-------|--------|
| HEAD COACH | YEARS | 1st | PLYF | G | W | L | T | PCT | PLYF | GC |
| Carl Voyles | 1950-55 | 2 | 6 | 76 | 48 | 27 | 1 | .638 | 5-9-0 | 1-0 |
| Jim Trimble | 1956-62 | 5 | 6 | 98 | 60 | 36 | 2 | .622 | 9-4-0 | 1-4 |
| Ralph Sazio | 1963-67 | 4 | 5 | 70 | 49 | 20 | 1 | .707 | 7-4-0 | 3-1 |
| Joe Restic | 1968-70 | 1 | 3 | 42 | 22 | 17 | 3 | .560 | 0-4-0 | |
| Al Dorow | 1971 | 0 | l | 14 | 7 | 7 | 0 | .500 | 1-1-1 | |
| Jerry Williams | 1972-75 | 1 | 3 | 60 | 30 | 29 | 1 | .508 | 1-3-0 | 1-0 |
| George Dickson | 1976 | 0 | 0 | 2 | 0 | 2 | 0 | .000 | 1-1-0 | |
| Bob Shaw | 1976-77 | 0 | l | 30 | 13 | 17 | 0 | .433 | 1-1-0 | |
| Tom Dimitroff | 1978 | 0 | 0 | 5 | l | 3 | 1 | .300 | | |
| John Payne | 1978-80 | 1 | 3 | 43 | 18 | 24 | 1 | .430 | 1-2-0 | 0-1 |
| Frank Kush | 1981 | 1 | l | 16 | 11 | Ą | 1 | .719 | 0-1-0 | |
| Bud Riley | 1982-83 | 0 | l | 28 | 12 | 15 | 1 | .446 | 0-1-0 | |
| Al Bruno | 1983-90 | 2 | 6 | 114 | 55 | 56 | 3 | .496 | 6-3-0 | 1-3 |
| Ted Schmitz | 1987 | 0 | l | 6 | l | 5 | 0 | .167 | 0-1-0 | |
| David Beckman | 1990-91 | 0 | 0 | 14 | 2 | 12 | 0 | .143 | | |
| John Gregory | 1991-94 | 0 | 2 | 52 | 21 | 31 | 0 | .404 | 2-2-0 | |
| Don Sutherin | 1994-97 | 0 | 2 | 55 | 20 | 35 | 0 | .364 | 0-2-0 | |
| Urban Bowman | 1997 | 0 | 0 | 11 | l | 10 | 0 | .091 | | |
| Ron Lancaster | 1998-03, 06 | 1 | 4 | 122 | 55 | 66 | 1 | .455 | 4-2-0 | 1-1 |
| Greg Marshall | 2004-06 | 0 | l | 40 | 14 | 25 | l | .363 | 0-1-0 | |
| Charlie Taaffe | 2007-08 | 0 | 0 | 28 | 5 | 23 | 0 | .179 | | |
| Marcel Bellefeuille | 2008-11 | 0 | 3 | 62 | 27 | 35 | 0 | .435 | 1-3-0 | |
| George Cortez | 2012 | 0 | 0 | 18 | 6 | 12 | 0 | .333 | | |
| Kent Austin | 2013-Present | l | 4 | 72 | 36 | 36 | 0 | .500 | 4-4-0 | 0-2 |

FRONT OFFICE HISTORY

| GENERAL MANAGER * | YEARS | GENERAL MANAGER * | YEARS |
|-------------------|-----------------|-------------------|--------------|
| Carl Voyles | 1950-1955 | Don Sutherin * | 1994-1997 |
| Jake Gaudaur | 1956-1967 | Ron Lancaster * | 1998-2005 |
| Ralph Sazio | 1968-1975, 1980 | Rob Katz | 2006 |
| Bob Shaw | 1976-1977 | Marcel Desjardins | 2006-2007 |
| John Payne | 1978-1979 | Bob O'Billovich | 2008-2012 |
| Joe Zuger | 1981-1992 | Kent Austin | 2013-2015 |
| John Gregory * | 1993-1994 | Eric Tillman*** | 2016-Present |

^{*} Position title was titled Director of Football Operations



^{**} From 1995 to 2000 Neil Lumsden was General Manager responsible for non-football operations

^{***} In 2016, Kent Austin relinquished the General Manager title to Eric Tillman but remains the head of football operations.

DRAFT HISTORY 1985 - 2016

| 2017 | |
|------|-------------------------------------|
| 1-4 | Connor McGough, DL, Calgary |
| 2-13 | Braden Schram, OL, Calgary |
| 3-21 | Kay Okafor, DL, St. Francis Xavier |
| 5-38 | Justin Vaughn, DL, Fordham |
| 6-47 | Jacob Scarfone, WR, Guelph |
| 7-58 | Brett Golding, OL, Laurier |
| 8-66 | Sean Thomas-Erlington, RB, Montreal |

| 2016 | |
|------|---|
| 1-3 | Brandon Revenberg, OL, Grand Valley |
| 2-14 | Mercer Timmis, RB, Calgary |
| 3-18 | Mike Jones, WR, Southern |
| 3-21 | Terrell Davis, LB, British Columbia |
| 5-39 | Felix Faubert-Lussier, WR, Laval |
| 5-41 | Elroy Douglas, DB, Missouri Western State |
| 7-59 | Mitchell Barnett, LB, British Columbia |
| 8-67 | Matt Uren, WR, Western University |

| 2015 | | |
|------|-------------------------------------|--|
| 2-17 | Byron Archambault, LB, Montreal | |
| 3-20 | Jonathan Langa, LB, Saint Mary's | |
| 4-29 | Ron Omara, LB, St. Francis Xavier | |
| 6-51 | Everett Ellefsen, DL, McNeese State | |
| 6-52 | Daniel English, WR, UBC | |
| 7-61 | Preston Huggins, LB, Western | |

| 2014 | |
|------|----------------------------------|
| 1-8 | Beau Landry, LB, Western |
| 1-9 | Evan Gill, DL, Manitoba |
| 5-44 | Christopher Johnson, LB, Toronto |
| 6-52 | Mathieu Girard, DL, Montreal |
| 6-53 | Stephen Mawa, DL, UBC |
| 7-62 | Martin Pesek, DL, Acadia |

| 2013 | | |
|------|---------------------------------|--|
| 1-1 | Linden Gaydosh, DL, Calgary | |
| 2-15 | Brett Urban, DL, Virginia | |
| 3-19 | Carl-Olivier Prime, LB, Wagner | |
| 4-35 | Simon LeMarquand, WR, Ottawa | |
| 5-37 | Isaac Dell, FB, Wilfrid Laurier | |
| 5-43 | Neil King, DB, Saint Mary's | |
| 6-45 | Mike Daly, DB, McMaster | |
| 7-53 | Brett Lauther, K, Saint Mary's | |
| | | |

| 2012 | |
|------|---|
| 2-8 | Courtney Stephen,DB, Northern Illinois |
| 2-10 | Frederic Plesius,LB, Laval |
| 2-13 | Carson Rockhill,OL, Calgary |
| 3-17 | Arnaud Gascon-Nadon,DE, Laval |
| 3-20 | Michael Atkinson,DL, Boise State |
| 4-25 | Simon Charbonneau-Campeau, WR, Sherbrooke |
| 5-33 | Bo Palmer, SB, Simon Fraser |
| | |

| 2011 | | |
|------|-----------------------------------|--|
| 2-10 | Moe Petrus, OL, Connecticut | |
| 2-13 | Maurice Forbes, DT, Concordia | |
| 3-20 | Marc-Antoine Fortin, DL, Laval | |
| 3-21 | Pascal Baillargeon, OL, Laval | |
| 5-33 | Patrick Jean-Mary, LB, Howard | |
| 5-36 | Tyrell Francisco, TE, Weber State | |
| 6-44 | Jadon Wagner, LB, BYU | |

| 2010 | | |
|------|---------------------------------|--|
| 3-19 | Samuel Fournier, FB, Laval | |
| 3-22 | Eddie Steele, DT, Manitoba | |
| 4-27 | Chris Rwabukamba, DB, Duke | |
| 5-36 | Justin Palardy, K/P, St. Mary's | |

| 2009 | | |
|------|-------------------------------------|--|
| 1-1 | Simeon Rottier, OL, Alberta | |
| 1-6 | Darcy Brown, WR, Saint Mary's | |
| 2-13 | Ryan Hinds, DB, New Hampshire | |
| 3-22 | Scott McCuaig, DL, UBC | |
| 5-33 | Guillaume Allard-Cameus, RB, Laval | |
| 5-38 | Raymond Wladichuk, DB, Simon Fraser | |
| 6-41 | Cassidy Doneff, WR, Washburn | |
| 6-46 | Bill McGrath, OL, Indiana State | |

| 2008 | | |
|------|----------------------------------|--|
| 1-1 | Dylan Barker, S, Saskatchewan | |
| 1-8 | Samuel Giguere, WR, Sherbrooke | |
| 3-17 | Mike Giffin, FB, Queen's | |
| 5-33 | Laurent Lavigne-Masse, WR, Laval | |

| 2007 | | |
|------|-------------------------------------|--|
| 1-1 | Chris Bauman, WR, Regina | |
| 1-4 | J.P. Bekasiak, DL, Toledo | |
| 2-12 | Jordon Rempel, OL, Saskatchewan | |
| 2-13 | Eric Ince, OL, St. Mary's | |
| 4-25 | Robert Pavlovic, TE, South Carolina | |
| 5-33 | Chris Getzlaf, SB, Regina | |
| 5-36 | Nick Kordic, DB, Western Ontario | |
| 6-41 | Michael Goncalves, DL, Toronto | |
| 6-43 | Adam Kania, DE, St. Francis Xavier | |

| 2006 | |
|------|---|
| 1-8 | Cedric Gagne-Marcoux, OC, Central Florida |
| 2-9 | Jermaine Reid, DL, Akron |
| 2-11 | Peter Dyakowski, OL, Louisiana State |
| 3-18 | Shawn Mayne, DE, Connecticut |
| 4-28 | Chris Sutherland, OL, Saskatchewan |
| 5-35 | Michael Roberts, CB, Ohio State |



DRAFT HISTORY 1985 - 2016

| 2005 | |
|------|--|
| 1-6 | Jesse Lumsden, RB, McMaster |
| 2-15 | Fabio Filice, OL, McMaster |
| 3-23 | Francois Brochu, LS, Boston College |
| 4-32 | Jeremy Steeves, DB, St. Francis Xavier |
| 5-41 | lain Fleming, SB, Queen's |
| 6-50 | Andrew Paopao, DL, San Jose State |

| 2004 | |
|------|------------------------------------|
| 1-1 | Wayne Smith, OL, Appalachian State |
| 2-14 | Marwan Hage, OL, Colorado |
| 3-18 | Sean Kent, OL, Regina |
| 4-27 | Connor Healey, DB, Wilfird Laurier |
| 5-36 | Anthony Mason, OL, Guelph |
| 6-45 | Justin Shakell, DL, Guelph |

| 2003 | | |
|------|-----------------------------------|--|
| 1-3 | Julian Radlein, FB, UBC | |
| 3-21 | Kevan Scott, LB, California (PA.) | |
| 4-30 | Agustin Barrenechea, LB, Calgary | |
| 5-39 | David Kasouf, WR, Holy Cross | |
| 6-48 | Eric Hakim, FB, St. Mary's | |
| | | |

| 2002 | | |
|------|--------------------------------|--|
| 1-7 | John MacDonald, DL, McGill | |
| 2-16 | Jake Roberts, OL, Simon Fraser | |
| 3-25 | Doug Borden, DT, St. Mary's | |
| 4-34 | Jamie Elliot, WR, Calgary | |
| 5-43 | Scott Coe, LB, Manitoba | |
| 6-52 | Kenneth Vermette, RB, Manitoba | |

| 2001 | | |
|------|----------------------------------|--|
| 2-12 | Karim Grant, LB, Acadia | |
| 3-20 | Randy Bowles, TE, Simon Fraser | |
| 4-28 | Ryan Donnelly, OL, McMaster | |
| 5-36 | Mike Waszczuk, LB, Slippery Rock | |
| 6-44 | Will Grant, QB, Acadia | |

| 2000 | |
|------|--|
| 2-16 | Mike Juhasz, WR, North Dakota |
| 3-24 | Paul Lambert, OG, Western Michigan |
| 4-38 | Joe McCullum, OL, Utah |
| 6-48 | Doug Van Moorsel, OL, Galifornia (PA.) |
| 7-49 | Rickey Henderson, OT, Manitoba |
| 8-57 | Andrew Fairbairn, WR, Carleton |

| 1999 | |
|------|--|
| 1-7 | Corey Grant, WR, Wilfrid Laurier |
| 3-23 | Morty Bryce, DB/LB, Bowling Green |
| 4-31 | Jason Tibbits, DB, Waterloo |
| 5-38 | Mike Mackenzie, RB, Eastern Washington |
| 6-45 | Pascal Cheron, OL, Laval |

| 1998 | |
|------|--|
| 1-1 | Tim Fleiszer, DL, Harvard |
| 3-13 | Devin Grant, OL, Utah |
| 4-21 | Tarek Jayoussi, WR, Calgary |
| 5-29 | Jeff Brown, CB, Acadia |
| 6-36 | Benjie Hutchison, DL, British Columbia |

| 1997 | |
|------|----------------------------------|
| 1-4 | Tim Prinsen, OG, North Dakota |
| 2-12 | Joe Rumolo, DL, Akron |
| 4-28 | Mark Nohra, RB, British Columbia |
| 5-36 | Luc Normand, WR, Bishop's |

| 1996 | | |
|------|-----------------------------------|---|
| 1-5 | Justin Ring, LB, Simon Fraser | |
| 2-10 | Kyle Walters, RB, Guelph | |
| 2-14 | Mike Mihelic, OT, Indiana | ı |
| 4-32 | Dan Brown, RB/FB, Bemidji State | |
| 5-41 | Paul Kent, OL, Kutztown | |
| 6-49 | Troy Russel, DB, Bishop's | |
| 7-58 | David Burnie, DE, Western Ontario | |

| 1995 | |
|------|------------------------------------|
| B-1 | Tom Nutten, OL, Western Michigan |
| 1-9 | John Murphy, OL, Morningside |
| 2-17 | Rob Hitchcock, S, Weber State |
| 2-19 | Jude St. John, OL, Western Ontario |
| 4-32 | Charles Assman, DB, Guelph |
| 5-40 | Kip Wigmore, WR, Guelph |
| 6-48 | Michael Kuntz, TE, McMaster |

| 1994 | |
|------|---------------------------------------|
| B-1 | Val St. Germain, OL, McGill |
| 2-16 | Jeremy Braitenback, WR, Saskatchewan |
| 3-24 | Ainsworth Morgan, WR, Toledo |
| 3-28 | Tim Tindale, RB, Western Ontario |
| 4-32 | Chris Harris, CB, Simon Fraser |
| 5-38 | Michael Cheevers, LB, Wilfrid Laurier |
| 6-48 | Geoff Nichol, LB, Colgate |

| 1993 | |
|------|--|
| 2-12 | P.J. Martin, FB, Wilfrid Laurier |
| 3-20 | Ara Ishkanian, DE, Cal State-Fullerton |
| 4-23 | Frank Yeboah-Kodie, CB, Penn State |
| 4-28 | Gavin Palmer, LB, Boston |
| 4-29 | Sean Grayson, TE, Virginia Tech |
| 5-36 | Richard Fischer, DE, Toronto |
| 6-44 | Tony D'Agostino, RB, McMaster |
| 7-52 | Eric Dell, DT, Queen's |



| 1992 | |
|------|------------------------------------|
| 2-9 | Joey Jauch, WR, North Carolina |
| 3-17 | Frank Santorelli, LB, Simon Fraser |
| 3-22 | Glen Young, LB, Syracuse |
| 4-25 | Rawle Bynoe, DB, Louisville |
| 5-33 | Jim Gianakopoulos, DE, Colgate |
| 6-41 | Brian Johnson, LB, St. Mary's |
| 7-62 | John Lepore, RB, Guelph |
| 8-71 | Brian Bone, WR, Western Ontario |
| 9-80 | Shawn McKinnon, LB, McMaster |
| | |

| 1991 | | |
|------|-------------------------------------|--|
| 1-1 | Nick Mazzoli, WR, Simon Fraser | |
| 2-10 | Mike Jovanovich, OT, Boston College | |
| 3-17 | Lubo Zizakovic, DL, Maryland | |
| 5-32 | Cal Duncan, OL, British Columbia | |
| 6-41 | Clark Taton, DE, Akron | |
| 7-49 | Roger Henning, DB, British Columbia | |
| 8-57 | Francois Belanger, T, McGill | |

| 1990 | | |
|------|-------------------------------------|--|
| 1-7 | Mark Dennis, LB, Gentral Michigan | |
| 3-23 | Richard Nurse, WR, Canisius College | |
| 4-31 | Kevin King, DB, Simon Fraser | |
| 5-39 | Scott Douglas, OT, Western Ontario | |
| 6-47 | John Monaco, SB, Canisius College | |
| 7-55 | Jeff Martens, OL, Alberta | |
| 8-63 | Mike Raymond, FB, York | |

| 1989 | |
|------|---|
| 2-11 | Curtis Bell, WR, Washington |
| 2-12 | Earnie Schramayr, FB, Purdue |
| 3-19 | Wayne Drinkwalter, LB, Thunder Bay Giants |
| 4-27 | Mark Brus, RB, Tulsa |
| 5-35 | Steve Blyth, DT, San Diego State |
| 6-43 | Sam Loucks, FB, McMaster |
| 7-51 | Pete Buchanan, LB, Nebraska |
| 8-59 | Bill Scollard, P, St. Mary's |

| 1988 | |
|------|--|
| 2-11 | Tim Lorenz, DE, Cal State - Long Beach |
| 3-19 | Shawn Daniels, FB, Bowling Green |
| 4-27 | Burt Cummings, WR, North Dakota |
| 5-35 | Jeff MacDonald, DB, New Mexico |
| 6-43 | John Yach, LB, Queen's |
| 7-51 | Bob Frenkel, NG, Arizona State |
| 8-59 | Michael Carrier, RB, Western Kentucky |

| 1987 | |
|------|---------------------------------------|
| 1-9 | Joe Germain, WR, Simon Fraser |
| 3-27 | Lou Godry, OT, Guelph |
| 5-45 | Bill McIntrye, WR, St. Francis Xavier |
| 6-54 | Joe Fortune, DE, Concordia |
| 7-63 | Sean Guy, DT, Purdue |
| 8-72 | Greg Doren, C, Nevada-Reno |

| _ | | | |
|---|------|-----------------------------------|--|
| 1 | 1986 | | |
| | 1-8 | Jeff Watson, OT, Guelph | |
| | 3-26 | Greg Reynard, DL, Western Montana | |
| | 4-35 | Rick Lococo, C, York | |
| | 5-44 | Peter Curwin, DE, St. Mary's | |
| | 6-53 | Mike Jellema, LB, Simon Fraser | |
| | 7-62 | Steve Pozzobon, DE, Gornell | |
| | 8-71 | Paul Clantney, DB, McMaster | |

| 1985 | |
|------|------------------------------|
| 1-8 | Jed Tommy, RB, Guelph |
| 2-17 | Lance Thompson, LB, Carleton |
| 3-36 | Dale Sanderson, C, Tennessee |
| 5-44 | Glenn Miller, SB, McGill |
| 6-53 | Lance Harry, G, Concordia |



| Aboffs, Harry Ackroyd, Steve | RB | 28 | 1974 | 9 | Tennessee Tech. |
|---------------------------------|----------|--------|----------------|--------|------------------------------|
| - | | | | | 10111100000 100111 |
| | S | 27 | 1978-79 | 7 | Sheridan College |
| Adams, Darrell | DL | 97 | 2007-09 | 27 | Villanova |
| Adams, David | RB | 4 | 1988-89 | 4 | Arizona |
| Adams, Johnny | DB | 26 | 2016 | 4 | Michigan State |
| Adams, Stefan | DB | 39 | 1995 | 3 | East Carolina |
| Ahlin, Jerry | LB | 60 | 1969 | 1 | Idaho |
| Aidoo, Kojo | RB | 25 | 2004-06 | 47 | McMaster |
| Akins, Tony | WR | 81 | 1999-03 | 61 | Louisiana-Monroe |
| Alapa, Clifton | DE | 79 | 1978 | 4 | Arizona State |
| Aldridge, Allen Ray | LB. C | 70 | 1970 | 10 | Prairie View A&M |
| Aldridge, Dick | OLB | 37 | 1974 | 10 | Waterloo |
| Aldridge, Melvin | OLB | 37 | 1997 | 7 | Murray State |
| Alevisatos, George | DG | 55 | 1962 | 4 | N.D.G. Maple Leafs (Jr.) |
| Alexander, Curtis | RB | 2 | 2002 | 1 | Alabama |
| Alexandere, Steve | NI | 55 | 2002-03 | 22 | Ottawa |
| Alford, Dominic | OL | 60 | 2014 | 2 | Minnesota |
| Alford, Ted | WR | 80 | 1997 | 3 | Langston College |
| Alipate, Tuineau | Wn LB | 91 | 1991 | 3 7 | Washington State |
| Allard-Cameus, Guillaume | RB | 34 | 2009 | 4 | Laval |
| Allemang, Marv | C. DE | 63 | 1977-78, 82-86 | 112 | Acadia |
| Allen, Damon | | 9 | 1977-70, 04-00 | 18 | California State - Fullerton |
| . , | QB | - | 1978 | 3 | Indiana |
| Allen, Vince | RB | 16 | | | East Carolina |
| Alston, Richard | WR | 86 | 2007 | 100 | |
| Amerson, Archie | RB, SB | 9 | 1997-2004 | 122 | Northern Arizona |
| Anderson, Dwight | DB | 20 | 2007 | 15 | South Dakota |
| Anderson, Jerry | DB | 17 | 1980-81 | 17 | Oklahoma |
| Anderson, Max | RB | 29 | 1971 | 6 | Arizona State |
| Anderson, Thyron | WR | 81 | 2007 | 2 | Grambling |
| Andrews, Romel | DL | 93 | 1986-87, 90-94 | 43 | Tennessee Martin |
| Andreychuk, Conrad | RB, DB | 89 | 1957 | l | Hamilton Tiger-Cats B |
| Andrusyshyn, Zenon | K | 4 | 1979 | 8 | UCLA |
| Andrysiak, Terry | QB | 5 | 1988-90 | 15 | Notre Dame |
| Anthony, Cornelius | LB | 48 | 2008 | 14 | Texas A&M |
| Anthony, Mel | FB | 23 | 1965 | 4 | Michigan |
| Aprile, Giovanni | WR | 88 | 2013-16 | 24 | Queens |
| Arceneaux, Anthony | WR | 8 | 2007 | 2 | Utah |
| Archambeault, Byron | LB | 41, 49 | 2015-16 | 10 | Montreal |
| Armour, JoJuan | LB | 32 | 2006-07 | 34 | Miami (Ohio) |
| Armstead, Jason | WR | l | 2007 | 10 | Mississippi |
| Armstrong, Bill | DB | 16 | 1977-78 | 5 | Wake Forest |
| Armstrong, Quincey | LB, C | 45 | 1953 | 16 | North Texas |
| Arnett, George | Ī | 46 | 1954-57 | 43 | McMaster |
| Arnold, David | LB | 50 | 1992 | 3 | Michigan |
| Arp, Jeff | G | 53 | 1982-85 | 48 | Western Ontario |
| Atamian, John | G | 58 | 1965 | 2 | Notre Dame |
| Atkinson, Michael | DT | 99 | 2014-16 | 33 | Boise State |
| Atogwe, Imokhai | DB | 22 | 2005-06 | 9 | St. Francis Xavier |
| Aull, Mel | E. G. T | 35 | 1950-51 | 10 | Hamilton Jr |
| Autry, John | DE | 56 | 1964 | l | Prairie View / Indianapolis |
| Aynsley, Brock | WR | 19 | 1978-80 | 19 | Washington State |
| Baggs, Stevie | DE | 55 | 2010-11 | 25 | Bethune-Cookman |
| Bagwell, Antoine | RB | 35 | 2007 | 2 | California-Pennsylvania |
| nanwen antillie | ND | 00 | 6007 | | • |
| Bailey, Alvin | CB | 29 | 1987-88 | 7 | Alcorn State |



| NAME POS NO YEARS GP COLLEGE Bailey, Hassan 1B 7 1994-95 31 Kansas Bailey, Larry DL 51 1976 2 Pacific Bailey, Ralph (Royal) RB 81 1953 10 Tulane Bailey, Tony DE 78 1994-96 8 St. Mary's Baillargeon, Pascal 0L 65 2012 11 Laval Baird, Adrian DE, LB 77 2009 4 Ottawa | |
|--|--|
| Bailey, Larry DL 51 1976 2 Pacific Bailey, Ralph (Royal) RB 81 1953 10 Tulane Bailey, Tony DE 78 1994-96 8 St. Mary's Baillargeon, Pascal 0L 65 2012 11 Laval | |
| Bailey, Ralph (Royal) RB 81 1953 10 Tulane Bailey, Tony DE 78 1994-96 8 St. Mary's Baillargeon, Pascal 0L 65 2012 11 Laval | |
| Bailey, Tony DE 78 1994-96 8 St. Mary's Baillargeon, Pascal OL 65 2012 11 Laval | |
| Baillargeon, Pascal OL 65 2012 11 Laval | |
| | |
| | |
| Baker, Art RB 25 1963-66 32 Syracuse | |
| Baker, John DE 71 1971-72 11 Virginia Union | |
| Baker, Jon Rae DT 53 1991 2 Pittsburgh | |
| Baker, Keith WR 1 1981-84 55 Texas Southern | |
| Baker, Steve K 16 2004 1 Southern Oregon | |
| Bakker, Tim OL 52 2004-05 35 Western Ontario | |
| Baldwin, Alton E 89 1952-53 5 Arkansas | |
| Ball, Chris LB 45 2005 7 Galifornia | |
| Balonick, Paul C 45 1960 3 North Garolina State | |
| Bankhead, Todd QB 5 2000 16 Massachusetts | |
| Banks, Bill IB 47 1979 9 Penn State | |
| Banks, Brandon WR/KR 16, 87 2013-16 53 Kansas State | |
| Barker, Dylan S 20 2008-11 35 Saskatchewan | |
| Barker, Mike DT 66 1983-84 13 Grambling | |
| Barnes, Kevin CB 34 2013 1 Maryland | |
| Barnes, Reggie RB 19 1994 4 Delaware State | |
| Barnett, Mitch LB 44 2016 11 UBG | |
| Barrenechea, Augistin MLB 39 2004-07, 09-11 97 Galgary | |
| Barrow, Greg OL 57 1981 5 Florida | |
| Barrow, John T. DT 61 1957-70 192 Florida | |
| Bartel, Josh P 44 2012-13 36 None | |
| Bartolini, Ralph FB, LB 62 1950-51 31 Hamilton Jr. | |
| Bass, Dannu OG, DL 55 1978-79 24 Elon | |
| Bastaja, Nick G 63 1975-76 28 Simon Fraser | |
| Bates, Steve DE 92 1992-94 3 Madison | |
| Battle, Charlie LB 42 1975 7 Grambling | |
| Battle, Jemonte GB 28 2004 10 Catawba | |
| Bauer, Walter TE 74 1976 16 Drake | |
| Bauman, Chris WR 87 2007-10 63 Regina | |
| Bawel, Ray DH 72 1957 8 Evansville | |
| Bayne, Chris LB 28 2003 10 Fresno St. | |
| Beach, Walter HB 16 1960 1 Central Michigan | |
| Beamer, Tim RB 29 1973 8 Johnson C. Smith | |
| Bean, Dwain FB 1964 1 North Texas | |
| Beasley, Scott E 1950 1 Nevada - Reno | |
| Beatty, Don DE 72 1953 14 Western Ontario | |
| Beauchamp, Tim DL 95 2001 1 Florida | |
| Beaulieu-Richard, Johnathan LB 48 2013 1 Montreal | |
| Beavers, Darrell LB 41 1993 7 Morehead State | |
| Becker, Joel DL 92 2000 6 Southeast Missouri | |
| Becton, Jessie LB 32 1995 3 New Mexico | |
| Bekasiak, J.P. DL 96 2007-08 19 Toledo | |
| Belanger, François T 60 1991-92 13 McGIII | |
| Bell, Bob WR 21 1975 3 Hamilton Jrs. | |
| Bell, Ed LB 77 1959 14 Pennsylvania | |
| Belli, Adriano DT 76 2004-06 44 Houston | |
| Bender, Walter RB 34 1986 12 Kent State | |
| Bennett, Paul DB 27 1984-87 56 Wilfrid Laurier | |
| Bennett, Pete T, DE 62 1960 10 Toronto Balmy Beach Jr. | |
| | |



| NAME | POS | NO | YEARS | GP | COLLEGE |
|----------------------------|------------|---------|--------------|---------|-------------------------------|
| Berezowski (Barclay), Bill | LB | 46 | 1952-53 | 25 | McMaster |
| Berryman, Tim | LB | 39 | 1977 | 1 | Ottawa |
| Bess, Gerald | DB | 14 | 1981-86 | 52 | Tuskagee |
| Beswick, Marc | DB, LB | 3 | 2009-14 | 103 | St. Mary's |
| Bethea, Willie | RB | 16 | 1963-70 | 90 | Patterson Miners |
| Beutjer, Jon | QB | 7 | 2005 | 8 | Illinois |
| Bevan, Ed | G, DT | 31, 51 | 1950-59 | 131 | None |
| Beveridge, Bob | G | 61 | 1999-00 | 31 | UBC |
| Beveridge, Sandy | S | 19 | 2003-08 | 105 | UBC |
| Bibbs, Ezil | DT | 61 | 1974-75 | 30 | Grambling |
| Bighead, Jack | OE. DE | · · | 1956 | 8 | Peoperdine |
| Billups, Terry | DB | 6 | 2001 | 10 | North Carolina |
| Biodrowski, Dennis | DT, LB | 60 | 1968 | 9 | Memphis |
| Bischoff, Paul | OLB. E | 70 | 1955 | 10 | West Virginia |
| Bishop, Richard | DT DT | 54 | 1974-75 | 7 | Louisville |
| Black, Greg | G. T | 68 | 1996 | ì | North Carolina |
| Blair, Jack | u, i LB | 41 | 1978-81 | 49 | Hamilton Hurricanes Jr. |
| | G G | 67 | | 16 | San Jose State |
| Blake, John | LB | 75 | 1981 1982 | 10 | Rutgers |
| Blanchard, Jeff | | - | 1902 | ll l | - |
| Blanton, Jerry | LB, DE | 78 | | - | Kentucky |
| Blum, Mike | FB, LB | 20, 70 | 1971-72 | 28 | Northern Michigan |
| Bobo, Hubert | FB | 84 | 1958 | 3 | Ohio State |
| Bolden, Demonte | DL | 90 | 2009-10 | 30 | Tennessee |
| Boltus, Jason | QB | 16 | 2009-11 | 18 | Hartwick College |
| Bomben, Ryan | OL | 64 | 2015-16 | 30 | Guelph |
| Bonk, John | C | 48 | 1972-73 | ll | Burlington Braves |
| Boone, David | DE | 65 | 1976 | 16 | E. Michigan |
| Boreham, Jamie | K | 17 | 2004-06 | 45 | Manitoba |
| Boris, Tom | HB | 30 | 1964 | 1 | Purdue |
| Botterill, Michael | LB | 54 | 2008 | 16 | McMaster |
| Boudreau, Reg | RB | 16 | 1979 | 3 | Saskatoon Hilltops (Jr.) |
| Boudreaux, Brandon | DE | 91 | 2012-14 | 30 | Troy State |
| Bovair, Daniel | DB | 19 | 1977-78 | 19 | Wilfrid Laurier |
| Bowen, Orlando | DL | 36 | 2003 | 16 | Northern Illinois |
| Bowles, Randy | RB | 35 | 2001-03 | 34 | Simon Fraser |
| Bowman, Don | DB | 29 | 1977-78 | 28 | Western Ontario |
| Bowman, Marcellus | LB | 38 | 2013 | 4 | Boston College |
| Boydston, Max | E | 00 | 1959 | 2 | Oklahoma |
| Bradley, Jykine | DB | 31 | 2005-09 | 58 | Tennessee State |
| Bradu, Marcus | OB | 3 | 2004-05 | 34 | Galifornia State - Northridge |
| Brady, Pat | OT Ap | 5 51 | 1983-87 | 84 | Western Ontario |
| Bragagnolo, Mark | RB | 22 | 1981-84 | 58 | Toronto |
| | nd LB | | | 30 | |
| Brame, Larry | | 47 | 1973-74, 77 | | Western Kentucky |
| Bray, Charlie | G | 67 | 1976 | l | Central State (OK) |
| Brazzell, Chris | WR | 6 | 2005 | 6 | Angelo State |
| Breaux, Delvin | DB | 27 | 2013-14 | 25 | None Francial Callege |
| Breedlove, Dimitrious | WR | 88 | 2004 | 10 | Evangel College |
| Brenner, Al | DB | 25 | 1971-74 | 58 | Michigan State |
| Brewer, Ron | LB, HB | 35 | 1967 | 8 | Parkdale Lions (Jr.) |
| Bridges, Cory | WR | 6 | 1998 | 5 | South Carolina |
| Bridges, Harold (Bubba) | DE | 57 | 1974 | 2 | Colorado |
| Britton, Eddie | WR | 11 | 1996 | l | Central State (Ohio) |
| Britts, Sam | LB | 47 | 1976-78 | 32 | Missouri |
| Broadway, Rod | DE | 60 | 1978 | l | North Carolina |
| Brock, Dieter | QB | 5 | 1983-84 | 21 | Jacksonville State |



| NAME | POS | NO | YEARS | GP | COLLEGE |
|-------------------------------|----------|------------|---------------------|---------|---|
| Brooks, Bobby | LB | 55 | 2006 | 10 | Fresno State |
| Brooks, Derrius | DB | 00 | 2016 | 3 | Western Kentucky |
| Brooks, Kevin | CB | 21 | 2000 | 10 | South Carolina |
| Brown, Buster | G | 42 | 1951-53 | 42 | McMaster |
| Brown, Charlie | DB | 20 | 1969 | 7 | Syracuse |
| Brown, Darcy | FB | 17 | 2009-11 | 55 | St. Mary's |
| Brown, Dick | RB. LB | 73, 83, 93 | 1950-54 | 59 | Toronto |
| Brown, Elton | DE | 69 | 1976 | 9 | Utah State |
| Brown, Gary | Ī | 67 | 2000-02 | 34 | Georgia Tech. |
| Brown, Hardy | LB | 67 | 1956 | 7 | Tulsa |
| Brown, Ike | DB. LB | 36 | 2009-12 | 16 | Central Michigan |
| Brown, Ivan | DE | 47 | 2011 | 16 | Saskatchewan |
| Brown, Jeff | DB | 31 | 1998 | 4 | Acadia |
| Brown, Raymond | DB | 42 | 2013 | 7 | Kansas |
| Brown, Ronnell | DT | 93 | 2012 | 8 | James Madison |
| Brown, Steve | WR | 18 | 1991 | 6 | Wake Forest |
| | Wn LB | 10 52 | 1995-96 | 13 | West Virginia |
| Brown, Tim | LD RB | 7 | 1997 | 3 | Southwest Oklahoma Stat |
| Brown, Willie | | 15 | | ა 71 | Southwest Uklahoma Stat Colorado State |
| Browne, Less Bruce, Arland | CB Wr | 15 4 | 1984-'88 2009-11 | 34 | Golorado State Minnesota |
| , | | - | | 2 | |
| Brumfield, Claude | OL | 64 | 1971 | | Tennessee State |
| Brune, Larry | DB | 30 | 1976-77 | ll | Rice |
| Brus, Mark | FB | 16 | 1991 | 2 | Tulsa |
| Bryans, lan | LB | 70 | 1976 | 7 | Western Ontario |
| Bryant, Lamont | DE | 53 | 2002-03 | 24 | Notre Dame |
| Buchanan, Dave | RB | 20 | 1971-72 | 23 | Arizona State |
| Buchanan, Ed | RB | 24 | 1969-70 | 28 | San Diego JC |
| Buchanan, Peter | LB | 41 | 1989-90 | 14 | Nebraska |
| Bucknor, Matt | DB | 26 | 2012-13 | 27 | Windsor |
| Bulcke, Brian | DT | 95 | 2013-14 | 27 | Stanford |
| Burbage, Cornell | WR | 89 | 1993-94 | 17 | Kentucky |
| Burgos, Joe | Ţ | 64 | 1997 | 7 | Temple |
| Burley, Ecomet | DT | 74 | 1981 | 14 | Texas Tech |
| Burnell, Keith | RB | 27 | 2005 | 1 | Delaware |
| Burns, Chris | Ī | 55 | 1998-01 | 54 | Portland State |
| Burris, Henry | QB | 1 | 2012-13 | 36 | Temple |
| Burton, Maurice | DB | 25 | 1981 | 1 | Morgan State |
| Bushey, Paul | FB | 33 | 1991-94 | 41 | Colgate |
| Bussey, Nate | LB | 6 | 2013 | 9 | Illinois |
| Butler, Craig | DB | 28 | 2014-16 | 32 | Western |
| Butler, Duane | LB. DB | 25, 41 | 2001-02 | 33 | Illinois State |
| Butler, Larry | G | 68 | 1976-79 | 56 | Appalachian State |
| Bunum, Reggie | WR | 81 | 1989 | 1 | Oregon State |
| Cafazzo. Lou | DT | 58 | 1994-96 | 46 | East Michigan |
| Caldwell, David | DB | 42 | 2014-15 | 15 | William & Mary |
| Caleb. Jamie | FB | 30 | 1962-63 | 6 | Grambling |
| Calhoun, Charlie | НВ | 28 | 1964 | 1 | Florida Sate |
| Calvillo, Anthony | QB | 13 | 1995-97 | 43 | Utah State |
| Campbell, Brock | DB DB | 30 | 2012 | 6 | South Dakatoa State |
| • | DB | 30 17 | 1974-75 | 26 | lowa State |
| Campbell, George | | 94 | | 13 | New Mexico |
| Campbell, Joe (a) | DT | | 1991 | 2 | |
| Campbell, Joe (b) | RB | 5 | 1994 | | Middle Tennessee State |
| Campbell, Mike | DT | 98 | 1995-97, 99 | 61 | Slippery Rock |
| Campbell, Milt | RB, DB | 84 | 1958 | 8 | Indiana |
| Campbell, Terrence | OL | 60 | 2016 | 6 | South Carolina |



| NAME | POS | NO | YEARS | GP | COLLEGE |
|----------------------------|-------------|----------|----------------|---------|--------------------------|
| Cannavino, Joe | DB | 20 | 1963 | 12 | Ohio State |
| Capicciotti, Justin | DE | 94 | 2016 | 4 | Simon Fraser |
| Caraway, Don | LB, G | 44 | 1961 | 5 | Houston |
| Carpenter, Jack | Ī | 44 | 1950-51 | 24 | Missouri |
| Carr. Brad | LB | 38 | 1980 | 2 | Maryland |
| Carruthers, Joe | DG | 66 | 1962 | 10 | Michigan State |
| Carruthers, Ryan | SB | 88 | 1999 | 4 | Calgary |
| Carter, Delonte | RB | 30 | 2014 | 2 | Syracuse |
| Carter, Donnavan | LB. S | 2 | 2004-05 | 27 | Northern Illinois |
| Carter, Eric | CB | 2, 9 | 1994-95, 97-98 | 62 | Knoxville College |
| Carter, Jalil | DB | 29 | 2015 | 40 | Akron |
| Carter, Kent | LB | 41 | 1976-77 | 10 | USC |
| Carter, M.L. | DB | 29 | 1982 | 1 | San Jose State |
| Carter, Matt | WR | 86 | 2009-11 | 30 | Acadia |
| Carter, Michael | DB | 23 | 2011 | 4 | Maryland |
| | | | 2011 | 46 | |
| Carter, Yannick | LB | 48 | | | Wilfrid Laurier |
| Carteri, Carmelo (Carm) | LB WD OD | 47 | 1981-82 | 32 | Montana Florido no M |
| Cartwright, Rico | WR, CB | 20 | 1991-92 | 13 | Florida A&M |
| Cassata, Rick | QB | 6 | 1976 | 7 | Syracuse |
| Castello, Keith | LB | 30 | 1988-89 | 14 | Oshawa Jr. |
| Catan, Pete | DE | 60 | 1987 | l | Eastern Illinois |
| Catchings, Toney | DE | 40 | 1988 | 4 | Cincinnati |
| Caulley, Terry | RB | 30 | 2007-09 | 17 | Conn |
| Caver, Quinton | DE | 91 | 2007 | 1 | Arkansas |
| Cavil, Kwame | WR | 88 | 2006 | 4 | Texas |
| Cavka, Marco | T | 60 | 2007-08 | 15 | Sacramento State |
| Cawley, Mike | QB | 5, 14 | 1997-98 | 24 | James Madison |
| Celeri, Bob | QB | 94 | 1952-53 | 1 | California - Berkeley |
| Ceppetelli, Gene | C | 44 | 1963-67 | 70 | Villanova |
| Chahine, Samir | OL | 51 | 2002 | 5 | McGill |
| Chalmers, Mark | DE | 78 | 1975 | 9 | Texas |
| Chalupka, Ed | G | 58 | 1970-76 | 100 | North Carolina |
| Champion, Tony | WR | 1. 87 | 1985-92 | 85 | Tennessee Martin |
| Chandler, Len | HB. FLK. DB | 80 | 1958-60 | 37 | Brantford College |
| Chang, Timmy | QB | 7 | 2007-08 | 18 | Hawaii |
| Chapdelaine, Jacques | SB | 85 | 1987-89 | 36 | Simon Fraser |
| Charbonneau-Campeau, Simon | WR | 85 | 2012-13 | 27 | Sherbrooke |
| Cheatwood, Tim | DE | 49 | 2002-06 | 76 | Ohio State |
| | | 48 66 | | 88 | Laval |
| Cheron, Pascal | OL | | 2000-04, 06-07 | 18 | Utah State |
| Chick, John | DE | 7 | 2016 | 18 5 | |
| Chiles, John | WR | 15 | 2016 | | Texas |
| Christian, Gord | WR | 72 | 1967-72 | 83 | Hamilton Hurricanes Jrs. |
| Cimba, John | RB, LB | 19 | 1964-67 | 56 | Buffalo |
| Clare, Lou | DB | 31 | 1973-75, 79-81 | 64 | Minnesota |
| Claridge, Travis | T | 57 | 2005 | 2 | USC |
| Clark, Ernie | OE | 71 | 1969 | l | Michigan State |
| Clark, Gail | LB | 34 | 1976 | 2 | Michigan State |
| Clark, Ken | P | 13 | 1975-78 | 53 | St. Mary's |
| Clark, Matt | DB | 16, 2 | 2006-07 | 3 | UCLA |
| Clark, Ray | DB | 13 | 1979 | 16 | Simon Fraser |
| Clark, Siedric | DE | 57 | 2002 | 2 | Tulsa |
| Clarke, Andre | DB | 31 | 2013 | 1 | York |
| Clarke, Dave | DB | 15 | 1972 | 14 | Guelph |
| Clarkson, Frantz | DB | 2, 22 | 2003-04 | 20 | Washington State |
| Clarkson, Ross | WR | 21 | 1980 | 11 | Simon Fraser |



| NAME | POS | NO | YEARS | GP | COLLEGE |
|------------------------|----------|----------|----------------|---------|--------------------------|
| Clemens, Ed | Tuo | 60 | 1955 | 2 | Dayton |
| Clements, Tom | OB | 2 | 1979, 81-83 | 42 | Notre Dame |
| Coates, Matt | WR | 81 | 2014-16 | 34 | Hamilton Hurricanes Jrs. |
| Cobb, Chris | RB | 30 | 1980 | 1 | Eastern Illinois |
| | nd RB | 30 14 | 2009-10 | 35 | Michigan State |
| Cobb, DeAndra | | 17 | | 3 | Memphis |
| Cobb, Keith | CB | | 1999 | 3 27 | • |
| Cobourne, Avon | RB | 22 | 2011-12 | | West Virginia |
| Cockerham, Steve | LB | 49 | 1978 | 1 | Akron |
| Cody, Maclin | SB | 5, 10 | 1996 | 17 | Memphis State |
| Cody, Tay | DB | 4 | 2005-07 | 32 | Florida State |
| Coe, Michael | DB | 24 | 2014 | 3 | Alabama State |
| Coe, Scott | LB | 56 | 2002-03 | 33 | Manitoba |
| Coffey, Tommy Joe | WR, K | 75 | 1967-72 | 84 | West Texas State |
| Cofield, Tim | DE | 55 | 1993-94 | 36 | Elizabeth City State |
| Coflin, Mark | C, G | 51 | 1979-82 | 20 | Alberta |
| Cohee, Dick | RB, DB | 24 | 1964-68 | 39 | New Mexico State |
| Cohen, Eddie | WR | 83 | 2008 | 5 | Western Carolina |
| Colclough, Ricardo | DB, LB | 23, 27 | 2012-13 | 8 | Tusculum |
| Coleman, Antonio | DE | 94 | 2014 | 4 | Auburn |
| Collaros, Zach | QB | 4 | 2014-16 | 35 | Cincinnati |
| Collie, Scott | SB | 25 | 1983-85 | 14 | Brigham Young |
| Collier, Anthony (A.C) | DE | 98 | 2006-07 | 14 | Baylor |
| Collins, Dobson | WR | 18 | 2013 | 4 | Gardner-Webb |
| Collins, Doug | ī | 66 | 1975 | 8 | Cincinnati |
| Collins, Junior | WR | 87 | 2015-16 | 11 | Mount Union |
| Collins, Merv | G | 55 | 1955 | 5 | Ottawa Collegiate |
| Collins, Milton | DB | 31 | 2011 | l | Mississippi |
| Collins, Ray | DT | 75 | 1955 | 8 | Louisiana State |
| Collins, Tory | DT | 98 | 2008 | 4 | Northwestern State |
| Colwell, Phil | RB | 35 | 1980-81 | 18 | Wilfrid Laurier |
| Comiskey, Dan | G | 67 | 2005 | 13 | Windsor |
| Congdon, Jason | LS, LB | 31 | 2005 | 5 | Western Ontario |
| Congi, Luca | () () | 7 | 2012-13 | 30 | Simon Fraser |
| Conley, Steve | HB | 37 | 1973 | 5 | Kansas |
| Connor, Ted | T. E | 64 | 1955 | 1 | Nebraska |
| Cook, Damion | ī, t | 65 | 2006-07 | 13 | Bethune Cookman |
| Cook, Don | i I | 56 | 1961 | 2 | Hamilton Tigercats B |
| Cook, Lewis | DB | 12 | 1976 | 16 | Idaho State |
| · | OLB | 61 | | 21 | Hamilon Jr. Wildcats |
| Cooper, Floyd | | | 1950-52 | 3 | Purdue |
| Cooper, Fred | DB | 39 | 1975 | ა 1 | |
| Cooper, Sheldon | FB | 33 | 1991 | | Calgary |
| Corbin, Darrell | LB | 38 | 1988-90 | 38 | South Carolina State |
| Corley, David | QB | 8 | 2003 | 18 | William & Mary |
| Cosentino, Frank | QB | 11 | 1960-66 | 95 | Western Ontario |
| Cotton, James | DE | 99 | 2005-06 | 32 | Ohio State |
| Cotton, Marcus | DE | 50 | 1994-95 | 11 | USC |
| Coulter, Carl | C | 51 | 1998-01, 03-04 | 107 | Carleton |
| Counts, Johnny | RB | 25 | 1964-65 | 21 | Illinois |
| Covington, Grover | DE | 77 | 1981-91 | 168 | Johnson C. Smith |
| Cox, Renard | LB, DB | 24 | 2004-07 | 49 | Maryland |
| Crable, Shawn | LB | 95 | 2012 | 3 | Michigan |
| Craft, Donnie | RB | 18 | 1984 | 2 | Louisville |
| Crafts, Jerry | Ī | 69 | 2002-03 | 6 | Louisville |
| Craig, Angelo | DE | 91 | 2011 | 1 | Cincinnati |
| Craig, Darryl | G | 66 | 1977 | 9 | Queen's |
| | | | | | |



198

| NAME | POS | NO | YEARS | GP | COLLEGE |
|---------------------|----------|--------|-------------|-----|---|
| Craigs, Tyson | LB | 45 | 2008 | 3 | Saskatchewan |
| Cranmer, Dave | RB | 33 | 1973 | 4 | Bowling Green |
| Crawford, Aaron | LS | 47 | 2013-16 | 50 | St. Mary's |
| Crawford, Andrew | DE/LS | 47, 48 | 2013-14 | 14 | Saint Mary's |
| Crawford, Rufus | RB | 24 | 1979-85 | 68 | Virginia State |
| Crennel, Carl | LB | 55 | 1980 | 16 | West Virginia |
| Crespina, Keita | DB | 5 | 1995 | 1 | Temple |
| Crifo. Rob | SB | 79 | 1996 | 8 | Toronto |
| Crisson, Stan | OE | 75 | 1964-65 | 26 | Duke |
| Cromartie, Keaton | DE | 52 | 1999-2000 | 6 | Tulane |
| Crooker, Alf | HB | 63 | 1950-52 | 14 | |
| Croonen, Jeff | DL | 99 | 1991 | 4 | Western Ontario |
| Cross. Bob | DT. T | 60 | 1953 | 11 | Stephen P. Austin |
| | DT, 1 | 99 | 1998-00 | 50 | Oregon |
| Cummins, Jeff | | | | | Concordia |
| Cunningham, Troy | DE | 96 | 2005-06 | 8 | |
| Curcillo, Tony | LB, QB | 99 | 1956-58, 60 | 34 | Ohio State |
| Cureton, Hardiman | G, T, LB | 51 | 1960-64 | 56 | UCLA |
| Currie, Alrese | WR | 2 | 2009 | 6 | Clemson |
| Currie, Andy | DT | 69 | 1974 | 13 | Acadia |
| Currie, Jason | K | 13, 18 | 2003-04 | 25 | St. Mary's |
| Curry, Nate | WR | 84 | 2007 | 18 | Georgia Tech |
| Custis, Bernie | RB | 99 | 1951-54 | 50 | Syracuse |
| Cyncar, Marco | WR | 25 | 1980 | 16 | Alberta |
| Daly, Mike | DB | 35 | 2014-16 | 49 | McMaster |
| Danjean, Ernie | LB | 54 | 1959-60 | 16 | Auburn |
| Danychuk, Bill | G | 55, 63 | 1964-75 | 145 | Tennessee |
| Darch, Art | G | 52 | 1952-58 | 50 | High School |
| Datrice, Jim | RB | 21 | 1975 | 4 | St. Mary's (California) |
| Davidson, Linden | DT | 64, 79 | 1979-80 | 18 | Ottawa |
| Davies, Doug | C. G | 55 | 1988, 95-97 | 60 | Simon Fraser |
| Davis, Anthony | RB | 28 | 2006-07 | 13 | Wisconsin |
| Davis, Bruce | DE | 97 | 2012 | 4 | UCLA |
| Davis, Chris (a) | WR | 1 | 2008-09 | 13 | Wake Forest |
| Davis, Chris (b) | DB | 25 | 2016 | 12 | Southern Illinois |
| Davis, Emmanuel | DB | 20 | 2013-16 | 55 | Eastern Carolina |
| Davis, Gerald | OL | 63 | 2008 | 6 | Valdosta State |
| Davis, Jack | G, DE | 66 | 1957-58 | 8 | Maryland |
| | | | | 11 | _ |
| Davis, Jerome | T | 59 | 2007 | 6 | Minnesota New Mexico |
| Davis, Larry | WR | 88 | 2003 | | New Mexico Southern |
| Davis, Marvin | DE | 62 | 1978 | l | *************************************** |
| Davis, Roy | DE, LB | 71 | 1968-69 | 6 | Prairie View A&M |
| Davis, Terrell | LB | 40 | 2016 | 18 | UBC |
| Davis, Torrey | DL | 99 | 2012-13 | 19 | Jacksonville State |
| Davis, Troy | RB | 32 | 2001-05 | 75 | Iowa State |
| Davis, Tyree | WR | 84 | 2003 | 10 | Gentral Arkansas |
| Dawson, Bobby (a) | DB, QB | 89 | 1953-59 | 76 | AKO Fratmen Jr. |
| Dawson, Bobby (b) | DB | 27 | 1990-94 | 67 | Illinois |
| Dean, Larry | LB | 49 | 2016 | 18 | Valdosta State |
| DeAngelis, Sandro | K | 4 | 2010 | 18 | Nebraska |
| Dekker, Paul | OE | 75 | 1956-62 | 90 | Michigan State |
| Delahunt, John | FB | 20 | 2013 | 13 | Connecticut |
| Delgardo, Sir James | DB | 21 | 2007 | 8 | Texas - El Paso |
| Dell, Isaac | FB | 31 | 2014 | 9 | Wilfrid Laurier |
| DeMarchie, Bryan | DB | 28 | 1970 | 8 | Eastern Michigan |
| | | | | | |



| NAME | DOC | NO | VEADO | CD | COLLECT |
|----------------------------|--------|----------|-------------|-----------------|------------------------------|
| NAME | POS | NO 27 | YEARS | GP 20 | COLLEGE |
| Dennis, Jerome | DB | | 2010-11 | 37 | Utah State |
| Dennis, Mark | LB | 49 | 1990-93 | | Central Michigan |
| DeNobile, Geno | G | 55, 62 | 1956-64 | 102 | Hamilton B's |
| Denson, Brandon | LB | 42 | 2011 | 3 | Michigan State |
| DeRatt, Jimmy | DB | 17 | 1976 | 7 | North Carolina |
| Derks, Mike | OT | 68 | 1985-90 | 55 | Cincinnati |
| Dersch, Doug | LB | 54 | 1971-72 | 18 | Calgary |
| DeWitt, Mark | OL | 53 | 2010-11 | 9 | Calgary |
| Dicken, Billy | QB | 12 | 2000 | 12 | Purdue |
| Dickerson, Kori | FB | 0 | 2007-08 | 23 | USC |
| Diedrick, Dahrran | FB | 30 | 2013 | 9 | Nebraska |
| DiFrancesco, Louie | OG | 24. 34 | 1950-52 | 42 | |
| Dile, Marc | OL | 59 | 2013-15 | 28 | South Florida |
| Dillon, Todd | QB | 10 | 1988-94 | 90 | Long Beach State |
| Dimmick, Tom | C | 44 | 1957 | 3 | Houston |
| Dinnall, Dave | RB | 12 | 1992-94 | 34 | Burlington Jr |
| DiPietro, Rocky | SB | 23 | 1978-91 | 204 | Ottawa |
| Diston, Jason | WR | 75 | 2013 | 2 | Burlington Braves |
| Dittman, Seth | Ī | 64 | 1998, 2001 | 64 | Stanford |
| Dixon, David | LB | 36 | 2006 | 5 | Hutchinson JC |
| Dixon, Titus | WR | 8 | 1994 | 2 | Troy State |
| Dobbs, Glenn | QB | 94 | 1954 | 1 | Tulsa |
| Doehia, George | DL | 53 | 1979 | 2 | Indiana |
| Dombrowski, Ken | DE-DT | 58 | 1977 | 3 | Cameron |
| Donaldson, Gene (a) | G | 52 | 1956 | 13 | Kentucky |
| Donaldson, Gene (b) | LB | 35 | 1967 | 1 | Purdue |
| Donley, Pat | DE | 59 | 1977 | 5 | Kentucky |
| Donnelly, Brian | DB | 16 | 1974 | 7 | Simon Fraser |
| Donnelly, Ryan | OL | 64 | 2002-07 | 105 | McMaser |
| Dorsey, Larry | DB | 20 | 1979 | 7 | Tennessee State |
| Dosant, Al | DB | 33 | 1979-80 | 16 | Windsor |
| Doss, Billy James | DE | 78 | 1969-70 | 16 | Southern |
| Douglas, David | DT | 66 | 1975 | 1 | Morgan State |
| Douglas, Elroy | DB | 38 | 2016 | 4 | Missouri Western State |
| Douglas, Scott | G | 57, 68 | 1991-94 | 70 | Western Ontario |
| Dubinetz, Greg | OL | 68 | 1980 | 1 | Yale |
| Dublinski, Tom | DB, QB | 9 | 1959, 61 | 15 | Utah |
| | | 46 | 2013 | 10 | Sherbrooke |
| Dubuisson-Lebon, Phillippe | LB | | | 1 | Cortland State |
| Duda, Paul | HB | 20, 21 | 1965 | 30 | |
| Dulmage, Dan | DT | 67 | 1973-'74 | 39 | Western Ontario |
| Dunbrack, Roger | DT | 70 | 2005-07 | | Western Ontario |
| Dunigan, Matt | QB | 16 | 1996 | 6 | Louisiana Tech. |
| Dunlap, Jake | FW, T | 60 | 1952 | 7 | St. Patricks Jr. |
| Durno, Don | T, DE | | 1952 | l | No College or Junior |
| Dyakowski, Peter | OL | 67 | 2007-16 | 148 | LSU |
| Eaglin, Greg | CB | 28 | 1993-94, 96 | 31 | Arkansas |
| Eakin, Kevin | QB | 12 | 2005-06 | 22 | Fordham |
| Ealey, Chuck | QB | 16 | 1972-74 | 35 | Toledo |
| Easley, Dave | DB | 19 | 1973-76 | 41 | Vancouver Blue Bombers (Jr.) |
| Easterly, Dick | RB | 20 | 1962-64 | 18 | Syracuse . |
| Eben, Mike | WR | 9 | 1977 | 4 | Toronto |
| Edem, Mike | DB | 2 | 2015 | 4 | Calgary |
| Echols, Mike | DB | 22 | 2006 | 2 | Wisconsin |
| Eckman, John | QB | 12 | 1969-70 | 28 | Wichita State |
| Eckstein, Dan | DB | 20 | 1969 | 5 | Presbyterian |
| | | | | | |



| NAME | POS | NO | YEARS | GP | COLLEGE |
|---------------------|-----------|----|------------|-----|-----------------------|
| Edwards, Jimmy | RB | 20 | 1976-78 | 45 | North East Louisiana |
| Eiben, Kevin | LB | 35 | 2012 | 17 | Bucknell |
| Eilers, Joe (Buddy) | DE | 56 | 1966 | 4 | Texas A&M |
| Elberg, Brad | RB | 22 | 1994-96 | 18 | Queen's |
| Elias, Louie | RB, DB | 89 | 1958 | 1 | UCLA |
| Ellefsen, Everett | DL | 94 | 2015-16 | 5 | McNeese State |
| Ellingson, Greg | WR | 82 | 2013-14 | 21 | Florida International |
| Elliott, Kevin | WR | 84 | 2016 | 3 | Florida A&M |
| Ellis, Dominique | DB | 31 | 2016 | 18 | South Carolina State |
| Ellis, Dunc | T | 66 | 1952-54 | l | Toronto |
| Elser, Gord | LB | 76 | 1984 | 5 | Calgary |
| Embray, Keith | DE | 96 | 1995-96 | 21 | Utah |
| English, Andrew | WR | 87 | 2002-03 | 13 | UBC |
| Ervin, Corris | CB | 4 | 1991-94 | 47 | Central Florida |
| Estell, Richard | WR | 89 | 1988-90 | 37 | Kansas |
| Etter, Bill | QB | 10 | 1973-75 | 31 | Notre Dame |
| Ettinger, Don (Red) | C, LB, PK | 55 | 1954 | 12 | Kansas |
| Evans, Bart | G | 54 | 1976-79 | 58 | Manitoba |
| Evans, Neil | DB | 33 | 1983 | 6 | Toronto |
| Evanshen, Terry | WR | 25 | 1974-77 | 56 | Utah State |
| Evraire, Ken | SB | 17 | 1990-94,97 | 78 | Wilfrid Laurier |
| Exume, Kyle | RB | 35 | 2011 | 1 | Bishop's |
| Ezerins, Leo | LB | 72 | 1983-87 | 77 | Whitworth |
| Fabi, Randy | RB | 73 | 1990 | 2 | Western Ontario |
| Faggiani, Derek | G, T | 57 | 1983 | 3 | Simon Fraser |
| Fairbanks, Lloyd | G. T | 62 | 1987-88 | 33 | Brigham Young |
| Falconer, Doug | DH | | 1976 | 3 | Ottawa |
| Faloney, Bernie | QB | 10 | 1957-64 | 101 | Maryland |
| Fantuz, Andy | WR | 83 | 2012-16 | 68 | Western |
| Fatafehi, Mario | DT | 90 | 2006 | 3 | Kansas State |
| Fedosoff, John | RB, DB | 83 | 1955-57 | 40 | Mimico H.S. (Toronto) |
| Fells, Willie | LB | 40 | 2000 | 16 | Purdue |
| Ferguson, Ken | C, LB | 52 | 1972-75 | 52 | Utah State |
| Fernandez, Sam | DB | 20 | 1962 | 13 | Miami (FL) |
| Fields, Haven | LB | 52 | 2002 | 14 | Auburn |
| Fields, Howard | DB | 16 | 1981-88 | 133 | Baylor |
| Fields, Jeff | DT | 95 | 1991-94 | 35 | Arkansas State |
| Figueroa, Joel | OL | 61 | 2013-15 | 26 | Miami |
| Filer, Mike | OL | 51 | 2012-16 | 58 | Mt. Alison |
| Filice, Fabio | OL | 60 | 2005-06 | 23 | McMaster |
| Finch, Lonnie | DB | 15 | 1993 | 8 | Oklahoma |
| Finlay, Barry | DB | 28 | 1977 | 16 | McMaster |
| Finn, Devon | DT | 90 | 2004 | 6 | Illinois State |
| Fish, Reggie | WR | 83 | 2010 | 2 | Arkansas |
| Fisher, Stephen | DB | 22 | 2002-03 | 33 | North Carolina |
| Fitzhugh, Shannon | DB | 25 | 2007 | 1 | Western Illinois |
| Fitzpatrick, Larry | DL | 98 | 2001-02 | 23 | Illinois State |
| Flagel, Scott | DB | 14 | 1988-89 | 26 | Western Arizona |
| Fleetwood, Marquel | QB | 10 | 1997 | 3 | Minnesota |
| Fleiszer, Tim | DE | 95 | 1998-99 | 16 | Harvard |
| Fleming, Dave | RB, DB | 21 | 1965-74 | 130 | Pittsburgh |
| Fleming, lain | SB | 81 | 2005-06 | 8 | Queen's |
| Fleming, Pat | Р | 6 | 2006 | 18 | Bowling Green State |
| Flick, David (D.J.) | WR | 82 | 2005-06 | 53 | Slippery Rock |
| Flippin, Bob | НВ | 81 | 1954 | 5 | Midwestern |



| NAME | P00 | NO | VEADO | O.D. | 0011505 |
|-----------------------|--------|--------|------------|-----------------|-------------------------------|
| NAME | POS | NO | YEARS | GP 67 | COLLEGE |
| Floyd, Gonzalo | DE | 90 | 1996-01 | 33 | Texas - El Paso Louisville |
| Floyd, Otis | LB | 35 | 2009-10 | | |
| Flutie, Darren | SB | 82 | 1998-2002 | 86 | Boston College |
| Foggie, Rickey | QB | 12 | 1997 | 9 | Minnesota |
| Forbes, Maurice | DT | 99 | 2011 | 2 | Concordia |
| Ford, Ken | LB | 41 | 1988 | 3 | Texas A&M |
| Ford, Michael | RB | 34 | 2015-16 | 8 | LSU |
| Forde, Duane | RB | 37 | 2001-02 | 29 | Western Ontario |
| Fortin, Marc-Antoine | DL | 51 | 2012-14 | 24 | Laval |
| Forwick, Ron | DE | 67 | 1975 | 16 | Edmonton Huskies Jr. |
| Foster, Ken | LB, E | | 1956 | 2 | McMaster |
| Fournier, Samuel | FB | 37, 38 | 2010, 2012 | 16 | Laval |
| Fowler, Carlos | DT | 91 | 1995 | l | Wisconsin |
| Fowlkes, Davon | WR | 87 | 2006 | 6 | Appalachian State |
| Francis, Daniel | DB | 19 | 2011 | 6 | Louisiana State |
| Francis, Ross | G | 54 | 1981-84 | 67 | Queen's |
| Fraser, Cam | K | 71 | 1951-61 | 124 | Ottawa |
| Fraser, Jim | OL, LB | 45 | 1959 | 1 | Wisconsin |
| Freeman, Mace | SB | 29 | 1999-02 | 37 | Toledo |
| French, Benjamin | OT | 57 | 2000 | 8 | Rutgers |
| French, Jason | SB | 15 | 2007-08 | 18 | Murray State |
| Fulton, Ed | OT | 59 | 1980-82 | 39 | Maryland |
| Fulton, Xavier | OL | 58 | 2016 | 4 | Illinois |
| Gable, C.J. | RB | 32 | 2013-16 | 42 | USC |
| Gabler, Wally | QB | 11 | 1970-72 | 17 | Michigan |
| Gabriel, Tony | TE | 77 | 1971-74 | 58 | Syracuse |
| Gagne-Marcoux, Cedric | C | 53 | 2007-09 | 23 | Gentral Florida |
| Gaines, Kevin | DB | 24 | 1996 | 4 | Louisville |
| Gaiters, Bob | НВ | 20 | 1964 | 8 | New Mexico State |
| Gainey, Ed | DB | 11 | 2013-15 | 22 | Appalachian State |
| Gale, Mitchell | QB | 13 | 2015 | 1 | Abilene Chr |
| Gales, Peter | QB | 12 | 1982-85 | 19 | lowa |
| Gant, Ed | WR | 17 | 2013 | 2 | North Alabama |
| Gantt, Jerome | OT | 64 | 1972-74 | 33 | North Carolina Central |
| Gardner, Talman | WR | 83 | 2007 | 7 | Florida State |
| Gargarello, Len | НВ | 17 | 1961 | 1 | McMaster |
| Garrious, Carl | OB. DB | 94 | 1955 | 11 | Miami |
| Garside, Bob | OLB | 84 | 1953-54 | 17 | Toronto |
| Gary, Greg | LB | 41 | 1983-86 | 23 | California State - Fullerton |
| Gascon-Nadon, Arnaud | DL | 45 | 2013-15 | 33 | Laval |
| Gataveckas, Ed | LB | 39 | 1981-90 | 157 | Acadia |
| Gaudaur, Jake | C. LB | 22 | 1950-51.53 | 35 | No college or junior team |
| Gause, George | DE | 94 | 2007 | 2 | South Carolina |
| Gauthier, Alexandre | Ī | 66 | 2009-10 | 36 | Laval |
| Gauthier, Phillip | LB. S | 22 | 2006-07 | 21 | Laval |
| Gaydosh, Linden | DT | 98 | 2014-2016 | 10 | Calgary |
| Gelley, Steve | DB | 33 | 1976-77 | 20 | Simon Fraser |
| Gendron, Gerald | DE | 76 | 1968 | 4 | UW Eau Claire |
| George, Chris | WR | 80 | 1998 | 2 | Glenville State |
| George, Ed | Ī | 65 | 1979-80 | 32 | Wake Forest |
| Gerhart, Tom | LB, S | 45 | 1996 | 18 | Ohio |
| German, Rae | FB, LB | 29 | 1965 | l | Guelph |
| Getzlaf, Chris | WR | 89 | 2007 | 2 | Regina |
| Giancanelli, Harold | HB | 87 | 1958 | 7 | Loyola Marymount |
| Gibbs, Dick | HB | 34 | 1967 | 4 | lowa |
| uivva, Ditil | יווי | UT | 1001 | | Iowu |
| | | | | | |



| NAME | POS | NO | YEARS | GP | COLLEGE |
|-----------------------------|----------|------------|-------------|-----|------------------------------|
| Gibbs, Jeremy | DT | 72 | 2010 | 1 | Oregon |
| Gibson, Paul (Spider) | OE, DB | 77 | 1951 | 12 | North Carolina State |
| Giftopoulos, Peter | LB, T | 90 | 1988-95 | 120 | Penn State |
| Giguere, Samuel | WR | 11 | 2012-14 | 47 | Sherbrooke |
| Gilchrist, Chester (Cookie) | FB | 85 | 1956-57 | 28 | High School |
| Gill, Evan | DT | 90 | 2016 | 4 | Manitoba |
| Gilliam, Dondre | WR | 84 | 2004-05 | 24 | Millersville |
| Girard, Mathieu | OL | 52 | 2015-16 | 35 | Montreal |
| Gisborn, Peter | G | 63 | 1994 | 7 | Wilfrid Laurier |
| Glanton, Ronnie | DT | 62 | 1989-90 | 11 | West Alabama |
| Glasper, Ryan | LB | 40 | 2007-08 | 18 | Boston College |
| Glavic, Sasha | LB | 47 | 2007-09 | 27 | Windsor |
| Glenn, Kevin | QB | 5 | 2009-11 | 54 | Illinois State |
| Gohier, Paul | OC OC | 62 | 1983 | 7 | McGill |
| , | | 21, 88 | 1956-64 | 116 | Youngstown State |
| Goldston, Ralph | DB, RB | | | 110 | • |
| Golic, Bob | T, DT | 67 | 1956-57 | | Indiana Natao Dama |
| Golson, Everett | QB | 13 | 2016 | 5 | Notre Dame |
| Gonzalez, Pete | QB | 1 | 2002-03 | 36 | Pittsburgh |
| Goodspeed, Dan | Ī | 64 | 2009 | 18 | Kent State |
| Gordon, Curtis | WR | 84 | 1995 | 4 | Greenville |
| Gordon, Denman (Sonny) | DB | 18 | 1989-90 | 33 | Ohio State |
| Gordon, Lawrence | DB | 29 | 2006-07 | 55 | Florida Atlantic |
| Gordon, Scott | S | 26 | 2006 | 4 | Ottawa |
| Gorrell, Miles | Ţ | 66 | 1985-91,'96 | 126 | Ottawa |
| Goss, Jason | DB | 27 | 2004-06 | 35 | Texas Christian |
| Gossage, Gene | G | 63 | 1963-64 | 21 | Northwestern |
| Gourques, Carl | OL | 66 | 2006 | 7 | Laval |
| Graffi, Dave | FB | 32 | 1981-86 | 84 | Wilfrid Laurier |
| Graffi, Mike | LB | 30 | 1984 | 1 | Wilfrid Laurier |
| Graham, Bill | НВ | 83, 90, 93 | 1953,57-60 | 34 | None |
| Graham, Nick | DB | 14 | 2012 | 4 | Tulsa |
| Graham, Randy | DB | 14 | 1978-80 | 48 | Simon Fraser |
| Grambau, Fred | DE | 63 | 1973-74 | 19 | Michigan |
| Grant, Bakari | WR | 84 | 2011-15 | 70 | California - Davis |
| | WR | 2 | 1999-01, 09 | 71 | Wilfrid Laurier |
| Grant, Corey | | 7 | | 26 | Simon Fraser |
| Grant, Donnohue | DB | - | 1988-89 | | |
| Grant, Karim | DI | 92 | 2002-03 | 19 | Acadia |
| Grant, Marcus | WR | 83 | 1996 | 9 | Houston |
| Grant, Steve | DT | 94 | 1995 | 9 | Simon Fraser |
| Grant, Terry | RB | 21 | 2011-12 | 5 | Alabama |
| Grant, Tommy | WR, RB | 18 | 1956-68 | 168 | Windsor A.K.O. |
| Graves, Marvin | QB | 13 | 1996 | 3 | Syracuse |
| Graves, Obie | RB | 3 | 1980, 82 | 6 | California State - Fullerton |
| Gray, Doug | DB | 67 | 1951-52 | 22 | Western Ontario |
| Green, David | RB | 26 | 1981 | 6 | Edinboro State |
| Green, Dexter | RB | 24 | 1979 | 2 | Iowa State |
| Greene, Courtney | LB | 36 | 2013 | 4 | Rutgers |
| Gregus, Bill | FB | 65 | 1950 | 12 | Wake Forest |
| Greves, George | OB | 12 | 1974 | 10 | Ithaca |
| Grevious, Arnold | DB | 20 | 1988 | 14 | James Madison |
| Grier, Derek | CB | 20 | 1995-98 | 56 | Marshall |
| Griffiths, Richard | LB | 76 | 1975 | 8 | Miami (FL) |
| Grigg, Andrew | WR | 89 | 1995-02 | 127 | Sault Ste-Mare Jr. |
| Grigsby, Nic | Wh RB | 2 | 2014-15 | 6 | Arizona |
| | | | | | |
| Grimes, Bill | НВ | 85 | 1953 | 3 | Oklahoma State |



| Grinsrod, Hoyd Grinsrod, Lingd Grinsrod, Lingd Grinsrod, Lingd Grinsrod, Lingd Grinsrod, Lingd Hack, Dave T SS, 58 1886, 59-13 Hack, Dave T SS, 58 1886, 59-13 Hadden, Dave Hack, NAME | DOC | NO | VEADO | CD | COLLEGE |
|--|---------------------|-----|--------|----------|----|-----------------------|
| Guess, Terry | | POS | NO | YEARS | GP | |
| | _ | | | | | |
| Mackney, Compbell | | | | | | |
| Hadden, Deve | | | | | | |
| Hage, Marwan C, G 62 2004-13 141 Colorado Haggard, Mike WR 76 1974 6 South Garolina Haggard, Mike WR 76 1974 6 South Garolina Haggard, Mike WR 76 1989-90 30 Purdue Mairsten, Samuel DE 92 1985-96 11 North Garolina RET Maley, Dennis 18 43 2008 4 Virginia Mill, Bryan DE 6 2014-15 33 Arkansas State Hall, Lalin RB 24 1995 15 Grigham Toung Mill, Mark DT 70 1992 7 Touisiana - Lafeguette Mamitton, Bob TE 76 1973 5 Wake Forest Hamilton, Brandon C8 33 2001-03 33 Tulane Hamilton, Brandon C8 33 2001-03 33 Tulane Hamilton, Marshall BB 38 1983-84 4 Sequiosis Hamilton, Marshall BB 24 1986 4 Yale Mamitton, Marshall BB 24 1985 11 Eastern Michigan Mansen, Barrie D8 28 1987-59 42 San Fernand State Hages, Merle FB 84 1983-34 26 Mississippi Harden, Michael B, DB 23 2007 7 Missouri Harden, Michael B, DB 23 2007 7 Missouri Harger, Micholas C8 4 2000 18 Fort Yalley State Harris, Bob T 62 1980 2 Bowling Green Harris, Bob T 62 1980 2 Bowling Green Harris, Bob T 62 1980 2 Bowling Green Harris, Jamin D8 1977-79 45 Pittsburgh State Harris, Jamin D8 1977-79 45 Pittsburgh State Harris, Jamin D8 1977-79 45 Pittsburgh State Harris, Jamin D8 1977-79 10 Tyler State Harris, Jamin D8 1977-79 10 Tyler State Harris, Jamin D8 1977-79 10 Tyler State Harris, Jamin D8 1977-79 10 Tyler State Harris, Jamin D8 1977-79 10 Tyler State Harris, Jamin D8 1977-79 10 Tyler State Harris, Jamin D8 1977-79 10 Tyler State Harris, Jamin D8 1977-79 10 Tyler State Harris, Jamin D8 1977-79 10 Tyler State Harris, Jamin D8 1977-79 10 Tyler State Harris, Jamin D8 1977-79 10 Tyler State Harris, Damingou, Jamin D8 1977-79 10 Tyler State Harris, Damingou, J | - ' | | | | - | |
| Hapgard, Mike | | | | | | P |
| Hagins, Joe | | | | | | |
| Hairston, Samuel DE 92 1985-98 11 North Carolina AET | | | | | | |
| Hall Bryan | - | | | | | |
| Hall, Bryan DE 6 2014-15 33 Arkansas State Hall, Ialin RB 24 1995 15 Brigham Young Hall, Mark DT 70 1992 7 Louisiana - Jaregette Hals, Ill, Mark DT 70 1992 7 Louisiana - Jaregette Hals, Ill, Mark DT 70 1992 7 Wilfrid Laurier Hamitton, Bob TE 76 1973 7 Wilfrid Laurier Hamitton, Belb TE 76 1973 7 Wilfrid Laurier Hamitton, Belb TE 76 1973 7 Wilfrid Laurier Hamitton, Kelly 18 38 1983-84 4 Sequoias Hamitton, Marshall DB 24 1984 4 Yale Yale Yale Yale Yale Yale Yale Yale Yale Hamitton, Marshall DB 24 1984 4 Yale Yale Yale Hansen, Barrie DB 28 1987-89 11 Eastern Michigan Hansen, Barrie DB 28 1987-89 42 San Fernando State Hapes, Merle FB 84 1933-34 28 Mississippi Harden, Michael 18, DB 23 2007 7 Missouri Harden, Michael 18, DB 23 2007 7 Missouri Harden, Idris DL 91 2001 7 New Mexico State Harris, Daninique DL 91 2001 7 New Mexico State Harris, Bob T 62 1380 2 Bowling Green Harris, Compirique 18 42 2012 3 Temple Harris, Jamie Harr | | | | | | |
| Hall, Kalin RB 24 1995 15 Brigham Young | | | | | - | • |
| Hall, Mark | _ | | | | | |
| Halsail, Randy | - | | | | | |
| Hamilton, Brandon | · · | | - | | | • |
| Hamilton, Brandon C8 33 2001-03 53 Tulane Hamilton, Melly LB 38 1933-04 4 Sequoias Hamilton, Marshall DB 24 1384 4 Yale Hand, Ted DT 59 1975 11 Eastern Michigan Hansen, Barrie DB 28 1967-69 42 San Fernando State Hapes, Merle FB 84 1933-54 28 Mississippi Harden, Michael LB, DB 23 2007 7 Missouri Harle, Darrell G 63 1989-94 86 Eastern Michigan Harron, Idris D1 91 2001 7 New Mexico State Harron, Idris D1 91 2001 7 New Mexico State Harris, Bob T 62 1380 2 Bowling Green Harris, Cooper LB 38 1997-99 45 Pritsburgh State Harris, Dominique LB 42 2012 3 Temple Harris, Jacorry D8 12 2015 18 Miam Harris, Jacorry U8 12 2015 18 Miam Harris, Jamine WR 73 1990 1 OliAndoma State Harris, Jamine WR 73 1990 1 OliAndoma State Harris, Jamine WR 73 1990 1 OliAndoma State Harris, Daminique LB 45 1975-76 27 Georgia Tech. Harris, Mil (Mike) WR 7 1976-77 27 Kansas State Harris, Mil (Mike) WR 7 1976-79 62 Ottawa Harris, Manine WR 10 1979 4 York Hauston Walter WR 10 1979 4 York Haugobrook, Sidney D8 16 2005 5 Delaware Hakarad, Manny S8 80, 81 1995-96 14 Houston Hazard, Manny S8 80, 81 1995-96 14 Houston Hazard, Manny S8 80, 81 1995-96 14 Houston Hazard, Hanny DE 58 1978-79 26 Oklahoma Heert, Herman RB 22 1991 9 Southern Colorado Heender, Norbon, Hazern DB 24 1982-95 75 Oklahoma Henderson, Zac DB 34 1978-79 26 Oklahoma Henderson, Zac DB 34 1978-79 26 Oklahoma Henderson, Zac DB 34 1978-79 26 Oklahoma Hennessey, | | | | | | |
| Hamilton, Marshall D8 | | | | | | |
| Hamilton, Marshall | | | | | | |
| Hand, Ted | . 3 | | | | | |
| Hansen, Barrie DB 28 1967-89 42 San Fernando State Hapes, Merle FB 84 1953-54 28 Mississippi Harden, Michael LB, DB 23 2007 7 Missouri Harle, Darrell G 63 1989-94 86 Eastern Michigan Haron, Idris DL 91 2001 7 New Mexico State Harper, Nicholas CB 4 2000 18 Fort Valley State Harris, Bob T 62 1980 2 Bowling reen Harris, Cooper LB 38 1997-99 45 Pittsburgh State Harris, Dominique LB 42 2012 3 Temple Harris, Dominique LB 42 2012 3 Temple Harris, Jacory QB 12 2015 18 Miam Harris, Jacory QB 12 2015 18 Miam Harris, Jamie WR 75 1990 1 Oldahoma State Harris, Jim DB 1977 1 Vancouver Blue Bombers (Jr.) Harris, Joe LB 45 1975-77 27 Georgia Tech. Harris, M. (Mike) WR 7 1976-77 27 Georgia Tech. Harris, M. (Mike) WR 7 1976-77 27 Georgia Tech. Harris, Molil (b) RB 36 1976-79 62 Ottawa Hart, Roy DT 61, 75 1993 10 South Carolina Harrey, John RB 1977 10 Tyler State Harris, Mel WR 10 1979 4 York Hadanaka, Bill WR 10 1979 4 York Haugabrook, Sidney DB 16 2005 5 Delaware Hawkrigo, Mel HB 81 1992 8 McMaster Hazard, Manny SB 80, 81 1995-86 14 Houston Hazime, Hasan DL 96 2013-15 35 Wake Forest Heath, Rodney DB 11 2004 14 Minnesota Heath, Rodney DB 11 2004 14 Minnesota Heath, Rodney DB 11 2001 2 Louisiana - Lafayette Hemingway, Byron LB 45 1977-76 12 Boston Gollege Henderson, Hazen DB 24 1982 16 Wah State Hemingway, Byron LB 45 1977-76 12 Boston Gollege Henderson, Hazen DB 24 1982 16 Wah State Hemmingway, Byron LB 45 1977-76 12 Boston Gollege Henderson, Hazen DB 24 1982 16 Wah State Henning, Roger DB 4 1992-95 75 UBC | - | | | | - | |
| Hapes, Merle | | | | | | = |
| Harden, Michael IB, DB 23 2007 7 Missouri | · | | | | | |
| Harle, Darrell G G3 1989-94 86 Eastern Michigan | • • | | | | | |
| Haroon, Idris | · | | | | - | |
| Harper, Nicholas | , | | | | | |
| Harris, Bob | , | | | | | |
| Harris, Cooper | • | | | | | - |
| Harris, Dominique | | | | | | _ |
| Harris, Erik | • | | | | | |
| Harris, Jaecry QB 12 2015 18 Miam Harris, Jamie WR 75 1990 1 Oklahoma State Harris, Jamie WR 75 1990 1 Vancouver Blue Bombers (Jr.) Harris, Joe LB 45 1975-76 27 Georgia Tech. Harris, M.L. (Mike) WR 7 1976-77 27 Kansas State Harrison, Bill (b) RB 36 1976-79 62 Ottawa Harris, Mart, Roy DT 61, 75 1993 10 South Carolina Harvey, John RB 1977 10 Tyler State Hatanaka, Bill WR 10 1979 4 York Haugabrook, Sidney DB 16 2005 5 Delaware Hawkrigg, Mel HB 81 1952 8 McMaster Hazard, Manny SB 80, 81 1995-96 14 Houston Hazime, Hasan DL 96 2013-15 35 Wake Forest Heard, Herman RB 22 1991 9 Southern Colorado Heath, Rodney DB 11 2004 14 Minnesota Heath, Stan QB 97 1950, 63 13 Nevada Hebert, Kries LB 21 2010 2 Louisiana - Lafayette Hecker, Norb QE, DB 70 1958 14 Baldwin-Wallace Heighton, Jim DE 58 1979-80 16 Victoria Steelers Hemmingway, Byron LB 45 1977-78 12 Boston College Henderson, Hazen DB 24 1982 16 Utah State Henderson, Zac DB 34 1978-79 26 Oklahoma Henley, Garney DB, WR 26 1960-75 216 Huron College Hennessey, Nick OL 64 2012 1 Golgate Hennig, Roger DB 4 1992-95 75 UBC | | | | | | |
| Harris, Jamie WR 75 1990 1 Oklahoma State | · · | | | | | |
| Harris, Jim DB 1977 1 Vancouver Blue Bombers (Jr.) | | | | | | |
| Harris, Joe LB 45 1975-76 27 Georgia Tech. | | | 75 | | | |
| Harris, M.L. (Mike) WR 7 1976-77 27 Kansas State Harrison, Bill (b) RB 36 1976-79 62 Ottawa Hart, Roy DT 61, 75 1993 10 South Carolina Harvey, John RB 1977 10 Tyler State Hatanaka, Bill WR 10 1979 4 York Haugabrook, Sidney DB 16 2005 5 Delaware Hawkrigg, Mel HB 81 1952 8 McMaster Hazard, Manny SB 80, 81 1995-96 14 Houston Hazime, Hasan DL 96 2013-15 35 Wake Forest Heard, Rodney DB 11 2004 14 Minnesota Heath, Stan QB 97 1950, 53 13 Nevada Hebert, Kries LB 21 2010 2 Louisiana - Lafayette Hecker, Norb OE, DB 70 1958 1 | | | | | | . , |
| Harrison, Bill (b) RB 36 1976-79 62 Ottawa | Harris, Joe | | | | | - |
| Hart, Roy | Harris, M.L. (Mike) | WR | - | | | |
| Harvey, John RB 1977 10 Tyler State Hatanaka, Bill WR 10 1979 4 York Haugabrook, Sidney DB 16 2005 5 Delaware Hawkrigg, Mel HB 81 1952 8 McMaster Hazard, Manny SB 80, 81 1995-96 14 Houston Hazime, Hasan DL 96 2013-15 35 Wake Forest Heard, Herman RB 22 1991 9 Southern Golorado Heath, Rodney DB 11 2004 14 Minnesota Heath, Stan DB 97 1950, 53 13 Nevada Hebert, Kries LB 21 2010 2 Louisiana - Lafayette Hecker, Norb OE, DB 70 1958 14 Baldwin-Wallace Heighton, Jim DE 58 1979-80 16 Victoria Steelers Hemmingway, Byron LB 45 1977-78 12 Boston College Henderson, Tace DB 34 1978-79 26 Oklahoma Henley, Garney DB, WR 26 1960-75 216 Huron College Hennessey, Nick OL 64 2012 1 Golgate Hennig, Roger DB WR 1992-95 75 UBC | , | | | | | |
| Hatanaka, Bill WR 10 1979 4 York | | | 61, 75 | | | |
| Haugabrook, Sidney DB 16 2005 5 Delaware | | | | | | • |
| Hawkrigg, Mel HB 81 1952 8 McMaster Hazard, Manny SB 80, 81 1995-96 14 Houston Hazime, Hasan DL 96 2013-15 35 Wake Forest Heard, Herman RB 22 1991 9 Southern Golorado Heath, Rodney DB 11 2004 14 Minnesota Heath, Stan QB 97 1950, 53 13 Nevada Hebert, Kries LB 21 2010 2 Louisiana - Lafayette Hecker, Norb OE, DB 70 1958 14 Baldwin-Wallace Heighton, Jim DE 58 1979-80 16 Victoria Steelers Hemmingway, Byron LB 45 1977-78 12 Boston Gollege Henderson, Hazen DB 24 1982 16 Utah State Henderson, Zac DB 34 1978-79 26 Oklahoma Henley, Garney DB, WR | | | | | | |
| Hazard, Manny SB 80, 81 1995-96 14 Houston | Haugabrook, Sidney | DB | 16 | 2005 | | Delaware |
| Hazime, Hasan DL 96 2013-15 35 Wake Forest Heard, Herman RB 22 1991 9 Southern Golorado Heath, Rodney DB 11 2004 14 Minnesota Heath, Stan QB 97 1950, 53 13 Nevada Hebert, Kries LB 21 2010 2 Louisiana - Lafayette Hecker, Norb OE, DB 70 1958 14 Baldwin-Wallace Heighton, Jim DE 58 1979-80 16 Victoria Steelers Hemmingway, Byron LB 45 1977-78 12 Boston Gollege Henderson, Hazen DB 24 1982 16 Utah State Henderson, Zac DB 34 1978-79 26 Oklahoma Henley, Garney DB, WR 26 1960-75 216 Huron College Hennessey, Nick OL 64 2012 1 Colgate Hennig, Roger DB | | | | | | |
| Heard, Herman RB 22 1991 9 Southern Colorado Heath, Rodney DB 11 2004 14 Minnesota Heath, Stan QB 97 1950, 53 13 Nevada Hebert, Kries LB 21 2010 2 Louisiana - Lafayette Hecker, Korb OE, DB 70 1958 14 Baldwin-Wallace Heighton, Jim DE 58 1979-80 16 Victoria Steelers Hemmingway, Byron LB 45 1977-78 12 Boston Gollege Henderson, Hazen DB 24 1982 16 Utah State Henderson, Zac DB 34 1978-79 26 Oklahoma Henley, Garney DB, WR 26 1960-75 216 Huron College Hennessey, Nick OL 64 2012 1 Colgate Hennig, Roger DB 4 1992-95 75 UBC | | | , - | | | |
| Heath, Rodney DB 11 2004 14 Minnesota Heath, Stan QB 97 1950, 53 13 Nevada Hebert, Kries LB 21 2010 2 Louisiana - Lafayette Hecker, Norb OE, DB 70 1958 14 Baldwin-Wallace Heighton, Jim DE 58 1979-80 16 Victoria Steelers Hemmingway, Byron LB 45 1977-78 12 Boston College Henderson, Hazen DB 24 1982 16 Utah State Henderson, Zac DB 34 1978-79 26 Oklahoma Henley, Garney DB, WR 26 1960-75 216 Huron Gollege Hennessey, Nick OL 64 2012 1 Golgate Hennig, Roger DB 4 1992-95 75 UBC | Hazime, Hasan | | 96 | | | |
| Heath, Stan QB 97 1950, 53 13 Nevada Hebert, Kries LB 21 2010 2 Louisiana - Lafayette Hecker, Norb OE, DB 70 1958 14 Baldwin-Wallace Heighton, Jim DE 58 1978-80 16 Victoria Steelers Hemmingway, Byron LB 45 1977-78 12 Boston College Henderson, Hazen DB 24 1982 16 Utah State Henderson, Zac DB 34 1978-79 26 Oklahoma Henley, Garney DB, WR 26 1960-75 216 Huron College Hennessey, Nick OL 64 2012 1 Golgate Hennig, Roger DB 4 1992-95 75 UBC | Heard, Herman | | | | | |
| Hebert, Kries LB 21 2010 2 Louisiana - Lafayette Hecker, Norb OE, DB 70 1958 14 Baldwin-Wallace Heighton, Jim OE 58 1979-80 16 Victoria Steelers Hemmingway, Byron LB 45 1977-78 12 Boston Gollege Henderson, Hazen DB 24 1982 16 Utah State Henderson, Zac DB 34 1978-79 26 Oklahoma Henley, Garney DB, WR 26 1960-75 216 Huron Gollege Hennessey, Nick OL 64 2012 1 Golgate Hennig, Roger DB 4 1992-95 75 UBC | Heath, Rodney | DB | | 2004 | | |
| Hecker, Norb OE, DB 70 1958 14 Baldwin-Wallace | Heath, Stan | | | 1950, 53 | | |
| Heighton, Jim DE 58 1979-80 16 Victoria Steelers Hemmingway, Byron LB 45 1977-78 12 Boston College Henderson, Hazen DB 24 1982 16 Utah State Henderson, Zac DB 34 1978-79 26 Oklahoma Henley, Garney DB, WR 26 1960-75 216 Huron College Hennessey, Nick OL 64 2012 1 Colgate Hennig, Roger DB 4 1992-95 75 UBC | Hebert, Kries | LB | 21 | 2010 | | Louisiana - Lafayette |
| Hemmingway, Byron LB 45 1977-78 12 Boston College Henderson, Hazen DB 24 1982 16 Utah State Henderson, Zac DB 34 1978-79 26 Oklahoma Henley, Garney DB, WR 26 1960-75 216 Huron College Hennessey, Nick OL 64 2012 1 Colgate Hennig, Roger DB 4 1992-95 75 UBC | Hecker, Norb | | | 1958 | | |
| Henderson, Hazen DB 24 1982 16 Utah State Henderson, Zac DB 34 1978-79 26 Oklahoma Henley, Garney DB, WR 26 1960-75 216 Huron College Hennessey, Nick OL 64 2012 1 Colgate Hennig, Roger DB 4 1992-95 75 UBC | Heighton, Jim | DE | 58 | 1979-80 | | Victoria Steelers |
| Henderson, Zac DB 34 1978-79 26 Oklahoma Henley, Garney DB, WR 26 1960-75 216 Huron College Hennessey, Nick OL 64 2012 1 Colgate Hennig, Roger DB 4 1992-95 75 UBC | | | | | | |
| Henley. Garney DB, WR 26 1960-75 216 Huron College Hennessey, Nick OL 64 2012 1 Colgate Hennig, Roger DB 4 1992-95 75 UBC | Henderson, Hazen | | | 1982 | | |
| Hennessey, Nick OL 64 2012 1 Golgate Hennig, Roger DB 4 1992-95 75 UBC | Henderson, Zac | DB | 34 | 1978-79 | | Oklahoma |
| Hennig, Roger DB 4 1992-95 75 UBC | | | | | | _ |
| | Hennessey, Nick | OL | | | | • |
| Henry, Roy QB 11 1978 9 Louisiana - Lafeyette | Hennig, Roger | DB | | 1992-95 | | UBC |
| | Henry, Roy | QB | 11 | 1978 | 9 | Louisiana - Lafeyette |
| | | | | | | |



| NAME | POS | NO | YEARS | GP | COLLEGE |
|-----------------------|-----------|----------|-----------------|---------|---------------------------|
| Henry, Tommy | DB | 6 | 1999 | 8 | Florida State |
| Henry, William (Bill) | G | 60, 63 | 1989,93 | 21 | Richmond Jr. / UBC |
| Hentschell, York | Ī | 62 | 1981 | 2 | Drake |
| Herbert, Shane | DB | 1 | 2016 | 2 | Wilfrid Laurier |
| Heuward, William | DB | 23 | 2010 | 14 | Texas State |
| Hickman, Justin | DE | 5 | 2009-11,14-15 | 79 | UCLA |
| Hickman, Larru | FB | 30 | 1961-62 | 6 | Baylor |
| Hicks, Emery | LB | 47 | 1971-72 | 11 | Kansas |
| Hicks, Harold | CB | 8 | 1989 | 1 | San Diego State |
| Hicks, Richard | OT | 67 | 1976 | 5 | Humbolt State |
| Hilk, Brian | LB | 44 | 1991 | 7 | Akron |
| Hill, Kahlil | WR | 87 | 2005-06 | 8 | lowa |
| Hill, Lonzell | WR | 88 | 1992-94 | 18 | Washington |
| Hilton, Justin | WR | 00 79 | 2013 | 10 1 | Indiana State |
| | DB | 78 34 | 2010-13 | 41 | New Hampshire |
| Hinds, Ryan | | | 2010-13 1957 | 41 | • |
| Hinesly, Jim | END | 76 97 | 2001 | 18 | Michigan State Toronto |
| Hipsz, Tom | DL | 97 44 | 1952 | 2 | Northwestern State |
| Hirsch, Ed, (Buckets) | ILB | | | 200 | |
| Hitchcock, Rob | LB, S | 42 | 1995-06 | | Weber State |
| Hmiel, Steve | В | 72 | 1960,63-66 | 36 | None |
| Hobart, Ken | QB | 4 | 1985-87 | 40 | Idaho |
| Hobbs, Arthur | DB | 24 | 2013 | 13 | Nebraska-Kearney |
| Hodge, Damon | WR | 88 | 2003 | 5 | Alabama State |
| Hodges, Howard | DT | 93 | 2007 | 15 | lowa |
| Hoerster, Ed | LB | 66 | 1964-65 | 11 | Notre Dame |
| Hohman, Jon | G | 57 | 1967-73 | 93 | Wisconsin |
| Holland, Bruce | DT | 61 | 1978 | 5 | Wilfrid Laurier |
| Holland, John | WR | 73 | 1979-80 | 25 | Tennessee State |
| Holley, Ray | RB | 25 | 2015 | 10 | Louisiana Tech |
| Holliday, Marcus | FB | 31 | 1997 | l | Memphis |
| Holmes, Gorey | RB | 3 | 2006-07 | 17 | Mississippi Valley St. |
| Holsey, Bernard | DL | 91 | 2006 | 5 | Duke |
| Homewood, Mike | OL | 61 | 2003 | l | Carleton |
| Honey, Ray | Ţ | 63 | 1980 | 11 | Drake |
| Hood, John | RB | 38 | 1992-94 | 18 | Central Michigan |
| Hood, Jonathan | LB | 41 | 2010-12 | 34 | Western Ontario |
| Hopkins, Andy | RB | 20 | 1973-75 | 38 | Stephen F. Austin |
| Horton, Jeff | CB | 21 | 1996 | 2 | East Tennessee State |
| Hovey, Jim | LB | 70 | 1975 | 1 | Kentucky |
| Howard, Bill | C | 60 | 1983-84 | 10 | Western Ontario |
| Howard, Cord | OL | 63 | 2015 | 2 | Georgia Tech |
| Howard, Peter | E, QB | 77, 94 | 1960 | 6 | None |
| Howell, Ron | FW, F, DB | 28 | 1954-62 | 88 | Westdale Collegiate |
| Huber, Max | OL | 64 | 1971 | 5 | Brigham Young |
| Hucklack, Dan | FB | 30 | 1986-87 | 30 | Simon Fraser |
| Husband, Cody | OL | 57 | 2012-13 | 20 | UBC |
| Hudson, George | OL | 52 | 2006-10 | 56 | New Mexico State |
| Hudspeth, Bob | Ī | 60 | 1971 | 6 | Southern Illinois |
| Huff, Ben | DL | 99 | 2001 | ll | North Carolina |
| Hughes, Derek | RB | - | 1987 | 1 | Michigan State |
| Hughes, Geoff | LB | 45 | 2016 | 10 | Saskatchewan |
| Hughes, Jim | LB | 45 | 1957-58 | 26 | San Jose State |
| Hunter, D.J. | LB | 26 | 2016 | 2 | Marshall |
| Husband, Cody | OL | 57 | 2012 | 18 | British Columbia |
| Hutchings, Brian | G. T | 53 | 1989 | 9 | St. Mary's |
| naconingo, brian | u, i | 00 | 1000 | | V. mary 0 |



| | | | | COLLEGE |
|--------|--|---|--|----------------------|
| | | | | Morehead State |
| K | 8 | | | St. Joseph HS (EDM) |
| Ī | 60 | 1956 | 1 | Clemson |
| OL | 58 | 2007 | 4 | St. Mary's |
| HB | 25 | 1963 | 1 | Florida |
| OL | 58 | 2013 | 1 | North Carolina |
| WR | 75 | 1985-88 | 11 | Oklahoma State |
| DE, T | 65 | 1971-73 | 38 | Wisconsin-Stoute |
| ILB | 44 | 1956 | 14 | Maryland |
| WR | 73 | 1970 | 10 | McMaster |
| LB | 23 | 2013 | 11 | South Carolina |
| K | 37 | 2009 | 1 | Rutgers |
| DB | 13 | 2000-01 | 36 | Troy State |
| WR | 87 | 1999 | 9 | Texas |
| WR | 84 | 2008 | 3 | Cincinnati |
| RB | 6 | 2005 | 4 | Texas - El Paso |
| LB | 6 | 2007 | 12 | South Carolina |
| SB, RB | 74 | 1984-89 | 79 | Guelph |
| DB | 40 | 1991-94 | 44 | Nebraska |
| PK | 3 | 1977-78 | 26 | Hamilton Hurricanes |
| WR | 76 | 2009-10 | 13 | Boise State |
| RB | 34 | 1985 | 6 | San Franciso State |
| DB | 37 | 2010 | 12 | Massachusetts |
| TE | 77 | 1960, 63 | 2 | Louisana State |
| FB | 19 | 1960-61 | 16 | Purdue |
| DB | 2 | 1992-93 | 22 | North Carolina |
| SB | 5 | 1992-94 | 31 | North Carolina |
| SB | 17 | 1998 | 15 | Calgary |
| LB | 53 | 2012 | 2 | Howard |
| DL | 96 | 2011 | 1 | Kentucky |
| OG. DE | 72 | 1956 | 2 | Wayne State (MI) |
| DB | 22 | 1977 | 4 | Brigham Young |
| RB | 32 | 1975 | 10 | Kansas Wesleyan |
| | | 1984 | 6 | Hawaii |
| | 60 | 2010-11 | 23 | Southern Mississippi |
| OT | 56 | 2010-11 | 17 | Mississippi |
| LB | 49 | 2014 | 2 | Toronto |
| | | | 6 | Boise State |
| | | | - | Northwestern |
| | | | | Cornell |
| | | | 36 | York |
| | | | | Illinois |
| | | | _ | Penn State |
| | | | | Long Beach State |
| | | | | Penn State |
| - | | | | Mississippi State |
| | | | | Memphis State |
| | | | ~ | Pittsburgh |
| | | | | Rice |
| | | | | UCLA |
| | | | | USC |
| - | | | | Tennessee-KnoxvIIe |
| | | | | California - Davis |
| - | | 2005 2011 | 13 | |
| LB | 49 | | | Bishop's |
| | T OL HB OL WR DE, T ILB WR LB K DB RB DB PK WR RB DB TE FB DB SB SB LB DL OG, DE DB RB RB RB CD DC COT OT OT | DB 27 K 8 T 60 OL 58 HB 25 OL 58 WR 75 DE, T 65 ILB 44 WR 73 LB 23 K 37 DB 13 WR 87 WR 87 WR 84 RB 6 LB 6 SB, RB 74 DB 40 PK 3 WR 76 RB 34 DB 37 TE B 19 DB 2 SB 5 SB 17 LB 53 DL 60 OG, DE 72 DB 22 RB 32 WR 7 OT 60 OT 60 OT 60 OT 60 OT 60 OT 60 OT 60 LB 49 DL 95 LB 28 RB 36 RB 33 QB 11 DB 20 WR 73 QB 7 WR 73 QB 7 WR 73 QB 7 WR 73 QB 7 WR 73 QB 7 WR 73 QB 7 WR 25 DL 62 FB 99 E RB 32 CR 72 CR 73 CR 73 CR 73 CR 73 CR 73 CR 73 CR 73 CR 74 CR 75 CR 75 CR 75 CR 75 CR 75 CR 76 CR 77 | DB 27 2011 K 8 1995 T 60 1956 OL 58 2007 HB 25 1963 OL 58 2013 WR 75 1985-88 DE, T 65 1971-73 IIB 44 1956 WR 73 1970 IB 23 2013 K 37 2009 DB 13 2000-01 WR 87 1999 WR 84 2008 RB 6 2005 IB 6 2007 SB, RB 74 1984-89 DB 40 1991-94 PK 3 1977-78 WR 76 2009-10 RB 34 1985 DB 37 2010 TE 77 1960, 63 FB 19 1960-61 DB 2 1992-93 SB 5 1992-94 SB 17 1998 LB 53 2012 DL 96 2011 OG, DE 72 1956 DB 22 1977 RB 32 1975 WR 7 1984 OT 60 2010-11 LB 49 2014 DL 95 2016 LB 49 2014 DL 95 2016 LB 49 2014 DL 95 2016 LB 49 2019 DB 20 1970-71 WR 73 1981-84 OT 60 2010-11 LB 49 2014 DL 95 2016 LB 49 2019 DB 20 1977 RB 32 1975 WR 7 1984 OT 60 2010-11 OT 56 2010-11 UT 56 2 | DB |



206

| NAME | POS | NO | YEARS | GP | COLLEGE |
|--------------------------|----------|--------------|---------------|----------|------------------------|
| Jones, Michael | DE, LB | 97 | 1991 | 9 | Brockport State |
| Jones, Mike | WR | 85 | 2016 | 8 | Southern |
| Jones, Onrea | WR | 89 | 2012-13 | 33 | Hampton |
| Jones, Ray | DE | | 1950 | 4 | |
| Jordan, Stephen | DB | 12 | 1989-90 | 36 | Illinois |
| Joseph, Alex | LB | 40 | 2012 | 1 | Temple |
| Joshue, Steve | DE | 54 | 2006 | 9 | Carson-Newman |
| Jourdain, Yonel | RB | 33 | 1997 | 6 | Southern Illinois |
| Jovanovich, Mike | G. T | 66, 67 | 1992-93 | 27 | Boston College |
| Jouce, Jim | НВ | 17, 60 | 1960 | 2 | Maryland |
| Juhasz, Mike | WR | 87 | 2000 | 15 | North Dakota |
| Jukes, Kyler | OL | 68 | 2006 | 1 | Regina |
| Jurineack,Terrell | DE | 93 | 2003 | 6 | Missouri |
| Jusdanis, Larru | OB | 9 | 1996 | 8 | Acadia |
| Justin, Airabin | CB | 19 | 2004-06 | 30 | Northern Arizona |
| Kaiser, Jason | NR | 41 | 1996-97 | 10 | Culver Stockton |
| Kalvaitis, Rick | DL | 63 | 1981 | 15 | Wilfrid Laurier |
| Kania, Adam | DL | 75 | 2008 | 3 | St. Francis Xavier |
| Kanya, Nathan | LB | 45 | 2011-12 | 36 | British Columbia |
| Karcz, Zeno | LB, RB | 73 | 1957-66 | 106 | Michigan |
| Karikari, Richard | DB | 12 | 2007 | 18 | St. Francis Xavier |
| Karpuk, Pete | DB | 85 | 1954 | 14 | None |
| Kashama, Alain | DL | 00 | 2008 | 7 | Michigan |
| Kashama, Hakeem | DL | 95, 96 | 2004-05 | 10 | Connecticut |
| Kates. Jim | DB DE | 33, 30 46 | 1971 | 10 | Penn State |
| Kearns, Steve | SB | 40 34 | 1982-85 | 30 | Liberty Baptist |
| | | 10 | 1975 | 30 15 | Tulsa |
| Keeling, Jerry | QB De | 10 55 | | 10 10 | Kansas |
| Keith, Charlton | | | 2007-08 | | |
| Keith, Kenton | RB | 28 | 2008-09 | 4 | New Mexico State |
| Kelley, Bob | LB, C | 44 | 1958 | 21 | West Texas State (A&M) |
| Kelley, Jeremy | WR | 11 | 2011 | 3 | Maine |
| Kelly, Aaron | WR | 81 | 2011-12 | 15 | Clemson |
| Kelly, Ellison | G, T | 54 | 1960-70 | 147 | Michigan State |
| Kelson, Derrick | DB | 24 | 1992-93 | 8 | Purdue |
| Kerrigan, Mike | QB | 12 | 1986-91,95-96 | 124 | Northwestern |
| Ketchum, Anthony | WR | 73 | 1987 | 3 | Houston |
| Kijek, Fred | SB | 53, 83 | 1950-51 | 24 | Junior Football |
| Kilrea, Ken | FB | 12 | 1960-64 | 45 | South Carolina |
| Kincaid, James (Blackie) | НВ | 81 | 1955 | 2 | South Carolina |
| Kinch, John | RB | 27 | 1977-78 | 21 | Youngstown State |
| King, Franklin | DT | 78 | 1985 | 2 | Kansas |
| King, Kenny | RB | | 1987 | 2 | Oklahoma |
| King, Neil | DB | 43 | 2013-15 | 41 | Saint Mary's |
| Kirby, Montressa | QB | 8 | 1999 | 18 | Jacksonville State |
| Kirk, Matt | DL | 93 | 2009-11 | 42 | Queen's |
| Kitts, Doug | DB | 32 | 1976 | 3 | York |
| Klassen, Dale | Ī | 66 | 1959-60 | 11 | Halifax-Navy |
| Knight, Lee | FB, SB | 25 | 1987-97 | 166 | Burlington Jr. |
| Knowlton, Markeith | DB, LB | 25 | 2008-13 | 83 | North Texas |
| Knox, Bill | DB | 24 | 1978 | 4 | Purdue |
| Knox, Kevin | WR | 81 | 1997 | 3 | Florida State |
| Knox, Ronnie | QB | 99 | 1956 | 7 | UCLA |
| Koch, Cary | WR | 85 | 2014 | 7 | Virginia |
| Konopka, Rick | LB | 3 | 1977 | 3 | Wilfrid Laurier |
| Kordic, Nick | DB | 41 | 2008 | 15 | Western Ontario |



| NAME | POS | NO | YEARS | GP | COLLEGE |
|-------------------|------------|--------|----------|----------|-----------------------------|
| Kornegay, Tad | DB | 15 | 2005-06 | 32 | Fordham |
| Kosmos, Mark | LB | 45 | 1972-73 | 19 | Oklahoma |
| Kovacs, Zollie | G | 54 | 1955-57 | 9 | Ottawa |
| Krahn, Gary | DT-OG | 59 | 1977-78 | 2 | North Dakota |
| Krawczyk, John | DB | 17 | 1969 | 1 | McMaster |
| Krawczyk, Tom | OG, DE | 67 | 1969 | 10 | McMaster |
| Krebs, Hal | G, LB | 52 | 1957 | 2 | Kitchener-Waterloo Dutchmen |
| Krouse, Bob | LB | 14 | 1963-75 | 174 | Central Collegiate |
| Kruba, Pawel | LB | 36 | 2014 | 14 | Western |
| Kruspe, John | DHB | 3 | 1975 | 16 | Waterloo Lutheran |
| Kuchma, Rick | WR | 74 | 1979-80 | 6 | Hamilton Hurricanes Jr. |
| Kudaba, Tom | C, G | 51 | 1976 | 5 | Simon Fraser |
| Kudryk, Peter | DE | 50 | 1972 | 14 | Brantford Satellites |
| Kuklo, Joe | DB | 21 | 1982 | 7 | Simon Fraser |
| Kukowski, Ted | C | | 1954 | l | Navy |
| Kuntz, Bobby | RB, LB, DB | 23, 32 | 1962-66 | 58 | McMaster |
| Kusserow, Lou | RB, DB | 88 | 1953-56 | 39 | Columbia |
| Kuzyk, Gary | SB | 70 | 1973-74 | 30 | Otterbein |
| Labbett, Graig | TE | 75 | 1979-80 | 14 | Western Ontario |
| Lacy, Ryan | DB | 36 | 2013 | 1 | Utah |
| Lalicich, George | G | 56 | 1961 | 8 | Hamilton Tiger-Cats B |
| Lalonde, Roger | Ţ | 67 | 1967 | 3 | Muskingum |
| Lamar, Jason | LB | 36 | 2001, 04 | 31 | Toledo |
| Lindsey, Lamar | RB, KR | 39 | 2013 | 5 | South Florida |
| Lamb, Mack | DB | 22 | 1970 | 10 | Tennessee State |
| Lambert, Paul | G | 65 | 2001-02 | 36 | Western Michigan |
| Lambeth, Auburn | QB | 88 | 1952-53 | 2 | Davidson |
| Lampman, Harry | Ē | 73 | 1957-59 | 31 | Queen's |
| Lancaster, Sacha | DE | 55 | 2008 | 1 | Arkansas |
| Landru, Beau | LB | 23 | 2014-16 | 36 | Western |
| Landry, Doug | LB | 44 | 1987 | 1 | Louisiana Tech. |
| Lane, David | DB | 16 | 1975 | 1 | Gueloh |
| Lane, Greg | CB | 14 | 1995 | 5 | Notre Dame |
| Langa, Jay | DB | 30 | 2015-16 | 26 | St. Maru's |
| Langner, Bill | Ī | 57 | 1974 | 11 | Scarbrough Rams Jr. |
| Lankster, Ellis | DB | 24 | 2010 | 1 | West Virginia |
| Lapointe, Eric | RB | 5 | 1999 | 15 | Mount Allison |
| Lasse, Dick | OE | 72 | 1963 | 2 | Suracuse |
| Latimore, Marion | G | 68 | 1974-75 | 17 | Kansas State |
| Laughton, Mal | QB, LB | 87 | 1959 | 3 | Hamilton Int'l |
| Laurent, Ted | DT DT | 97 | 2014-16 | 50 | Mississippi |
| Lauther, Brett | K | 79 | 2013 | 4 | Saint Mary's |
| Law, Mike | DB | 37 | 1967 | 2 | Waterloo |
| Lawrence, Jeremy | DE | 56 | 2005 | 4 | Louisiana State |
| Lawrence, Kendial | RB | 12 | 2016 | 2 | Missouri |
| Lawrence, Simoni | LB | 21 | 2013-16 | 63 | Minnesota |
| Lawson, Gord | E. DE | 52 | 1950 | 12 | McMaster |
| Ledbetter, Gody | QB | 11 | 1998-01 | 61 | New Mexico State |
| Lee, Harry | G G | 44 | 1957 | 2 | Alabama |
| Lee, Orville | RB | 22 | 1992 | 18 | Simon Fraser |
| Lee, Terrance | DB | 43 | 2011 | 3 | UNLY |
| Lee, Travis | DB | 14 | 2016 | 6 | Miles College |
| Lee, Wayne | SB | 17 | 1983-87 | 73 | Ottawa |
| Lefevour, Dan | OB | 13. 18 | 2012-14 | 73 43 | Central Michigan |
| LeHeup, John | DL | 60 | 1976 | 40 l | South Carolina |
| reneup, vuiiii | DL | UU | 10/0 | 1 | oodan ouronna |
| | | | | | |



| NAME | POS | NO | YEARS | GP | COLLEGE |
|--------------------|----------|--------|--------------|---------|---------------------------|
| Lehne, Terry | DB | 37 | 1983-88 | 57 | Saskatchewan |
| Lemmerman, Bruce | QB | 7 | 1980 | 8 | San Fernando State |
| Lewis, Dominic | DL | 91 | 2008 | 7 | Kentucky |
| Lewis, Garry | CB | 17 | 1995-96 | 19 | Alcorn State |
| Lewis, Jeremy | OL | 56 | 2014-16 | 39 | Miami |
| Lewis, Johnny | DT | 69 | 1987-88 | 6 | Oklahoma |
| Lewis, Leo Jr. | WR | 29 | 1980 | l | Missouri |
| Lewis, Richard | LB | | 1977 | 1 | Portland State |
| Lewis, Will | CB | 20 | 1989 | 13 | Millersville State |
| Liggins, Granville | DT | 51 | 1978 | 3 | Oklahoma |
| Lincoln, Dewey | RB | 20 | 1968 | 14 | Michigan State |
| Lindsey, Kelvin | RB | 33 | 1984 | 6 | Ohio State |
| Linford, Paul | DL | 64 | 1975 | 1 | Brigham Young |
| Lockington, Alec | P, QB | 17 | 1973 | 14 | McMaster |
| Locklin, Billy Ray | DE | 50 | 1965-70 | 81 | New Mexico State |
| Lofton, David | LB | 26 | 2007 | 4 | Stanford |
| Logan, Jack (Tip) | WR, K | 56, 73 | 1951-55 | 53 | Queen's |
| Logan, Tony | WR | 89 | 1991 | 3 | Nevada |
| Long, Khari | DL | 94 | 2009-10 | 20 | Baylor |
| Long, Ted | SB | 5, 28 | 1996-97 | 21 | Oklahoma |
| Loreno, Jimmy | HB | 51 | 1950 | 17 | Auburn |
| Lorenz, Tim | DE | 64 | 1988-91 | 58 | California -Santa Barbara |
| Loria, Frank | DB | 22 | 1969 | 2 | Virginia Tech |
| Loucks, Sam | FB | 32 | 1989-90 | 35 | McMaster |
| Louderback, Tom | LB | 60 | 1955 | 5 5 | San Jose State |
| · | | 4 | | 11 | North Carolina |
| Love, Reggie | CB | | 1998 1992 | 13 | Florida A&M |
| Lucas, David | WR | 82 | | 15 5 | |
| Luft, Don | DE | 75 | 1956 | | Indiana |
| Lumsden, Jesse | RB | 28 | 2005-08 | 30 | McMaster |
| Lumsden, Neil | RB | 32 | 1978-79 | 26 | Ottawa |
| Lunn, Harry | DB | 17 | 1960 | 1 | Hamilton Int. |
| Lyszkiewicz, Leon | DT | 64 | 1984-86 | 35 | Alberta |
| Maas, Jason | QB | 11 | 2006-07 | 27 | Oregon |
| Madu, Mossis | RB | 26 | 2014 | 15 | Oklahoma |
| MacCready, Derek | DL | 79 | 1999 | 13 | Ohio State |
| MacDonald, Adam | LB | 31 | 2003 | 4 | St. Francis Xavier |
| MacDonald, Bob | OL | 66 | 1993 | 12 | McMaster |
| MacDonald, John | DL | 91 | 2002-04 | 42 | McGill |
| MacDougall, Bill | G | 56 | 1959 | 3 | Toronto Parkdale Jrs. |
| Mack, Gene | LB | 76 | 1977 | 1 | Texas - El Paso |
| MacKay, Glenn | WR | 81 | 2013 | 21 | Windsor |
| MacKenzie, Mike | RB | 32 | 1999 | 3 | Eastern Washington |
| Mackrides, Bill | QB | 94 | 1952 | 12 | Nevada |
| MacLean, Al | C, DT, K | 61 | 1980 | 1 | Bishop's |
| Macon, Ed | RB, DB | 90 | 1957-59 | 27 | Pacific |
| MacPherson, lan | C, DT | 61 | 1976 | 8 | Ottawa |
| Maddox, Bob | DE | 65 | 1978 | 1 | Frostburg St. |
| Maher, Brett | P/K | 6 | 2016 | 18 | Nebraska |
| Mahon, Pat | C, G | 67 | 1994 | 7 | Western Ontario |
| Mahoney, Liam | WR | 17 | 2011 | 7 | Concorida |
| Maich, Lonnie | DE | 52 | 1968-70 | 32 | Kent State |
| Maines, Paul | OT | 61 | 1992 | 1 | Concordia |
| Malinosky, John | I | 62 | 1985-87 | 47 | Michigan |
| Mallett, Jason | DB | 21 | 1998 | 6 | Carleton |
| Manel, John | QB | 10 | 1969-71 | 38 | Kansas State |



| NAME | POS | NO | YEARS | GP | COLLEGE |
|---------------------------------|---------|----------|----------------|----------|-------------------------|
| Manges, Mark | QB | 18 | 1979 | , i | Maryland |
| Mann, Maurice | WR | 86 | 2010-11 | 25 | Nevada |
| Manning, Sean | DB | 39 | 2008 | 9 | St. Francis Xavier |
| Mariuz, Ray | LB | 44 | 2006-11 | 96 | McMaster |
| Marler, Dave | QB | 8 | 1979-82 | 46 | Mississippi State |
| Marof, Frank | SB | 82 | 1994-96 | 23 | Guelph |
| Marshall, Craig | DL | 94 | 2013 | 4 | South Florida |
| Martin, Andrew | SB | 27 | 1995-96 | 14 | Cornell |
| Martin, Chris | OLB. DB | 29 | 2004-06 | 30 | Washington State |
| Martin, P.J. | FB | 31 | 1993-94 | 25 | Wilfrid Laurier |
| Martin, Ricky | RB | 28 | 1991 | 1 | Middle Tennessee State |
| Martin, Willie | Ī | 66 | 1979-80 | 28 | Northeastern Oklahoma |
| Martinello, Marty | MG, T | 65 | 1965-66 | 21 | Brantford Indians (Sr.) |
| Martini, John | LB | 42 | 1977-79 | 41 | Toronto |
| Masoli, Jeremiah | QB | 8 | 2013-16 | 60 | Mississippi |
| Matechuk, Jordan | LB | 74 | 2008-10 | 41 | Victoria Rebels Jr. |
| Mathews, Claude | DL | 79 | 1982-83 | 11 | Auburn |
| Mathews, Jeff | OB | 9 | 2015-16 | 35 | Cornell |
| Mathis, Dedrick | CB | 26 | 2001-05 | 76 | Houston |
| Mathis, Reggie | LB | 43 | 1985 | 5 | Oklahoma |
| Matijacic, Tom | DE | 93 | 2002 | 1 | Portland State |
| Mattingly, Randy | QB | 7 | 1976 | 3 | Evansville |
| Mauldin, Joe | QB | 16 | 1994 | 2 | Missouri Western |
| Maxwell, Vernon | LB | 92 | 1991-92 | 14 | Arizona State |
| Maynard, Don | WR | OL. | 1959 | 1 | Texas - El Paso |
| Mazza, Vince | T, DE | 55, 75 | 1950-54 | 61 | No College |
| Mazzoli, Nick | WR | 80 | 1991-'93 | 39 | Simon Fraser |
| McAdoo. Derrick | RB | 19 | 1989-91.95 | 34 | Baylor |
| McAlonan, Dan | RB | 35 | 1996 | 4 | Hamilton Hurricanes |
| McCants, Darnerien | WR | 85 | 2007 | 3 | Delaware State |
| McClelland, Les | OT | 64 | 1954 | 12 | Syracuse |
| McClung, Willie | OT | 65 | 1962 | 5 | Florida A&M |
| McColeman, Gord | DT | 62 | 1973 | 14 | Waterloo Lutheran |
| McCollough, Evan | DB | 2 | 2013 | 14 | New Hampshire |
| McCorquindale, John | RB | 20 | 1980 | 11 | James Madison |
| McCullough, Jason | QB | 11 | 1997 | l | Brown |
| McCurdy, Brian | S S | 26 | 1995 | 13 | Northern Arizona |
| McDanial, Marquay | WR | 79 | 2009-11 | 37 | Hamtopn |
| McDougall, Gerry | RB | 20, 95 | 1957-61, 65-66 | 95 | UCLA |
| McDuffie, Quincy | WR | 19 | 2014-15 | 2 | Central Florida |
| McElroy, Bucky | FB | 95 | 1955 | 8 | Southern Mississippi |
| McElveen, Jermaine | DE | 94 | 2012 | 15 | Alabama-Birminham |
| McField, Daaron | DT | 99 | 2002 | 18 | UBC UBC |
| McGee, Jack | G | 54 | 1955 | 2 | Queen's |
| McGee, Stephen | OB | 6 | 2014 | 16 | Texas A&M |
| McGriggs, Lamar | LB | 45 | 1997-00 | 33 | Western Illinois |
| McIntyre, Garrett | DE | 71 | 2009-10 | 26 | Fresno State |
| McIntyre, Mike | DB | 26 | 1982-84 | 44 | New Brunswick |
| McKay, Orlando | WR | 80 | 1994 | 8 | Washington |
| McKay, Paul | DB | 28 | 1970-72 | 24 | Toronto |
| McKay-Loescher, Nautyn | DL | 9 | 2007-08 | 33 | Alabama State |
| McKee, Grant | FB | 30 | 1961-63 | 33 41 | Michigan |
| McKee, Grant | LB | 30 91 | 1994-95 | 20 | Guelph |
| | | 4 | 2013 | au l | Montana |
| McKnight, Brody McLaren, Rob | K LB | 4 42 | 2013 1976 | 12 | Montana Simon Fraser |
| MIGLATELL, NUV | LD | 46 | 19/0 | 16 | OHIIOH FI ASEL |
| | | | | | |



| NAME | POS | NO | YEARS | GP | COLLEGE |
|------------------------------------|---------|--------------|----------------|---------|---------------------------|
| McManus, Danny | QB | 14 | 1998-2005 | 141 | Florida State |
| McMillan, Alfonzo | DB | 24 | 1983 | 2 | Southwest Oklahoma |
| McMillan, Jim | QB | 12 | 1975 | 16 | Boise State |
| McNerney, Pat | DT, OT | 55 | 1997 | l | Weber State |
| McPherson, Don | QB | 16 | 19'91-93 | 47 | Syracuse |
| McTaggart, Gerry | Ē | 78 | 1952 | 12 | McMaster |
| Means, Kelvin | WR | 83 | 1994-95 | 16 | Fresno State |
| Means, Louce | DB | 29 | 2011 | 6 | Houston |
| Medford, Jodu | T. DT | 60 | 1976 | l | Rice |
| Medlock, Justin | K-P | 7 | 2011, 14-15 | 54 | UCLA |
| Meeks. Ron | DB | 17 | 1977-78 | 17 | Kansas State |
| Merkerson, Ron | LB | 38 | 2002 | 1 | Colorado |
| Metras, John | C | 48 | 1964-'65 | 19 | Western Ontario |
| Michaluk, John | C. LB | 46 | 1966-69 | 56 | Kent State |
| Mihelic, Mike | G | 66 | 2000-03 | 49 | Indiana |
| Miksza, Chet | C, T | 46 | 1952-65, 68 | 181 | Hamilton Juniors |
| Miles, Tony | WR | 13, 2 | 2002, 08 | 21 | Northwest Misssouri State |
| Miles, Warner | G, T | 56 | 1984 | 9 | Ottawa |
| Miller, Allen (Al) | u, i | 35 | 1964, 68 | 8 | Ohio |
| Miller, Fred | Ţ | 61 | 1956 | 7 | Pacific |
| Miller, Kyle | LB/ LS | 48 | 2014 | 18 | Simon Fraser |
| Miller, Ron | HB | 20 | 1960-61 | 4 | Indiana |
| Miller, Seth | DB | 19 | 1971 | 3 | Arizona State |
| Mills, Thomas | DB | 28 | 1978 | 2 | West Texas State |
| | TE | 78 | 1973 | 7 | Cornell |
| Milosevic, George Minihane, Bob | DT | 70 64 | 1961-63 | 26 | Boston College |
| | | | 1967-74 | 98 | |
| Mitchell, Doug | C WR | 48, 66 89 | | 13 | Western Ontario |
| Mitchell, Scott | | | 2008 | | Kentucky |
| Moffat, Alan | G | 56 | 1976-82 | 91 3 | Ottawa |
| Molinari, Larry | E | 75 | 1966 | - | Virginia |
| Montagano, Dave | DB | 18 | 1976 | 16 | Carleton |
| Montford, Joe | DE | 53 | 1996-01, 03-04 | 141 | South Carolina |
| Moore, Leroy | DE | 78 | 1966 | 6 | Fort Valley State |
| Moore, Ryan | WR | 71 | 1983 | 4 | Hamilton Hurricanes |
| Moore, Tavoy | RB, KR | 15 | 2013 | 5 | Central Washington |
| Moore, Terrence | DT | 96 | 2012-14 | 11 | Nebraska |
| Moors, Mark | C. G | 51 | 1989 | 10 | Acadia |
| Moran, Tom | LB | 70 | 1961 | 10 | Brantford Redskins |
| Moreno, Zeke | MLB | 16 | 2007-08 | 28 | USC |
| Morgan, Dwayne | T | 60 | 1996 | 14 | Clemson |
| Moroz, Mark | G | 65 | 2005 | l | Wake Forest |
| Morreale, Mike | SB | 18 | 1997-01, 04-06 | 144 | McMaster |
| Morris, Gary | SB | 86 | 1994 | 1 | Norfolk State |
| Morris, Jamie | RB | 24 | 1991 | 12 | Michigan |
| Morris, Lee | WR | 71 | 1990 | 2 | Oklahoma |
| Mosca, Angelo | DT | 68 | 1958-59, 62-72 | 187 | Wyoming, Notre Dame |
| Mossman, David | DB | 22 | 1990 | 2 | Hawaii |
| Motton, John | LB | 42 | 1991-94 | 65 | Akron |
| Moulton, Tom | DE | 73 | 1960-61 | 8 | Detroit Mercy |
| Mraz, Mark | DE | 72 | 1991-92 | 13 | Utah State |
| Muller, Jim | DE | 69 | 1980-83 | 47 | Queen's |
| Mullinder, Luc | DE | 90 | 2011 | 11 | Michigan State |
| Munford, Chris | DB | 22 | 1989 | 7 | Simon Fraser |
| Murillo, Armando | CB | 6 | 2012 | 11 | Nebraska |
| Murphy, Montez | DE | 98 | 2009 | 8 | Baylor |



| NAME | POS | NO | YEARS | GP | COLLEGE |
|----------------------|--------|--------|---------------|------|---------------------------|
| Murray, Derico | LB | 0 | 2013-16 | 50 | Kent State |
| Murray, Walter | WR | 83 | 1990 | 2 | Hawaii |
| Mutobola, Harold | DB | 19 | 2013 | 2 | Western |
| Muzika, Warren | LB | 47 | 1999-03 | 75 | Saskatchewan |
| Muzyka, Alex | OG | 42. 65 | 1950-55 | 40 | Hamilton Tigers (Jr.) |
| Myddleton, Steve | OL | 58 | 2014 | 6 | St. Francis Xavier |
| Myers, Mark | K | 16 | 2006 | 3 | Florida Atlantic |
| Nagurski, Bronco Jr. | T | 60 | 1959-66 | 102 | Notre Dame |
| Napiorkowski, Mark | DT | 79 | 1986-90 | 73 | UBC |
| Nedd, Jason | DB | 37 | 2007-08 | 23 | Akron |
| Nelms, Mike | DB | 22 | 1977 | 2 | Baylor |
| Nettles, Ray | LB | 57 | 1978 | 16 | Tennessee |
| Neumann, Pete | DE | 74 | 1951-64 | 184 | St. Catherines HS |
| Nevis, Drake | DL | 91 | 2016 | 14 | LSU |
| Newton, Harold (Hal) | E | 70 | 1957 | 9 | Windsor AKO Jr. |
| Nichol, Jeff | LB | 44 | 1994 | 5 | Colgate |
| Nicholson, Adam | WR | 84 | 2010 | 3 | Ottawa |
| Nielsen, Emil | DB | 30 | 1980-81 | 23 | Simon Fraser |
| Nielson, Ken | WR | 17 | 1965 | 2 | Alberta |
| Nikorak, Walt | C | 47 | 1954-56 | 37 | Hamilton Tiger (Jr.) |
| Niven, Chuck | BACK | 82 | 1953 | 1 | |
| Noble, Derek | P/K | 11 | 1987 | 1 | Burlington Jr. |
| Noble, Morris | DB | 28 | 1975 | 7 | Washington State |
| Noel, Dean | FB | 29 | 1995-97 | 40 | Delaware State |
| Nord, Kendrick | QB | 19 | 1997 | 2 | Grambling |
| Norman, Jim | G | 67 | 1956-58 | 7 | No College |
| Norton, Bill | Ī | 57 | 1976 | 4 | Weber State |
| Norwood, Eric | DE | 40 | 2013-15 | 42 | South Carolina |
| Nurse, Richard | SB, WR | 85 | 1990-95 | 101 | Canisius College |
| Nutten, Tom | C | 68 | 1997 | 13 | Western Michigen |
| O'Billovich, Jack | MLB | 25 | 1967 | 1 | Oregon State |
| O'Brian, Mike | K | 81 | 2002 | 1 | Western Ontario |
| O'Brien, John | LB | 44 | 1990 | 3 | York |
| Ochiena, Ed | E | 70 | 1962 | 9 | North York Rangers |
| Odegard, Don | DB | 28 | 1994 | 15 | UNLY |
| Ojuri, Sam | RB | 18 | 2014 | 1 | North Dakota State |
| Olive, Bobby | WR | 88 | 1998 | 16 | Ohio State |
| Oliver, Bobby Jack | Ī | 66 | 1964 | 2 | Baylor |
| Olson. Jake | OL | 50 | 2014-15 | 21 | Central Michigan |
| Omara, Ron | LB | 42 | 2015-16 | 25 | St. Francis Xavier |
| O'Neal, Calvin | LB | 44 | 1979 | 1 | Michigan |
| O'Neal, Jesse | DL | 79 | 1979 | 8 | Grambling |
| O'Neill, Hugh | K | 13 | 2015 | 8 | Alberta |
| O'Neill, Tim | OL | 55 | 2012-15 | 72 | Calgary |
| Oneschuk, Steve | OLB | 81 | 1955-60 | 60 | Toronto |
| Orange, Doyle | RB | 32 | 1977-78 | 8 | Southern Mississippi |
| Oriard, Mike | OT | 64 | 1974 | 6 | Notre Dame |
| Ortiz, Sean | DT. LS | 91 | 2011 | 4 | British Columbia |
| Osbaldiston, Paul | K | 3 | 1986-03 | 296 | Richmond Raiders Jr. |
| O'Shea, Mike | LB | 59 | 1993-95, 2000 | 66 | Guelph |
| Overton, Bill | DB | 71 | 1969 | 3 | Wake Forest |
| Owens, Chad | WR | 2 | 2016 | 12 | Hawaii |
| Pace, Jim | RB | 30 | 1963 | 5 | Michigan |
| Page, Gleshawn | DB | 24 | 2015 | 4 | Boise State |
| Page, Ted | DB | 15 | 1965-70 | 83 | Compton J.C. (California) |
| r ugo, rou | טט | 10 | 1000-10 | - 00 | compton c.c. (dumorma) |
| | | | | | |



| NAME | POS | NO | YEARS | GP | COLLEGE |
|-----------------------|----------|----------|--------------|--------|--------------------------------|
| Palango, Ernie | DB | 33 | 1975 | 12 | Sheriden College |
| Palardy, Justin | P | 75 | 2010 | 5 | St. Mary's |
| Palma, Paul | T | 69 | 1983-84 | 26 | Concordia |
| Palmer, Bill | LB | 78 | 1978 | 5 | Bowling Green |
| Palmer, Bo | RB | 34 | 2014 | 1 | Simon Fraser |
| Palmer, Paul | DB | 23 | 1960-61 | 26 | Michigan |
| Papai, Jim | G | 51 | 1972 | 11 | North Carolina |
| Paquette, Don | G, DE | 52 | 1958-60 | 24 | Niagara-On-The-Lake HS |
| Parker, Arnold | DB | 27 | 2006 | 9 | Utah |
| Parker, Carl | WR | 86 | 1990 | 2 | Vanderbilt |
| Parker, Ervin | LB | | 1987 | 1 | South Carolina State |
| Parker, Eurosius | CB | 21 | 1999 | 8 | Jacksonville State |
| Parker, Kerry | CB | 14 | 1987 | 8 | Grambling |
| Parker, Steve | DE | 60 | 1981-82 | 6 | Illinois |
| Parks, Terrence | DB | 31 | 2013 | 2 | Florida State |
| Pate, Tom | LB | 72 | 1975 | 12 | Nebraska |
| Paterra, Herb | LB | 23 | 1965-68 | 26 | Michigan State |
| Paterson, Gord | TE | 34 | 1979-81 | 21 | Manitoba |
| Patrick, Greg | LB | 36 | 1994-95 | 5 | Brown |
| Patrick, James | DB | 13 | 2013 | 3 | Stillman College |
| Patrick, Terrence | DE | 94 | 2008 | 17 | Mercyhurst College |
| Patterson, Darrell | LB | 78 | 1988-90 | 29 | Texas Christian |
| Patterson, Hal | WR | 77 | 1961-67 | 68 | Kansas |
| Patterson, Roosevelt | Ţ | 67 | 1996 | 8 | Alabama |
| Paul, Lerou | DB | 27 | 1980-82 | 45 | Texas Southern |
| Pavlovic, Robert | FB | 49 | 2008-09 | 34 | South Carolina |
| Payne, Dan | OL | 62 | 1992 | 8 | Purdue/Simon Fraser |
| Peach, Greg | DE | 90 | 2012-13 | 16 | Eastern Washington |
| Peels, Derrek | RB | | 1985 | 3 | Santa Monica JC |
| Pegg. Dave | K | 29 | 1977 | 4 | Windsor |
| Pequese, Brandon | DE | 95 | 2012 | 5 | Hampton |
| Perdoni, Renzo (Rock) | DT | 61 | 1971 | 7 | Georgia Tech |
| Perea, Tony | LB | 42 | 1975 | 5 | Texas - El Paso |
| Perez, Greg | DB | 22 | 1971 | 6 | Miami (FL) |
| Perkins, Bruce | RB | 32 | 1993-94 | 18 | Arizona State |
| Perko. Tom | LB | 43 | 1977-78 | 6 | Pittsburah |
| Perrelli, Mark | OT | 60 | 1977 | i | Oklahoma State |
| Perri, Joe | PK | 21 | 1976 | 3 | Concordia |
| Peterson, DeVonte | DE | 94 | 2004-06 | 36 | Calawba |
| Peterson, Kamau | WR | 8 | 2005-06 | 28 | New Hampshire |
| Petterson, Leif | SB | 71 | 1978-81 | 62 | Utterbein |
| Petz. Mat | DE. LB | 55 | 2004-05 | 27 | Wake Forest |
| Philbrick, Mike | DT | 99 | 1994-01 | 136 | Carleton |
| Philbrick, Wayne | OL | 46 | 1971 | 2 | St. Catharines Rams Jr. |
| Phillips, Emmerson | DB | 24 | 2003 | 6 | Boston College |
| Phillips, Jason | SB | 2 | 1996 | 18 | Houston |
| Phillips, Jey | DB | 32 | 1996 | 3 | Arizona |
| Piercy, Jeff | FB | 34 | 2007-08 | 26 | Saskatchewan |
| Pikula, Joe | Ī | 65 | 1963-64 | 27 | St. John's College |
| Pilon, Marc | DL | 67 | 2006 | 5 | Suracuse |
| Pitts, Montavis | DE DB | 2 | 2007 | 1 | Jacksonville State |
| | WR | 22 | 1976 | 5 | Tulsa |
| Platt, Len | | 33 | 2013-16 | 66 | Tuisa Laval |
| Plesius, Fréderic | LB | | | | |
| Plummer, Chad | WR LB | 83 75 | 2003 1979 | 9 5 | Cincinnati Washington State |



| NAME | POS | NO | YEARS | GP | COLLEGE |
|--------------------------|----------|----|--------------|----------------|-------------------------|
| NAME Pointer, Quinton | DB | 29 | 2016 | <u>ur</u> 7 | UNLV |
| Porras, Tom | OB | 8 | 1985-88 | 59 | Washington |
| Porter, Daniel | RB | 23 | 2011 | 1 | Lousianna Tech |
| Porter, Lewis | DB | 24 | 1971-78 | 97 | Southern |
| Porter, Quinton | OB | 12 | 2008-12 | 89 | Boston College |
| Postler, Willie | C Āp | 56 | 1974 | 16 | Montana |
| Powell, Darius | DL | 97 | 2011 | 10 | Fayetteville State |
| Powell, Jamal | JL T | 50 | 2006 | 6 | Texas Christian |
| , | LB | | 2004 | 1 | Tuskeaee |
| Powell, Kelvin | | 56 | | 1 | Truman State |
| Powell, Steve | RB CB | 32 | 1980 1999 | 7 | |
| Prater, Shino | | 25 | | 76 | Penn State |
| Price, Mitchell | DT | 65 | 1983-87,91 | | Livingston |
| Priestner, John | LB | 36 | 1980-85 | 80 | Western Ontario |
| Prime, Carl-Olivier | LB | 46 | 2013-16 | 62 | Wagner Nooth Balanta |
| Prinsen, Tim | OL | 62 | 1997-99 | 36 | North Dakota |
| Printers, Casey | QB | l | 2007-08 | 23 | Florida A&M |
| Pronyk, Dan | RB | 35 | 1998-99 | 17 | McGill |
| Ptaszek, Stefan | WR | 88 | 1996 | 5 | Wilfrid Laurier |
| Purves, Dave | SB | 15 | 1982 | 14 | Simon Fraser |
| Quayle, Frank | RB | 19 | 1971 | 2 | Virginia |
| Quehl, Dave | WR | 24 | 1978 | 5 | Holy Cross |
| Quiney, Colin | G, T | 65 | 1997 | 13 | Grand Valley State |
| Quinlan, Bill | C, MLB | 78 | 1954 | 14 | Michigan State |
| Quinn, Vemell | LB | 45 | 1988 | 6 | Weber State |
| Quinnie, Willie | WR | 85 | 2006 | 8 | Alabama-Birminham |
| Radlein, Julian | FB | 33 | 2003-07 | 84 | UBC |
| Radzick, Walt | DT | 56 | 1965 | 6 | Toronto |
| Ragazzo, Vito | WR | 70 | 1953-54 | 27 | William & Mary |
| Ralph, Brock | WR | 80 | 2005-07 | 37 | Wyoming |
| Ramey, James | DE | 68 | 1980-82 | 26 | Kentucky |
| Ramsay, Brian | OL | 57 | 2010 | 13 | New Mexico |
| Ramsey, Ray | WR, DB | 71 | 1954-55 | 20 | Bradley |
| Randall, Greg | Ţ | 68 | 2006 | 9 | Michigan State |
| Ranek, Josh | RB | 9 | 2006 | 10 | South Dakota State |
| Rankin, Chris | WR | 86 | 2004 | 1 | McMaster |
| Ray, Craig | DB | 42 | 2012 | 7 | Indianapolis |
| Ray, Ron | Ţ | 66 | 1960-63 | 41 | Howard Payne |
| Raymond, Keon | LB | 11 | 2016 | 2 | Middle Tennessee |
| Raynock, Chase | Ţ | 62 | 2003 | 14 | Montana |
| Redell, Bill | QB. DB | 12 | 1967-68 | 28 | Occidental College |
| Redl, Doug | C | 67 | 1980, 82 | 20 | Saskatchewan |
| Reed, Taylor | LB | 44 | 2014-15 | 33 | Southern Methodist |
| Reid, Jermaine | DT, DE | 99 | 2007-09 | 43 | Akron |
| Reid, Jim | FB | 21 | 1979 | 8 | Wilfrid Laurier |
| Reid, John | C | 48 | 1968-71 | 56 | Tulsa |
| Reid, Lamont | DB | 27 | 2009 | 8 | North Garolina State |
| Reid, Tim | HB | 24 | 1962 | 10 | Toronto |
| Reinders, Joel | OL | 65 | 2013-14 | 17 | Waterloo |
| Rempel, Chad | WR | 81 | 2008 | 10 | Saskatchewan |
| Rempel, Jordan | OL | 61 | 2008-09 | 14 | Saskatchewan |
| Revenberg, Brandon | OL | 57 | 2016 | 18 | Grand Valley State |
| Reynard, Greg | DE | 74 | 1990 | 4 | Western Montana |
| Reynolds, Billy | НВ | 88 | 1959 | 8 | Pittsburgh |
| Reynolds, Jim | LB, E | 29 | 1965-67 | 26 | Hillsdale College |
| Rhinelander, Ed | E | 70 | 1962 | 1 | |
| | | | | | |



| NAME | POS | NO | YEARS | GP | COLLEGE |
|---|--------------|--------|-------------|--------|--------------------------|
| Rhoades, Elton | DB | 14 | 1995 | l | Central State (OK) |
| Ribbins, Peter | DB, WR | 73 | 1973 | 4 | Ottawa |
| Richardson, Bob (a) | DB | 23 | 1967-68 | 24 | UCLA |
| Richardson, Bob (b) | T, TE | 42 | 1972-74 | 44 | Iowa State |
| Richardson, Dave | T | 51 | 1990-97 | 81 | Edmonton Jr. |
| Richardson, Louie | LB. DL | 47 | 2012-13 | 9 | Manitoba |
| Richardson, Louie | DL | 77 | 2016 | 6 | Manitoba |
| Rice, Landon | OL | 69 | 2014-16 | 35 | Manitoba |
| Rileu. Bob | WR. TE | 22 | 1978 | 4 | Etobicoke Argoanuts |
| Riley, Jason | G | 58 | 1984-93 | 152 | UBC |
| Riley, Mike | DT | 69 | 1979 | 10 | Dallhousie |
| Ring, Justin | LB | 36 | 1996-98 | 54 | Simon Fraser |
| Riopelle, Rene | HB | 34 | 1963-64,'66 | 8 | North Bay Tiger-Cats |
| Roberts, C.R. | RB | 30 | 1962 | 2 | USC |
| Roberts, Michael | DB | 27 | 2007-08 | 17 | Ohio State |
| Robertson, Virgil | IR | 36 | 1990-91 | 4 | Nicholls State |
| Robichaud, Matt | LB | 38 | 2001, 04-09 | 95 | Bishop's |
| Robinson, Don | DB | 16 | 1995-96 | 36 | Kentucky |
| Robinson, Frank | LB | 43 | 1986-90 | 79 | Tulane |
| Robinson, Fred (a) | DG | 55 | 1962 | 4 | Washington |
| Robinson, Gary | DE | 64 | 1978 | 12 | Simon Fraser |
| Robinson, Glenn | DE | | 1978-79 | 14 | Oklahoma State |
| , . | | 60 | 2016 | 4 | ukianuma state Toledo |
| Robinson, Jermaine | LB | 29 | | • | |
| Robinson, Junior | DB | 11 | 1986, 90 | 9 1 | Guelph |
| Robinson, Kelvin | QB | 12 | 2001 | | Alabama A&M |
| Robinson, Mike | LB | 33 | 1986-88 | 45 | Utah State |
| Robinson, Ray | DL | 92 | 2004 | 1 | Illinois State |
| Robinson, Rontarius | DB | 18 | 2008 | 18 | Howard |
| Robinson, Theodore (Tex) | OHB | 92 | 1956 | 13 | Temple |
| Robirtis, Rae | C | 52 | 1989-90 | 25 | UBC |
| Rocca, Franco | C | 69 | 1998-99 | 33 | Eastern Michigan |
| Roche, Tom | DB | 34 | 1978 | 2 | Ohio State |
| Rockford, Jim | DB | 6 | 1986-90 | 53 | Oklahoma |
| Rockhill, Carson | OL | 64 | 2014 | 3 | Calgary |
| Rodriguez, Prechae | WR | 85 | 2008-09 | 26 | Auburn |
| Rogel, Fran | FB | 85 | 1958 | 1 | Penn State |
| Rogers, Adam | OL | 68 | 2011 | 1 | Acadia |
| Rogers, Al (Butch) | DB | 14 | 1960-62 | 20 | McMaster |
| Rogers, Jack | OC | 24, 26 | 1950-52 | 29 | Hamilton Wildcat Jr. |
| Rogers, James | DB | 14 | | 3 | Michigan |
| Rogers, Reggie | DT | 75, 90 | 1993-94 | 16 | Washington |
| Rogers, Sam | DB | 31 | 1995-97 | 35 | Texas - El Paso |
| Romano, Al (Butch) | DT | 53 | 1977-78 | 11 | Pittsburgh |
| Romans, Jermaine | DB | 4 | 2002 | 2 | Acadia |
| Rose, Barry | SB | 80 | 1995 | 9 | Wisc-Stevens Point |
| Rose, Donovan | DB | 26 | 1985 | 13 | Hampton State |
| Rose, Robert | DL | 92 | | 11 | Ohio State |
| Rosamonda, Nick | LB | 31 | 2013 | 1 | North Greenville |
| Rosenbach, Timm | OB | 2 | 1994 | 11 | Washington State |
| Ross, Don | WR | 70 | 1980 | 10 | Acadia |
| Rotella, Jamie | LB | 39 | 1973-74 | 23 | Tennessee |
| Rottier, Simeon | OL | 65 | 2009-11 | 54 | Alberta |
| HULLIEL, DIIIIEUII | | 23 | 2005 | 9 | Tulane |
| Roundtron Mahanaa | | | | | |
| Roundtree, Alphonso Roundtree, Andre | CB De. LB | 67 | 1977 | 11 | lowa State |



| NAME | DOC | NO | VEADO | GP | COLLEGE |
|-------------------------------|-----------|----------|------------------|---------|-----------------------|
| | POS CB | NO 26 | YEARS 1991-94 | 48 | Houston State |
| Royal, Rickey Rozanta, Tom | QB | 20 19 | 1980 | 40 7 | William & Mary |
| Rozier, Bob | DE | 53 | 1980 | 10 | Berkeley |
| | OB | 12 | 1998 | 2 | Tulsa |
| Rubley, T.J. Ruffin, Aaron | DB DB | 32 | 1997 | 9 | Nicholls State |
| | | | | | |
| Ruish, Fred | FB DL | 82 77 | 1953 | 2 38 | Stamford |
| Rumolo, Joe | | | 1997-98, 03 | | Akron |
| Ruoff, Bernie | K RB | 10 | 1980-87 | 114 | Syracuse |
| Rush, Tyrone | | 26 | 1996 | 3 | Northern Alabama |
| Rutley, Brandon | RB | 20 | 2012 | 5 | San Jose State |
| Rwabukamba, Chris | DB | 32 | 2011-12 | 20 | Duke North Dolote |
| Rysavy, Dallas | DB | 19 | 1996 | 3 | North Dakota |
| Sadeghian, Andre | FB | 33 | 2008-09 | 16 | McMaster |
| Salazar, Floyd | DB | 7 | 1990 | 15 | McGill |
| Salter, Steven | OL | 66 | 2001 | 3 | Ottawa |
| Saltz, Lee | QB | 00 | 1993 | 1 | Temple |
| Samples, Mike | DT/DE | 62 | 1974-77 | 60 | Drake |
| Sampson, Darryl | DB | 33 | 1996 | 9 | York |
| Sampson, Lee | E | 29 | 1965 | 1 | New Mexico State |
| Sanchez, Eros | QB | 14 | 1993 | 14 | Virginia Tech |
| Sanders, Antoine | DB | 27 | 2005 | 7 | Utah |
| Sanders, Danny | QB | 16 | 1979 | 1 | Carson-Newman |
| Sanderson, Dale | C, G | 56 | 1985-97 | 174 | Tennessee |
| Sankey, Ben | QB | 12 | 2004 | 18 | Wake Forest |
| Santucci, Angelo | RB | 23 | 1975-76 | 32 | St. Mary's |
| Santucci, Pat | G, T | 46 | 1950 | 6 | Montreal Navy |
| Sardo, Joe | WR | 72 | 1958-59 | 16 | Hamilton Tigercats B |
| Sartin, Martin | RB | 27 | 1988 | 9 | Long Beach State |
| Sauls, Mac | DB | 20 | 1970 | 5 | Texas State |
| Saunders, Mike | RB | 32 | 1996 | 6 | lowa |
| Saunders, Troy | CB | 6 | 2001-04 | 52 | Florida St. |
| Sauve, David | DT | 88 | 1982-88 | 92 | Harvard |
| Savoy, Steve | WR | 86 | 2005 | 1 | Utah |
| Sazio, Gerry | ILB | 64 | 1955 | 11 | William & Mary |
| Sazio, Ralph | T, DT | 45 | 1950-53 | 25 | William & Mary |
| Schaefer, Don | FB | 87 | 1959 | 1 | Notre Dame |
| Schapansky, Glen | DL | 56 | 1971 | 4 | Weston Wildcats (Jr.) |
| Scheuerman, Ross | RB | 36 | 2016 | 3 | Lafayette |
| Schimdt, Steve | TE | 81 | 2010 | 9 | San Diego State |
| Schmidin, Paul | DL | 70 | 1970 | 11 | Ohio State |
| Schmidt, Blaine | C, G | 66 | 1995-97 | 54 | Guelph |
| Schnellenberger, Howie | E | 70 | 1956 | 7 | Kentucky |
| Scholz, Ralph | G, DT | 67 | 1984-90 | 82 | Cornell |
| Schramayr, Ernie | FB | 34 | 1989-92 | 47 | Purdue |
| Schreider, Gary | LB, RB, K | 12 | 1962 | 5 | Queen's |
| Scoccia, Sam | G, T | 35 | 1951 | 3 | Montreal Int |
| Scolnik, Glenn | WR | 27 | 1976 | 4 | Indiana |
| Scott, George | DB | 53 | 1960-62 | 20 | Miami (Ohio) |
| Scott, Johnny | DT | 72 | 2003-04 | 29 | No College |
| Scott, Kevin | LS | 54 | 2011-13 | 35 | Queens |
| Scott, Mark | LB | 34 | 1993 | 53 | Virginia Tech. |
| Scott, Sam | DL | 92 | 2013-15 | 11 | West Chester |
| Scott, Vince | MG, G | 33, 53 | 1950-62 | 158 | Notre Dame |
| Scott, Wilbert | LB | 58 | 1968 | 13 | Indiana |
| Scullion, Art | DE, G | 42 | 1955 | 10 | Toronto Balmy Beach |
| | | | | | |



| NAME | POS | NO | YEARS | GP | COLLEGE |
|--------------------|--------------|----------|----------------|-----|-----------------------------|
| Sears, Johnny | DB | 3 | 2015-16 | 8 | Eastern Michigan |
| Segin, Dana | K | 5 | 2002 | 2 | St. Mary's |
| Segovia, Gonzalo | DL | 92 | 2004 | l | Eastern Illinois |
| Sellers, Dan | DE | 37 | 1990 | 12 | Cincinnati |
| Seman, Bill | G | 52 | 1967 | 5 | Northeastern Missouri State |
| Sermons, Brandon | DB | 19 | 2016 | 7 | UCLA |
| Setta, Nick | K | 13 | 2007-09 | 53 | Notre Dame |
| Settles, Tawambi | LB | 21 | 2004 | 6 | Duke |
| Shannon, Carver | НВ | 20 | 1961 | 4 | Southern Illinois |
| Shaw, David | DB | 37 | 1975-82 | 104 | Prairie View A&M |
| Shaw, Gary | DB | 17 | 1977 | 14 | Brigham Young |
| Shaw, Rick | DB | 17 | 1972 | 14 | Arizona State |
| Shaw, Trevor | SB | 86 | 1998-03 | 90 | Weber State |
| Shaw, Waune | DB | 59 | 2004-07 | 55 | Kent State |
| Shelling, Chris | DB. LB | 30 | 1998-03 | 82 | Auburn |
| Shepherd, Johnny | RB | 19 | 1983-86 | 30 | Livingston |
| Sheridan, Paul | G | 55 | 1977 | 1 | York |
| Shields, Lance | u CB | 28 | 1977 | 64 | Drake |
| Shinn, Joe | OE. DE | 52 | 1951-52 | 19 | Tulane |
| Shipman, Ray | UE, DE LB | 52 42 | 2013 | 2 | Central Florida |
| Shivers, Jason | DB | 2 | 2010-11 | 26 | Arizona State |
| | T Du | | | | |
| Shorts, Peter | - | 64 | 1997 | 8 | Illinois State |
| Shuman, Tom | QB | 11 | 1976-78 | 31 | Penn State |
| Siganos, Mike | DB | 31 | 1978 | 7 | Kentucky |
| Simmons, Brian | OL | 59 | 2011-16 | 72 | Oklahoma |
| Simmons, Charlie | WR | 88 | 1997 | 1 | Georgia Tech |
| Simmons, Dwayne | LB | 57 | 1992 | 6 | Georgia |
| Simmons, Jason | DT | 96 | 1994 | 6 | Ohio State |
| Simmons, King | DB | 13 | 1988 | l | Texas Tech |
| Simon, Wilfred | DL | 60 | 1982 | l | Tulane |
| Simpson, Jackie | DB, RB | 21 | 1964 | 13 | Florida |
| Sims, Rudy | DE | 65 | 1978 | 3 | Florida A&M |
| Sinkfield, Terrell | WR | 14 | 2014-15 | 27 | Northern Iowa |
| Siskowici, Cameron | LB | 40 | 2008 | 6 | Illinois State |
| Siuciak, Ed | LB | 31 | 1976 | 2 | St. Mary's |
| Skillman, Rod | DE | 59 | 1984-90 | 92 | Missouri |
| Skolrood, Lawrie | TE | 77 | 1975-79 | 62 | North Dakota |
| Skopelianos, Chris | DB | 33 | 1976 | 5 | Western Ontario |
| Slack, Reggie | QB | 8 | 1994, 03 | 10 | Auburn |
| Slade, Lamar | WR | 85 | 2004 | 5 | Pittsburgh |
| Small, Jessie | DE | 97 | 1995-96 | 26 | Eastern Kentucky |
| Smith, Adrion | CB | 14 | 1994 | 14 | South West Missouri |
| Smith, Albert | DL | 92 | 2010-11 | 11 | Northwestern State (LA) |
| Smith, Allen | RB | 22 | 1968 | 14 | Fort Valley State |
| Smith, Ashaundai | WR | 86 | 1997 | 15 | Kansas |
| Smith, Bo | DB | 37 | 2009-12 | 56 | Weber State |
| Smith, Bruce | DT | 61 | 1972-73 | 28 | Colorado |
| Smith, Donald | CB | 19 | 2000 | 9 | Liberty |
| Smith, Doug | НВ | 22 | 1950 | 2 | Liberty |
| Smith, Eddie | QB | 7 | 1979 | 16 | Michigan State |
| Smith, Herman | DE | 90 | 1994 | 3 | Portland State |
| Smith, Hugh | WR | 4 | 2005 | 8 | South Florida |
| Smith, Jacquies | WK DE | 92 | 2012 | 2 | South Florida Missouri |
| | | 92 34 | | 91 | |
| Smith, Jarrett | RB | | 1998-03 | | Waterloo |
| Smith, Kerry | WR | 70 | 1977-79, 81-82 | 52 | Scanborough Rams Jr. |



| NAME | POS | NO | YEARS | GP | COLLEGE |
|--------------------------|--------|--------|----------------|-----|-------------------------|
| Smith, Mario | DB, LB | 25 | 1998-99 | 4 | Kansas State |
| Smith, Shawn | LB | 95 | 1995 | 9 | San Diego State |
| Smith, Tre | RB | 32 | 2008-09 | 15 | Auburn |
| Smith, Wayne (a) | DE | 77 | 1980 | 7 | Halifax Buccaneers Srs. |
| Smith, Wayne (b) | G | 59 | 2004-06, 11 | 67 | Appalachian State |
| Smith, Will | LB | 37 | 2016 | 11 | Texas Tech |
| Soberdash, Don | FB | 16 | 1960 | 7 | Georgia |
| Songin, Ed (Butch) | QB | 95 | 1953-54 | 23 | Boston College |
| Sorrell, Henry | LB | 74 | 1969-70 | 28 | Tennessee-Chatanooga |
| Spanic, Obie | DT | 94, 96 | 1997-98 | 21 | Weber State |
| Spencer, Marcus | DB | 41 | 2002-04 | 43 | Alabama |
| Spotwood, Quinton | WR | 80 | 2002 | 2 | Syracuse |
| St. Germain, Val | G, T | 57 | 1994-98 | 76 | McGill |
| St. John, Jude | Ţ | 61 | 1995-97 | 44 | Western Ontario |
| Stala, Dave | SB | 88 | 2009-13 | 86 | St. Mary's |
| Stanberry, Keith | DB | 13 | 1987 | l | Oklahoma |
| Stanley, Ken | E | 79 | 1954-55 | 15 | McMaster |
| Stapler, Steve | WR | 80 | 1981-82, 84-88 | 101 | San Diego State |
| Starling, Kendrick | WR | 81 | 2007 | 3 | San Jose State |
| Starr, Bill | 0E | 73 | 1970 | 4 | Hofstra |
| Steele, Eddie | DL | 98 | 2010-12 | 31 | Manitoba |
| Steinauer, Orlando | CB. DB | 22 | 1997-00 | 51 | Western Washington |
| Steiner, Bob | DT DT | 62 | 1966-71 | 70 | Hamilton Hurricanes Jr. |
| Stephen, Courtney | DB | 22 | 2013-16 | 60 | Northern Illinois |
| Stephenson, Daryl | RB | 24 | 2011-12 | 27 | Windsor |
| Stephenson, Grant | LB | 39 | 1976 | 1 | St. Mary's |
| Sternberg, Gerry | RB, F | 33 | 1971-72 | 22 | Toronto |
| Stevens, Kule | RB | 20 | 1982 | 5 | Washington |
| Stewart, Brandon | DB | 9 | 2014-15 | 36 | Eastern Arizona J.C. |
| Stewart, Gordon | DT | 57 | 1976 | 1 | Boise State |
| Stewart, Jack | RB | 66 | 1950-52 | 34 | |
| Stewart, Tony | RB | 21 | 1996 | 7 | lowa |
| Stipe, Dave | DB | 31, 45 | 2005 | 3 | Bishop's |
| Storeu, Bob | DB. RB | 73 | 1967-68 | 28 | Tulsa |
| Stover, Stewart (Smokey) | DB | 25 | 1967 | 10 | Louisiana - Monroe |
| Strayhom, Les | RB | 16 | 1975-76 | 6 | East Carolina |
| Streeter, Mark | DB | 20 | 1983-87 | 62 | Arizona |
| Strofolino, Mike | LB | 65 | 1969-70 | 10 | Villanova |
| Stubblefield, Taylor | WR | 83 | 2005 | 3 | Purdue |
| Sullivan, Mark | DL | 67 | 1979 | 1 | Ohio State |
| Suminski, Dave | G | 64 | 1957-60 | 53 | Wisconsin |
| Summer, Derrick | DL | 97 | 2012 | 2 | Toledo |
| Sunter, lan | K | 36 | 1972-75 | 60 | Burlington Braves Jr. |
| Suter, Steve | WR | 80 | 2005 | 2 | Maryland |
| Sutherin, Don | DB, K | 22 | 1958, 60-66 | 86 | Ohio State |
| Sutton, Mickey | DB | 27 | 1983 | 1 | Montana |
| Sweet, Don | K | 11 | 1985 | 2 | Washington State |
| Swoopes, Patrick | DL | 69 | 1988 | 4 | Mississippi State |
| Szpytma, Ed | DE | 57 | 1981 | 1 | McMaster |
| Tack, Chuck | P | 35 | 2005 | 1 | Nebraska |
| Tafralis, Adam | QB | 4, 17 | 2008-10 | 39 | San Jose State |
| Taplin, Greg | DE | 90 | 2005 | 7 | Michigan State |
| Tasker, Luke | WR | 17 | 2013-16 | 46 | Cornell |
| Taylor, Blake | FB | 85 | 1951-52 | 22 | Western Ontario |
| Taylor, Bobby | WR | 24 | 1971 | 6 | Calgary Jr. |
| | | | | | |



| NAME | POS | NO | YEARS | GP | COLLEGE |
|---------------------|------------|----------|---------------------|----|---------------------------|
| Taylor, Drew | DE | 60 | 1980 | 16 | San Jose State |
| Taylor, Jim | C | 44 | 1959-60 | 28 | Baylor |
| Taylor, Simon | Ī | 69 | 1995-96 | 5 | Concordia |
| Thigpen, Maruc | RB | 8 | 2010-11 | 35 | Indiana |
| Thomas, Albert | CB | 8 | 1990 | 5 | Tennesee State |
| Thomas, Carlos | DB | 4 | 2011-12 | 21 | South Carolina |
| Thomas, Charles | I | 65 | 2008 | 15 | Troy State |
| Thomas, Dave | LB | 52 | 2003 | 11 | Eastern Illinois |
| Thomas, Donnie | LB | 43 | 1977 | 5 | Indiana |
| Thomas, Isaac (Ike) | DB | 3 | 1978-79 | 15 | Illinois |
| Thomas, Joe | WR | J | 1987 | 1 | Mississippi Valley State |
| | RB | 33 | | 7 | Wyoming |
| Thomas, Markus | | | 1997 | 25 | |
| Thomas, Ray | SB | 85, 89 | 2003-04 | | Wake Forest |
| Thompson, Bobby | Ţ | 62 | 1984 | 6 | Kansas State |
| Thompson, Chris | DB | 24 | 2008-09 | 36 | Nicholls State |
| Thompson, Durfey | LB | 42 | 1976 | 1 | Prairie View |
| Thompson, Lance | LB, TE | 50 | 1985 | 4 | Carleton |
| Thompson, Larry | WR | 88 | 1995 | 12 | Solano Comm. Col. |
| Thornton, Burt | WR | 11 | 1996-97 | 23 | Purdue |
| Thornton, Willie | WR | 18 | 2010 | 1 | Texas A&M - Commerce |
| Thurmond, Brandon | DE | 90 | 2014 | l | Arkansas-Pine Bluff |
| Tidmore, Sam | DE | 71 | 1964 | 1 | Ohio State |
| Tiggle, Calvin | LB | 73 | 1996-1999 | 61 | Georgia Tech |
| Tiller, Tony | DB | 24 | 2007 | 10 | East Tennessee State |
| Timmis, Mercer | RB | 27 | 2016 | 9 | Calgary |
| Timothee, Kevin | DB | 43 | 2006 | 3 | Florida Int. |
| Tipton, Dave | DT | 58 | 1977-78 | 4 | Western Illinois |
| Tisdale, Geoff | DB | 3, 9, 24 | 2008-10, 2012, 2016 | 63 | Pittsburgh State |
| Toliver, Terrence | WR | 80 | 2015-16 | 26 | LSU |
| Tomlinson, Larry | E | 75 | 1966 | l | Nebraska |
| Tommy, Jed | FB | 35 | 1986-89 | 54 | Guelph |
| Toms, Don | НВ | 70,74 | 1950 | 8 | None |
| Toohy, Ralph | WR, DE | 77 | 1953-58 | 87 | Loyola High School (Mont) |
| Torrance, Bob | QB | 19 | 1993 | 11 | Calgary |
| Toth, Zollie | F | 84 | 1956 | 2 | Louisiana State |
| Tounkara, Ibrahim | WR | 80 | 2003-04 | 30 | Ottawa |
| Tracy, Adrian | DL | 5 | 2015-16 | 6 | William & Mary |
| Treflin, Jeff | DB | 21 | 1987 | 4 | McMaster |
| Trimarki, Mickey | QB | 94 | 1958 | 1 | West Virginia |
| Tripp, Kiante | DL | 47 | 2014 | 1 | Georgia |
| Truant, Ray | DB. WR | 87 | 1953-57 | 66 | Western Ontario |
| Truelove, Tonu | RB | 24 | 1989 | 6 | Livingston |
| Trumble, Lance | LB, FB | 30 | 1990-93 | 24 | McMaster |
| Tufford, Garu | WR | 15 | 1977 | 11 | Saskatoon Hilltops (Jr.) |
| Turek, Ed | RB. DB | 39 | 1967-71 | 68 | Wilfrid Laurier |
| Turenne, Woodny | DB | 19 | 2011 | 2 | Louisville |
| Turner, Charlie | Ī | 67 | 1967-68, 70 | 26 | Ohio |
| Turner, Clem | HB | 32 | 1967 | 3 | Cincinnati |
| Turner, Derrick | OL | 69 | 2002 | 4 | Florida A&M |
| Tyler, Scott | DB | 15 | 1964 | 2 | Miami (Ohio) |
| Tyms, Brian | WR | 82 | 2016 | 1 | Florida A&M |
| Underwood, P.W. | OL | 60 | 1957-58 | 24 | Southern Mississippi |
| Underwood, Tiquan | WR | 1 | 2015-16 | 17 | Rutgers |
| Uren, Matt | WR | 86 | 2016 | 1 | Western |
| Urias, Jerry | VV n DB | 37 | 2000 | 8 | Temole |
| णावर, ग्रह्मापु | טט | 31 | 5000 | U | Temple |



| | ••• | | | | |
|-----------------------------|----------|-------------|-----------------|---------|--------------------------|
| NAME | POS | NO | YEARS | GP | COLLEGE |
| Ursic, Eric | QB | 10 | 1995 | 2 | Western Ontario |
| Valiquette, Earl | DT, G | 32 | 1951-52 | 24 | 011-1 |
| Van Burkleo, Bill | DB, QB | 10 | 1972 | 10 | Oklahoma |
| Van Duyne, Bob | OT | 55 | 1981 | 16 | Idaho |
| Van Geel, Jason | LB | 31 | 1999 | 15 | Waterloo |
| Vaughan, Michael | RB | 24 | 1990 | 1 | Mesa State |
| Vaughn, Cassius | DB | 24 | 2016 | 9 | Mississippi |
| Vaughn, Gerald | DB | 39 | 1997-01 | 68 | Mississippi |
| Vaughn, Terry | WR | 2 | 2006 | 18 | Arizona |
| Veal, Ronald | QB | 9 | 1991 | 7 | Arizona |
| Verbeek, Mark | OL | 54 | 2000-03 | 71 | St. Francis Xavier |
| Versprille, Ed | DB | 24 | 1964 | 2 | Alabama |
| Vetro, Dominic | WR | 27 | 1983-84 | 8 | Wilfrid Laurier |
| Vilunas, John | C, DT | 46 | 1970-71 | 14 | Wes. Tech College |
| Visco, Tony | LB | 92 | 1991 | 6 | Purdue |
| Viti, Dave | E | 70 | 1962-69 | 105 | Boston |
| Waggoner, Hal | RB, S | 65, 80 | 1951-53, 55-57 | 62 | Tulane |
| Walden, Bobby | RB, P | 25 | 1963 | 1 | Georgia |
| Walker, Chevon | RB | 29 | 2012-13 | 21 | Sioux Falls |
| Walker, Demetrios | DE | 92 | 2005-06 | 8 | Tennessee State |
| Walker, Jo Jo | WR | 77 | 2007-08 | 26 | Maryland |
| Walker, Merv | DB | 29 | 1983 | 5 | Lake Shore Bears Jr. |
| Walker, Mike (b) | RB | 22 | 1973-75 | 46 | Kitchener-Waterloo |
| Walker, Mike (c) | DT | 61 | 1982-89 | 108 | Washington State |
| Walker, Scott | WR | 18 | 1992-93 | 8 | Lenior-Rhyme |
| Wall, Milam | RB | 19 | 1961-62 | 8 | North Carolina |
| Wallace, Mark | LB | 44 | 1989 | 5 | Winston-Salem State |
| Waller, Trayvor | DB | 21 | 2003 | 2 | Illinois |
| Walling, Brian | RB | 34 | 1996 | 16 | Acadia |
| Walls, Grea | DE | 98 | 2004 | 1 | South Florida |
| Walters, Harry | LB | 52 | 1979 | 1 | Maruland |
| Walters, Kule | DB | 7 | 1997-03 | 102 | Guelph |
| Walton, Dick (Chuck) | G, T | 52 | 1965-'66 | 28 | lowa State |
| Ward, lan | DE | 51, 78 | 1980 | 5 | Western Ontario |
| Washington, Don | DB | 31 | 2015 | 5 | Ohio State |
| Washington, James (Butchie) | OB | 8 | 2001-02 | 35 | Akron |
| Washington, Sharon | HB | 34 | 1967 | 1 | Northeast Missouri State |
| Waszczuk, Henru | C | 50 | 1975-84 | 156 | Kent State |
| Waszczuk, Mike | LB | 44 | 2001 | 1 | Slippery Rock |
| Waterman, Mark | DB, SB | 8 | 1990-91 | 21 | Snow College |
| Waters, Jake | QB | 15 | 2016 | 3 | Kansas State |
| Watkins, Larry | Ţ | 60 | 1971 | 8 | Western Kentucky |
| Watkins, Ted | WR | 76 | 1967 | 14 | Pacific |
| Watt, Spencer | WR | 89 | 2016 | 18 | Simon Fraser |
| Watton, Ron | C | 44 | 1962 | 14 | Balmy Beach Jrs. |
| Wayne, Clinton | DT | 90 | 2006-08 | 25 | Ohio State |
| Wayte, Billy | DB | 39 | 1965-66 | 28 | Fresno State |
| Weatherbie, Charlie | OB | 9 | 1979-80 | 5 | Oklahoma State |
| Webb, Cloyd | OE AD | 29 | 1965 | 6 | lowa |
| Webb, Dee | DB | 5. 18 | 2011-13 | 30 | Florida |
| , | UB LB | 5, 18 22 | 2011-13 1960 | 3U 7 | Marquette |
| Webster, Jimmy | | | | 8 | • |
| Weir, Robert | DL | 61 | 1990 | | Southern Methodist |
| Wells, Angelo | DE | 60 | 1977-79 | 19 | Morgan State |
| Wells, George | DE | 54 | 1972-73, 78 | 30 | New Mexico State |
| Wells, Matt | LB | 48 | 2016 | 3 | Mississippi State |
| | | | | | |



| NAME | POS | NO | YEARS | GP | COLLEGE |
|----------------------------|----------|--------|-----------------|---------|-----------------------------------|
| Wellseley, Terry | RB | 11 | 1975-76 | 5 | Colorado |
| Wesolowski, Dick | RB | 27 | 1969-72 | 56 | North Carolina |
| West, Bernard | LB | 46 | 1981 | 2 | North Texas State |
| West, Dave (Davey) | НВ | 89 | 1956 | 14 | Tulsa |
| West, Frank | CB | 28 | 1997-00 | 41 | Illinois State |
| West, Marcus | DE | 43 | 2007 | 4 | Memphis |
| Whaleu, Paul | RB | 32 | 1976-78 | 13 | Guelph |
| White, Chuck | WR | 13 | 1978 | 1 | Maryland |
| White, Daryl | G | 55 | 1976 | 3 | Nebraska |
| White, Ernie | RB | 27 | 1960 | 4 | Dayton |
| White, Tonu | LB | 44 | 2005 | 3 | UCLA |
| White, Victor | CB | 19 | 2004 | Ī. | Winston-Salem State |
| Whitehead, Willie | DE | 92 | 1997-98 | 22 | Auburn |
| Wilbur, Eric | P | 11 | 2010 | 13 | Florida |
| Wilburn, Steve | DL | 98 | 1990 | 2 | Illinois State |
| Wilhite, Kenny | CB | 26 | 1997 | 12 | Nebraska |
| Wilkerson, Gary | CB | 20 | 1990-94 | 68 | Penn State |
| Wilkins, David | DE | 93 | 1995 | 00 l | Eastern Kentucku |
| Wilkinson, Ryan | WR WR | 20 | 2001 | 7 | Waterloo |
| | | | | 23 | |
| Williams, Aaron | DT | 93 | 2000-01 | | Indiana Nevedo Base |
| Williams, Al | WR | 83 | 1989 | 3 | Nevada-Reno |
| Williams, Brett | DE | 91 | 1992-93 | 21 | Austin Peay |
| Williams, Chris | WR | 80 | 2011-12 | 33 | New Mexico State |
| Williams, Cody | DB | 15 | 2009 | 1 | Colgate |
| Williams, John (b) | DB | 23 | 1969-74 | 69 | New Mexico Highlands |
| Williams, John (d) | RB | 23 | 2008-09 | 35 | Edinboro |
| Williams, K.D. | LB | 44 | 1997 | 3 | Henderson State |
| Williams, Mike | DB | 28 | 1978 | 3 | Texas A&M |
| Williams, Nord | RB | 30 | 1985 | 3 | York |
| Williams, Renauld | LB | 9 | 2011-12 | 35 | Hofstra |
| Williams, Richie | QB | 17 | 2006-08 | 54 | Appalachian State |
| Williams, Ronald | RB | 24 | 1998-01 | 59 | Clemson |
| Williams, Taly | S | 4 | 1995 | 3 | Waterloo |
| Williams, Shomari | DL | 9 | 2013 | 6 | Queens |
| Willis, Slade | WR | 28 | 1976 | 12 | Drake |
| Wilson, Mike (b) | Ī | 67 | 1976-78 | 42 | Dayton |
| Wilson, O'Neil | WR | 88 | 2008 | 6 | Connecticut |
| Wimbley, Prince | SB | 82 | 1997 | 13 | Alabama |
| Winfield, Earl | WR | 1 | 1987-97 | 140 | North Carolina |
| Wirkowski, Norbert (Nobby) | QB | 90 | 1955-56 | 20 | Miami (Ohio) |
| Wiseman, Todd | DB | 6 | 1991-94 | 72 | Simon Fraser |
| Witkowski, Steve | DE | 60 | 1968 | 2 | Central Missouri |
| Wladichuk, Raymond | DB | 26 | 2010-11 | 16 | Simon Fraser |
| • | | | | | |
| Wojt, Greg | OL De | 66 | 2013-14 1977 | 19 1 | Centreal Michigan Prairie View |
| Wolf, Jim | | 70 00 | | ll | Hamilton Wildcats Jr. |
| Wolkowski, Stan | QB, DB | 72, 95 | 1950-51 | | |
| Wood, Duane | DB | 94 | 1959-60 | 20 | Oklahoma State |
| Woodard, Jonte | Ī | 69 | 2004-08 | 70 | Louisville |
| Woodcock, Pat | WR | 6 | 2008 | 18 | Syracuse |
| Woods, Billy | DB | 20 | 1969 | l | North Texas |
| Woods, Harold | DB | 6 | 1979-82 | 49 | West Virginia |
| Woods, Rashaun | WR | 82 | 2007 | 1 | Oklahoma State |
| Woods, Silas | HB | 20 | 1960 | 1 | Marquette |
| Woodson, Anthony | RB | 18 | 2015-16 | 24 | Calgary |
| Woodson, Sean | DB/LB | 17 | 2000-03 | 62 | Jackson State |



| NAME | POS | NO | YEARS | GP | COLLEGE |
|--------------------|--------|------------|-------------|-----|----------------------|
| Woodward, Rod | DB | 26 | 1978 | 4 | Idaho |
| Woolley, Pete | G | 26, 88, 92 | 1950-53 | 60 | Hamilton Wildcat Jr. |
| Word, Mark | DE | 97 | 2000-01 | 10 | Jacksonville State |
| Works, George | RB | 24 | 1985 | 4 | Northern Michigan |
| Worobec, Elwin | OL | 57 | 1982 | 9 | Utah, Alberta |
| Worobec, Joe | G, T | 65 | 1977 | 14 | Drake |
| Worster, Steve | RB | 30 | 1971 | 3 | Texas |
| Worthington, Tom | DB | 84 | 1951-52 | 6 | Northwestern |
| Woznesensky, Lyall | DT, DE | 76 | 1980 | 16 | Simon Fraser |
| Wright, Donovan | LB | 27 | 1996-97 | 36 | Slippery Rock |
| Wright, Felix | DB | 28 | 1982-84 | 30 | Drake |
| Wright, Terry | CB | 7 | 1991-94 | 54 | Temple |
| Wysocki, Pete | LB | 47 | 1971 | 4 | Eastern Michigan |
| Yeast, Craig | WR | 5 | 2003-06 | 53 | Kentucky |
| Yli-Renko, Karl | OL | 69 | 1985 | 10 | Cincinnati |
| Young, Brett | DB | 7 | 1996 | 12 | Oregon |
| Young, D.J. | OL | 57 | 2014 | I | Michigan State |
| Young, Dick | HB | 26, 63 | 1960 | 3 | Chattanooga |
| Young, Kourtney | CB | 21 | 2003 | 9 | Eastern Illinois |
| Young, Marcell | DB | 37 | 2011-12 | 23 | Jackson State |
| Young, Mark | DB | 18 | 1983-84 | 10 | Morgan State |
| Young, Preston | DB | 28 | 1981 | 16 | Simon Fraser |
| Young, Sam | CB | 23 | 2006 | 10 | Illinois State |
| Younger, Jermaine | DL, LB | 50 | 1996-97 | 18 | Utah State |
| Zachary, Ken | RB | 21 | 1986-88 | 14 | Oklahoma State |
| Zajdel, John | LB | 35 | 1990-92 | 43 | Simon Fraser |
| Zambiasi, Ben | LB | 31 | 1978-87 | 142 | Georgia |
| Zarek, George | G | 32 | 1950 | 4 | |
| Zatylny, Wally | WR | 21 | 1988-92, 94 | 105 | Bishop's |
| Zemaitis, Alan | DB | 22 | 2008 | 1 | Penn State |
| Zemaitis, Saul | RB | 32 | 1971 | 14 | North Carolina |
| Zizakovic, Lubo | DT | 98 | 1992-93 | 24 | Maryland |
| Zubedi, Farwan | WR | 19 | 2003 | l | Washington State |
| Zuger, Joe | QB, P | 9 | 1962-71 | 124 | Arizona State |
| | | | | | |



TIGER-CATS Tim Hortons

@TICATS

HAMILTONTIGERCATS

HAMILTON TIGERCATS

TICATS.CA