

2019 Media Guide & Record Book



2018 Northwest League Champions

Eugene Emeralds

Northwest League of Profesional Baseball



The Northwest League has now completed its 6th season since its inception in 1955. Including its pre-

decessor leagues, the NWL has existed since 1901. Because major-league base-ball did not arrive on the west coast until the late 1950's, minor-league baseball prospered in the Northwest. Cities like Tacoma played the same role Eugene, Salem-Keizer, and Spokane do today.

Portland was the first champion of the Pacific Northwest league which was in existence in 1901-02. Butte won the first championship in the Pacific National League which operated in 1903-04. The Northwestern League then came into play and lasted until 1918. Vancouver won five championships with Seattle getting four during this time. Everett shared the first crown with Vancouver while Aberdeen won the 1907 title outright. Spokane was the league champ in 1910 and 1916.

The Pacific Coast International League followed from 1919-22 before a 15-year drought occurred. The Western International League followed in 1937 and lasted until 1954 when it disappeared at a Friday-Saturday meeting and was replaced by the Northwest League on Sunday. Charter members of the present Northwest League include Eugene and Spokane. The predecessor leagues operated under the "Class B" designation while the modern league is called "short-season Class A".

Over the last 50 years the Northwest League has produced some of the best talent ever seen. The following is a list of some of the players that went on to play in the major leagues: Sandy Alomar, Ozzie smith, Tony Gwynn, Mike Piazza, Kevin Appier, Pedro Astacio, Rod Beck, Jose Canseco, Eric Davis, George Foster, Julio Franco, Ken Griffey, Jr., Pedro Guerrero, Dave Henderson, Rickey Henderson, Reggie Jackson, Jeffrey Leonard, Rick Monday, Terry Mulholland, Eduardo Perez, Tim Salmon, Mike Scioscia, Terry Steinbach, Dave Stewart, Rick Sutcliffe, Matt Williams, Mitch Williams, and Trevor Wilson.

Since its creation in 1954, the Northwest League has had various Presidents as follows:

Arthur H. Pohlman, 1955 James M. Fleishman, 1956-66 John L. Carbray, 1969-71 Robert D. Richmond, 1974-81 Jack Cain, 1985-90 Mike Ellis, 2013Orin E. (Babe) Hollingbery, 1955 Hugh M. Luby, 1967-68 Robert L. Freitas, 1972-73 Robert L. Freitas, 1982-84 Robert D. Richmond, 1991-2012

For Official League Statistics Contact: Major League Baseball Advanced Media 75 9th Avenue. #5, New York, NY 10011 (212) 485-3444

Northwest League Officers



Mike Ellis, President

140 N. Higgins Ave #211, Missoula, MT 59802 Office Phone: (406) 541-9301 / Fax Number: (406) 543-9463

e-Mail: mellisnwl@aol.com

2019 will be Mike Ellis' seventh year as President of the Northwest League. Ellis has been involved in Minor League Baseball for more than 20 years. His baseball

experience includes the ownership of three baseball franchises, he has been the Vice President of two leagues, served a term on the MiLB Board of Trustees, and has served as member of MiLB committees. As part of his team involvement he has negotiated the construction of two new stadiums.

Ellis has degrees in Civil Engineering Technology and Urban Studies, and two years of post-graduate study in Urban and Regional Planning. His 40 years of non-baseball experience includes the better part of 20 years with a highly regarded community developer.

The Ellis family has been involved in Minor League Baseball since 1984 when Mike's wife Judy became involved. Judy was named the Rawlings Woman Executive of the year in 1999. His son Matt, a 25 year veteran of Minor League Baseball, has been a League Executive of the Year in two Leagues.



Andy Dunn, Vice President

Scotiabank Field at Nat Bailey Stadium, 4601 Ontario Street Vancouver, British Columbia, Canada V5V 3H4 Office Phone: (604) 872-5232 / Fax Number: (604) 872-1714 e-Mail: adunn@canadiansbaseball.com

Andy Dunn has been with the Vancouver Canadians since 2008, helping guide Canada's only affiliated Minor League Baseball franchise to a number of national accolades including the coveted John H. Johnson President's Trophy (2013) presented to the most complete franchise in MiLB - marking the first time in the award's 40-year history that a Canadian-based organization received the honor.

Known by many in the baseball world, Andy has twice been named Florida State League Executive of the Year (1999, 2000) and Northwest League Executive of the Year (2008) and has helped the Canadians reach new heights with ten Northwest League awards during his tenure in Vancouver including multiple John H. Johnson & Larry MacPhail Awards.

In addition to his many duties in Vancouver, Andy is also President of the Lancaster JetHawks of the California League.



Jerry Walker, Secretary

P.O. Box 20936, Keizer, OR 97307

Office Phone: (503) 390-2225 / Fax Number: (503) 390-2227

e-Mail: jwalker@volcanoesbaseball.com

Jerry Walker enters his 30th season in the Northwest League having spent more than a decade as Principal Owner of the Salem-Keizer Volcanoes. In 1997, Walker was named

the NWL Executive of the Year and also received the prestigious Joe Martin Award. The University of Washington graduate was instrumental in bringing baseball back to the mid-Willamette Valley as he spearheaded a private/public partnership to build a professional baseball stadium in Keizer, Oregon. He and his wife Lisa reside in Keizer along with their son Mickey.

Eugene Emeralds

Affiliate of the Colorado Rockies





Mailing & Stadium Address:

5600 N. Glenwood Street, Boise, ID 83714

Phone: (208) 322-5000 Fax: (208) 322-6846

e-Mail: info@boisehawks.com Website: www.hoisehawks.com

FRONT OFFICE STAFF

Bob Flannery General Manager: Assistant General Manager: Mike Van Hise Corporate Sales Manager: Matt Oshon Media Relations & Marketing Manager: Carly McCullough

Director of Operations: lake Lusk **Stadium Operations Manager:** Carl Koster Marketing Coordinator: Kylie Greenwell Graphics & Video Coordinator: Megan Corcoran Assistant Manager, Ticket Sales: Ion lensen Sales & Operations Specialist: **Jacob Cluff Box Office Operations:** Reilly Raube Account Executive: Matt Osbon Account Executive: Colton Hampson Head Groundskeeper: Ion Gides

FIELD STAFF

Steve Soliz Manager: Pitching Coach: Ryan Kibler Hitting Coach: Cesar Galvez Supervisor of Development: Fred Ocasio Mickey Clarizio Trainer:

GENERAL INFORMATION

Ballpark Name: Memorial Stadium

Capacity: 3,426

Dimensions: 335 LF. 400 CF. 335 LF

Radio Station: 101.5 KOOL FM Broadcaster: Blaine McCormick

Affiliate of the Chicago Cubs



Mailing Address: P.O. Box 10911, Eugene, OR 97440 Stadium Address: 2760 Martin Luther King Boulevard

Eugene, OR, 97401

Phone: (541) 342-5367 Fax: (541) 342-6089

e-Mail: info@emeraldshasehall.com Website: www.emeraldshasehall.com

FRONT OFFICE STAFF

Allan Benavides General Manager: **Assistant General Manager:** Matt Dompe Director, Tickets: David Roth Director, Graphic Design: Daniel Cowley Turner Elmore Director, Food & Beverage: Director, Community Relations: Anne Culhane Event Manager: **Chris Bowers** Event Manager: Pat Zaiac

Cameron LaFerle Event Manager: Corporate Sales: Brian Vucovich Ticket Sales Representative: Andrew Brown Ticket Sales Representative: Kindra Bates Director of Social Media: Shelby Holteen

FIELD STAFF

Lance Rymel Manager: Pitching Coach: Armando Gabino Hitting Coach: Michael Carter Coach: Carlos Rojas Trainer: Sean Folan Strength & Conditioning: Ryan Nordvedt

GENERAL INFORMATION

Ballpark Name: P.K. Park (University of Oregon)

Capacity: 4,000

Dimensions: 335 LF. 400 CF. 325 RF Radio Station: 95.3 FM CBS Radio KUIZ Broadcaster: Matt Dompe & Pat Zajac

Everett AquaSox

Affiliate of the Seattle Mariners





Mailing Address: 3802 Broadway,

Everett, WA 98201

Stadium Address: 3900 Broadway

Everett, WA 98201

Phone: (425) 258-3673 / Fax: (425) 258-3675

e-Mail: info@aquasox.com Website: www.aguasox.com

FRONT OFFICE STAFF

Tom Volpe Owner: President: Pat Filippone General Manager: Danny Tetzlaff Assistant General Manager: Rick Maddox Director, Corporate Partnerships/Broadcasting: Pat Dillon Marketing & Website Manager: lason Grohoske Corporate Partnership/Team Operations Manager: Alex Clausius Community Relations & Merchandise Mgr: Ashlea LaPlant Account Executive: Scott Brownlee Account Executive: Kieran McMahon Account Executive: Conner Grant Director of Marketing/Digital Media: **Jason Grohoske**

FIELD STAFF

Manager: lose Moreno Pitching Coach: Ari Ronick Hitting Coach: loe Thurston Trainer: Amanda Lee

GENERAL INFORMATION

Funko Field Ballpark Name: Capacity: 3.682 325 LF, 395 CF, 330 CF Dimensions:

Radio Station: KRKO 1380/FM 95.3

Broadcaster: Pat Dillon

Hillsboro Hops

7



Affiliate of the Arizona Diamondbacks



Stadium Address: 4460 NE Century Blvd. Hillsboro, OR 97124 Phone: (503) 640-0887 Fax: (503) 640-0945

e-Mail: info@hillsborohops.com Website: www.hillsborohops.com

FRONT OFFICE STAFF

Myron Levin, Mike McMurray, Laura McMurray, Management Committee:

Josh Weinman, and Randy Boyd

Chairman & CEO: Mike McMurray Chief Financial Officer: Laura McMurray President & General Manager: K.L. Wombacher Vice President of Corporate Partnerships: Matt Kolasinski Vice President of Ticket Operations: lason Gavigan Senior Director of Merchandise: Lauren Wombacher

Director of Partnership Activation: Ryan Kees Director of Fan Experience: Jen Anderson Manager of Group Sales & Hospitality: Adam Good Account Executive: **Jarred Alkire** Account Executive: Levi Watkins Account Executive: Ionny Kloster Account Executive: Hallie Holton Merchandise Coordinator: Shantel Gritsch Latin Outreach Coordinator: Ivan Hernandez Coordinator of Community Outreach: Casev Sawver Mascot/Coordinator of Community Outreach: James Shamp

FIELD STAFF

Javier Colina Manager: Barry Enright Pitching Coach: Hitting Coach: Franklin Stubbs

Assistant Coach: Hatuey "Chuy" Mendoza

Consultant: Ben Petrick Damon Reel Trainer: **Derek Clovis** Strength and Conditioning:

GENERAL INFORMATION

Ballpark Name: Ron Tonkin Field

4.710 Capacity:

Dimensions: 325 LF, 400 CF, 325 RF Radio Station: Rip City Radio 620 AM Broadcasters: Rich Burk and Matt Richert

Affiliate of the San Francisco Giants 👔





Mailing Address:

PO Box 20936, Keizer, OR 97306

Stadium Address:

6700 Field of Dreams Way NE, Keizer, OR 97303 Phone: (503) 390-2225 / Fax: (503) 390-2227 e-Mail: volcanoes@volcanoesbaseball.com

Website: www.volcanoesbaseball.com

FRONT OFFICE STAFF

Jerry Walker President, Co-owner & General Manager: Co-owner, Vice President: Lisa Walker President, Business Operations: Mitche Graf President, Business & Creative Design-Emeritus: Justin Lacche President, Stadium Operations-Emeritus: Rick Nelson Director of Sales: Erick Fisk

Senior Account Executive & Game Day Operations: Jerry Howard Vicky Swearingin Director of Ticket Operations: Ticket Sales: **Gary Mahorney** Mickey Walker Food & Beverage Director: Shipping/Receiving: Bea Howard **Host Family Coordinator: Judy Fromherz** Director of Broadcasting & Media Relations: Payne Patchett Webmaster: Billy Bonner

FIELD STAFF

Mark Hallberg Manager: Pitching Coach: **Dwight Bernard** Hitting Coach: Doug Clark Fundamentals Coach: **Nester Rojas**

Trainer: Charlene Wichman

Strength & Conditioning Coach: Joe Palazzolo

GENERAL INFORMATION

Ballpark Name: Volcanoes Stadium

Capacity: 4.252

325 LF, 400 CF. 325 LF **Dimensions:**

Radio Station: **KYKN AM 1430**

Spokane Indians



Affiliate of the Texas Rangers



Mailing & Stadium Address:

602 North Havana Street, Spokane, WA 99202

Phone: (509) 535-2922 Fax: (509) 534-5368

Gina Giesseman

Kaitlyn Tisch

Becca Collins

e-Mail: mail@spokaneindians.com Website: www.spokaneindians.com

FRONT OFFICE STAFF

Managing Partner: **Bobby Brett** Co-Owner/Senior Advisor: Andy Billig President: Chris Duff Senior Vice President: Otto Klein General Manager: Kyle Day Vice President, Development: Josh Roys Director, Business Operations: Lesley DeHart MacKenzie White Business Operations Manager: Business Operations Coordinator: Kayle Rott Director, Facilites & Grounds: Tony Lee Assistant General Manager, Tickets: Nick Gaebe Assistant General Manager: Sean Bozigian Sean Dorsev Director, Group Sales:

Senior Account Executive: Jake Browne Account Executive: Wyatt Shelley Account Executive: Jordan Vela Forrest Salgado Personal Account Manager: Personal Account Manager: James Lange Ticket Office Manager: Devyn Kelly Director of Promotions & Events: Darby Moore Partner Service & Sustainable Operations Manager: Kat O'Melinn

Director of Public Relations: John Collett **Communications Consultant: Bud Bareither** Chief Financial Officer: Greg Sloan Controller: Tim Gittel Turf Manager: Levi Weber Stadium Operations Manager: Trey Endris Inventory Control Manager: Seth Oglesby

FIELD STAFF

Manager: Kenny Hook Pitching Coach: Henderson Lugo Pitching Coach: Cody Aden Hitting Coach: Salomon Manriquez Strength/Conditioning Coach

Group Sales Coordinator:

Group Sales Coordinator:

Group Sales Support:

Ed Yong Athletic Trainer: Dominic Alejandre

GENERAL INFORMATION

Ballpark Name: Avista Stadium Capacity & Dimensions: 6,803 / 335 LF, 398 CF, 290 RF Radio Station: 103.5 The Game Broadcaster: Mike Boyle & Bob Robertson

Affiliate of the San Diego Padres







Mailing & Stadium Address: 6200 Burden Blvd., Pasco, WA 99301

Phone: (509) 544-8789 Fax: (509) 547-9570

e-Mail: info@dustdevilsbaseball.com Website: www.dustdevilsbaseball.com

FRONT OFFICE STAFF

George Brett Owners: Yoshi Okamoto

Brent Miles

Brent Miles President: Vice President/General Manager: Derrel Ebert Assistant General Manager, Sponsorships: Ann Shively

Assistant General Manager, Business Operations: Trevor Shively Director of Ticket Sales: Riley Shintaffer **Group Sales Manager:** Marcus Manderbach

Sponsorship Account Executive: Kimberly Bullis Sponsorship Account Executive: Mike Allen Ticket Sales Account Executive: Preston Eder Ticket Sales Account Executive: Alex Cornwell Head Groundskeeper: Michael Angel

FIELD STAFF

Manager: Mike McCov Pitching Coach: Leo Rosales Hitting Coach: Pat O'Sullivan Fielding Coach: Oscar Salazar Trainer: David Brvan

GENERAL INFORMATION

Gesa Stadium Ballpark Name:

Capacity: 3,700

Dimensions: 335 LF. 400 CF. 335 LF Radio Station: Newstalk 870 AM KFLD

Broadcaster: Chris King

10

Vancouver Canadians



Affiliate of the Toronto Blue Jays



Mailing & Stadium Address:

4601 Ontario Street

Vancouver, British Columbia, V5V 3H4

Phone: (604) 872-5232 Fax: (604) 872-1714

e-Mail: info@canadiansbaseball.com Website: www.canadianshaseball.com

FRONT OFFICE STAFF

Majority Owner & Managing General Partner: lake Kerr Partner: Jeff Mooney Partner & President: Andy Dunn General Manager: Allan Bailey Financial Controller: Brenda Chimiliar Vice President, Sales & Marketing: Graham Wall Senior Advisor, Business Development: Walter Cosman

Director, Communications & Broadcaster: Rob Fai

Director, Sales & Game Day Operations: Michael Richardson Manager, Group Sales & Social Media: Stephani Ellis Manager, Ticket Operations: Reilly Simmonds Manager, Community Relations: Lori Stankiewicz Manager, Ballpark Operations & Clubhouse Attendant: John Stewart Coordinator, Sales & Marketing: Chelsea lenner Coordinator, Sales & Game Operations: Jordan Skavinsky Head Groundskeeper: Ross Baron

FIFI D STAFF

Manager: Casey Candaele Hitting Coach: Aaron Mathews Pitching Coach: Demetre Kokoris Bench Coach: Danny Canellas Trainer: Luke Greene Strength & Conditioning: Casey Callison

GENERAL INFORMATION

Ballpark Name: Scotiabank Field at Nat Bailey Stadium

Capacity: 6.413

Dimensions: 335 LF. 385 CF. 335 RF Radio Station: SportsNet AM650 Play-by-Play Broadcaster: Rob Fai (13th Season)

League Hotels & Distance Between Cities

Boise: Wyndham Garden 3300 Vista Ave. Boise, ID 83705 (208) 343-4900

Everett:

Best Western Cascadia Inn 2800 Pacific Avenue Everett, WA 98201 (425) 258-4141

Salem-Keizer: Comfort Suites 630 Hawthorne Ave SE

Salem, OR 97301 (503) 585-9705

Tri-City: Hampton Inn 6826 Burden Blvd Pasco, WA 99301 (509) 792-1660 Eugene:

Holiday Inn 919 Kruse Way

Springfield, OR 97477

(541) 284-0707

Hillsboro:

Extended Stay America 19311 NW Cornell Road Hillsboro, OR 97124 (503) 439-0706

Spokane:


Mirabeau Park Hotel 1100 N. Sullivan Road Spokane, WA 99307 (509) 924-9000

Vancouver:

Sandman Signature 10251 St Edwards Dr Richmond, BC V6X 2M9

(604) 278-9611

	Boise	Eugene	Everett	Hillsboro	Salem	Spokane	Tri-City	Vanc
Boise	Х	429	493	432	443	385	282	605
Eugene	429	Х	308	124	64	453	318	420
Everett	493	308	Х	222	249	275	234	112
Hillsboro	432	124	222	Х	57	373	238	334
Salem	443	64	249	57	Х	391	256	361
Spokane	385	453	275	373	391	Х	135	387
Tri-City	282	318	234	238	256	135	Х	346
Vanc	605	420	112	334	361	387	346	х



League Championship Information

PAST NORTHWEST LEAGUE CHAMPIONS

Between 1971 and 2017		
1971 Tri-Cities	1986 Bellingham	2001 Salem-Keizer
1972 Lewiston	1987 Spokane	2002 Boise
1973 Lewiston	1988 Spokane	2003 Spokane
1974 Eugene	1989 Spokane	2004 Boise
1975 Eugene	1990 Spokane	2005 Spokane
1976 Walla Walla	1991 Boise	2006 Salem-Keizer
1977 Bellingham	1992 Bellingham	2007 Salem-Keizer
1978 Gray's Harbor	1993 Boise	2008 Spokane
1979 Central Oregon	1994 Boise	2009 Salem-Keizer
	1995 Boise	2010 Everett
1980 Bellingham & Eug	gene	2011 Vancouver
1981 Medford	1996 Yakima	2012 Vancouver
1982 Salem	1997 Portland	2013 Vancouver
1983 Medford	1998 Salem-Keizer	2014 Hillsboro
1984 Tri-Cities	1999 Spokane	2015 Hillsboro
1985 Everett	2000 Yakima	2016 Eugene
		2017 Vancouver

LAST NWL CHAMPIONSHIP

By City

Boise	2004	Eugene	2018	Everett 2010
Salem-Keizer	2009	Spokane	2008	Tri-City 1984
Vancouver	2017	Vakima/Hillshoro	2015	

2018 Eugene

NUMBER OF NWL CHAMPIONSHIPS

By City

,,					
Spokane	8	Everett	2	Yakima/Hillsbor	0 4
Boise	6	Lewiston	2	Central Oregon	1
Salem/S-K	6	Medford	2	Gray's Harbor	1
Bellingham	3	Tri-Cities	2	Portland	1
Eugene	5	Vancouver	4	Walla Walla	1

CONSECUTIVE NWL CHAMPIONSHIPS

By Length of Streak

- 4 Spokane (1987, 1988, 1989, 1990)
- 3 Boise (1993, 1994, 1995) / Vancouver (2011, 2012, 2013)
- 2 Lewiston (1972, 1973) / Eugene (1974, 1975) / Salem-Keizer (2006, 2007) / Hillsboro (2014, 2015)

2018 NWL Post-Season Recap

North Division Playoffs (Spokane vs Everett)

Final	1	2	3	4	5	6	7	8	9	R	н	E
Playoffs												
S Spokane	1	2	4	0	0	0	0	0	0	7	13	0
Everett 0-1	0	2	1	0	0	0	0	0	0	3	5	0
W: King 1-0, 0.00 ERA												
L: Iwakuma 0-1, 13.50 ERA												
HR: SPO: F Ventura (1) EVE: C Kopach (1) At Everett Memorial Stadium												
September 6, 2018												
Final	1	2	3	4	5	6	7	8	9	R	Н	E
Playoffs												
Everett	0	0	0	6	0	0	0	0	2	8	11	0
Spokane	0	0	0	3	0	0	0	0	0	3	7	2
W: Brown 1-0, 0,00 ERA												
L: Latz 0-1, 18.00 ERA												
SV: Arias												
HR: SPO: I Quiroz (1)												
At Avista Stadium												
September 7, 2018												
Final	1	2	3	4	5	6	7	8	9	R	Н	E
Playoffs												
Everett 1-2	0	0	0	0	0	0	0	2	2	4	10	0
S Spokane	1	0	1	0	0	0	3	0	X	5	9	4
W: Gonzalez, C 1-0, 0.00 ERA												
L: Caraballo, J 0-1, 6.00 ERA												
SV: Clase												

South Division Playoffs (Eugene vs Hillsboro)

5 6 7 8 9 R H	E
0 0 0 0 0 2 6	3
1 2 0 0 X 3 9	0

September 6, 2018												
Final	1	2	3	4	5	6	7	8	9	R	Н	E
Playoffs												
€ Eugene	0	0	0	0	0	3	0	0	0	3	4	0
Hillsboro	1	0	0	0	0	1	0	0	0	2	7	2
W: Carrera 1-0, 1.69 ERA												
L: Goddard 0-1, 16.20 ERA												
SV: McCauley												

2018 NWL Post-Season Recap

September 9, 2018

Final	1	2	3	4	5	6	7	8	9	R	Н	E	
NWL Finals													
€ Eugene	0	0	0	0	2	0	0	1	0	3	9	1	
Spokane 0-1	0	0	0	2	0	0	0	0	0	2	6	0	
W: Sanders 1-0, 0.00 ERA													
1-0, 0.00 ERA L: Linarez 0-1, 3.00 ERA													

September 10, 2018

Final	1	2	3	4	5	6	7	8	9	R	н	E
NWL Finals Eugene 2-0	3	0	0	0	0	0	1	0	0	4	8	0
\$ Spokane	0	0	0	0	0	0	0	0	0	0	4	0
W: Palma 1-0, 0.00 ERA L: Rodriguez, Y												
0-1, 5.79 ERA At PK Park												

September 11, 2018

Final	1	2	3	4	5	6	7	8	9	R	Н	Е
NWI, Finals												
S Spokane	0	1	0	1	0	0	0	0	0	2	6	2
₹ Eugene	1	0	0	0	0	0	0	0	2	3	5	1
W: Roberts												
1-0, 0.00 ERA L: Clase 0-1, 13.50 ERA												
0-1, 13.50 ERA												
HR: SPO: S Apostel (1)												
At PK Park												

2018 NWL Final Official Standings

Northweet	League Standings	- 2018	Dogular	Season

NWL North	w	L	PCT	GB	L10	STRK	HOME	ROAD	RS	RA	DIFF
Vancouver	40	36	.526	-	5-5	W1	22-16	18-20	315	299	16
*-Everett	38	38	.500	2.0	6-4	W1	21-17	17-21	358	339	19
Spokane	38	38	.500	2.0	7-3	L1	25-13	13-25	364	331	33
Tri-City	35	41	.461	5.0	4-6	L1	19-19	16-22	340	347	-7
NWL South	w	L	PCT	GB	L10	STRK	HOME	ROAD	RS	RA	DIFF
*-Hillsboro	51	25	.671		7-3	W2	26-12	25-13	349	286	63
Salem-Keizer	36	40	.474	15.0	3-7	L2	18-20	18-20	418	425	-7
Boise	35	41	.461	16.0	4-6	W1	15-23	20-18	368	396	-28
Eugene	31	45	.408	20.0	4-6	L1	17-21	14-24	278	367	-89

^{* -} Clinched Division (1st Half)

Northwest League Standings - 2018 - First Half

NWL North	w	L	PCT	GB	L10	STRK	HOME	ROAD	RS	RA	DIFF
*-Everett	20	18	.526	-	6-4	L1	10-9	10-9	170	166	4
Vancouver	19	19	.500	1.0	5-5	L1	11-8	8-11	151	142	9
Tri-City	18	20	.474	2.0	5-5	L1	12-7	6-13	169	162	7
Spokane	16	22	.421	4.0	6-4	L3	12-7	4-15	164	184	-20
NWL South	w	L	PCT	GB	L10	STRK	HOME	ROAD	RS	RA	DIFF
*-Hillsboro	24	14	.632		4-6	W1	13-6	11-8	190	157	33
Boise	21	17	.553	3.0	5-5	W1	8-11	13-6	199	194	5
Salem-Keizer	20	18	.526	4.0	5-5	W3	11-8	9-10	204	199	5
Eugene	14	24	.368	10.0	4-6	W1	7-12	7-12	131	174	-43

^{* -} Clinched Division (1st Half)

Northwest League Standings - 2018 - Second Half

NWL North	w	L	PCT	GB	L10	STRK	HOME	ROAD	RS	RA	DIFF
Spokane	22	16	.579		7-3	L1	13-6	9-10	200	147	53
Vancouver	21	17	.553	1.0	5-5	W1	11-8	10-9	164	157	7
*-Everett	18	20	.474	4.0	6-4	W1	11-8	7-12	188	173	15
Tri-City	17	21	.447	5.0	4-6	L1	7-12	10-9	171	185	-14
NWL South	w	L	PCT	GB	L10	STRK	HOME	ROAD	RS	RA	DIFF
*-Hillsboro	27	11	.711	-	7-3	W2	13-6	14-5	159	129	30
Eugene	17	21	.447	10.0	4-6	L1	10-9	7-12	147	193	-46
Salem-Keizer	16	22	.421	11.0	3-7	L2	7-12	9-10	214	226	-12
Boise	14	24	.368	13.0	4-6	W1	7-12	7-12	169	202	-33

^{* -} Clinched Division (1st Half)

WEAR YOUR FUN





Northwest League Standings - Past Decade

Divisional Standings with Playoff Results (2009-2017)

2009

East Division Star	ndings:	,	West Division Standings:								
Team W-L PCT GB		Manager	Team	W-L	PCT	GB	Manager				
TC 47-29 .6	618	Freddie Ocasio	S-K	49-27	.645		Tom Treblehorn				
SPO 37-39 .4	487 10	Tim Hulett	EVE	39-37	.513	10	John Tamargo				
BOI 34-42 .4	447 13	Casey Kopitzke	VAN	36-40	.474	13	Rick Magnante				
YAK 28-48 .368 19 Bob Didier EUG 34-42 .447 15 Jose Moreno											
Playoff: Salem-Keizer Volcanoes defeat Tri-City Dust Devils in best-of-five series, three-games-to-one											

2010:

Second-Half Fast Division Standings.

First-Ha	alf East	Divisio	on St	andings:	First-Half West Division Standings:					
Team	W-L	PCT	GB	Manager	Team	W-L	PCT	GB	Manager	
SP0	22-16	.579		Tim Hulett	EVE	27-11	.711		Jose Moreno	
BOI	19-19	.500	3	Jody Davis	S-K	17-21	.447	10	Tom Treblehorn	
YAK	18-20	.474	4	Bob Didier	VAN	17-21	.447	10	Rick Magnante	
TC	17-21	.447	5	Freddie Ocasio	EUG	15-23	.395	12	Greg Riddoch	

Note: Spokane Indians and Everett AquaSox clinched place in 2010 post-season with division pennants

Second-Half West Division Stand-

Second	man La	JC DIVI	31011	otananigo.	ings:						
Team	W-L	PCT	GB	Manager	Team	W-L	PCT	GB	Manager		
YAK	25-13	.658		Bob Didier	VAN	25-13	.658		Rick Magnante		
SP0	21-17	.553	4	Tim Hulett	EVE	22-16	.579	3	Jose Moreno		
BOI	15-23	.395	10	Jody Davis	EUG	17-21	.447	8	Greg Riddoch		
TC	13-25	.342	12	Freddie Ocasio	S-K	14-24	.368	11	Tom Treblehorn		

Playoff: Spokane Indians defeat Yakima Bears in best-of-three East Division Series, two-games-to-one
Everett AquaSox sweep Vancouver Canandians in best-of-three West Division Series, two-games-to-none
Everett AquaSox defeat Spokane Indians in best-of-three NWL Championship series, two-games-to-one

Northwest League Standings - Past Decade

Divisional Standings with Playoff Results (2009-2017)

Northwest League Standings - Past Decade

Divisional Standings with Playoff Results (2009-2017)

-		4	4	
•				
_	u			

First-l	laif East	Divisio	n St	andings:	First-Half West Division Standings:						
Team	W-L	PCT	GB	Manager	Team	W-L	PCT	GB	Manager		
TC	22-16	.579		Freddie Ocasio	EUG	24-14	.632		Pat Murphy		
SP0	20-18	.526	2	Tim Hulett	VAN	24-14	.632		John Schneider		
BOI	17-21	.447	5	Mark Johnson	EVE	16-22	.421	8	Scott Steinmann		
YAK	13-25	.342	9	Audo Vicente	S-K	16-22	.421	8	Tom Treblehorn		

Note: Eugene claimed first-half pennant with seven-games-to-five, head-to-head record vs Vancouver

Second-	Half Eas	t Divis	ion S	tandings:	Second-Half West Division Standings:						
Team	W-L	PCT	GB	Manager	Team	W-L	PCT	GB	Manager		
TC	22-16	.579		Freddie Ocasio	EUG	22-16	.579		Pat Murphy		
YAK	20-18	.526	2	Audo Vicente	EVE	21-17	.553	1	Scott Steinmann		
BOI	19-19	.500	3	Mark Johnson	S-K	18-20	.474	4	Tom Treblehorn		
SP0	15-23	.395	7	Tim Hulett	VAN	15-23	.395	7	Rich Miller		

Note: Vancouver advanced on second-half tie-breaker with better overall record than Everett & Salem-Keizer

2012:

nmau
hy
Cullough
lehorn

Second-Half East Division Standings:

econd-	Half Eas	t Divis	ion S	tandings:	Second-Half West Division Standings:						
Team	W-L	PCT	GB	Manager	Team	W-L	PCT	GB	Manager		
BOI	24-14	.632		Mark Johnson	VAN	24-15	.615		Clayton McCullough		
SP0	16-22	.421	8	Tim Hulett	EUG	23-16	.590	1	Pat Murphy		
YAK	15-23	.395	9	Audo Vicente	S-K	19-19	.500	4.5	Tom Treblehorn		
TRI	14-24	.368	10	Freddie Ocasio	EVE	18-20	.474	5.5	Rob Mummau		

2013:

Fir	st-Ha	lf North	ı Divisi	on S	tandings:	First-Half South Division Standings:					
Те	am	W-L	PCT	GB	Manager	Team	W-L	PCT	GB	Manager	
E۱	/E	23-15	.605		Rob Mummall	S-K	23-15	.605		Gary Davenpor	
VA	λN	22-16	.579	1	Clayton McCullough	BOI	21-17	.553	2	Gary Van Tol	
SF	0	20-18	.526	3	Tim Hulett, Sr.	EUG	13-25	.342	10	Jim Gabella	
TF	RI	19-19	.500	4	Drew Saylor	HIL	11-27	.289	12	Audo Vicente	

Second-	Half Nor	th Divi	sion	Standings:	Second-Half South Division Standings:					
Team	W-L	PCT	GB	Manager	Team	W-L	PCT	GB	Manager	
EVE	21-17	.553		Rob Mummall	S-K	24-14	.632		Gary Davenport	
SP0	18-20	.474	3	Tim Hulett, Sr.	HIL	23-15	.605	1	Audo Vicente	
VAN	17-21	.447	4	Clayton McCullough	BOI	20-18	.526	4	Gary Van Tol	
TRI	15-23	.395	6	Drew Saylor	EUG	14-24	.368	10	Jim Gabella	

2014:

First-H	tandings:	First-Half South Division Standings:							
Team	W-L	PCT	GB	Manager	Team	W-L	PCT	GB	Manager
SP0	25-13	.658		Tim Hulett, Sr.	HIL	22-16	.579		J.R. House
VAN	25-13	.658		John Schneider	BOI	22-16	.579		Gary Van Tol
TRI	14-24	.368	11	Drew Saylor	S-K	18-20	.474	4	Gary Davenport
EVE	11-27	.289	14	Dave Valle	EUG	15-23	.395	7	Robbie Wine

Team	W-L	PCT	GB	Manager
VAn	21-17	.553		Rob Schneider
TRI	19-19	.500	2	Drew Saylor
EVE	17-21	.447	4	Dave Valle
SP0	15-23	.395	6	Tim Hulett, Sr.

Second-Half South Division Standings:

PCT GB Manager

				3
HIL	26-12	.684		J.R. House
S-K	20-18	.526	6	Gary Davenport
BOI	19-19	.500	7	Gary Van Tol
EUG	15-23	.395	11	Robbie Wine

Northwest League Standings - Past Decade

Divisional Standings with Playoff Results (2009-2017)

Northwest League Standings - Past Decade

Divisional Standings with Playoff Results (2009-2017)

2015: First-H	alf Nortl	n Divisi	ion S	tandings:	First-Half South Division Standings:						
				5					-		
Team	W-L	PCT	GB	Manager	Team	W-L	PCT	GB	Manager		
TRI	22-16	.579		Anthony Contreras	HIL	22-16	.579		Shelley Duncan		
EVE	22-16	.579		Rob Mummau	S-K	20-18	.526	2	Kyle Haines		
SP0	19-19	.500	3	Tim Hulett, Sr.	EUG	17-21	.447	5	Gary Van Tol		
VAN	16-22	.421 6 Rob Schneider			BOI	14-24	.368	8	Frank Gonzales		
Second-	Half Nor	th Divi	sion	Standings:	Second-Half South Division Standings:						
Team	W-L	PCT	GB	Manager	Team	W-L	PCT	GB	Manager		
EVE	20-16	.526		Rob Mummaut	HIL	23-15	.605		Shelley Duncan		
TRI	20-18	.526		Anthony Contreras	EUG	21-17	.553	2	Gary Van Tol		
	20 10	.520		Anthony Control as	200	21 17	.555	-	dary van roi		
VAN	18-20	.474	2	Rob Schneider	S-K	19-19	.500	4	Kyle Haines		

2017:											
First-H	alf Nort	h Divis	ion S	tandings:	First-Half South Division Standings:						
Team	W-L	PCT	GB	Manager	Team	W-L	PCT	GB	Manager		
VAN	21-17	.553		Rich Miller	HIL	22-16	.579		Shawn Roof		
TRI	20-18	.526	1	Ben Fritz	EUG	21-17	.553	1	Jesus Felicianot		
EVE	17-21	.447	4	Jose Moreno	BOI	19-19	.500	3	Scott Little		
SP0	16-22	.421	5	Matt Hagen	S-K	16-22	.421	6	Jolbert Cabrera		
Second-	Half No	th Divi	ision	Standings:	Second-	Half Sou	th Divi	sion	Standings:		
Team	W-L	PCT	GB	Manager	Team	W-L	PCT	GB	Manager		
SP0	23-15	.605		Matt Hagen	HIL	19-19	.500		Shawn Roof		
VAN	22-16	.579	1	Rich Miller	BOI	18-20	.474	1	Scott Little		
TRI	20-18	.526	3	Ben Fritz	EUG	18-20	.474	1	Jesus Feliciano		
EVE	19-19 .500 4 Jose Moreno			S-K		.342	6				

2016:

First-Half North Division Standings:

First-Half	South	Division	Standings:

Team	W-L	PCT	GB	Manager	Теат	W-L	PCT	GB	Manager
SP0	19-19	.500		Tim Hulett, Sr.	EUG	28-10	.737		Jesus Feliciano
TRI	19-19	.500		Brandon Wood	HIL	19-19	.500	9	Shelley Duncan
EVE	18-20	.474	1	Rob Mummau	S-K	17-21	.447	11	Kyle Haines
VAN	16-22	.421	3	John Tamago, Jr.	BOI	16-22	.421	12	Andy Gonzales

SP0	19-19	.500		Tim Hulett, Sr.	EUG	28-10	.737		Jesus Feliciano
TRI	19-19	.500		Brandon Wood	HIL	19-19	.500	9	Shelley Duncan
EVE	18-20	.474	1	Rob Mummau	S-K	17-21	.447	11	Kyle Haines
VAN	16-22	.421	3	John Tamago, Jr.	BOI	16-22	.421	12	Andy Gonzales

Second-	Half Nor	th Divi	sion	Standings:	Second-Half South Division Standings:							
Team	W-L	PCT	GB	Manager	Team W-L		PCT	GB	Manager			
EVE	27-11	.711		Rob Mummau	EUG	26-12	.684		Jesus Feliciano			
TRI	15-23	.395	12	Brandon Wood	HIL	23-14	.622	2.5	Shelley Duncan			
VAN	13-23	.361	13	John Tamago, Jr.	BOI	17-21	.447	9	Andy Gonzales			
SP0	13-24	.351	13.5	Tim Hulett, Sr.	S-K	15-21	.417	10	Kyle Haines			

2018 Team Batting & Pitching Statistics

TEAM STATISTICS

TEAM BATTING	AVG	G	AB	R	RA	Н	TB	28	3B	HR	RBI	SAC	SF	HBP	вв	IBB	so	SB	cs	GIDP	SLG	OBP	LOB
Salem-Keizer	.281	76	2692	418	425	757	1233	170	21	88	376	12	18	57	204	4	645	30	21	61	.458	.343	547
Boise	257	76	2588	368	396	665	1010	121	34	52	333	13	17	35	242	6	711	105	46	50	.390	.327	505
Everett	.253	76	2533	358	339	641	969	134	13	56	322	10	21	31	275	3	603	71	34	47	.383	.331	531
Hillsboro	.252	76	2555	349	286	643	993	136	26	54	303	7	25	65	254	14	678	125	54	38	.389	.332	545
Spokane	250	76	2553	364	331	638	972	119	13	63	329	7	25	57	284	5	700	43	31	43	.381	.335	578
Tri-City	246	76	2557	340	347	630	898	124	21	34	294	10	26	45	262	4	644	66	28	52	.351	.324	554
Vancouver	.241	76	2466	315	299	595	922	136	25	47	283	9	32	42	238	2	627	122	34	41	.374	.315	481
Eugene	234	76	2496	278	367	583	850	125	14	38	243	8	17	35	213	4	666	97	50	37	.341	.301	473

				LEAGU	E TOTALS				
AVG:	252	H:	5152	RBI:	2483	BB:	1972	CS:	290
G:	608	TB:	7847	SAC:	76	IBB:	42	GIDP:	365
TPA:	23040	2B:	1065	SF:	181	SO:	5274	SLG:	.384
AB:	20440	3B:	167	HBP:	367	SB:	659	OBP:	.326
R.	2790	HR-	432	LOB	4214				

TEAM PITCHING	W-L	PCT	ERA	G	GS	CG	SHO	GF	sv	IP	н	AB	TBF	R	ER	HR	SAC	SF	нв	вв	IBB	so	WP	BK
Hillsboro	51-25	.671	3.24	76	76	0	6	76	30	685.1	581	2530	2813	286	247	52	8	16	53	205	7	685	67	3
Vancouver	40-36	.526	3.37	76	76	0	8	76	20	668.1	580	2505	2818	299	250	45	5	19	41	248	6	678	73	5
Spokane	38-38	.500	3.80	76	76	0	4	76	19	665.2	625	2541	2862	331	281	49	11	19	47	244	3	671	70	6
Tri-City	35-41	.461	3.82	76	76	0	5	76	20	671.0	636	2540	2887	347	285	38	14	27	56	249	6	709	73	9
Everett	38-38	.500	3.97	76	76	0	3	76	19	663.2	632	2501	2843	339	293	70	14	20	54	253	5	666	62	4
Eugene	31-45	.408	4.13	76	76	0	3	76	13	669.0	623	2519	2877	367	307	51	8	24	45	281	8	665	87	7
Boise	35-41	.461	4.38	76	76	0	4	76	17	674.0	750	2661	2977	396	328	60	8	25	41	242	3	604	76	7
Salem-Keizer	36-40	.474	4.74	76	76	0	1	76	18	674.1	725	2643	2963	425	355	67	8	31	30	250	4	596	75	8

				LEAGUE	TOTALS				
W:	304	GS:	608	IP:	5371.1	ER:	2346	BB:	1972
L	304	CG:	0	H:	5152	HR:	432	IBB:	42
PCT:	.500	SHO:	34	AB:	20440	SH:	76	SO:	5274
ERA:	3.93	GF:	608	TBF:	23040	SF:	181	WP:	583
G:	608	SV:	156	R:	2790	HB:	367	BK:	49

I FACUE TOTALO

THE STORYTELLER OF CHAMPIONS



Jostens is trusted to capture the stories of more MLB, MiLB, NFL, NBA, NHL, MLS and NASCAR® champions than any other company.



OFFICIAL SPONSOR OF THE NORTHWEST LEAGUE

Contact Greg Albert to start setting your season's story in stone. Greg.Albert@jostens.com • 814-861-5092

2 Martinez, Julio Pablo

2 McPherson, Kyle

4 Morgan, Luke

5 Arias, Diosbel

SPO

SK 49

BOI 46 Kirwer, Tanner

3 McCarthy, lake

Holmes, Tra

5 Perez, Jorge

Stowers, Josh

5 Polizzi, Brandon

VAN 28

HII

HIL 19

HIL

VAN

19

2018 Pitching Departmental Leaders

A list of the top 5 performers by category

GS

Team GS

Team SV

SPO

SK 12

HIL

VAN 10

TRI

Team WPCT

.714

.667

.667

SPO 800

SPO .750

HIL

WPCT

14

13

12

11

EVE 15

FVF 14

BOI 14

Player

1 Razo, Orlando

2 Tabor, Matt

Player

Player

2 Latz, Jake

4 Tabor, Matt

1 Nordlin Seth

3 Carrera, Faustino

4 Hernandez, Kenny

1 Tona, lesus

3 Green, Josh

4 Johnson, Cobi

25

24

2 Caraballo Ibeyson

2 McMahan, Pearson

1 Clase, Emmanuel

5 Guerrero, Jordan

A list of the top 5 performers by category

Northwest Hitting Leaders - 2018 - Regular Season - Qualified Players Northwest Pitching Leaders - 2018 - Regular Season - Qualified Players AVG OBP FRA ORP # Player Team AVG # Player Team HR # Player Team RRI # Player Team # Player Team ERA # Player # Player Team SO 1 Arias, Diosbel SPO .366 SPO SPO 60 SPO .451 2.54 1 McAffer, Will 1 Nordlin, Seth Terry, Curtis 15 1 Terry, Curtis 1 Arias, Diosbel 1 Carrera, Faustino EUG VAN SPO 79 2 Honeyman, Bobby FVF 346 2 Bond, Aaron SK 2 Arias Diosbel SPO 44 2 Terry, Curtis SPO .434 2 Winckowski, Josh 2.78 2 Bates Solomon SK 2 Winckowski Josh VAN 14 VAN 71 3 Terry, Curtis SPO .337 Bart, Joey SK 13 3 Rose, Joey HIL 42 3 Miller, Owen TRI 395 3 Razo, Orlando EVE 3.24 2 Hernandez, Kenny HIL 3 Espada, Jose VAN 70 4 Miller, Ower TRI .335 3 Villar, David SK 13 3 Villar, David SK 42 4 Lopez, Otto VAN .390 4 Tabor, Matt HIL 3.26 2 Larrison, Ethan HIL 4 Latz, Jake SPO 67 5 Joseph, Starling SPO SK 39 .386 5 Rincones, Diego SK .315 11 5 Bart, Joey 5 Harris, Cade BOI 5 Silva, Elio VAN 3.82 2 Latz, lake SPO 5 Razo, Orlando EVE 65 5 Velazquez, Nelson EUG SK 5 Bond, Aaron 39 BOI 39 CG SHO Player # Player SHO # Player Team Team G OPS 2B SLG Valdez, Jefry BOI 27 Team SLG Team OPS # Player Team 2B 2 Green, Josh HIL 1 Bart, Joey .613 1 Terry, Curtis SPO 1.040 1 McPherson, Kyle 88 1 Franco, Wander SK 24 3 Barry, Sean 24 SK SK EUG SPO 2 Arias, Diosbel SPO SK 23 3 Palma, Eugenio 2 Terry, Curtis .606 .942 2 Terry, Curtis SPO 83 2 McPherson Kyle FUG 24 3 Villar, David SK .549 3 Villar, David SK .881 3 Arias, Diosbel SPO 82 3 Villar, David SK 22 3 Poulin, Pl BOI 4 Franco, Wander SK 519 4 Jipping, Daniel BOI 877 4 Morgan, Luke BOI 81 4 Rose, Joey нп 21 3 Rodriguez, Wesley HIL 5 Jipping, Daniel BOI 5 Franco, Wander SK 870 4 Rincones, Diego SK TRI 5 Asuncion Luis 18 5 Velazquez, Nelson EUG 18 # Player Team IP # Player Team AVG # Player Team WHIP XBH TR EVE 77.2 FUG 1 00 1 Razo, Orlando 1 Carrera Faustino FUG 198 1 Carrera Faustino 1.09 # Player Team 3B # Player Team BB # Player Team XBH # Player Team TB 2 Latz, Jake SPO 71.0 2 Acevedo, Angel TRI .223 2 Acevedo, Angel TRI 1 Morgan, Luke 1 Harris, Cade BOI 43 1 Villar, David SK 35 1 Terry, Curtis SPO 3 McMahan, Pearson 68.2 3 Silva, Elio .230 3 Nordlin, Seth SPO 1.13 2 Kirwer, Tanner VAN 2 Stowers, Josh EVE 37 2 Terry, Curtis SPO 34 2 McPherson, Kyle SK 138 4 Nordlin, Seth SPO VAN SPO 68.1 4 Latz, lake .232 4 Silva, Elio 1.15 SK 3 Bond, Aaron SK 3 Martinez, Julio Pablo SPO 34 3 McPherson, Kyle 33 3 Morgan, Luke BOI 124 5 Hernandez, Kenny HIL 68.0 5 Nordlin, Seth SPO .244 5 Tabor, Matt HIL 1.19 TRI SPO 33 3 Villar, David 3 Carter, Tre 4 Arias, Diosbel 4 Franco, Wander 31 SK 124 68.0 5 Winckowski, Josh EVE 32 HIL 31 5 Velazguez, Nelson EUG 121 3 Martinez, Iulio Pablo 5 Ramiz, Rvan 4 Rose, loev 5 Terry, Curtis SPO 32 4 Velazguez, Nelson EUG 31 CS # Player Team SB Team R # Player # Player Team CS 1 Terry, Curtis SPO 51 1 Kelli, Fernando EUG 28 1 Kelli, Fernando EUG 13

ADDITIONAL BATTING DEPARTMENTAL LEADERS SACRIFICE HITS -- Tanner Kirwer, VAN, 4 SACRIFICE FLIES -- Vinny Capra, VAN and Joey Rose, HIL, 6 each HIT BY PITCH -- Curtis Terry, SPO, 11 INTENTIONAL BASE ON BALLS -- Curtis Terry, SPO and Andy Yerzy, HIL, 3 each CAUGHT STEALING -- Fernando Kelli, EUG , 13 GROUNDED INTO DOUBLE PLAY -- Diego Rincones, SK, 11

2 Perez, Jorge

3 Edie Mikey

3 Harris, Cade

3 McCarthy, Jake

SK

HIL

ADDITIONAL PITCHING DEPARTMENTAL LEADERS WINNING PERCENTAGE -- Seth Nordlin, SPO . .800 HITS ALLOWED -- Pearson McMahan, BOI, 92 AT-BATS AGAINST -- Orlando Razo, EVE, 290 TOTAL BATTERS FACED -- Pearson McMahan, BOI, 325 RUNS ALLOWED -- Pearson McMahan, BOI, 54 EARNED RUNS ALLOWED -- Pearson McMahan, BOI, 46 SACRIFICE HITS ALLOWED -- Orlando Razo, EVE, 3 SACRIFICE FLIES ALLOWED -- Miguel Figueroa, SK, 8 HIT BATTERS -- Tai Tiedemann, SPO and Sam Keating, TRI, 12 each WILD PITCHES -- Jose Albertos, EUG, 16 BALKS -- Faustino Carrera, EUG, 3

Miscellaneous Batting/Pitching Achievements

MISCELLANEOUS BATTING/PITCHING ACHIEVEMENTS (LISTED CHRONOLOGICALLY IN EACH CATEGORY)

DATE	BATTER	TEAM	OPPONENT	PITCHER
JUN 26	Mc Gregory Contreras	Vancouver	Tri-City	Joe Galindo
JUL 4	Kyle McPherson	Salem-Keizer	Hillsboro	Ryan Ricci
JUL 5	Jesus Severino	Vancouver	Everett	Ivan Fortunato
JUL 9	Joey Bart	Salem-Keizer	Boise	Alec Byrd
JUL 11	Terrin Vavra	Boise	Vancouver	Will McAffer
JUL 27	Nico Giarratano	Salem-Keizer	Everett	Penn Murfee
JUL 29	Jake Brodt	Vancouver	Eugene	Mitch Stophel
JUL 29	Connor Kopach	Everett	Salem-Keizer	Norwith Gudino
AUG 3	Jonathan Sierra	Eugene	Spokane	Scott Engler
AUG 9	Jake Slaughter	Eugene	Everett	Cody Mobley
AUG 10	Robinson Cano	Everett	Eugene	Sean Barry
AUG 23	Tanner Gardner	Spokane	Salem-Keizer	Ryan Walker
AUG 30	Brennon Kaleiwahea	Eugene	Salem-Keizer	Blake Rivera
3-HOME	RUN GAMES FOR BA	TTERS		
DATE	BATTER	TEAM	AB/OTHER HITS	OPPONENT
HIT FOR	CYCLE			
DATE	BATTER	TEAM	HITS/AT-BATS	OPPONENT
5-HIT G	AMES FOR BATTERS			
DATE	BATTER	TEAM	AT-BATS	OPPONENT
JUL 14	Matt Hearn	Boise	6	Vancouver
AUG 1	Bobby Honeyman	Everett	5	Boise

Miscellaneous Batting/Pitching Achievements

FIRST ON CATCHER INTERFERENCE

BATTER	TEAM	OPP	CATCHER	PITCHER
Matt Hearn	BOI	SK	Ricardo Genoves	Gregory Santos
Aldemar Burgos	TRI	EVE	Jake Anchia	AJ Franks
Andy Yerzy	HIL	TRI	Jose Lezama	Angel Acevedo
Cal Raleigh	EVE	HIL	Andy Yerzy	Cristofer Ogando
	Matt Hearn Aldemar Burgos Andy Yerzy	Matt Hearn BOI Aldemar Burgos TRI Andy Yerzy HIL	Matt Hearn BOI SK Aldemar Burgos TRI EVE Andy Yerzy HIL TRI	Matt Hearn BOI SK Ricardo Genoves Aldemar Burgos TRI EVE Jake Anchia Andy Yerzy HIL TRI Jose Lezama

LOW-HIT GAMES

TYPE DATE PITCHER TEAM OPP RESULT

COMBINATION SHUTOUTS

DATE	TEAM	PITCHERS
JUN 15	Eugene	Carrera, 6.0; Geekie, 2.0; Aquino, L, 1.0; (VS Vancouver)
JUN 17	Tri-City	Bellinger, 5.0; Guzman, J, 1.0; Galindo, 1.0; Lopez, Di, 1.0; Kuzia, 1.0; (VS Salem-Keizer)
JUN 18	Eugene (#2)	Williams, 6.0; Aquino, L, 2.0; Geekie, 1.0; (VS Vancouver)
JUN 19	Salem-Keizer	Winn, 2.0; Bates, S, 2.0; DuBord, 2.0; De La Rosa, 3.0; (VS Tri-City)
JUN 21	Hillsboro	Tabor, 4.0; Stout, 2.0; McKenna, 2.0; Rodriguez, 1.0; (VS Eugene)
JUN 21	Everett	Hernandez, C, 6.0; Mobley, 2.0; Franks, 1.0; (VS Vancouver)
JUN 25	Spokane	Dease, 7.0; Chandler, 2.0; (VS Vancouver)
JUL 1	Hillsboro (#2)	Tabor, 5.0; Castillo, L, 2.0; Tunnell, 1.0; Stout, 1.0; (VS Spokane)
JUL 2	Vancouver	Wymer, 3.0; Watts, 3.0; Murray, 2.0; McAffer, W, 1.0; (VS Salem-Keizer)
JUL 3	Everett (#2)	Caraballo, J, 6.0; Perez, U, 2.0; Ellingson, 1.0; (VS Eugene)
JUL 6	Vancouver (#2)	Winckowski, 5.0; McKown, 2.0; Watts, 2.0; (VS Everett)
JUL 7	Tri-City (#2)	Perez. R, 5.2; Kulman, 1.1; Sung, 1.0; Mosser, 1.0; (VS Everett)
JUL 8	Tri-City (#3)	Acevedo, 6.0; Galindo, 1.0; Kuzia, 1.0; Dallas, 1.0; (VS Everett)
JUL 9	Vancouver (#3)	Espada, J, 5.0 ; Nunez, J, 1.0 ; (VS Spokane)
JUL 11	Hillsboro (#3)	Weiss, 1.0; Hernandez, K, 5.0; Castillo, L, 0.2; McKenna, 1.1; Lin, 1.0; (VS Tri-City)
JUL 13	Boise	Ausua, 4.0; Pate, 2.0; Hepple, 2.0; Valdez, J, 1.0; (VS Vancouver)
JUL 19	Vancouver (#4)	Murray, 2.0; Wymer, 3.0; Stadler, 3.0; Law, 1.0; (VS Hillsboro)
JUL 21	Boise (#2)	Valdespina, 5.0; Lackey, 2.0; Williams, 2.0; (VS Everett)
JUL 29	Spokane (#2)	Latz, 6.0; Uvila, 2.2; Clase, 0.1; (VS Hillsboro)
AUG 3	Vancouver (#5)	Pondler, 6.0; Watts, 1.0; Reyes, 2.0; (VS Hillsboro)
AUG 4	Vancouver (#6)	Winckowski, 6.0; Pulido, 2.0; Johnson, C, 1.0; (VS Hillsboro)
AUG 9	Hillsboro (#4)	Mercer, 3.0; Miller, 1.0; McKenna, 1.2; Rodriguez, 1.1; Pimentel, 2.0; (VS Tri-City)
AUG 10	Hillsboro (#5)	Goddard, 3.0; Francis, 3.0; Santana, Y, 1.1; Green, 1.2; (VS Tri-City)
AUG 11	Everett (#3)	Razo, 6.0; Brown, 2.0; Murfee, 1.0; (VS Eugene)
AUG 16	Tri-City (#4)	Cruz, 4.0; Kulman, 2.0; Kuzia, 3.0; (VS Vancouver)
AUG 17	Boise (#3)	Byrd, 6.0; Biechler, 2.0; Poulin, 1.0; (VS Eugene)
AUG 18	Vancouver (#7)	Pondler, 5.0; Pulido, 2.0; Law, 2.0; (VS Spokane)
AUG 19	Vancouver (#8)	Winckowski, 7.0; Stadler, 1.0; Johnson, C, 1.0; (VS Spokane)
AUG 21	Spokane (#3)	Nordlin, 7.0; Robertson, 2.0; (VS Everett)
AUG 23	Eugene (#3)	Ramos, E, 6.1; Palma, 1.2; McCauley, 1.0; (VS Tri-City)
AUG 24	Hillsboro (#6)	Mercer, 2.0; Lin, 3.0; Miller, 1.0; Garcia, J, 2.0; Green, 1.0; (VS Everett)
AUG 27	Boise (#4)	Byrd, 5.0; Schreiber, B, 1.0; Olivares, K, 1.0; Lackey, 1.0; Valdez, J, 1.0; (VS Vancouver)
AUG 27	Tri-City (#5)	Guzman, M, 5.0; Kulman, 2.0; Guerrero, 1.0; Galindo, 1.0; (VS Eugene)
SEP 1	Spokane (#4)	Latz, 5.2; Uvila, 2.1; Meyer, R, 1.0; (VS Vancouver)

Leading Batting Qualifiers

(MINIMUM 2.7 PA/LEAGUE GAMES)

	TE	200			_		20	20	un	201	70	-	00	0.0	-00	000	01.0	****	000
NAME	TEAM	POS	G	AB	R	H	<u>2B</u>	3B	HR	RBI	TB	BB	SO	SB	CS	OBP	SLG	AVG	OPS
Diosbel Arias Bobby Honeyman	SPO	3B 3B	61 58	224	43 32	82 79	15	4	3	29	110	12	39	5	3	.451	.491	.366	.942
Curtis Terry	SPO	1B	67	246	51	83	17	2	15	60	149	32	64	1	1	.434	.606	.337	1.040
Owen Miller	TRI	SS	49	191	22	64	8	3	2	20	84	15	24	4	4	.395	.440	.335	.835
Diego Rincones	SK	LF	61	257	30	81	15	0	7	34	117	10	32	0	0	.357	.455	.315	.813
Wander Franco	SK	1B	56	210	36	66	24	2	5	36	109	13	41	0	1	.351	.519	.314	.870
Kyle McPherson	SK	2B	65	280	49	88	23	3	7	32	138	23	44	2	4	.370	.493	.314	.863
Luke Morgan	BOI	CF	67	260	46	81	17	7	4	39	124	24	60	16	3	.374	.477	.312	.851
Otto Lopez	VAN	2B	51	175	31	52	7	4	3	22	76	26	21	13	6	.390	.434	.297	.825
Andy Yerzy	HIL	С	63	239	30	71	11	1	8	34	108	28	67	0	0	.382	.452	.297	.834
Jake McCarthy	HIL	CF	55	208	33	60	17	3	3	18	92	22	40	20	8	.378	.442	.288	.820
Daniel Jipping	BOI	1B	59	207	37	59	10	2	10	33	103	29	62	15	1	.379	.498	.285	.877
Charlie McConnell	EVE	RF	65	225	32	64	5	1	4	24	83	13	36	11	4	.322	.369	.284	.691
Willie MacIver	BOI	С	54	194	25	55	10	3	5	30	86	18	44	4	6	.358	.443	.284	.801
Tanner Kirwer	VAN	CF	61	218	32	61	13	6	4	22	98	16	58	28	6	.333	.450	.280	.783
David Villar	SK	3B	56	226	36	63	22	0	13	42	124	16	67	0	0	.332	.549	.279	.881
Connor Kopach	EVE	SS	61	212	36	58	15	3	2	27	85	27	58	14	4	.362	.401	.274	.763
Jorge Perez	HIL	LF	63	217	30	59	12	2	2	29	81	25	34	19	11	.348	.373	.272	.722
Blake Hunt	TRI	С	56	207	34	56	13	0	3	25	78	27	56	2	1	.371	.377	.271	.748
Mc Gregory Contreras	VAN	LF	59	215	27	56	11	4	8	30	99	9	69	6	4	.318	.460	.260	.778
Josh Stowers	EVE	CF	58	200	32	52	15	0	5	28	82	37	57	20	4	.380	.410	.260	.790
Nick Rodriguez	EVE	1B	57	195	34	50	10	0	7	24	81	12	46	2	1	.305	.415	.256	.720
Michael Curry	TRI	LF	54	203	23	52	11	1	2	29	71	15	42	1	2	.317	.350	.256	.666
Jonathan Sierra	EUG	RF	68	243	28	62	15	1	3	29	88	22	60	10	4	.318	.362	.255	.680
Danny Edgeworth	BOI	3B	54	216	34	55	15	2	1	34	77	11	49	5	3	.297	.356	.255	.654
Julio Pablo Martinez	SPO	CF	60	234	49	59	9	5	8	21	102	34	69	11	6	.351	.436	.252	.786
Ryne Ogren	EVE	SS	55	188	26	47	9	1	3	31	67	23	43	5	1	.344	.356	.250	.700
Nelson Velazquez	EUG	LF	72	264	35	66	18	2	11	33	121	23	81	12	4	.322	.458	.250	.780
Cade Harris	BOI	RF	59	205	40	51	6	1	8	25	83	43	69	13	8	.386	.405	.249	.791
Tanner Gardner	SPO	LF	51	186	23	46	6	1	5	30	69	17	47	6	3	.309	.371	.247	.680
Luis Asuncion	TRI	1B	63	237	34	58	18	0	6	28	94	10	67	3	3	.287	.397	.245	.683
Griffin Conine	VAN	RF	55	206	24	49	14	2	7	30	88	19	63	5	0	.309	.427	.238	.736
Fernando Kelli	EUG	CF	71	237	29	56	5	0	3	16	70	19	73	28	13	.308	.295	.236	.603
Joey Rose	HIL	3B	61	242	23	57	21	2	8	42	106	14	79	3	2	.279	.438	.236	.717
Justin Paulsen	TRI	1B	55	204	28	47	8	2	5	25	74	25	59	1	1	.317	.363	.230	.680
Robinson Medrano	SK	1B	54	196	27	45	6	2	9	23	82	26	66	0	0	.338	.418	.230	.756
Ryan Garcia	EVE	OF	54	189	24	42	10	1	5	22	69	21	33	2	0	.300	.365	.222	.666
Francis Martinez	HIL	1B	66	248	27	55	15	1	8	33	96	16	88	0	0	.275	.387	.222	.662
Tre Carter	TRI	CF	67	233	33	51	5	5	5	28	81	21	63	10	3	.285	.348	.219	.632
Keshawn Lynch	HIL	2B	61	210	27	45	10	2	1	14	62	22	45	9	4	.297	.295	.214	.592
Starling Joseph	SPO	RF	59	205	26	42	7	0	11	30	82	11	86	0	4	.264	.400	.205	.664
Luis Vazquez	EUG	SS	59	197	22	38	10	0	3	19	57	14	48	11	4	.253	.289	.193	.543

Leading Pitching Qualifiers

(MINIMUM 0.8 IP/LEAGUE GAMES)

NAME	TEAM	W	<u>L</u>	ERA	G	GS	CG	SHO	sv	<u>IP</u>	H	R	ER	HR	нв	вв	so	WHIP	HLD	GF
Faustino Carrera	EUG	5	2	2.54	13	9	0	0	0	67.1	48	20	19	4	4	19	58	1.00	0	0
Josh Winckowski	VAN	4	5	2.78	13	13	0	0	0	68.0	68	27	21	2	6	15	71	1.22	0	0
Orlando Razo	EVE	5	3	3.24	15	15	0	0	0	77.2	74	34	28	10	2	25	65	1.27	0	0
Matt Tabor	HIL	2	1	3.26	14	14	0	0	0	60.2	59	26	22	4	4	13	46	1.19	0	0
Elio Silva	VAN	3	4	3.82	14	13	0	0	0	66.0	56	33	28	6	3	20	40	1.15	0	1
Seth Nordlin	SPO	4	1	3.82	13	12	0	0	0	68.1	63	31	29	7	3	14	79	1.13	0	1
Angel Acevedo	TRI	4	3	3.88	12	11	0	0	0	65.0	55	30	28	1	3	16	54	1.09	0	0
Jake Latz	SPO	6	2	3.93	13	13	0	0	0	71.0	63	39	31	4	4	24	67	1.23	0	0
Kenny Hernandez	HIL	6	3	4.37	16	5	0	0	0	68.0	81	34	33	11	2	7	59	1.29	0	1
Carlos Hernandez	EVE	3	5	4.60	14	13	0	0	0	60.2	63	36	31	5	8	21	46	1.38	0	0
Jheyson Caraballo	EVE	4	5	5.12	14	14	0	0	0	63.1	69	40	36	6	8	25	48	1.48	0	0
Pearson McMahan	BOI	3	5	6.03	15	14	0	0	0	68.2	92	54	46	7	3	33	62	1.82	0	0

League Attendance - since 2009

TEAM	2009	2010	2011	2012	2013	2014	2015	2016	2017	2018
Boise	103,783	105,671	98,860	91,167	91,324	87,519	109,945	114,476	121,455	126,192
Eugene	125,475	107,561	114,690	115,569	112,028	108,067	120,931	121,587	125,297	125,967
Everett	89,929	90,079	96,345	95,929	92,489	92,642	100,613	104,162	110,161	111,599
Hillsboro/Yak	72,881	70,695	66,545	61,895	135,167	138,732	143,412	131,851	128,416	130,286
Salem-Keizer	106,590	96,219	105,973	101,785	98,024	95,083	85,851	80,469	81,011	72,094
Spokane	174,941	175,287	183,458	179,880	187,371	193,865	188,956	187,848	196,653	198,423
Tri-City	84,198	84,921	85,953	86,095	83,987	85,679	96,022	86,886	86,461	86,283
Vancouver	149,297	154,592	162,162	164,461	184,042	180,187	215,535	222,363	239,527	239,,086
TOTALS	907,094	885,025	913,986	896,781	984,432	981,774	1,051,265	1,049,642	1,088,981	1,089,930

Batters and Pitchers of the Week

BATTERS-OF-THE-WEEK	PITCHERS-OF-THE-WEEK
JUN 24 Diego Rincones, SK	Jeff Steffens, EUG
JULY 1 Curtis Terry, SPO	Norwith Gudino, SK
JULY 8 Luis Castro, BOI	Adrian Del Moral, HIL
JULY 15 Joey Bart, SKI	Hans Crouse, SPO
JULY 22 Curtis Terry, SPO	Pearson McMahan, BOI
JULY 29 Mc Gregory Contreras, VAN	Jose Espada, VAN
AUG 5 Bobby Honeyman, EVE	Josh Winckowski, VAN
AUG 12 Diego Rincones, SK	Orlando Razo, EVE
AUG 19 Jorge Perez, HIL	Josh Winckowski, VAN
AUG 26 Kyle McPherson, SK	Eury Ramos, EUG
Wander Franco, SK	Jake Latz, SPO

Leading Catchers

(Minimum Fielding: # of games played by a catcher must equal or be greater than 0.5*league games)

CATCHER	CLUB	CS	SB	ATT	PCT
Yerzy, Andy	Hillsboro	16	36	52	.308
Hunt, Blake	Tri-City	26	63	89	.292

CAUGHT STEALING/STOLEN BASES AGAINST EFFICIENCY

CLUB	CS	SB	ATT	PCT
Boise Hawks	49	73	122	.402
Salem-Keizer Volcanoes	40	73	113	.354
Everett AquaSox	42	78	120	.350
Spokane Indians	35	82	117	.299
Tri-City Dust Devils	39	93	132	.295
Hillsboro Hops	28	72	100	.280
Vancouver Canadians	31	80	111	.279
Eugene Emeralds	35	110	145	.241
TOTALS	299	661	960	.311

Additional Fielding Leaders

FIRST BASE

MOST GAMES -- Francis Martinez, Hillsboro, 53

MOST TOTAL CHANCES -- Francis Martinez, Hillsboro, 459

MOST DOUBLE PLAYS -- Francis Martinez, Hillsboro, 36

MOST PUTOUTS -- Francis Martinez, Hillsboro, 430

MOST ASSISTS -- Justin Paulsen, Tri-City, 41

MOST ERRORS -- Daniel Jipping, Boise, 8

SECOND BASE

MOST GAMES -- Keshawn Lynch, Hillsboro, 50

MOST TOTAL CHANCES -- (TIE) Keshawn Lynch, Hillsboro and Kyle McPherson, Salem-Keizer, 203 each

MOST PUTOUTS -- Keshawn Lynch, Hillsboro, 93

MOST ASSISTS -- Kyle McPherson, Salem-Keizer, 116

MOST ERRORS -- Nick Podkul, Vancouver, 8

MOST DOUBLE PLAYS -- Nick Podkul, Vancouver, 28

THIRD BASE

MOST GAMES -- David Villar, Salem-Keizer, 55

MOST TOTAL CHANCES -- David Villar, Salem-Keizer, 163

MOST PUTOUTS -- David Villar, Salem-Keizer, 39

MOST ASSISTS -- David Villar, Salem-Keizer, 111

MOST ERRORS -- David Villar, Salem-Keizer, 13

MOST DOUBLE PLAYS -- (TIE) Jeff Bohling, Boise and Jose Caballero, Hillsboro, 7 each

SHORTSTOP

MOST GAMES -- Luis Vazquez, Eugene, 50

MOST TOTAL CHANCES -- Luis Vazquez, Eugene, 236

MOST PUTOUTS -- Luis Vazquez, Eugene, 88

MOST ASSISTS -- Luis Vazquez, Eugene, 141

MOST ERRORS -- Connor Kopach, Everett, 12

 ${\tt MOST\ DOUBLE\ PLAYS\ --\ Luis\ Vazquez,\ Eugene,\ 34}$

OUTFIELD

MOST GAMES -- (TIE) Luke Morgan, Boise and Tre Carter, Tri-City, 66 each

MOST TOTAL CHANCES -- Julio Pablo Martinez, Spokane, 148

MOST PUTOUTS -- Julio Pablo Martinez, Spokane, 140

MOST ASSISTS -- Diego Rincones, Salem-Keizer, 11

MOST ERRORS -- Nelson Velazquez, Eugene, 7

MOST DOUBLE PLAYS -- (TIE) Charlie McConnell, Everett and Mikey Edie, Salem-Keizer, 2 each

CATCHER

MOST GAMES -- Blake Hunt, Tri-City, 47

MOST TOTAL CHANCES -- Blake Hunt, Tri-City, 486

MOST PUTOUTS -- Blake Hunt, Tri-City, 422

MOST ASSISTS -- Blake Hunt, Tri-City, 55

MOST ERRORS -- Blake Hunt, Tri-City, 9

MOST DOUBLE PLAYS -- Andy Yerzy, Hillsboro, 5

MOST PASSED BALLS -- Jonathan Soto, Eugene, 11

PITCHER

MOST GAMES -- Jefry Valdez, Boise, 27

MOST TOTAL CHANCES -- Faustino Carrera, Eugene, 19

MOST PUTOUTS -- (TIE) Adrian Martinez, Tri-City and Angel Acevedo, Tri-City and Jheyson Caraballo, Everett and Sam Keating,

Tri-City and Tai Tiedemann, Spokane, 6 each

MOST ASSISTS -- Faustino Carrera, Eugene, 14

MOST ERRORS -- Cole Bellinger, Tri-City, 5

MOST DOUBLE PLAYS -- (TIE) Casey Ryan, Eugene and Juan Nunez, Vancouver and Nick Bush, Boise and Randy Pondler, Vancouver, 2 each

Class AAA International	Teams 14	Class A, Sh New York-	nort Season Penn	Teams 14
Pacific Coast	16	Northwest		8
Mexican	16			
		Rookie		
Class AA		Appalachi	an	10
Eastern	12	Pioneer		8
Southern	10	Arizona		13
Texas	8	Gulf Coast		16
		Dominicar	1	45
Class A		Venezuela	n	8
California	10	Mexican A	cademy	16
Carolina	8			
Florida State	12	Total	20 Leagues, 274	Teams
Midwest	16			
South Atlantic	14			

2019 Umpiring Crews

Andrew Clark & Kyle Stutz Nathan Diederich & Kellen Martin Nick McFarland & Guillermo Rodriguez Bryan Van Vranken & Willie Traynor

League Executive of the Year	Bob Flannery, Boise
Larry MacPhail Promotional Trophy	Eugene Emeralds
Rawlings Woman Executive of the Year	Ann Shively, Tri-City
John H. Johnson President's Trophy	Vancouver Canadians
Bob Richmond Award	
John Henry Moss Community Service	Rick Nelson, Salem-Keizer
NWL Woman Executive of the Year	Ann Shively, Tri-City
Charles K. Murphy Patriot Award	Jerry Howard, Salem-Keizer

DID YOU KNOW?

A look back at those who helped mold the Northwest League


Former Northwest League Umpire-In-Chief Bob Albrecht, now 84 years old, once handled 80 NWL games in 70 days. The native of Illinois will be inducted into the Vallejo Sports Hall of Fame this summer after a lengthy career behind the mask. Why Vallejo, California's Hall of Fame when he's originally from the Midwest? A 39-year career in education at the high school level helped pay the bills while Albrecht pursued his dreams as an umpire.



History & Function of Minor League Baseball

The National Association of Professional Baseball Leagues, now known as Minor League Baseball, was formed on September 5, 1901 from a meeting of Minor League executives at the Leland Hotel in Chicago. The President of the Eastern League, Patrick T. Powers, was elected as the first President of the NAPBL. Fourteen leagues and 96 clubs were members during the first season in 1902. The first NA office was established in Auburn, N.Y., under President Powers and successfully run by Secretary-Treasurer John H. Farrell. By the time Powers left office in 1909, there were 35 leagues and 246 clubs. In 1910, Michael Sexton became President. In his first few years, wars between the Major Leagues and the outlaw Federal League hurt the Minors. The Federal League raided top Minor League teams, as well as National and American League teams, for players and territory. Sexton led a fight at the


1914 Winter Meetings to fight off a bid from radicals for the Minor Leagues to desert the Major Leagues and back the Federal League. For 22 years, Sexton presided over the Minor Leagues, leaving at the height of the Depression in 1932. But during his time, peace was restored and the Minor Leagues began to flourish. Trautman moved the office to Columbus, Ohio, as he began a 16-year reign as President. The year 1949 saw 59 leagues and 448 clubs, both all-time highs, attract 39,640,443 fans, a record that stood for 54 years. However, the advent of television and, in Trautman's last two years, Major League expansion, would begin to cut into attendance. There were 20 leagues and 132 clubs in 1964 and attendance was only 10



million. By the time Piton left office in 1971, membership was back to 155 clubs.

With the election of Henry I. Peters as President in December 1971, the NA was headed for another move. In September 1973, the office found its fourth home on Fourth Street South in St. Petersburg, Fla. Peters left in 1975 to become General Manager of the Baltimore Orioles. Robert R. "Bobby" Bragan became President in January 1976, and by 1978 there were 158 clubs. Mike Moore, who had been Chief Administrative Officer of the NA, was elected President during the 1991 Baseball Winter Meetings. One of his first moves after taking over in January 1992, was to convene a constitutional convention that would rewrite the National Association Agreement, the by-laws that spell out the relationship between the NA and its member leagues. It was an agreement that had not materially changed in nearly a century of existence.

The NA had phenomenal growth under the leadership of Moore, who retired in December 2007, after 16 years as President. In 1991, prior to becoming President, he established an agency agreement partnership between the Professional Baseball Promotion Corporation, a NAPBL subsidiary, and Major League Baseball Properties to authorize licensed merchandise on an international basis. From a humble beginning in the early 1990s, merchandise sales have averaged about \$45-million since 2000. The Promo Corp. branched out into national marketing in 1993, providing a central office that allows national sponsors to work with any number of Minor League teams on a local level or in any combination up to a national program.



million in sponsorships to member clubs, since its inception. There were several major accomplishments for the 1998 season, including the realignment of Triple-A baseball from three leagues into two and establishing the Triple-A World Series, which was played in Las Vegas (1998-2000). The Triple-A championship series resumed, in a one-game format played in Oklahoma City, in 2006. Another subsidiary, Professional Baseball Umpire Corp., was formed to operate and maintain the umpire program for the 16 domestic leagues, under terms of

This, too, has had great success, starting

the historic 10-year Professional Baseball Agreement that was negotiated with Major League Baseball. Minor League Baseball celebrated its centennial season in 2001 by attracting 38,808,339 fans, its third highest total in history at the time.

Minor League Baseball has been a continuing success story at the box office. The 2008 regular season attendance total of 43,263,740, established a new all-time record for the fifth straight year. Total regular season attendance has increased in 24 of the last 29 seasons and has surpassed 33-million for 16 straight years, a level not attained since the late 1940s when membership consisted of more than 50 leagues and more than 400 teams. In 2009, there were 15 leagues with 176 teams that charged admission. Another important function of the

National Association office is the running of Baseball's annual Winter Meetings, the convention of professional baseball, in conjunction with the Commissioner's Office. At the Winter Meetings, the Promo Corp. conducts the annual Baseball Trade Show, where merchandisers and manufacturers display the goods that will fill stadium novelty stands and souvenir shops in the year ahead, and conducts business seminars for member teams. The Promo Corp. also runs Professional Baseball Employment Opportunities (PBEO), which assists candidates seeking jobs in pro baseball. Pat O'Conner took over as Minor League Baseball's 11th President in January 2008. He was elected to a four-year term, after serving as Chief Operating Offi-



cer, Moore's top aide, for 15 years. Highlights of O'Conner's first two years in office include the realignment of two Class A leagues; the organization-wide bundling of internet rights; satellite operations and training centers at the historic Dodgertown complex in Vero Beach, Fla., and at the historic Durham Athletic Park in Durham, N.C.; expanded member input through revised organizational committee structure; a first-ever Diversity Initiative; a "Green Team" initiative to make Minor League Baseball teams and stadiums more eco-friendly and cost effective; and the location of new office space comprised of three buildings, totaling 14,000 square feet, on 16th Street North in St. Petersburg, Fla.

With files from milb.com

Championship Teams of NWL Predecessors

A list of the top 5 performers by category

A complete series-by-series breakdown of all scheduled games

1901	Northwest League Portland	Winning Pct. .675	1937	rn Intern'l League Wenatchee	Winning Pct. .603
		.675 .608	1337		
1902	Butte	.608	1938	Tacoma won WIL Ch Yakima	.583
	National League Butte	F70	1330	Bellingham won WIL	
1903		.578	1939	Wenatchee	.601
1904	Boise	.625	כככו		
	vestern League	F0.C	1940	Tacoma won WIL Ch	umpionsmp .587
1905	Vancouver (1st half)	.586	1940	Spokane	
	Everett (2nd half)	.667	1941	Tacoma won WIL Ch Spokane	411191011S111P .669
1000	Everett won league c		1941	Vancouver	.594
1906	Tacoma	.600	1942		
1907	Aberdeen	.625	1946	WIL did not operate	
1908	Vancouver	.578		Wenatchee	.633
1909	Seattle	.653	1947	Vancouver	.566
1910	Spokane	.596	1948	Spokane	.614
1911	Vancouver	.628	1949	Yakima	.660
1912	Seattle	.600	1050	Vancouver won WIL (
1913	Vancouver	.600	1950	Yakima	.613
1914	Vancouver	.632	1951	Spokane	.655
1915	Seattle	.564	1952	Victoria	.631
1916	Spokane	.622	1953	Salem (1st half)	.635
1917	Great Falls	.592		Spokane (2nd half)	.590
1918	Seattle	.588		Spokane won WIL Ch	
	Coast International Le	_	1954	Vancouver (1st half)	.636
1919	Seattle	.590		Lewiston (2nd half)	.629
1920	Victoria (1st half)	.600		Vancouver won WIL (.hampionship
	Yakima (2nd half)	.710			
1921	Yakima	.660			
1922	Calgary	.600			
Leaque	disbanded on June 18,	1923			

Boise H	awks	Eugene E	meralds
June 14-16	@Salem-Keizer	June 14-16	Hillsboro
June 17-20	Everett	June 17-20	@Vancouver
June 21-24	@Spokane	June 21-24	Tri-City
June 25-27	Eugene	June 25-27	@Boise
June 28-30	Salem-Keizer	June 28-30	@Hillsboro
July 1-3	@Everett	July 1-3	@Tri-City
July 4-6	Tri-City	July 4-6	Everett
July 7-9	@Hillsboro	July 7-8	Salem-Keizer
July 11-13	Hillsboro	July 10-13	@Salem-Keizer
July 14-16	Eugene	July 14-16	@Boise
July 17-19	@Salem-Keizer	July 17-19	Hillsboro
July 20-22	Salem-Keizer	July 20-22	@Hillsboro
End of 1st Half		End of 1st Half	
July 23-25	@Eugene	July 23-25	Boise
July 26-28	Hillsboro	July 26-28	@Salem-Keizer
July 29-Aug 1	Vancouver	July 29-Aug 1	Spokane
Aug 2-4	@Eugene	Aug 2-4	Boise
Aug 6 - NWL vs	PBL All-Star Game @ Boise	Aug 6 - NWL vs	PBL All-Star Game @ Boise
Aug 8-10	Eugene	Aug 8-10	@Boise
Aug 11-13	Spokane	Aug 11-13	Vancouver
Aug 14-16	@Hillsboro	Aug 14-16	Salem-Keizer
Aug 17-19	@Vancouver	Aug 17-19	@Spokane
Aug 20-22	@Salem-Keizer	Aug 20-22	Hillsboro
Aug 23-26	@Tri-City	Aug 23-26	@Everett
Aug 28-30	@Hillsboro	Aug 28-31	Salem-Keizer
Aug 31-Sep 2	Hillsboro	Sep 1-2	@Salem-Keizer

2019 League Schedule

A complete series-by-series breakdown of all scheduled games

Everett	AquaSox	Hillsb	ooro Hops	Salem-	-Keizer Volcanoes	Spokane	Indians
June 14-16	@Tri-City	June 14-16	@Eugene	June 14-16	Boise	June 14-16	@Vancouver
June 17-20	@Boise	June 17-20	@Tri-City	June 17-20	Spokane	June 17-20	Salem-Keizer
June 21-24	Salem-Keizer	June 21-24	Vancouver	June 21-24	@Everett	June 21-24	Boise
June 25-27	Vancouver	June 25-27	@Salem-Keizer	June 25-27	Hillsboro	June 25-27	Tri-City
June 28-30	@Tri-City	June 28-30	Eugene	June 28-30	@Boise	June 28-30	@Vancouver
July 1-3	Boise	July 1-3	Vancouver	July 1-3	@Spokane	July 1-3	Salem-Keizer
July 4-6	@Eugene	July 4-6	Spokane	July 4-6	Vancouver	July 4-6	@Hillsboro
July 7-9	@Vanvouver	July 7-9	Boise	July 7-8	@Eugene	July 7-9	Tri-City
July 11-13	Vancouver	July 11-13	@Boise	July 10-13	Eugene	July 11-13	@Tri-City
July 14-16	@Spokane	July 14-16	Salem-Keizer	July 14-16	@Hillsboro	July 14-16	Everett
July 17-19	@Tri-City	July 17-19	@Eugene	July 17-19	Boise	July 17-19	Vancouver
July 20-22	Spokane	July 20-22	Eugene	July 20-22	@Boise	July 20-22	@Everett
End of 1st Half		End of 1st Half		End of 1st Half		End of 1st Half	
July 23-25	@Vancouver	July 23-25	Salem-Keizer	July 23-25	@Hillsboro	July 23-25	@Tri-City
July 26-28	Tri-City	July 26-28	@Boise	July 26-28	Eugene	July 26-28	Vancouver
July 29-Aug 1	@Hillsboro	July 29-Aug 1	Everett	July 29-Aug 1	Tri-City	July 29-Aug 1	@Eugene
Aug 2-4	Spokane	Aug 2-4	Salem-Keizer	Aug 2-4	@Hillsboro	Aug 2-4	@Everett
Aug 6 - NWL vs	PBL All-Star Game @ Boise	Aug 6 - NWL vs	: PBL All-Star Game @ Boise	Aug 6 - NWL vs	PBL All-Star Game @ Boise	Aug 6 - NWL vs	PBL All-Star Game @ Boise
Aug 8-10	@Vancouver	Aug 8-10	@Salem-Keizer	Aug 8-10	Hillsboro	Aug 8-10	Tri-City
Aug 11-13	Hillsboro	Aug 11-13	@Everett	Aug 11-13	@Tri-City	Aug 11-13	@Boise
Aug 14-16	Tri-City	Aug 14-16	Boise	Aug 14-16	@Eugene	Aug 14-16	Vancouver
Aug 17-19	@Salem-Keizer	Aug 17-19	Tri-City	Aug 17-19	Everett	Aug 17-19	Eugene
Aug 20-22	Spokane	Aug 20-22	@Eugene	Aug 20-22	Boise	Aug 20-22	@Everett
Aug 23-26	Eugene	Aug 23-26	@Spokane	Aug 23-26	@Vancouver	Aug 23-26	Hillsboro
Aug 28-30	@Spokane	Aug 28-30	Boise	Aug 28-Sep 1	@Eugene	Aug 28-30	Everett
Aug 31-Sep 2	Vancouver	Aug 31-Sep 2	@Boise	Aug 31-Sep 2	Eugene	Aug 31-Sep 2	@Tri-City

2019 League Schedule

Tri-City Dust Devils

Vancouver Canadians

June 14-16	Everett	June 14-16	Spokane
June 17-20	Hillsboro	June 17-20	Eugene
June 21-24	@Eugene	June 21-24	@Hillsboro
June 25-27	@Spokane	June 25-27	@Everett
June 28-30	Everett	June 28-30	Spokane
July 1-3	Eugene	July 1-3	Hillsboro
July 4-6	@Boise	July 4-6	@Salem-Keizer
July 7-9	@Spokane	July 7-9	Everett
July 11-13	Spokane	July 11-13	@Everett
July 14-16	@Vancouver	July 14-16	Eugene
July 17-19	Everett	July 17-19	@Spokane
July 20-22	@Vancouver	July 20-22	Tri-City

End of 1st Half

End of 1st Half

July 23-25	Spokane	July 23-25	Everett
July 26-28	@Everett	July 26-28	@Spokane
July 29-Aug 1	Salem-Keizer	July 29-Aug 1	@Boise
Aug 2-4	Vancouver	Aug 2-4	@Tri-City

Aug 6 - NWL vs PBL All-Star Game @ Boise Aug 6 - NWL vs PBL All-Star Game @ Boise



Record Book

Northwest League Records

Daufarmanca Dacarda

INDEX

40 FO

Performance Records		_48-58
Individual Batting	48-50	
Individual Pitching		
Individual Fielding		
Individual Service	58	
General Team Records		_59-60
Team Batting		_61-63
Team Pitching		_64-65
Team Fielding		_66
Yearly Leaders		67-78
Batting Average		
Home Runs	68	
Runs Batted In		
Stolen Bases		
Slugging Average		
On-Base Percentage		
Pitching: Lowest Earned Run Average		
Pitching: Games Won		
Pitching: Saves		
Pitching: Strikeouts		
Manager of the Year		
Most Valuable Player	78	
NWL Championship Team		_78
Yearly Standings		_79-105
Composite League Standings		_106
Affiliations		_107
Team Nicknames		_108
All-Star Teams		_109-118
50th Anniversary Team		_119



From Scranton/Wilkes-Barre to Rancho Cucamonga, from Pensacola to Hillsboro...



... MiLB.com is your source for Minor League Baseball° scores, stats, video and news in every corner of the country.

Available on your computer, tablet or mobile device!

Individual Batting Records

Highest Batting	Average, Season		
.403	Ronald McNeeley, Boise, 1976	Most Triples, Se	
owest Batting A	Average by Leader, Season	18	Thomas Agosta, Salem, 1955 (Long Season)
.304	Mark Simmons, Boise, 1993	13	James Buckner, Lewiston, 1972, (Short Season)
Highest Slugging	g Average, Short Season	Most Triples, Ga	ame
0.687	Willie Darkis, Central Oregon, 1980	3	Derrick Gibson, Bend vs. Bellingham, July 7, 1994
owest Slugging	Average, Short Season		
0.494	Reggie Thomas, Portland, 1973	Most Home Rur	
Highest On-Base	e Average, Short Season	37	John Warner, Tri-City, 1964 (Long Season)
0.556	Bob Beall, Walla Walla, 1970	25	William Darkis, Central Oregon, 1980 (Short Season)
owest On-Base	Average, Short Season	Most Home Rur	
0.409	Steven Linkous, Boise, 2017	4	Brandon Cashman, Spokane vs. Everett, June 28, 2004 (Struck out &
Most Times at B	at, Season		fouled out in first 2 at bats. Homered with bases empty in 5th, hit a
560	Glenn Beckert, Wenatchee, 1963 (Long Season)		grand slam in 6th, and hit 2-run homers in 8th & 9th.)
322	Robert Leatherwood, Eugene, 1967 (Short Season)	Most Times Hit	ting 3 Home Runs in 1 Game
√ost Times at B	at, 9-Inning Game	2	Herman Rathman, Tri-City vs. Lewiston, July 18, 1965; vs. Salem,
8	Melvin Krause, Eugene vs. Lewiston, June 29, 1957		August 6, 1965
Most Runs Score	ed, Season	Most Runs Batt	ted In, Season
129	David May, Tri-City, 1965 (Long Season)	143	Robert Duretto, Wenatchee, 1955 (Long Season)
81	Robert Beall, Walla Walla, 1970 (Short Season)	83	Robert Davis, Tri-City, 1971 (Short Season)
Most Hits, Seaso	on .	Most Stolen Ba	ses, Season
187	Herman Lewis, Yakima, 1956 (Long Season)	72	Reginald Thomas, Portland, 1974 (Accomplished in Short Season)
114	Dan Robertson, Eugene, 2008 (Short Season)	Most Stolen Ba	ses, Game
Most Hits, Game		6	Wayne Rudolph, Medford vs. Salem, July 31, 1980
6	Donald Frailey, Salem vs. Spokane, May 8, 1955	Most Sacrifice H	Hits, Season
	Ethan Blackaby, Yakima vs. Eugene, July 3, 1962	27	Richard Watson, Wenatchee, 1956 (Long Season)
	Dante Powell, Everett vs. Bellingham, Aug. 15, 1994 (11 inning game)	15	Bryan Gann, Salem-Keizer, 2000 (Short Season)
	Robb Quinlan, Boise vs. Eugene, July 10, 1999	Most Sacrifice H	Hits, Game
	Syketo Anderson, Boise vs. Salem-Keizer, June 19, 2001	2	Held by many players
	Robbie Podorsky, Tri-City vs. Boise, July 15, 2017	Most Sacrifice F	Flies, Season
Most Consecutiv	re Games Hit Safely	15	Earl (Bill) Scripture, Tri-City, 1965 (Long Season)
26	Gary Johnson, Tri-City, June 15-July 4, 1962;	12	James Gattis, Victoria, 1980;
	Anthony Laurenzi, Medford, July 17-August 14, 1982		Brad Miller, Yakima, 2006 (Short Season)
		Most Sacrifice F	Flies, Game
Most Total Bases	s, Season	3	Walter O'Neil, Tri-City vs. Wenatchee, April 25, 1961
310	Herman Lewis, Yakima, 1956 (Long Season)		
208	James Buckner, Lewiston, 1972 (Short Season)	Most Bases on I	Balls, Season
		148	Harvey Jones, Tri-City, 1960 (Long Season)
Most Doubles, S	eason	95	Robert Beall, Walla Walla, 1970 (Short Season)
43	Ethan Blackaby, Yakima, 1962 (Long Season)	Most Bases on I	
35	Conor Jackson, Yakima, 2003 (Short Season)	6	Robert Nelson, Tri-City vs. Salem, June 7, 1960
Most Doubles, G	·		Marcus Wilson, Hillsboro vs. Eugene, July 19, 2016
4	Ronald A. Jackson, Wenatchee vs. Eugene, June 2, 1957;		
	Steven Murphy, Spokane vs. Yakima, July 3,2005		

Individual Batting Records

lost Times I	Hit By Pitcher, Season	Most Games Pit	
34	J.D. Pruitt, Vancouver, 2007 (Accomplished in Short Season)	62	David Morgan, Salem, 1965 (Long Season)
lost Times I	Hit by Pitcher, Game	41	Chris Limbach, Bend, 1987 (Short Season)
4	Tyler Sanchez, Spokane vs Everett, July 25, 2015	Most Complete	Games Pitched, Season
late Appear	ances Without Official At Bat	32	Thornton Kipper, Lewiston, 1958 (Long Season
6	Robert Nelson, Tri-City vs. Salem, June 7, 1960 (6 BB);	16	Francis Hirschy, Grays Harbor, 1978 (Short Sea
	John Jaha, Tri-City vs. Bend, August 6, 1986 (5 BB, 1 HBP)		ve Complete Games
	Marcus Wilson, Hillsboro vs. Eugene, July 19, 2016 (6 BB)	36	Thornton Kipper, Lewiston, May 24, 1958 thro
	uts, Season		27 starts in 1958, first 9 in 1959)
167			age, Games Won, Season
113	Carlos Belen, Tri-City, 2015 (Short Season)	100%	Robert Wolf, Coos Bay-No. Bend, 1971 (13-0)
1ost Strikeo	•		Mark Bauer, Medford, 1983 (12-0)
7	Ruben Sierra, Jr., Spokane vs. Yakima, June 22, 2011		Edward Vande Berg, Bellingham, 1980 (9-0)
	eouts, Season		Thomas Gordon, Eugene, 1987 (9-0)
13	Richard Watson, Wenatchee, 1956 (512 AB);		Stephen Mura, Walla Walla, 1976 (7-0)
	John Dunn, Salem, 1956 (472 AB) (Long Season)		Terrance Gilmore, Spokane, 1987 (7-0)
7	Steven Smith, Walla Walla, 1976 (186 AB) (Short Season)		Clayton Hensley, Salem-Keizer, 2002 (7-0)
			Luke Nelson, Salem-Keizer, 2002 (7-0)
	Grounded into Double Play, Season		Taylor Cole, Vancouver, 2012 (6-0)
23	Jose Calero, Eugene, 1962 (Long Season - records not available 1955-58)	Most Games Wo	
17	Timothy Wallace, Boise, 1989 (Short Season)	23	Thornton Kipper, Lewiston, 1958 (Long Season
		13	Robert Wolf, Coos Bay-No. Bend, 1971;
			David Jannusch, Grays Harbor, 1978 (Short Sea
			ve Games Won, Season
		13	Robert Wolf, Coos Bay-No. Bend, June 27, 1971
		Most Games Los	
		21	Kim Elliott, Wenatchee, 1960;
		43	John Dewald, Tri-City, 1961 (Long Season)
		12	Steven Jentsch, Tri-City, 1974;
		Most Consessable	Lance Backowski, Yakima, 1997 (Short Season
			ve Games Lost, Season
		10	Roscoe Goehring, Tri-City, June 25 through Au
		Most Saves, Sea	
		23	John Pricher, Boise, 1992
		Most Shutouts,	
		9 4	Bobby Bolin, Eugene, 1959 (Long Season)
		4	Albert Choate, Tri-City, 1966 (Short Season)
			Joseph Carboni, Eugene, 1966
			David Freisleben, Tri-City, 1971
			Michael Allen, Walla Walla, 1973
		Mont Course the	Mark Bauer, Medford, 1983
		MOST COURSECUTIV	ve Shutout Games. Season

Individual Pitching Records

51

Most Games Pitch	ed, Season
62	David Morgan, Salem, 1965 (Long Season)
41	Chris Limbach, Bend, 1987 (Short Season)
Most Complete Ga	mes Pitched, Season
32	Thornton Kipper, Lewiston, 1958 (Long Season)
16	Francis Hirschy, Grays Harbor, 1978 (Short Season)
Most Consecutive	Complete Games
36	Thornton Kipper, Lewiston, May 24, 1958 through June 9, 1959 (Last
	27 starts in 1958, first 9 in 1959)
Highest Percentag	e, Games Won, Season
100%	Robert Wolf, Coos Bay-No. Bend, 1971 (13-0)
	Mark Bauer, Medford, 1983 (12-0)
	Edward Vande Berg, Bellingham, 1980 (9-0)
	Thomas Gordon, Eugene, 1987 (9-0)
	Stephen Mura, Walla Walla, 1976 (7-0)
	Terrance Gilmore, Spokane, 1987 (7-0)
	Clayton Hensley, Salem-Keizer, 2002 (7-0)
	Luke Nelson, Salem-Keizer, 2002 (7-0)
	Taylor Cole, Vancouver, 2012 (6-0)
Most Games Won,	
23	Thornton Kipper, Lewiston, 1958 (Long Season)
13	Robert Wolf, Coos Bay-No. Bend, 1971;
	David Jannusch, Grays Harbor, 1978 (Short Season)
Most Consecutive	Games Won, Season
13	Robert Wolf, Coos Bay-No. Bend, June 27, 1971 to close of season
Most Games Lost,	Season
21	Kim Elliott, Wenatchee, 1960;
	John Dewald, Tri-City, 1961 (Long Season)
12	Steven Jentsch, Tri-City, 1974;
	Lance Backowski, Yakima, 1997 (Short Season)
Most Consecutive	Games Lost, Season
10	Roscoe Goehring, Tri-City, June 25 through August 10, 1974
Most Saves, Seaso	on
23	John Pricher, Boise, 1992
Most Shutouts, Se	eason
9	Bobby Bolin, Eugene, 1959 (Long Season)
4	Albert Choate, Tri-City, 1966 (Short Season)
	Joseph Carboni, Eugene, 1966
	David Freisleben, Tri-City, 1971
	Michael Allen, Walla Walla, 1973
	Mark Bauer, Medford, 1983
Most Consecutive	Shutout Games, Season
4	Joseph Carboni, Eugene, 1966: July 4 vs. Lewiston, 7 IP; July 10 vs.
	Yakima, 7 IP; July 15 vs. Tri-City, 9 IP; July 20 vs. Yakima, 9 IP;
Most Consecutive	Shutout Innings
32	Larry Loughlin, Eugene, 1965: June19-July 8, with 3 complete games,

ended by Yakima, 4th inning.

games, ended by Yakima, 1st inning.

Joseph Carboni, Eugene, 1966: July 4-July 20, with 4 complete

Individual Pitching Records

Most Inn	_	ed, Season
	281	Thornton Kipper, Lewiston, 1958 (Long Season)
	149	Francis Hirschy, Grays Harbor, 1978 (Short Season)
Most Inn		ed, Game
	17	Loren Myers, Wenatchee vs. Eugene, August 31, 1956
Most Rui	ns Allowe	•
	171	Robert Roberts, Wenatchee, 1955 (Long Season)
	94	Steven Jentsch, Tri-City, 1974; James Peterson, Grays Harbor, 1977 (SS)
Most Rui	ns Allowe	
	23	Ronald Herr, Yakima vs. Wenatchee, July 31, 1963 (7 IP)
Lowest E		n Average, Season
	0.59	Clint Brannon, Spokane, 2004
Most Ear		Allowed, Season
	148	Robert Roberts, Wenatchee, 1955 (Long Season)
	74	Steven Jentsch, Tri-City, 1974 (Short Season)
Most Ear		Allowed, Game
	21	Ronald Herr, Yakima vs. Wenatchee, July 31, 1963 (7 IP)
Most Hit	s Allowed	·
	286	Robert Roberts, Wenatchee, 1955 (Long Season)
	156	Edward Andersen, Salem, 1978 (Short Season)
Most Hit	s Allowed	•
	26	Ronald Herr, Yakima vs. Wenatchee, July 31, 1963 (7 IP)
Most Str	ikeouts, S	
	271	Bobby Bolin, Eugene, 1959 (Long Season)
	150	David Paynter, Walla Walla, 1972 (Short Season)
Most Str	ikeouts, G	
	22	Bobby Bolin, Eugene vs. Salem, July 7, 1959
	19	James Henric, Yakima vs. Wenatchee, August 19, 1957
Most Bas		ls, Season
	196	Stephen Dalkowski, Tri-City, 1961 (Long Season)
	96	Clarence Harrell, Lewiston, 1973 (Short Season)
Most Hit	Batsmen	
	27	John Dewald, Tri-City, 1961 (Long Season)
	22	Bryant Thompson, Yakima, 2007 (Short Season)
Most Wil	d Pitches	
	36	Lawrence Staab, Salem, 1962 (Long Season)
	26	Frank MacCormack, Bellingham, 1977 (Short Season)
Most Hoi		Allowed, Season
	26	James Lynn, Wenatchee-Tri-City, 1959 (Long Season)
		Myrle Calmus, Salem, 1964
		Paul Campbell, Tri-City, 1965
	17	Tony Perry, Walla Walla, 1970 (Short Season)
Most Bal	ks, Seaso	
	14	Anthony Ariola, So. Oregon, and Victor Mangual, Bellingham, 1988
		(Accomplished in Short Season)
	ks, Game	AL C'ITT C P N P L P L L 25 4070
52	4	Alan Griffin, Coos Bay-No. Bend vs. Bend, July 25, 1970
		Shawn Estes, Bellingham vs. Bend, August 4, 1991
		Neil Ramirez, Spokane vs. Everett, June 17, 2008

Individual Pitching Records

NO-HIT G	AMES (ye	ar, pitcher(s), club, opponent, date)	
Perfect G	ames		Score
	1957	J. Vernon Kindsfather, Salem vs. Eugene, June 15 (7 IP)	3-0
	1958	Edward (Ted) Kambour, Yakima vs. Salem, May 25 (7 IP)	1-0
	2001	K. Bouknight (7 IP), P. Lynch (2 IP), Tri-City vs. Boise, Aug. 8	3 1-0
Regulatio	on Games	- all 9 innings unless noted otherwise	
,	1955	Robert Roberts, Wenatchee vs. Eugene, July 24 (7 IP)	1-0
	1956	Theodore Herrera, Yakima vs. Spokane, July 14 (7 IP)	11-0
	1958	Charles Drummond, Yakima vs. Lewiston, May 30 (7 IP)	2-0
		Joseph Drotar, Tri-City vs. Wenatchee, June 14 (7 IP)	6-0
	1959	Bobby Bolin, Eugene vs. Lewiston, August 23 (7 IP)	13-0
	1962	Matthew Gayeski, Eugene vs. Wenatchee, May 13	3-0
		Richard Estelle, Eugene vs. Salem, July 31, (7 IP)	6-0
	1965	Jon Robisch, Wenatchee vs. Eugene, July 11 (7 IP)	7-0
		Charles Dobson, Lewiston vs. Salem, August 28	4-3
	1968	Robert Snyder, Eugene vs. Medford, June 23	3-0
		Richard Dorsch, Tri-City vs. Medford, June 28	8-0
	1969	Eduardo Acosta, Rogue Valley vs. Walla Walla, July 7 (7 IP)	6-0
		Daniel Roberts, Rogue Valley vs. Lewiston, August 16 (7 IP	
	1970	Wayne Rettig (2/3 IP), Frederick Seibly (6 1/3 IP), Tri-City v	
		July 17 (7 IP, lost game)	0-2
	1971	John Franklin, Tri-City vs. Medford, August 30 (7 IP)	2-0
	1973	Eugene Lanthorn, Portland vs. Walla Walla, June 22 (7 IP)	4-0
		Dennis Stegman, Lewiston vs. Walla Walla, July 1 (7 IP)	4-0
		Gregory Reinecker, Bellingham vs. Portland, July 18	5-0
		Douglas Dreier, Seattle vs. Lewiston, August 2	6-0
	1974	Samuel Basile, New Westminster vs. Portland, August 6 (7	
	1976	Barry Biggerstaff, Grays Harbor vs, Bellingham, July 11	8-0
		Michael Guischer, Portland vs. Boise, July 11 (7 IP)	7-0
	1980	Michael Otto, Victoria vs. Grays Harbor, August 21 (2nd gar	
			3-0
	1983	James Allison (4 IP), Dan Lindquist (3 IP), Tri-City vs. Spoka	ne, June
		28 (7 IP, 2nd game)	4-0
		James Allison (5 IP), Nick Esposito (4 IP), Tri-City vs. Salem	ı. Iulv 8
		,	2-1
	1986	Richard DeLucia, Bellingham vs. Everett, July 17 (1st game,	7 IP) 1-0
	1988	Kevin MacLeod (8 IP), Tony Floyd (1 IP), So. Oregon vs. Ever	
		August 23	4-1
	1989	Wayne Helm, Bend vs. Everett, July 2	10-0
		Maximo Aleys, Everett vs. Bend, July 21	4-1
	1993	Matt Apana (5 IP), Gregory Theron (3 IP), Matt Mantei (1 IP	·).
		Bellingham vs. Spokane, June 23	4-0
		Glenn Dishman, Spokane vs. Yakima, July 17	1-0
	2002	Chris Dunwell (5 IP), Jared Burton (4 IP), Vancouver vs. Spo	kane,
		July 27	8-0
		Gregory Atencio (8 IP), Justin Taylor (1 IP), Spokane vs. Yak	ima,
		September 3	14-0 53
		-	= -

Individual Pitching Records

2007 Bradley Hertzler, Vancouver vs. Spokane, July 18 (5 IP) 1-0
2009 Craig Westcott (5 IP), Brandon Graves (1 IP), Wilber Bucardo (3 IP),
Salem-Keizer vs. Everett, August 22 8-0

NO-HIT GAMES (year, pitcher(s), club, opponent, date) Regulation Games - all 9 innings unless noted otherwise

2013			
	Trent Daniel (1 IP), Tri-City vs Salem-Keizer, July 20	3-0	
	Kyle Schepel, Hillsboro vs Boise, August 31	5-0	
2014	4 Derek Thompson (5 IP), Shane McCain (3 IP), Adam Parks (2 IP),		
	Pollorena (1 IP), Spokane vs Everett, August 10	3-0	
2015	5 Preston Morrison (3 IP), Kyle Twomey (3 IP), Luis Hernandez (2 II		
	Trey Masek (1 IP), Eugene vs Everett, August 16	3-0	

Individual Fielding & Service Records

FIRST BASEMEN

Highest Fielding Average, Season

1.000 Kacy Clemons, Vancouver, 2017

Most Putouts, Season

1162 Kenneth Fruchter, Wenatchee, 1962 (Long Season)

715 Robert Beall, Walla Walla, 1970 (Short Season)

Most Assists, Season

92 Harold Richie, Yakima and Meredith Morhardt, Wenatchee, 1961 (LS)

72 Juan Delgado, Grays Harbor, 1977 (Short Season)

Most Errors, Season

32 Meredith Morhardt, Wenatchee, 1961 (Long Season)

22 Juan Delgado, Grays Harbor, 1977 (Short Season)

Most Consecutive Errorless Games

Roy Nixon, Yakima, June 19 through August 12, 1956

Most Double Plays, Season

126 Harold Richie, Yakima, 1961 (Long Season)

81 Michael Shambaugh, Boise, 1988 (Short Season)

SECOND BASEMEN

Highest Fielding Average, Season

.989 Irvin Knowles, Tri-City, 1962

Ryan Miller, Eugene, 2013

Most Putouts, Season

Joe Jacobs, Lewiston, 1955 (Long Season)

208 Larry Viasin, Lewiston, 1966 (Short Season)

Most Assists, Season

410 Raymond Tabacchi, Lewiston, 1960 (Long Season)

246 Edward Cervantes, Portland, 1974 (Short Season)

Most Errors, Season

39 Daniel Sarver, Wenatchee, 1959 (Long Season)

35 Monte Little, Lewiston, 1967 (Short Season)

Most Errors, Game

4 Daryl Hadley, Yakima vs. Eugene, May 14, 1960 David Best, Tri-City vs. Salem, June 2, 1963

Joshua Hoffpauir, Vancouver vs. Salem-Keizer, September 4, 2000

14 ... B ... V

Matt Ray, Vancouver vs. Eugene, August 26, 2007

Most Consecutive Errorless Games

Irvin Knowles, Tri-City, June 4 (2nd game) through July 27, 1962

Most Double Plays, Season

111 Ronald Jackson, Spokane, 1956 (Long Season)

71 Paul Serna, Bellingham, 1980 (Short Season)

Individual Fielding & Service Records

THIRD BASEMEN

Highest Fielding Average, Season

.986 Hillis Layne, Lewiston, 1955

Most Putouts, Season

133 John Riley, Tri-City, 1958 (Long Season)

Wilson Herbert, Medford, 1967 (Short Season)

Most Assists, Season

283 Ronald Campbell, Wenatchee, 1962 (Long Season)

214 Robert Christensen, Yakima, 1966 (Short Season)

Most Errors, Season

Kenneth Meyer, Tri-City/Yakima, 1957 (Long Season)

34 Garrett Beard, Salem, 1989 (Short Season)

Most Consecutive Errorless Games

Hillis Layne, Lewiston, May 10 through July 14, 1955

Most Double Plays, Season

30 Henry Herrera, Tri-City/Wenatchee, 1956 (Long Season)

25 Kevin McGann, Bellingham, 1980 (Short Season)

SHORTSTOP

Highest Fielding Average, Season

.985 Joey Wong, Tri-City, 2009

Most Putouts, Season

262 Eugene Tanselli, Salem, 1955 (Long Season)

163 Alfonso Mairena, Lewiston, 1967 (Short Season)

Most Assists, Season

416 Roger Pembroke, Wenatchee, 1965 (Long Season)

256 Julio Franco, Central Oregon, 1979 (Short Season)

Most Errors, Season

61 Donald Furnald, Tri-City, 1964 (Long Season)

51 Alfonso Eiland, Grays Harbor, 1977 (Short Season)

Most Double Plays, Season

96 Ralph Plumlee, Salem, 1962 (Long Season)

60 Christopher Shultis, Boise, 1988 (Short Season)

Individual Fielding & Service Records

OUTFIELDERS

Highest Fielding Average, Season

1.000 | Jeffrey Salazar, Tri-City, 2002 (157 total chances)

Nicholas Blasi, Vancouver, 2004 (156 total chances)

Daniel Poma, Yakima, 2012 (132 total chances) Stanley Cook, Boise, 1989 (115 total chances)

Terrance Jones, Portland, 1974 (114 total chances)

Oscar Garcia, Eugene, 2010 (107 total chances)

Charles (C.J.) Thomas, Yakima, 2000 (105 total chances)

Brian Shackelford, Spokane, 1998 (97 total chances)

Pin-Chieh Chen, Boise, 2011 (87 total chances)

Derrin Doty, Boise, 1993 (86 total chances)

Matthew Huntingford, Salem-Keizer, 2001 (80 total chances)

Ty Bilderback, Boise, 1995 (75 total chances)

Charles Nelson, Yakima, 1994 (71 total chances)

Most Putouts, Season

350 Laurence Segovia, Wenatchee, 1956 (Long Season)

200 Ronald Little, Eugene, 1980 (Short Season)

Most Assists, Season

25 Napolean Gulley, Spokane, 1955 (Long Season)

Warren Brown, Salem, 1977 (Short Season)

Most Errors, Season

24 Napolean Gulley, Spokane, 1955 (Long Season)

A. Michael Peters, Seattle, 1972 (Short Season)

Most Consecutive Errorless Games

93 Walter O'Neill, Yakima, June 25, 1959-season end; Tri-City, May 27-

June 6, 1960

Most Double Plays, Season

8 Napolean Gulley, Spokane, 1955 (Long Season)

6 R. William Getz, Eugene, 1974; Warren Brown, Salem, 1977; M. Glen

Walker, Bellingham, 1980 (Short Season)

CATCHERS

Highest Fielding Average, Season

1.000 Yoon-Min Kweon, Eugene, 2000

Ryan Miller, Eugene, 2013

Most Putouts, Season

892 John McNamara, Lewiston, 1958 (Long Season)

534 Bret Hemphill, Boise, 1994 (Short Season)

Most Assists, Season

93 John McNamara, Lewiston, 1955 (Long Season)

77 Daniel Firova, Bellingham, 1980 (Short Season)

Most Errors, Season

33 Bradley Gulden, Bellingham, 1975 (Accomplished in Short Season)

Most Consecutive Errorless Games

54 Gerald Cooper, Wenatchee, June 7 through August 19, 1959 John McNamara, Lewiston, June 12 through August 1, 1959

6 Steven Howder, Medford vs. Tri-City, June 28, 1970 (2nd game)

David Alderman, Salem vs. Central Oregon, August 13, 1980

Most Double Plays, Season John McNamara, Lewiston, 1958 (Long Season) 13 Benny Looper, Lewiston, 1969 (Short Season) Most Passed Balls, Season Vernon Piver, Tri-City, 1958; Richard Dietz, Eugene, 1962 (Long Seas) 37 Carlos Escalera, Eugene, 1986 (Short Season) 30 Most Passed Balls, Game **PITCHERS** Highest Fielding Average, Season 1.000 James Johnson, Lewiston, 1959 (49 total chances) (Long Season) Stephen Fireovid, Walla Walla, 1978 (40 total chances) (Short Season) [Many have fielded 1.000 for a season, but Johnson & Fireovid had the most fielding chances.] Most Putouts, Season Michael Guischer, Portland, 1975 (Accomplished in Short Season) Most Assists, Season 70 Thornton Kipper, Lewiston, 1958 (Long Season) 45 Donald Standley, Spokane, 1972 (Short Season) Most Errors, Season Paul Jaeckel, Wenatchee, 1963 (Long Season) 12 Henry Robinson, Eugene, 1985 (Short Season) James Magill, Bellingham, 1990 Ira Brown, Spokane, 2002 Most Double Plays, Season Gene Calder, Eugene, 1959 (Long Season) 6 Ronald Gill, Walla Walla, 1974 (Short Season) **SERVICE** Most Years Played in League Melvin Krause, Salem, 1955-56; Eugene, 1957-61 Most Clubs Played for in League

Donald Frailey, Salem, 1955; Eugene, 1957; Lewiston, 1958;

Tri-City, 1959; Salem/Wenatchee, 1960

Melvin Krause, Salem, 1955-56; Eugene, 1957-61

J. Vernon Kindsfather, Tri-City, 1955-56; Salem, 1957-58

Most Games Played, Lifetime

Most Games Won by Pitcher, Lifetime

249,995 - Portland, 1996 Highest Paid Attendance, Single Date 20,600 - Eugene at Portland, June 15, 1995 Most Championships Won 8 - Yakima: 1956, 1958-60, 1963-64, 1996, 2000; Spokane 1987-90, 1999, 2003, 2005, 2008 Most Consecutive Championships Won 4 - Spokane: 1987-90 Most Games Won, Season 86 - Yakima, 1956; Lewiston, 1965 (Long Season) 57 - Tri-City, 1966 (84 total games); Salem-Keizer, 2007 (76 total games) (SS) Most Home Games Won, Season 32 - Medford, 1982 (Short Season) Fewest Games Won, Season 47 - Spokane, 1955; Lewiston, 1955; Salem, 1958 & 1965 (Long Season) 17 - Bellingham, 1975 (Short Season) Most Consecutive Games Won 15 - Eugene, August 5 - August 19, 2016 Most Consecutive Home Games Won 14 - Medford, August 10-11, 14-18, August 25-September 2, 1982 (last 14 home games) Highest Percentage, Games Won, Season 75.7% - Medord, 1982 (53-17) Highest Percentage, Home Games Won, Season 91.4% - Medford, 1982 (32-3) Most Games Lost, Season 91 - Wenatchee, 1960 (Long Season) 61 - Bellingham, 1975 (Short Season) Fewest Games Lost, Season 45 - Eugene, 1955; Yakima, 1956 (Long Season) 17 - Medford, 1982 (Short Season) Most Consecutive Games Lost 25 - Bellingham, June 21-July 11, 1975 (1st 25 games of season)

Highest Attendance, Season, League

1.089.930 - 2018

Highest Paid Attendance, Season, Team

General Team Records

Longest Game, Innings

25 - Eugene (6) vs. Everett (5), August 18 & 24, 1989

Longest Game, Time

<u>7 hrs. 13 mins.</u> - Eugene at Everett, started August 18, 1989, was suspended due to league curfew after 19 innings with the score tied 5-5. Game resumed at Eugene on August 24, won by Eugene 6-5 in 25 innings.

<u>6 hrs. 37 mins.</u> - Spokane at Tri-City, started August 16, 2004, was suspended due to league curfew after 20 innings with score tied 1-1 (it had been a score less tie for 18 innings). Game resumed the next night, won by Spokane 2-1 in 23 innings.

Most Players Used During Season

63 Hillsboro, 2016

Team Batting Records

Highest Average, Season

.302 Boise, 1999

Lowest Average by Leader, Season

.254 Eugene, 1966; Tri-City, 1973

Most Times At Bat, Season

4,669 Yakima, 1964 (Long Season)

2,777 Boise, 1997 (Short Season)

Most Times At Bat, 9 Inning Game

57 Lewiston vs. Salem, September 2, 1960

Most Runs, Season

897 Yakima, 1960 (Long Season)

556 Boise, 1999 (Short Season)

Most Runs, Game, One Club

28 Yakima vs. Spokane, May 15, 1956

Most Hits, Season

1,369 Yakima, 1964 (Long Season)

814 Boise, 1999 (Short Season)

Most Hits, Game, One Club

29 Eugene vs. Spokane, June 23, 1956

Most One Base Hits, Game

21 Boise vs. Eugene, August 20, 2017

Most Total Bases, Season

2,074 Yakima, 1964 (Long Season)

1,233 Salem-Keizer, 2018 (Short Season)

Most Total Bases, Game

51 Eugene vs. Spokane, June 23, 1956

Most 2-Base Hits, Season

242 Tri-City, 1955 (Long Season)

178 Salem-Keizer, 2007 (Short Season)

Most 2-Base Hits, Game, One Club

10 Lewiston vs. Salem, September 2, 1960; Lewiston vs. Medford,

August 11, 1970

Tri-City vs. Yakima, July 22, 2004; Boise vs. Vancouver, August 19,

2008

Salem-Keizer vs. Yakima, July 12, 2009

Team Batting Records

Most 3-Base Hits, Season 73 Salem, 1955 (Long Season) 49 Salem-Keizer, 1998 (Short Season) Most 3-Base Hits, Game, One Club Walla Walla vs. Portland, July 16, 1975 (1st game) Yakima vs. Tri-City, August 3, 2012 Most Home Runs, Season Yakima, 1960 (Long Season) 134 88 Salem-Keizer, 2018 (Short Season) Fewest Home Runs, Season Seattle, 1976 12 Most Home Runs, Game, One Team Tri-City vs. Eugene, July 4, 1964; Portland vs. Boise, July 15, 1999 Most Runs Batted In, Season Yakima, 1960 (Long Season) 809 495 Boise, 1999 (Short Season) Most Runs Batted In. Game. One Team 25 Salem vs. Spokane, May 8, 1955; Yakima vs. Spokane, May 15, 1956 Most Stolen Bases, Season Portland, 1974 (Accomplished in Short Season) 246 Most Stolen Bases, Game, One Team Portland vs. Tr-City, August 4, 1974 (2nd game) Most Sacrifice Hits, Season 121 Wenatchee, 1956 (Long Season) Salem, 1979 (Short Season) 56 Most Sacrifice Hits, Game, One Team Wenatchee vs. Tri-City, July 21, 1956; Eugene vs. Lewiston, June 23, 1957 Most Sacrifice Flies, Season Lewiston, 1956 (Long Season) 66 43 Bellingham, 1986; Everett, 1986 (Short Season) Most Sacrifice Flies, Game, One Team Eugene vs. Spokane, June 28, 2006 Most Bases on Balls, Season 742 Wenatchee, 1955 (Long Season) Medford, 1986 (Short Season) 508 Most Bases on Balls, Game, One Team Seattle vs. Bellingham, June 23, 1974 (2nd game)

Team Batting Records

Most Times Hit by Pitcher, Season

Vancouver, 2007 (Accomplished in Short Season)

Most Times Hit by Pitcher, Game, One Team

6 So. Oregon vs. Bellingham, August 7, 1990;

Tri-City vs. Yakima, July 22, 2004

Most Strikeouts, Season

1,129 Tri-City, 1963 (Long Season) 791 Everett, 2007 (Short Season)

Most Strikeouts, Game, One Team

24 Everett vs. Tri-City, July 30, 2010 (14 innings) Eugene vs. Boise, July 4, 2017 (20 innings)

Fewest Strikeouts, Season

Wenatchee, 1955 (Long Season)
Portland, 1976 (Short Season)

Most Times Grounded into Double Play, Season

120 Wenatchee, 1961 (Long Season - records not available for 1955-58)

78 Salem-Keizer, 2011 (Short Season)

Spokane, 2014

Fewest Opponents Runs Scored, Season

Eugene, 1955 (Long Season)Boise, 1990 (Short Season)

Team Pitching Records

Lowest Earned Run Average, Season

2.43 Boise, 1990

Highest Earned Run Average, Season

6.42 Boise, 1978

Complete Games (Most in Season)

46 Portland, 1974

Shutouts (Most in Season)

11 Hillsboro, 2015

Saves (Most in Season)

33 Eugene, 1996

Innings Pitched (Most in Season)

695 1/3 Eugene, 2017

Most Hits Allowed, Season

827 Boise, 1978

Most Hits Allowed, Game

29 Spokane vs. Eugene, June 23, 1956

Most Runs Allowed, Season

588 Boise, 1978

Most Runs Allowed, Game

28 Spokane vs. Yakima, May 15, 1956

Earned Runs (Most Allowed in Season)

438 Boise, 1978

Most Home Runs Allowed, Season

82 Everett, 2004

Most Home Runs Allowed, Game

Eugene vs.Tri-City, July 4, 1964; Boise vs. Portland, July 15, 1999

Most Bases on Balls, Season

530 Bellingham, 1975

Most Bases on Balls, Game

22 Bellingham vs. Seattle, June 23, 1974 (2nd game)

Fewest Bases on Balls, Season

182 Eugene, 2005

Most Hit Batsmen, Season

79 Tri-City, 2014

Most Hit Batsmen, Game

6 Bellingham vs. So. Oregon, August 7, 1990;

Yakima vs.Tri-City, July 22, 2004

Team Pitching Records

Most Strikeouts, Season

764 Tri-City, 2018

Most Strikeouts, Game

24 Tri-City vs. Everett, July 30, 2010 (14 innings)

Boise vs. Eugene, July 4, 2017 (20 innings)

Most Strikeouts, Game, Both Teams

44 Boise (24) vs. Eugene (20), July 4, 2017 (20 innings)

Wild Pitches (Most in Season)

113 Boise, 2014

Balks (Most in Season)

42 Bellingham, 1988

Team Fielding Records

Highest Fielding Average, Season

.980 Hillsboro, 2018 (Short Season)

Lowest Fielding Average by Leader, Season

.947 Lewiston, 1969; Walla Walla, 1971

Putouts (Most in Season)

3,535 Lewiston, 1963 (Long Season)

2,125 Tri-City, 1967 (Short Season)

Most Assists, Season

1,515 Spokane, 1956 (Long Season)

956 Walla Walla, 1974 (Short Season)

Fewest Assists, Game

O Salem vs. Walla Walla, August 1, 1981 (14 retired on strikeouts, 5 on

infield flies, 4 on outfield flies, 1 on an unassisted groundout)

Most Errors, Season

274 Spokane, 1956 (Long Season)

228 Bellingham, 1975 (Short Season)

Fewest Errors, Season

155 Tri-City, 1962 (Long Season)

58 Hillsboro, 2018 (Short Season)

Most Double Plays, Season

152 Spokane, 1956 (Long Season)

102 Bellingham, 1980 (Short Season)

Yearly Leaders - Batting Champions

1955	Hillis Layne, Lew, .391
1956	Charles Essegian, Sal, .366
1957	Karl Kuehl, Sal, .347
1958	Arnold Hallgren, Lew, .349
1959	Gerald Mason, Wen, .356
1960	Thomas Agosta, TC, .384
1961	Meredith Morhardt, Wen, .339
1962	Gary Johnson, TC, .341
1963	Lorne Johnson, Yak, .327
1964	William Robinson, Yak, .348
1965	Arlie Burge, Lew, .354
1966	Oscar Brown, Yak, .346
1967	Von Joshua, TC, .363
1968	William Brooks, Lew, .311
1969	Robert Buckner, RV, .348
1970	Robert Beall, WW, .389
1971	Dane lorg, WW, .367
1972	John (Jerry) Turner, TC, .377
1973	Michael Dupree, WW, .351
1974	William Hamilton, WW, .352
1975	Richard Sweet, WW, .350
1976	Ronald McNeely, Boi, .403
1977	Steven Sbragia, Sal, .376
1978	Danny Thomas, Boi, .359
1979	Pedro Rabassa, Vic, .381
1980	George Perez, WW, .377 Anthony Gwynn, WW, .331
1981	James Eppard, Med, .376
1982 1983	William Hance, TC, .340
1984	Ronald King, TC, .370
1985	Keith Foley, TC, .376
1986	Thomas LeVasseur, Spo, .372
1987	Robert Moore, Eug, .374
1988	Scott Bigham, Spo, .334
1989	David Staton, Spo, .362
1990	Jonathan (Jay) Gainer, Spo, .356
1991	Michael Neill, SO, .350
1992	Sandy Martinez, Yak, .333
1993	Mark Simmons, Boi, .304
1994	Christopher Latham, Yak, .340
1995	Daniel Buxbaum, Boi, .329
1996	Adam Johnson, Eug, .314
1997	Goefrey Tomlinson, Spo, .338
1998	Juan Pierre, Por, .352
1999	Kenneth Harvey, Spo, .397

2000 Lance Niekro, K-K, .362 2001 Syketo Anderson, Boi., 376 2002 Kevin Collins, Boi., .342 2003 Dane Bubela, Spo., .323 2004 Brian Horwitz, S-K, .347 2005 William Thompson, S-K, .384 Cyle Hankerd, Yak., .384 2006 2007 Luis Durango, Eug., .367 2008 Dan Robertson, Eug., .377 2009 Jason Orata, Spo., .366 Alvaro Ramirez, Boi., .350 2010 2011 Joe Panik, S-K, .341 2012 Steve Bruno, Boi., .361 2013 Kevin Encarnacion, Boi., .319 2014 Eduard Pinto, Spo., .335 2015 Drew Jackson, Eve., .358 2016 Eric Filia, Eve., .362 Logan Baldwin, S-K, .342 2017 2018 Diosbel Arias, Spo., .366

Yearly Leaders - Runs Batted in Leaders

1955	Robert Duretto, Wen, 27	1993	Todd Greene, Boi, 15	1955	Robert Duretto, Wen, 143	1999	Robb Quinlan, Boi, 77
1956	Vincent Moreci, Yak, 36	1994	Don Denbow, Ev, 12	1956	Herman Lewis, Yak, 140	2000	Jeffrey Wagner, Boi, 53
1957	Ellis, Burton, TC, 23		Derrick Gibson, Bend	1957	Herman Lewis, Yak, 114	2001	Jonathan Johnson, Boi, 61
1958	Larry Helms, Wen, 26	1995	Ryan Kane, Boi, 14	1958	Larry Helms, Wen, 116	2002	Jonathan Nelson, Ev, 64
1959	Joe Wilson, Sal, 30 1996		Steven Hacker, Eug, 21	1959	Walter O'Neil, Yak, 100	2003	Conor Jackson, Yak, 60
1960	Robert Nelson, TC, 29	1997	Michael Marchiano, Ev, 15	1960	Edmund Zander, Yak, 122	2004	Chris Carter, Yak, 63
1961	Raynor Youngdahl, TC, 28	1998	Jason Hart, SO, 20	1961	Edward Kopacz, Sal, 112	2005	Luis Valbuena, Ev, 51
1962	Billy Cowan, Wen, 24	1999	Kirk Asche, SO, 17	1962	Gary Johnson, TC, 103	2006	Russell Canzier, Boi, 61
1963	Daniel Kern, Yak, 24		Lamont Matthews, Yak	1963	Daniel Kern, Yak, 101	2007	Garrett Baker, S-K, 64
1964	John Warner, TC, 372000		Chad Santos, Spo, 14	1964	Clarence Jones, Sal, 120	2008	Mike Loberg, S-K, 49
1965	Herman Rathman, TC, 31	2001	Gregory Sain, Eug, 16	1965	Michael Fiore, TC, 106	2009	Nathan Freiman, Eug, 68
1966	Roy Gleason, TC, 16 2002		Jonathan Nelson, Ev, 17	1966	Douglas Pautz, Eug, 53	2010	Yazy Arbelo, Yak, 55
1967	Nick Van Lue, Eug, 16	2003	Jamie D'Antona, Yak, 15	1967	Nick Van Lue, Eug, 77	2011	Joe Panik, S-K, 54
1968	Joseph Ferguson, TC, 12		Brad Vericker, S-K	1968	Ronald Cey, TC, 62	2012	Taylor Ard, Eve, 58
1969	Bruce Hotchkiss, WW, 12	2004	Colt Morton, Eug, 17	1969	Stephen Cooley, TC, 62	2013	Yasiel Balaguert, Boi, 48
1970	Lloyd Hutchison, WW, 14	2005	Freddie Thon, Spo, 12	1970	Alan Wise, Bend, 65	2014	Franklin Barreto, Van, 61
	Dale Sanner, CBNB		Luis Valbuena, Ev	1971	Robert Davis, TC, 83	2015	Miguel Gomez, S-K, 52
	Blas Santana, WW	2006	Russell Canzier, Boi, 16	1972	James Buckner, Lew, 62	2016	Kristian Brito, Eve., 46
1971	Robert Davis, TC, 14		Adam Witter, S-K	1973	Jose Del Moral, Bel, 58		Eric Filia, Eve.
	Terry Thompson, Bend	2007	Ian Gac, Spo, 17	1974	Barry Moss, Eug, 69	2017	Ryan Kirby, S-K, 65
1972	James Buckner, Lew, 17	2008	Collin Cowgill, Yak, 11	1975	Richard Sweet, WW, 66	2018	Curtis Terry, Spo., 60
1973	Stephen D. Smith, TC, 10	2009	Gerardo Avila, Ev, 13	1976	Broderick Perkins, WW, 63		,, , , , , ,
	Gerald Stone, WW	2010	Kevin Mailloux, Ev, 15	1977	Barry Evans, WW, 64		
	Gary Walls, WW	2011	Paul Hoilman, Boi, 17	1978	Albert Richmond, WW, 60		
1974	Richard Meily, Eug, 15	2012	Taylor Ard, Eve, 12	1979	Douglas Lulay, WW, 62		
1975	Donald Reynolds, WW, 15		Patrick Kivlehan, Eve	1980	William Darkis, CO, 73		
1976	Michael Rodriguez, Boi, 12	2013	L.B. Danzler, Van, 9	1981	Graham Conklin, Bel, 57		
1977	Juan Delgado, GH, 16	2014	Ryan McBroom, Van, 11	1982	Phillip Strom, Med, 71		
	David Henderson, Bel		Luke Tendler, Spo	1983	Reginald Montgomery, Sal, 47		
1978	Albert Richmond, WW, 17	2015	Chris Shaw, S-K, 12	1984	Bradley Hill, TC, 59		
1979	James Durrman, Med, 10	2016	Gio Brusa, S-K, 10	1985	Daniel Lamar, TC, 69		
	Julio Franco, CO	2017	Curtis Terry, Spo., 12	1986	Carlos Escalera, Eug, 69		
1980	William Darkis, CO, 25	2018	Curtis Terry, Spo., 15	1987	Steven Hendricks, Spo, 75		
1981	Graham Conklin, Bel, 15		• •	1988	John Kuehl, Spo, 65		
1982	Phillip Strom, Med, 15			1989	David Staton, Spo, 72		
1983	Oriol Perez, Bel, 15			1990	Matthew Mieske, Spo, 63		
1984	Bradley Pounders, Spo, 10			1991	Brian (Murph) Proctor, Yak, 61		
1985	Daniel Lamar, TC, 17			1992	Larry Sutton, Eug, 58		
1986	John Jaha, TC, 15			1993	Todd Greene, Boi, 71		
1987	Mark Owens, Ev, 16			1994	Paul Konerko, Yak, 58		
1988	Robert Hamelin, Eug, 17			1995	Ryan Kane, Boi, 59		
1989	David Staton, Spo, 17			1996	Kit Pellow, Spo, 66		
1990	Matthew Mieske, Spo, 12			1997	Dermal Brown, Spo, 73		
1991	Leon Glenn, Bend, 15			1998	Jason Hart, SO, 69		
1992	Larry Sutton, Eug, 15			.555	,===:, ==, ==		
	, , 3, -=						

Yearly Leaders - Slugging Average Leaders

1955	Joe Jacobs, Lew, 62	1999	Carlos Rosario, SO, 31
1956	Joe Jacobs, Lew, 44	2000	Jamal Strong, Ev, 60
1957	Joe Jacobs, Lew, 37	2001	Marcus Nettles, Eug, 35
1958	Reginald Hamilton, TC, 50	2002	Marland Williams, Yak, 51
1959	Calix Bauer, TC, 26	2003	Steve Garabrants, Yak, 30
1960	Leonard Tucker, Yak, 48	2004	Yung-Chi Chen, Ev, 25
1961	Ronald Phifer, Eug, 27	2005	Davy Gregg, Boi, 36
1962	Victor Pagel, Sal, 36	2006	Emmanuel Burriss, S-K, 35
1963	Victor Pagel, Sal, 46	2007	Michael Mitchell, TC, 32
1964	Cleo James, Sal, 64	2008	Tyson Gillies, Ev, 24
1965	David May, TC, 32		Nate Tenbrink, Ev
1966	Billy Grabarkewitz, TC, 21	2009	Hak-Ju Lee, Boi, 25
1967	Jerry Bartee, Lew, 22	2010	Roberto Ortiz, Yak, 23
1968	Robert Buckner, TC, 24	2011	Jesus Galindo, S-K, 47
1969	Thomas Thompson, Lew, 18	2012	Jamodrick McGruder, Eve, 30
1970	Phillip Bushman, Bend, 36	2013	lan Parmley, Van, 28
1971	Marc Rhea, TC, 32	2014	Roemon Fields, Van, 48
1972	Nathaniel Clayton, Lew, 44	2015	Drew Jackson, Eve, 47
1973	Reginald Thomas, Por, 71	2016	Garrett Hampson, Boi., 36
1974	Reginald Thomas, Por, 72	2017	Steven Linkous, Boi., 37
1975	George McPherson, Eug, 28	2018	Fernando Kelli, Eug., 28
1976	Michael Wilson, Bel, 36		Tanner Kirwer, Van.
1977	Ozzie Smith, WW, 30		
1978	Nicholas Belmonte, Boi, 52		
1979	Bobby Garrett, Med, 58		
1980	Aaron Cain, GH, 43		
1981	Eric Davis, Eug, 40		
1982	Michael Madril, Sal, 45		
1983	A. Keith Thrower, Med, 62		
1984	Samuel Haley, Bel, 58		
1985	Michael Loggins, Eug, 35		
1986	Ted Williams, Bel, 51		
1987	Paul Faries, Spo, 30		
1988	Lee Tinsley, SO, 42		
1989	Darrell Sherman, Spo, 58		
1990	D. Lee Sammons, Bend, 45		
1991	Vernon Spearman, Yak, 56		
1992	Renaldo Bullock, Bel, 40		
1993	Christian Prieto, Spo, 36		
1994	James Johnson, Spo, 39		
1995	Kevin Gibbs, Yak, 38		
1996	Michael Caruso, Bel, 24		
Trent Du	rrington, Boi		
1997	Michael Byas, S-K, 51		
1998	Juan Pierre, Por, 38		

1966	Roy Gleason, TC .532
1967	Von Joshua, TC .521
1968	Joe Ferguson, TC .522
1969	James Cardasis, RV .538
1970	Terry Thompson, Bend .599
1971	Terry Thompson, Bend .565
1972	James Buckner, Lew .654
1973	Reggie Thomas, Por .494
1974	Richard Meily, Eug .523
1975	Lynn Jones, Eug611
1976	Broderick Perkins, WW .561
1977	Juan Delgado, GH .589
1978	Danny Thomas, Boi .653
1979	Pedro Rabassa, Vic .597
1980	Willie Darkis, CO .687
1981	Anthony Gwynn, WW .612
1982	Phillip Strom, Med .588
1983	Bert Martinez, TC .553
1984	Ron King, TC .506
1985	Danny Lamar, TC .664
1986	John Jaha, TC .558
1987	Mark Owens, Ev .639
1988	Bob Hamelin, Eug .604
1989	Dave Staton, Spo .537
1990	Jay Gainer, Spo .537
1991	Matt Brewer, Ev .569
1992	Larry Sutton, Eug .597
1993	Keith Williams, Ev .535
1994	John Donati, Boi .549
1995	Danny Buxbaum, Boi .498
1996	Kip Pellow, Spo .559
1997	Dee Brown, Spo .564
1998	Jake Weber, Ev .545
1999	Ken Harvey, Spo .598
2000	Lance Niekro, S-K .551
2001	Condor Cash, Boi .576 Kevin Collins, Boi .668
2002	
2003	Brad Veriker, S-K .551 Chris Carter, Yak .578
2004 2005	J.B. Tucker, Ev .580
2005	Adam Witter, S-K .585
2006	Greg Halma, Ev .597
2007	Andrew Rundle, Boi .563
2008	Gerardo Avila, Ev .582
2009	Kevin Mailloux, Ev .576
2010	Jabari Blash, Ev574
2011	Javan Diasii, LV3/4

2013 Kevin Encarnacion, Boi .514
 2014 Marcus Davis, Eug .537
 2015 Chris Shaw, S-K, .536
 2016 Heath Quinn, S-K, .571
 2017 Daulton Varsho, Hil., .534
 2018 Joey Bart, S-K, .613

70 2012 Patrick Kivlehan, Ev .511 71

Yearly Leaders - On-Base Average Leaders

Yearly Leaders - Lowest Earned Run Average

1966	Billy Grabarkewitz, TC .488	2011	Shawn Payne, S-K .410
1967	NA	2012	Stephen Bruno, Boi .442
1968	NA	2013	Ronnie Richardson, Eug .475
1969	James Cardasis, RV .429	2014	Shane Hoelscher, TC .427
1970	Bob Beall, WW .556	2015	Drew Jackson, Eve, .432
1971	Allan Wise, Bend .521	2016	Eric Filia, Eve., .450
1972	Jerry Turner, TC .486	2017	Steven Linkous, Boi., .409
1973	NA	2018	Diosbel Arias, Spo., .451
1974	William (Lin) Hamiltion, WW .464	2010	Biosber Alius, Spo., 1451
1975	Gene Menees, WW .458		
1976	Robert Kraft, Sea .474		
1977	Robert Potts, Eug .435		
1978	Paul Stevens, GH .517		
1979	Pedro Rabassa, Vic .531		
1980	Jerry Willard, CO .481		
1981	Eric Davis, Eug .467		
1982	Jose Gomez, WW .528		
1983	Doug Reibel, Sal .466		
1984	Ron King, TC .516		
1985	Danny Lamar, TC .446		
1986	Tom LaVaseur, Spo .498		
1987	Mark Owens, Ev. 479		
1988	Bob Hamelin, Eug .431		
1989	Darrell Sherman, Spo .459		
1990	Brian Grebeck, Boi .454		
1991	Joe Randa, Eug .438		
1992	Larry Sutton, Eug .433		
1993	Bill Mueller, Ev .425		
1994	Charles Nelson, Yak .461		
1995	Danny Buxbaum, Boi .446		
1996	Jeremy Giambi, Spo .440		
1997	Geof Tomlinson, spo .440		
1998	Jake Weber, Ev .471		
1999	Ken Harvey, Spo .477		
2000	Brad Downing, Boi .426		
2001	Brad Bouras, Boi .419		
2002	David stone, S-K .435		
2003	Dane Bubela, Spo .436		
2004	Tug Hulett, Spo .444		
2005	William Thompson, S-K .452		
2006	Chad Huffman, Eug .439		
2007	Josh Donaldson, Boi .470		
2008	Dan Robertson, Eug .443		
2009	Ryan Wheeler, Yak .461		
2010	Kevin Rivers, Ev .466		

1955	George Storti, Eug, 2.26
1956	Andrew George, Sal, 2.70
1957	James Bailey, Wen, 1.92
1958	Thorton Kipper, Lew, 2.72
1959	Roger Clapp, Yak, 2.48
	Don Tarlton, TC, 2.98
1960	
1961	Larry Danforth, Lew, 2.41
1962	L. William Ballou, Wen, 3.41
1963	Terry Barber, Sal, 2.58
1964	Eugene Garnell, Yak, 3.02
1965	Larry Loughlin, Eug, 2.12
1966	Robert Baird, Eug, 1.36
1967	Wayne Swango, Eug, 0.88
1968	Mark Ballinger, Eug, 2.79
1969	Craig Scramuzzo, WW, 2.33
1970	Ronald Hall, Med, 3.03
1971	Gerald Lewis, Bend, 2.69
1972	Donald Standley, Spo, 2.33
1973	Michael Allen, WW, 1.72
1974	Guy (Skip) Todd, Bel, 1.73
1975	Paul Moskau, Eug, 1.50
1976	Stephen Mura, WW, 1.37
1977	Gregory Biercevicz, Bel, 0.90
1978	Francis Hirschy, GH, 1.99
1979	Joseph Georger, Bel, 2.18
1980	R. Neil Bryant, WW, 2.51
1981	Curtis Heidenreich, Eug, 2.39
1982	Randall Newman, Bel, 1.88
1983	Michael Spini, WW, 1.34
	Russell Kibler, Med, 1.74
1984	
1985	J. Clayton Parker, Bel, 1.55
1986	Richard DeLucia, Bel, 1.70
1987	James Campbell, Eug, 0.73
1988	Wesley Bliven, Bend, 2.04
1989	Richard Davis, Spo, 1.35
1990	David Adam, Bel, 1.43
1991	Julian Heredia, Boi, 1.05
1992	Mark Thompson, Bend, 1.95
1993	Kristin Franco, Ev, 1.47
1994	Devohn Duncan, Spo, 1.48
1995	Scott Randall, Por, 1.99
1996	Dustin Mayo, Yak, 1.20
1997	Justin Miller, Por, 2.14
1998	Cary Ammons, Spo, 1.70
1999	Wesley Crawford, Boi, 2.21
	*

2000	Jason Farmer, S-K, 1.62
2001	Jesse Foppert, S-K, 1.93
2002	Gregory Bruso, S-K, 1.99
2003	Jesse Floyd, S-K, 1.73
2004	Clint Brannon, Spo, 0.59
2005	Michael Madsen, Van, 1.69
2006	Adam Cowart, S-K, 1.08
2007	Joshua Collmenter, Yak, 2.71
2008	Mike Loree, S-K, 2.44
2009	Nicholas Greenwood, Eug, 1.71
2010	Josh Hungerman, TC, 2.18
2011	Jose Campos, Ev, 2.32
2012	Taylor Cole, Van, .81
2013	Kelvin Vasquez, Spo, 2.13
2014	Jairo Labourt, Van, 1.77
2015	Carlos Hernandez, Hil, 2.32
2016	Patrick Murphy, Van., 2.84
2017	Ben Sheckler, TC, 2.60
2018	Faustino Carrera, Eug., 2.54

Yearly Leaders - Games Won

Yearly Leaders - Saves

No Records	Kept	Prior	to	1969
------------	------	-------	----	------

1955	Robert Roberts, Wen, 21	1991	Lenny Ayres, Ev, 8		
1956	Richard Young, Yak, 22		David Baumann, Yak		
1957	Ollie Brantley, Eug, 22		Julian Heredia, Boi	1969	John Hefferon, TC, 6
1958	Thornton Kipper, Lew, 23		Shawn Purdy, Boi	כטכו	Larry Tingle, RV
1959	Roger Clapp, Yak, 21		William Van Landingham, Ev	1970	Alan Daniel, WW, 8
1960	Frederick Rick, TC, 20	1992	Michael Butler, Boi, 9	1370	
1961	Larry Danforth, Lew, 20	1993	Steven Day, Ev, 9	1071	H. Wayne Sinclair, CBNB
1962	Darrell Peters, Sal, 15	1994	Craig Scheffler, Yak, 8	1971	Donald Reed, Lew, 10
	C. Arthur Thompson, Wen	1995	Grant Vermillion, Boi, 12	1972	Ronald Keil, Lew, 12
1963	Ronald Herr, Yak, 16	1996	Thomas Darrell, Boi, 8	1973	Manuel Sarmiento, Sea, 14
1964	Philip Brown, Sal, 17	1997	Michael Riley, S-K, 9	1974	J. Michael McNiel, Sea, 5
1965	Samuel Cook, Wen, 15	1557	Matthew Wise, Boi		W. Douglas Slocum, Bel
1966	Albert Choate, TC, 12	1998	Christopher Mears, Ev, 9	1975	Charles Neal, Eug, 6
1000	Raymond Lamb, TC	1550	Shawn Sedlacek, Spo		Lawrence Rothschild, Eug
1967	Wayne Swango, Eug, 12	1999	Craig Anderson, Ev, 10	1976	Mark Lee, WW, 5
			3		Patrick O'Brien, Boi
1968	James Alviso, Eug, 9	2000	Mark Freed, Eug, 9	1977	Robert Foster, Por, 9
1000	Richard Dorsch, TC 2001	2002	Angel Guzman, Boi, 9	1978	Robert Pietroburgo, Bel, 9
1969	Albert Dawson, RV, 10	2002	Gabriel Ribas, Eug, 8	1979	Roy Moretti, Vic, 10
1970	Edward Cecil, Bend, 10	2003	Robert Corrado, Spo, 8	1980	William Johnson, CO, 8
4074	H. Wayne Sinclair, CBNB	2004	Shawn Nottingham, Ev, 9	1981	Richard Gaynor, Bend, 10
1971	Robert Wolf, CBNB, 13	2005	Sergio Romo, S-K, 7		G. Lee Jones, Sal
1972	Donald Standley, Spo, 10	2006	Adam Cowart, S-K, 10	1982	Edward Myers, Med, 12
1973	Esteban Texidor, Bel, 10	2007	Thomas Brewer, S-K, 9	1983	Douglas Scherer, Med, 8
1974	Guy (Skip) Todd, Bel, 11		Andrew De La Garza, S-K	1984	Barry Dacus, Sal, 11
1975	Paul Moskau, Eug, 10	2008	Wilfredo Boscan, Spo, 9		Todd Frohwirth, Bend
1976	Thomas Winkelbauer, Por, 10	2009	Craig Bennigson, TC, 8	1985	Joseph Lynch, Spo, 12
1977	Gregory Biercevicz, Bel, 11	2010	Anthony Fernandez, Ev, 8	1986	Thomas Little, Bel, 13
1978	David Jannusch, GH, 13		Nathan Long, Van	1987	Keith Helton, Bel, 13
1979	Edward Koziol, Vic, 9		Chris Sorce, Ev	1988	Tony Floyd, SO, 17
1980	Kenneth Klacza, Vic, 11	2011	Christian Bergman, TC, 7	1989	Scott Centala, Eug, 9
1981	Robert Vavrock, Med, 9		Philip Brua, Van		Johnny Wiggs, Bel
1982	Eric Berry, Med, 9		Nelson Gonzalez, TC	1990	Robert Blankenship, Bend, 12
1983	Mark Bauer, Med, 12	2012	Javier Avendano, Van, 8	1991	Troy Percival, Boi, 12
1984	Gregory Brake, Med, 12		Alexander Carreras, Yak	1992	John Pricher, Boi, 23
1985	Timothy Burcham, Sal, 8	2013	Andrew Leenhouts, S-K, 9	1993	Matthew Mantei, Bel, 12
	Stephen McGuire, Sal	2014	Jason Forjet, S-K, 7	1994	Christopher Cochrane, SO, 14
	Jeffrey Shaver, Med		Michael Kelly, Eug.	1995	Brian Scutero, Boi, 12
	Edwin West, Bel	2015	Andrew Leenhouts, S-K, 7	1996	
1986	James Peña, Ev, 10		Jared Miller, Hil.	1997	Jeffrey Kubenka, Yak, 14
1987	Thomas Gordon, Eug, 9	2016	Anfernee Benitez, Hil, 7	1997 1998	Jesse Travis, S-K, 16
	Thomas Hostetler, Ev	2017	Michael Suarez, Ev., 7		Benjamin Miller, S-K, 17
1988	Douglas Messer, Ev, 11	-0.7	Andres Torres, Ev.	1999	Jay Gehrke, Spo, 13
1989	Darin Kracl, SO, 10	2018	Will McAffer, Van., 7	2000	Luke Anderson, S-K, 12
1990	Daniel Henrickson, Ev, 10	20.0	The state of the s	2001	Wesley Hutchison, S-K, 10
טככו	Damer Heilitekson, EV, 10			2002	Jentry Beckstead, TC, 19
				2003	Dustin Glant, Yak, 18
				2004	Jim Miller, TC, 17
74				2005	Dulan Andarran C V 10

2006	Juan Trinidad, S-K, 16
2007	Daniel Otero, S-K, 19
2008	Jose Guzman, Van, 15
2009	Charles Ruiz, TC, 17
2010	A.J. Griffin, Van, 15
2011	Drew Permison, Van, 15
2012	Ramon Madrid, Eug, 13
	Tyler Mizenko, S-K
2013	Trent Daniel, TC, 15
2014	Zac Curtis, Hil, 14
	Eury Sanchez, S-K
2015	Andrew Case, Van, 10
2016	Julian Fernandez, Boi., 13
2017	William Ouellette, Van., 13
2018	Emmanuel Clase, Spo., 12
	Jesus Tona, S-K

74 2005 Brian Anderson, S-K, 19 75

Yearly Leaders - Manager of the Year

1955	Eugene Hayden, Wen, 166	1998	Jeffrey Hundley, Boi, 89
1956	W. Jerry Cade, Sal, 212	1999	Aquilino Lopez, Ev, 93
1957	Thomas Gibson, Wen/Sal, 186	2000	Wilton Chavez, Eug, 103
1958	Thornton Kipper, Lew, 193	2001	James Harden, Van, 100
1959	Bobby Bolin, Eug, 271		Giustavo Martinez, Ev
1960	Frederick Rick, TC, 176	2002	Andrew Sisco, Boi, 101
1961	Larry Danforth, Lew, 180	2003	Richard Hill, Boi, 99
1962	Bruce Brubaker, Yak, 209	2004	Shawn Nottingham, Ev, 87
	Matthew Gayeski, Eug	2005	Shane Lindsay, TC, 107
1963	Eugene Brabender, Sal, 223	2006	Cesar Valdez, Yak, 81
1964	Eugene Garnell, Yak, 199	2007	Bruce Billings, TC, 89
1965	James Nash, Lew, 190	2008	Pedro Figueroa, Van, 77
1966	Raymond Lamb, TC, 143		Ronny Morla, Van
1967	Wayne Swango, Eug, 133	2009	Chris Kirkland, Ev, 85
1968	Robert Snyder, Eug, 120	2010	Edwar Cabrera, TC, 87
1969	Donald Stanhouse, TC, 88	2011	Jose Campos, Ev, 85
1970	Richard Brown, TC, 120	2012	Javier Avendano, Van, 91
1971	John Franklin, TC, 134	2013	Chris Johnson, S-K, 78
1972	David Paynter, WW, 150	2014	Jason Forjet, S-K, 87
1973	Joseph McIntosh, WW, 117	2015	Carlos Hernandez, Hil, 93
1974	W. Douglas Slocum, Bel, 94	2016	Will Headean, TC, 77
1975	Paul Moskau, Eug, 92	2017	Cole Ragans, Spo., 87
1976	Barry Biggerstaff, GH, 123	2018	Seth Nordlin, Spo., 79
1977	Gregory Biercevicz, Bel, 97		
1978	David Jannusch, GH, 131		
1979	Edward Koziol, Vic, 104		
1980	Brian Duffy, GH, 93		
1981	Timothy Kammeyer, Sal, 108		
1982	Eric Barry, Med, 106		
1983	Scott Whaley, Med, 111		
1984	Thomas Messier, Ev, 116		
1985	Timothy Burcham, Sal, 91		
	Walter Whitehurst, Med		
1986	James Peña, Ev, 92		
1987	Eric Gunderson, Ev, 99		
1988	Anthony Ariola, SO, 107		
1989	Richard Davis, Spo, 106		
1990	Hillary Hathaway, Boi, 113		
1991	Julian Heredia, Boi, 99		
1992	Mark Thompson, Bend, 102		
1993	J. Bryan Harris, Boi, 96		
1994	J. David Vanhof, Bel, 97		
1995	Travis Thurmond, Boi, 93		
1996	Brandon Leese, Bel, 90		
1997	Michael Riley, S-K, 96		

1955	No Selection
1956	Hugh Luby, Sal
1957	Hugh Luby, Eug
1958	Hillis Layne, Lew
1959	Dick Wilson, Wen
1960	John McNamara, Lew
1961	John McNamara, Lew
1962	John McNamara, Lew
1963	Robbie Robertson, Lew
1964	Stan Wasiak, Sal
1965	Cal Ripken, Sr., TC
1966	Duke Snider, TC
1967	Bob Malkmus, Eug
1968	Don Le John, TC
1969	Bill Berrier, RV
1970	Fred Hatfield, Lew
1971	Cliff Ditto, TC
1972	Bob Malkmus, Lew
1973	No Selection
1974	No Selection
1975	Greg Riddoch, Eug
1976	Cliff Ditto, WW
1977	Cliff Ditto, WW
1978	Bill Bryk, GH
1979	Tom Harmon, CO
1980	Jeff Scott, Bel
1981	Brad Fischer, Med
1982	Joe Maddon, Sal
1983	Dennis Rogers, Med
1984	Marty Scott, TC
1985	Frank Funk, Eug
1986	Sal Rende, Bel
1987	Rob Picciolo, Spo
1988	Lenn Sakata, SO
1989	Bruce Bochy, Spo
1990	Gene Glynn, Spo
1991	Tom Poquette, Eug
1992	Tom Kotchman, Boi
1993	Dick Scott, SO
1994	Joe Vavra, Yak
1995	Glenn Tufts, Bel
1996	Joe Vavra, Yak
1997	Jim Eppard, Por
1998	Keith Comstock, S-K

TIE: Kevin Long, Spo and 1999 Greg Sparks, SO Fred Stanley, S-K 2000 Fred Stanley, S-K 2001 2002 Steve McFarland, Boi 2003 Darryl Kennedy, Spo 2004 Tom Beyers, Boi 2005 Steve Decker, S-K 2006 TIE: Doug Dascenzo, Eug Steve Decker, S-K TIE: Greg Riddoch, Eug 2007 Steve Decker, S-K 2008 Tim Hulett, Spo 2009 Fred Ocasio, TC 2010 Tim Hulett, Spo 2011 Fred Ocasio, TC Clayton McCullough, Van 2012 2013 Rob Mummau, Eve 2014 J.R. House, Hil. 2015 Rob Mummau, Eve Jesus Feliciano, Eug 2016 2017 Rich Miller, Van 2018 Shawn Roof, Hil.

Yearly Leaders

MOST VALUABLE PLAYER		NWL CH	HAMPIONSHIP TEAI	1955 - FIRST HALF							
No selections before 1981					CLUB	W	L	PCT.	GB	MANAGER	
1981	TIE: Tony Gwynn, WW &	1955	Eugene	1992	Bellingham	Salem	42	23	64.6%	_	Hugh Luby
	Kevin Coughlon, Med	1956	Yakima	1993	Boise	Eugene		23	63.5%	1	Clifford Dapper
1982	Phil Strom, Med	1957	Wenatchee	1994	Boise	Wenatche		26	59.4%	3 1/2	Edo Vanni
1983	Bert Martinez, TC	1958	Yakima	1995	Boise	Tri-City		31	52.3%	8	Donald Pries
1984	Sam Haley, Bel	1959	Yakima	1996	Yakima	Yakima		35	44.4%	13	Hubert Kittle
1985	Jerald Clark, Spo	1960	Yakima	1997	Portland	Lewisto		42	34.4%	19 1/2	Hillis Layne
1986	Dave Nash, Ev	1961	Lewiston	1998 S	alem-Keizer	Spokane		44	31.3%	21 1/2	Edward Lake
1987	Steve Hendricks, Spo	1962	Wenatchee	1999	Spokane					,	
1988	Stan Royer, SO	1963	Yakima	2000	Yakima	1955 -SE	COND H	IALF			
1989	Dave Staton, Spo	1964	Yakima	2001 S	ialem-Keizer	CLUB	W	L	PCT.	GB	MANAGER
1990	Matt Mieske, Spo	1965	Tri-City	2002	Boise	Eugene	39	22	63.9%	-	Clifford Dapper
1991	Joe Randa, Eug	1966	Tri-City	2003	Spokane	Wenatche		28	54.1%	6	Edo Vanni
1992	Larry Sutton, Eug	1967	Medford	2004	Boise	Salem	33	31	51.6%	71/2	Hugh Luby
1993	Todd Greene, Boi	1968	Tri-City	2005	Spokane	Tri-City		32	50.0%	8 1/2	Donald Pries
1994	John Donati, Boi	1969	Rogue Valley	2006 S	alem-Keizer	, Yakima	31	34	47.7%	10	Hubert Kittle
1995	Danny Buxbaum, Boi	1970	Lewiston	2007 5	Salem-Keizer	Spokane		36	42.9%	13	Edward Lake
1996	Robert Zachmann, Ev	1971	Tri-City	2008	Spokane	Lewisto		37	40.3%	14 1/2	Hillis Layne
1997	Dermal Brown, Spo	1972	Lewiston	2009 S	alem-Keizer	PLAYOF	F: Eugei	ne defeats			
1998	Jason Hart, SO	1973	Walla Walla	2010	Everett						
1999	Robb Quinlan, Boi	1974	Eugene	2011	Vancouver	1956 - F	RST HA	LF			
2000	TIE: Garrett Atkins, Por	1975	Eugene	2012	Vancouver	CLUB	W	L	PCT.	GB	MANAGER
	Jamal Strong, Ev	1976	Walla Walla	2013	Vancouver	Yakima	47	21	69.1%	-	Hubert Kittle
2001	J.J. Johnson, Boi	1977	Bellingham	2014	Hillsboro	Lewisto		28	55.6%	9 1/2	Hillis Layne
2002	Ismael Castro, Ev	1978	Grays Harbor	2015	Hillsboro	Tri-City	37	30	55.2%	9 1/2	Donald Pries
2003	Conor Jackson, Yak	1979	Central Oregon	2016	Eugene	Eugene	34	28	54.8%	10	Clifford Dapper
2004	Javier Herrera, Van	1980	Co-Champions:	2017	Vancouver	Wenatche		39	40.9%	19	Edo Vanni
2005	Steven Murphy, Spo		Bellingham and	2018	Eugene	Salem	25	39	39.1%	20	Hugh Luby
2006	Cyle Hankerd, Yak		Eugene			Spokane	23	43	34.8%	23	Joseph Rossi
2007	TIE: Matthew Downs, S-K &	1981	Medford								•
	Luis Durango, Eug	1982	Salem			1956 -SE	COND H	IALF			
2008	Dan Robertson, Eug	1983	Medford			CLUB	W	L	PCT.	GB	MANAGER
2009	Drew Biery, S-K	1984	Tri-City			Yakima	39	24	61.9%	-	Hubert Kittle
2010	Jared Hoying, Spo	1985	Everett			Salem	39	29	57.4%	21/2	Hugh Luby
2011	Joe Panik, S-K	1986	Bellingham			Lewisto	n 37	31	54.4%	41/2	Hillis Layne
2012	Parick Kivlehan, Eve	1987	Spokane			Wenatche	e 33	33	50.0%	71/2	Edo Vanni
2013	L.B. Dantzler, Van	1988	Spokane			Spokane	33	34	49.3%	8	Joseph Rossi
2014	Franklin Borreto, Van	1989	Spokane			Eugene	29	39	42.6%	12 1/2	Clifford Dapper
2015	Drew Jackson, Eve	1990	Spokane			Tri-City	22	42	34.4%	17 1/2	Donald Pries
2016	Eric Filia, Eve	1991	Boise								
2017	Ryan Kirby, S-K										
2018	Curtis Terry, Spo										

1957 - FIF	RST HALF							
CLUB	W	L	PCT.	GB	MANAGER			
Eugene	38	28	57.6%	-	Hugh Luby			
Yakima	39	29	57.4%	-	Hubert Kittle			
Salem	35	31	53.0%	3	William Brenner			
Wenatchee	33	35	48.5%	6	Donald Lunberg, Berthold Haas (6/19)			
Tri-City	29	38	43.3%	9 1/2	Donald Pries			
Lewistor	ı 25	38	39.7%	11 1/2	Hillis Layne			
	COND HAL							
CLUB	W	L	PCT.	GB	MANAGER			
Wenatchee		24	64.7%	-	Berthold Haas			
Eugene	39	30	56.5%	5 1/2	Hugh Luby			
Salem	34	36	48.6%	11	William Brenner			
Lewistor		40	45.2%	13 1/2	Hillis Layne			
Yakima	30	37	44.8%	13 1/2	Hubert Kittle			
Tri-City	28	41	40.6%	16 1/2	Donald Pries			
PLAYOFF	: Wenatc	hee defea	ts Eugene	, 4 games	to 3			
1958 - FI	RST HALF	:						
CLUB	W	L	PCT.	GB	MANAGER			
Lewistor	ı 41	25	62.1%	-	Hillis Layne			
Wenatchee	36	32	52.9%	6	Berthold Haas			
Yakima	35	32	52.2%	6 1/2	Hubert Kittle			
Tri-City	30	34	46.9%	10	Ray Hathaway			
Eugene	28	35	44.4%	11 1/2	Hugh Luby			
Salem	26	38	40.6%	14	Donald Lunberg, J. Vernon			
					Kindsfather(6/3)			
1050 CE	CONDILIA	F						
CLUB	COND HAI W	Lr L	PCT.	GB	MANAGER			
Yakima	41	28	59.4%	<u>ub</u> -	Hubert Kittle			
Wenatchee		28	58.8%	1/2	Berthold Haas			
Lewistor		31	55.7%	21/2	Hillis Layne			
	38		52.8%	4 1/2	•			
Eugene Tri-City	32	34 39	45.1%	10	Hugh Luby Ray Hathaway			
Salem	21	55 51	29.2%	21 1/2	J. Vernon Kindsfather			
				-	•			
PLAYOFF: Yakima defeats Lewiston, 4 games to 1								

CLUB	W	L	PCT.	GB	MANAGER			
Salem	43	26	62.3%	-	Karl Kuehl			
Lewiston	36	34	51.4%	71/2	John McNamara			
Eugene	33	33	50.0%	8 1/2	Roy Partee			
Wenatchee	35	36	49.3%	9	Richard Wilson			
Yakima	30	38	44.1%	12 1/2	Hubert Kittle			
Tri-City	30	40	42.9%	13 1/2	John Lohrke, Daniel Holden (6/30)			
1959 -SE0	OND HAL	.F						
CLUB	W	L	PCT.	GB	MANAGER			
Yakima	40	31	56.3%	-	Hubert Kittle			
Wenatchee	39	31	55.7%	1/2	Richard Wilson			
Lewiston	39	32	54.9%	1	John McNamara			
Eugene	35	38	47.9%	6	Roy Partee			
Tri-City	30	40	42.9%	9 1/2	Daniel Holden			
Salem	30	41	42.3%	10	Karl Kuehl			
PLAYOFF	: Yakima	defeats Sa	alem, 4 ga	mes to 1				
, <u>j</u>								
	RST HALF		DCT	CD.	MANAGER			
CLUB	W	L	PCT.	GB	MANAGER (P. 14) W			
<u>CLUB</u> Yakima	W 44	L 25	63.8%	-	Clarence (Buddy) Hicks			
CLUB Yakima Tri-City	W 44 39	L 25 27	63.8% 59.1%	- 3 1/2	Clarence (Buddy) Hicks Chester (Whitey) McDowell			
CLUB Yakima Tri-City Lewiston	W 44 39 38	L 25 27 29	63.8% 59.1% 56.7%	- 3 1/2 5	Clarence (Buddy) Hicks Chester (Whitey) McDowell John McNamara			
CLUB Yakima Tri-City Lewiston Eugene	W 44 39 38 37	L 25 27 29 29	63.8% 59.1% 56.7% 56.1%	- 3 1/2 5 5 1/2	Clarence (Buddy) Hicks Chester (Whitey) McDowell John McNamara Richard Klaus			
CLUB Yakima Tri-City Lewiston Eugene Salem	W 44 39 38 37 22	L 25 27 29 29 44	63.8% 59.1% 56.7% 56.1% 33.3%	- 3 1/2 5 5 1/2 20 1/2	Clarence (Buddy) Hicks Chester (Whitey) McDowell John McNamara Richard Klaus Karl Kuehl			
CLUB Yakima Tri-City Lewiston Eugene	W 44 39 38 37 22	L 25 27 29 29	63.8% 59.1% 56.7% 56.1%	- 3 1/2 5 5 1/2	Clarence (Buddy) Hicks Chester (Whitey) McDowell John McNamara Richard Klaus			
CLUB Yakima Tri-City Lewiston Eugene Salem Wenatchee	W 44 39 38 37 22	L 25 27 29 29 44 47	63.8% 59.1% 56.7% 56.1% 33.3%	- 3 1/2 5 5 1/2 20 1/2	Clarence (Buddy) Hicks Chester (Whitey) McDowell John McNamara Richard Klaus Karl Kuehl			
CLUB Yakima Tri-City Lewiston Eugene Salem Wenatchee	W 44 39 38 37 22	L 25 27 29 29 44 47	63.8% 59.1% 56.7% 56.1% 33.3%	- 3 1/2 5 5 1/2 20 1/2	Clarence (Buddy) Hicks Chester (Whitey) McDowell John McNamara Richard Klaus Karl Kuehl Richard Wilson, Owen Friend (5/14)			
CLUB Yakima Tri-City Lewiston Eugene Salem Wenatchee	W 44 39 38 37 22 21	L 25 27 29 29 44 47	63.8% 59.1% 56.7% 56.1% 33.3% 30.9%	3 1/2 5 5 1/2 20 1/2 22 1/2	Clarence (Buddy) Hicks Chester (Whitey) McDowell John McNamara Richard Klaus Karl Kuehl Richard Wilson, Owen Friend (5/14) MANAGER			
CLUB Yakima Tri-City Lewiston Eugene Salem Wenatchee 1960 -SEC	W 44 39 38 37 22 21 COND HAL	L 25 27 29 29 44 47	63.8% 59.1% 56.7% 56.1% 33.3% 30.9%	- 3 1/2 5 5 1/2 20 1/2 22 1/2 GB	Clarence (Buddy) Hicks Chester (Whitey) McDowell John McNamara Richard Klaus Karl Kuehl Richard Wilson, Owen Friend (5/14)			
CLUB Yakima Tri-City Lewiston Eugene Salem Wenatchee 1960 -SEC CLUB Yakima	W 44 39 38 37 22 21 COND HAI W 41 42	25 27 29 29 44 47 -F L 32	63.8% 59.1% 56.7% 56.1% 33.3% 30.9% PCT. 56.2%	- 3 1/2 5 5 1/2 20 1/2 22 1/2 GB	Clarence (Buddy) Hicks Chester (Whitey) McDowell John McNamara Richard Klaus Karl Kuehl Richard Wilson, Owen Friend (5/14) MANAGER Clarence (Buddy) Hicks			
CLUB Yakima Tri-City Lewiston Eugene Salem Wenatchee 1960 -SEC CLUB Yakima Tri-City	W 44 39 38 37 22 21 COND HAI W 41 42	L 25 27 29 29 44 47 LF L 32 33	63.8% 59.1% 56.7% 56.1% 33.3% 30.9% PCT. 56.2% 56.0%	- 3 1/2 5 5 1/2 20 1/2 22 1/2 GB -	Clarence (Buddy) Hicks Chester (Whitey) McDowell John McNamara Richard Klaus Karl Kuehl Richard Wilson, Owen Friend (5/14) MANAGER Clarence (Buddy) Hicks Chester (Whitey) McDowell			
CLUB Yakima Tri-City Lewiston Eugene Salem Wenatchee 1960 -SEC CLUB Yakima Tri-City Lewiston	W 44 39 38 37 22 21 COND HAI W 41 42 40	L 25 27 29 29 44 47 LF L 32 33 34	63.8% 59.1% 56.7% 56.1% 33.3% 30.9% PCT. 56.2% 56.0% 54.1%	- 3 1/2 5 5 1/2 20 1/2 22 1/2 GB - - 11/2	Clarence (Buddy) Hicks Chester (Whitey) McDowell John McNamara Richard Klaus Karl Kuehl Richard Wilson, Owen Friend (5/14) MANAGER Clarence (Buddy) Hicks Chester (Whitey) McDowell John McNamara			
CLUB Yakima Tri-City Lewiston Eugene Salem Wenatchee 1960 -SEC CLUB Yakima Tri-City Lewiston Eugene	W 44 39 38 37 22 21 COND HAI W 41 42 40 37 34	L 25 27 29 29 44 47 LF L 32 33 34 38	63.8% 59.1% 56.7% 56.1% 33.3% 30.9% PCT. 56.2% 56.0% 54.1% 49.3%	- 3 1/2 5 5 1/2 20 1/2 22 1/2 GB - - 11/2 5	Clarence (Buddy) Hicks Chester (Whitey) McDowell John McNamara Richard Klaus Karl Kuehl Richard Wilson, Owen Friend (5/14) MANAGER Clarence (Buddy) Hicks Chester (Whitey) McDowell John McNamara Richard Klaus			

1959 - FIRST HALF

1961 - FIRST HA	LF						
CLUB W	L	PCT.	GB	MANAGER			
Lewiston 41	25	62.1%	-	John McNamara			
Salem 40	29	58.0%	21/2	Stanley Wasiak			
Yakima 37	32	53.6%	5 1/2	Clarence (Buddy) Hicks			
Wenatchee34	36	48.6%	9	Verlon Walker, A.B. Himsl (6/16),			
				RichardCole (6/26)			
Eugene 31	35	47.0%	10	Richard Klaus			
Tri-City 22	48	31.4%	21	Chester (Whitey) McDowell,			
				William DeMars (6/10)			
1961 -SECOND H	ALF						
CLUB W	L	PCT.	GB	MANAGER			
Yakima 42	28	60.0%	-	Clarence (Buddy) Hicks			
Lewiston 43	31	58.1%	1	John McNamara			
Eugene 38	35	52.1%	5 1/2	Richard Klaus			
Salem 34	37	47.9%	8 1/2	Stanley Wasiak			
Wenatchee29	40	42.0%	12 1/2	Richard Cole, Robert Adams (8/4			
Tri-City 27	42	39.1%	14 1/2	William DeMars			
PLAYOFF: Lewis	ton defea	ts Yakima, 4	4 games t	o 1			
1962 - FIRST HA							
CLUB W	L	PCT.	GB	MANAGER			
Wenatchee 39	29	57.4%	-	Joseph Macko			
Salem 38	33	53.5%	2 1/2	Stanley Wasiak			
Tri-City 38	33	53.5%	2 1/2	Thomas G. Heath			
Yakima 37	33	52.9%	3	Clarence (Buddy) Hicks			
Lewiston 31	38	44.9%	8 1/2	John McNamara			
Eugene 27	44	38.0%	13 1/2	Eldred Byerly			
4063 SECOND I	=						
1962 -SECOND F		DCT	CD	MANACED			
CLUB W	L	PCT.	GB -	MANAGER Thomas G. Heath			
Tri-City 40	29	58.0%					
Eugene 36 Salem 36	34	51.4%	41/2	Eldred Byerly			
	34	51.4%	4 1/2	Stanley Wasiak			
Lewiston 35	37 30	48.6%	61/2	John McNamara			
Yakima 32	38	45.7%	8 1/2	Clarence (Buddy) Hicks			
Wenatchee	33	40	45.2%	9 Joseph Macko			
PLAYOFF: Wenatchee defeats Tri-City, 4 games to 2							

1963 - FIRST HA				
CLUB W	L	PCT.	GB	MANAGER
Lewiston 41	28	59.4%	-	William Robertson
Yakima 38	27	58.5%	1	Clarence (Buddy) Hicks
Salem 38	28	57.6%	11/2	Stanley Wasiak
Tri-City 37	32	53.6%	4	Thomas G. Heath
Wenatchee 27	41	39.7%	13 1/2	George Freese
Eugene 19	44	30.2%	19	George Noga
1963 -SECOND H	ΔIF			
CLUB W	L	PCT.	GB	MANAGER
Yakima 46	29	61.3%	-	Clarence (Buddy) Hicks
Salem 43	31	58.1%	21/2	Stanley Wasiak
Lewiston 36	35	50.7%	8	William Robertson
Wenatchee36	36	50.0%	8 1/2	George Freese
Eugene 31	46	40.3%	16	George Noga, George Sobek (7/14)
Tri-City 28	43	39.4%	16	Thomas G. Heath
PLAYOFF: Yakim	na defeats	Lewiston,	3 games t	o 1
			_	
1964 - FIRST HA	LF			
CLUB W	L	PCT.	GB	MANAGER
Eugene 42	24	63.6%	-	Robert Wellman
Lewiston 36	28	56.3%	5	Robert Hofman
Salem 34	30	53.1%	7	Stanley Wasiak
Tri-City 29	38	43.3%	13 1/2	Thomas G. Heath
Wenatchee29	38	43.3%	13 1/2	Joseph Macko
Yakima 28	40	41.2%	15	Hubert Kittle
1964 -SECOND H	IALE			
CLUB W	IALF 	PCT.	GB	MANAGER
Yakima 44	28	61.1%	<u>ub</u> -	Hubert Kittle
Salem 44	32	57.9%	2	Stanley Wasiak
	36	50.7%		Thomas G. Heath
/	39	47.3%	7 1/2 10	Robert Wellman
Eugene 35 Lewiston 34	39 42	47.3% 44.7%	10	Robert Hofman
Wenatchee 28	45	38.4%	16 1/2	Joseph Macko

PLAYOFF: Yakima defeats Eugene, 3 games to 0

1965 - FIRST HALI	=			
CLUB W	L	PCT.	GB	MANAGER
Lewiston 46	23	66.7%	-	Robert Hofman, William Posedel, AlbertRonning
Wenatchee39	31	55.7%	71/2	Lesley Peden
Eugene 34	34	50.0%	11 1/2	Robert Wellman
Tri-City 34	36	48.6%	12 1/2	Calvin Ripken, Sr.
Yakima 29	40	42.0%	17	Hubert Kittle
Salem 26	44	37.1%	20 1/2	Stanley Wasiak
1965 -SECOND HA	l F			
CLUB W	L	PCT.	GB	MANAGER
Tri-City 47	22	68.1%	-	Calvin Ripken, Sr.
Lewiston 40	30	57.1%	71/2	Albert Ronning
Eugene 37	31	54.4%	9 1/2	Robert Wellman
Yakima 33	37	47.1%	14 1/2	Hubert Kittle
Wenatchee 27	39	40.9%	18 1/2	Lesley Peden
Salem 21	46	31.3%	25	Stanley Wasiak
PLAYOFF: Tri-City	defeats L	ewiston, 3	games to	0
1966				_
CLUB W		PCT.	GB	MANAGER
Tri-City 57	27	67.9%	-	Edwin (Duke) Snider
Eugene 44	40	52.4%	13	Hugh Luby
Yakima 39	44	47.0%	17 1/2	G. Edwin Haas
Lewiston 27	56	32.5%	29 1/2	Grady Wilson
1967				
CLUB W	L	PCT.	GB	MANAGER
Medford 51	33	60.7%	-	R. Anthony Eichelberger
Eugene 50	34	59.5%	1	Robert Malkmus
Tri-City 37	47	44.0%	14	Donald Le John
Lewiston 30	54	35.7%	21	Ray Hathaway
				, , , , , , , , , , , , , , , , , , , ,
1968				
CLUB W	L	PCT.	GB	MANAGER
Tri-City 45	30	60.0%	-	Donald Le John
Eugene 41	32	56.2%	3	Nolan Campbell
Medford 34	43	44.2%	12	F. Harvey Koepf
Lewiston 30	45	40.0%	15	Leroy Majtyka
1000				
1969 CLUB W	L	PCT.	GB	MANAGER
Rogue Valley 50	<u>L</u> 29	63.3%	<u>ub</u> -	William Berrier
Tri-City 41	38	51.9%	9	William Herman
Walla Walla 37	42	46.8%	13	Howard Bedell
Lewiston 30	49	38.0%	20	Robert Dews
84	.5	30.0 /0	20	

1970 - NO CLUB	ORTHERN W	DIVISION L	РСТ.	GB	MANAGE	:D	
Lewiston ¹		37	53.8%	-	Fred Hat	-	
Walla Wall		41	48.8%	4	Garry Pov		
Tri-City		42	47.5%	5	R. Martir		
III-CILY	70	42	47.3 //	,	K. Martii	rkeougn	
1970 - SC	UTHERN	DIVISION					
CLUB		W	L	PCT.	GB	MANAGER	
Coos Bay-	North Bend	1 45	35	56.3%	-	Harry Bright	
Bend		39	41	48.8%	6	Charles Silvera	
Medford		36	44	45.0%	9	William Berrier	
* Lewisto	on declare	d champic	n under le	eague rule	S		
1971 - NO	RTHERN	DIVISION					
CLUB	W	L	PCT.	GB	MANAGE	:R	
Tri-City*	50	30	62.5%	-	Clifford D	litto	
Walla Walla	a 47	32	59.5%	2 1/2	Garry Pov	vel	
Lewiston	128	51	35.4%	21 1/2	James Br	ideweser	
1971 - SO	UTHERN I	DIVISION					
CLUB		W	L	PCT.	GB	MANAGER	
Bend		42	36	53.8%	-	Edward Cecil	
Coos Bay-	North Bend	136	42	46.2%	6	James Reinebold	
Medford		34	46	42.5%	9	William Berrier	
* Tri-City declared champion under league rules							
* Tri-City	declared	champion	under lea		J	William Demei	
,		•	under lea		5	William Demei	
1972 - NC	declared of	•		gue rules			
1972 - NC <u>CLUB</u>	ORTHERN W	•	under lea	gue rules GB	MANAGE	ER	
1972 - NC <u>CLUB</u> Lewiston*	ORTHERN W * 54	DIVISION L 26	PCT. 67.5%	gue rules GB -	MANAGE Robert M	R lalkmus	
1972 - NC <u>CLUB</u> Lewiston* Spokane	ORTHERN W * 54 42	DIVISION L	PCT. 67.5% 53.8%	gue rules GB	MANAGE Robert M William E	R Ialkmus Berrier	
1972 - NC <u>CLUB</u> Lewiston*	ORTHERN W * 54 42	DIVISION L 26	PCT. 67.5%	gue rules GB -	MANAGE Robert M	R Ialkmus Berrier	
1972 - NC CLUB Lewiston* Spokane Seattle	ORTHERN W * 54 42 30	DIVISION L 26 36 50	PCT. 67.5% 53.8%	GB - 11	MANAGE Robert M William E	R Ialkmus Berrier	
1972 - NC CLUB Lewiston* Spokane Seattle	ORTHERN W * 54 42	DIVISION L 26 36 50	PCT. 67.5% 53.8%	GB - 11 24	MANAGE Robert M William E Ray Was	ER Jalkmus Berrier hburn	
1972 - NC CLUB Lewiston* Spokane Seattle	ORTHERN W * 54 42 30	DIVISION L 26 36 50	PCT. 67.5% 53.8% 37.5%	GB - 11 24 PCT.	MANAGE Robert M William E	ER lalkmus Berrier hburn MANAGER	
1972 - NC CLUB Lewiston* Spokane Seattle 1972 - SO CLUB Walla Wall	ORTHERN W * 54 42 30 OUTHERN	DIVISION L 26 36 50 DIVISION W 41	PCT. 67.5% 53.8% 37.5% L 39	GB - 11 24 PCT. 51.3%	MANAGE Robert M William E Ray Was	IR Ialkmus Berrier hburn MANAGER Jack Spring	
1972 - NC CLUB Lewiston* Spokane Seattle 1972 - SO CLUB Walla Wall Tri-City	ORTHERN W * 54 42 30 OUTHERN	DIVISION L 26 36 50 DIVISION W 41 38	PCT. 67.5% 53.8% 37.5%	GB - 11 24 PCT.	MANAGE Robert M William E Ray Was	ER lalkmus Berrier hburn MANAGER	

^{*} Lewiston declared champion under league rules

1973 - EASTERN DIVISION								
CLUB	W	L	PCT.	GB	MANAGER			
Walla Walla	*51	29	63.8%	-	Clifford Ditto			
Tri-City	42	38	52.5%	9	Michael Cloutier, Jerry Pomeroy			
					(7/13),Paul Deese (7/18)			
Lewiston	26	54	32.5%	25	Michael Sgobba			
1973 - WE	ESTERN D	IVISION						
CLUB	W	L	PCT.	GB	MANAGER			
Portland	45	35	56.3%	-	Henry Robinson			

^{*} Walla Walla declared champion under league rules

37 53.2% 21/2

41.8% 111/2

1974 - EASTERN DIVISION

Bellingham42

Seattle 33

CLUB	W	L	PCT.	GB	MANAGER
Eugene	48	36	57.1%	-	Hugh Luby, Joseph Verbanic
Walla Walla	47	37	56.0%	1	Clifford Ditto
Lewiston	33	51	39.3%	15	Robert Hofman, Carl (Buddy) Peterson (7/12)
Tri-City	27	57	32.1%	21	Carl Thompson

William Berrier

lames Hoff

1974 - WESTERN DIVISION

CLUB	W	L	PCT.	GB	MANAGER
Bellingham	52	32	61.9%	-	William Berrier
Portland	50	34	59.5%	2	Frank Peters
Seattle	45	39	53.6%	7	Greg Riddoch
New Westminster	34	50	40.5%	18	John Wojcik, Gregory Werdick
					(7/13)

PLAYOFF: Eugene defeats Bellingham, 2 games to 1

1975 - NORTHERN DIVISION

CLUB	W	L	PCT.	GB	MANAGER
Portland	42	35	54.5%	-	Frank Peters
Seattle	35	44	44.3%	8	Ronald Gibson, Douglas Peterson,
					William Tsoukalas
Bellinghan	n17	61	21.8%	25 1/2	William Berrier

1975 - SOUTHERN DIVISION

CLUB	W	L	PCT.	GB	MANAGER
Eugene	54	25	68.4%	-	Greg Riddoch
Walla Wall	a48	31	60.8%	6	Clifford Ditto
Boise	39	39	50.0%	14 1/2	Tom Trebelhorn

PLAYOFF: Eugene defeats Portland, 2 games to 0

1976 - NORTHERN DIVISION

CLUB	W	L	PCT.	GB	MANAGER
Portland	40	32	55.6%	-	Jack Spring
Seattle	39	33	54.2%	1	Arthur Peterson
Grays Harbo	r26	46	36.1%	14	Carl Thompson

1976 - SOUTHERN DIVISION

CLUB	W	L	PCT.	GB	MANAGER
Walla Walla	46	26	63.9%	-	Clifford Ditto
Eugene	37	34	52.1%	8 1/2	Greg Riddoch
Boise	33	38	46.5%	12 1/2	Tom Trebelhorn
Bellinghan	n30	42	41.7%	16	William Berrier

PLAYOFF: Walla Walla defeats Portland, 2 games to 1

1977 - AFFILIATE DIVISION

CLUB	W	L	PCT.	GB	MANAGER
Bellingham	42	26	61.8%	-	Robert Floyd
Walla Walla	41	27	60.3%	1	Clifford Ditto
Eugene	31	37	45.6%	11	John Underwood

1977 - INDEPENDENT DIVISION

CLUB	W	L	PCT.	GB	MANAGER		
Portland	44	22	66.7%	-	Steve Collette		
Grays Harbor	22	44	33.3%	22	Ralph Dick		
Salem	22	46	32.4%	23	Carl Thompson		
PLAYOFF: Bellingham defeats Portland, 2 games to 1							

1978 - NORTHERN DIVISION

CLUB	W	L	PCT.	GB	MANAGER	
Grays Harbor	47	23	67.1%	-	Bill Bryk	
Walla Walla	45	24	65.2%	11/2	Clifford Ditto	
Bellingham	41	30	57.7%	6 1/2	Bob Didier	
Victoria	29	40	42.0%	17 1/2	Jim Chapman	

1978 - SOUTHERN DIVISION

CLUB	W	L	PC I.	GB	MANAGER
Eugene	36	34	51.4%	-	Greg Riddoch
Bend	35	37	48.6%	2	Ed Nottle
Salem	25	44	36.2%	10 1/2	Carl Thompson
Boise	23	49	31.9%	14	Gerry Craft

PLAYOFF: Grays Harbor defeats Eugene in 1 game, declared league champion (rain shortenedseries)

1979 - NORTHERI	א חואוצוטא	ı							
CLUB	W	L	PCT.	GB	MANAGER				
Walla Walla	40	30	57.1%	-	Curt Daniels				
Bellingham	41	31	56.9%	_	Jeffrey Scott				
Victoria	41	31	56.9%	-	Bill Bryk				
Grays Harbor	19	52	26.8%	21 1/2	Danny Monzon				
1979 - SOUTHERN	אטוצואוט א W	l L	PCT.	GB	MANAGER				
CLUB Central Oregon	43	L 28	60.6%	<u>ub</u> -	Tom Harmon				
Medford	43 38	33	53.5%	- 5	Richard Morales				
Salem	33	39		5 10 1/2					
			45.8%		Eugene Lanthorn				
Eugene	30	41 \ \ \ / -	42.3%	13	Greg Riddoch				
PLAYOFF: Centra	i Uregon a	ereats vva	iia vvaiia,	2 games t	0 1				
1980 - NORTHER	N DIVISION	N							
CLUB	W	L	PCT.	GB	MANAGER				
Bellingham	45	25	64.3%	-	Jeffrey Scott				
Victoria	42	28	60.0%	3	James Gaddes				
Walla Walla	35	34	50.7%	9 1/2	Curt Daniels				
Grays Harbor	33	36	47.8%	11 1/2	Bill Bryk				
1980 - SOUTHER	N DIVISION	J							
CLUB	W	L	PCT.	GB	MANAGER				
Eugene	37	33	52.9%	-	Greg Riddoch				
Salem	34	36	48.6%	3	Randolph Lamb				
Central Oregon	31	39	44.3%	6	P.J. Carey				
Medford	22	48	31.4%	15	Bradley Fischer				
					lared co-champions (rain				
shortenedseries)	,iiuiii uiiu L	ugene eu	CII WIIIS I S	surric, acc	iarea eo enampions (iam				
,									
1981 - NORTHERI	N DIVISION	l							
CLUB	W	L	PCT.	GB	MANAGER				
Bellingham	39	31	55.7%	-	Jeffrey Scott				
Bend	31	39	44.3%	8	P.J. Carey				
Walla Walla	29	41	41.4%	10	Bill Bryk				
1981 - SOUTHERN	I DIVISION	l							
CLUB W	L	PCT.	GB	MANAG	FR				
Medford 42	28	60.0%	-	Bradley					
Salem 36	34	51.4%	6	Rick Ing					
Eugene 33	37	47.1%	9	Greg Ric					
PLAYOFF: Medfo				_	idocii				
FLATOFF: MEUIU	iu ueitats	pennigna	iii, z gaiilt	:5 LU I					

1982 - NORTHERN	I DIVISION					
CLUB	W	L	PCT.	GB	MANAGER	
Salem	34	36	48.6%	-	Joseph Maddon	
Bellingham	33	37	47.1%	1	Jeffrey Scott	
Walla Walla	32	38	45.7%	2	James Skaalen	
1982 - SOUTHERN	I DIVISION					
CLUB	W	L	PCT.	GB	MANAGER	
Medford	53	17	75.7%	-	Dennis Rogers	
Bend	30	40	42.9%	23	Rolando de Armas	
Eugene	28	42	40.0%	25	James Stewart	
PLAYOFF: Salem	defeats Me	edford, 2 g	ames to 0			
1983 - WASHINGT	ON DIVISI	ΩN				
CLUB	W	L	PCT.	GB	MANAGER	
Bellingham	40	28	58.8%	-	Jeffrey Scott	
Walla Walla	33	36	47.8%	71/2	Ron Mihal	
Tri-City	33	37	47.1%	8	Dave Oliver	
Spokane	23	46	33.3%	17 1/2	Ed Olsen	
•				•		
1983 - OREGON DI	VISION					
CLUB W	L	PCT.	GB	MANAGER		
				Dennis Rogers		
Medford 50	18	73.5%	-	Dennis R	ogers	
Medford 50 Eugene 33	18 34	73.5% 49.3%	- 16 1/2	Dennis R Sam Mej	_	
		49.3% 46.4%			_	
Eugene 33	34	49.3%	16 1/2	Sam Mej	ias	
Eugene 33 Bend 32	34 37 39	49.3% 46.4% 44.3%	16 1/2 18 1/2 20	Sam Mej Jay Ward Joseph M	ias	
Eugene 33 Bend 32 Salem 31 PLAYOFF: Medfor	34 37 39 d defeats l	49.3% 46.4% 44.3% Bellinghan	16 1/2 18 1/2 20	Sam Mej Jay Ward Joseph M	ias	
Eugene 33 Bend 32 Salem 31 PLAYOFF: Medfor	34 37 39 d defeats I	49.3% 46.4% 44.3% Bellinghan	16 1/2 18 1/2 20 1, 2 games	Sam Mej Jay Ward Joseph M s to 0	addon	
Eugene 33 Bend 32 Salem 31 PLAYOFF: Medfor 1984 - WASHINGT CLUB	34 37 39 d defeats I ON DIVISI W	49.3% 46.4% 44.3% Bellinghan ON L	16 1/2 18 1/2 20 1, 2 games PCT.	Sam Mej Jay Ward Joseph M s to O GB	ias addon MANAGER	
Eugene 33 Bend 32 Salem 31 PLAYOFF: Medfor 1984 - WASHINGT CLUB Tri-City	34 37 39 d defeats I ON DIVISI W 46	49.3% 46.4% 44.3% Bellinghan ON L 28	16 1/2 18 1/2 20 1, 2 games PCT. 62.2%	Sam Mej Jay Ward Joseph M s to 0 GB	addon MANAGER Martin Scott	
Eugene 33 Bend 32 Salem 31 PLAYOFF: Medfor 1984 - WASHINGT CLUB Tri-City Bellingham	34 37 39 d defeats I TON DIVISI W 46 42	49.3% 46.4% 44.3% Bellinghan ON L 28 32	16 1/2 18 1/2 20 1, 2 games PCT. 62.2% 56.8%	Sam Mej Jay Ward Joseph M s to 0 GB - 4	addon MANAGER Martin Scott Gary Pellant	
Eugene 33 Bend 32 Salem 31 PLAYOFF: Medfor 1984 - WASHINGT CLUB Tri-City Bellingham Everett	34 37 39 d defeats I TON DIVISI W 46 42 36	49.3% 46.4% 44.3% 3ellinghan ON L 28 32 38	16 1/2 18 1/2 20 1, 2 games PCT. 62.2% 56.8% 48.6%	Sam Mej Jay Ward Joseph M s to 0 GB - 4 10	MANAGER Martin Scott Gary Pellant Everett (Rocky) Bridges	
Eugene 33 Bend 32 Salem 31 PLAYOFF: Medfor 1984 - WASHINGT CLUB Tri-City Bellingham	34 37 39 d defeats I TON DIVISI W 46 42	49.3% 46.4% 44.3% Bellinghan ON L 28 32	16 1/2 18 1/2 20 1, 2 games PCT. 62.2% 56.8%	Sam Mej Jay Ward Joseph M s to 0 GB - 4	addon MANAGER Martin Scott Gary Pellant	
Eugene 33 Bend 32 Salem 31 PLAYOFF: Medfor 1984 - WASHINGT CLUB Tri-City Bellingham Everett Spokane	34 37 39 d defeats I TON DIVISI W 46 42 36 35	49.3% 46.4% 44.3% 3ellinghan ON L 28 32 38	16 1/2 18 1/2 20 1, 2 games PCT. 62.2% 56.8% 48.6%	Sam Mej Jay Ward Joseph M s to 0 GB - 4 10	MANAGER Martin Scott Gary Pellant Everett (Rocky) Bridges	
Eugene 33 Bend 32 Salem 31 PLAYOFF: Medfor 1984 - WASHINGT CLUB Tri-City Bellingham Everett Spokane 1984 - OREGON D	34 37 39 d defeats I TON DIVISI W 46 42 36 35	49.3% 46.4% 44.3% Bellinghan ON L 28 32 38 39	16 1/2 18 1/2 20 1, 2 games PCT. 62.2% 56.8% 48.6% 47.3%	Sam Mej Jay Ward Joseph M s to 0 GB - 4 10 11	MANAGER Martin Scott Gary Pellant Everett (Rocky) Bridges Jack Maloof	
Eugene 33 Bend 32 Salem 31 PLAYOFF: Medfor 1984 - WASHINGT CLUB Tri-City Bellingham Everett Spokane 1984 - OREGON D CLUB W	34 37 39 d defeats I ON DIVISI W 46 42 36 35	49.3% 46.4% 44.3% Bellinghan ON L 28 32 38 39	16 1/2 18 1/2 20 1, 2 games PCT. 62.2% 56.8% 48.6% 47.3%	Sam Mej Jay Ward Joseph M s to 0 GB - 4 10 11	MANAGER Martin Scott Gary Pellant Everett (Rocky) Bridges Jack Maloof	
Eugene 33 Bend 32 Salem 31 PLAYOFF: Medfor 1984 - WASHINGT CLUB Tri-City Bellingham Everett Spokane 1984 - OREGON D CLUB W Medford 45	34 37 39 d defeats I ON DIVISI W 46 42 36 35 IVISION L 29	49.3% 46.4% 44.3% Bellinghan ON L 28 32 38 39	16 1/2 18 1/2 20 1, 2 games PCT. 62.2% 56.8% 48.6% 47.3%	Sam Mej Jay Ward Joseph M s to 0 GB - 4 10 11	MANAGER Martin Scott Gary Pellant Everett (Rocky) Bridges Jack Maloof	
Eugene 33 Bend 32 Salem 31 PLAYOFF: Medfor 1984 - WASHINGT CLUB Tri-City Bellingham Everett Spokane 1984 - OREGON DI CLUB W Medford 45 Bend 38	34 37 39 d defeats I ON DIVISI W 46 42 36 35 IVISION L 29 36	49.3% 46.4% 44.3% Bellinghan ON L 28 32 38 39 PCT. 60.8% 51.4%	16 1/2 18 1/2 20 1, 2 games PCT. 62.2% 56.8% 48.6% 47.3% GB	Sam Mej Jay Ward Joseph M s to 0 GB - 4 10 11 MANAGE Dennis R Ramon A	MANAGER Martin Scott Gary Pellant Everett (Rocky) Bridges Jack Maloof	
Eugene 33 Bend 32 Salem 31 PLAYOFF: Medfor 1984 - WASHINGT CLUB Tri-City Bellingham Everett Spokane 1984 - OREGON DI CLUB W Medford 45 Bend 38 Salem 35	34 37 39 d defeats I ON DIVISI W 46 42 36 35 IVISION L 29 36 39	49.3% 46.4% 44.3% Bellinghan ON L 28 32 38 39 PCT. 60.8% 51.4% 47.3%	16 1/2 18 1/2 20 1, 2 games PCT. 62.2% 56.8% 48.6% 47.3% GB	Sam Mej Jay Ward Joseph M s to 0 GB - 4 10 11 MANAGE Dennis R Ramon A Larry Pat	MANAGER Martin Scott Gary Pellant Everett (Rocky) Bridges Jack Maloof R ogers viles terson	
Eugene 33 Bend 32 Salem 31 PLAYOFF: Medfor 1984 - WASHINGT CLUB Tri-City Bellingham Everett Spokane 1984 - OREGON DI CLUB W Medford 45 Bend 38	34 37 39 d defeats I ON DIVISI W 46 42 36 35 IVISION L 29 36 39 55	49.3% 46.4% 44.3% Bellinghan ON L 28 32 38 39 PCT. 60.8% 51.4% 47.3% 25.7%	16 1/2 18 1/2 20 1, 2 games PCT. 62.2% 56.8% 48.6% 47.3% GB - 7 10 26	Sam Mej Jay Ward Joseph M s to 0 GB - 4 10 11 MANAGE Dennis R Ramon A	MANAGER Martin Scott Gary Pellant Everett (Rocky) Bridges Jack Maloof R ogers viles terson	

CLUB	W	L	PCT.	GB	MANAGER
Everett	40	34	54.1%	-	Joe Strain
Bellingham	39	35	52.7%	1	Gary Pellant
Spokane	33	41	44.6%	7	Jack Maloof
Tri-City	33	41	44.6%	7	Edwin Olsen
1985 - OREGON DI	VISION				
CLUB W	L	PCT.	GB	MANAG	
Eugene 40	34	54.1%	-	Franklin	
Bend 39	35	52.7%	1	Paul Car	,
Salem 39	35	52.7%	1	Bruce Hi	
Medford 33	41	44.6%	7	Grady Fu	ıson
PLAYOFF: Everett	defeats E	ugene, 1 g	ame to 0		
1986 - WASHINGT			DCT	C.D.	MANAGER
CLUB	W	L	PCT.	GB	MANAGER
Bellingham	45	29	60.8%	-	Salvatore Rende
Everett	40	34	54.1%	5	Joe Strain
Spokane	39	35	52.7%	6	Robert Picciolo
Tri-City	25	49	33.8%	20	Patrick Murphy
1986 - OREGON DI					
CLUB W	L	PCT.	GB	MANAG	
Eugene 45	29	60.8%	-		Napoleon
Medford 43	31	58.1%	2	David H	_
Salem 38	36	51.4%	7	Bruce Hi	
Bend 21	53	28.4%	24	Edward	Pebley
PLAYOFF: Bellingh	nam defea	its Eugene	e, 1 game t	:0 0	
1987 - EASTERN D					
CLUB W	L	PCT.	GB	MANAG	
Spokane 54	22	71.1%	-	Robert F	
Bend 33	42	44.0%	20 1/2	Melvin F	
Medford 31	45	40.8%	23	David H	_
		34.2%	28	Derrel Tl	10mas, Mal Fichman (7/26
Boise 26	50	J4.2 /0			
1987 - WESTERN I	DIVISION				
1987 - WESTERN I CLUB	DIVISION W	L	PCT.	GB	MANAGER
1987 - WESTERN I CLUB Everett	DIVISION W 49	L 26	PCT. 65.3%	GB -	Joe Strain
1987 - WESTERN I CLUB Everett Eugene	DIVISION W 49 45	L 26 30	PCT. 65.3% 60.0%	GB - 4	Joe Strain Rick Mathews
1987 - WESTERN I CLUB Everett Eugene Salem	DIVISION W 49 45 34	L 26 30 41	PCT. 65.3% 60.0% 45.3%	GB - 4 15	Joe Strain Rick Mathews Christopher Smith
1987 - WESTERN I CLUB Everett Eugene	OIVISION W 49 45 34 30	L 26 30 41 46	PCT. 65.3% 60.0% 45.3% 39.5%	GB - 4 15 19 1/2	Joe Strain Rick Mathews

1988 - NORTHERN	DIVISION				
CLUB	W	L	PCT.	GB	MANAGER
Spokane*	42	34	55.3%	-	Steven Lubratich
Everett	42	34	55.3%	-	Joe Strain
Boise	30	46	39.5%	12	Mal Fichman
Bellingham	25	51	32.9%	17	Paul Carey
1988 - SOUTHERN	DIVISION				
CLUB	W	L	PCT.	GB	MANAGER
Southern Oregon	46	30	60.5%	-	Lenn Sakata
Salem	43	33	56.6%	3	Tom Beyers
Bend	38	38	50.0%	8	Donald Long
Eugene	38	38	50.0%	8	Paul Kirsch
*Declared division					
PLAYOFF: Spokan	e defeats S	Southern (Oregon, 2	games to	1
1989 - NORTHERN 					
CLUB	W	L	PCT.	GB	MANAGER
Spokane .	41	34	54.7%	-	Bruce Bochy
Boise	35	40	46.7%	6	Mal Fichman
Bellingham	32	43	42.7%	9	Paul Carey
Everett	31	44	41.3%	10	Joe Strain
1989 - SOUTHERN					
CLUB	W	L	PCT.	GB	MANAGER
Southern Oregon	45	30	60.0%	-	Grady Fuson
Eugene	43	33	56.6%	2 1/2	Paul Kirsch
Salem	41	35	53.9%	4 1/2	Tom Beyers
Bend	33	42	44.0%	12	Donald Long
PLAYOFF: Spokan	e defeats S	Southern (Oregon, 2	games to	1
1990 - NORTHERN					
CLUB	W	<u>L</u>	PCT.	GB	MANAGER
Spokane	49	27	64.5%	-	Eugene Glynn
Yakima 	36	40	47.4%	13	Jeron Royster
Everett	35	41	46.1%	14	Deron McCue
Bellingham	32	44	42.1%	17	Paul J. Carey
					
1990 - SOUTHERN					
CLUB	W	<u>L</u>	PCT.	GB	MANAGER
Boise	53	23	69.7%	-	Tom Kotchman
Southern Oregon	40	36	52.6%	13	Grady Fuson
Eugene	30	46	39.5%	21	Paul Kirsch
Bend	29	47	38.2%	24	Michael Bubalo
PLAYOFF: Spokan	e defeats I	Boise, 2 ga	imes to 1		

Yearly Standings

1991 - NORTHERN	DIVISION					
CLUB	W	L	PCT.	GB	MANAGER	
Yakima	44	32	57.9%	-	Joseph Vavra	
Everett	37	39	48.7%	7	Robert Ellis, Michael Bubalo	
					(8/12)	
Bellingham	37	39	48.7%	7	David Myers	
Spokane	24	52	31.6%	20	Eugene Glynn	
1991 - SOUTHERN						
CLUB	W	<u>L</u>	PCT.	GB	MANAGER	
Boise	50	26	65.8%	-	Tom Kotchman	
Eugene	42	34	55.3%	8	Thomas Poquette	
Southern Oregon	40	36	52.6%	10	Grady Fuson	
Bend	30	46	39.5%	20	William Stein	
PLAYOFF: Boise do	efeats Yak	ima, 2 gar	mes to 0			
1992 - NORTHERN	DIVISION					
CLUB	W	L	PCT.	GB	MANAGER	
Bellingham	43	33	56.6%	-	David Myers	
Yakima	36	40	47.4%	7	Joseph Vavra	
Everett	35	41	46.1%	8	Norman Sherry	
Spokane	32	44	42.1%	11	Edgar Romero	
•					5	
1992 - SOUTHERN	DIVISION					
CLUB	W	L	PCT.	GB	MANAGER	
Bend	43	33	56.6%	-	Eugene Glynn	
Boise	40	36	52.6%	3	Tom Kotchman	
Southern Oregon	39	37	51.3%	4	Christopher Pittaro	
Eugene	36	40	47.4%	7	Robert Meacham	
PLAYOFF: Bellingh	ıam defea	ts Bend, 2	games to	0		
1993 - NORTHERN	חוייוכוטאו					
CLUB	W	L	PCT.	GB	MANAGER	
Bellingham	44	32	57.9%	-	Michael Goff	
Everett	42	34	55.3%	2	Norman Sherry	
Spokane	35	41	46.1%	9	Timothy Flannery	
Yakima	30	46	39.5%	14	John Shoemaker	
Tukimu	30	.0	33.370	• •	joint strocthaker	
1993 - SOUTHERN	DIVISION					
CLUB	W	L	PCT.	GB	MANAGER	
Boise	41	35	53.9%	-	Tom Kotchman	
Eugene	40	36	52.6%	1	John Mizerock	
Southern Oregon	37	39	48.7%	4	Richard Scott	
Bend	35	41	46.1%	6	Howard Bedell	
PLAYOFF: Boise defeats Bellingham, 2 games to 0						

1994 - NORTHERN	I DIVISION	J			
CLUB	W	L	PCT.	GB	MANAGER
Yakima	49	27	64.5%	-	Joseph Vavra
Bellingham	42	34	55.3%	7	Michael Goff
Everett	37	39	48.7%	12	Michael Hart
Spokane	30	46	39.5%	19	Tye Waller
1994 - SOUTHERN	DIVISION	I			
CLUB	W	L	PCT.	GB	MANAGER
Boise	44	32	57.9%	-	Tom Kotchman
Southern Oregon	38	38	50.0%	6	Thomas Dunton
Eugene	35	41	46.1%	9	Brian Poldberg
Bend	29	47	38.2%	15	Rudy Jaramillo
PLAYOFF: Boise d	efeats Yak	kima, 2 ga	mes to 1		
1995 - NORTHERN	I DIVISION	I			
CLUB	W	L	PCT.	GB	MANAGER
Bellingham	43	33	56.6%	-	Glenn Tufts
Everett	37	39	48.7%	6	Orlando Gomez
Spokane	36	40	47.4%	7	Alfredo Pedrique
Yakima	28	48	36.8%	15	Joseph Vavra
1995 - SOUTHERN	DIVISION				
CLUB	W	L	PCT.	GB	MANAGER
Boise	48	27	64.0%	-	Tom Kotchman
Portland	41	34	54.7%	7	Paul J. Carey
Eugene	37	39	48.7%	11 1/2	Paul Runge
Southern Oregon	33	43	43.4%	15 1/2	Anthony DeFrancesco
PLAYOFF: Boise d				•	,,
1996 - NORTHERN	I DIVISION	J			
CLUB	W	L	PCT.	GB	MANAGER
Yakima	40	36	52.6%	-	Joseph Vavra
Bellingham	39	36	52.0%	1/2	Ozzie Virgil, Jr. (20-18), Shane
3				•	Turner(7/28, 19-18)
Spokane	37	39	48.7%	3	Robert Herold
Everett	33	42	44.0%	6 1/2	Roger Hansen
1996 - SOUTHERN	DIVISION	Ī			
CLUB	W	L	PCT.	GB	MANAGER
Eugene	49	<u> </u>	64.5%	-	James Saul
Boise	43	33	56.6%	6	Tom Kotchman
Portland	33	43	43.4%	16	Ron Gideon
Southern Oregon	29	47	38.2%	20	Anthony DeFrancesco
PLAYOFF: Yakima					Der rancesco
	acicuts L	-5, 2 5	,	-	

1007	NORTH	וח ואם	/ICION
177/-	NURID	יונו עואד	VIJIUIN

CLUB	W	L	PCT.	GB	MANAGER
Boise	51	25	67.1%	-	Tom Kotchman
Spokane	45	31	59.2%	6	Jeffrey Garber
Everett	29	47	38.2%	22	Orlando Gomez
Yakima	23	53	30.3%	28	Joseph Vavra

1997 - SOUTHERN DIVISION

CLUB	W	L	PCT.	GB	MANAGER
Portland	44	32	57.9%	-	James Eppard
Southern Oregon	41	35	53.9%	3	John Kuehl
Salem-Keizer	40	36	52.6%	4	Shane Turner
Eugene	31	45	40.8%	13	James Saul

1998 - NORTHERN DIVISION

PLAYOFF: Portland defeats Boise, 3 games to 2

CLUB	W	L	PCT.	GB	MANAGER
Spokane	47	29	61.8%	-	Jeffrey Garber
Boise	47	29	61.8%	-	Tom Kotchman
Everett	34	42	44.7%	13	Terry Pollreisz
Yakima	32	44	42.1%	15	Tony Harris

1998 - SOUTHERN DIVISION

CLUB	W	L	PCT.	GB	MANAGER
Salem-Keizer	43	33	56.6%	-	Keith Comstock
Southern Oregon	43	33	56.6%	-	J. Gregory Sparks
Portland	34	42	44.7%	9	James Eppard
Eugene	24	52	31.6%	19	James Saul
PLAYOFF: Salem-	Keizer def	eats Boise	e, 3 games	to 0	

1999 - NORTHERN DIVISION

CLUB	W	L	PCT.	GB	MANAGER
Spokane	44	32	57.9%	-	Kevin Long
Boise	43	33	56.6%	1	Tom Kotchman
Everett	41	35	53.9%	3	Terry Pollreisz
Yakima	33	43	43.4%	11	Dino Ebel

1999 - SOUTHERN DIVISION

CLUB	W	L	PCT.	GB	MANAGER
Portland	39	37	51.3%	-	Alan Cockrell
Southern Oregon	38	38	50.0%	1	J. Gregory Sparks
Salem-Keizer	37	39	48.7%	2	Frank Reberger
Eugene	29	47	38.2%	10	Danny Sheaffer
PLAYOFF: Spokan	e defeats	Portland,	3 games t	:0 0	

2000 - NORTHERN DIVISION

CLUB	W	L	PCT.	GB	MANAGER
Yakima	41	35	53.9%	-	Francis (Butch) Hughes
Boise	41	35	53.9%	-	Tom Kotchman
Spokane	38	38	50.0%	3	Tom Poquette
Everett	37	39	48.7%	4	Terry Pollreisz

2000 - SOUTHERN DIVISION

CLUB	W	L	PCT.	GB	MANAGER
Eugene	40	36	52.6%	-	Danny Sheaffer
Vancouver	39	37	51.3%	1	Dave Joppie
Salem-Keizer	36	40	47.4%	4	Fred Stanley
Portland	32	44	42.1%	8	Billy White

PLAYOFF: Yakima defeats Eugene, 3 games to 2

2001 - NORTHERN DIVISION

CLUB	W	L	PCT.	GB	MANAGER
Boise	52	23	69.3%	-	Steve McFarland
Tri-City	39	36	52.0%	13	Stu Cole
Yakima	33	42	44.0%	19	Greg Lonigro
Spokane	22	54	28.9%	30 1/2	Tom Poquette

2001 - SOUTHERN DIVISION

CLUB	W	L	PCT.	GB	MANAGER
Salem-Keizer	51	25	67.1%	-	Fred Stanley
Vancouver	37	39	48.7%	14	Webster Garrison
Everett	36	39	48.0%	14 1/2	Terry Pollreisz
Eugene	32	44	42.1%	19	Jeff Gardner

PLAYOFF: Salem-Keizer defeats Boise, 3 games to 0

2002 - NORTHERN DIVISION

CLUB	W	L	PCT.	GB	MANAGER
Boise	49	27	64.5%	-	Steve McFarland
Tri-City	40	36	52.6%	9	Ron Gideon
Spokane	29	47	38.2%	20	Tom Poquette
Yakima	23	53	30.3%	26	Mike Aldrete

2002 - SOUTHERN DIVISION

CLUB	W	L	PCT.	GB	MANAGER
Everett	44	32	57.9%	-	Omer Muñoz (29-19), Roger
					Hanson(8/7, 15-13)
Salem-Keizer	41	35	53.9%	3	Fred Stanley
Eugene	41	35	53.9%	3	Jeff Gardner
Vancouver	37	39	48.7%	7	Orv Franchuk
PLAYOFF: Boise	defeats F	verett. 3 g	rames to 0		

CLUB	W	L	PCT.	GB	MANA	GER
Spokane	50	26	65.8%	-	Darryl I	Kennedy
Yakima	45	31	59.2%	5	Bill Plu	ımmer
Tri-City	33	43	43.4%	17	Ron Gi	deon
Boise	27	49	35.5%	23	Steve I	McFarland
	OUTHER	N DIVISIO				
CLUB		W	L	PCT.	GB	MANAGER
Salem-Ke	eizer	43	33	56.6%	-	Joe Strain
Eugene		39	37	51.3%	4	Roy Howell
Vancouve	er	35	41	46.1%	8	Dennis Rogers
Everett		32	44	42.1%	11	Pedro Grifol
PLAYOFF	: Spoka	ne defeat	s Salem-Ke	izer, 3 gar	nes to 0	
2004 - E <i>l</i>		DIVISION				
CLUB	W	L	PCT.	GB	MANA	
Boise	42	34	55.3%	-	Tom Be	
Spokane		35	53.9%	1		Kennedy
						1
Tri-City	40	36	52.6%	2	Ron Gi	deon
Tri-City Yakima	40 35	36 41	52.6% 46.1%	7	Ron Gi Bill Plu	
Yakima	35		46.1%	_		
Yakima	35	41	46.1%	_		
Yakima 2004 - W	35 /ESTERI	41 N DIVISIO	46.1% N	7	Bill Plu	ımmer
Yakima 2004 - W CLUB	35 /ESTERI	41 N DIVISIO W	46.1% N L	7 PCT.	Bill Plu	mmer MANAGER
Yakima 2004 - W CLUB Vancouve	35 /ESTERI	41 N DIVISIO W 42	46.1% N L 34	7 PCT. 55.3%	Bill Plu GB	MANAGER Dennis Rogers
Yakima 2004 - W CLUB Vancouve Everett Salem-Ke	35 /ESTERI	41 N DIVISIO W 42 41	46.1% N L 34 35	PCT. 55.3% 53.9%	Bill Plu GB -	MANAGER Dennis Rogers Pedro Grifol Joe Strain
Yakima 2004 - W CLUB Vancouve Everett Salem-Ke Eugene	35 /ESTERI er eizer	41 N DIVISIO W 42 41 37 26	46.1% N L 34 35 39	PCT. 55.3% 53.9% 48.7% 34.2%	GB - 1 5 16	MANAGER Dennis Rogers Pedro Grifol
Yakima 2004 - W CLUB Vancouve Everett Salem-Ke Eugene PLAYOFF	35 /ESTERI er eizer eizer :: Boise	41 N DIVISIO W 42 41 37 26	46.1% N L 34 35 39 50 ancouver, 3	PCT. 55.3% 53.9% 48.7% 34.2%	GB - 1 5 16	MANAGER Dennis Rogers Pedro Grifol Joe Strain
Yakima 2004 - W CLUB Vancouve Everett Salem-Ke Eugene PLAYOFF	35 /ESTERI er eizer eizer :: Boise	41 N DIVISIO W 42 41 37 26 defeats V	46.1% N L 34 35 39 50 ancouver, 3	PCT. 55.3% 53.9% 48.7% 34.2%	GB - 1 5 16	MANAGER Dennis Rogers Pedro Grifol Joe Strain Roy Howell
Yakima 2004 - W CLUB Vancouve Everett Salem-Ke Eugene PLAYOFF CLUB	35 VESTERI er eizer E: Boise ASTERN W	41 N DIVISIO W 42 41 37 26 defeats V	46.1% N L 34 35 39 50 ancouver, 3	7 PCT. 55.3% 53.9% 48.7% 34.2% games to	GB - 1 5 16 0	MANAGER Dennis Rogers Pedro Grifol Joe Strain Roy Howell
Yakima 2004 - W CLUB Vancouve Everett Salem-Ke Eugene PLAYOFF	35 VESTERI er eizer E: Boise ASTERN W	41 N DIVISIO W 42 41 37 26 defeats V	46.1% N L 34 35 39 50 ancouver, 3	7 PCT. 55.3% 53.9% 48.7% 34.2% games to	GB - 1 5 16 0	MANAGER Dennis Rogers Pedro Grifol Joe Strain Roy Howell GER iddoch
Yakima 2004 - W CLUB Vancouve Everett Salem-Ke Eugene PLAYOFF 2005 - EA CLUB Spokane	35 /ESTERI er eizer F: Boise ASTERN W 37	41 N DIVISIO W 42 41 37 26 defeats V I DIVISION L 39	46.1% N L 34 35 39 50 ancouver, 3 N PCT. 48.7%	PCT. 55.3% 53.9% 48.7% 34.2% games to	GB - 1 5 16 0 MANA Greg R Ron Gi	MANAGER Dennis Rogers Pedro Grifol Joe Strain Roy Howell GER iddoch deon
Yakima 2004 - W CLUB Vancouve Everett Salem-Ke Eugene PLAYOFF 2005 - EA CLUB Spokane Tri-City	35 /ESTERI er eizer E: Boise ASTERN W 37 36	A1 N DIVISIO W 42 41 37 26 defeats V I DIVISION L 39 40	46.1% N L 34 35 39 50 ancouver, 3 N PCT. 48.7% 47.4%	PCT. 55.3% 53.9% 48.7% 34.2% games to GB - 1	GB - 1 5 16 0 MANA Greg R Ron Gi	MANAGER Dennis Rogers Pedro Grifol Joe Strain Roy Howell GER iddoch deon orkerway
Yakima 2004 - W CLUB Vancouve Everett Salem-Ke Eugene PLAYOFF 2005 - EA CLUB Spokane Tri-City Boise Yakima	er eizer Stense ASTERN W 37 36 34 30	41 N DIVISIO W 42 41 37 26 defeats V I DIVISION L 39 40 42 46	46.1% N L 34 35 39 50 ancouver, 3 N PCT. 48.7% 47.4% 44.7% 39.5%	PCT. 55.3% 53.9% 48.7% 34.2% games to GB - 1 3	GB - 1 5 16 0 MANA Greg R Ron Gi Trey Fc	MANAGER Dennis Rogers Pedro Grifol Joe Strain Roy Howell GER iddoch deon orkerway
Yakima 2004 - W CLUB Vancouve Everett Salem-Ke Eugene PLAYOFF 2005 - EA CLUB Spokane Tri-City Boise Yakima	er eizer Stense ASTERN W 37 36 34 30	A1 N DIVISIO W 42 41 37 26 defeats V I DIVISION L 39 40 42 46 N DIVISIO	46.1% N L 34 35 39 50 ancouver, 3 N PCT. 48.7% 47.4% 44.7% 39.5%	PCT. 55.3% 53.9% 48.7% 34.2% games to GB - 1 3 7	GB - 1 5 16 0 MANA Greg R Ron Gi Trey Fc Jay Gai	MANAGER Dennis Rogers Pedro Grifol Joe Strain Roy Howell GER iddoch deon orkerway ner
Yakima 2004 - W CLUB Vancouve Everett Salem-Ke Eugene PLAYOFF 2005 - EA CLUB Spokane Tri-City Boise Yakima 2005 - W CLUB	er eizer Stense	A1 N DIVISIO W 42 41 37 26 defeats V I DIVISION L 39 40 42 46 N DIVISIO W	46.1% N L 34 35 39 50 ancouver, 3 N PCT. 48.7% 47.4% 44.7% 39.5% N L	PCT. 55.3% 53.9% 48.7% 34.2% games to GB - 1 3 7	GB - 1 5 16 0 MANA Greg R Ron Gi Trey Fc Jay Gai	MANAGER Dennis Rogers Pedro Grifol Joe Strain Roy Howell GER iddoch deon orkerway ner MANAGER
Yakima 2004 - W CLUB Vancouve Everett Salem-Ke Eugene PLAYOFF 2005 - EA CLUB Spokane Tri-City Boise Yakima 2005 - W CLUB Vancouve	er eizer Stense	41 N DIVISIO W 42 41 37 26 defeats V I DIVISION L 39 40 42 46 N DIVISIO W 46	46.1% N L 34 35 39 50 ancouver, 3 N PCT. 48.7% 47.4% 44.7% 39.5% N L 30	7 PCT. 55.3% 53.9% 48.7% 34.2% games to GB - 1 3 7 PCT. 60.5%	GB - 1 5 16 0 MANA Greg R Ron Gi Trey Fc Jay Gai	MANAGER Dennis Rogers Pedro Grifol Joe Strain Roy Howell GER iddoch deon orkerway ner MANAGER Juan Navarrette
Yakima 2004 - W CLUB Vancouve Everett Salem-Ke Eugene PLAYOFF 2005 - EA CLUB Spokane Tri-City Boise Yakima 2005 - W CLUB	er eizer Stense	A1 N DIVISIO W 42 41 37 26 defeats V I DIVISION L 39 40 42 46 N DIVISIO W	46.1% N L 34 35 39 50 ancouver, 3 N PCT. 48.7% 47.4% 44.7% 39.5% N L	PCT. 55.3% 53.9% 48.7% 34.2% games to GB - 1 3 7	GB - 1 5 16 0 MANA Greg R Ron Gi Trey Fc Jay Gai	MANAGER Dennis Rogers Pedro Grifol Joe Strain Roy Howell GER iddoch deon orkerway ner MANAGER

	ASTERN [DIVISION				
CLUB	W	L	PCT.	GB	MANAGE	ER
Boise	44	32	57.9%	-	Steve Mo	Farland
Tri-City	38	38	50.0%	6	Fred Oca	sio
Yakima	28	48	36.8%	16	Jay Gaine	er
Spokane	26	50	34.2%	18	Mike Mic	ucci
•						
2006 - W	/ESTERN	DIVISION				
CLUB		W	L	PCT.	GB	MANAGER
Salem-K	eizer	55	21	72.4%	-	Steve Decker
Eugene		43	33	56.6%	12	Doug Dascenzo
Vancouv	er	39	37	51.3%	16	Richard Magnante
Everett		31	45	40.8%	24	Dave Myers
PLAYOFF	: Salem-I	Keizer defe	eats Boise		to 1	,
2007 - E	ASTERN D	DIVISION				
CLUB	W	L	PCT.	GB	MANAGE	ER
Boise	37	39	48.7%	-	Tom Bey	ers
Tri-City	37	39	48.7%	-	Fred Oca	sio
Spokane	33	42	44.0%	3 1/2	Tim Hule	ett
Yakima	33	43	43.4%	4	Mike Bel	I
2007 - W	/ESTERN	DIVISION				
CLUB		W	L	PCT.	GB	MANAGER
Salem-K	eizer	57	19	75.0%	-	Steve Decker
Vancouv	er	37	38	49.3%	19 1/2	Richard Magnante
Vancouv Everett	er	37 35	38 41	49.3% 46.1%	19 1/2 22	Mike Tosar
	er					_
Everett Eugene		35	41 42	46.1% 44.7%	22 23	Mike Tosar
Everett Eugene		35 34	41 42	46.1% 44.7%	22 23	Mike Tosar
Everett Eugene PLAYOFF		35 34 Keizer defo	41 42	46.1% 44.7%	22 23	Mike Tosar
Everett Eugene PLAYOFF 2008 - E	F: Salem-I ASTERN [W	35 34 Keizer defo	41 42	46.1% 44.7%	22 23	Mike Tosar Greg Riddoch
Everett Eugene PLAYOFF 2008 - E	F: Salem-I ASTERN [W	35 34 Keizer defo	41 42 eats Tri-Ci	46.1% 44.7% ty, 3 game	22 23 es to 1	Mike Tosar Greg Riddoch
Everett Eugene PLAYOFF 2008 - E. CLUB Spokane Boise	F: Salem-I ASTERN [W	35 34 Keizer defo DIVISION L	41 42 eats Tri-Ci	46.1% 44.7% ty, 3 game	22 23 es to 1 MANAGE	Mike Tosar Greg Riddoch ER
Everett Eugene PLAYOFF 2008 - E. CLUB Spokane	F: Salem-I ASTERN I W 51	35 34 Keizer defo DIVISION L 25	41 42 eats Tri-Ci PCT. 67.1%	46.1% 44.7% ty, 3 game	22 23 es to 1 MANAGE Tim Hule	Mike Tosar Greg Riddoch ER ett ers
Everett Eugene PLAYOFF 2008 - E. CLUB Spokane Boise	F: Salem-I ASTERN I W 51 43	35 34 Keizer defo DIVISION L 25 33	41 42 eats Tri-Ci PCT. 67.1% 56.6%	46.1% 44.7% ty, 3 game GB - 8	22 23 es to 1 MANAGE Tim Hule Tom Bey	Mike Tosar Greg Riddoch ER ett ers sio
Everett Eugene PLAYOFF 2008 - E. CLUB Spokane Boise Tri-City	Salem-I ASTERN I W 51 43 36	35 34 Keizer defo DIVISION L 25 33 40	41 42 eats Tri-Ci PCT. 67.1% 56.6% 47.4%	46.1% 44.7% ty, 3 game GB - 8 15	22 23 es to 1 MANAGE Tim Hule Tom Bey Fred Oca	Mike Tosar Greg Riddoch ER ett ers sio
Everett Eugene PLAYOFF 2008 - E. CLUB Spokane Boise Tri-City Yakima	Salem-I ASTERN I W 51 43 36	35 34 Keizer defo DIVISION L 25 33 40 48	41 42 eats Tri-Ci PCT. 67.1% 56.6% 47.4%	46.1% 44.7% ty, 3 game GB - 8 15	22 23 es to 1 MANAGE Tim Hule Tom Bey Fred Oca	Mike Tosar Greg Riddoch ER ett ers sio
Everett Eugene PLAYOFF 2008 - E. CLUB Spokane Boise Tri-City Yakima	F: Salem-I ASTERN I W 51 43 36 28	35 34 Keizer defo DIVISION L 25 33 40 48	41 42 eats Tri-Ci PCT. 67.1% 56.6% 47.4%	46.1% 44.7% ty, 3 game GB - 8 15	22 23 es to 1 MANAGE Tim Hule Tom Bey Fred Oca	Mike Tosar Greg Riddoch ER ett ers sio
Everett Eugene PLAYOFF 2008 - E. CLUB Spokane Boise Tri-City Yakima 2008 - W	F: Salem-I ASTERN I W 51 43 36 28 /ESTERN	35 34 Keizer defo DIVISION L 25 33 40 48	41 42 eats Tri-Ci PCT. 67.1% 56.6% 47.4% 36.8%	46.1% 44.7% ty, 3 game GB - 8 15 23	22 23 es to 1 MANAGE Tim Hule Tom Bey Fred Oca Bob Didi	Mike Tosar Greg Riddoch ER ett ers sio er
Everett Eugene PLAYOFF 2008 - E. CLUB Spokane Boise Tri-City Yakima 2008 - W. CLUB	F: Salem-I ASTERN I W 51 43 36 28 /ESTERN	35 34 Keizer defo DIVISION L 25 33 40 48 DIVISION W	41 42 eats Tri-Ci PCT. 67.1% 56.6% 47.4% 36.8%	46.1% 44.7% ty, 3 game GB - 8 15 23	22 23 es to 1 MANAGE Tim Hule Tom Bey Fred Oca Bob Didi	Mike Tosar Greg Riddoch ER ett ers sio er MANAGER
Everett Eugene PLAYOFF 2008 - E. CLUB Spokane Boise Tri-City Yakima 2008 - W. CLUB Salem-K	F: Salem-I ASTERN I W 51 43 36 28 /ESTERN	35 34 Keizer defo DIVISION L 25 33 40 48 DIVISION W	41 42 eats Tri-Ci PCT. 67.1% 56.6% 47.4% 36.8%	46.1% 44.7% ty, 3 game GB - 8 15 23 PCT. 52.6%	22 23 es to 1 MANAGE Tim Hule Tom Bey Fred Oca Bob Didio	Mike Tosar Greg Riddoch ER ett ers sio er MANAGER Tom Trebelhorn
Everett Eugene PLAYOFF 2008 - E. CLUB Spokane Boise Tri-City Yakima 2008 - W. CLUB Salem-K. Eugene	F: Salem-I ASTERN I W 51 43 36 28 /ESTERN	35 34 Keizer defo DIVISION L 25 33 40 48 DIVISION W 40 40	41 42 eats Tri-Ci PCT. 67.1% 56.6% 47.4% 36.8%	46.1% 44.7% ty, 3 game GB - 8 15 23 PCT. 52.6% 52.6%	22 23 es to 1 MANAGE Tim Hule Tom Bey Fred Oca Bob Didio	Mike Tosar Greg Riddoch ER ett ers sio er MANAGER Tom Trebelhorn Greg Riddoch
Everett Eugene PLAYOFF 2008 - E. CLUB Spokane Boise Tri-City Yakima 2008 - W. CLUB Salem-K. Eugene Vancouve Everett	F: Salem-I ASTERN I W 51 43 36 28 /ESTERN eizer	35 34 Keizer defo DIVISION L 25 33 40 48 DIVISION W 40 40 34	41 42 eats Tri-Ci PCT. 67.1% 56.6% 47.4% 36.8% L 36 36 42 44	46.1% 44.7% ty, 3 game GB - 8 15 23 PCT. 52.6% 52.6% 44.7% 42.1%	22 23 es to 1 MANAGE Tim Hule Tom Bey Fred Oca Bob Didio	Mike Tosar Greg Riddoch ER ett ers sio er MANAGER Tom Trebelhorn Greg Riddoch Richard Magnante

Yearly Standings

2009 -	FASTERN DIVIS	SION!

CLUB	W	L	PCT.	GB	MANAGER
Tri-City	47	29	61.8%	-	Fred Ocasio
Spokane	37	39	48.7%	10	Tim Hulett
Boise	34	42	44.7%	13	Casey Kopitzke
Yakima	28	48	36.8%	19	Bob Didier

2009 - WESTERN DIVISION

CLUB	W	L	PCT.	GB	MANAGER
Salem-Keizer	49	27	64.5%	-	Tom Trebelhorn
Everett	39	37	51.3%	10	John Tamargo
Vancouver	36	40	47.4%	13	Richard Magnante
Eugene	34	42	44.7%	15	Greg Riddoch

PLAYOFF: Salem-Keizer defeats Tri-City, 3 games to 1

2010 - EASTERN DIVISION - FIRST HALF

CLUB	W	L	PCT.	GB	MANAGER
Spokane	22	16	57.9%	-	Tim Hulett
Boise	19	19	50.0%	3	Jody Davis
Yakima	18	20	47.4%	4	Bob Didier
Tri-City	17	21	44.7%	5	Fred Ocasio
2010 - E	ASTERN D	IVISION -	SECOND I	HALF	
Yakima	25	13	65.8%	-	Bob Didier
Spokane	21	17	55.3%	4	Tim Hulett
Boise	15	23	39.5%	10	Jody Davis
Tri-City	13	25	34.2%	12	Fred Ocasio

DIVISION PLAYOFF: Spokane defeats Yakima, 2 games to 0

2010 - WESTERN	N DIVISIO	N - FIRST	HALF	GB	
CLUB	W	L	PCT.	GB	MANAGER
Everett	27	11	71.1%	-	Jose Moreno
Salem-Keizer	17	21	44.7%	10	Tom Trebelhorn
Vancouver	17	21	44.7%	10	Richard Magnante
Eugene	15	23	39.5%	12	Greg Riddoch
2010 - WESTERN	N DIVISIO	N - SECON	ID HALF	GB	
Vancouver	25	13	65.8%	-	Richard Magnante
Everett	22	16	57.9%	3	Jose Moreno
Eugene	17	21	44.7%	8	Greg Riddoch
Salem-Keizer	14	24	36.8%	11	Tom Trebelhorn

DIVISION PLAYOFF: Everett defeats Vancouver, 2 games to 0 NWL CHAMPIONSHIP: Everett defeats Spokane, 2 games to 1

2011 - EASTERN DIVISION - FIRST HALF							
CLUB	W	L	PCT.	GB	MANAGER		
Tri-City	22	16	57.9%	-	Fred Ocasio		
Spokane	20	18	52.6%	2	Tim Hulett		
Boise	17	21	44.7%	5	Mark Johnson		
Yakima	13	25	34.2%	9	Audo Vicente		
2011 - EA	ASTERN D	IVISION -	SECOND H	HALF			
CLUB	W	L	PCT.	GB	MANAGER		
Tri-City	22	16	57.9%	-	Fred Ocasio		
Yakima	20	18	52.6%	2	Audo Vicente		
Boise	19	19	50.0%	3	Mark Johnson		
Spokane	15	23	39.5%	7	Tim Hulett		
DIVISION	N PLAYOF	F: Tri-City	defeats B	oise, 2 gai	mes to 0		

2011 - WESTERN DIVISION - FIRST HALF

CLUB	W	L	PCT.	GB	MANAGER
Eugene	24	14	63.2%	-	Pat Murphy
Vancouver	24	14	63.2%	-	John Schneider
Everett	16	22	42.1%	8	Scott Steinmann
Salem-Keizer	16	22	42.1%	8	Tom Trebelhorn
2011 - WESTERN	I DIVISIO	N - SECON	D HALF		
Eugene	22	16	57.9%	-	Pat Murphy
Everett	21	17	55.3%	1	Scott Steinmann
Salem-Keizer	18	20	47.4%	4	Tom Trebelhorn
Vancouver	15	23	39.5%	7	John Schneider
			_	_	

DIVISION PLAYOFF: Vancouver defeats Eugene, 2 games to 1 NWL CHAMPIONSHIP: Vancouver defeats Tri-City, 2 games to 1

Yearly Standings Yearly Standings

2012 -	EASTERN	DIVISION	- FIRST	HALF
_			_	

CLUB	W	L	PCT.	GB	MANAGER
Yakima	21	17	55.3%	-	Audo Vicente
Tri-City	18	20	47.4%	3	Fred Ocasio
Boise	13	25	34.2%	8	Mark Johnson
Spokane	12	26	31.6%	9	Tim Hulett
2012 - EA	STERN DI	VISION - 9	SECOND H	ALF	
CLUB	W	L	PCT.	GB	MANAGER
Boise	24	14	63.2%	-	Mark Johnson
Spokane					
эрокапе	16	22	42.1%	8	Tim Hulett
Yakima	16 15	22 23	42.1% 39.5%	8 9	,
•				-	Tim Hulett

DIVISION PLAYOFF: Boise defeats Yakima, 2 games to 1

2012 - WESTERN DIVISION - FIRST HALF

CLUB	W	L	PCT.	GB	MANAGER
Everett	28	10	73.7%	-	Rob Mummau
Eugene	24	13	64.9%	3 1/2	Pat Murphy
Vancouver	22	15	59.5%	5 1/2	Clayton McCullough
Salem-Keizer	13	25	34.2%	15	Tom Trebelhorn
2012 - WESTERN	I DIVISIO	N - SECON	ID HALF	GB	
Vancouver	24	15	61.5%	-	Clayton McCullough
Eugene	23	16	59.0%	1	Pat Murphy
Salem-Keizer	19	19	50.0%	4 1/2	Tom Trebelhorn
Everett	18	20	47.4%	5 1/2	Rob Mummau

DIVISION PLAYOFF: Vancouver defeats Everett, 2 games to 0 NWL CHAMPIONSHIP: Vancouver defeats Boise, 2 games to 1

2013 - SOUTHERN	N DIVISION	N - FIRST H	HALF		
CLUB	W	L	PCT.	GB	MANAGER
Salem-Keizer	23	15	60.5%	-	Gary Davenport
Boise	21	17	55.3%	2	Gary Van Tol
Eugene	13	25	34.2%	10	Jim Gabella
Hillsboro	11	27	28.9%	12	Audo Vicente
2013 - SOUTHERN	I DIVISION	N - SECONI	D HALF		
CLUB	W	L	PCT.	GB	MANAGER
Salem-Keizer	24	14	63.2%	-	Gary Davenport
Hillsboro	23	15	60.5%	1	Audo Vicente
Boise	20	18	52.6%	4	Gary Van Tol
Eugene	14	24	36.8%	10	Jim Gabella
DIVISION PLAYOR	F: Boise o	lefeats Sal	lem-Keize	r, 2 games	s to 0

2013	- NORTHERN DI	VISION -	FIRST HALF

CLUB	W	L	PCT.	GB	MANAGER
Everett	23	15	60.5%	-	Rob Mummau
Vancouver	22	16	57.9%	1	Clayton McCullough
Spokane	20	18	52.6%	3	Tim Hulett
Tri-City	19	19	50.0%	4	Drew Saylor

2013 - NORTHERN DIVISION - SECOND HALF				GB		
CLUB	W	L	PCT.	GB	MANAGER	
Everett	21	17	55.3%	-	Rob Mummau	
Spokane	18	20	47.4%	3	Tim Hulett	
Vancouver	17	21	44.7%	4	Clayton McCullough	
Tri-City	15	23	39.5%	6	Drew Saylor	
DIVISION PLAY	DIVISION PLAYOFF: Vancouver defeats Everett, 2 games to 0					

NWL CHAMPIONSHIP: Vancouver defeats Boise, 2 games to 1

Yearly Standings

2014 - SOUTHERN DIVISION - FIRST HALF					
CLUB	W	L	PCT.	GB	MANAGER
Hillsboro	22	16	.579	-	J.R. House
Boise	22	16	.579	-	Gary Van Tol
Salem-Keizer	18	20	.474	4.0	Gary Davenport
Eugene	15	23	.395	7.0	Robbie Wine
2014 - SOUTHERI	N DIVISION	N - SECONI) HALF		
CLUB	W	L	PCT.	GB	MANAGER
Hillsboro	26	12	.684	-	J.R. House
Salem-Keizer	20	18	.526	6.0	Gary Davenport
Boise	19	19	.500	7.0	Gary Van Tol
Eugene	15	23	.395	11.0	Robbie Wine
DIVISION PLAYOR	F: Hillsbo	ro defeats	Boise 2-0		
2014 - NORTHER	N DIVISIOI	N - FIRST I	HALF		
2014 - NORTHER CLUB	N DIVISIOI W	N - FIRST I L	HALF PCT.	GB	MANAGER
				GB -	MANAGER Tim Hulett
CLUB	W	L	PCT.		
CLUB Spokane	W 25	L 13	PCT. .658	-	Tim Hulett
CLUB Spokane Vancouver	W 25 25	L 13 13	PCT. .658 .658	-	Tim Hulett John Schneider
CLUB Spokane Vancouver Tri-City	W 25 25 14	13 13 24	PCT. .658 .658 .368	- - 11.0	Tim Hulett John Schneider Drew Saylor
CLUB Spokane Vancouver Tri-City	W 25 25 14 11	L 13 13 24 27	PCT. .658 .658 .368 .289	- - 11.0	Tim Hulett John Schneider Drew Saylor
CLUB Spokane Vancouver Tri-City Everett	W 25 25 14 11	L 13 13 24 27	PCT. .658 .658 .368 .289	- - 11.0 14.0	Tim Hulett John Schneider Drew Saylor
CLUB Spokane Vancouver Tri-City Everett 2014 - NORTHER	W 25 25 14 11	L 13 13 24 27 N - SECON	PCT. .658 .658 .368 .289	- - 11.0 14.0 GB	Tim Hulett John Schneider Drew Saylor Dave Valle
CLUB Spokane Vancouver Tri-City Everett 2014 - NORTHER CLUB	W 25 25 14 11 N DIVISIOI W	L 13 13 24 27 N - SECON	PCT658 .658 .368 .289 D HALF PCT.	- 11.0 14.0 GB	Tim Hulett John Schneider Drew Saylor Dave Valle MANAGER
CLUB Spokane Vancouver Tri-City Everett 2014 - NORTHER CLUB Vancouver	W 25 25 14 11 N DIVISION W 21	L 13 13 24 27 N - SECON L 17	PCT658 .658 .368 .289 D HALF PCT553	- - 11.0 14.0 GB GB	Tim Hulett John Schneider Drew Saylor Dave Valle MANAGER John Schneider
CLUB Spokane Vancouver Tri-City Everett 2014 - NORTHER CLUB Vancouver Tri-City	W 25 25 14 11 N DIVISION W 21 19	L 13 13 24 27 N - SECON L 17 19	PCT658 .658 .368 .289 D HALF PCT553 .500	- - 11.0 14.0 GB GB - 2.0	Tim Hulett John Schneider Drew Saylor Dave Valle MANAGER John Schneider Drew Saylor

NWL CHAMPIONSHIP: Hillsboro defeats Vancouver 2-0

2015 - SOUTHERN	N DIVISIO	ON - FIRST	HALF		
CLUB	W	L	PCT.	GB	MANAGER
Hillsboro	22	16	.579	-	Shelley Duncan
Salem-Keizer	20	18	.526	2.0	Kyle Haines
Eugene	17	21	.447	5.0	Gary Van Tol
Boise	14	24	.368	8.0	Frank Gonzalez
2015 - SOUTHERN	I DIVISI	ON - SECO	ND HAI F		
CLUB	W	L	PCT.	GB	MANAGER
Hillsboro	23	15	.605	-	Shelley Duncan
Eugene	21	17	.553	2.0	Gary Van Tol
Salem-Keizer	19	19	.500	4.0	Kyle Haines
Boise	16	22	.421	7.0	Frank Gonzalez
DIVISION PLAYOF	F: Hillst	oro defea			
2015 - NORTHERN	N DIVISI	ON - FIRS	ΓHALF		
CLUB	W	L	PCT.	GB	MANAGER
Tri-City	22	16	.579	-	Anthony Contreras
Everett	22	16	.579	-	Rob Mummau
Spokane	19	19	.500	3.0	Tim Hulett
Vancouver	16	22	.421	6.0	John Schneider
2015 - NORTHERN	N DIVISI	ON - SECO	ND HALF		
CLUB	W	L	PCT.	GB	MANAGER
Everett	20	18	.526	-	Rob Mummau
Tri-City	20	18	.526	-	Anthony Contreras
Vancouver	18	20	.474	2.0	John Schneider
Spokane	15	23	.395	5.0	Tim Hulett
DIVISION PLAYOF	F: Tri-Ci	ty defeats	Everett 2-	0	
NWL CHAMPIONS	SHIP: Hi	llsboro def	eats Tri-Cit	ty 2-1	
2016 - SOUTHERN		ON - FIRST	THALF		
CLUB	W	L	PCT.	GB	MANAGER
Eugene	28	10	.737	-	Jose Feliciano
Hillsboro	19	19	.500	9.0	Shelley Duncan
Salem-Keizer	17	21	.447	11.0	Kyle Haines
Boise	16	22	.421	12.0	Andy Gonzalez
2016 - SOUTHERN	ו חוו/וכיי	ON - CECO	NDHALE		
	יוכועוט ע W		ND HALF PCT.	GB	MANACED
CLUB	 26	L 12	.684	<u>ub</u> -	MANAGER Jose Feliciano
Eugene	25				•
Hillsboro		14 21	.622	2.5	Shelley Duncan
Boise	17 15	21	.447	9.0	Andy Gonzalez
Salem-Keizer	15	21	.417	10.0	Kyle Haines
DIVISION PLAYOF	r: Euge	ne defeats	HIIISboro	Z-1	

Yearly Standings Yearly Standings

2016 - NORTHERN DIVISION - FIRST HALF					
CLUB	W	L	PCT.	GB	MANAGER
Spokane	19	19	.500	_	Tim Hulett
Tri-City	19	19	.500	-	Ben Fritz
Everett	18	20	.474	1.0	Rob Mummau
Vancouver	16	22	.421	3.0	John Tamargo
2016 - NORTHERN	I DIVISION	I - SECON	D HALF	GB	
CLUB	W	L	PCT.	GB	MANAGER
Everett	27	11	.711	-	Rob Mummau
Tri-City	15	23	.395	12.0	Ben Fritz
Vancouver	13	23	.361	13.0	John Tamargo
Spokane	13	24	.351	13.5	Tim Hulett
DIVISION PLAYOR	F: Everett	defeats S	pokane 2	-0	
NWL CHAMPIONS	SHIP: Euge	ne defeat	s Everett	2-1	
2017 - SOUTHERN					
CLUB	W	L	PCT.	GB	MANAGER
Hillsboro	22	16	.579	-	Shawn Roof
Eugene	21	17	.553	1.0	Jesus Feliciano
Boise	19	19	.500	3.0	Scott Little
Salem-Keizer	16	22	.421	6.0	Jolbert Cabrera
2017 - SOUTHERN	ו פוז יוכוסגו	ו כבכסאונ			
	אטוצוטון W			CD	MANACED
CLUB Hillsboro	 19	 19	.500	<u>GB</u> -	MANAGER Shawn Roof
Boise	18	20	.474	- 1.0	Scott Little
Eugene Emeralds	18	20	.474	1.0	Jesus Feliciano
Salem-Keizer	13	25	.342	6.0	Jolbert Cabrera
DIVISION PLAYOF					Joinett Cantela
DIVISION I LATOI	i . Lugene	ucicatsi	111130010 2	U	
2017 - NORTHERN	ו חועוגוחו	I - FIRST H	AΔI F		
CLUB	W	 L	PCT.	GB	MANAGER
Vancouver	21	_ _ 17	.553	-	Rich Miller
Tri-City	20	18	.526	1.0	Ben Fritz
Everett	17	21	.447	4.0	lose Moreno
Spokane	16	22	.421	5.0	Matt Hagen
r	-		-		
2017 - NORTHERN	DIVISION	ı - SECONI	D HALF		
CLUB	W	L	PCT.	GB	MANAGER
Spokane	23	15	.605	-	Matt Hagen
Vancouver	22	16	.579	1.0	Rich Miller
Tri-City	20	18	.526	3.0	Ben Fritz
Everett	19	19	.500	4.0	Jose Moreno
DIVISION PLAYOF	F: Vancou	ver defeat	s Spokan	e 2-0	•
			•		

2018 - SOUTHERN DIVISION - FIRST HALF					
CLUB	W	L	PCT.	GB	MANAGER
Hillsboro	24	14	.632	-	Shawn Roof
Boise	21	17	.553	3	Scott Little
Salem-Keizer	20	18	.526	4	Hector Borg
Eugene	14	24	.368	10	Steve Lerud
2040 COUTUEDN	DII ((C) ON	SESONE			
2018 - SOUTHERN				C D	
CLUB	W	L	PCT.	GB	MANAGER
Hillsboro	27	11	.711	-	Shawn Roof
Eugene	17	21	.447	10	Steve Lerud
Salem-Keizer	16	22	.421	11	Hector Borg
Boise	14	24	.368	13	Scott Little
DIVISION PLAYOFF	: Eugene	defeats Hi	llsboro 2-	0	
2018 - NORTHERN	חוייובוטאו	EIDCT U	AI E		
	W		PCT.	GB	MANAGER
CLUB Everett	20	18		<u>ub</u>	
			.526		Jose Moreno
Vancouver	19	19	.500	1	Dallas McPherson
Tri-City	18	20	.474	2	Aaron Levin
Spokane	16	22	.421	4	Kenny Holmberg
2018 - NORTHERN	DIVISION	- SECOND	HALF		
CLUB	W	L	PCT.	GB	MANAGER
Spokane	22	16	.579	-	Kenny Holmberg
Vancouver	21	17	.553	1	Dallas McPherson
Everett	18	20	.474	4	Jose Moreno
Tri-City	17	21	.447	5	Aaron Levin
DIVISION PLAYOFF		defeats E	verett 2-1		
·					

NWL CHAMPIONSHIP: Eugene defeats Spokane 3-0

τ

Composite Standings & NWL Affiliations

CLUB	WON	LOST	PCT.
Hillsboro	261	194	57.4%
Walla Walla	611	507	54.7%
Portland	444	390	53.2%
Victoria	112	99	53.1%
Southern Oregon (Medford-Rogue Valley)	1031	927	52.7%
Boise	1373	1277	51.8%
Vancouver	740	701	51.4%
Bellingham	915	867	51.3%
Salem-Keizer	2075	2046	50.4%
Everett	1332	1318	50.3%
Eugene	2549	2565	49.8%
Yakima	1637	1702	49.0%
Tri-City	1906	1989	48.9%
Lewiston	1094	1141	48.9%
Spokane	1482	1576	48.5%
Wenatchee	729	778	48.4%
Coos Bay - North Bend	114	122	48.3%
Bend (Central Oregon)	651	757	46.24%
Seattle	182	212	46.19%
Grays Harbor	147	201	42.2%
New Westminster	34	50	40.5%

BELLINGHAM

1973-76 Los Angeles, 1977-94 Seattle, 1995-96 San Francisco

BEND

1970 Hawaii, 1971 California, 1978 Oakland, 1979-86 Philadelphia, 1987 Co-op, 1988-89 California, 1990-91 Co-op, 1992-94 Colorado. (Team known as Central Oregon 1979-80) BOISE

1975-76 Oakland, 1978 Independent, 1987-89 Independent, 1990-96 California, 1997-2000 Anaheim, 2001-14 Chicago NL, 2015- Colorado

COOS BAY-NORTH BEND

1970-72 Oakland

EUGENE

1955-58 Independent, 1959-62 San Francisco, 1963 Chicago AL, 1964-65 Philadelphia, 1966 Philadelphia/St. Louis, 1967-68 Philadelphia, 1974 Independent, 1975-83 Cincinnati, 1984-94 Kansas City, 1995-98 Atlanta, 1999-2000 Chicago NL, 2001-14 San Diego 2015- Chicago NL

EVERETT

1984-94 San Francisco, 1995- Seattle

GRAYS HARBOR

1976-78 Independent, 1979 New York NL, 1980 Independent

HILLSBORO

2013 - Arizona

LEWISTON

1955-56 Independent, 1957 Philadelphia, 1958-59 Independent, 1960-66 Kansas City, 1967-70 St. Louis, 1971 Independent, 1972 Baltimore, 1973-74 Oakland <u>MEDFORD</u> 1967-68 San Francisco, 1969-71 Los Angeles, 1979-99 Oakland. (Team known as Rogue Valley 1969 and Southern Oregon 1988-99)

NEW WESTMINSTER

1974 Independent

PORTLAND

1973-77 Independent, 1995-2000 Colorado

SALEM-KEIZER

1955-60 Independent, 1961-65 Los Angeles NL, 1977-80 Independent, 1981-87 California, 1988-89 Los Angeles NL, 1997- San Francisco. (Team known as Salem prior to 1997)

SEATTLE

1972 Co-op, 1973-74 Cincinnati, 1975-76 Independent

SPOKANI

1955-56 Independent, 1972 Los Angeles NL, 1983-94 San Diego, 1995-2002 Kansas City, 2003- Texas

TRI-CITY

1955-57 Independent, 1958 Pittsburgh, 1959 Independent, 1960-61 Baltimore, 1962 Independent, 1963-64 Los Angeles AL, 1965 Baltimore, 1966-68 Los Angeles NL, 1969 Oakland, 1970-72 San Diego, 1973-74 Independent, 1983-84 Texas, 1985 Independent, 1986 Co-op, 2001-14 Colorado, 2015- San Diego

VANCOUVER

2000-10 Oakland, 2011- Toronto

VICTORIA

1978-80 Independent

WALLA WALLA

1969-71 Philadelphia, 1972 Hawaii, 1973-82 San Diego, 1983 Co-op

WENATCHEE

1955-56 Independent, 1957-58 Cincinnati, 1959-60 Independent, 1961-65 Chicago NL YAKIMA

1955-57 Independent, 1958-65 Milwaukee, 1966 Atlanta, 1990-2000 Los Angeles NL, 2001-12 Arizona

Team Nicknames NWL All-Star Teams

CURRENT NORTHWEST LEAGUE CITIES & TEAM NICKNAMES

Boise Hawks Spokane Indians

A's 1975-76 Indians 1955-56, 1972, 1983-

Buckskins 1978 Tri-City Dust Devils

Hawks 1987- Braves 1955-60, 1962
Eugene Emeralds Atoms 1961, 1965-68
Emeralds 1955-68, 1974- Angels 1963-64

Everett Aquasox A's 1969

Giants 1984-94 Padres 1970-72

Aquasox 1995- Triplets 1973, 1983-86 Hillsboro Hops Ports 1974

Hops 2013- Dust Devils 2001-

Salem-Keizer Volcanoes Vancouver Canadians

Senators 1955-60, 1977-81 Canadians 2000-

Dodgers 1961-65, 1988-89

Angels 1982-87 Volcanoes 1997-

FORMER NORTHWEST LEAGUE CITIES & TEAM NICKNAMES

Bellingham, WA New Westminster, B.C., Canada

Dodgers 1973-76 Frasers 1974

Mariners 1977-94 Portland, OR

Giants 1995-96 Mavericks 1973-77
Bend, OR (a.k.a. Central Oregon) Rockies 1995-2000

Rainbows 1970-71 Seattle, WA

Timberhawks 1978 Rainiers 1972-76 Phillies 1979-86 Victoria, B.C., Canada

Bucks 1987-91 Mussels 1978-80

Rockies 1992-94 Walla Walla, WA

Coos Bay-North Bend, OR
A's 1970-73

Grays Harbor, WA

Phillies 1969-71

Islanders 1972

Padres 1973-82

Ports 1976 Blue Mountain Bears 1983

Loggers 1977-78, 1980 Wentachee, WA Mets 1979 Chiefs 1955-65

Lewiston, ID Yakima, WA

Broncs 1955-74 Bears 1955-64, 1990-2012

Medford, OR (a.k.a. Rogue Valley, So. Oregon) Braves 1965-66

Giants 1967-68 Dodgers 1969-71 A's 1979-95

Timberjacks 1996-99

	1955	1956	1957
1B	Carl Porter, Spo	Roy Nixon, Yak	Herb Anderson, Wen/Yak
2B	Joe Jacobs, Lew	Ron Jackson, Spo	Ellis Burton, TC
3B	Tom Agosta, Sal	Hillis Layne, Lew	Hillis Layne, Lew
SS	Gene Tanselli, Sal	Elwayne Wilcox, Yak	John Keller, Eug
OF	Duane Helbig, TC	Chuck Essegian, Sal	Donald Frailey, Eug
	Herm Lewis, Yak	Lawrence Segovia, Wen	John Dunn, Sal
	Napoleon Gulley, Spo	Herm Lewis, Yak	Herm Lewis, Yak
С	Robert Duretto, Wen	Joe Rossi, Spo	Don Lundberg, Wen
UTL	William Preston, Eug	Daniel Holden, TC	Mel Krause, Eug
	Mel Krause, Sal	Vince Moreci, Yak	Danial Holden, Eug
Р	Gene Hayden, Wen	Jerry Cade, Sal	James Bailey, Wen
	George Storti, Eug	Richard Young, Yak	Charles Lybeck, Wen/Sal
		3/	
	1958	1959	1960
<u>1B</u>	Bruce McIntosh, Lew	Dick Wilson, Wen	Len Tucker, Yak
2B	Maurice Lerner, Yak	Chuck Hiller, Eug	Raymond Tabacchi, Lew
3B	Hillis Layne, Lew	Rocky Columbo, Yak	Ed Zander, Yak
SS	Reggie Hamilton, TC	Sal Ferrera, Lew	Denis Menke, Yak
OF	Elio Toboso, Wen	Jerry Mason, Wen	Jose Tartabull, Eug
	Photios Anthony, Sal	Walt O'Neil, Yak	Lorne Johnson, Yak
	Arnie Hallgren, Lew	Joe Wilson, Sal	Walt O'Neil, TC
С	John McNamara, Lew	John McNamara, Lew	Merritt Ranew, Yak
			Harry Dunlop, TC
UTL		Mel Krause (INF), Eug	
		Layton Ducote (OF), Wen	
Р	Ted Kambour, Yak	Jack Curtis, Wen	John Stokoe, Yak
	Thorton Kipper, Lew	Bobby Bolin, Eug	Fred Rick, TC
	1961	1962	1963
<u>1B</u>	Mo Morhardt, Wen	Gary Johnson, TC	Danny Kern, Yak
2B	Ossie Chavarria, Lew	Rafael Gomez, Yak	Jim Lefebvre, Sal
3B	Dick Green, Lew	Ronald Campbell, Wen	Ernie Foli, TC
SS	Michael Sinnerud, Yak	Walt Hriniak, Yak	Ted Kubiak, Lew
<u>OF</u>	Jesus Alou, Eug	Nelson Mathews, Wen	Phil Borders, Wen
	Dick Bogard, Sal	Emiliano Telleria, TC	Vic Pagel, Sal
	Jim Barbieri, Sal	Ethan Blackaby, Yak	Lorne Johnson, Yak
С	Bob Barton, Eug;	Rico Carty, Yak	Butler Powell, Yak
	John McNamara, Lew;	John McNamara, Lew	<u></u>
	Bill Bryan, Lew		
Р	Larry Danforth, Lew	Larry Staab, Sal	Dave Eilers, Yak
	Lazaro Gomez, Eug	Ed Nottle, TC	Terry Barber, Sal
	-		·

NWL All-Star Teams

NWL All-Star Teams

	1964	1965	1966
1B	Dick McLauglin, Sal	Mike Fiore, TC	Doug Paultz, Eug
2B	Rafael Gomez, Yak	Felix Milan, Yak	Billy Grabarkewitz, TC
3B	Winston Llenas, TC	Bill Southworth, Yak	Bob Young, Eug
SS	John Donaldson, Lew	Bobby Floyd, TC	Tony Canzano, TC
OF	Clarence Jones, Sal	Arlie Burge, Lew	Roger Nelson, Eug
	Bill Robinson, Yak	Dave May, TC	Oscar Brown, Yak
	Jack Warner, TC	Herman Rathman, TC	Roy Gleason, TC
			Terry Heizenrader, TC
С	Jim Campanis, Sal	Jim Procopio, Wen	Ted Sizemore, TC
	Del Bates, TC	George Farson, TC	
UTL			Larry Vlasin, Lew
Р	Bill Edgerton, Lew	Sam Cook, Wen	Bob Baird, TC
	Phil Brown, Sal	Larry Loughlin, Eug	Mike Mathwig, TC
	1967	1968	1969
1B	Nick Van Lue, Eug	Andre Thorton, Eug	Ed Goldstone, WW
2B	Robert Leatherwood, Eug	Patrick Locanto, Eug	Tommy Thompson, Lew
3B	Noel Finley, Med	Ron Cey, TC	Bob Buckner, Med
SS	Alfonso Mairena, Lew	Lucky Thompson, Lew	Tommy Sandt, TC
			Ed Crosby, Lew
OF	Jim Magnuson, Eug	Bill Brooks, Lew	James Cardasis, Med
	Von Joshua, TC	George Foster, Med	Robert Long, Med
	Gary York, Med	Joe Ferguson, TC	Stephen Cooley, TC
С	John Martinez, Eug	Stephen Krines, TC	Jim Dietz, WW
	Jerry Muse, Med		<u></u>
UTL		Reid Braden, Eug	Stephen Krines, Med
P	Wayne Swango, Eug	Richard Dorsch, TC	Don Stanhouse, TC
	Dale Spier, Med	Ronald Henson, Eug	Ted Gilje, Med
	1970	1971	1972
1B	Bob Beall, WW	Tom Kostolsky, Med	Tim Steele, Spo
2B	Jim Van Wyck, Bend	Kurt Russell, Bend	Kim Andrew, Lew
<u>3B</u>	Dan Joost, CBNB	Marc Rhea, TC	Dan Joost, WW
SS	Dave Ristig, Med	Victor Diaz, Lew	Jim Van Wyck, WW
<u>OF</u>	Lloyd Hutchinson, WW	Dane lorg, WW	Jim Buckner, Lew
	Phil Bushman, Bend	Allan Wise, Bend	Nathaniel Clayton, Lew
	Doug Hunt, TC	John Scott, TC	Jerry Turner, TC
<u>C</u>	Mike Ivie, TC	John Dusenbury, WW	Michael Satterlee, Lew
	Stephen Krines, Med	Tom Trebelhorn, Bend	
UTL			John Snider, Spo
			Craig Settles, TC
P	Dan Spillner, TC	John Franklin, TC	Ed House, Lew
	Greg Millikan, Lew	Bob Wolf, CBNB	Don Standley, Spo

-	1973	1974	1975
<u>1B</u>	Bill Hobbs, Lew	Mark Lucich, Eug	Mark Lucich, Eug
2B	Ed Cervantes, TC	Ed Cervantes, Por	Tom Watkins, Eug_
3B	Michael Dupree, WW	Gene Delyon, WW	John Helfrick, Por
SS	Mike Champion, WW	Robert Waits, Por	Darrell Woodard, Boi
OF	Kent Froede, TC	Clifton Holland, Por	Don Reynolds, WW
	Bob Cummings, Sea	Terrence Jones, Por	George McPherson, Eug
	Terrence Jones, Por	Jeff Leonard, Bel	Lynn Jones, Eug
<u>C</u>	Gerald Stone, WW	Bill Hamilton, WW	Rick Sweet, WW
DH	Reggie Thomas, Por	Dick Meily, Eug	Michael Rodriguez, Boi
			Paul Gilmartin, Sea
UTL			Steve Collette. Por
P	Joe McIntosh, WW	Rick Sutcliffe, Bel	George Benson, Sea
	Gene Lanthorn, Por	James Emery, Por	Paul Moskau, Eug
	Mike Allen, WW	Guy Todd, Bel	Rick Hicks, Por
		Keith Halgerson, Sea	Ron Gill, WW
	1976	1977	1978
<u>1B</u>	George Kaage, Bel	Greg Jackson, Eug	Emil Drzayich, Boi
2B	Steve Collette, Por	Barry Evans, WW	Jerry Johnson, WW
3B	Paul O'Neil, WW	Tom Kotchman, Eug	Jim Gattis, GH
SS	Edward Cervantes, Por	Ozzie Smith, WW Mobil Co	x, WW
<u>OF</u>	Ron McNeely, Boi	Patrick Ingraham, Eug	Albert Richmond, WW
	Robert Kraft, Sea	Robert Blakley, WW/GH	Nick Belmonte, Boi
	Duane Walker, Eug	Dave Henderson, Bel	Paul Stevens, GH
С	Doug Wantz, Por	Tom Johnson, GH	Ray Corbett, Eug
		Rodolfo Arias, Bel	Darryl Cias, Sal
DH	Mike Rodriguez, Boi	Juan Delgado, GH	Danny Thomas, Boi
		Paul Kirsch, Sal	
UTL			Kevin Jacobsen, Eug
Р	George Benson, Sea	Greg Biercevicz, Bel	Jack Hobbs, Bel
	Scott Brown, Eug	John Dunn, Por	David Jannusch, GH
	Barry Biggerstaff, GH	Joey McLaughlin, Por	Dale Mohoric, Vic
	Steve Mura, WW	Eric Mustad, WW	Randy Miller, WW
	Bill Joseph, WW	John Yandle, WW	Robert Pietroburgo, Bel
	Mark Lee, WW		

NWL All-Star Teams

NWL All-Star Teams

	1979	1980	1981
1B	Emil Drzayich, Vic	Monte McAbee, CO	Brick Smith, Bel
2B	Roy Clark, Bel	Juan Samuel, CO	Dennis Seatts, Eug
		Paul Serna, Bel	
3B	John Seefried, Sal	Kevin McGann, Bel	Graham Conklin, Bel
SS	Julio Franco, CO	Rod Murphy, Vic	Steve Kiefer, Med
OF	Bobby Garrett, Med	Ron Little, Eug	Eric Davis, Eug
	Ramon Estepa, Bel	George Perez, WW	Kevin Coughlin, Med
	Aaron Cain, WW	Crestwell Pratt, Eug	Phil Bradley, Bel
			Ricky Nelson, Bel
С	Herb Orensky, CO	Jerry Willard, CO	William Worden, Sal
			Scot Mitchell, Med
			Ricky Wilson, Bel
DH	Doug Lulay, WW	Willie Darkis, CO	
UTL	Jim Durrman, Med		
Р	Michael Barba, WW	Mike Couchee, GH	Brian Hunter, Bend
	David Froelich, WW	William Johnson, CO	Mark Langston, Bel
	Ed Koziol, Vic	Ken Klacza, Vic	
	Mike Ramsey, Eug	Jeff Stottlemyre, Bel	
	Mark Runyan, Sal	Ed Vandeberg, Bel	
		<u>-</u>	
	1982	1983	1984
<u>1B</u>	Jim Eppard, Med	Jose Tolentino, Med	Ron Gideon, Bend
2B	Brian Graham, Med	Keith Thrower, Med	Greg Litton, Ev
3B	Chris James, Bend	Robert Martinez, TC	Brad Pounders, Spo
SS	Ray Thoma, Med	Tony Evans, Eug	Sergio Perez, Bend
OF	Tony Laurenzi, Med	Oriol Perez, Bel	Sam Haley, Bel
	Gregory Key, Sal	Larry Beardman, Med	Kevin Bootay, TC
	Roger Hill, Bel	Mike O'Hara, Sal	Brad Hill, TC
C	Terry McGriff, Eug	Bill Hance, TC	Dan Winters, Med
		Greg Toler, Eug	
DH	Phil Strom, Med	Jose Canseco, Med	Robyn Amble, TC
P	Eric Berry, Med	Mike Fulmer, Med	Greg Brake, Med
	Edward Myers, Med	Mark Bauer, Med	Jim Walker, Bel
	1985	1986	1987
<u>1B</u>	Jim McCollom, Sal	Nathan Olgesbee, Eug	Steve Hendricks, Spo
<u>2B</u>	Julio Alcala, Eug	John Toal, Ev	Paul Faries, Spo
<u>3B</u>	Dave Cortez, TC	Anthony Pellegrino, Spo	Mark Owens, Eug
SS	John Verducci, Ev	Tom LeVasseur, Spo	Jose Valentin, Spo
OF	Ron Jones, Bend	Lee Stevens, Sal	Ken Griffey, Jr., Bel
	Mike Loggins, Eug	Drew Stratton, Med	Bobby Moore, Eug
	Jerald Clark, Spo	Dave Nash, Ev	Jeff Mace, Boi
<u>C</u>	Chris Jelic, Eug	Mike Knapp, Sal	Andy Skeels, Spo
DH	Keith Foley, TC	Carlos Escalera, Eug	Jorge Pedre, Eug
Р	Randy McCament, Ev	Gary Blouin, Eug	Mike Erb, Sal
112	Dave Otto, Med	Jim Peña, Ev	Jim Campbell, Eug

	1988	1989	1990
1B	Bob Hamelin, Eug	Fred Cooley, SO	Jay Gainer, Spo
2B	Scott Bingham, Spo	Kevin Higgins, Spo	Giovanni Miranda, Eug
3B	Stan Royer, SO	Craig Paquette, SO	Mike Galle, Yak
SS	Rafael Bournigal, Sal	Tim Wallace, Boi	Kevin Farlow, Spo
OF	Shannon Coppell, EV	Kevin Long, Eug	Matt Mieske, Spo
	Jeff Mace, Boi	Darrell Sherman, Spo	Eric Booker, SO
	Braulio Castillo, Sal	Steve Hosey, Ev	Mark Dalesandro, Boi
C	Eddie Tucker, Ev	Mike Piazza, Sal	Eric Helfand, SO
DH	John Kuehl, Spo	Dave Staton, Spo	Brian Stephens, Bel
P	Tony Floyd, SO	Rick Davis, Spo	Hilly Hathaway, Boi
	Kevin MacLeod, SO	Kerry Knox, Spo	Randy Powers, Boi
	1991	1992	1993
1D			
<u>1B</u> 2B	Murph Proctor, Yak	Larry Sutton, Eug	<u>Jason Thompson, Spo</u> Mark Simmons, Boi
	Eddy Diaz, Bel	Steve Sisco, Eug	·
3B	Joe Randa, Eug	Mark Sobolewski, SO	Doug Newstrom, Yak
SS	Brent Gates, SO	Jason Bates, Bend	Brett King, Ev
<u>OF</u>	Mike Neill, SO	Terrence Frazier, SO	Todd Greene, Boi
	Matt Brewer, Ev	Papo Ramos, Ev	Aaron latarola, Boi
_	Mark Johnson, Eug	Bill Robbs, Spo	Keith Williams, Ev
<u>C</u>	Frank Charles, Ev	Chris Abbe, Yak	Mike Sweeney, Eug
DH	Leon Glenn, Bend	Fred McNair, Bel	Sal Fasano, Eug
<u>P</u>	Mike Hampton, Bel	Mike Butler, Boi	Bob Wolcott, Bel
	Julian Heredia, Boi	Mark Thompson, Bend	Glenn Dishman, Spo
	Ken Grundt, Ev	Chris Eddy, Eug	Matt Mantei, Bel
	Troy Percival, Boi	John Pricher, Boi	Steve Day, Ev
	1994	1995	1996
<u>1B</u>	John Donati, Boi	Danny Buxbaum, Boi	Rob Zachmann, Ev
2B	Chris Dean, Bel	Jon Watson, Bel	Doug Livingston, Por
			Tony Zuniga, Bel
3B	Greg Morris, Boi	Ryan Kane, Boi	Brain Rust, Eug
SS	Eric Martins, SO	Miguel Tejada, SO	Mike Caruso, Bel
<u>OF</u>	Ben Grieve, SO	Kevin Gibbs, Yak	Justin Bowles, SO
	Chris Latham, Yak	Kevin Ham, Boi	Adam Johnson, Eug
	Dante Powell, Ev	Joe Trippy, Eug	Nate Murphy, Boi
С	Bret Hemphill, Boi	Patrick Hallmark, Spo	Matt Curtis, Boi
			Dax Norris, Eug
DH	Pookie Jones, Bend	James Vida, Spo	Steve Hacker, Eug
	Paul Konerko, Yak		
<u>P</u>	John Vanhof, Bel	Marc D'Alessandro, Por	Ken Vining, Bel
	Marino Santana, Bel	Travis Thurmond, Boi	Brandon Leese, Bel
	Bubba Dixon, Spo	Adam Butler, Eug	Jeff Kubenka, Yak
	Tim Grieve, Eug	Grant Vermillion, Boi	Mick Pageler, Bel

NWL All-Star Teams

2005

	2003	2004	2005
1B	Brian Dopirak, Boi	Lachlan Dale, Eug	Will Thompson, S-K
2B	Nick Orlandos, Ev	Erik Dean, TC	Luis Valbuena, Ev
3B	Jamie D'Antona, Yak	Matt Macri, TC	Pablo Sandoval, S-K
SS	Omar Quintanilla, Van	Asdrubal Cabrera, Ev	German Duran, Spo
0F	Jeremy Cleveland, Spo	Javier Herrera, Van	Travis Becktel, TC
	Conor Jackson, Yak	Brian Horwitz, S-K	Mike Mooney, S-K
	Brian Wahlbrink, Eug	Luis Montanez, Boi	Steve Murphy, Spo
С	Todd Jennings, S-K	Mike Nickeas, Spo	Josh Ford, Yak
DH	Brad Vericker, S-K	Chris Carter, Yak	Lizahio Baez, Spo
Р	Felix Hernandez, Ev	A.J. Shappi, Yak	Darin Downs, Boi
	Sean Thompson, Eug	Shawn Nottingham, Ev	Mike Madsen, Van
	Eddie Bonine, Eug	Jim Miller, TC	Brad Kilby, Van
	Dustin Glant, Yak	Jerry Blevins, Boi	Brian Anderson, S-K
	Clint Goocher, Yak		
	2006	2007	2008
1B	Craig Cooper, Eug	Daniel Hamblin, Van	Mike Loberg, S-K
2B	Emmanuel Burriss, S-K	Matthew Downs, S-K	Josh Harrison, Boi
3B	Alex Valdez, Van	Clayton Conner, Yak	Josh Vitters, Boi
SS	Daniel Mayora, TC	Mark Hallberg, Yak	Ryan Flaherty, Boi
0F	Cyle Hankerd, Yak	Gregory Halman, Ev	Charles Blackmon, TC
	Chad Huffman, Eug	Jonathan Wyatt, Boi	Dan Robertson, Eug
	Matt Sulentic, Van	Luis Durango, Eug	Sawyer Carroll, Eug
С	Chad Tracy, Spo	Jonathan Greene, Spo	Travis Howell, Eug
DH	Russ Canzler, Boi	Garrett Baker, S-K	Ryan Keedy, Boi
Р	Shane Dove, Yak	Thomas Brewer, S-K	Wilfredo Boscan, Spo
	Adam Cowart, S-K	Edward Paredes, Ev	Kenneth Durst, TC
	Jeremy Paplebon, Boi	Daniel Otero, S-K	Jose Guzman, Van
	Juan Trinidad, S-K	Ryan Falcon, Spo	Rob Musgrave, Eug
			Tim Murphy, Spo
	2009	2010	2011
1B	Ryan Wheeler, Yak	Yazy Arbelo, Yak	Paul Hoilman, Boi
2B	Vincent Belnome, Eug	Pierre LaPage, Boi	Jon Berti, Van
3B	Drew Biery, S-K	Kevin Mailloux, Ev	Jimmy Comerota, Yak
			Travis Whitmore, Eug
SS	Hak-Ju Lee, Boi	Zach Walters, Yak	Joe Panik. S-K
OF	Jose Valdez, Boi	Alvaro Ramirez, Boi	Brett Krill, S-K
	Miguel Velazquez, Spo	Jared Hoying, Spo	Jesus Galindo, S-K
	Ryan Royster, Ev	Ryan Scoma, S-K	Jabari Blash, Ev
C	Vincent DiFazio, Spo	Emmanuel Quiles, Eug	Rafael Lopez, Boi
		Steven Baron, Ev	
DH	Drew Biery, S-K	A.J. Kirby-Jones, Van	Mike Murray, S-K
Р	Jorge Bucardo, S-K	A.J. Griffin, Van	Christian Bergman, TC
	Nicholas Greenwood, Eug	Eury De La Rosa, Yak	Jose Campos, Ev
	Robert Ross, Spo	Chad Bettis, TC	Justin Nicolino, ሂង ቫ
	Charles Ruiz, TC	Anthony Fernandez, Ev	Drew Permison, Van
	Craig Bennigson, TC		Kenneth Roberts, TC

2004

NWL All-Star Teams NWL All-Star Teams

2012				<u>2015</u>	
1B	Taylor Ard, Eve			C	Miguel Gomez, SK
2B	Gioskar Amaya, Boi			1B	Brian Mundell, Boi
3B	Patrick Kivlehan, Eve			2B	Frandy Delarosa, Eug
SS	Jorge Flores, Van			3B	Kevin Padlo, Boi
OF	Francisco, Sosa, TC			SS	Drew Jackson, Eve
0.	Kyle Von Tungeln, TC			DH	Sean Hurley, Van
	Royce Bolinger, Spo			OF	LeDarius Clark, Spo
С	Mike Zunino, Eve				Braden Bishop, Eve
DH	Taylor Ard, Eve				Jose Carlos Urena, TC
P	Christopher Nunn, Eug			Р	Carlos Hernandez, Hil
ŗ	Roman Madrid, Eug			•	Oscar De La Cruz, Eug
	Javier Avendano, Van				Andrew Leenhouts, SK
	Alexander Carreras, Yak				Walter Lockett, TC
	Alexaliuei Callelas, tak				Jared Miller, Hil
2013 All-	Star Game Starters				,a.ea :e.,
	DIVISION	SOUTH	<u>DIVISION</u>	<u>2016</u>	
C	Mike Reeves, Van	С	Lance Rymel, Boi	C	Luke Lowery, Hil
INF	L.B. Danzler, Van	INF	Sam Eberle, S-K	1B	Kristian Brito, Eve
INF	Jordan Leyland, Van	INF	Dan Lockhart, Boi	2B	Kevin Rivera, SK
INF	Alex Mehrten, TC	INF	Jacob Rogers, Boi	3B	Nick Zammarelli, Eve
INF	DJ Peterson, Eve	INF	Jeremy Sy, S-K	SS	Garrett Hammpson, Boi
INF	Jack Reinheimer, Eve	OF	Yasiel Balaguert, Boi	DH	Jacob Bosiokovic, Boi
OF	Chris Garia, Spo	OF	Tyler Hollick, S-K	OF	Eric Filia, Eve
OF	Brendan Kalfus, Van	OF	Yogey Perez-Ramos, Hil		Gio Brusa, SK
OF	Ian Parmley, Van	OF	Ronnie Richardson, Eug		Heath Quinn, SK
SP	Jeremy Gabryszwski, Van	SP	Andrew Leenhouts, S-K	Р	Anfernee Benitez, Hil
SP	Eric Brown, Van	SP	James Pugliese, Boi		Dylan Cease, Eug
SP	Lars Huijer, Eve	SP	Erik Schoenrock, Eug		Joey Lucchesi, TC
RP	Trent Daniel, TC	RP	Will Locante, Hil		Manuel Rondon, Eug
		RP	Raymundo, Montero, S-K		Patrick Murphy, Van
			,		
2014 All-Star Game Starters				<u>2017</u>	5 to 1/ 1 100
	DIVISION		DIVISION	C	Daulton Varsho, Hil
C	Marcus Greene, Spo	C	Justin Marra, Boi	1B	Ryan Kirby, SK
INF	Franklin Barreto, Van	INF	Christian Arroyo, S-K	2B	Bret Boswell, Boi
INF	Ryan McBroom, Van	INF	Will Callaway, S-K	3B	Danny Edgeworth, Boi
INF	Seth Spivey, Spo	INF	Franchy Cordero, Eug	SS	Camden Duzenack, Hil
INF	Jose Trevino, Spo	INF	Marcus Davis, Eug	DH	Riley Adams, Van
OF	Austin Cousino, Eve	INF	Travious Relaford, S-K	OF	Bryan Johnson, SK
OF	Roemon Fields, Van	OF	Jeffrey Baez, Boi		Miguel Aparicio, Spo
OF	Eduard Pinto, Spo	OF	Rashad Crawford, Boi		Steven Linkous, Boi
OF	Luke Tendler, Spo	OF	Grant Heyman, Hil	Р	Jesus Camargo, Eug
SP	Jairo Labourt, Van	SP	Nick Baker, Hil		Andres Torres, Eve
RP	Scott Firth, TC	RP	Zac Curtis, Hil		Stetson Woods, SK
					Ben Sheckler, TC
116					Cole Ragans, Spo

116 Cole Ragans, Spo 117

NWL All-Star Teams

NWL 50th Anniversary Team

2018				
С	Joey Bart, S-K			
1B	Curtis Terry, Spo			
2B	Kyle McPherson, S-K			
3B	Bobby Honeyman, Eve			
SS	Diosbel Arias, Spo			
OF	Diego Rincones, S-K			
	Luke Morgan, Boi			
	Otto Lopez, Van			
DH	Andy Yerzy, Hil			
Р	Brailyn Marquez, Eug			
	Jordan Guerrero, TC			
	Josh Green, Hil			
	Josh Winckowski, Van			
	Matt Tabor, Hil			

NWL 50th ANNIVERSARY TEAM (1955-2004)

As selected by a special league committee in 2004

Position	Name	Club	Year
С	Mike Piazza	Salem Dodgers	1989
1B	Ken Harvey	Spokane Indians	1999
2B	Juan Samuel	Central Oregon Phillies	1980
3B	Hillis Layne	Lewiston Broncs	1955-59
SS	Ozzie Smith	Walla Walla Padres	1977
<u>OF</u>	Eric Davis	Eugene Emeralds	1980-81
OF	Ken Griffey, Jr.	Bellingham Mariners	1987
<u>OF</u>	Tony Gwynn	Walla Walla Padres	1981
<u>OF</u>	Rickey Henderson	Boise Athletics	1976
<u>Utility</u>	Mel Krause	Salem Senators/Eugene Emeralds	1955-61
SP	Bobby Bolin	Eugene Emeralds	1959
SP	Mark Bauer	Medford Athletics	1983
SP	Jesse Foppert	Salem-Keizer Volcanoes	2001
SP	Paul Moskau	Eugene Emeralds	1975
RP	Troy Percival	Boise Hawks	1991
RP	John Pricher	Boise Hawks	1992
Manager	Tom Kotchman	Boise Hawks	1990-2000