

2018 Media Guide & Record Book



2017 Northwest League Champions

Vancouver Canadians

Northwest League of Profesional Baseball



The Northwest League has now completed its 63rd season since its inception in 1955. Including its pre-

decessor leagues, the NWL has existed since 1901. Because major-league base-ball did not arrive on the west coast until the late 1950's, minor-league baseball prospered in the Northwest. Cities like Tacoma played the same role Eugene, Salem-Keizer, and Spokane do today.

Portland was the first champion of the Pacific Northwest league which was in existence in 1901-02. Butte won the first championship in the Pacific National League which operated in 1903-04. The Northwestern League then came into play and lasted until 1918. Vancouver won five championships with Seattle getting four during this time. Everett shared the first crown with Vancouver while Aberdeen won the 1907 title outright. Spokane was the league champ in 1910 and 1916.

The Pacific Coast International League followed from 1919-22 before a 15-year drought occurred. The Western International League followed in 1937 and lasted until 1954 when it disappeared at a Friday-Saturday meeting and was replaced by the Northwest League on Sunday. Charter members of the present Northwest League include Eugene and Spokane. The predecessor leagues operated under the "Class B" designation while the modern league is called "short-season Class A".

Over the last 50 years the Northwest League has produced some of the best talent ever seen. The following is a list of some of the players that went on to play in the major leagues: Sandy Alomar, Ozzie smith, Tony Gwynn, Mike Piazza, Kevin Appier, Pedro Astacio, Rod Beck, Jose Canseco, Eric Davis, George Foster, Julio Franco, Ken Griffey, Jr., Pedro Guerrero, Dave Henderson, Rickey Henderson, Reggie Jackson, Jeffrey Leonard, Rick Monday, Terry Mulholland, Eduardo Perez, Tim Salmon, Mike Scioscia, Terry Steinbach, Dave Stewart, Rick Sutcliffe, Matt Williams, Mitch Williams, and Trevor Wilson.

Since its creation in 1954, the Northwest League has had various Presidents as follows:

Arthur H. Pohlman, 1955 James M. Fleishman, 1956-66 John L. Carbray, 1969-71 Robert D. Richmond, 1974-81 Jack Cain, 1985-90 Mike Ellis, 2013Orin E. (Babe) Hollingbery, 1955 Hugh M. Luby, 1967-68 Robert L. Freitas, 1972-73 Robert L. Freitas, 1982-84 Robert D. Richmond, 1991-2012

For Official League Statistics Contact: Major League Baseball Advanced Media 75 9th Avenue. #5, New York, NY 10011 (212) 485-3444

Northwest League Officers



Mike Ellis, President

140 N. Higgins Ave #211, Missoula, MT 59802 Office Phone: (406) 541-9301 / Fax Number: (406) 543-9463

e-Mail: mellisnwl@aol.com

2018 will be Mike Ellis' sixth year as President of the Northwest League. Ellis has been involved in Minor League Baseball for more than 20 years.

His baseball experience includes the ownership of three baseball franchises, he has been the Vice President of two leagues, served a term on the MiLB Board of Trustees, and has served as member of MiLB committees. As part of his team involvement he has negotiated the construction of two new stadiums.

Ellis has degrees in Civil Engineering Technology and Urban Studies, and two years of post-graduate study in Urban and Regional Planning. His 40 years of non-baseball experience includes the better part of 20 years with a highly regarded community developer.

The Ellis family has been involved in Minor League Baseball since 1984 when Mike's wife Judy became involved. Judy was named the Rawlings Woman Executive of the year in 1999. His son Matt, a 25 year veteran of Minor League Baseball, has been a League Executive of the Year in two Leagues.

Derrel Ebert, Vice President

Gesa Stadium, 6200 Burden Blvd, Pasco, WA 99301
Office Phone: (509) 544-8789 / Fax Number: (509) 547-9570

e-Mail: debert@dustdevilsbaseball.com

Derrel Ebert enters his 11th season as the Tri-City Dust Devils Vice President & General Manager and 17th season working in Minor League Baseball. Since 2011, Derrel has served as the NWL's representative on the Baseball Chapel Advisory Board. Ebert, a graduate of California State University San Bernardino, currently resides in Pasco, WA with his wife Nicole and their two daughter's Gracie and Avery.

Jerry Walker, Secretary
P.O. Box 20936, Keizer, OR 97307
Office Phone: (503) 390-2225 / Fa

Office Phone: (503) 390-2225 / Fax Number: (503) 390-2227

e-Mail: jwalker@volcanoesbaseball.com

Jerry Walker enters his 29th season in the Northwest League having spent more than a decade as Principal Owner of the Salem-Keizer Volcanoes. In 1997, Walker was named the NWL Executive of the Year and also received the prestigious Joe Martin Award. The University of Washington graduate was instrumental in bringing baseball back to the mid-Willamette Valley as he spearheaded a private/public partnership to build a professional baseball stadium in Keizer, Oregon. He and his wife Lisa reside in Keizer along with their son Mickey.

Eugene Emeralds

Affiliate of the Colorado Rockies





Mailing & Stadium Address:

5600 N. Glenwood Street, Boise, ID 83714

Phone: (208) 322-5000 Fax: (208) 322-6846

e-Mail: info@boisehawks.com Website: www.hoisehawks.com

FRONT OFFICE STAFF

General Manager: Bob Flannery Assistant General Manager: Mike Van Hise Brooke Bedgood Corporate Sales Manager: Media Relations & Marketing Manager: Carly McCullough

Director of Operations: Jake Lusk Stadium Operations Manager: Carl Koster Marketing Coordinator: Rachel Moir Graphics & Video Coordinator: Collyn Lackey Assistant Manager, Ticket Sales: Ion lensen Sales & Operations Specialist: **Jacob Cluff Box Office Operations:** Reilly Raube Account Executive: Matt Osbon Account Executive: Colton Hampson Account Executive: Mikayla Leroue Mike Savage Head Groundskeeper:

FIELD STAFF

Scott Little Manager: Pitching Coach: **Bob Apodaca** Hitting Coach: Cesar Galvez Supervisor of Development: John Pierson Mickey Clarizio Trainer:

GENERAL INFORMATION

Ballpark Name: Memorial Stadium

Capacity: 3.426

Dimensions: 335 LF. 400 CF. 335 LF Radio Station: ESPN Boise 99.1 FM

Broadcaster: Rylan Kobre

Affiliate of the Chicago Cubs



Mailing Address: P.O. Box 10911, Eugene, OR 97440 Stadium Address: 2760 Martin Luther King Boulevard

Eugene, OR, 97401

Phone: (541) 342-5367 Fax: (541) 342-6089

e-Mail: info@emeraldshasehall.com Website: www.emeraldshasehall.com

FRONT OFFICE STAFF

Allan Benavides General Manager: Assistant General Manager: Matt Dompe Director, Graphic Design: **Daniel Cowley** Director, Sales: Peter Billups Director, Food & Beverage: Turner Elmore Director, Community Relations: Anne Culhane Event Manager: **Chris Bowers** Event Manager: Pat Zaiac

Cameron LaFerle Event Manager: Corporate Sales: Brian Vucovich Ticket Operations Manager: David Roth

FIELD STAFF

Steve Lerud Manager: Pitching Coach: Armando Gabino Hitting Coach: Osmin Melendez Coach: Jacob Rogers Trainer: Sean Folan Strength & Conditioning: Dallas Lopez

GENERAL INFORMATION

P.K. Park (University of Oregon) Ballpark Name:

4.000 Capacity:

Dimensions: 335 LF, 400 CF, 325 RF Radio Station: 95.3 FM CBS Radio KUIZ Broadcaster: Matt Dompe & Pat Zajac

Affiliate of the Seattle Mariners





Mailing Address: 3802 Broadway,

Everett, WA 98201

Stadium Address: 3900 Broadway

Everett, WA 98201

Sasha Siks

Phone: (425) 258-3673 / Fax: (425) 258-3675

e-Mail: info@aquasox.com Website: www.aguasox.com

FRONT OFFICE STAFF

Tom Volpe Owner: President: Pat Filippone General Manager: Danny Tetzlaff Assistant General Manager: Rick Maddox Director, Corporate Partnerships/Broadcasting: Pat Dillon Director, Tickets: Gary Olson Jason Grohoske Marketing & Website Manager: Corporate Partnership & Team Operations Manager: Alex Clausius Community Relations & Merchandise Mgr: Ashlea LaPlant Account Executive: Bryan Martin

Account Executive: Marco Rodriguez PA Announcer: "Tall Tom" Lafferty

FIELD STAFF

Account Executive:

Jose Moreno Manager: Danielin Acevedo Pitching Coach: Pitching Coach: Moises Hernandez Hitting Coach: Eric Farris

Trainer: Josh Gallagher Performance Coach: Kevin Childs

GENERAL INFORMATION

Ballpark Name: **Everett Memorial**

Capacity: 3.682

Dimensions: 325 LF. 395 CF. 330 CF Radio Station: FOX Sports 1380 AM/FM 95.3

Broadcaster: Pat Dillon

Hillsboro Hops



Affiliate of the Arizona Diamondbacks



Stadium Address: 4460 NE Century Blvd. Hillsboro, OR 97124 Phone: (503) 640-0887 Fax: (503) 640-0945

Mike McMurray

Casey Sawyer

James Shamp

e-Mail: info@hillsborohops.com Website: www.hillsborohops.com

FRONT OFFICE STAFF

Chairman & CEO:

Myron Levin, Mike McMurray, Laura McMurray, Management Committee:

Josh Weinman, and Randy Boyd

Chief Financial Officer: Laura McMurray President & General Manager: K.L. Wombacher Vice President of Corporate Partnerships: Matt Kolasinski Vice President of Ticket Operations: lason Gavigan Lauren Wombacher Senior Director of Merchandise: Director of Partnership Activation: Ryan Kees **Director of Communications:** Preston Toulon Director of Fan Experience: Ien Anderson Director of Community Engagement: Amy Stone Manager of Group Sales & Hospitality: Adam Good Manager of Promotions: Peter Lee Account Executive: **Jarred Alkire** Account Executive: Levi Watkins Account Executive: Shantel Gritsch Ionny Kloster Account Executive:

FIELD STAFF

Shawn Roof Manager: Pitching Coach: Mike Parrott Hitting Coach: Micah Franklin Assistant Coach: Carlos Mesa Ben Petrick Consultant: Michael Powell Trainer: Strength and Conditioning: Tim Queck

GENERAL INFORMATION

Coordinator of Community Outreach:

Coordinator of Community Outreach:

Ron Tonkin Field Ballpark Name:

4.710 Capacity:

Dimensions: 325 LF, 400 CF, 325 RF Radio Station: Rip City Radio 620 AM

Broadcaster: Rich Burk

Spokane Indians

Affiliate of the San Francisco Giants 👔





Mailing Address:

PO Box 20936, Keizer, OR 97306

Stadium Address:

6700 Field of Dreams Way NE, Keizer, OR 97303 Phone: (503) 390-2225 / Fax: (503) 390-2227 e-Mail: volcanoes@volcanoesbaseball.com

Website: www.volcanoesbaseball.com

FRONT OFFICE STAFF

President, Co-owner & General Manager: Jerry Walker Co-owner: Lisa Walker President of Stadium Operations: Rick Nelson Senior Account Executive: **Jerry Howard** Director, Ticket Operations: Liam McClary

Food & Beverage Director: Michelle Rotharmel

Corporate Marketing: Lisa Grimmer Promotions & Marketing Director: Joe Londergan Shipping/Receiving: Bea Howard **Host Family Coordinator:** Judy Fromherz Director of Broadcasting & Media Relations: Wes Tucker

FIELD STAFF

Manager: **Hector Borg Dwight Bernard** Pitching Coach:

Hitting Coach: Take Fox Fundamentals Coach: Mark Hallberg

Charlene Wichman Trainer:

Strength & Conditioning Coach: loe Palazzolo

GENERAL INFORMATION

Ballpark Name: Volcanoes Stadium

4.252 Capacity:

Dimensions: 325 LF, 400 CF, 325 LF

Radio Station: **KBZY AM 1490**

Affiliate of the Texas Rangers



Mailing & Stadium Address:

602 North Havana Street, Spokane, WA 99202

Tim Gittel

Phone: (509) 535-2922 Fax: (509) 534-5368

e-Mail: mail@spokaneindians.com Website: www.spokaneindians.com

FRONT OFFICE STAFF

Bobby Brett Managing Partner: Co-Owner/Senior Advisor: Andy Billig Senior Vice President: Otto Klein Chris Duff Vice President / General Manager: Vice President, Development: Josh Roys Director, Business Operations: Lesley DeHart **Business Operations Coordinator:** MacKenzie White Director, Facilites & Grounds: Tony Lee Assistant General Manager, Tickets: Nick Gaebe Assistant General Manager, Sponsorships: Kyle Day Assistant Director, Tickets: Sean Bozigian Director, Group Sales: Olivia Handwerk **Group Sales Coordinator:** Gina Giesseman Account Executive: Take Brown Account Executive: lake Forsman Tim O'Leary Account Executive: Personal Account Manager: Forrest Salgadol Corporate Partnerships Manager: Darby Moore Kat O'Melinn Promotions & Sustainability Coordinator: Director of Public Relations: Iohn Collett Communications Consultant: **Bud Bareither** Chief Financial Officer: Greg Sloan

FIELD STAFF

Controller:

Kenny Holmberg Manager: Pitching Coach: Iono Armold Hitting Coach: **Jared Goedert** Strength/Conditioning Coach: Ed Yong Athletic Trainer: Luke Teeters

GENERAL INFORMATION

Avista Stadium Ballpark Name: Capacity & Dimensions: 6.803 / 335 LF. 398 CF. 290 RF

Radio Station: 1510 KGA

Broadcaster: Mike Boyle & Bob Robertson

Vancouver Canadians

Affiliate of the San Diego Padres





Mailing & Stadium Address:

6200 Burden Blvd., Pasco, WA 99301

Phone: (509) 544-8789 Fax: (509) 547-9570

e-Mail: info@dustdevilsbaseball.com Website: www.dustdevilsbaseball.com

FRONT OFFICE STAFF

George Brett Owners: Yoshi Okamoto

Brent Miles

President: **Brent Miles** Vice President/General Manager: Derrel Ebert Assistant General Manager, Sponsorships: Ann Shively Sponsorships Account Executive: Trenton Dupre' Promotions Manager: Samantha Beck Director of Ticket Sales: Riley Shintaffer **Group Sales Coordinator:** Ren McEnderfer Assistant General Manager, Business Operations: Trevor Shively

FIELD STAFF

Aaron Levin Manager:

Giancario Alvarado Pitching Coach: Hitting Coach: Pat O'Sullivan Fielding Coach: Felipe Blanco Trainer: David Bryan Strength Coach: Corey Measner

GENERAL INFORMATION

Gesa Stadium Ballpark Name:

Capacity: 3.700

Dimensions: 335 LF. 400 CF. 335 LF Radio Station: Newstalk 870 AM KFLD

Broadcaster: Chris King

Affiliate of the Toronto Blue Jays



Mailing & Stadium Address:

4601 Ontario Street

Vancouver, British Columbia, V5V 3H4

Phone: (604) 872-5232 Fax: (604) 872-1714

e-Mail: info@canadiansbaseball.com Website: www.canadianshaseball.com

FRONT OFFICE STAFF

Majority Owner & Managing General Partner: lake Kerr Partner: Jeff Mooney Partner & President: Andy Dunn General Manager: JC Fraser Assistant General Manager: Allan Bailev Financial Controller: Brenda Chimiliar Vice President, Sales & Marketing: Graham Wall Director, Communications & Broadcaster: Rob Fai

Director, Sales & Game Day Operations: Michael Richardson Manager, Sales & Marketing Services: Lindsay Scharf Manager, Group Sales & Social Media: Stephani Ellis

Lori Stankiewicz Manager, Group Sales: Manager, Stadium & Clubhouse Operations: John Stewart Coordinator, Ticket Operations: Reilly Simmonds Head Groundskeeper: Ross Baron

FIELD STAFF

Dallas McPherson Manager: Hitting Coach: Aaron Mathews Trainer: Michael Rendon

GENERAL INFORMATION

Ballpark Name: Scotiabank Field at Nat Bailey Stadium

Capacity: 6.413

Dimensions: 335 LF, 385 CF, 335 RF

Radio Station: TSN 1040 / 1410 Sports Radio (ESPN)

Play-by-Play Broadcaster: Rob Fai (12th Season)

League Hotels & Distance Between Cities

Boise: Wyndham Garden 3300 Vista Ave.

Boise, ID 83705 Springfield, OR 97477

Eugene: Holiday Inn

Hillsboro:

Spokane:

919 Kruse Way

(208) 343-4900 (541) 284-0707

Everett:

Best Western Cascadia Inn
2800 Pacific Avenue
Everett, WA 98201
Hillsboro, OR 97124
(425) 258-4141
Extended Stay America
19311 NW Cornell Road
Hillsboro, OR 97124
(503) 439-0706

Salem-Keizer: Comfort Suites

630 Hawthorne Ave SE Salem, OR 97301 (503) 585-9705

Tri-City: Vancouver:

Hampton Inn 6826 Burden Blvd Pasco, WA 99301 (509) 792-1660 Sandman Signature 10251 St Edwards Dr Richmond, BC V6X 2M9

Mirabeau Park Hotel


1100 N. Sullivan Road

Spokane, WA 99307

(509) 924-9000

(604) 278-9611

	Boise	Eugene	Everett	Hillsboro	Salem	Spokane	Tri-City	Vanc
Boise	Х	429	493	432	443	385	282	605
Eugene	429	Х	308	124	64	453	318	420
Everett	493	308	Х	222	249	275	234	112
Hillsboro	432	124	222	Х	57	373	238	334
Salem	443	64	249	57	Χ	391	256	361
Spokane	385	453	275	373	391	Х	135	387
Tri-City	282	318	234	238	256	135	Х	346
Vanc	605	420	112	334	361	387	346	х



PAST NORTHWEST LEAGUE CHAMPIONS

Between	1971 and 201.	7

DELWEETT 13/1 UTIU 2017		
1971 Tri-Cities	1986 Bellingham	2001 Salem-Keizer
1972 Lewiston	1987 Spokane	2002 Boise
1973 Lewiston	1988 Spokane	2003 Spokane
1974 Eugene	1989 Spokane	2004 Boise
1975 Eugene	1990 Spokane	2005 Spokane
1976 Walla Walla	1991 Boise	2006 Salem-Keizer
1977 Bellingham	1992 Bellingham	2007 Salem-Keizer
1978 Gray's Harbor	1993 Boise	2008 Spokane
1979 Central Oregon	1994 Boise	2009 Salem-Keizer
	1995 Boise	2010 Everett
1980 Bellingham & Eug	ene	2011 Vancouver
1981 Medford	1996 Yakima	2012 Vancouver
1982 Salem	1997 Portland	2013 Vancouver
1983 Medford	1998 Salem-Keizer	2014 Hillsboro
1984 Tri-Cities	1999 Spokane	2015 Hillsboro
1985 Everett	2000 Yakima	2016 Eugene
		2017 Vancouver

LAST NWL CHAMPIONSHIP

By City

Boise	2004	Eugene	2016	Everett 2010
Salem-Keizer	2009	Spokane	2008	Tri-City 1984
Vancouver	2017	Vakima/Hillshoro	2015	

NUMBER OF NWL CHAMPIONSHIPS

By City

Spokane	8	Everett	2	Yakima/Hillsbord	4
Boise	6	Lewiston	2	Central Oregon	1
Salem/S-K	6	Medford	2	Gray's Harbor	1
Bellingham	3	Tri-Cities	2	Portland	1
Eugene	4	Vancouver	4	Walla Walla	1

CONSECUTIVE NWL CHAMPIONSHIPS

By Length of Streak

- 4 Spokane (1987, 1988, 1989, 1990)
- 3 Boise (1993, 1994, 1995) / Vancouver (2011, 2012, 2013)
- 2 Lewiston (1972, 1973) / Eugene (1974, 1975) / Salem-Keizer (2006, 2007) / Hillsboro (2014, 2015)

North Division Playoffs (Vancouver vs Spokane)

Final st Vancouver, Makeup of 9/5	PPD		Sep	iten	ıber	6, 2	2017	4		BOX	og R	cap
	1	2	3	4	5	6	7	8	9	R	H	E
Vancouver	0	0	0	0	0	0	0	2	0	2	6	2
Spokane (0-1)	0	0	0	0	0	0	0	0	1	1	6	0

Final Moved from 9/6			Sep	tem	ber	7, 2	017			Box	Lo	g Re	cap
	1	2	3	4	5	6	7	8	9			Н	E
Spokane (0-2)	0	0	0	0	1	0	0	0	0	1		5	0
Vancouver (2-0)	1	0	0	1	0	0	0	0	X	2		6	0

South Division Playoffs (Eugene vs Hillsboro)

-			Box Log Recap								
4	3	4	5	6	7	8	.9		R	Н	E
0	0	0	1	1	0	0	0		2	6	1
0	0	0	1	0	1	1	х		3	6	0
	0	7/1 27	0 0 0	0 0 0 1	0 0 0 1 0	0 0 0 1 0 1	0 0 0 1 0 1 1	0 0 0 1 0 1 X	0 0 0 1 0 1 1 X	0 0 0 1 0 1 1 X 3	0 0 0 1 0 1 1 X 3 6

Final		9	Sept	tem	ber	7, 2	017			Box L	og Re	cap
	1.	2	3	4	5	6	7	8	9	R	В	Æ
Eugene (2-0)	0	3	0	0	0	0	1	0	6	10	12	1
Hillsboro (0-2)	0	0	3	0	0	0	0	1	0	4	6	1

2017 NWL Post-Season Recap

Championship (Eugene vs Vancouver)

Final			Sep	ten	ıbeı	9, 2	2017	7		Box L	og Re	cap
	- 1	2	3	4	5	6	7	8	9	B	Н	兵
Vancouver (1-0)	0	1	1	0	4	0	1	0	0	7	12	0
Eugene (0-1)	0	1	3	0	1	0	0	0	0	5	3	4

Final			Sep [.]	tem	ber	10,	201	7		Box L	Box Log Re			
	1	2	3	4	5	6	7.	8	9	R	Н	E		
Vancouver	0	2	0	0	0	0	0	0	0	2	3	0		
Eugene (1-1)	3	0	0	0	1	0	0	0	х	4	8	1		

Final			Sep	tem	ber	11, 3	2017	7		Box L	og Re	cap
	1	2	3	4	5	6	7	8	9	R	Н	E
Eugene (1-2)	1	0	0	0	0	0	0	0	0	1	4	2
Vancouver (2-1)	0	0	0	2	0	0	0	0	х	2	3	C

Final			Sep	tem	ıber	12,	201	7		Box L	og Re	cap
	-1	2	3	4	5	6	7	8	9	B	Н	E
Eugene (1-3)	0	0	0	1	0	0	0	0	0	1	4	0
Vancouver (3-1)	0	0	0	0	2	0	0	0	х	2	2	0

2017 NWL Final Official Standings

2017 Composite Standings of Clubs

CLUB		W	L	PCT	GB	VAN	HIL	TRI	EUG	SPO	BOI	EVE	SK
Vancouver	(Toronto)	43	33	.566	-	X	3	8	6	9	4	6	7
Hillsboro	(Arizona)	41	35	.539	2.0	7	X	3	4	4	8	7	8
Tri-City	(San Diego)	40	36	.526	3.0	4	7	X	6	8	5	5	5
Eugene	(Chi Cubs)	39	37	.513	4.0	4	8	4	X	5	3	6	9
Spokane	(Texas)	39	37	.513	4.0	3	6	4	5	X	6	7	8
Boise	(Colorado)	37	39	.487	6.0	6	4	5	9	4	X	3	6
Everett	(Seattle)	36	40	.474	7.0	6	3	7	4	5	7	X	4
Salem-Keizer	MS-55750340		47		14.0	3	4	5	3	2	6	6	X

2017 Divisional Standings

|--|--|--|

orthwest eague North										Northwest League South									
	W	L	PCT	GB	Home	Away	Div	Streak	Last10		W	L	PCT	GB	Home	Away	Div	Streak	Last10
Vancouver Canadians	21	17	.553		10-9	11-8	10-4	W2	4-6	 Hillsboro Hops 	22	16	.579		10-8	12-8	6-8	L2	7-3
Tri-City Dust	20	18	.526	1.0	9-9	11-9	8-6	W2	6-4	Eugene Emeralds	21	17	.553	1.0	13-8	8-9	9-5	L2	6-4
Devils										Boise Hawks	19	19	.500	3.0	12-9	7-10	9-5	L5	4-6
Everett AquaSox	17	21	.447	4.0	10-9	7-12	8-6	W4	5-5	Salem-Keizer Volcanoes	16	22	.421	6.0	3-13	13-9	4-10	L2	3-7
Spokane	16	22	.421	5.0	10-10	6-12	2-12	W2	5-5	Tologilous									

SECOND HALF STANDINGS

	orthwest eague North											rthwest ague South									
		W	L	PCT	GB	Home	Away	Div	Streak	Last10			W	L	PCT	GB	Home	Away	Div	Streak	Last10
#	Spokane Indians	23	15	.605		11-7	12-8	12-10	W2	8-2	*#	Hillsboro Hops	19	19	,500		10-10	9-9	14-8	L1	5-5
	Vancouver Canadians	22	16	.579	1.0	12-7	10-9	13-9	W4	6-4		Boise Hawks	18	20	.474	1.0	10-7	8-13	10-12	W1	5-5
	Tri-City Dust Devils	20	18	.526	3.0	12-8	8-10	9-13	L4	4-6	@	Eugene Emeralds	18	20	.474	1.0	10-7	8-13	11-11	L1	6-4
	Everett AquaSox	19	19	.500	4.0	11-8	8-11	10-12	L2	5-5		Salem- Keizer Volcanoes	13	25	,342	6.0	8-14	5-11	9-13	W1	1-9

OVERALL STANDINGS

	orthwest eague North											rthwest ague South									
		W	L	PCT	GB	Home	Away	Div	Streak	Last10			W	L	PCT	GB	Home	Away	Div	Streak	Last10
	Vancouver Canadians	43	33	.566	-	22-16	21-17	23-13	W4	6-4	*#	Hillsboro Hops	41	35	.539	1	20-18	21-17	20-16	L1	5-5
	Tri-City Dust Devils	40	36	.526	3.0	21-17	19-19	17-19	L4	4-6	@	Eugene Emeralds	39	37	.513	2.0	23-15	16-22	20-16	L1	6-4
A	Spokane Indians	39	37	.513	4.0	21-17	18-20	14-22	W2	8-2		Boise Hawks	37	39	.487	4.0	22-16	15-23	19-17	W1	5-5
	Everett AquaSox	36	40	.474	7.0	21-17	15-23	18-18	L2	5-5		Salem- Keizer Volcanoes	29	47	.382	12.0	11-27	18-20	13-23	W1	1-9

KEY: * - first half division winner # - division winner @ - clinched playoff berth

FREE HISTORIC ** LOGO PENNANT**





*AT PARTICIPATING LOCATIONS ONLY WHILE SUPPLIES LAST; SEE INDIVIDUAL TEAM STORES FOR DETAILS.

VISITOR HOME

AT BAT BALLS STRIKES OUTS (H) (E)







Northwest League Standings - Past Decade

Divisional Standings with Playoff Results (2008-2016)

2008:

East Di	vision St	tandin	gs:		West Di	vision S	tandin	gs:	
Team	W-L	PCT	GB	Manager	Team	W-L	PCT	GB	Manager
SP0	51-25	.671		Tim Hulett	S-K	40-36	.526		Tom Treblehorn
BOI	43-33	.566	8	Tom Beyers	EUG	40-36	.526		Greg Riddoch
TC	36-40	.474	15	Freddie Ocasio	VAN	34-42	.447	6	Rick Magnante
YAK	28-48	.368	23	Bob Didier	EVE	32-44	.421	8	Jose Moreno

Playoff: Spokane Indians defeat Salem-Keizer Volcanoes in best-of-five series, three-games-to-one 2009:

East Div	vision St	tanding	gs:		West Di	vision S	tandin	gs:	
Team	W-L	PCT	GB	Manager	Team	W-L	PCT	GB	Manager
TC	47-29	.618		Freddie Ocasio	S-K	49-27	.645		Tom Treblehorr
SP0	37-39	.487	10	Tim Hulett	EVE	39-37	.513	10	John Tamargo
BOI	34-42	.447	13	Casey Kopitzke	VAN	36-40	.474	13	Rick Magnante
YAK	28-48	.368	19	Bob Didier	EUG	34-42	.447	15	Jose Moreno

Playoff: Salem-Keizer Volcanoes defeat Tri-City Dust Devils in best-of-five series, three-games-to-one

2010:

First-Ha	alf East	Divisio	on St	andings:	First-Ha	ilf West	Divisio	on St	andings:
Team	W-L	PCT	GB	Manager	Team	W-L	PCT	GB	Manager
SP0	22-16	.579		Tim Hulett	EVE	27-11	.711		Jose Moreno
BOI	19-19	.500	3	Jody Davis	S-K	17-21	.447	10	Tom Treblehorn
YAK	18-20	.474	4	Bob Didier	VAN	17-21	.447	10	Rick Magnante
TC	17-21	.447	5	Freddie Ocasio	EUG	15-23	.395	12	Greg Riddoch

Note: Spokane Indians and Everett AquaSox clinched place in 2010 post-season with division pennants

Second	-Half Ea	ıst Divi	sion	Standings:	Second- ings:	Half We	est Div	ision	Stand-
Team	W-L	PCT	GB	Manager	Team	W-L	PCT	GB	Manager
YAK	25-13	.658		Bob Didier	VAN	25-13	.658		Rick Magnante
SP0	21-17	.553	4	Tim Hulett	EVE	22-16	.579	3	Jose Moreno
BOI	15-23	.395	10	Jody Davis	EUG	17-21	.447	8	Greg Riddoch
TC	13-25	.342	12	Freddie Ocasio	S-K	14-24	.368	11	Tom Treblehorn

Playoff: Spokane Indians defeat Yakima Bears in best-of-three East Division Series, two-games-to-one
Everett AquaSox sweep Vancouver Canandians in best-of-three West Division Series, two-games-to-one
Everett AquaSox defeat Spokane Indians in best-of-three NWL Championship series, two-games-to-one

Northwest League Standings - Past Decade

Divisional Standings with Playoff Results (2008-2016)

Northwest League Standings - Past Decade

Divisional Standings with Playoff Results (2008-2016)

-		4	4	
•				
_	u			

First-F	lalf East	Divisio	n St	andings:	First-Ha	alf West	Divisio	on St	andings:
Team	W-L	PCT	GB	Manager	Team	W-L	PCT	GB	Manager
TC	22-16	.579		Freddie Ocasio	EUG	24-14	.632		Pat Murphy
SP0	20-18	.526	2	Tim Hulett	VAN	24-14	.632		John Schneider
BOI	17-21	.447	5	Mark Johnson	EVE	16-22	.421	8	Scott Steinmann
YAK	13-25	.342	9	Audo Vicente	S-K	16-22	.421	8	Tom Treblehorn

Note: Eugene claimed first-half pennant with seven-games-to-five, head-to-head record vs Vancouver

Second	l-Half Eas	st Divis	ion S	tandings:	Second-Half West Division Standings:							
Team	W-L	PCT	GB	Manager	Team	W-L	PCT	GB	Manager			
TC	22-16	.579		Freddie Ocasio	EUG	22-16	.579		Pat Murphy			
YAK	20-18	.526	2	Audo Vicente	EVE	21-17	.553	1	Scott Steinmann			
BOI	19-19	.500	3	Mark Johnson	S-K	18-20	.474	4	Tom Treblehorn			
SP0	15-23	.395	7	Tim Hulett	VAN	15-23	.395	7	Rich Miller			

Note: Vancouver advanced on second-half tie-breaker with better overall record than Everett $\boldsymbol{\varepsilon}$ Salem-Keizer

2012:

alf East	Divisio	n Sta	andings:	First-Ha	alf West	Divisio	on St	andings:
W-L	PCT	GB	Manager	Team	W-L	PCT	GB	Manager
21-17	.553		Audo Vicente	EVE	28-10	.737		Rob Mummau
18-20	.474	3	Freddie Ocasio	EUG	24-13	.649	3.5	Pat Murphy
13-25	.342	8	Mark Johnson	VAN	22-15	.595	5.5	Clayton McCullough
12-26	.316	9	Tim Hulett	S-K	13-25	.342	15	Tom Treblehorn
	W-L 21-17 18-20 13-25	W-L PCT 21-17 .553 18-20 .474 13-25 .342	W-L PCT GB 21-17 .553 18-20 .474 3 13-25 .342 8	21-17 .553 Audo Vicente 18-20 .474 3 Freddie Ocasio 13-25 .342 8 Mark Johnson	W-L PCT GB Manager Team 21-17 .553 Audo Vicente EVE 18-20 .474 3 Freddie Ocasio EUG 13-25 .342 8 Mark Johnson VAN	W-L PCT GB Manager Team W-L 21-17 .553 Audo Vicente EVE 28-10 18-20 .474 3 Freddie Ocasio EUG 24-13 13-25 .342 8 Mark Johnson VAN 22-15	W-L PCT GB Manager Team W-L PCT 21-17 .553 Audo Vicente EVE 28-10 .737 18-20 .474 3 Freddie Ocasio EUG 24-13 .649 13-25 .342 8 Mark Johnson VAN 22-15 .595	W-L PCT GB Manager Team W-L PCT GB 21-17 .553 Audo Vicente EVE 28-10 .737 18-20 .474 3 Freeddie Ocasio EUG 24-13 .649 3.5 13-25 .342 8 Mark Johnson VAN 22-15 .595 5.5

Second-Half East Division Standings:

seconu-	Hall Eas	L DIVIS	1011 5	tanunigs:	Second-Haif West Division Standings:						
Team	W-L	PCT	GB	Manager	Team	W-L	PCT	GB	Manager		
BOI	24-14	.632		Mark Johnson	VAN	24-15	.615		Clayton McCullough		
SP0	16-22	.421	8	Tim Hulett	EUG	23-16	.590	1	Pat Murphy		
YAK	15-23	.395	9	Audo Vicente	S-K	19-19	.500	4.5	Tom Treblehorn		
TRI	14-24	.368	10	Freddie Ocasio	EVE	18-20	.474	5.5	Rob Mummau		

2013:

First-Half North Division Standings:						First-Hal	lf South	Divisi	on St	andings:
Теа	m V	N-L	PCT	GB	Manager	Team	W-L	PCT	GB	Manager
EVI	Ξ 2	23-15	.605		Rob Mummall	S-K	23-15	.605		Gary Davenpor
VAI	N 2	22-16	.579	1	Clayton McCullough	BOI	21-17	.553	2	Gary Van Tol
SPO) 2	20-18	.526	3	Tim Hulett, Sr.	EUG	13-25	.342	10	Jim Gabella
TRI	1	9-19	.500	4	Drew Saylor	HIL	11-27	.289	12	Audo Vicente

Second-	Half Nor	th Divi	ision	Standings:	Second-I	Half Sou	th Divi	sion	Standings:
Team	W-L	PCT	GB	Manager	Team	W-L	PCT	GB	Manager
EVE	21-17	.553		Rob Mummall	S-K	24-14	.632		Gary Davenpor
SP0	18-20	.474	3	Tim Hulett, Sr.	HIL	23-15	.605	1	Audo Vicente
VAN	17-21	.447	4	Clayton McCullough	BOI	20-18	.526	4	Gary Van Tol
TRI	15-23	.395	6	Drew Saylor	EUG	14-24	.368	10	Jim Gabella

2014:

First-H	alf Nort	h Divis	ion S	tandings:	First-Half South Division Standings:							
Теат	W-L	PCT	GB	Manager	Team	W-L	PCT	GB	Manager			
SP0	25-13	.658		Tim Hulett, Sr.	HIL	22-16	.579		J.R. House			
VAN	25-13	.658		John Schneider	BOI	22-16	.579		Gary Van Tol			
TRI	14-24	.368	11	Drew Saylor	S-K	18-20	.474	4	Gary Davenport			
EVE	11-27	.289	14	Dave Valle	EUG	15-23	.395	7	Robbie Wine			

Second	d-Half Noi	rth Divi	sion	Standings:	Second-Half South Division Standings:							
Team	W-L	PCT	GB	Manager	Team	W-L	PCT	GB	Manager			
VAn	21-17	.553		Rob Schneider	HIL	26-12	.684		J.R. House			
TRI	19-19	.500	2	Drew Saylor	S-K	20-18	.526	6	Gary Davenport			
EVE	17-21	.447	4	Dave Valle	BOI	19-19	.500	7	Gary Van Tol			
SPO	15-23	.395	6	Tim Hulett, Sr.	EUG	15-23	.395	11	Robbie Wine			

Northwest League Standings - Past Decade

Divisional Standings with Playoff Results (2008-2016)

2015:

First-H	alf Nortl	h Divisi	ion S	tandings:	First-Half South Division Standings:						
Team	W-L	PCT	GB	Manager	Team	W-L	PCT	GB	Manager		
TRI	22-16	.579		Anthony Contreras	HIL	22-16	.579		Shelley Duncan		
EVE	22-16	.579		Rob Mummau	S-K	20-18	.526	2	Kyle Haines		
SP0	19-19	.500	3	Tim Hulett, Sr.	EUG	17-21	.447	5	Gary Van Tol		
VAN	16-22	.421	6	Rob Schneider	BOI	14-24	.368	8	Frank Gonzales		
Second-	Half Nor	th Divi	sion	Standings:	Second-I	Half Sou	th Divi	sion	Standings:		
Team	W-L	PCT	GB	Manager	Team	W-L	PCT	GB	Manager		
EVE	20-16	.526		Rob Mummaut	HIL	23-15	.605		Shelley Duncan		
TRI	20-18	.526		Anthony Contreras	EUG	21-17	.553	2	Gary Van Tol		
VAN	18-20	.474	2	Rob Schneider	S-K	19-19	.500	4	Kyle Haines		
SPO	15-23	.395	5	Tim Hulett. Sr.	BOI	16-22	.421	7	Frank Gonzales		

2016:

First-Half North Division Standings:

Team	W-L	PCT	GB	Manager	Теат	W-L	PCT	GB	Manager
SP0	19-19	.500		Tim Hulett, Sr.	EUG	28-10	.737		Jesus Feliciano
TRI	19-19	.500		Brandon Wood	HIL	19-19	.500	9	Shelley Duncan
EVE	18-20	.474	1	Rob Mummau	S-K	17-21	.447	11	Kyle Haines
VAN	16-22	.421	3	John Tamago, Jr.	BOI	16-22	.421	12	Andy Gonzales

First-Half South Division Standings:

Second-Half South Division Standings:

Second-Half North Division Standings:

Team	W-L	PCT	GB	Manager	Team	W-L	PCT	GB	Manager
EVE	27-11	.711		Rob Mummau	EUG	26-12	.684		Jesus Feliciano
TRI	15-23	.395	12	Brandon Wood	HIL	23-14	.622	2.5	Shelley Duncan
VAN	13-23	.361	13	John Tamago, Jr.	BOI	17-21	.447	9	Andy Gonzales
SPO	13-24	.351	13.5	Tim Hulett, Sr.	S-K	15-21	.417	10	Kyle Haines

TEAM STATISTICS

TEAM BATTING	AVG	G	AB	R	RA	H	TB	2B	3B	HR	RBI	SAC	SF	HBP	BB	IBB	SO	SB	CS	GIDP	SLG	OBP	LOB
Salem-Keizer	.267	76	2622	390	451	699	962	109	20	38	341	23	35	50	243	4	678	138	80	36	.367	.336	524
Boise	.265	76	2657	413	429	705	1042	116	16	63	360	16	32	40	270	3	701	95	54	39	.392	.338	554
Everett	.258	76	2659	420	432	687	1080	134	32	65	376	15	22	31	242	2	706	55	24	37	.406	.325	523
Vancouver	.250	76	2610	344	345	653	893	121	22	25	293	21	11	56	265	1	653	83	34	53	.342	.331	598
Eugene	.248	76	2604	335	324	647	930	131	25	34	286	15	23	50	252	3	683	102	41	42	.357	.324	530
Hillsboro	.247	76	2617	404	326	647	943	140	21	38	353	7	29	49	300	2	646	70	33	34	.360	.333	567
Spokane	.247	76	2588	347	363	638	1004	142	16	64	305	13	20	60	197	3	655	37	36	47	.388	.312	499
Tri-City	.240	76	2575	310	293	617	855	117	26	23	255	14	18	38	260	5	731	86	33	47	.332	.316	554

				LEAGU	E TOTALS				
AVG:	.253	H:	5293	RBI:	2569	BB:	2029	CS:	335
G:	608	TB:	7709	SAC:	124	IBB:	23	GIDP:	335
TPA:	23658	2B:	1010	SF:	190	SO:	5453	SLG:	.368
AB:	20932	3B:	178	HBP:	374	SB:	666	OBP:	.327
R:	2963	HR:	350	LOB:	4349				

TEAM PITCHING	W-L	PCT	ERA	G	GS	CG	SHO	GF	sv	IP	Н	AB	TBF	R	ER	HR	SAC	SF	НВ	BB	IBB	so	WP	BK
Tri-City	40-36	.526	3.05	76	76	0	8	76	12	679.1	589	2551	2832	293	230	28	19	23	38	201	0	764	86	7
Eugene	39-37	.513	3.24	76	76	0	3	76	20	695.1	603	2613	2967	324	250	28	16	21	47	270	8	761	105	11
Hillsboro	41-35	.539	3.71	76	76	0	7	76	13	678.2	591	2530	2851	326	280	46	14	22	63	220	3	677	66	8
Vancouver	43-33	.566	3.80	76	76	0	7	76	22	679.0	625	2564	2899	345	287	48	15	28	50	240	1	647	78	12
Spokane	39-37	.513	3.88	76	76	0	3	76	22	678.0	646	2615	2973	363	292	48	15	16	35	290	1	761	69	13
Boise	37-39	.487	4.48	76	76	0	2	76	15	682.2	761	2694	3009	429	340	42	17	29	33	234	4	557	76	15
Everett	36-40	.474	4.58	76	76	0	1	76	21	676.0	746	2701	3050	432	344	57	14	22	56	257	3	664	73	24
Salem-Keizer	29-47	.382	4.99	76	76	1	2	75	14	679.2	732	2664	3077	451	377	53	14	29	52	317	3	622	99	10

LEAGUE TOTALS

W:	304	GS:	608	IP:	5448.2	ER:	2400	BB:	2029
L:	304	CG:	1	H:	5293	HR:	350	IBB:	23
PCT:	.500	SHO:	33	AB:	20932	SH:	124	SO:	5453
ERA:	3.96	GF:	607	TBF:	23658	SF:	190	WP:	652
G:	608	SV:	139	R:	2963	HB:	374	BK:	100

THE STORYTELLER OF CHAMPIONS



Jostens is trusted to capture the stories of more MLB, MiLB, NFL, NBA, NHL, MLS and NASCAR® champions than any other company.



OFFICIAL SPONSOR OF THE NORTHWEST LEAGUE

Contact Joe Mediate to start setting your season's story in stone, joe.mediate@jostens.com • 401-378-4707

A list of the top 5 performers by category

					,	'	'	,	,	,		
	GAMES				AT BATS				SLUGGING PER	CENTA	GE	
*	Kirby, Ryan	SK	75	*	Aparicio, Miguel	SPO	294		* Varsho, Daultor	HIL	.534	
#	Geraldo, Manuel	SK	73		Helder, Eugene	EVE	286		* Boswell, Bret	BOI	.515	
	Pruitt, Reggie	VAN	72	#	Lopez, Justin	TRI	281		* Baldwin, Logan	SK	.473	
	Pena, Onil	EVE	71		Pruitt, Reggie	VAN .	279		Terry, Curtis	SPO	.467	
	2 others tied	at 70.			2 others tied a	t 276.			Pena, Onil	EVE	.465	
	HOME RUN				RBI				RUNS SCO	RED		
		SPO	12	*	Kirby, Ryan	SK	65		* Kirby, Ryan	SK	51	
*	Boswell, Bret	BOI	11	*	Edgeworth, Danny	BOI	47		* Linkous, Stever	BOI	50	
		BOI	11	*	Clemens, Kacy	VAN			Pruitt, Reggie	VAN	49	
	CARLEST SECTION 1	EVE	10		Helder, Eugene	EVE			 * Aparicio, Migue 	SPO	47	
	4 others tied	at 8.		*	Boswell, Bret	BOI	42		2 others tie	d at 46.		
	STOLEN BA	SES			HITS				EXTRA-BASE I	HITS		
*	Linkous, Steven	BOI	37		Helder, Eugene	EVE	87	#	Rosa, Joseph	EVE 2	26	
	Pruitt, Reggie	VAN	28	*	Aparicio, Miguel	SPO	86	*	Varsho, Daulton	HIL 2	26	
	Ziegler, Malique	SK	26	#	Geraldo, Manuel	SK	83		Pena, Onil	EVE 2	25	
#	Johnson, Bryce	SK	25	*	Kirby, Ryan	SK	77		3 others tied	at 24.		
	2 others tied	at 23.		*	Linkous, Steven	BOI	77					
									TRIPLES	3		
	DOUBLES	S			ON-BASE PERCE	ENTAG	SE		Carter, Tre	TRI	11	
	O'Banion, Austin	SPO	17	*	Linkous, Steven	BOI	.409		Bethencourt, Jhor	iny EU	G 6	
	6 others tied	at 16.			McLaughlin, Matt	BOI	.402		Sanchez, Yan	HIL		
	TOTAL BAC			*	Smith, Pavin	HIL	.401	#	Torres, Chris	EVE	E 6	
	TOTAL BAS		440	#	Johnson, Bryce	SK	.400		4 others tie	d at 5.		
	Boswell, Bret	BOI	118 117	*	Baldwin, Logan	SK	.395		STRIKEOU	ITS		
	Helder, Eugene		117					*	Carter, Tre	TRI	95	
*	Kirby, Ryan	SK							Almanzar, Luis	TRI	85	
	Aparicio, Miguel	SPO	116 112					#	Lopez, Justin	TRI	80	
	Pena, Onil	EVE	112						Pruitt, Reggie	VAN	80	
	BASE ON BA	LLS							Pena, Onil	EVE	78	
*	Linkous, Steven	BOI	39	AD	DITIONAL BATTI	NG DE	EPAR	TME	NTAL LEADERS			
*	Clemens, Kacy	VAN	38		CRIFICE HITS A							
*	Araiza, Bryan	HIL	37		CRIFICE FLIES BY PITCH Aust							
*	Kirby, Ryan	SK	35	INT	ENTIONAL BASE	ON B	ALLS	R	yan Kirby, SK, 3			
*	Oheso Norberto	VΔN	3/1		JGHT STEALING					O VANI	10	

GROUNDED INTO DOUBLE PLAY -- Deiferson Barreto, VAN, 10

2017 Pitching Departmental Leaders

A list of the top 5 performers by category

WINS			SAVES					
* Suarez, Michael	EVE	7	Ouellette, William	VAN	13	GAMES FIN		
Torres, Andres	EVE		Aquino, Luis	EUG	8	Ouellette, Willian		
Barlow, Joe	SPC		Bunal, Mike	BOI	7	Aquino, Luis	EUC	
Duran, Jhoan	HIL	6	* Clancy, Matt	EVE	7	Gonzalez, Erbert		16
Grey, Connor	HIL	6	Gonzalez, Erbert	HIL	7	3 others tie	d at 15.	
	(1.00 Text			USCHIT.		COMPLETE	GAMES	3
GAMES			GAMES STAR	TED		Benitez, Julio	SK	1
Bunal, Mike	BOI	25	Torres, Andres	EVE	15	237 others t	ied at ().
Westphal, Ethan	BOI	25	Benitez, Julio	SK	14			
Bouchey, Brayden	VAN	24	Keele, Tyler	HIL	14	STRIKEO	UTS	
Ouellette, William	VAN	24	Marte, Jose	SK	14	* Ragans, Cole	SPC	87
Pascual, Orlando	VAN	24	5 others tied	at 13.		Phillips, Tyler	SPC	78
						Camargo, Jesus	S EUG	73
INNINGS PIT	CHED		WALKS	5		Assad, Javier	EUG	72
Keele, Tyler	HIL	75.0	Santiago, Jose	EVE	36	Keele, Tyler	HIL	72
Torres, Andres	EVE	74.0	* Ragans, Cole	SPO	35			
Phillips, Tyler	SPO	73.0	Marte, Jose	SK	34	SHUTOU		
* Sheckler, Ben	TRI	72.2	Nunez, Juan	VAN	30	238 others t	ied at 0	
Luna, Ryan	BOI	69.1	2 others tie	d at 28		AVG		
HOME RUNS AL	LOWE	D	LOSSE	S		Keele, Tyler	HIL	.229
Aker, Mitchell	HIL	8	Nunez, Juan	VAN	8	Nunez, Juan	VAN	.239
Keele, Tyler	HIL	7	Benitez, Julio	SK	7	Thompson, Tyree	SPO	.245
Lannoo, Peter	SK	7	5 others tie	d at 6.		Woods, Stetson	SK	.246
Thompson, Tyree	SP	7			93	* Sheckler, Ben	TRI	.248
4 others tied	d at 6.							
						WHIP		
ADDITIONAL PITO	CHING	DEPA	RTMENTAL LEADERS			Keele, Tyler	HIL	1.20
WINNING PERCEN	ITAGE	Tyr	ee Thompson, SPO , .833			Phillips, Tyler	SPO	1.22
HITS ALLOWED AT-BATS AGAINST	Julio B	enitez	, SK , 85		3	Sheckler, Ben	TRI	1.22
TOTAL BATTERS F	ACED	And	dres Torres, EVE, 328			Thompson, Tyree	SPO	1.24
RUNS ALLOWED - EARNED RUNS AL			ago, EVE , 51 ose Santiago, EVE , 42			Woods, Stetson	SK	1.24
SACRIFICE HITS A			Ryan Luna, BOI and Grayso	on Huffr	man, VA	N,5		
each SACRIFICE FLIES	ALLOV	VED -	- Jose Santiago, EVE , 6			HOLDS		
HIT BATTERS Ju WILD PITCHES J						6 others tied	at 4.	
			nd Alex Speas, SPO , 5 eac	h				

Miscellaneous Batting/Pitching Achievements

GRAND	SLAM HOME RUN	NS			
DATE	BATTER	TEAM	I (OPPONENT	PITCHER
JUL 2	Cristian Inoa	Spoka	ne	Boise	Austin Moore
JUL 10	Sam Tidaback	Boise		Vancouver	Brayden Bouchey
JUL 12	David Jacob	Vanco	uver	Spokane	Tyler Phillips
JUL 19	Hidekel Gonzalez	Boise		Tri-City	Ben Sheckler
JUL 22	Austin O'Banion	Spoka	ne	Hillsboro	Riley Smith
JUL 30	Michael Cruz	Euger	ne	Hillsboro	Luis Madero
JUL 30	Miguel Aparicio	Spoka	ane	Everett	Michael Rivera
AUG 4	Chris Mattison	Tri-Cit	У	Boise	Garrett Schilling
AUG 5	Manuel Geraldo	Salem	-Keize	er Everett	Andres Torres
AUG 19	Owen Spiwak	Vanco	uver	Spokane	Ismel Lopez
AUG 29	J.B. Moss	Boise		Vancouver	Dany Jimenez
AUG 29	Aaron Stroosma	Evere	tt	Eugene	Erich Uelmen
3-HOME	RUN GAMES FOR	PATT	EDS		
DATE	BATTER	TEAM		AB/OTHER HITS	OPPONENT
DAIL	BATTER	ILAW		ABIOTHERMITE	OFFOREIT
HIT FOR	CYCLE				
DATE	BATTER	TEAM		HITS/AT-BATS	OPPONENT
JUL 5	Yan Sanchez	Hillsbo	oro	4/6	Salem-Keizer
5-HIT G	AMES FOR BATTE	RS			
DATE	BATTER	TEAM		HITS/AT-BATS	OPPONENT
JUL 5	Daulton Varsho	Hillsbo	oro	5/6	Salem-Keizer
JUL 6	Ryan Kirby	Salem	-Keize	r 5/5	Everett
JUL 15	Robbie Podorsky	Tri-Cit	y	6/6	Boise
JUL 18	Pavin Smith	Hillsbo	ого	5/5	Vancouver
AUG 8	Bret Boswell	Boise		5/6	Eugene
AUG 20	Luis Castro	Boise		5/8	Eugene
FIRST O	N CATCHER INTER	REFREI	NCE		
DATE	BATTER			CATCHER	PITCHER
JUN 24	Bryan Araiza	HIL	95-5:39-9:3	Sam Tidaback	Ryan Luna
JUN 25	Daniel Jipping	BOI	HIL	Daulton Varsho	Junior Garcia
JUN 26	Dylan Manwaring	SK	BOI	Sam Tidaback	George Thanopoulos
JUL 3	Daniel Jipping	BOI	SPO	Isaias Quiroz	Reiver Sanmartin
JUL 7	Danny Edgeworth	BOI	VAN	Matt Morgan	Orlando Pascual
JUL 19	Orlando Garcia	SK	SPO	Melvin Novoa	Argenis Rodriguez
JUL 27	Daniel Jipping	BOI	HIL	Daulton Varsho	Riley Smith
AUG 9	Pavin Smith	HIL	SK	Dylan Manwaring	Peter Lannoo
				.50	
AUG 29	Danny Edgeworth	BOI	VAN	Matt Morgan	Juan Nunez

Miscellaneous Batting/Pitching Achievements

Listed Chronologically in Each Category

COMBINATION SHUTOUTS

DATE	TEAM	PITCHERS
JUN 16	Vancouver	Rodriguez, D, 5.0; Higuera, 2.0; Hall, 1.0; Eveld, 1.0; (VS Eugene)
JUN 18	Spokane	Sanmartin, 5.0; Rogers, 2.0; (VS Boise, G2)
JUN 20	Tri-City	McDade, 7.0; Radke, 1.0; Ford, 1.0; (VS Spokane)
JUN 29	Salem-Keizer	Benitez, 5.2; Pino, 2.1; Slatton, 3.0; Black, V, 1.0; (VS Tri-City)
JUL 2	Hillsboro	Duran, J, 5.0; Ginkel, 1.0; Becker, 2.0; Gonzalez, E, 1.0; (VS Everett)
JUL 4	Vancouver (#2)	Dillon, 1.0; Rodriguez, D, 7.0; Hall, 1.0; (VS Spokane)
JUL 10	Tri-City (#2)	Morejon, 6.0; Munoz, 1.0; Smith, 1.0; Guerrero, 1.0; (VS Eugene)
JUL 14	Eugene	Swarmer, 5.0; Thomas, 2.0; Ryan, 1.0; Glowicki, 1.0; (VS Hillsboro)
JUL 14	Tri-City (#3)	Henry, 7.0; Megill, 1.0; Galindo, 1.0; (VS Everett)
JUL 19	Hillsboro (#2)	Keele, 5.0; Peacock, 2.0; Pujols, 2.0; (VS Vancouver)
JUL 21	Hillsboro (#3)	Grey, 7.0; Brill, 2.0; (VS Spokane)
JUL 23	Tri-City (#4)	Morejon, 6.0; Torres, E, 1.0; Megill, 1.0; Erb, 1.0; (VS Eugene)
JUL 25	Vancouver (#3)	Espada, J, 4.0; Sellers, 4.0; Ouellette, 1.0; (VS Tri-City)
JUL 19	Hillsboro (#2)	Keele, 5.0; Peacock, 2.0; Pujols, 2.0; (VS Vancouver)
JUL 21	Hillsboro (#3)	Grey, 7.0; Brill, 2.0; (VS Spokane)
JUL 23	Tri-City (#4)	Morejon, 6.0; Torres, E, 1.0; Megill, 1.0; Erb, 1.0; (VS Eugene)
JUL 25	Vancouver (#3)	Espada, J, 4.0; Sellers, 4.0; Ouellette, 1.0; (VS Tri-City)
JUL 26	Tri-City (#5)	Henry, 5.0; Erb, 3.0; Megill, 1.0; (VS Vancouver)
JUL 28	Spokane (#2)	Bueno, 4.1; Barlow, 4.2; (VS Everett)
AUG 5	Hillsboro (#4)	Shaffer, 2.0; McCanna, 5.1; Brill, 0.2; Gonzalez, E, 1.0; (VS Vancouver)
AUG 6	Boise	Kennedy, 5.0; Lepore, 1.0; Cedotal, 0.2; Bunal, 2.1; (VS Tri-City)
AUG 8	Everett	Bell, 4.0; Suarez, M, 4.0; Kuzminsky, 1.0; (VS Spokane)
AUG 8	Tri-City (#6)	Sheckler, 5.2; Radke, 1.1; Munoz, 1.0; Schlichtholz, 1.0; (VS Vancouver)
AUG 10	Vancouver (#4)	Dillon, 2.0 ; Logue, 3.0 ; Hall, 1.0 ; Huffman, 2.0 ; Ouellette, 1.0 ; (VS Tri-City)
AUG 17	Hillsboro (#5)	Duran, J, 7.0 ; Castillo, L, 1.0 ; Williams, 1.0 ; (VS Eugene)
AUG 18	Tri-City (#7)	Cosgrove, 5.0 ; Zimmerman, 2.0 ; Munoz, 1.0 ; Megill, 1.0 ; (VS Everett)
AUG 19	Salem-Keizer (#2)	Woods, Stet, 3.0 ; De La Rosa, 2.0 ; Phillips, 3.0 ; Russell, 1.0 ; (VS Hillsboro)
AUG 20	Hillsboro (#6)	Shaffer, 3.0; McCanna, 6.0; (VS Salem-Keizer)
AUG 21	Eugene (#2)	Clark, 5.0 ; Lacy, 4.0 ; (VS Boise)
AUG 21	Spokane (#3)	Thompson, 5.2; Barlow, 2.1; Kuzia, 1.0; (VS Tri-City)

Misellaneous Batting/Pitching Achievements

Combine Shutouts Continued...

AUG 25	Tri-City (#8)	Margevicius, 5.0 ; Ashbeck, 2.0 ; Zimmerman, 0.1 ; Radke, 0.2 ; Megill, 1.0 ; (VS Spokane)
AUG 30	Eugene (#3)	Camargo, 5.0 ; Hecht, 2.0 ; Steffens, 2.0 ; (VS Everett)
AUG 30	Hillsboro (#7)	Shaffer, 2.0; McCanna, 5.0; Peacock, 1.0; Brill, 1.0; (VS Tri-City)
SEP 1	Vancouver (#5)	Rodning, 5.0; Jimenez, D, 2.0; Reyes, 1.0; Ouellette, 1.0; (VS Tri-City)
SEP 2	Vancouver (#6)	Dillon, 1.0; Logue, 1.0; Espada, J, 6.0; Pascual, 1.0; (VS Tri-City)
SEP 3	Boise (#2)	Byrd, 5.0; Westphal, 2.0; Gesell, 1.0; Ceja, 1.0; (VS Hillsboro)
SEP 3	Vancouver (#7)	Laws, 1.0; Nunez, J, 1.0; Sellers, 1.0; Aleton, 2.0; Huffman, 1.0; Bouchey, 1.0; DiBenedetto 2.0; (VS Tri-City)

(MINIMUM 2.7 PA/LEAGUE GAMES)

Leading Batting Qualifiers

KEY: * - lefthanded hitter/pitcher, # - switch hitter

_		Leading L	ассі	''5	4	ua	'''	10	13														
		PLAYER	TEAM	AVG	G	AB	R	Н	2B	3B	HR	RBI	ВВ	IBB	so	SB	CS	OBP	SLG	OPS	SF	SAC	HBF
	*	Baldwin, Logan	SK	.342	50	184	38	63	11	2	3	25	13	0	42	17	10	.395	.473	.868	3	2	5
	#	Johnson, Bryce	SK	.329	57	222	41	73	5	2	0	16	17	0	52	25	10	.400	.369	.769	1	0	10
	*	Smith, Pavin	HIL	.318	51	195	34	62	15	2	0	27	27	0	24	2	1	.401	.415	.816	0	0	0
		Adams, Johnny	EVE	.316	52	209	39	66	12	0	5	37	17	0	44	4	3	.374	.445	.819	4	0	5
	*	Varsho, Daulton	HIL	.311	50	193	36	60	16	3	7	39	17	0	30	7	2	.368	.534	.902	1	0	1
	*	Linkous, Steven	BOI	.308	63	250	50	77	5	1	1	24	39	2	54	37	16	.409	.348	.757	2	4	5
		Adams, Riley	VAN	.305	52	203	26	62	16	1	3	35	18	0	50	1	1	.374	.438	.813	1	0	5
		McLaughlin, Matt	BOI	.305	51	200	36	61	13	0	1	20	31	0	43	7	4	.402	.385	.787	5	3	5
		Helder, Eugene	EVE	.304	70	286	44	87	14	5	2	43	19	0	44	7	3	.346	.409	.755	5	2	2
	*	Edgeworth, Danny	BOI	.303	61	234	32	71	14	0	3	47	21	0	56	6	1	.363	.402	.765	9	0	6
	#	Geraldo, Manuel	SK	.301	73	276	38	83	8	1	3	40	12	0	77	23	12	.338	.370	.707	3	3	5
		Andrade, Greifer	EVE	.295	55	207	28	61	11	0	5	35	5	0	57	0	0	.304	.420	.724	5	2	0
	*	Boswell, Bret	BOI	.293	54	229	46	67	8	5	11	42	15	0	55	3	3	.339	.515	.854	2	1	2
	*	Aparicio, Miguel	SPO	.293	70	294	47	86	12	3	4	33	16	0	39	2	8	.333	.395	.728	0	5	2
		Duzenack, Camden	HIL	.288	58	222	43	64	16	1	3	34	18	0	31	8	4	.353	.410	.763	7	0	8
		Polanco, Gustavo	EUG	.281	64	260	26	73	12	3	2	32	10	0	76	2	1	.315	.373	.688	2	0	4
		Vicuna, Kevin	VAN	.280	46	189	34	53	3	1	0	17	11	0	36	14	7	.333	.307	.640	2	2	5
	*	Kirby, Ryan	SK	.279	75	276	51	77	16	0	8	65	35	3	58	10	5	.361	.424	.785	8	0	5
	#	Davis, Zach	EUG	.275	56	193	31	53	7	2	2	12	24	0	56	23	5	.374	.363	.737	2	2	8
	*	Clemens, Kacy	VAN	.274	62	230	32	63	14	3	4	45	38	0	52	4	0	.379	.413	.792	0	0	1
		Bethencourt, Jhonny	EUG	.272	63	228	44	62	12	6	1	21	31	1	50	17	6	.357	.390	.748	3	0	1
		Pena, Onil	EVE	.270	71	241	42	65	13	2	10	31	33	1	78	5	0	.369	.465	.834	0	0	5
		Garcia, Orlando	SK	.268	54	190	33	51	10	0	6	33	26	0	46	1	4	.366	.416	.781	5	3	6
		Asuncion, Luis	TRI	.267	66	255	36	68	14	3	4	29	17	2	66	6	1	.319	.392	.711	1	0	3
		Ratliff, Tyler	SPO	.264	49	197	27	52	13	0	6	25	17	0	44	2	1	.330	.421	.752	1	0	3
		Filiere, Austin	EUG	.261	49	176	22	46	14	0	6	25	32	1	56	1	2	.392	.443	.835	2	0	7
		Terry, Curtis	SPO	.258	61	229	26	59	12	0	12	30	7	0	60	3	0	.303	.467	.771	0	0	8
	*	Obeso, Norberto	VAN	.252	62	210	24	53	8	1	2	23	34	0	38	3	2	.364	.329	.693	0	3	3
	*	Lundquist, Brock	VAN	.251	51	183	28	46	13	2	2	19	26	0	39	6	4	.364	.377	.741	1	0	7
		O'Banion, Austin	SPO	.250	54	188	23	47	17	1	5	24	13	0	73	0	4	.338	.431	.769	4	0	14
		Anderson, Cole	BOI	.249	59	209	26	52	6	3	0	14	22	0	66	9	10	.329	.306	.635	2	1	4
	#	Lopez, Justin	TRI	.246	66	281	25	69	16	0	2	22	17	0	80	1	2	.291	.324	.615	2	1	2
		Ziegler, Malique	SK	.240	64	254	46	61	9	5	5	24	28	1	66	26	9	.329	.374	.703	3	4	7
	#	Torres, Chris	EVE	.238	48	193	44	46	8	6	6	22	25	0	64	13	3	.324	.435	.759	1	1	0
		Narea, Rafael	EUG	.237	57	207	27	49	7	0	0	11	26	0	42	6	11	.328	.271	.598	0	6	2
		Jipping, Daniel	BOI	.233	51	193	33	45	4	2	11	31	21	1	65	5	1	.326	.446	.771	1	0	6
	#	Enright, Kole	SPO	.233	67	232	29	54	8	2	3	20	24	0	55	4	2	.314	.323	.637	1	3	4
	*	Carter, Tre	TRI	.230	68	261	25	60	6	11	3	32	27	1	95	16	2	.303	.372	.675	1	1	1
		Almanzar, Luis	TRI	.230	67	261	36	60	10	1	2	21	25	1	85	10	5	.299	.299	.597	1	0	1
		Melean, Kelvin	TRI	.229	59	231	26	53	5	1	0	17	26	0	47	3	4	.311	.260	.570	4	1	3
		Pruitt, Reggie	VAN	.229	72	279	49	64	9	2	2	13	23	0	80	28	8	.297	.297	.595	0	4	4
		Amaya, Miguel	EUG	.228	58	228	21	52	14	1	3	26	11	0	49	1	0	.266	.338	.604	3	0	2
		Ellis, Drew	HIL	.227	48	181	35	41	8	0	8	23	24	0	45	3	1	.327	.403	.730	0	0	3
		Inoa, Cristian	SPO	.213	60	207	21	44	10	1	4	31	13	0	48	2	1	.263	.329	.592	5	2	3
1	#	Lizardo, Bryan	VAN	.212	54	203	17	43	6	2	1	16	17	0	65	2	1	.276	.276	.552	0	1	1
3	*	Araiza, Bryan	HIL	.212	62	241	31	51	10	3	2	29	37	1	71	9	4	.317	.303	.620	4	1	2
		Venturino, Joe	EVE	.212	57	208	28	44	8	1	1	24	8	0	31	3	2	.257	.274	.531	1	2	5
		Gonzalez, Jose	EUG	.203	54	192	17	39	8	5	0	17	13	0	51	5	3	.256	.297	.553	1	2	1
	ĺ	Holmes, Tramayne	HIL	.193	52	181	32	35	5	0	3	23	21	0	64	12	5	.307	.271	.577	1	1	9

Leading Pitching Qualifiers

(MINIMUM 0.8 IP/LEAGUE GAMES)

PITCHER	TEAM	W	L	ERA	G	GS	CG	SHO	SV	IP	Н	R	ER	HR	HBP	BB	so	BK	WP	GIDP	WHIP	AVG	AB	SF	GF	HLD
* Sheckler, Ben	TRI	3	3	2.60	13	12	0	0	0	72.2	70	32	21	2	3	19	60	0	4	1	1.22	.248	282	0	0	0
Thompson, Tyree	SPO	5	1	3.15	13	13	0	0	0	68.2	63	25	24	7	5	22	44	1	3	5	1.24	.245	257	0	0	0
Woods, Stetson	SK	3	2	3.36	14	12	0	0	0	64.1	59	29	24	4	8	21	48	0	4	5	1.24	.246	240	0	0	0
Phillips, Tyler	SPO	4	2	3.45	13	13	0	0	0	73.0	78	33	28	6	1	11	78	0	6	2	1.22	.265	294	1	0	0
Torres, Andres	EVE	7	2	3.65	15	15	0	0	0	74.0	82	36	30	6	9	22	64	5	2	4	1.41	.278	295	1	0	0
Assad, Javier	EUG	5	6	4.23	13	13	0	0	0	66.0	69	34	31	2	1	21	72	1	7	4	1.36	.275	251	4	0	0
Benitez, Julio	SK	1	7	4.30	14	14	1	0	0	69.0	85	44	33	4	6	12	35	2	3	3	1.41	.301	282	4	0	0
Keele, Tyler	HIL	5	5	4.32	15	14	0	0	0	75.0	63	44	36	7	8	27	72	1	6	6	1.20	.229	275	5	0	0
Luna, Ryan	BOI	4	4	4.41	13	10	0	0	0	69.1	82	46	34	4	3	18	50	3	9	7	1.44	.294	279	3	1	1
Nunez, Juan	VAN	2	8	5.05	14	12	0	0	0	62.1	57	45	35	4	11	30	53	3	12	5	1.40	.239	238	5	0	0
Santiago, Jose	EVE	3	6	5.82	15	8	0	0	0	65.0	66	51	42	6	6	36	50	1	11	3	1.57	.263	251	6	1	0
* Valek, John	BOI	3	6	5.84	16	10	0	0	0	61.2	83	45	40	3	1	21	32	1	7	3	1.69	.333	249	5	2	1

KEY: * - lefthanded hitter/pitcher, # - switch hitter

League Attendance - since 2008

TEAM	2008	2009	2010	2011	2012	2013	2014	2015	2016	2017
Boise	109,082	103,783	105,671	98,860	91,167	91,324	87,519	109,945	114,476	121,455
Eugene	130,069	125,475	107,561	114,690	115,569	112,028	108,067	120,931	121,587	125,297
Everett	95,294	89,929	90,079	96,345	95,929	92,489	92,642	100,613	104,162	110,161
Hillsboro/Yak	72,207	72,881	70,695	66,545	61,895	135,167	138,732	143,412	131,851	128,416
Salem-Keizer	112,425	106,590	96,219	105,973	101,785	98,024	95,083	85,851	80,469	81,011
Spokane	188,982	174,941	175,287	183,458	179,880	187,371	193,865	188,956	187,848	196,653
Tri-City	82,021	84,198	84,921	85,953	86,095	83,987	85,679	96,022	86,886	86,461
Vancouver	129,073	149,297	154,592	162,162	164,461	184,042	180,187	215,535	222,363	239,527
TOTALS	919,153	907,094	885,025	913,986	896,781	984,432	981,774	1,051,265	1,049,642	1,088,981

Batters and Pitchers of the Week

THE-WEEK	PITCHERS-OF-THE-WEEK
Malique Ziegler, SK	Breiling Eusebio, BOI
Curtis Terry, SPO	Connor Grey, HIL
Ryan Kirby, SK	Manuel Rodriguez, EUG
Sean Bouchard, BOI	Andres Torres, EVE
David Banuelos, EVE	Emmanuel Ramirez, TRI
Michael Cruz, EUG	Riley Smith, HIL
Orlando Garcia, SK	Kevin McCanna, HIL
Bret Boswell, BOI	Kevin McCanna, HIL
Danny Edgeworth, BOI	Jhoan Duran, HIL
Daulton Varsho, HIL	Javier Assad, EUG
Jared Young, EUG	Jose Espada, VAN
	Malique Ziegler, SK Curtis Terry, SPO Ryan Kirby, SK Sean Bouchard, BOI David Banuelos, EVE Michael Cruz, EUG Orlando Garcia, SK Bret Boswell, BOI Danny Edgeworth, BOI Daulton Varsho, HIL

Leading Catchers

(Minimum Fielding: # of games played by a catcher must equal or be greater than 0.5*league games)

CATCHER	CLUB	CS	SB	ATT	PCT
Washington, Jalen	Tri-City	23	31	54	.426
Amaya, Miguel	Eugene	29	41	70	.414

CAUGHT STEALING/STOLEN BASES AGAINST EFFICIENCY

CLUB	CS	SB	ATT	PCT
Tri-City Dust Devils	52	V80	132	.394
Boise Hawks	48	87	135	.356
Vancouver Canadians	38	72	110	.345
Salem-Keizer Volcanoes	47	91	138	.341
Everett AquaSox	38	74	112	.339
Eugene Emeralds	43	92	135	.319
Hillsboro Hops	29	67	96	.302
Spokane Indians	40	103	143	.280
TOTALS	335	666	1001	.335

Additional Fielding Leaders

FIRST BASE

MOST GAMES -- Ryan Kirby, Salem-Keizer, 70
MOST TOTAL CHANCES -- Ryan Kirby, Salem-Keizer, 604
MOST PUTOUTS -- Ryan Kirby, Salem-Keizer, 566
MOST ASSISTS -- Onil Pena, Everett, 35
MOST ERRORS -- (TIE) Curtis Terry, Spokane and Onil Pena, Everett, 11 each
MOST DOUBLE PLAYS -- Ryan Kirby, Salem-Keizer, 43

SECOND BASE

MOST GAMES -- Bret Boswell, Boise, 53 MOST TOTAL CHANCES -- Bret Boswell, Boise, 273 MOST PUTOUTS -- Bret Boswell, Boise, 104 MOST ASSISTS -- Bret Boswell, Boise, 159 MOST ERRORS -- Joseph Rosa, Everett, 12 MOST DOUBLE PLAYS -- Bret Boswell, Boise, 33

THIRD BASE

MOST GAMES -- Danny Edgeworth, Boise, 50
MOST TOTAL CHANCES -- Danny Edgeworth, Boise, 131
MOST PUTOUTS -- Eugene Helder, Everett, 50
MOST ASSISTS -- Danny Edgeworth, Boise, 88
MOST ERRORS -- Austin Filiere, Eugene, 14
MOST DOUBLE PLAYS -- Eugene Helder, Everett, 11

SHORTSTOP

MOST GAMES -- Manuel Geraldo, Salem-Keizer, 70
MOST TOTAL CHANCES -- Manuel Geraldo, Salem-Keizer, 293
MOST PUTOUTS -- Manuel Geraldo, Salem-Keizer, 97
MOST ASSISTS -- Manuel Geraldo, Salem-Keizer, 183
MOST ERRORS -- (TIE) Chris Torres, Everett and Matt McLaughlin, Boise, 19 each MOST DOUBLE PLAYS -- Matt McLaughlin, Boise, 33

OUTFIELD

MOST GAMES -- Reggie Pruitt, Vancouver, 72
MOST TOTAL CHANCES -- Malique Ziegler, Salem-Keizer, 170
MOST PUTOUTS -- Malique Ziegler, Salem-Keizer, 160
MOST ASSISTS -- Greifer Andrade, Everett, 10
MOST ERRORS -- Reggie Pruitt, Vancouver, 8
MOST DOUBLE PLAYS -- (TIE) Chris Singleton, Eugene and Malique Ziegler, Salem-Keizer, 3 each

CATCHER

MOST GAMES -- Miguel Amaya, Eugene, 43
MOST TOTAL CHANCES -- Miguel Amaya, Eugene, 459
MOST PUTOUTS -- Miguel Amaya, Eugene, 399
MOST ASSISTS -- Miguel Amaya, Eugene, 54
MOST ERRORS -- Hidekel Gonzalez, Boise, 8
MOST DOUBLE PLAYS -- Miguel Amaya, Eugene, 6
MOST PASSED BALLS -- Rob Calabrese, Salem-Keizer, 14
PITCHER

MOST GAMES -- (TIE) Ethan Westphal, Boise and Mike Bunal, Boise, 25 each MOST TOTAL CHANCES -- Ryan Luna, Boise, 17 MOST PUTOUTS -- Tyler Keele, Hillsboro, 7 MOST ASSISTS -- John Valek, Boise, 11 MOST ERRORS -- (TIE) Alejandro De La Rosa, Salem-Keizer and Alex Speas, Spokane and Andres MOST DOUBLE PLAYS -- (TIE) Enrique De Los Rios, Eugene and Matt Peacock, Hillsboro, 2 each

Class AAA International	Teams	Class A, SI New York-	nort Season	Teams 14
Pacific Coast	• •			
	16	Northwest	_	8
Mexican	16			
		Rookie		
Class AA		Appalachi	an	10
Eastern	12	Pioneer		8
Southern	10	Arizona		13
Texas	8	Gulf Coast		16
		Dominicar	1	36
Class A		Venezuela	n	5
California	10	Mexican A	cademy	16
Carolina	8			
Florida State	12	Total	20 Leagues, 252	Teams
Midwest	16			
South Atlantic	14			

2018 Umpiring Crews

Ray Patchen & Nick McFarland

Nolan Early & Emma Charlesworth-Seiler

Andrew Clark & Jeff Hamann

Thomas Burrell & AJ Choc

as of 5/15/18

League Executive of the Year
Larry MacPhail Promotional Trophy
Rawlings Woman Executive of the Year
John H. Johnson President's Trophy
Bob Richmond Award
John Henry Moss Community Service
NWL Woman Executive of the Year
Charles K. Murphy Patriot Award

Chris Duff, Spokane
Eugene Emeralds
Laura McMurray, Hillsboro
Vancouver Canadians
Dave Elmore, Eugene
Spokane Indians
Laura McMurray, Hillsboro
Jerry Howard, Salem-Keizer

DID YOU KNOW?

A look back at those who helped mold the Northwest League


Former Northwest League Umpire-In-Chief Bob Albrecht, now 84 years old, once handled 80 NWL games in 70 days. The native of Illinois will be inducted into the Vallejo Sports Hall of Fame this summer after a lengthy career behind the mask. Why Vallejo, California's Hall of Fame when he's originally from the Midwest? A 39-year career in education at the high school level helped pay the bills while Albrecht pursued his dreams as an umpire.



History & Function of Minor League Baseball

The National Association of Professional Baseball Leagues, now known as Minor League Baseball, was formed on September 5, 1901 from a meeting of Minor League executives at the Leland Hotel in Chicago. The President of the Eastern League, Patrick T. Powers, was elected as the first President of the NAPBL. Fourteen leagues and 96 clubs were members during the first season in 1902. The first NA office was established in Auburn, N.Y., under President Powers and successfully run by Secretary-Treasurer John H. Farrell. By the time Powers left office in 1909, there were 35 leagues and 246 clubs. In 1910, Michael Sexton became President. In his first few years, wars between the Major Leagues and the outlaw Federal League hurt the Minors. The Federal League raided top Minor League teams, as well as National and American League teams, for players and territory. Sexton led a fight at the


1914 Winter Meetings to fight off a bid from radicals for the Minor Leagues to desert the Major Leagues and back the Federal League. For 22 years, Sexton presided over the Minor Leagues, leaving at the height of the Depression in 1932. But during his time, peace was restored and the Minor Leagues began to flourish. Trautman moved the office to Columbus, Ohio, as he began a 16-year reign as President. The year 1949 saw 59 leagues and 448 clubs, both all-time highs, attract 39,640,443 fans, a record that stood for 54 years. However, the advent of television and, in Trautman's last two years, Major League expansion, would begin to cut into attendance. There were 20 leagues and 132 clubs in 1964 and attendance was only 10



million. By the time Piton left office in 1971, membership was back to 155 clubs.

With the election of Henry I. Peters as President in December 1971, the NA was headed for another move. In September 1973, the office found its fourth home on Fourth Street South in St. Petersburg, Fla. Peters left in 1975 to become General Manager of the Baltimore Orioles. Robert R. "Bobby" Bragan became President in January 1976, and by 1978 there were 158 clubs. Mike Moore, who had been Chief Administrative Officer of the NA, was elected President during the 1991 Baseball Winter Meetings. One of his first moves after taking over in January 1992, was to convene a constitutional convention that would rewrite the National Association Agreement, the by-laws that spell out the relationship between the NA and its member leagues. It was an agreement that had not materially changed in nearly a century of existence.

The NA had phenomenal growth under the leadership of Moore, who retired in December 2007, after 16 years as President. In 1991, prior to becoming President, he established an agency agreement partnership between the Professional Baseball Promotion Corporation, a NAPBL subsidiary, and Major League Baseball Properties to authorize licensed merchandise on an international basis. From a humble beginning in the early 1990s, merchandise sales have averaged about \$45-million since 2000. The Promo Corp. branched out into national marketing in 1993, providing a central office that allows national sponsors to work with any number of Minor League teams on a local level or in any combination up to a national program.



million in sponsorships to member clubs, since its inception. There were several major accomplishments for the 1998 season, including the realignment of Triple-A baseball from three leagues into two and establishing the Triple-A World Series, which was played in Las Vegas (1998-2000). The Triple-A championship series resumed, in a one-game format played in Oklahoma City, in 2006. Another subsidiary, Professional Baseball Umpire Corp., was formed to operate and maintain the umpire program for the 16 domestic leagues, under terms of

This, too, has had great success, starting

the historic 10-year Professional Baseball Agreement that was negotiated with Major League Baseball. Minor League Baseball celebrated its centennial season in 2001 by attracting 38,808,339 fans, its third highest total in history at the time.

Minor League Baseball has been a continuing success story at the box office. The 2008 regular season attendance total of 43,263,740, established a new all-time record for the fifth straight year. Total regular season attendance has increased in 24 of the last 29 seasons and has surpassed 33-million for 16 straight years, a level not attained since the late 1940s when membership consisted of more than 50 leagues and more than 400 teams. In 2009, there were 15 leagues with 176 teams that charged admission. Another important function of the

National Association office is the running of Baseball's annual Winter Meetings, the convention of professional baseball, in conjunction with the Commissioner's Office. At the Winter Meetings, the Promo Corp. conducts the annual Baseball Trade Show, where merchandisers and manufacturers display the goods that will fill stadium novelty stands and souvenir shops in the year ahead, and conducts business seminars for member teams. The Promo Corp. also runs Professional Baseball Employment Opportunities (PBEO), which assists candidates seeking jobs in pro baseball. Pat O'Conner took over as Minor League Baseball's 11th President in January 2008. He was elected to a four-year term, after serving as Chief Operating Offi-



cer, Moore's top aide, for 15 years. Highlights of O'Conner's first two years in office include the realignment of two Class A leagues; the organization-wide bundling of internet rights; satellite operations and training centers at the historic Dodgertown complex in Vero Beach, Fla., and at the historic Durham Athletic Park in Durham, N.C.; expanded member input through revised organizational committee structure; a first-ever Diversity Initiative; a "Green Team" initiative to make Minor League Baseball teams and stadiums more eco-friendly and cost effective; and the location of new office space comprised of three buildings, totaling 14,000 square feet, on 16th Street North in St. Petersburg, Fla.

With files from milb.com

Championship Teams of NWL Predecessors

A list of the top 5 performers by category

Pacific	Northwest League	Winning Pct.	Weste	rn Intern'l League	Winning Pct.
1901	Portland	.675	1937	Wenatchee	.603
1902	Butte	.608		Tacoma won WIL C	hampionship
Pacific	National League		1938	Yakima	.583
1903	Butte	.578		Bellingham won Wl	L Championship
1904	Boise	.625	1939	Wenatchee	.601
Northw	restern League			Tacoma won WIL C	hampionship
1905	Vancouver (1st half	.586	1940	Spokane	.587
	Everett (2nd half)	.667		Tacoma won WIL C	hampionship
	Everett won league	championship	1941	Spokane	.669
1906	Tacoma	.600	1942	Vancouver	.594
1907	Aberdeen	.625		WIL did not operat	e from 1943-45
1908	Vancouver	.578	1946	Wenatchee	.633
1909	Seattle	.653	1947	Vancouver	.566
1910	Spokane	.596	1948	Spokane	.614
1911	Vancouver	.628	1949	Yakima	.660
1912	Seattle	.600		Vancouver won WIL	. Championship
1913	Vancouver	.600	1950	Yakima	.613
1914	Vancouver	.632	1951	Spokane	.655
1915	Seattle	.564	1952	Victoria	.631
1916	Spokane	.622	1953	Salem (1st half)	.635
1917	Great Falls	.592		Spokane (2nd half)	
1918	Seattle	.588		Spokane won WIL	, ,
Pacific	Coast International L	eague.	1954	Vancouver (1st half	
1919	Seattle	.590		Lewiston (2nd half	•
1920	Victoria (1st half)	.600		Vancouver won WIL	. Championship
	Yakima (2nd half)	.710			
1921	Yakima	.660			
1922	Calgary	.600			
League	disbanded on June 18	3, 1923			

2018 League Schedule

A complete series-by-series breakdown of all scheduled games

Boise Haw	ks	Eugene Emeralds		Everett AquaSox		The state of the s	Hillsboro Hops	
June 15-19 June 20-2 June 23-2 June 26-2 June 29-Ju July 4-6 July 7-9 July 11-15 July 16-18 July 19-23	2 Salem-Keizer 5 @Eugene 8 Hillsboro	June 15-19 June 20-22 June 23-25 June 26-28 June 29 July 1 July 2-3 July 4-6 July 7-9 July 11-15 July 16-18	Vancouver @Hillsboro Boise @Salem-Keizer Everett Everett x2 Everett @Bosie Hillsboro @Spokane Salem-Keizer	June 15-19 June 20-22 June 23-25 June 26-28 June 29 July 1 July 2-3 July 4-6 July 7-9 July 11-15 July 16-18	Hillsboro @Vancouver Tri-City @Spokane @Eugene @Eugene x2 @Eugene Vancouver @Tri-City Salem-Keizer Spokane	End of 1	June 15-19 June 20-22 June 23-25 June 26-28 June 29-July 3 July 4-6 July 7-9 July 11-15 July 16-18 July 19-23	@Everett Eugene Salem-Keizer @Boise Spokane @Salem-Keizer @Eugene Tri-City Boise @Vancouver
End of 1st Half		July 19-23	@Tri-City	July 19-23	@Boise	End of 1	st Haif	
July 24-26 July 27-31 August 1- All-Star Game August August 14 August 17 August 20 August 20 Septembe	Tri-City Everett Trin Grand Junction, CO The Spokane The Salem-Keizer The Wellem-Keizer The Wellem-Keizer The Wancouver The Salem-Keizer The Wancouver The Salem-Keizer The Wancouver The Salem-Keizer	End of 1st Half July 24-26 July 27-31 August 1-5 All-Star Game August 7 in 0 August 9-13 August 14-16 August 17-19 August 20-22 August 23-27 August 29-31 September 1-3	Salem-Keizer @Vancouver Spokane Grand Junction, CO @Everett Hillsboro Boise @Hillsboro Tri-City @Salem-Keizer @Boise	July 24-26 July 27-31 Game August 7 in 0 August 9-13 August 14-16 August 17-19 August 20-22 August 23-37 August 29-31 September 1-3	Vancouver @Salem-Keizer Grand Junction, CO Eugene @Spokane @Tri-City Spokane @Hillsboro @Vancouver Tri-City	All-Star (July 24-26 July 27-31 Game August 7 in G August 9-13 August 14-16 August 17-19 August 20-22 August 23-27 August 29-31 September 1-3	Boise @Spokane rand Junction, CO @Tri-City @Eugene @Salem-Keizer Eugene Everett @Bosie Salem-Keizer

2018 League Schedule

A complete series-by-series breakdown of all scheduled games

POLEANDES	Salem-Keizer Vo	lcanoes	Spokane Inc	dians		*Just Jevila	Tri-City Dust De	vils	©	Vancouver Cana	dians
	June 15-19	Tri-City	June 15-19	1	Boise	•	June 15-19	@Salem-Keizer		June 15-19	@Eugene
	June 20-22	@Boise	June 20-2	2	@Tri-City		June 20-22	Spokane		June 20-22	Everett
	June 23-25	@Hillsboro	June 23-2	5	Vancouver		June 23-25	@Everett		June 23-25	@Spokane
	June 26-28	Eugene	June 26-2		Everett		June 26-28	@Vancouver		June 26-28	Tri-City
	June 29-July 3	@Vancouver	June 29-Jı	ıly 3	@Hillsboro		June 29-July 3	Boise		June 29-July 3	Salem-Keizer
	July 4-6	Hillsboro	July 4-6		Tri-City		July 4-6	@Spokane		July 4-6	@Everett
	July 7-9	Boise	July 7-9		@Vancouver		July 7-9	Everett		July 7-9	Spokane
	July 11-15	@Everett	July 11-15		Eugene		July 11-15	@Hillsboro		July 11-15	@Boise
	July 16-18	@Eugene	July 16-18		@Everett		July 16-18	Vancouver		July 16-18	@Tri-City
	July 19-23	Spokane	July 19-23		@Salem-Keizer		July 19-23	Eugene		July 19-23	Hillsboro
End of	1st Half		End of 1st Half			End of 1	st Half		End of 1	st Half	
	July 24-26	@Eugene	July 24-26	i	Tri-City		July 24-26	@Spokane		July 24-26	@Everett
	July 27-31	Everett	July 27-31		Hillsboro		July 27-31	@Boise		July 27-31	Eugene
All-Star	Game August 7 in C	rand Junction, CO	August 1-		@Eugene		August 1-5	Salem-Keizer		August 1-5	@Hillsboro
	August 1-5	@Tri-City	All-Star Game Augus			All-Star	Game August 7 in C		All-Star	Game August 7 in G	
	August 9-13	Vancouver	August 9-		@Boise		August 9-13	Hillsboro		August 9-13	@Salem-Keizer
	August 14-16	@Boise	August 14		Everett		August 14-16	@Vancouver		August 14-16	Tri-City
	August 17-19	Hillsboro	August 17		@Vancouver		August 17-19	Everett		August 17-19	Spokane
	August 20-22	Boise	August 20		@Everett		August 20-22	Vancouver		August 20-22	@Tri-City
	August 23-27	@Spokane	August 23		Salem-Keizer		August 23-27	@Eugene		August 23-27	Boise
	August 28-31	Eugene	August 29		@Tri-City		August 29-31	Spokane		August 29-31	Everett
	September 1-3	@Hillsboro	Septembe	er 1-3	Vancouver		September 1-3	@Everett		September 1-3	@Spokane



Record Book

INDEX

Performance Records		_49-63
Individual Batting		
Individual Pitching		
Individual Fielding	57-63	
Individual Service	63	
General Team Records		_64-65
Team Batting		_66-68
Team Pitching		69-71
Team Fielding		71
Yearly Leaders		72-83
Batting Average	72	
Home Runs	73	
Runs Batted In	74	
Stolen Bases	75	
Slugging Average	76	
On-Base Percentage		
Pitching: Lowest Earned Run Average		
Pitching: Games Won	79	
Pitching: Saves	80	
Pitching: Strikeouts	81	
Manager of the Year	82	
Most Valuable Player	83	
NWL Championship Team		_83
Yearly Standings		_84-108
Composite League Standings		_110
Affiliations		_110-111
Team Nicknames		_112
All-Star Teams		_113-121
50th Anniversary Team		122



From Scranton/Wilkes-Barre to Rancho Cucamonga, from Pensacola to Hillsboro...



... MiLB.com is your source for Minor League Baseball° scores, stats, video and news in every corner of the country.

Available on your computer, tablet or mobile device!

All Minor League Baseball trademarks and copyrights are used with permission. All Rights Reserved.

Individual Batting Records

Highest Batting Average, Season

403 Ronald McNeeley, Boise, 1976

Lowest Batting Average by Leader, Season

.304 Mark Simmons, Boise, 1993

Highest Slugging Average, Short Season

0.687 Willie Darkis, Central Oregon, 1980

Lowest Slugging Average, Short Season

0.494 Reggie Thomas, Portland, 1973

Highest On-Base Average, Short Season

D.556 Bob Beall, Walla Walla, 1970

Lowest On-Base Average, Short Season

0.409 Steven Linkous, Boise, 2017

Most Times at Bat, Season

Glenn Beckert, Wenatchee, 1963 (Long Season)Robert Leatherwood, Eugene, 1967 (Short Season)

Most Times at Bat, 9-Inning Game

Melvin Krause, Eugene vs. Lewiston, June 29, 1957

Most Runs Scored, Season

129 David May, Tri-City, 1965 (Long Season)

81 Robert Beall, Walla Walla, 1970 (Short Season)

Most Runs Scored, Game

Elwayne Wilcox, Yakima vs. Spokane, May 15, 1956

Most Hits. Season

187 Herman Lewis, Yakima, 1956 (Long Season)

Dan Robertson, Eugene, 2008 (Short Season)

Most Hits, Game

6 Donald Frailey, Salem vs. Spokane, May 8, 1955

Ethan Blackaby, Yakima vs. Eugene, July 3, 1962

Dante Powell, Everett vs. Bellingham, Aug. 15, 1994 (11 inning game)

Robb Quinlan, Boise vs. Eugene, July 10, 1999

Syketo Anderson, Boise vs. Salem-Keizer, June 19, 2001

Robbie Podorsky, Tri-City vs. Boise, July 15, 2017

Most Consecutive Hits

10 Bob Beall, Walla Walla vs Lewiston, June 24-26, 1970

9 James Van Wyck, Walla Walla vs. Seattle, July 28-29, 1972;

Terrmel Sledge, Everett vs. Eugene, July 28-29, 1999

Most Consecutive Games Hit Safely

26 Gary Johnson, Tri-City, June 15-July 4, 1962;

Anthony Laurenzi, Medford, July 17-August 14, 1982

Most Consecutive Times Reaching Base Safely

7 Bob Beall, Walla Walla vs Lewiston, June 24-26, 1970, Walla Walla vs

Bend, June 27, 1970 (10 hits, 7 walks)

William Hobbs, Lewiston vs. Tri-City, July 22-24, 1973 (7 hits, 5 walks

(4 intentional), 1 hit-by-pitch); Joseph Staley, Salem-Keizer vs.

Boise, August 2, 5-6, Salem-Keizer vs. Eugene, August 8, 2011

(7 hits, 4 walks, 2 hit-by-pitches)

Individual Batting Records

Most Consecutive Times at Bat Without a Hit 60 William Walsh, Salem, April 29-September 2, 1956 Most Total Bases, Season 310 Herman Lewis, Yakima, 1956 (Long Season) 208 James Buckner, Lewiston, 1972 (Short Season) Most Total Bases, Game 16 Brandon Cashman, Spokane vs. Everett, June 28, 2004 Most Doubles, Season Ethan Blackaby, Yakima, 1962 (Long Season) 43 35 Conor Jackson, Yakima, 2003 (Short Season) Most Doubles, Game Ronald A. Jackson, Wenatchee vs. Eugene, June 2, 1957; Steven Murphy, Spokane vs. Yakima, July 3,2005 Most Triples, Season 18 Thomas Agosta, Salem, 1955 (Long Season) 13 James Buckner, Lewiston, 1972, (Short Season) Most Triples, Game 3 Derrick Gibson, Bend vs. Bellingham, July 7, 1994 Most Home Runs, Season John Warner, Tri-City, 1964 (Long Season) 37 25 William Darkis, Central Oregon, 1980 (Short Season) Most Home Runs, Game Brandon Cashman, Spokane vs. Everett, June 28, 2004 (Struck out & fouled out in first 2 at bats. Homered with bases empty in 5th, hit a grand slam in 6th, and hit 2-run homers in 8th & 9th.) Most Times Hitting 3 Home Runs in 1 Game 2 Herman Rathman, Tri-City vs. Lewiston, July 18, 1965; vs. Salem, August 6, 1965 Most Runs Batted In, Season Robert Duretto, Wenatchee, 1955 (Long Season) 143 83 Robert Davis, Tri-City, 1971 (Short Season) Most Runs Batted In, Game Brian McCall, Tri-City vs. Lewiston, July 27, 1962; Wilfredo Quintana, Everett vs. Spokane, July 5, 2000; Brandon Cashman, Spokane vs. Everett, June 28, 2004 Most Stolen Bases, Season Reginald Thomas, Portland, 1974 (Accomplished in Short Season) 72 Most Stolen Bases, Game 6 Wayne Rudolph, Medford vs. Salem, July 31, 1980

Individual Batting Records

Most Sacrifice Hits	, Season
27	Richard Watson, Wenatchee, 1956 (Long Season)
15	Bryan Gann, Salem-Keizer, 2000 (Short Season)
Most Sacrifice Hits	
2	Held by many players
Most Sacrifice Flies	
15	Earl (Bill) Scripture, Tri-City, 1965 (Long Season)
12	James Gattis, Victoria, 1980;
	Brad Miller, Yakima, 2006 (Short Season)
Most Sacrifice Flies	s, Game
3	Walter O'Neil, Tri-City vs. Wenatchee, April 25, 1961
Most Bases on Ball	r Coason
148	Harvey Jones, Tri-City, 1960 (Long Season)
95	Robert Beall, Walla Walla, 1970 (Short Season)
Most Bases on Ball	
6	Robert Nelson, Tri-City vs. Salem, June 7, 1960
U	Marcus Wilson, Hillsboro vs. Eugene, July 19, 2016
	Trialeus Wilson, Tillisboro VS. Eugerie, July 15, 2010
Most Times Hit By	Pitcher, Season
34	J.D. Pruitt, Vancouver, 2007 (Accomplished in Short Season)
Most Times Hit by	Pitcher, Game
4	Tyler Sanchez, Spokane vs Everett, July 25, 2015
Plate Appearances	Without Official At Bat
6	Robert Nelson, Tri-City vs. Salem, June 7, 1960 (6 BB);
	John Jaha, Tri-City vs. Bend, August 6, 1986 (5 BB, 1 HBP)
	Marcus Wilson, Hillsboro vs. Eugene, July 19, 2016 (6 BB)
Most Strikeouts, S	eason
167	Victor Pagel, Salem, 1962 (Long Season)
113	Carlos Belen, Tri-City, 2015 (Short Season)
Most Strikeouts, G	ame
7	Ruben Sierra, Jr., Spokane vs. Yakima, June 22, 2011
Fewest Strikeouts,	
13	Richard Watson, Wenatchee, 1956 (512 AB);
	John Dunn, Salem, 1956 (472 AB) (Long Season)
7	Steven Smith, Walla Walla, 1976 (186 AB) (Short Season)
Most Times Ground	ded into Double Play, Season
23	Jose Calero, Eugene, 1962 (Long Season - records not available 1955-58)
17	Timothy Wallace, Boise, 1989 (Short Season)
Most Times Award	ed 1st Base on Catcher's Interference, Season
6	James Johnson, Spokane, 1994 (Accomplished in Short Season)
Most Times Award	ed 1st Base on Catcher's Interference. Game

Ronnie Hall, Bend vs. So. Oregon, August 1, 1994; Micah Holst, Salem-Keizer vs. Everett, June 23, 1999;

Daniel Conway, Portland vs. Yakima, August 13, 2000; Tyler Bream, Yakima vs. Spokane, June 28, 2011 Joe Venturino, Everett vs. Vancouver, August 28, 2016

Individual Pitching Records

Individual Pitching Records games, ended by Yakima, 1st inning. Ronald Herr, Yakima vs. Wenatchee, July 31, 1963 (7 IP)

Most Games Pitched, Season

62 David Morgan, Salem, 1965 (Long Season) 41 Chris Limbach, Bend, 1987 (Short Season)

Most Complete Games Pitched, Season

Thornton Kipper, Lewiston, 1958 (Long Season) Francis Hirschy, Grays Harbor, 1978 (Short Season) 16

Most Consecutive Complete Games

Thornton Kipper, Lewiston, May 24, 1958 through June 9, 1959 (Last 27 starts in 1958, first 9 in 1959)

Highest Percentage, Games Won, Season

100% Robert Wolf, Coos Bay-No. Bend, 1971 (13-0)

Mark Bauer, Medford, 1983 (12-0)

Edward Vande Berg, Bellingham, 1980 (9-0) Thomas Gordon, Eugene, 1987 (9-0) Stephen Mura, Walla Walla, 1976 (7-0) Terrance Gilmore, Spokane, 1987 (7-0) Clayton Hensley, Salem-Keizer, 2002 (7-0) Luke Nelson, Salem-Keizer, 2002 (7-0) Taylor Cole, Vancouver, 2012 (6-0)

Most Games Won, Season

Thornton Kipper, Lewiston, 1958 (Long Season) 23

13 Robert Wolf, Coos Bay-No. Bend, 1971;

David Jannusch, Grays Harbor, 1978 (Short Season)

Most Consecutive Games Won, Season

Robert Wolf, Coos Bay-No. Bend, June 27, 1971 to close of season

Most Games Lost, Season

21 Kim Elliott. Wenatchee. 1960:

John Dewald, Tri-City, 1961 (Long Season)

Steven Jentsch, Tri-City, 1974; 12

Lance Backowski, Yakima, 1997 (Short Season)

Most Consecutive Games Lost, Season

Roscoe Goehring, Tri-City, June 25 through August 10, 1974

Most Saves, Season

John Pricher, Boise, 1992

Most Shutouts, Season

Bobby Bolin, Eugene, 1959 (Long Season)

Albert Choate, Tri-City, 1966 (Short Season)

Joseph Carboni, Eugene, 1966 David Freisleben, Tri-City, 1971 Michael Allen, Walla Walla, 1973 Mark Bauer, Medford, 1983

Most Consecutive Shutout Games, Season

Joseph Carboni, Eugene, 1966: July 4 vs. Lewiston, 7 IP; July 10 vs. Yakima, 7 IP; July 15 vs. Tri-City, 9 IP; July 20 vs. Yakima, 9 IP;

Most Consecutive Shutout Innings

Larry Loughlin, Eugene, 1965: June19-July 8, with 3 complete games, ended by Yakima, 4th inning. Joseph Carboni, Eugene, 1966: July 4-July 20, with 4 complete

Most Innings Pitched, Season

281 Thornton Kipper, Lewiston, 1958 (Long Season) 149 Francis Hirschy, Grays Harbor, 1978 (Short Season)

Most Innings Pitched, Game

17 Loren Myers, Wenatchee vs. Eugene, August 31, 1956

Most Runs Allowed, Season

171 Robert Roberts, Wenatchee, 1955 (Long Season)

Steven Jentsch, Tri-City, 1974; James Peterson, Grays Harbor, 1977 (SS) 94

Most Runs Allowed, Game

23 Ronald Herr, Yakima vs. Wenatchee, July 31, 1963 (7 IP)

Lowest Earned Run Average, Season

Clint Brannon, Spokane, 2004

Most Earned Runs Allowed, Season

Robert Roberts, Wenatchee, 1955 (Long Season) 74 Steven Jentsch, Tri-City, 1974 (Short Season)

Most Earned Runs Allowed, Game

Ronald Herr, Yakima vs. Wenatchee, July 31, 1963 (7 IP)

Most Hits Allowed, Season

286 Robert Roberts, Wenatchee, 1955 (Long Season) 156 Edward Andersen, Salem, 1978 (Short Season)

Most Hits Allowed, Game

26

Most Strikeouts, Season

271 Bobby Bolin, Eugene, 1959 (Long Season) 150 David Paynter, Walla Walla, 1972 (Short Season)

Most Strikeouts, Game

Bobby Bolin, Eugene vs. Salem, July 7, 1959 22

James Henric, Yakima vs. Wenatchee, August 19, 1957

Most Consecutive Strikeouts, Game

John Bilello, Boise vs. Bend, August 11, 1989 (1st 9 batters of game)

Individual Pitching Records

Most Bas	es on Ball	s, Season
	196	Stephen Dalkowski, Tri-City, 1961 (Long Season)
	96	Clarence Harrell, Lewiston, 1973 (Short Season)
Most Bas	es on Ball	s, Game
	15	Noel Aronson, Lewiston vs. Yakima, June 11, 1957 (5 1/3 IP)
		Eugene Hayden, Wenatchee vs. Spokane, May 21, 1955 (9 IP)
Most Hit	Batsmen,	Season
	27	John Dewald, Tri-City, 1961 (Long Season)
	22	Bryant Thompson, Yakima, 2007 (Short Season)
Most Hit	Batsmen,	Game
	4	10 Players tied; most recent player:
		Juan Nunez, Vancouver vs. Tri-City, July 27, 2017
Most Wil	d Pitches,	
	36	Lawrence Staab, Salem, 1962 (Long Season)
	26	Frank MacCormack, Bellingham, 1977 (Short Season)
Most Wil	d Pitches,	Game
	8	Miguel Salgueiro, Eugene vs. Bend, July 22, 1983 (2 innings)
Most Hor	ne Runs A	Allowed, Season
052	26	James Lynn, Wenatchee-Tri-City, 1959 (Long Season)
	2.0	Myrle Calmus, Salem, 1964
		Paul Campbell, Tri-City, 1965
	17	Tony Perry, Walla Walla, 1970 (Short Season)
Most Hor		Allowed, Game
052	6	Larry Williams, Tri-City vs. Yakima, July 29, 1964 (5 IP)
		William Harris, Tri-City vs. Yakima, July 30, 1964 (7 IP)
Most Hor	ne Runs A	Allowed, Inning
1-10311101	4	Adam Pace, Boise vs. Eugene, August 18, 2000 3rd inning
	-	Additi acc, boise vs. Eagette, August 10, 2000 sta mining
Most Ball	ks, Seasor	1
	14	Anthony Ariola, So. Oregon, and Victor Mangual, Bellingham, 1988
		(Accomplished in Short Season)
Most Ball	ks, Game	,,
	4	Alan Griffin, Coos Bay-No. Bend vs. Bend, July 25, 1970
		Shawn Estes, Bellingham vs. Bend, August 4, 1991
		Neil Ramirez, Spokane vs. Everett, June 17, 2008

Individual Pitching Records

NO-HIT GAMES (ye	ar, pitcher(s), club, opponent, date)	
Perfect Games	•	Score
1957	J. Vernon Kindsfather, Salem vs. Eugene, June 15 (7 IP)	3-0
1958	Edward (Ted) Kambour, Yakima vs. Salem, May 25 (7 IP)	1-0
2001	K. Bouknight (7 IP), P. Lynch (2 IP), Tri-City vs. Boise, Aug.	8 1-0
Regulation Games	- all 9 innings unless noted otherwise	
1955	Robert Roberts, Wenatchee vs. Eugene, July 24 (7 IP)	1-0
1956	Theodore Herrera, Yakima vs. Spokane, July 14 (7 IP)	11-0
1958	Charles Drummond, Yakima vs. Lewiston, May 30 (7 IP)	2-0
	Joseph Drotar, Tri-City vs. Wenatchee, June 14 (7 IP)	6-0
1959	Bobby Bolin, Eugene vs. Lewiston, August 23 (7 IP)	13-0
1962	Matthew Gayeski, Eugene vs. Wenatchee, May 13	3-0
	Richard Estelle, Eugene vs. Salem, July 31, (7 IP)	6-0
1965	Jon Robisch, Wenatchee vs. Eugene, July 11 (7 IP)	7-0
	Charles Dobson, Lewiston vs. Salem, August 28	4-3
1968	Robert Snyder, Eugene vs. Medford, June 23	3-0
	Richard Dorsch, Tri-City vs. Medford, June 28	8-0
1969	Eduardo Acosta, Rogue Valley vs. Walla Walla, July 7 (7 IP)	
	Daniel Roberts, Rogue Valley vs. Lewiston, August 16 (7 IP	
1970	Wayne Rettig (2/3 IP), Frederick Seibly (6 1/3 IP), Tri-City v	
	July 17 (7 IP, lost game)	0-2
1971	John Franklin, Tri-City vs. Medford, August 30 (7 IP)	2-0
1973	Eugene Lanthorn, Portland vs. Walla Walla, June 22 (7 IP)	4-0
	Dennis Stegman, Lewiston vs. Walla Walla, July 1 (7 IP)	4-0
	Gregory Reinecker, Bellingham vs. Portland, July 18	5-0
	Douglas Dreier, Seattle vs. Lewiston, August 2	6-0
1974	Samuel Basile, New Westminster vs. Portland, August 6 (
1976	Barry Biggerstaff, Grays Harbor vs, Bellingham, July 11	8-0
	Michael Guischer, Portland vs. Boise, July 11 (7 IP)	7-0
1980	Michael Otto, Victoria vs. Grays Harbor, August 21 (2nd ga	me, 7 IP) 3-0
1983	James Allison (4 IP), Dan Lindquist (3 IP), Tri-City vs. Spok	
1303	28 (7 IP, 2nd game)	4-0
	James Allison (5 IP), Nick Esposito (4 IP), Tri-City vs. Salen	
	James Amson (5 17), Mick Esposito (4 17), Mi-city vs. Salen	2-1
1986	Richard DeLucia, Bellingham vs. Everett, July 17 (1st game,	
1988	Kevin MacLeod (8 IP), Tony Floyd (1 IP), So. Oregon vs. Eve	
1500	August 23	4-1
1989	Wayne Helm, Bend vs. Everett, July 2	10-0
1505	Maximo Aleys, Everett vs. Bend, July 21	4-1
1993	Matt Apana (5 IP), Gregory Theron (3 IP), Matt Mantei (1 IF	
	Bellingham vs. Spokane, June 23	4-0
	Glenn Dishman, Spokane vs. Yakima, July 17	1-0
2002	Chris Dunwell (5 IP), Jared Burton (4 IP), Vancouver vs. Spo	
	July 27	8-0
	Gregory Atencio (8 IP), Justin Taylor (1 IP), Spokane vs. Yak	
	September 3	14-0
2007	Bradley Hertzler, Vancouver vs. Spokane, July 18 (5 IP)	1-0
2009	Craig Westcott (5 IP), Brandon Graves (1 IP), Wilber Bucard	
	Salem-Keizer vs. Everett, August 22	8-0

Individual Pitching Records

NO-HIT GAMES (year, pitcher(s), club, opponent, date) Regulation Games - all 9 innings unless noted otherwise

2013	Sam Moll (5 IP), Shane Broyles (2 IP), Jerad McCrumm	en (1 IP)
	Trent Daniel (1 IP), Tri-City vs Salem-Keizer, July 20	3-0
	Kyle Schepel, Hillsboro vs Boise, August 31	5-0
2014	Derek Thompson (5 IP), Shane McCain (3 IP), Adam Pa	rks (2 IP), Luis
	Pollorena (1 IP), Spokane vs Everett, August 10	3-0
2015	Preston Morrison (3 IP), Kyle Twomey (3 IP), Luis Hern	andez (2 IP),
	Trey Masek (1 IP), Eugene vs Everett, August 16	3-0

Individual Fielding & Service Records

FIRST BASEMEN

Highest Fielding Average, Season

1.000 Kacy Clemons, Vancouver, 2017

Most Putouts, Season

1162 Kenneth Fruchter, Wenatchee, 1962 (Long Season)

715 Robert Beall, Walla Walla, 1970 (Short Season)

Most Putouts, Game

22 Kevin Cron, Hillsboro vs. Eugene, August 12, 2014

Fewest Putouts (full game)

O Gary Johnson, Tri-City vs. Wenatchee, August 21, 1962

Most Assists, Season

92 Harold Richie, Yakima and Meredith Morhardt, Wenatchee, 1961 (LS)

72 Juan Delgado, Grays Harbor, 1977 (Short Season)

Most Assists, Game

5 Edwin Olsen, Lewiston vs. Salem, August 26, 1960

Karl Kuehl, Salem vs. Eugene, April 26, 1960

Brian (Murph) Proctor, Yakima vs. Bend, June 30, 1991

Todd Mensik, So. Oregon vs. Boise, September 5, 1996

Andrew Bushey, Tri-City vs. Eugene, June 22, 2003

Chad Noble, Boise vs. Tri-City, June 24, 2011

Rock Shoulders, Boise vs. Eugene, July 23, 2012

Most Errors, Season

32 Meredith Morhardt, Wenatchee, 1961 (Long Season)

22 Juan Delgado, Grays Harbor, 1977 (Short Season)

Most Errors, Game

4 Herman Lewis, Yakima vs. Tri-City, June 29, 1955

Richard McLaughlin, Salem vs. Yakima, August 28, 1962

(consecutive plays)

Barry Erdos, Salem vs. Yakima, May 14, 1965

Todd McDonald, Spokane vs. Eugene, August 16, 2016

Most Consecutive Errorless Games

Roy Nixon, Yakima, June 19 through August 12, 1956

Most Double Plays, Season

126 Harold Richie, Yakima, 1961 (Long Season)

81 Michael Shambaugh, Boise, 1988 (Short Season)

Most Double Plays, Game

6 James Aylward, Bend vs. Medford, August 30, 1987

William Thompson, Salem-Keizer vs. Yakima, July 19, 2005

Individual Fielding & Service Records

Individual Fielding & Service Records

SECOND BASEMEN

Highest Fielding Average, Season

.989 Irvin Knowles, Tri-City, 1962 Ryan Miller, Eugene, 2013

Most Putouts, Season

Joe Jacobs, Lewiston, 1955 (Long Season)
Larry Viasin, Lewiston, 1966 (Short Season)

Most Putouts, Game

12 Leslie Kuhnz, Tri-City vs. Lewiston, September 3, 1964

Most Assists, Season

410 Raymond Tabacchi, Lewiston, 1960 (Long Season) 246 Edward Cervantes, Portland, 1974 (Short Season)

Most Assists, Game

11 Charles Hiller, Eugene vs. Yakima, May 8, 1959 Brock Bond, Salem-Keizer vs. Eugene, July 31, 2007

Most Errors, Season

Daniel Sarver, Wenatchee, 1959 (Long Season)Monte Little, Lewiston, 1967 (Short Season)

Most Errors, Game

4 Daryl Hadley, Yakima vs. Eugene, May 14, 1960
David Best, Tri-City vs. Salem, June 2, 1963

Joshua Hoffpauir, Vancouver vs. Salem-Keizer, September 4, 2000

Matt Ray, Vancouver vs. Eugene, August 26, 2007

Most Consecutive Errorless Games

59 Irvin Knowles, Tri-City, June 4 (2nd game) through July 27, 1962

Most Double Plays, Season

111 Ronald Jackson, Spokane, 1956 (Long Season) 71 Paul Serna, Bellingham, 1980 (Short Season)

Most Double Plays, Game

Maurice Lerner, Yakima vs. Lewiston, June 14, 1958
 Raymond Tabacchi, Lewiston vs. Eugene, July 5, 1960
 Curtis Daniels, Walla Walla vs. Seattle, August 22, 1972
 Jeff Spisok, Eugene vs. Tri-City, July 18, 1983 (1st game 7 innings)

Martin Foley, Bend vs. Medford, August 30, 1987 Mark Minicozzi, Salem-Keizer vs. Yakima, July 19, 2005

THIRD BASEMEN

Highest Fielding Average, Season

.986 Hillis Layne, Lewiston, 1955

Most Putouts, Season

133 John Riley, Tri-City, 1958 (Long Season)

Wilson Herbert, Medford, 1967 (Short Season)

Most Putouts, Game

Peter Mikacich, Eugene vs. Wenatchee, July 28, 1957 Damian Rolls, Yakima vs. So. Oregon, August 29, 1996 Christian Reyes, Vancouver vs. Yakima, July 20, 2001

Most Assists, Season

283 Ronald Campbell, Wenatchee, 1962 (Long Season)

214 Robert Christensen, Yakima, 1966 (Short Season)

Most Assists, Game

10 Timothy Doerr, Seattle vs. Lewiston, August 7, 1974 (2nd game)

Most Errors, Season

44 Kenneth Meyer, Tri-City/Yakima, 1957 (Long Season)

34 Garrett Beard, Salem, 1989 (Short Season)

Most Errors, Game

5 John Bellone, Spokane vs. Yakima, July 31, 1955

William Tomaselli, Eugene vs. Yakima, September, 11965

Most Consecutive Errorless Games

Hillis Layne, Lewiston, May 10 through July 14, 1955

Most Double Plays, Season

30 Henry Herrera, Tri-City/Wenatchee, 1956 (Long Season)

25 Kevin McGann, Bellingham, 1980 (Short Season)

Most Double Plays, Game

Allison Owen, Wenatchee vs. Salem, June 11, 1959

Daniel Zanolla, Spokane vs. Yakima, June 18, 1993 Asdrubal Oropeza, Eugene vs. Salem-Keizer, August 9, 1998

James Darnell, Eugene vs. Vancouver, August 22, 2008

Individual Fielding & Service Records

SHORTSTOP

Highest Fielding Average, Season

.985 Joey Wong, Tri-City, 2009

Most Putouts, Season

262 Eugene Tanselli, Salem, 1955 (Long Season)

163 Alfonso Mairena, Lewiston, 1967 (Short Season)

Most Putouts, Game

9 Charles Quick, Wenatchee vs. Tri-City, July 12, 1959

Most Assists, Season

416 Roger Pembroke, Wenatchee, 1965 (Long Season)

256 Julio Franco, Central Oregon, 1979 (Short Season)

Most Assists, Game

14 Pedro Ruiz, Hillsboro vs. Eugene, August 17, 2014

Most Errors, Season

Donald Furnald, Tri-City, 1964 (Long Season)

51 Alfonso Eiland, Grays Harbor, 1977 (Short Season)

Most Errors, Game

6 Bernard Erhard, Bellingham vs. Yakima, July 5, 1991

Most Errors, Inning

4 Thomas Alfredson, Salem vs. Eugene, July 25, 1983 (1st inning)

Most Double Plays, Season

96 Ralph Plumlee, Salem, 1962 (Long Season)

60 Christopher Shultis, Boise, 1988 (Short Season)

Most Double Plays, Game

6 Cesar de la Rosa, Bend vs. Medford, August 30, 1987

Individual Fielding & Service Records

OUTFIELDERS

Highest Fielding Average, Season

1.000 Jeffrey Salazar, Tri-City, 2002 (157 total chances)

Nicholas Blasi, Vancouver, 2004 (156 total chances) Daniel Poma, Yakima, 2012 (132 total chances)

Stanley Cook, Boise, 1989 (115 total chances) Terrance Jones, Portland, 1974 (114 total chances)

Oscar Garcia, Eugene, 2010 (107 total chances)

Charles (C.J.) Thomas, Yakima, 2000 (105 total chances) Brian Shackelford, Spokane, 1998 (97 total chances)

Pin-Chieh Chen, Boise, 2011 (87 total chances) Derrin Doty, Boise, 1993 (86 total chances)

Matthew Huntingford, Salem-Keizer, 2001 (80 total chances)

Ty Bilderback, Boise, 1995 (75 total chances) Charles Nelson, Yakima, 1994 (71 total chances)

Most Putouts, Season

350 Laurence Segovia, Wenatchee, 1956 (Long Season)

200 Ronald Little, Eugene, 1980 (Short Season)

Most Putouts, Game

12 A. Robert Perez, Lewiston vs. Yakima, August 2, 1962

Most Assists, Season

Napolean Gulley, Spokane, 1955 (Long Season)

Warren Brown, Salem, 1977 (Short Season)

Most Assists, Game

3 9 Players tied; most recent player:

Jonah McReynolds, Spokane vs. Everett, July 29, 2017

Most Errors. Season

Napolean Gulley, Spokane, 1955 (Long Season)

20 A. Michael Peters, Seattle, 1972 (Short Season)

Most Errors, Game

4 Harold Breeden, Yakima vs. Eugene, June 23, 1964

Most Consecutive Errorless Games

93 Walter O'Neill, Yakima, June 25, 1959-season end; Tri-City, May 27-

June 6, 1960

Most Double Plays, Season

8 Napolean Gulley, Spokane, 1955 (Long Season)

6 R. William Getz, Eugene, 1974; Warren Brown, Salem, 1977; M. Glen

Walker, Bellingham, 1980 (Short Season)

Most Double Plays, Game

Alexis Alexander, Spokane vs. Vancouver, June 20, 2002; Myrio Richard, Vancouver vs. Boise, July 12, 2009; Jonathan Jones, Vancouver vs. Salem-Keizer, June 26, 2011; Eloy Jimenez, Eugene vs. Everett, June 18, 2015; Darius Day, Spokane vs. Vancouver, August 17, 2016

Individual Fielding & Service Records

CATCHERS

Highest Fielding Average, Season

Yoon-Min Kweon, Eugene, 2000 1.000 Ryan Miller, Eugene, 2013

Most Putouts, Season

892 John McNamara, Lewiston, 1958 (Long Season)

Bret Hemphill, Boise, 1994 (Short Season) 534

Most Putouts, Game

23 Dustin Garneau, Tri-City vs. Everett, July 30, 2010 (14 innings)

23 Fernando Pujadas, Salem-Keizer vs. Eugene, June 27, 2014 (14 innings)

23 Sam Tidaback, Boise vs. Eugene, July 4, 2017 (20 innings)

Most Assists, Season

93 John McNamara, Lewiston, 1955 (Long Season)

Daniel Firova, Bellingham, 1980 (Short Season) 77

Most Assists, Game

Sherman Lacrus, Spokane vs Vancouver, August 29, 2015

Sam Tidaback, Boise vs. Eugene, July 4, 2017

Most Errors, Season

Bradley Gulden, Bellingham, 1975 (Accomplished in Short Season) 33

Most Errors, Game

Charles Chaney, Tri-City vs. Lewiston, August 10, 1969

Most Consecutive Errorless Games

54 Gerald Cooper, Wenatchee, June 7 through August 19, 1959 John McNamara, Lewiston, June 12 through August 1, 1959

Most Double Plays, Season

John McNamara, Lewiston, 1958 (Long Season) 15

13 Benny Looper, Lewiston, 1969 (Short Season)

Most Double Plays, Game

Milton Martin, Tri-City vs. Wenatchee, May 6, 1956 Jose (Jake) Azcue, Wenatchee vs. Lewiston, June 18, 1958 William Lachemann, Salem vs. Eugene, May 2, 1961

Most Passed Balls, Season

37 Vernon Piver, Tri-City, 1958; Richard Dietz, Eugene, 1962 (Long Seas)

30 Carlos Escalera, Eugene, 1986 (Short Season)

Most Passed Balls, Game

Steven Howder, Medford vs. Tri-City, June 28, 1970 (2nd game) David Alderman, Salem vs. Central Oregon, August 13, 1980

Individual Fielding & Service Records

PITCHERS

Highest Fielding Average, Season

1.000

James Johnson, Lewiston, 1959 (49 total chances) (Long Season) Stephen Fireovid, Walla Walla, 1978 (40 total chances) (Short Season) [Many have fielded 1.000 for a season, but Johnson & Fireovid had the most fielding chances.]

Most Putouts, Season

Michael Guischer, Portland, 1975 (Accomplished in Short Season)

Most Putouts, Game

Kenneth Hamilton, Yakima vs. Bend, June 30, 1991 5

Most Assists, Season

70 Thornton Kipper, Lewiston, 1958 (Long Season)

45 Donald Standley, Spokane, 1972 (Short Season)

Most Assists, Game

9 Christian Hanson, Bend vs. Lewiston, July 2, 1971 Tommy Woodard, Grays Harbor vs. Boise, July 3, 1976

Most Errors, Season

12 Paul Jaeckel, Wenatchee, 1963 (Long Season)

Henry Robinson, Eugene, 1985 (Short Season) 8 James Magill, Bellingham, 1990

Ira Brown, Spokane, 2002

Most Errors, Game

Glenn Godwin, Medford vs. Walla Walla, September 1, 1982

Most Double Plays, Season

Gene Calder, Eugene, 1959 (Long Season)

6 Ronald Gill, Walla Walla, 1974 (Short Season)

Most Double Plays, Game

David Kostenuk, Tri-City vs. Wenatchee, May 6, 1956 Thornton Kipper, Lewiston vs. Salem, May 7, 1958 Robert Flair, Eugene vs. Salem, September 3, 1959 Gene Calder, Eugene vs. Salem, April 26, 1960 David Gray, Tri-City vs. Yakima, July 8, 1960 Frederick Rick, Tri-City vs. Yakima, July 8, 1960 Anthony Fernandez, Everett vs. Spokane, July 10, 2010 Joel Payambs, Tri-City vs. Spokane, August 15, 2014

SERVICE

Most Years Played in League

Melvin Krause, Salem, 1955-56; Eugene, 1957-61

Most Clubs Played for in League

Donald Frailey, Salem, 1955; Eugene, 1957; Lewiston, 1958;

Tri-City, 1959: Salem/Wenatchee, 1960

Most Games Played, Lifetime

750 Melvin Krause, Salem, 1955-56; Eugene, 1957-61

Most Games Won by Pitcher, Lifetime

J. Vernon Kindsfather, Tri-City, 1955-56; Salem, 1957-58

Highest Attendance, Season, League

1,088,981 - 2017

Highest Paid Attendance, Season, Team

249,995 - Portland, 1996

Highest Paid Attendance, Single Date

20,600 - Eugene at Portland, June 15, 1995

Most Championships Won

8 - Yakima: 1956, 1958-60, 1963-64, 1996, 2000;

Spokane 1987-90, 1999, 2003, 2005, 2008

Most Consecutive Championships Won

4 - Spokane: 1987-90

Most Games Won, Season

86 - Yakima, 1956; Lewiston, 1965 (Long Season)

57 - Tri-City, 1966 (84 total games); Salem-Keizer, 2007 (76 total games) (SS)

Most Home Games Won, Season

32 - Medford, 1982 (Short Season)

Fewest Games Won, Season

47 - Spokane, 1955; Lewiston, 1955; Salem, 1958 & 1965 (Long Season)

17 - Bellingham, 1975 (Short Season)

Most Consecutive Games Won

15 - Eugene, August 5 - August 19, 2016

Most Consecutive Home Games Won

14 - Medford, August 10-11, 14-18, August 25-September 2, 1982

(last 14 home games)

Highest Percentage, Games Won, Season

75.7% - Medord, 1982 (53-17)

Highest Percentage, Home Games Won, Season

91.4% - Medford, 1982 (32-3)

Most Games Lost, Season

91 - Wenatchee, 1960 (Long Season)

61 - Bellingham, 1975 (Short Season)

Fewest Games Lost, Season

45 - Eugene, 1955; Yakima, 1956 (Long Season)

17 - Medford, 1982 (Short Season)

Most Consecutive Games Lost

25 - Bellingham, June 21-July 11, 1975 (1st 25 games of season)

Longest Game, Innings

25 - Eugene (6) vs. Everett (5), August 18 & 24, 1989

Longest Game, Time

<u>7 hrs. 13 mins.</u> - Eugene at Everett, started August 18, 1989, was suspended due to league curfew after 19 innings with the score tied 5-5. Game resumed at Eugene on August 24, won by Eugene 6-5 in 25 innings.

<u>6 hrs. 37 mins.</u> - Spokane at Tri-City, started August 16, 2004, was suspended due to league curfew after 20 innings with score tied 1-1 (it had been a score less tie for 18 innings). Game resumed the next night, won by Spokane 2-1 in 23 innings.

Most Players Used During Season

Hillsboro, 2016

Highest Average, Season .302 Boise, 1999 Lowest Average by Leader, Season .254 Eugene, 1966; Tri-City, 1973 Most Times At Bat, Season 4,669 Yakima, 1964 (Long Season) Boise, 1997 (Short Season) 2,777 Most Times At Bat, 9 Inning Game Lewiston vs. Salem, September 2, 1960 57 Most Runs, Season 897 Yakima, 1960 (Long Season) 556 Boise, 1999 (Short Season) Most Runs, Game, One Club 28 Yakima vs. Spokane, May 15, 1956 Most Runs, Game, Both Clubs Yakima (28) vs. Spokane (12), May 15, 1956 40 Most Runs, Inning, One Club 17 Bellingham vs. Spokane, August 17, 1993, 3rd inning (15 runners reached base & 12 runs scored before the 1st out). Most Hits, Season Yakima, 1964 (Long Season) 1.369 Boise, 1999 (Short Season) 814 Most Hits, Game, One Club Eugene vs. Spokane, June 23, 1956 Most One Base Hits, Game Boise vs. Eugene, August 20, 2017 21 Most Total Bases, Season Yakima, 1964 (Long Season) 2.074 Boise, 1997 (Short Season) 1,201 Most Total Bases, Game 51 Eugene vs. Spokane, June 23, 1956 Most 2-Base Hits, Season 242 Tri-City, 1955 (Long Season) 178 Salem-Keizer, 2007 (Short Season) Most 2-Base Hits, Game, One Club Lewiston vs. Salem, September 2, 1960; Lewiston vs. Medford, 10 August 11, 1970 Tri-City vs. Yakima, July 22, 2004; Boise vs. Vancouver, August 19, 2008 Salem-Keizer vs. Yakima, July 12, 2009

Most 3-Base Hits, Game, One Club Walla Walla vs. Portland, July 16, 1975 (1st game) 5 Yakima vs. Tri-City, August 3, 2012 Most Home Runs, Season Yakima, 1960 (Long Season) 134 86 Walla Walla, 1978; Eugene, 1996 (Short Season) Fewest Home Runs, Season Seattle, 1976 12 Most Home Runs, Game, One Team Tri-City vs. Eugene, July 4, 1964; Portland vs. Boise, July 15, 1999 Most Runs Batted In, Season 809 Yakima, 1960 (Long Season) Boise, 1999 (Short Season) 495 Most Runs Batted In. Game. One Team 25 Salem vs. Spokane, May 8, 1955; Yakima vs. Spokane, May 15, 1956 Most Stolen Bases, Season Portland, 1974 (Accomplished in Short Season) 246 Most Stolen Bases, Game, One Team Portland vs. Tr-City, August 4, 1974 (2nd game) Most Sacrifice Hits, Season 121 Wenatchee, 1956 (Long Season) Salem, 1979 (Short Season) 56 Most Sacrifice Hits, Game, One Team 5 Wenatchee vs. Tri-City, July 21, 1956; Eugene vs. Lewiston, June 23, 1957 Most Sacrifice Flies, Season Lewiston, 1956 (Long Season) 66 43 Bellingham, 1986; Everett, 1986 (Short Season) Most Sacrifice Flies, Game, One Team Eugene vs. Spokane, June 28, 2006 Most Bases on Balls, Season 742 Wenatchee, 1955 (Long Season) Medford, 1986 (Short Season) 508 Most Bases on Balls, Game, One Team Seattle vs. Bellingham, June 23, 1974 (2nd game) Most Bases on Balls, Game, Both Teams 28 Walla Walla (18) vs. Bellingham (10), June 24, 1977

Salem, 1955 (Long Season)

Salem-Keizer, 1998 (Short Season)

Most 3-Base Hits, Season

Team Batting Records

Team Pitching Records

Most Times Hit by Pitcher, Season

91 Vancouver, 2007 (Accomplished in Short Season)

Most Times Hit by Pitcher, Game, One Team

6 So. Oregon vs. Bellingham, August 7, 1990;

Tri-City vs. Yakima, July 22, 2004

Most Strikeouts, Season

1,129 Tri-City, 1963 (Long Season) 791 Everett, 2007 (Short Season)

Most Strikeouts, Game, One Team

24 Everett vs. Tri-City, July 30, 2010 (14 innings) Eugene vs. Boise, July 4, 2017 (20 innings)

Most Strikeouts, Game, Both Teams

44 Boise (20) vs. Eugene (24), July 4, 2017

Fewest Strikeouts, Season

Wenatchee, 1955 (Long Season)
313 Portland, 1976 (Short Season)

Most Times Grounded into Double Play, Season

120 Wenatchee, 1961 (Long Season - records not available for 1955-58)

78 Salem-Keizer, 2011 (Short Season)

Spokane, 2014

Most Runners Left on Bases, Season

1,158 Wenatchee, 1959 (Long Season) 680 Tri-City, 1967 (Short Season)

Most Runners Left on Bases, Game, One Team

21 Eugene vs. Lewiston, June 6, 1962 (1st game)

Fewest Runners Left on Bases, Game, One Team

0 Eugene vs. Bellingham, July 11, 1995 (11-inning game, Eugene lost

3-2)

Fewest Opponents Runs Scored, Season

Eugene, 1955 (Long Season)
Boise, 1990 (Short Season)

Lowest Earned Run Average, Season

2.43 Boise, 1990

Highest Earned Run Average, Season

6.42 Boise, 1978

Complete Games (Most in Season)

46 Portland, 1974

Shutouts (Most in Season)

11 Hillsboro, 2015

Saves (Most in Season)

33 Eugene, 1996

Innings Pitched (Most in Season)

695 1/3 Eugene, 2017

Most Hits Allowed, Season

827 Boise, 1978

Most Hits Allowed, Game

29 Spokane vs. Eugene, June 23, 1956

Most Runs Allowed, Season

588 Boise, 1978

Most Runs Allowed, Game

28 Spokane vs. Yakima, May 15, 1956

Earned Runs (Most Allowed in Season)

438 Boise, 1978

Most Home Runs Allowed, Season

82 Everett, 2004

Most Home Runs Allowed, Game

Eugene vs.Tri-City, July 4, 1964; Boise vs. Portland, July 15, 1999

Most Bases on Balls, Season

7

530 Bellingham, 1975

Most Bases on Balls, Game

22 Bellingham vs. Seattle, June 23, 1974 (2nd game)

Fewest Bases on Balls, Season

182 Eugene, 2005

Most Hit Batsmen, Season

79 Tri-City, 2014

Most Hit Batsmen, Game

6 Bellingham vs. So. Oregon, August 7, 1990;

Yakima vs.Tri-City, July 22, 2004

Team Pitching Records

Most Strikeouts, Season

764 Tri-City, 2018

Most Strikeouts, Game

24 Tri-City vs. Everett, July 30, 2010 (14 innings)

Boise vs. Eugene, July 4, 2017 (20 innings)

Most Strikeouts, Game, Both Teams

44 Boise (24) vs. Eugene (20), July 4, 2017 (20 innings)

Wild Pitches (Most in Season)

113 Boise, 2014

Balks (Most in Season)

42 Bellingham, 1988

Team Fielding Records

Highest Fielding Average, Season

.97698 Salem-Keizer, 2006

.97672 Spokane, 2003

Lowest Fielding Average by Leader, Season

.947 Lewiston, 1969; Walla Walla, 1971

Putouts (Most in Season)

3,535 Lewiston, 1963 (Long Season)

2,125 Tri-City, 1967 (Short Season)

Most Assists, Season

1,515 Spokane, 1956 (Long Season)

956 Walla Walla, 1974 (Short Season)

Most Assists, Game

Hillsboro vs. Vancouver, July 7, 2013 (19 inn.)

Vancouver vs. Hillsboro, July 7, 2013 (19 inn.)

Vancouver vs. Eugene July 18, 2011

Fewest Assists, Game

O Salem vs. Walla Walla, August 1, 1981 (14 retired on strikeouts, 5 on

infield flies, 4 on outfield flies, 1 on an unassisted groundout)

Most Errors, Season

274 Spokane, 1956 (Long Season)

228 Bellingham, 1975 (Short Season)

Most Errors, Game

11 Bellingham vs. Yakima, July 5, 1991

Fewest Errors, Season

155 Tri-City, 1962 (Long Season)

69 Spokane, 2003; Salem-Keizer, 2006; Vancouver, 2012 (Short Season)

Most Double Plays, Season

152 Spokane, 1956 (Long Season)

102 Bellingham, 1980 (Short Season)

Most Double Plays, Game

6 Bend vs. Medford, August 30, 1987;

Salem-Keizer vs. Yakima, July 19, 2005

Vancouver vs. Boise, August 9, 2013

Yearly Leaders - Home Run Leaders

1955	Hillis Layne, Lew, .391	2000	Lance Niekro, K-K, .362	1955	Robert Duretto, Wen, 27	1993	Todd Greene, Boi, 15
1956	Charles Essegian, Sal, .366	2001	Syketo Anderson, Boi., 376	1956	Vincent Moreci, Yak, 36	1994	Don Denbow, Ev, 12
1957	Karl Kuehl, Sal, .347	2002	Kevin Collins, Boi., .342	1957	Ellis, Burton, TC, 23		Derrick Gibson, Bend
1958	Arnold Hallgren, Lew, .349	2003	Dane Bubela, Spo., .323	1958	Larry Helms, Wen, 26	1995	Ryan Kane, Boi, 14
1959	Gerald Mason, Wen, .356	2004	Brian Horwitz, S-K, .347	1959	Joe Wilson, Sal, 30 1996		Steven Hacker, Eug, 21
1960	Thomas Agosta, TC, .384	2005	William Thompson, S-K, .384	1960	Robert Nelson, TC, 29	1997	Michael Marchiano, Ev, 15
1961	Meredith Morhardt, Wen, .339	2006	Cyle Hankerd, Yak., .384	1961	Raynor Youngdahl, TC, 28	1998	Jason Hart, SO, 20
1962	Gary Johnson, TC, .341	2007	Luis Durango, Eug., .367	1962	Billy Cowan, Wen, 24	1999	Kirk Asche, SO, 17
1963	Lorne Johnson, Yak, .327	2008	Dan Robertson, Eug., .377	1963	Daniel Kern, Yak, 24		Lamont Matthews, Yak
1964	William Robinson, Yak, .348	2009	Jason Orata, Spo., .366	1964	John Warner, TC, 372000		Chad Santos, Spo, 14
1965	Arlie Burge, Lew, .354	2010	Alvaro Ramirez, Boi., .350	1965	Herman Rathman, TC, 31	2001	Gregory Sain, Eug, 16
1966	Oscar Brown, Yak, .346	2011	Joe Panik, S-K, .341	1966	Roy Gleason, TC, 16 2002		Jonathan Nelson, Ev, 17
1967	Von Joshua, TC, .363	2012	Steve Bruno, Boi., .361	1967	Nick Van Lue, Eug, 16	2003	Jamie D'Antona, Yak, 15
1968	William Brooks, Lew, .311	2013	Kevin Encarnacion, Boi., .319	1968	Joseph Ferguson, TC, 12		Brad Vericker, S-K
1969	Robert Buckner, RV, .348	2014	Eduard Pinto, Spo., .335	1969	Bruce Hotchkiss, WW, 12	2004	Colt Morton, Eug, 17
1970	Robert Beall, WW, .389	2015	Drew Jackson, Eve., .358	1970	Lloyd Hutchison, WW, 14	2005	Freddie Thon, Spo, 12
1971	Dane lorg, WW, .367	2016	Eric Filia, Eve., .362		Dale Sanner, CBNB		Luis Valbuena, Ev
1972	John (Jerry) Turner, TC, .377	2017	Logan Baldwin, S-K, .342		Blas Santana, WW	2006	Russell Canzier, Boi, 16
1973	Michael Dupree, WW, .351			1971	Robert Davis, TC, 14		Adam Witter, S-K
1974	William Hamilton, WW, .352				Terry Thompson, Bend	2007	Ian Gac, Spo, 17
1975	Richard Sweet, WW, .350			1972	James Buckner, Lew, 17	2008	Collin Cowgill, Yak, 11
1976	Ronald McNeely, Boi, .403			1973	Stephen D. Smith, TC, 10	2009	Gerardo Avila, Ev, 13
1977	Steven Sbragia, Sal, .376				Gerald Stone, WW	2010	Kevin Mailloux, Ev, 15
1978	Danny Thomas, Boi, .359				Gary Walls, WW	2011	Paul Hoilman, Boi, 17
1979	Pedro Rabassa, Vic381			1974	Richard Meily, Eug, 15	2012	Taylor Ard, Eve, 12
1980	George Perez, WW, .377			1975	Donald Reynolds, WW, 15		Patrick Kivlehan, Eve
1981	Anthony Gwynn, WW, .331			1976	Michael Rodriguez, Boi, 12	2013	L.B. Danzler, Van, 9
1982	James Eppard, Med, .376			1977	Juan Delgado, GH, 16	2014	Ryan McBroom, Van, 11
1983	William Hance, TC, .340				David Henderson, Bel		Luke Tendler, Spo
1984	Ronald King, TC, .370			1978	Albert Richmond, WW, 17	2015	Chris Shaw, S-K, 12
1985	Keith Foley, TC, .376			1979	James Durrman, Med, 10	2016	Gio Brusa, S-K, 10
1986	Thomas LeVasseur, Spo, .372				Julio Franco, CO	2017	Curtis Terry, Spo., 12
1987	Robert Moore, Eug, .374			1980	William Darkis, CO, 25		
1988	Scott Bigham, Spo, .334			1981	Graham Conklin, Bel, 15		
1989	David Staton, Spo, .362			1982	Phillip Strom, Med, 15		
1990	Jonathan (Jay) Gainer, Spo, .356			1983	Oriol Perez, Bel, 15		
1991	Michael Neill, SO, .350			1984	Bradley Pounders, Spo, 10		
1992	Sandy Martinez, Yak, .333			1985	Daniel Lamar, TC, 17		
1993	Mark Simmons, Boi, .304			1986	John Jaha, TC, 15		
1994	Christopher Latham, Yak, .340			1987	Mark Owens, Ev, 16		
1995	Daniel Buxbaum, Boi, .329			1988	Robert Hamelin, Eug, 17		
1996	Adam Johnson, Eug, .314			1989	David Staton, Spo, 17		
1997	Goefrey Tomlinson, Spo, .338			1990	Matthew Mieske, Spo, 12		
1998	Juan Pierre, Por, .352			1991	Leon Glenn, Bend, 15		
1999	Kenneth Harvey, Spo, .397			1992	Larry Sutton, Eug, 15		
וסססו	Keimein Harvey, 5pu, .53/			1332	Larry Succom, Eug, 15		

Yearly Leaders - Stolen Bases Leaders

1955	Robert Duretto, Wen, 143	1999	Robb Qı
1956	Herman Lewis, Yak, 140	2000	Jeffrey V
1957	Herman Lewis, Yak, 114	2001	Jonatha
1958	Larry Helms, Wen, 116	2002	Jonatha
1959	Walter O'Neil, Yak, 100	2003	Conor Ja
1960	Edmund Zander, Yak, 122	2004	Chris Ca
1961	Edward Kopacz, Sal, 112	2005	Luis Val
1962	Gary Johnson, TC, 103	2006	Russell
1963	Daniel Kern, Yak, 101	2007	Garrett
1964	Clarence Jones, Sal, 120	2008	Mike Lo
1965	Michael Fiore, TC, 106	2009	Nathan
1966	Douglas Pautz, Eug, 53	2010	Yazy Arl
1967	Nick Van Lue, Eug, 77	2011	Joe Pani
1968	Ronald Cey, TC, 62	2012	Taylor A
1969	Stephen Cooley, TC, 62	2013	Yasiel B
1970	Alan Wise, Bend, 65	2014	Franklin
1971	Robert Davis, TC, 83	2015	Miguel (
1972	James Buckner, Lew, 62	2016	Kristian
1973	Jose Del Moral, Bel, 58		Eric Filia
1974	Barry Moss, Eug, 69	2017	Ryan Ki
1975	Richard Sweet, WW, 66		•
1976	Broderick Perkins, WW, 63		
1977	Barry Evans, WW, 64		
1978	Albert Richmond, WW, 60		
1979	Douglas Lulay, WW, 62		
1980	William Darkis, CO, 73		
1981	Graham Conklin, Bel, 57		
1982	Phillip Strom, Med, 71		
1983	Reginald Montgomery, Sal, 47		
1984	Bradley Hill, TC, 59		
1985	Daniel Lamar, TC, 69		
1986	Carlos Escalera, Eug, 69		
1987	Steven Hendricks, Spo, 75		
1988	John Kuehl, Spo, 65		
1989	David Staton, Spo, 72		
1990	Matthew Mieske, Spo, 63		
1991	Brian (Murph) Proctor, Yak, 61		
1992	Larry Sutton, Eug, 58		
1993	Todd Greene, Boi, 71		
1994	Paul Konerko, Yak, 58		
1995	Ryan Kane, Boi, 59		
1996	Kit Pellow, Spo, 66		
1997	Dermal Brown, Spo, 73		
1998	Jason Hart, SO, 69		
	•		

1999 2000 2001 2002 2003 2004 2005 2006 2007 2008 2009 2010 2011 2012 2013 2014 2015 2016	Robb Quinlan, Boi, 77 Jeffrey Wagner, Boi, 53 Jonathan Johnson, Boi, 61 Jonathan Nelson, Ev, 64 Conor Jackson, Yak, 60 Chris Carter, Yak, 63 Luis Valbuena, Ev, 51 Russell Canzier, Boi, 61 Garrett Baker, S-K, 64 Mike Loberg, S-K, 49 Nathan Freiman, Eug, 68 Yazy Arbelo, Yak, 55 Joe Panik, S-K, 54 Taylor Ard, Eve, 58 Yasiel Balaguert, Boi, 48 Franklin Barreto, Van, 61 Miguel Gomez, S-K, 52 Kristian Brito, Eve., 46 Eric Filia, Eve. Ryan Kirby, S-K, 65
201/	Ryan Kirby, S-K, 65

1955	Joe Jacobs, Lew, 62
1956	Joe Jacobs, Lew, 44
1957	Joe Jacobs, Lew, 37
1958	Reginald Hamilton, TC, 50
1959	Calix Bauer, TC, 26
1960	Leonard Tucker, Yak, 48
1961	Ronald Phifer, Eug, 27
1962	Victor Pagel, Sal, 36
1963	Victor Pagel, Sal, 46
1964	Cleo James, Sal, 64
1965	David May, TC, 32
1966	Billy Grabarkewitz, TC, 21
1967	Jerry Bartee, Lew, 22
1968	Robert Buckner, TC, 24
1969	Thomas Thompson, Lew, 18
1970	Phillip Bushman, Bend, 36
1971	Marc Rhea, TC, 32
1972	Nathaniel Clayton, Lew, 44
1973	Reginald Thomas, Por, 71
1974	Reginald Thomas, Por, 72
1975	George McPherson, Eug, 28
1976	Michael Wilson, Bel, 36
1977	Ozzie Smith, WW, 30
1978	Nicholas Belmonte, Boi, 52
1979	Bobby Garrett, Med, 58
1980	Aaron Cain, GH, 43
1981	Eric Davis, Eug, 40
1982	Michael Madril, Sal, 45
1983	A. Keith Thrower, Med, 62
1984	Samuel Haley, Bel, 58
1985	Michael Loggins, Eug, 35
1986	Ted Williams, Bel, 51
1987	Paul Faries, Spo, 30
1988	Lee Tinsley, SO, 42
1989	Darrell Sherman, Spo, 58
1990	D. Lee Sammons, Bend, 45
1991	Vernon Spearman, Yak, 56
1992	Renaldo Bullock, Bel, 40
1993	Christian Prieto, Spo, 36
1994	James Johnson, Spo, 39
1995	Kevin Gibbs, Yak, 38
1996	Michael Caruso, Bel, 24
Trent D	Iurrington, Boi
1997	Michael Byas, S-K, 51
1998	Juan Pierre, Por, 38

1999	Carlos Rosario, SO, 31
2000	Jamal Strong, Ev, 60
2001	Marcus Nettles, Eug, 35
2002	Marland Williams, Yak, 51
2003	Steve Garabrants, Yak, 30
2004	Yung-Chi Chen, Ev, 25
2005	Davy Gregg, Boi, 36
2006	Emmanuel Burriss, S-K, 35
2007	Michael Mitchell, TC, 32
2008	Tyson Gillies, Ev, 24
	Nate Tenbrink, Ev
2009	Hak-Ju Lee, Boi, 25
2010	Roberto Ortiz, Yak, 23
2011	Jesus Galindo, S-K, 47
2012	Jamodrick McGruder, Eve, 30
2013	Ian Parmley, Van, 28
2014	Roemon Fields, Van, 48
2015	Drew Jackson, Eve, 47
2016	Garrett Hampson, Boi., 36
2017	Steven Linkous, Boi., 37

74 75

Yearly Leaders - Slugging Average Leaders

1966	Roy Gleason, TC .532	2013	Kevin Encarnacion, Boi .514
1967	Von Joshua, TC .521	2014	Marcus Davis, Eug .537
1968	Joe Ferguson, TC .522	2015	Chris Shaw, S-K, .536
1969	lames Cardasis, RV .538	2015	Heath Quinn, S-K, .571
1970	Terry Thompson, Bend .599	2017	Daulton Varsho, Hil., .534
	Terry Thompson, Bend .565	2017	Daulton vaisilo, mii., .554
1971	, , ,		
1972	James Buckner, Lew .654		
1973	Reggie Thomas, Por .494		
1974	Richard Meily, Eug .523		
1975	Lynn Jones, Eug611		
1976	Broderick Perkins, WW .561		
1977	Juan Delgado, GH .589		
1978	Danny Thomas, Boi .653		
1979	Pedro Rabassa, Vic .597		
1980	Willie Darkis, CO .687		
1981	Anthony Gwynn, WW .612		
1982	Phillip Strom, Med .588		
1983	Bert Martinez, TC .553		
1984	Ron King, TC .506		
1985	Danny Lamar, TC .664		
1986	John Jaha, TC .558		
1987	Mark Owens, Ev .639		
1988	Bob Hamelin, Eug .604		
1989	Dave Staton, Spo .537		
1990	Jay Gainer, Spo .537		
1991	Matt Brewer, Ev .569		
1992	Larry Sutton, Eug .597		
1993	Keith Williams, Ev .535		
1994	John Donati, Boi .549		
1995	Danny Buxbaum, Boi .498		
1996	Kip Pellow, Spo .559		
1997	·		
	Dee Brown, Spo .564		
1998	Jake Weber, Ev .545		
1999	Ken Harvey, Spo .598		
2000	Lance Niekro, S-K .551		
2001	Condor Cash, Boi .576		
2002	Kevin Collins, Boi .668		
2003	Brad Veriker, S-K .551		
2004	Chris Carter, Yak .578		
2005	J.B. Tucker, Ev .580		
2006	Adam Witter, S-K .585		
2007	Greg Halma, Ev .597		
2008	Andrew Rundle, Boi .563		
2009	Gerardo Avila, Ev .582		
2010	Kevin Mailloux, Ev .576		
2011	Jabari Blash, Ev574		
76 12	Patrick Kivlehan, Ev .511		

Yearly Leaders - On-Base Average Leaders

2014 2015

2016

2017

Shane Hoelscher, TC .427

Drew Jackson, Eve, .432

Eric Filia, Eve., .450 Steven Linkous, Boi., .409

1966	Billy Grabarkewitz, TC .488
1967	NA
1968	NA
1969	James Cardasis, RV .429
1970	Bob Beall, WW .556
1971	Allan Wise, Bend .521
1972	Jerry Turner, TC .486
1973	NA
1974	William (Lin) Hamiltion, WW .464
1975	Gene Menees, WW .458
1976	Robert Kraft, Sea .474
1977	Robert Potts, Eug .435
1978	Paul Stevens, GH .517
1979	Pedro Rabassa, Vic .531
1980	Jerry Willard, CO .481
1981	Eric Davis, Eug .467
1982	Jose Gomez, WW .528
1983	Doug Reibel, Sal .466
1984	Ron King, TC .516
1985	Danny Lamar, TC .446
1986	Tom LaVaseur, Spo .498
1987	Mark Owens, Ev .479
1988	Bob Hamelin, Eug .431
1989	Darrell Sherman, Spo .459
1990	Brian Grebeck, Boi .454
1991	Joe Randa, Eug .438
1992	Larry Sutton, Eug .433
1993	Bill Mueller, Ev .425
1994	Charles Nelson, Yak .461
1995	Danny Buxbaum, Boi .446
1996	Jeremy Giambi, Spo .440
1997	Geof Tomlinson, spo .440
1998	Jake Weber, Ev .471
1999	Ken Harvey, Spo .477
2000	Brad Downing, Boi .426
2001	Brad Bouras, Boi .419
2002	David stone, S-K .435
2003	Dane Bubela, Spo .436
2004	Tug Hulett, Spo .444
2005	William Thompson, S-K .452
2006	Chad Huffman, Eug .439
2007	Josh Donaldson, Boi .470
2008	Dan Robertson, Eug .443
2009	Ryan Wheeler, Yak .461
2010	Kevin Rivers, Ev .466
2011	Shawn Payne, S-K .410
2012	Stephen Bruno, Boi .442
2013	Ronnie Richardson, Eug .475

Yearly Leaders - Games Won

1955	George Storti, Eug, 2.26	2000	Jason Farmer, S-K, 1.62	1955	Robert Roberts, Wen, 21	1991	Lenny Ayres, Ev, 8
1956	Andrew George, Sal, 2.70	2001	Jesse Foppert, S-K, 1.93	1956	Richard Young, Yak, 22		David Baumann, Yak
1957	James Bailey, Wen, 1.92	2002	Gregory Bruso, S-K, 1.99	1957	Ollie Brantley, Eug, 22		Julian Heredia, Boi
1958	Thorton Kipper, Lew, 2.72	2003	Jesse Floyd, S-K, 1.73	1958	Thornton Kipper, Lew, 23		Shawn Purdy, Boi
1959	Roger Clapp, Yak, 2.48	2004	Clint Brannon, Spo, 0.59	1959	Roger Clapp, Yak, 21		William Van Landingham, Ev
1960	Don Tarlton, TC, 2.98	2005	Michael Madsen, Van, 1.69	1960	Frederick Rick, TC, 20	1992	Michael Butler, Boi, 9
1961	Larry Danforth, Lew, 2.41	2006	Adam Cowart, S-K, 1.08	1961	Larry Danforth, Lew, 20	1993	Steven Day, Ev, 9
1962	L. William Ballou, Wen, 3.41	2007	Joshua Collmenter, Yak, 2.71	1962	Darrell Peters, Sal, 15	1994	Craig Scheffler, Yak, 8
1963	Terry Barber, Sal, 2.58	2008	Mike Loree, S-K, 2.44		C. Arthur Thompson, Wen	1995	Grant Vermillion, Boi, 12
1964	Eugene Garnell, Yak, 3.02	2009	Nicholas Greenwood, Eug, 1.71	1963	Ronald Herr, Yak, 16	1996	Thomas Darrell, Boi, 8
1965	Larry Loughlin, Eug, 2.12	2010	Josh Hungerman, TC, 2.18	1964	Philip Brown, Sal, 17	1997	Michael Riley, S-K, 9
1966	Robert Baird, Eug, 1.36	2011	Jose Campos, Ev, 2.32	1965	Samuel Cook, Wen, 15		Matthew Wise, Boi
1967	Wayne Swango, Eug, 0.88	2012	Taylor Cole, Van, .81	1966	Albert Choate, TC, 12	1998	Christopher Mears, Ev, 9
1968	Mark Ballinger, Eug, 2.79	2013	Kelvin Vasquez, Spo, 2.13		Raymond Lamb, TC		Shawn Sedlacek, Spo
1969	Craig Scramuzzo, WW, 2.33	2014	Jairo Labourt, Van, 1.77	1967	Wayne Swango, Eug, 12	1999	Craig Anderson, Ev, 10
1970	Ronald Hall, Med, 3.03	2015	Carlos Hernandez, Hil, 2.32	1968	James Alviso, Eug, 9	2000	Mark Freed, Eug, 9
1971	Gerald Lewis, Bend, 2.69	2016	Patrick Murphy, Van., 2.84		Richard Dorsch, TC 2001		Angel Guzman, Boi, 9
1972	Donald Standley, Spo, 2.33	2017	Ben Sheckler, TC, 2.60	1969	Albert Dawson, RV, 10	2002	Gabriel Ribas, Eug, 8
1973	Michael Allen, WW, 1.72			1970	Edward Cecil, Bend, 10	2003	Robert Corrado, Spo, 8
1974	Guy (Skip) Todd, Bel, 1.73				H. Wayne Sinclair, CBNB	2004	Shawn Nottingham, Ev, 9
1975	Paul Moskau, Eug, 1.50			1971	Robert Wolf, CBNB, 13	2005	Sergio Romo, S-K, 7
1976	Stephen Mura, WW, 1.37			1972	Donald Standley, Spo, 10	2006	Adam Cowart, S-K, 10
1977	Gregory Biercevicz, Bel, 0.90			1973	Esteban Texidor, Bel, 10	2007	Thomas Brewer, S-K, 9
1978	Francis Hirschy, GH, 1.99			1974	Guy (Skip) Todd, Bel, 11		Andrew De La Garza, S-K
1979	Joseph Georger, Bel, 2.18			1975	Paul Moskau, Eug, 10	2008	Wilfredo Boscan, Spo, 9
1980	R. Neil Bryant, WW, 2.51			1976	Thomas Winkelbauer, Por, 10	2009	Craig Bennigson, TC, 8
1981	Curtis Heidenreich, Eug, 2.39			1977	Gregory Biercevicz, Bel, 11	2010	Anthony Fernandez, Ev, 8
1982	Randall Newman, Bel, 1.88			1978	David Jannusch, GH, 13		Nathan Long, Van
1983	Michael Spini, WW, 1.34			1979	Edward Koziol, Vic, 9		Chris Sorce, Ev
1984	Russell Kibler, Med, 1.74			1980	Kenneth Klacza, Vic, 11	2011	Christian Bergman, TC, 7
1985	J. Clayton Parker, Bel, 1.55			1981	Robert Vavrock, Med, 9		Philip Brua, Van
1986	Richard DeLucia, Bel, 1.70			1982	Eric Berry, Med, 9		Nelson Gonzalez, TC
1987	James Campbell, Eug, 0.73			1983	Mark Bauer, Med, 12	2012	Javier Avendano, Van, 8
1988	Wesley Bliven, Bend, 2.04			1984	Gregory Brake, Med, 12		Alexander Carreras, Yak
1989	Richard Davis, Spo, 1.35			1985	Timothy Burcham, Sal, 8	2013	Andrew Leenhouts, S-K, 9
1990	David Adam, Bel, 1.43				Stephen McGuire, Sal	2014	Jason Forjet, S-K, 7
1991	Julian Heredia, Boi, 1.05				Jeffrey Shaver, Med		Michael Kelly, Eug.
1992	Mark Thompson, Bend, 1.95				Edwin West, Bel	2015	Andrew Leenhouts, S-K, 7
1993	Kristin Franco, Ev, 1.47			1986	James Peña, Ev, 10		Jared Miller, Hil.
1994	Devohn Duncan, Spo, 1.48			1987	Thomas Gordon, Eug, 9	2016	Anfernee Benitez, Hil, 7
1995	Scott Randall, Por, 1.99				Thomas Hostetler, Ev	2017	Michael Suarez, Ev., 7
1996	Dustin Mayo, Yak, 1.20			1988	Douglas Messer, Ev, 11		Andres Torres, Ev.
1997	Justin Miller, Por, 2.14			1989	Darin Kracl, SO, 10		
1998	Cary Ammons, Spo, 1.70			1990	Daniel Henrickson, Ev, 10		
1999	Wesley Crawford, Boi, 2.21						

2005

Brian Anderson, S-K, 19

Yearly Leaders - Strikeouts

			No Records Kept Prior to 1969	1955	Eugene Hayden, Wen, 166	1998	Jeffrey Hundley, Boi, 89
				1956	W. Jerry Cade, Sal, 212	1999	Aquilino Lopez, Ev, 93
1969	John Hefferon, TC, 6	2006	Juan Trinidad, S-K, 16	1957	Thomas Gibson, Wen/Sal, 186	2000	Wilton Chavez, Eug, 103
	Larry Tingle, RV	2007	Daniel Otero, S-K, 19	1958	Thornton Kipper, Lew, 193	2001	James Harden, Van, 100
1970	Alan Daniel, WW, 8	2008	Jose Guzman, Van, 15	1959	Bobby Bolin, Eug, 271		Giustavo Martinez, Ev
	H. Wayne Sinclair, CBNB	2009	Charles Ruiz, TC, 17	1960	Frederick Rick, TC, 176	2002	Andrew Sisco, Boi, 101
1971	Donald Reed, Lew, 10	2010	A.J. Griffin, Van, 15	1961	Larry Danforth, Lew, 180	2003	Richard Hill, Boi, 99
1972	Ronald Keil, Lew, 12	2011	Drew Permison, Van, 15	1962	Bruce Brubaker, Yak, 209	2004	Shawn Nottingham, Ev, 87
1973	Manuel Sarmiento, Sea, 14	2012	Ramon Madrid, Eug, 13		Matthew Gayeski, Eug	2005	Shane Lindsay, TC, 107
1974	J. Michael McNiel, Sea, 5		Tyler Mizenko, S-K	1963	Eugene Brabender, Sal, 223	2006	Cesar Valdez, Yak, 81
	W. Douglas Slocum, Bel	2013	Trent Daniel, TC, 15	1964	Eugene Garnell, Yak, 199	2007	Bruce Billings, TC, 89
1975	Charles Neal, Eug, 6	2014	Zac Curtis, Hil, 14	1965	James Nash, Lew, 190	2008	Pedro Figueroa, Van, 77
	Lawrence Rothschild, Eug		Eury Sanchez, S-K	1966	Raymond Lamb, TC, 143		Ronny Morla, Van
1976	Mark Lee, WW, 5	2015	Andrew Case, Van, 10	1967	Wayne Swango, Eug, 133	2009	Chris Kirkland, Ev, 85
	Patrick O'Brien, Boi	2016	Julian Fernandez, Boi., 13	1968	Robert Snyder, Eug, 120	2010	Edwar Cabrera, TC, 87
1977	Robert Foster, Por, 9	2017	William Ouellette, Van., 13	1969	Donald Stanhouse, TC, 88	2011	Jose Campos, Ev, 85
1978	Robert Pietroburgo, Bel, 9			1970	Richard Brown, TC, 120	2012	Javier Avendano, Van, 91
1979	Roy Moretti, Vic, 10			1971	John Franklin, TC, 134	2013	Chris Johnson, S-K, 78
1980	William Johnson, CO, 8			1972	David Paynter, WW, 150	2014	Jason Forjet, S-K, 87
1981	Richard Gaynor, Bend, 10			1973	Joseph McIntosh, WW, 117	2015	Carlos Hernandez, Hil, 93
	G. Lee Jones, Sal			1974	W. Douglas Slocum, Bel, 94	2016	Will Headean, TC, 77
1982	Edward Myers, Med, 12			1975	Paul Moskau, Eug, 92	2017	Cole Ragans, Spo., 87
1983	Douglas Scherer, Med, 8			1976	Barry Biggerstaff, GH, 123		
1984	Barry Dacus, Sal, 11			1977	Gregory Biercevicz, Bel, 97		
	Todd Frohwirth, Bend			1978	David Jannusch, GH, 131		
1985	Joseph Lynch, Spo, 12			1979	Edward Koziol, Vic, 104		
1986	Thomas Little, Bel, 13			1980	Brian Duffy, GH, 93		
1987	Keith Helton, Bel, 13			1981	Timothy Kammeyer, Sal, 108		
1988	Tony Floyd, SO, 17			1982	Eric Barry, Med, 106		
1989	Scott Centala, Eug, 9			1983	Scott Whaley, Med, 111		
	Johnny Wiggs, Bel			1984	Thomas Messier, Ev, 116		
1990	Robert Blankenship, Bend, 12			1985	Timothy Burcham, Sal, 91		
1991	Troy Percival, Boi, 12				Walter Whitehurst, Med		
1992	John Pricher, Boi, 23			1986	James Peña, Ev, 92		
1993	Matthew Mantei, Bel, 12			1987	Eric Gunderson, Ev, 99		
1994	Christopher Cochrane, SO, 14			1988	Anthony Ariola, SO, 107		
1995	Brian Scutero, Boi, 12			1989	Richard Davis, Spo, 106		
1996	Jeffrey Kubenka, Yak, 14			1990	Hillary Hathaway, Boi, 113		
1997	Jesse Travis, S-K, 16			1991	Julian Heredia, Boi, 99		
1998	Benjamin Miller, S-K, 17			1992	Mark Thompson, Bend, 102		
1999	Jay Gehrke, Spo, 13			1993	J. Bryan Harris, Boi, 96		
2000	Luke Anderson, S-K, 12			1994	J. David Vanhof, Bel, 97		
2001	Wesley Hutchison, S-K, 10			1995	Travis Thurmond, Boi, 93		
2002	Jentry Beckstead, TC, 19			1996	Brandon Leese, Bel, 90		
2003	Dustin Glant, Yak, 18			1997	Michael Riley, S-K, 96		
2004	Jim Miller, TC, 17						

Yearly Leaders - Manager of the Year

1955	No Selection	1999	TIE: Kevin Long, Spo and	MOST V	ALUABLE PLAYER	NWL CI	HAMPIONSHIP TEAM	Л	
1956	Hugh Luby, Sal		Greg Sparks, SO	No selec	tions before 1981				
1957	Hugh Luby, Eug	2000	Fred Stanley, S-K	1981	TIE: Tony Gwynn, WW &	1955	Eugene	1992	Bellingham
1958	Hillis Layne, Lew	2001	Fred Stanley, S-K		Kevin Coughlon, Med	1956	Yakima	1993	Boise
1959	Dick Wilson, Wen	2002	Steve McFarland, Boi	1982	Phil Strom, Med	1957	Wenatchee	1994	Boise
1960	John McNamara, Lew	2003	Darryl Kennedy, Spo	1983	Bert Martinez, TC	1958	Yakima	1995	Boise
1961	John McNamara, Lew	2004	Tom Beyers, Boi	1984	Sam Haley, Bel	1959	Yakima	1996	Yakima
1962	John McNamara, Lew	2005	Steve Decker, S-K	1985	Jerald Clark, Spo	1960	Yakima	1997	Portland
1963	Robbie Robertson, Lew	2006	TIE: Doug Dascenzo, Eug	1986	Dave Nash, Ev	1961	Lewiston	1998	Salem-Keizer
1964	Stan Wasiak, Sal		Steve Decker, S-K	1987	Steve Hendricks, Spo	1962	Wenatchee	1999	Spokane
1965	Cal Ripken, Sr., TC	2007	TIE: Greg Riddoch, Eug	1988	Stan Royer, SO	1963	Yakima	2000	Yakima
1966	Duke Snider, TC		Steve Decker, S-K	1989	Dave Staton, Spo	1964	Yakima	2001	Salem-Keizer
1967	Bob Malkmus, Eug	2008	Tim Hulett, Spo	1990	Matt Mieske, Spo	1965	Tri-City	2002	Boise
1968	Don Le John, TC	2009	Fred Ocasio, TC	1991	Joe Randa, Eug	1966	Tri-City	2003	Spokane
1969	Bill Berrier, RV	2010	Tim Hulett, Spo	1992	Larry Sutton, Eug	1967	Medford	2004	Boise
1970	Fred Hatfield, Lew	2011	Fred Ocasio, TC	1993	Todd Greene, Boi	1968	Tri-City	2005	Spokane
1971	Cliff Ditto, TC	2012	Clayton McCullough, Van	1994	John Donati, Boi	1969	Rogue Valley		Salem-Keizer
1972	Bob Malkmus, Lew	2013	Rob Mummau, Eve	1995	Danny Buxbaum, Boi	1970	Lewiston		Salem-Keizer
1973	No Selection	2014	J.R. House	1996	Robert Zachmann, Ev	1971	Tri-City	2008	Spokane
1974	No Selection	2015	Rob Mummau, Eve	1997	Dermal Brown, Spo	1972	Lewiston		Salem-Keizer
1975	Greg Riddoch, Eug	2016	Jesus Feliciano, Eug	1998	Jason Hart, SO	1973	Walla Walla	2010	Everett
1976	Cliff Ditto, WW	2017	Rich Miller, Van	1999	Robb Quinlan, Boi	1974	Eugene	2011	Vancouver
1977	Cliff Ditto, WW			2000	TIE: Garrett Atkins, Por	1975	Eugene	2012	Vancouver
1978	Bill Bryk, GH				Jamal Strong, Ev	1976	Walla Walla	2013	Vancouver
1979	Tom Harmon, CO			2001	J.J. Johnson, Boi	1977	Bellingham	2014	Hillsboro
1980	Jeff Scott, Bel			2002	Ismael Castro, Ev	1978	Grays Harbor	2015	Hillsboro
1981	Brad Fischer, Med			2003	Conor Jackson, Yak	1979	Central Oregon	2016	Eugene
1982	Joe Maddon, Sal			2004	Javier Herrera, Van	1980	Co-Champions:	2017	Vancouver
1983	Dennis Rogers, Med			2005	Steven Murphy, Spo		Bellingham and		
1984	Marty Scott, TC			2006	Cyle Hankerd, Yak		Eugene		
1985	Frank Funk, Eug			2007	TIE: Matthew Downs, S-K &	1981	Medford		
1986	Sal Rende, Bel				Luis Durango, Eug	1982	Salem		
1987	Rob Picciolo, Spo			2008	Dan Robertson, Eug	1983	Medford		
1988	Lenn Sakata, SO			2009	Drew Biery, S-K	1984	Tri-City		
1989	Bruce Bochy, Spo			2010	Jared Hoying, Spo	1985	Everett		
1990	Gene Glynn, Spo			2011	Joe Panik, S-K	1986	Bellingham		
1991	Tom Poquette, Eug			2012	Parick Kivlehan, Eve	1987	Spokane		
1992	Tom Kotchman, Boi			2013	L.B. Dantzler, Van	1988	Spokane		
1993	Dick Scott, SO			2014	Franklin Borreto, Van	1989	Spokane		
1994	Joe Vavra, Yak			2015	Drew Jackson, Eve	1990	Spokane		
1995	Glenn Tufts, Bel			2016	Eric Filia, Eve	1991	Boise		
1996	Joe Vavra, Yak			2017	Ryan Kirby, S-K				
1997	Jim Eppard, Por								
1998	Keith Comstock, S-K								

Yearly Standings

1955 - FIF	RST HALF				
CLUB	W	L	PCT.	GB	MANAGER
Salem	42	23	64.6%	-	Hugh Luby
Eugene	40	23	63.5%	1	Clifford Dapper
Wenatch	ee	38	26	59.4%	3 1/2 Edo Vanni
Tri-City	34	31	52.3%	8	Donald Pries
Yakima	28	35	44.4%	13	Hubert Kittle
Lewiston	22	42	34.4%	19 1/2	Hillis Layne
Spokane	20	44	31.3%	21 1/2	Edward Lake
1955 -SF(OND HAL	F			
	W	 L	PCT.	GB	MANAGER
Eugene	39	22	63.9%	-	Clifford Dapper
Wenatch		33	28	54.1%	6 Edo Vanni
Salem	33	31	51.6%	71/2	Hugh Luby
Tri-City	32	32	50.0%	8 1/2	Donald Pries
Yakima	31	34	47.7%	10	Hubert Kittle
Spokane	27	36	42.9%	13	Edward Lake
Lewiston	25	37	40.3%	14 1/2	Hillis Layne
PLAYOFF	: Eugene	defeats Sa		mes to 2	,
	RST HALF				
1956 - FIF <u>CLUB</u>	RST HALF W	L	PCT.	GB	MANAGER
		<u>L</u> 21	PCT. 69.1%	-	Hubert Kittle
CLUB Yakima Lewiston	W 47			- 9 1/2	Hubert Kittle Hillis Layne
CLUB Yakima Lewiston Tri-City	W 47 35 37	21 28 30	69.1% 55.6% 55.2%	- 9 1/2 9 1/2	Hubert Kittle Hillis Layne Donald Pries
CLUB Yakima Lewiston Tri-City Eugene	W 47 35 37 34	21 28 30 28	69.1% 55.6%	- 9 1/2 9 1/2 10	Hubert Kittle Hillis Layne Donald Pries Clifford Dapper
CLUB Yakima Lewiston Tri-City	W 47 35 37 34	21 28 30	69.1% 55.6% 55.2%	- 9 1/2 9 1/2	Hubert Kittle Hillis Layne Donald Pries
CLUB Yakima Lewiston Tri-City Eugene Wenatch Salem	W 47 35 37 34 ee 25	21 28 30 28	69.1% 55.6% 55.2% 54.8%	- 9 1/2 9 1/2 10	Hubert Kittle Hillis Layne Donald Pries Clifford Dapper 19 Edo Vanni Hugh Luby
CLUB Yakima Lewiston Tri-City Eugene Wenatch	W 47 35 37 34 ee 25	21 28 30 28 27	69.1% 55.6% 55.2% 54.8% 39	9 1/2 9 1/2 10 40.9%	Hubert Kittle Hillis Layne Donald Pries Clifford Dapper 19 Edo Vanni
CLUB Yakima Lewiston Tri-City Eugene Wenatch Salem Spokane	W 47 35 37 34 ee 25	21 28 30 28 27 39 43	69.1% 55.6% 55.2% 54.8% 39 39.1%	9 1/2 9 1/2 10 40.9% 20	Hubert Kittle Hillis Layne Donald Pries Clifford Dapper 19 Edo Vanni Hugh Luby
CLUB Yakima Lewiston Tri-City Eugene Wenatch Salem Spokane	W 47 35 37 34 ee 25 23	21 28 30 28 27 39 43	69.1% 55.6% 55.2% 54.8% 39 39.1%	9 1/2 9 1/2 10 40.9% 20	Hubert Kittle Hillis Layne Donald Pries Clifford Dapper 19 Edo Vanni Hugh Luby
CLUB Yakima Lewiston Tri-City Eugene Wenatch Salem Spokane	W 47 35 37 34 ee 25 23	21 28 30 28 27 39 43	69.1% 55.6% 55.2% 54.8% 39 39.1% 34.8%	9 1/2 9 1/2 10 40.9% 20 23	Hubert Kittle Hillis Layne Donald Pries Clifford Dapper 19 Edo Vanni Hugh Luby Joseph Rossi
CLUB Yakima Lewiston Tri-City Eugene Wenatch Salem Spokane 1956 -SEC	W 47 35 37 34 ee 25 23 COND HAL	21 28 30 28 27 39 43	69.1% 55.6% 55.2% 54.8% 39 39.1% 34.8%	9 1/2 9 1/2 10 40.9% 20 23	Hubert Kittle Hillis Layne Donald Pries Clifford Dapper 19 Edo Vanni Hugh Luby Joseph Rossi MANAGER Hubert Kittle
CLUB Yakima Lewiston Tri-City Eugene Wenatch Salem Spokane 1956 -SEC CLUB Yakima	W 47 35 37 34 ee 25 23 COND HAL W 39 39	21 28 30 28 27 39 43 F L	69.1% 55.6% 55.2% 54.8% 39 39.1% 34.8% PCT. 61.9%	9 1/2 9 1/2 10 40.9% 20 23	Hubert Kittle Hillis Layne Donald Pries Clifford Dapper 19 Edo Vanni Hugh Luby Joseph Rossi
CLUB Yakima Lewiston Tri-City Eugene Wenatch Salem Spokane 1956 -SEC CLUB Yakima Salem	W 47 35 37 34 ee 25 23 COND HAL W 39 39 37	21 28 30 28 27 39 43 F L 24	69.1% 55.6% 55.2% 54.8% 39 39.1% 34.8% PCT. 61.9% 57.4%	- 9 1/2 9 1/2 10 40.9% 20 23 GB - 2 1/2	Hubert Kittle Hillis Layne Donald Pries Clifford Dapper 19 Edo Vanni Hugh Luby Joseph Rossi MANAGER Hubert Kittle Hugh Luby
CLUB Yakima Lewiston Tri-City Eugene Wenatch Salem Spokane 1956 -SEC CLUB Yakima Salem Lewiston	W 47 35 37 34 ee 25 23 COND HAL W 39 39 37 ee	21 28 30 28 27 39 43 F L 24 29 31	69.1% 55.6% 55.2% 54.8% 39 39.1% 34.8% PCT. 61.9% 57.4% 54.4%	- 9 1/2 9 1/2 10 40.9% 20 23 GB - 2 1/2 4 1/2	Hubert Kittle Hillis Layne Donald Pries Clifford Dapper 19 Edo Vanni Hugh Luby Joseph Rossi MANAGER Hubert Kittle Hugh Luby Hillis Layne
CLUB Yakima Lewiston Tri-City Eugene Wenatch Salem Spokane 1956 -SEC CLUB Yakima Salem Lewiston Wenatch	W 47 35 37 34 ee 25 23 COND HAL W 39 39 37 ee	21 28 30 28 27 39 43 F L 24 29 31	69.1% 55.6% 55.2% 54.8% 39 39.1% 34.8% PCT. 61.9% 57.4% 54.4% 33	- 9 1/2 9 1/2 10 40.9% 20 23 GB - 2 1/2 4 1/2 50.0%	Hubert Kittle Hillis Layne Donald Pries Clifford Dapper 19 Edo Vanni Hugh Luby Joseph Rossi MANAGER Hubert Kittle Hugh Luby Hillis Layne 7 1/2 Edo Vanni
CLUB Yakima Lewiston Tri-City Eugene Wenatch Salem Spokane 1956 -SEC CLUB Yakima Salem Lewiston Wenatch Spokane	W 47 35 37 34 ee 25 23 COND HAL W 39 39 37 ee 33	21 28 30 28 27 39 43 F L 24 29 31 33 34	69.1% 55.6% 55.2% 54.8% 39 39.1% 34.8% PCT. 61.9% 57.4% 54.4% 33 49.3%	- 9 1/2 9 1/2 10 40.9% 20 23 GB - 2 1/2 4 1/2 50.0% 8	Hubert Kittle Hillis Layne Donald Pries Clifford Dapper 19 Edo Vanni Hugh Luby Joseph Rossi MANAGER Hubert Kittle Hugh Luby Hillis Layne 7 1/2 Edo Vanni Joseph Rossi

1957 - FIRST HA	LF			
CLUB W	L	PCT.	GB	MANAGER
Eugene 38	28	57.6%	-	Hugh Luby
Yakima 39	29	57.4%	-	Hubert Kittle
Salem 35	31	53.0%	3	William Brenner
Wenatchee	33	35	48.5%	6 Donald Lunberg, Berthold
Haas (6/19)				
Tri-City 29	38	43.3%	9 1/2	Donald Pries
Lewiston 25	38	39.7%	11 1/2	Hillis Layne
1957 -SECOND H	AI E			
CLUB W	L	PCT.	GB	MANAGER
Wenatchee	44	24	64.7%	- Berthold Haas
Eugene 39	30	56.5%	5 1/2	Hugh Luby
Salem 34	36	48.6%	11	William Brenner
Lewiston 33	40	45.2%	13 1/2	Hillis I avne
Yakima 30	37	44.8%	13 1/2	Hubert Kittle
Tri-City 28	41	40.6%	16 1/2	Donald Pries
PLAYOFF: Wena				
			, ,	
1958 - FIRST HA	LF			
CLUB W	L	PCT.	GB	MANAGER
Lewiston 41	25	62.1%	-	Hillis Layne
Wenatchee	36	32	52.9%	6 Berthold Haas
Yakima 35	32	52.2%	6 1/2	1.1 1 . 1.211
Tri-City 30			- '	Hubert Kittle
,	34	46.9%	10	Hubert Kittle Ray Hathaway
Eugene 28	34 35		•	Ray Hathaway Hugh Luby
,		46.9%	10	Ray Hathaway Hugh Luby Donald Lunberg, J. Vernon
Eugene 28	35	46.9% 44.4%	10 11 1/2	Ray Hathaway Hugh Luby
Eugene 28 Salem 26	35 38	46.9% 44.4%	10 11 1/2	Ray Hathaway Hugh Luby Donald Lunberg, J. Vernon
Eugene 28 Salem 26 1958 -SECOND H	35 38 IALF	46.9% 44.4% 40.6%	10 11 1/2 14	Ray Hathaway Hugh Luby Donald Lunberg, J. Vernon Kindsfather(6/3)
Eugene 28 Salem 26 1958 -SECOND H CLUB W	35 38 IALF L	46.9% 44.4% 40.6% PCT.	10 11 1/2	Ray Hathaway Hugh Luby Donald Lunberg, J. Vernon Kindsfather(6/3)
Eugene 28 Salem 26 1958 -SECOND H CLUB W Yakima 41	35 38 JALF L 28	46.9% 44.4% 40.6% PCT. 59.4%	10 111/2 14 GB	Ray Hathaway Hugh Luby Donald Lunberg, J. Vernon Kindsfather(6/3) MANAGER Hubert Kittle
Eugene 28 Salem 26 1958 -SECOND H CLUB W	35 38 JALF L 28 40	46.9% 44.4% 40.6% PCT. 59.4% 28	10 111/2 14 GB - 58.8%	Ray Hathaway Hugh Luby Donald Lunberg, J. Vernon Kindsfather(6/3) MANAGER Hubert Kittle 1/2 Berthold Haas
Eugene 28 Salem 26 1958 - SECOND H CLUB W Yakima 41 Wenatchee Lewiston 39	35 38 JALF L 28	46.9% 44.4% 40.6% PCT. 59.4%	10 111/2 14 GB	Ray Hathaway Hugh Luby Donald Lunberg, J. Vernon Kindsfather(6/3) MANAGER Hubert Kittle 1/2 Berthold Haas Hillis Layne
Eugene 28 Salem 26 1958 - SECOND H CLUB W Yakima 41 Wenatchee Lewiston 39 Eugene 38	35 38 JALF L 28 40 31	46.9% 44.4% 40.6% PCT. 59.4% 28 55.7%	10 11 1/2 14 GB - 58.8% 2 1/2	Ray Hathaway Hugh Luby Donald Lunberg, J. Vernon Kindsfather(6/3) MANAGER Hubert Kittle 1/2 Berthold Haas Hillis Layne Hugh Luby
Eugene 28 Salem 26 1958 - SECOND H CLUB W Yakima 41 Wenatchee Lewiston 39 Eugene 38 Tri-City 32	35 38 IALF L 28 40 31 34	46.9% 44.4% 40.6% PCT. 59.4% 28 55.7% 52.8%	10 111/2 14 GB - 58.8% 21/2 41/2	Ray Hathaway Hugh Luby Donald Lunberg, J. Vernon Kindsfather(6/3) MANAGER Hubert Kittle 1/2 Berthold Haas Hillis Layne
Eugene 28 Salem 26 1958 -SECOND H CLUB W Yakima 41 Wenatchee Lewiston 39 Eugene 38 Tri-City 32	35 38 IALF L 28 40 31 34 39 51	46.9% 44.4% 40.6% PCT. 59.4% 28 55.7% 52.8% 45.1% 29.2%	10 111/2 14 GB - 58.8% 21/2 41/2 10 211/2	Ray Hathaway Hugh Luby Donald Lunberg, J. Vernon Kindsfather(6/3) MANAGER Hubert Kittle 1/2 Berthold Haas Hillis Layne Hugh Luby Ray Hathaway J. Vernon Kindsfather

1959 - FIR	RST HALF						
CLUB	W	L	PCT.	GB	MANAGER		
Salem	43	26	62.3%	-	Karl Kuehl		
Lewiston	36	34	51.4%	71/2	John McNamara		
Eugene	33	33	50.0%	8 1/2	Roy Partee		
Wenatche	ee	35	36	49.3%	9 Richard Wilson		
Yakima	30	38	44.1%	12 1/2	Hubert Kittle		
Tri-City	30	40	42.9%	13 1/2	John Lohrke, Daniel Holden (6/30)		
1959 -SEC	OND HAL	.F					
CLUB	W	L	PCT.	GB	MANAGER		
Yakima	40	31	56.3%	-	Hubert Kittle		
Wenatche	ee	39	31	55.7%	1/2 Richard Wilson		
Lewiston	39	32	54.9%	1	John McNamara		
Eugene	35	38	47.9%	6	Roy Partee		
Tri-City	30	40	42.9%	9 1/2	Daniel Holden		
Salem	30	41	42.3%	10	Karl Kuehl		
PLAYOFF	: Yakima (defeats Sa	alem, 4 ga	mes to 1			
, 3							
1960 - FIF	RST HALF						
	RST HALF W	L	РСТ.	GB	MANAGER		
CLUB			PCT. 63.8%	GB -	MANAGER Clarence (Buddy) Hicks		
CLUB Yakima Tri-City	W 44 39	L			Clarence (Buddy) Hicks Chester (Whitey) McDowell		
<u>CLUB</u> Yakima	W 44 39	L 25	63.8%	-	Clarence (Buddy) Hicks		
CLUB Yakima Tri-City Lewiston	W 44 39	L 25 27	63.8% 59.1%	- 3 1/2	Clarence (Buddy) Hicks Chester (Whitey) McDowell		
CLUB Yakima Tri-City Lewiston Eugene	W 44 39 38	L 25 27 29	63.8% 59.1% 56.7%	- 31/2 5	Clarence (Buddy) Hicks Chester (Whitey) McDowell John McNamara		
CLUB Yakima Tri-City Lewiston Eugene	W 44 39 38 37 22	L 25 27 29 29	63.8% 59.1% 56.7% 56.1%	- 3 1/2 5 5 1/2	Clarence (Buddy) Hicks Chester (Whitey) McDowell John McNamara Richard Klaus		
CLUB Yakima Tri-City Lewiston Eugene Salem	W 44 39 38 37 22	L 25 27 29 29 44	63.8% 59.1% 56.7% 56.1% 33.3%	3 1/2 5 5 1/2 20 1/2	Clarence (Buddy) Hicks Chester (Whitey) McDowell John McNamara Richard Klaus Karl Kuehl		
CLUB Yakima Tri-City Lewiston Eugene Salem	W 44 39 38 37 22 21	L 25 27 29 29 44 47	63.8% 59.1% 56.7% 56.1% 33.3%	3 1/2 5 5 1/2 20 1/2	Clarence (Buddy) Hicks Chester (Whitey) McDowell John McNamara Richard Klaus Karl Kuehl		
CLUB Yakima Tri-City Lewiston Eugene Salem Wenatchee	W 44 39 38 37 22 21	L 25 27 29 29 44 47	63.8% 59.1% 56.7% 56.1% 33.3% 30.9%	3 1/2 5 5 1/2 20 1/2	Clarence (Buddy) Hicks Chester (Whitey) McDowell John McNamara Richard Klaus Karl Kuehl		
CLUB Yakima Tri-City Lewiston Eugene Salem Wenatchee	W 44 39 38 37 22 21	L 25 27 29 29 44 47	63.8% 59.1% 56.7% 56.1% 33.3% 30.9%	3 1/2 5 5 1/2 20 1/2 22 1/2	Clarence (Buddy) Hicks Chester (Whitey) McDowell John McNamara Richard Klaus Karl Kuehl Richard Wilson, Owen Friend (5/14)		
CLUB Yakima Tri-City Lewiston Eugene Salem Wenatchee 1960 -SEC CLUB Yakima	W 44 39 38 37 22 21 COND HAL	L 25 27 29 29 44 47	63.8% 59.1% 56.7% 56.1% 33.3% 30.9%	- 3 1/2 5 5 1/2 20 1/2 22 1/2 GB	Clarence (Buddy) Hicks Chester (Whitey) McDowell John McNamara Richard Klaus Karl Kuehl Richard Wilson, Owen Friend (5/14) MANAGER		
CLUB Yakima Tri-City Lewiston Eugene Salem Wenatchee 1960 -SEC CLUB Yakima	W 44 39 38 37 22 21 COND HAL W 41 42	25 27 29 29 44 47 -F L	63.8% 59.1% 56.7% 56.1% 33.3% 30.9% PCT. 56.2%	- 3 1/2 5 5 1/2 20 1/2 22 1/2 GB	Clarence (Buddy) Hicks Chester (Whitey) McDowell John McNamara Richard Klaus Karl Kuehl Richard Wilson, Owen Friend (5/14) MANAGER Clarence (Buddy) Hicks		
CLUB Yakima Tri-City Lewiston Eugene Salem Wenatchee 1960 -SEC CLUB Yakima Tri-City Lewiston	W 44 39 38 37 22 21 COND HAL W 41 42	L 25 27 29 29 44 47 -F L 32 33	63.8% 59.1% 56.7% 56.1% 33.3% 30.9% PCT. 56.2% 56.0%	- 3 1/2 5 5 1/2 20 1/2 22 1/2 GB -	Clarence (Buddy) Hicks Chester (Whitey) McDowell John McNamara Richard Klaus Karl Kuehl Richard Wilson, Owen Friend (5/14) MANAGER Clarence (Buddy) Hicks Chester (Whitey) McDowell		
CLUB Yakima Tri-City Lewiston Eugene Salem Wenatchee 1960 -SEC CLUB Yakima Tri-City Lewiston Eugene	W 44 39 38 37 22 21 COND HAL W 41 42 40	L 25 27 29 29 44 47 -F L 32 33 34	63.8% 59.1% 56.7% 56.1% 33.3% 30.9% PCT. 56.2% 56.0% 54.1%	- 3 1/2 5 5 1/2 20 1/2 22 1/2 GB - - 11/2	Clarence (Buddy) Hicks Chester (Whitey) McDowell John McNamara Richard Klaus Karl Kuehl Richard Wilson, Owen Friend (5/14) MANAGER Clarence (Buddy) Hicks Chester (Whitey) McDowell John McNamara		

CLUB	W	L	PCT.	GB	MANAGER	
Lewiston	41	25	62.1%	-	John McNamara	
Salem	40	29	58.0%	21/2	Stanley Wasiak	
Yakima	37	32	53.6%	5 1/2	Clarence (Buddy) Hicks	
Wenatchee	:34	36	48.6%	9	Verlon Walker, A.B. Himsl (6/16),	
					RichardCole (6/26)	
Eugene	31	35	47.0%	10	Richard Klaus	
Tri-City	22	48	31.4%	21	Chester (Whitey) McDowell,	
					William DeMars (6/10)	
1961 -SEC	OND HAL	F				
CLUB	W	L	PCT.	GB	MANAGER	
Yakima	42	28	60.0%	-	Clarence (Buddy) Hicks	
Lewiston	43	31	58.1%	1	John McNamara	
Eugene	38	35	52.1%	5 1/2	Richard Klaus	
Salem	34	37	47.9%	8 1/2	Stanley Wasiak	
Wenatchee	29	40	42.0%	12 1/2	Richard Cole, Robert Adams (8/4)	
Tri-City	27	42	39.1%	14 1/2	William DeMars	
PLAYOFF	: Lewistor	defeats \	/akima, 4	games to	1	
1962 - FIF	RST HALF					
CLUB	W	L	PCT.	GB	MANAGER	
Wenatchee	:39	29	57.4%	-	Joseph Macko	
Salem	38	33	53.5%	21/2	Stanley Wasiak	
Tri-City	38	33	53.5%	21/2	Thomas G. Heath	
Yakima	37	33	52.9%	3	Clarence (Buddy) Hicks	
Lewiston	31	38	44.9%	8 1/2	John McNamara	
Eugene	27	44	38.0%	13 1/2	Eldred Byerly	
	OND HAL	F				
CLUB	W	L	PCT.	GB	MANAGER	
Tri-City	40	29	58.0%	-	Thomas G. Heath	
Eugene	36	34	51.4%	41/2	Eldred Byerly	
Salem	36	34	51.4%	41/2	Stanley Wasiak	
Lewiston	35	37	48.6%	6 1/2	John McNamara	
Yakima	32	38	45.7%	8 1/2	Clarence (Buddy) Hicks	
Wenatch		33	40	45.2%	9 Joseph Macko	
PLAYOFF: Wenatchee defeats Tri-City, 4 games to 2						

1961 - FIRST HALF

Yearly Standings

		_			
1963 - FII	RST HALF				
CLUB	W	L	PCT.	GB	MANAGER
Lewistor	ı 41	28	59.4%	-	William Robertson
Yakima	38	27	58.5%	1	Clarence (Buddy) Hicks
Salem	38	28	57.6%	11/2	Stanley Wasiak
Tri-City	37	32	53.6%	4	Thomas G. Heath
Wenatche	e 27	41	39.7%	13 1/2	George Freese
Eugene	19	44	30.2%	19	George Noga
1963 -SE	COND HAI	_F			
CLUB	W	L	PCT.	GB	MANAGER
Yakima	46	29	61.3%	-	Clarence (Buddy) Hicks
Salem	43	31	58.1%	21/2	Stanley Wasiak
Lewistor	ı 36	35	50.7%	8	William Robertson
Wenatche	e36	36	50.0%	8 1/2	George Freese
Eugene	31	46	40.3%	16	George Noga, George Sobek (7/14)
Tri-City	28	43	39.4%	16	Thomas G. Heath
PLAYOFF	: Yakima	defeats Le	ewiston, 3	games to	1
1964 - FI	RST HALF	:			
CLUB	W	L	PCT.	GB	MANAGER
_	43	2.4	CD CO!		D. I

1964 - FI	1964 - FIRST HALF								
CLUB	W	L	PCT.	GB	MANAGER				
Eugene	42	24	63.6%	-	Robert Wellman				
Lewistor	า 36	28	56.3%	5	Robert Hofman				
Salem	34	30	53.1%	7	Stanley Wasiak				
Tri-City	29	38	43.3%	13 1/2	Thomas G. Heath				
Wenatche	e29	38	43.3%	13 1/2	Joseph Macko				
Yakima	28	40	41.2%	15	Hubert Kittle				
1964 -SE	COND HA	LF							
CLUB	W	L	PCT.	GB	MANAGER				
Yakima	44	28	61.1%	-	Hubert Kittle				
Salem	44	32	57.9%	2	Stanley Wasiak				
Tri-City	37	36	50.7%	71/2	Thomas G. Heath				

Jaicili		J2	J/.J/0	_	Statiley Wasiak			
Tri-City	37	36	50.7%	71/2	Thomas G. Heath			
Eugene	35	39	47.3%	10	Robert Wellman			
Lewiston	34	42	44.7%	12	Robert Hofman			
Wenatche	e28	45	38.4%	16 1/2	Joseph Macko			
PLAYOFF: Yakima defeats Eugene, 3 games to 0								

CLUB	RST HALF W	L	PCT.	GB	MANAGER
Lewistor	1 46	23	66.7%	-	Robert Hofman, William Posedel AlbertRonning
Wenatche	e39	31	55.7%	71/2	Lesley Peden
Eugene	34	34	50.0%	11 1/2	Robert Wellman
Tri-City	34	36	48.6%	12 1/2	Calvin Ripken, Sr.
Yakima	29	40	42.0%	17	Hubert Kittle
Salem	26	44	37.1%	20 1/2	Stanley Wasiak
1965 -SE	COND HAI	LF			
CLUB	W	L	PCT.	GB	MANAGER
Tri-City	47	22	68.1%	-	Calvin Ripken, Sr.
Lewistor	1 40	30	57.1%	71/2	Albert Ronning
Eugene	37	31	54.4%	9 1/2	Robert Wellman
Yakima	33	37	47.1%	14 1/2	Hubert Kittle
Wenatch	iee	27	39	40.9%	18 1/2 Lesley Peden
Salem	21	46	31.3%	25	Stanley Wasiak
PLAYOFF	: Tri-City	defeats Le	ewiston, 3	games to	0
1966					
CLUB	W	L	PCT.	GB	MANAGER
Tri-City	57	27	67.9%	-	Edwin (Duke) Snider
Eugene	44	40	52.4%	13	Hugh Luby
Yakima	39	44	47.0%	17 1/2	G. Edwin Haas
Lewistor	ı 27	56	32.5%	29 1/2	Grady Wilson
1967					
CLUB	W	L	PCT.	GB	MANAGER
Medford		33	60.7%	-	R. Anthony Eichelberger
Eugene	50	34	59.5%	1	Robert Malkmus
Tri-City	37	47	44.0%	14	Donald Le John
Lewistor		54	35.7%	21	Ray Hathaway
					,,,,,,,,,,,,,,,,,,,,,,,,,,,,,,,,,,,,,,,
1968					
CLUB	W	L	PCT.	GB	MANAGER
Tri-City	45	30	60.0%	-	Donald Le John
Eugene	41	32	56.2%	3	Nolan Campbell
Medford		43	44.2%	12	F. Harvey Koepf
Lewistor	1 30	45	40.0%	15	Leroy Majtyka
1969					
CLUB	W	L	PCT.	GB	MANAGER
Rogue Va	alley	50	29	63.3%	- William Berrier
Tri-City	41	38	51.9%	9	William Herman
Walla Wa	alla	37	42	46.8%	13 Howard Bedell
Lewistor	ı 30	49	38.0%	20	Robert Dews

Walla Walla 37 42 46.8% Lewiston 30 49 38.0% 20

1970 - NORTHERN DIVISION									
CLUB W	L	PCT.	GB	MANAGER					
Lewiston*43	37	53.8%	-	Fred Hatfield					
Walla Walla 39	41	48.8%	4	Garry Powel					
Tri-City 38	47	47.5%	5	R Martin Kenugh					

1970 - SOUTHERN DIVISION

CLUB	W	L	PCT.	GB	MANAGER
Coos Bay-North I	Bend 45	35	56.3%	-	Harry Bright
Bend	39	41	48.8%	6	Charles Silvera
Medford	36	44	45.0%	9	William Berrier

^{*} Lewiston declared champion under league rules

1971 - NORTHERN DIVISION

CLUB	W	L	PCT.	GB	MANAGE	ER
Tri-City*	50	30	62.5%	-	Clifford [Ditto
Walla W	alla	47	32	59.5%	21/2	Garry Powel
Lewistor	ı 28	51	35.4%	21 1/2	James Br	rideweser

1971 - SOUTHERN DIVISION

CLUB	W	L	PCT.	GB	MANAGER
Bend	42	36	53.8%	-	Edward Cecil
Coos Bay-North B	Bend 36	42	46.2%	6	James Reinebold
Medford	34	46	42.5%	9	William Berrier

^{*} Tri-City declared champion under league rules

1972 - NORTHERN DIVISION

CLUB	W	L	PCT.	GB	MANAGER
Lewiston	*	54	26	67.5%	- Robert Malkmus
Spokane	42	36	53.8%	11	William Berrier
Seattle	30	50	37.5%	24	Ray Washburn

1972 - SOUTHERN DIVISION

CLUB	W	L	PCT.	GB	MANAGER
Walla Walla	41	39	51.3%	-	Jack Spring
Tri-City	38	42	47.5%	3	Clifford Ditto
Coos Bay-North Ben	d 33	45	42.3%	7	Grover Resinger

^{*} Lewiston declared champion under league rules

1973 - EASTER	RN DI	VISI	ON
---------------	-------	------	----

CLOB M	L	PUI.	uВ	MANAGER
Walla Walla*51	29	63.8%	-	Clifford Ditto
Tri-City 42	38	52.5%	9	Michael Cloutier, Jerry Pomeroy (7/13), Paul Deese (7/18)
Lewiston 26	54	32.5%	25	Michael Sgobba

1973 - WESTERN DIVISION

CLUB	W	L	PCT.	GB	MANAGER
Portland	45	35	56.3%	-	Henry Robinson
Bellinghar	n42	37	53.2%	2 1/2	William Berrier
Seattle	33	46	41.8%	11 1/2	James Hoff

^{*} Walla Walla declared champion under league rules

1974 - EASTERN DIVISION

CLUB	W	L	PCT.	GB	MANAGER
Eugene 4	48	36	57.1%	-	Hugh Luby, Joseph Verbanic
Walla Walla	47	37	56.0%	1	Clifford Ditto
Lewiston :	33	51	39.3%	15	Robert Hofman, Carl (Buddy) Peterson (7/12)
Tri-City 2	27	57	32.1%	21	Carl Thompson

1974 - WESTERN DIVISION

CLUB	W	L	PCT.	GB	MANAGER
Bellingham	52	32	61.9%	-	William Berrier
Portland	50	34	59.5%	2	Frank Peters
Seattle	45	39	53.6%	7	Greg Riddoch
New Westminster	34	50	40.5%	18	John Wojcik, Gregory Werdick (7/13)

PLAYOFF: Eugene defeats Bellingham, 2 games to 1

1975 - NORTHERN DIVISION

CLUB W	L	PCT.	GB	MANAGER
Portland 42	35	54.5%	-	Frank Peters
Seattle 35	44	44.3%	8	Ronald Gibson, Douglas Peterson, Wil
				liam Tsoukalas
Bellingham17	61	21.8%	25 1/2	William Berrier

1975 - SOUTHERN DIVISION

CLUB	W	L	PCT.	GB	MANAGER
Eugene	54	25	68.4%	-	Greg Riddoch
Walla Wall	a48	31	60.8%	6	Clifford Ditto
Boise	39	39	50.0%	14 1/2	Tom Trebelhorn

PLAYOFF: Eugene defeats Portland, 2 games to 0

1976 - NORTHE	RN DIVISIO	N			
CLUB W	L	PCT.	GB	MANAG	ER
Portland 40	32	55.6%	-	Jack Spr	ing
Seattle 39	33	54.2%	1	Arthur F	Peterson
Grays Harbor26	46	36.1%	14	Carl Tho	mpson
1976 - SOUTHE	RN DIVISIOI	V			
CLUB W	L	PCT.	GB	MANAG	
Walla Walla 46	26	63.9%	-	Clifford	
Eugene 37	34	52.1%	8 1/2	Greg Ric	
Boise 33	38	46.5%	12 1/2	Tom Tre	
Bellingham30	42	41.7%	16	William	Berrier
PLAYOFF: Wall	a Walla defi	eats Portla	nd, 2 gam	es to 1	
1977 - AFFILIA	E DIVISION				
CLUB	W	L	PCT.	GB	MANAGER
Bellingham	42	26	61.8%	-	Robert Floyd
Walla Walla	41	27	60.3%	1	Clifford Ditto
Eugene	31	37	45.6%	11	John Underwood
. 3					,
1977 - INDEPEN	IDENT DIVIS	SION			
CLUB	W	L	PCT.	GB	MANAGER
Portland	44	22	66.7%	-	Steve Collette
Grays Harbor	22	44	33.3%	22	Ralph Dick
Salem	22	46	32.4%	23	Carl Thompson
PLAYOFF: Belli	ngham defe	ats Portlar	ıd, 2 game	es to 1	
1978 - NORTHE	. האו הוו ווכוס	N.I.			
CLUB	W W	L	PCT.	GB	MANAGER
Grays Harbor	VV 47	23	67.1%	-	Bill Bryk
Walla Walla	45	24	65.2%	11/2	Clifford Ditto
Bellingham	41	30	57.7%	61/2	Bob Didier
Victoria	29	40	42.0%	17 1/2	Jim Chapman
Victoria	23	40	42.0 /0	17 1/2	Jiiii Chapman
1978 - SOUTHE	RN DIVISIOI	N			
CLUB W	L	PCT.	GB	MANAG	ER
Eugene 36	34	51.4%	-	Greg Ric	ldoch
Bend 35	37	48.6%	2	Ed Nott	le
Salem 25	44	36.2%	10 1/2	Carl Tho	mpson
Boise 23	49	31.9%	14	Gerry Cr	aft
PLAYOFF: Gray	s Harbor det	feats Eugei	ne in 1 gar	ne, declar	ed league champion (rain
shortenedserie	s)				

1979 - NORTHERN	DIVISION				
CLUB	W	L	PCT.	GB	MANAGER
Walla Walla	40	30	57.1%	-	Curt Daniels
Bellingham	41	31	56.9%	-	Jeffrey Scott
Victoria	41	31	56.9%	-	Bill Bryk
Grays Harbor	19	52	26.8%	21 1/2	Danny Monzon
1979 - SOUTHERN	DIVISION				
CLUB	W	L	PCT.	GB	MANAGER
Central Oregon	43	28	60.6%	-	Tom Harmon
Medford	38	33	53.5%	5	Richard Morales
Salem	33	39	45.8%	10 1/2	Eugene Lanthorn
Eugene	30	41	42.3%	13	Greg Riddoch
PLAYOFF: Central	Oregon de	feats Wall	la Walla, 2	games to	1
1980 - NORTHERN	DIVISION				
CLUB	W	L	PCT.	GB	MANAGER
Bellingham	45	25	64.3%	-	Jeffrey Scott
Victoria	42	28	60.0%	3	James Gaddes
Walla Walla	35	34	50.7%	9 1/2	Curt Daniels
Grays Harbor	33	36	47.8%	11 1/2	Bill Bryk
1980 - SOUTHERN					
CLUB	W	L	PCT.	GB	MANAGER
Eugene	37	33	52.9%	-	Greg Riddoch
Salem	34	36	48.6%	3	Randolph Lamb
Central Oregon	31	39	44.3%	6	P.J. Carey
Medford	22	48	31.4%	15	Bradley Fischer
	iam and Ei	ugene eac	h wins 1 ga	ame, decla	ared co-champions (rain
shortenedseries)					
1001 NODTHERN	חוי יוכוסאו				
1981 - NORTHERN			DCT	CD	MANACED
CLUB	W	L	PCT.	GB	MANAGER
Bellingham	39	31	55.7%	-	Jeffrey Scott
Bend	31	39	44.3%	8	P.J. Carey
Walla Walla	29	41	41.4%	10	Bill Bryk
1981 - SOUTHERN	חוייוכוטאו				
		DCT	GB	MANACE	ח
CLUB W Medford 42		PCT. 60.0%	<u>ub</u>	MANAGE Bradley F	
Salem 36	28 34	51.4%		Rick Inga	
	34 37	47.1%	6 9	Greg Rido	
	1/	47.170	-1	THEN KILL	JULI I
PLAYOFF: Medford				_	

1982 - NI	ORTHERN	DIVISION	l				
CLUB		W	L	PCT.	GB	MANAGER	
Salem		34	36	48.6%	-	Joseph Maddon	
Bellingha	am	33	37	47.1%	1	Jeffrey Scott	
Walla W	alla	32	38	45.7%	2	James Skaalen	
1982 - S0	OUTHERN	DIVISION					
CLUB		W	L	PCT.	GB	MANAGER	
Medford		53	17	75.7%	-	Dennis Rogers	
Bend		30	40	42.9%	23	Rolando de Armas	
Eugene		28	42	40.0%	25	James Stewart	
PLAYOF	=: Salem ថ	defeats Me	edford, 2 g	games to ()		
	ASHINGT	ON DIVISI					
CLUB		W	_ <u>L</u>	PCT.	GB	MANAGER	
Bellingh		40	28	58.8%	-	Jeffrey Scott	
Walla W	alla	33	36	47.8%	71/2	Ron Mihal	
Tri-City		33	37	47.1%	8	Dave Oliver	
Spokane		23	46	33.3%	17 1/2	Ed Olsen	
1002 _ 01	REGON DI	MICION					
CLUB	W	L	PCT.	GB	ΜΔΝΔΩ	=D	
Medford		18	73.5%	-	MANAGER Dennis Rogers		
	50						
Fugene	33					_	
Eugene Bend	33 32	34	49.3%	16 1/2	Sam Me	ias	
Bend	32	34 37	49.3% 46.4%	16 1/2 18 1/2	Sam Mej Jay Ward	iias I	
Bend Salem	32 31	34 37 39	49.3% 46.4% 44.3%	16 1/2 18 1/2 20	Sam Mej Jay Ward Joseph M	iias I	
Bend Salem	32 31	34 37	49.3% 46.4% 44.3%	16 1/2 18 1/2 20	Sam Mej Jay Ward Joseph M	iias I	
Bend Salem PLAYOF	32 31 -: Medfor	34 37 39	49.3% 46.4% 44.3% Bellinghar	16 1/2 18 1/2 20	Sam Mej Jay Ward Joseph M	iias I	
Bend Salem PLAYOF	32 31 -: Medfor	34 37 39 d defeats	49.3% 46.4% 44.3% Bellinghar	16 1/2 18 1/2 20	Sam Mej Jay Ward Joseph M	iias I	
Bend Salem PLAYOFF	32 31 -: Medfor	34 37 39 d defeats	49.3% 46.4% 44.3% Bellinghar	16 1/2 18 1/2 20 n, 2 game	Sam Mej Jay Ward Joseph M s to 0	ilas I Maddon	
Bend Salem PLAYOFI 1984 - W CLUB Tri-City	32 31 F: Medfor /ASHINGT	34 37 39 d defeats ON DIVISI W	49.3% 46.4% 44.3% Bellinghar ON L	16 1/2 18 1/2 20 n, 2 game PCT.	Sam Mej Jay Ward Joseph M s to 0 GB	iias addon <u> MANAGER</u> Martin Scott	
Bend Salem PLAYOFI 1984 - W CLUB	32 31 F: Medfor /ASHINGT	34 37 39 d defeats ON DIVISI W 46	49.3% 46.4% 44.3% Bellinghar ON L 28	16 1/2 18 1/2 20 m, 2 game PCT. 62.2%	Sam Mej Jay Ward Joseph M s to 0 GB	iias addon MANAGER Martin Scott Gary Pellant	
Bend Salem PLAYOFI 1984 - W CLUB Tri-City Bellingha Everett	32 31 F: Medfor ASHINGT	34 37 39 d defeats ON DIVISI W 46 42	49.3% 46.4% 44.3% Bellinghar ON L 28 32	16 1/2 18 1/2 20 n, 2 game PCT. 62.2% 56.8%	Sam Mej Jay Ward Joseph M s to 0 GB - 4	ilas addon MANAGER Martin Scott Gary Pellant Everett (Rocky) Bridges	
Bend Salem PLAYOFI 1984 - W CLUB Tri-City Bellingha	32 31 F: Medfor ASHINGT	34 37 39 d defeats ON DIVISI W 46 42 36	49.3% 46.4% 44.3% Bellinghar ON L 28 32 38	16 1/2 18 1/2 20 n, 2 game PCT. 62.2% 56.8% 48.6%	Sam Mej Jay Ward Joseph M s to 0 GB - 4 10	iias addon MANAGER Martin Scott Gary Pellant	
Bend Salem PLAYOFI 1984 - W CLUB Tri-City Bellingha Everett Spokane	32 31 F: Medfor ASHINGT	34 37 39 d defeats ON DIVISI W 46 42 36 35	49.3% 46.4% 44.3% Bellinghar ON L 28 32 38	16 1/2 18 1/2 20 n, 2 game PCT. 62.2% 56.8% 48.6%	Sam Mej Jay Ward Joseph M s to 0 GB - 4 10	ilas addon MANAGER Martin Scott Gary Pellant Everett (Rocky) Bridges	
Bend Salem PLAYOFI 1984 - W CLUB Tri-City Bellingha Everett Spokane	32 31 =: Medfor ASHINGT	34 37 39 d defeats ON DIVISI W 46 42 36 35	49.3% 46.4% 44.3% Bellinghar ON L 28 32 38	16 1/2 18 1/2 20 n, 2 game PCT. 62.2% 56.8% 48.6%	Sam Mej Jay Ward Joseph M s to 0 GB - 4 10	iias I Maddon MANAGER Martin Scott Gary Pellant Everett (Rocky) Bridges Jack Maloof	
Bend Salem PLAYOFI 1984 - W CLUB Tri-City Bellingha Everett Spokane	32 31 =: Medfor ASHINGT am REGON DI	34 37 39 d defeats ON DIVISI W 46 42 36 35	49.3% 46.4% 44.3% Bellinghar ON L 28 32 38 39	16 1/2 18 1/2 20 m, 2 game PCT. 62.2% 56.8% 48.6% 47.3%	Sam Mej Jay Ward Joseph M s to 0 GB - 4 10 11	iias I Maddon ManaGER Martin Scott Gary Pellant Everett (Rocky) Bridges Jack Maloof	
Bend Salem PLAYOFI 1984 - W CLUB Tri-City Bellingha Everett Spokane 1984 - OI CLUB	32 31 =: Medfor ASHINGT am REGON DI	34 37 39 d defeats ON DIVISI W 46 42 36 35 VISION L	49.3% 46.4% 44.3% Bellinghar ON L 28 32 38 39	16 1/2 18 1/2 20 n, 2 game PCT. 62.2% 56.8% 48.6% 47.3%	Sam Mej Jay Ward Joseph M s to 0 GB - 4 10 11	MANAGER Martin Scott Gary Pellant Everett (Rocky) Bridges Jack Maloof	
Bend Salem PLAYOFI 1984 - W CLUB Tri-City Bellingha Everett Spokane 1984 - Ol CLUB Medford	32 31 =: Medford /ASHINGT arm REGON DI W 45	34 37 39 d defeats ON DIVISI W 46 42 36 35 VISION L 29	49.3% 46.4% 44.3% Bellinghar ON L 28 32 38 39	16 1/2 18 1/2 20 n, 2 game PCT. 62.2% 56.8% 48.6% 47.3%	Sam Mej Jay Ward Joseph M s to 0 GB - 4 10 11	MANAGER Martin Scott Gary Pellant Everett (Rocky) Bridges Jack Maloof ER Rogers Aviles	
Bend Salem PLAYOFI 1984 - W CLUB Tri-City Bellingha Everett Spokane 1984 - Ol CLUB Medford Bend	32 31 =: Medford /ASHINGT am REGON DI W 45 38	34 37 39 d defeats ON DIVISI W 46 42 36 35 VISION L 29 36	49.3% 46.4% 44.3% Bellinghar ON L 28 32 38 39 PCT. 60.8% 51.4%	16 1/2 18 1/2 20 n, 2 game PCT. 62.2% 56.8% 48.6% 47.3%	Sam Mej Jay Ward Joseph M s to 0 GB - 4 10 11 MANAGI Dennis F Ramon A	MANAGER Martin Scott Gary Pellant Everett (Rocky) Bridges Jack Maloof ER Rogers Aviles tterson	
Bend Salem PLAYOFI 1984 - W CLUB Tri-City Bellingha Everett Spokane 1984 - Ol CLUB Medford Bend Salem Eugene	32 31 =: Medford /ASHINGT am REGON DI W 45 38 35 19	34 37 39 d defeats ON DIVISI W 46 42 36 35 VISION L 29 36 39	49.3% 46.4% 44.3% Bellinghar ON L 28 32 38 39 PCT. 60.8% 51.4% 47.3% 25.7%	16 1/2 18 1/2 20 m, 2 game PCT. 62.2% 56.8% 48.6% 47.3% GB - 7	Sam Mej Jay Ward Joseph M s to 0 GB - 4 10 11 MANAGI Dennis F Ramon A Larry Pat	MANAGER Martin Scott Gary Pellant Everett (Rocky) Bridges Jack Maloof ER Rogers Aviles tterson	

1985 - W	ASHINGT	ON DIVISION	ON			
CLUB		W	L	PCT.	GB	MANAGER
Everett		40	34	54.1%	-	Joe Strain
Bellingha	am	39	35	52.7%	1	Gary Pellant
Spokane		33	41	44.6%	7	Jack Maloof
Tri-City		33	41	44.6%	7	Edwin Olsen
	REGON DI					
CLUB	W		PCT.	GB	MANAGE	
Eugene	40	34	54.1%	-	Franklin	
Bend	39	35	52.7%	1	Paul Care	,
Salem	39	35	52.7%	1	Bruce Hir	
Medford		41	44.6%	7	Grady Fu	son
PLAYOFF	: Everett	defeats Ei	ugene, 1 ga	ame to 0		
100C \N/	лсымст	ON DIVISI	ON			
CLUB	ASHINUI	W	L	PCT.	GB	MANAGER
Bellingha	ım	45	29	60.8%	-	Salvatore Rende
Everett	1111	40	34	54.1%	5	loe Strain
Spokane					6	Robert Picciolo
		39 35	35	52.7%		
Tri-City		25	49	33.8%	20	Patrick Murphy
1986 - NE	REGON DI	VISION				
CLUB	W	L	PCT.	GB	MANAGE	:D
Eugene	45	29	60.8%	-	Edward N	
Medford		31	58.1%	2	David Hu	
Salem	38	36	51.4%	7	Bruce Hir	2
Bend	21	53	28.4%	24	Edward F	
		ıam defea				еысу
PLATOIT	. Delilligi	iaiii ucica	ts Lugerie	, i gaine ti	0 0	
1987 - EA	STERN D	IVISION				
CLUB	W	L	PCT.	GB	MANAGE	ER .
Spokane	54	22	71.1%	-	Robert P	
Bend	33	42	44.0%	20 1/2	Melvin R	oberts
Medford		45	40.8%	23	David Hu	
Boise	26	50	34.2%	28		omas, Mal Fichman (7/26)
20.50			5 / 0		20	, , , , , , , , , , , , , , , , , , ,
1987 - W	ESTERN I	DIVISION				
CLUB		W	L	PCT.	GB	MANAGER
Everett		49	26	65.3%	-	Joe Strain
Eugene		45	30	60.0%	4	Rick Mathews
Salem		34	41	45.3%	15	Christopher Smith
Bellingha	am	30	46	39.5%	19 1/2	Richard Sweet
_		e defeats I	Everett, 2		-	
	•			_		

Yearly Standings

1988 - NORTHERN	I DIVISION	J					
CLUB	W	L	PCT.	GB	MANAGER		
Spokane*	42	34	55.3%	-	Steven Lubratich		
Everett	42	34	55.3%	-	Joe Strain		
Boise	30	46	39.5%	12	Mal Fichman		
Bellingham	25	51	32.9%	17	Paul Carey		
_							
1988 - SOUTHERN	DIVISION	l					
CLUB	W	L	PCT.	GB	MANAGER		
Southern Oregon	46	30	60.5%	-	Lenn Sakata		
Salem	43	33	56.6%	3	Tom Beyers		
Bend	38	38	50.0%	8	Donald Long		
Eugene	38	38	50.0%	8	Paul Kirsch		
*Declared division							
PLAYOFF: Spokan	e defeats	Southern	Oregon, 2	games to	1		
1989 - NORTHERN	I DIVISION	l					
CLUB	W	L	PCT.	GB	MANAGER		
Spokane	41	34	54.7%	-	Bruce Bochy		
Boise	35	40	46.7%	6	Mal Fichman		
Bellingham	32	43	42.7%	9	Paul Carey		
Everett	31	44	41.3%	10	Joe Strain		
1989 - SOUTHERN							
CLUB	W	L	PCT.	GB	MANAGER		
Southern Oregon	45	30	60.0%	-	Grady Fuson		
Eugene	43	33	56.6%	2 1/2	Paul Kirsch		
Salem	41	35	53.9%	4 1/2	Tom Beyers		
Bend	33	42	44.0%	12	Donald Long		
PLAYOFF: Spokan	e defeats	Southern	Oregon, 2	games to	1		
		_					
1990 - NORTHERN							
CLUB	W	_ <u>L</u>	PCT.	GB	MANAGER		
Spokane	49	27	64.5%	-	Eugene Glynn		
Yakima	36	40	47.4%	13	Jeron Royster		
Everett	35	41	46.1%	14	Deron McCue		
Bellingham	32	44	42.1%	17	Paul J. Carey		
1000 COUTUEDA	ו הוי יוכוטג	ı					
1990 - SOUTHERN			DCT	CD	MANACED		
CLUB	W		PCT.	GB -	MANAGER Tom Kotshman		
Boise	53	23	69.7%		Tom Kotchman		
Southern Oregon	40	36	52.6%	13	Grady Fuson		
Eugene	30	46	39.5%	21	Paul Kirsch		
Bend	29	47	38.2%	24	Michael Bubalo		
PLAYOFF: Spokane defeats Boise, 2 games to 1							

1991 - NORTHERN	DIVISION				
CLUB	W	L	PCT.	GB	MANAGER
Yakima	44	32	57.9%	-	Joseph Vavra
Everett	37	39	48.7%	7	Robert Ellis, Michael Bubalo (8/12)
Bellingham	37	39	48.7%	7	David Myers
Spokane	24	52	31.6%	20	Eugene Glynn
1991 - SOUTHERN	DIVISION				
CLUB	W	L	PCT.	GB	MANAGER
Boise	50	26	65.8%	-	Tom Kotchman
Eugene	42	34	55.3%	8	Thomas Poquette
Southern Oregon	40	36	52.6%	10	Grady Fuson
Bend	30	46	39.5%	20	William Stein
PLAYOFF: Boise de	feats Yaki	ma, 2 gan	nes to 0		
1992 - NORTHERN	DIVISION				
CLUB	W	L	PCT.	GB	MANAGER
Bellingham	43	33	56.6%	-	David Myers
Yakima	36	40	47.4%	7	Joseph Vavra
Everett	35	41	46.1%	8	Norman Sherry
Spokane	32	44	42.1%	11	Edgar Romero
1992 - SOUTHERN	DIVISION				
CLUB	W	L	PCT.	GB	MANAGER
Bend	43	33	56.6%	_	Eugene Glynn
Boise	40	36	52.6%	3	Tom Kotchman
Southern Oregon	39	37	51.3%	4	Christopher Pittaro
Eugene	36	40	47.4%	7	Robert Meacham
PLAYOFF: Bellingh				0	
1993 - NORTHERN	DIVISION				
CLUB	W	L	PCT.	GB	MANAGER
Bellingham	44	32	57.9%	-	Michael Goff
Everett	42	34	55.3%	2	Norman Sherry
Spokane	35	41	46.1%	9	Timothy Flannery
Yakima	30	46	39.5%	14	John Shoemaker
Tukimu	30	40	33.370		John Shoemaker
1993 - SOUTHERN	DIVISION				
CLUB	W	L	PCT.	GB	MANAGER
Boise	41	35	53.9%	-	Tom Kotchman
Eugene	40	36	52.6%	1	John Mizerock
Southern Oregon	37	39	48.7%	4	Richard Scott
Bend	35	41	46.1%	6	Howard Bedell
PLAYOFF: Boise de	feats Bell	ingham, 2	games to	0	

1994 - NORTHERN	I DIVISION	J			
CLUB	W	L	PCT.	GB	MANAGER
Yakima	49	27	64.5%	-	Joseph Vavra
Bellingham	42	34	55.3%	7	Michael Goff
Everett	37	39	48.7%	12	Michael Hart
Spokane	30	46	39.5%	19	Tye Waller
1994 - SOUTHERN	ו חוי/וכוטו	Ì			
CLUB	W	' L	PCT.	GB	MANAGER
Boise	44	32	57.9%	_	Tom Kotchman
Southern Oregon	38	38	50.0%	6	Thomas Dunton
Eugene	35	41	46.1%	9	Brian Poldberg
Bend	29	47	38.2%	15	Rudy Jaramillo
PLAYOFF: Boise d				15	ready jaranimo
		, ,			
1995 - NORTHERN			D.C	6.0	MANAGER
CLUB	W	L	PCT.	GB	MANAGER
Bellingham	43	33	56.6%	-	Glenn Tufts
Everett	37	39	48.7%	6	Orlando Gomez
Spokane	36	40	47.4%	7	Alfredo Pedrique
Yakima	28	48	36.8%	15	Joseph Vavra
1995 - SOUTHERN	ו חוייובוטא				
CLUB	W	L	PCT.	GB	MANAGER
Boise	48	27	64.0%	_	Tom Kotchman
Portland	41	34	54.7%	7	Paul J. Carey
Eugene	37	39	48.7%	11 1/2	Paul Runge
Southern Oregon	33	43	43.4%	15 1/2	Anthony DeFrancesco
PLAYOFF: Boise d					Antilony Del Tancesco
		J	3		
1996 - NORTHERN			DCT	C.D.	MANAGER
CLUB	W		PCT.	GB	MANAGER
Yakima	40	36	52.6%	-	Joseph Vavra
Bellingham	39	36	52.0%	1/2	Ozzie Virgil, Jr. (20-18), Shane
					Turner(7/28, 19-18)
Spokane	37	39	48.7%	3	Robert Herold
Everett	33	42	44.0%	6 1/2	Roger Hansen
1996 - SOUTHERN	ו חועובוחגו	Ì			
CLUB	W	L	PCT.	GB	MANAGER
Eugene	49	27	64.5%	-	lames Saul
Boise	43	33	56.6%	6	Tom Kotchman
Portland	33	43	43.4%	16	Ron Gideon
Southern Oregon	29	47	38.2%	20	Anthony DeFrancesco
PLAYOFF: Yakima	neteats F	ugene. 2 g	rames to I	J	

CLUD		DIVISION				
CLUB	W	L	PCT.	GB	MANAGE	:R
Boise	51	25	67.1%	-	Tom Koto	hman
Spokane	45	31	59.2%	6	Jeffrey Ga	arber
Everett	29	47	38.2%	22	Orlando (Gomez
Yakima	23	53	30.3%	28	Joseph V	avra
1997 - SO	UTHERN	DIVISION				
CLUB		W	L	PCT.	GB	MANAGER
Portland		44	32	57.9%	-	James Eppard
Southern	Oregon	41	35	53.9%	3	John Kuehl
Salem-Ke	eizer	40	36	52.6%	4	Shane Turner
Eugene		31	45	40.8%	13	James Saul
PLAYOFF	: Portland	d defeats E	Boise, 3 ga	mes to 2		
			_			
1998 - NO	RTHERN	DIVISION				
CLUB	W	L	PCT.	GB	MANAGE	<u>R</u>
Spokane	47	29	61.8%	-	Jeffrey G	arber
Boise	47	29	61.8%	-	Tom Koto	hman
Everett	34	42	44.7%	13	Terry Pol	Ireisz
Yakima	32	44	42.1%	15	Tony Har	ris
1998 - SO	UTHERN	DIVISION				
CLUB		W	L	PCT.	GB	MANAGER
Salem-Ke	eizer	43	33	56.6%	-	Keith Comstock
		43	33	FC C0/		J. Gregory Sparks
Southern	Oregon	43	22	56.6%	-	
Southern Portland	Oregon	43 34	42	44.7%	9	James Eppard
	Oregon					
Portland Eugene	3	34	42 52	44.7% 31.6%	9 19	James Eppard
Portland Eugene	3	34 24	42 52	44.7% 31.6%	9 19	James Eppard
Portland Eugene PLAYOFF	: Salem-k	34 24	42 52	44.7% 31.6%	9 19	James Eppard
Portland Eugene PLAYOFF 1999 - NO	: Salem-k	34 24 Keizer defe	42 52	44.7% 31.6%	9 19	James Eppard James Saul
Portland Eugene PLAYOFF 1999 - NO	: Salem-k RTHERN W	34 24 (eizer defe	42 52 eats Boise	44.7% 31.6% , 3 games	9 19 to 0	James Eppard James Saul
Portland Eugene PLAYOFF 1999 - NO CLUB	: Salem-k RTHERN W	34 24 Keizer defe DIVISION L	42 52 eats Boise PCT.	44.7% 31.6% , 3 games GB	9 19 to 0 MANAGE	James Eppard James Saul R R
Portland Eugene PLAYOFF 1999 - NO CLUB Spokane	: Salem-k RTHERN W 44	34 24 Keizer defe DIVISION L 32	42 52 eats Boise PCT. 57.9%	44.7% 31.6% , 3 games GB	9 19 to 0 <u>MANAGE</u> Kevin Loi	James Eppard James Saul R R ng Chman
Portland Eugene PLAYOFF 1999 - NO CLUB Spokane Boise	: Salem-k RTHERN W 44 43	34 24 Ceizer defe DIVISION L 32 33	42 52 eats Boise PCT. 57.9% 56.6%	44.7% 31.6% , 3 games GB - 1	9 19 to 0 MANAGE Kevin Loi Tom Koto	James Eppard James Saul R ng chman lreisz
Portland Eugene PLAYOFF 1999 - NO CLUB Spokane Boise Everett	: Salem-k RTHERN <u>W</u> 44 43 41	34 24 (eizer defe DIVISION L 32 33 35	42 52 eats Boise PCT. 57.9% 56.6% 53.9%	44.7% 31.6% , 3 games GB - 1	9 19 to 0 MANAGE Kevin Loi Tom Koto Terry Poll	James Eppard James Saul R ng chman lreisz
Portland Eugene PLAYOFF 1999 - NO CLUB Spokane Boise Everett	: Salem-k RTHERN W 44 43 41 33	34 24 Keizer defe DIVISION L 32 33 35 43	42 52 eats Boise PCT. 57.9% 56.6% 53.9%	44.7% 31.6% , 3 games GB - 1	9 19 to 0 MANAGE Kevin Loi Tom Koto Terry Poll	James Eppard James Saul R ng chman lreisz
Portland Eugene PLAYOFF 1999 - NO CLUB Spokane Boise Everett Yakima	: Salem-k RTHERN W 44 43 41 33	34 24 Keizer defe DIVISION L 32 33 35 43	42 52 eats Boise PCT. 57.9% 56.6% 53.9%	44.7% 31.6% , 3 games GB - 1	9 19 to 0 MANAGE Kevin Loi Tom Koto Terry Poll	James Eppard James Saul R ng chman lreisz
Portland Eugene PLAYOFF 1999 - NO CLUB Spokane Boise Everett Yakima	: Salem-k RTHERN W 44 43 41 33	34 24 Geizer defe DIVISION L 32 33 35 43	42 52 eats Boise PCT. 57.9% 56.6% 53.9% 43.4%	44.7% 31.6% , 3 games GB - 1 3 11	9 19 to 0 MANAGE Kevin Loi Tom Koto Terry Poll Dino Ebe	James Eppard James Saul Research Ing Chman Ireisz
Portland Eugene PLAYOFF 1999 - NO CLUB Spokane Boise Everett Yakima 1999 - SO CLUB	: Salem-k RTHERN W 44 43 41 33 UTHERN	34 24 (eizer defe DIVISION L 32 33 35 43 DIVISION W	42 52 eats Boise PCT. 57.9% 56.6% 53.9% 43.4%	44.7% 31.6% , 3 games GB - 1 3 11	9 19 to 0 MANAGE Kevin Lor Tom Koto Terry Poli Dino Ebe	James Eppard James Saul ER ng chman Ireisz I MANAGER Alan Cockrell
Portland Eugene PLAYOFF 1999 - NO CLUB Spokane Boise Everett Yakima 1999 - SO CLUB Portland	: Salem-k RTHERN W 44 43 41 33 UTHERN	34 24 Seizer defe	42 52 eats Boise PCT. 57.9% 56.6% 53.9% 43.4%	44.7% 31.6% , 3 games GB - 1 3 11 PCT. 51.3%	9 19 to 0 MANAGE Kevin Loi Tom Koto Terry Poli Dino Ebe	James Eppard James Saul ER ng chman Ireisz I MANAGER Alan Cockrell J. Gregory Sparks
Portland Eugene PLAYOFF 1999 - NO CLUB Spokane Boise Everett Yakima 1999 - SO CLUB Portland Southern	: Salem-k RTHERN W 44 43 41 33 UTHERN	34 24 Seizer defe DIVISION L 32 33 35 43 DIVISION W 39 38	42 52 eats Boise PCT. 57.9% 56.6% 53.9% 43.4% L 37 38	44.7% 31.6% , 3 games GB - 1 3 11 PCT. 51.3% 50.0%	9 19 to 0 MANAGE Kevin Lor Tom Koto Terry Poli Dino Ebe GB - 1	James Eppard James Saul ER ng chman Ireisz I MANAGER Alan Cockrell

CLUB W L PCT. GB MANAGER Yakima 41 35 53.9% - Francis (Butch) Hughes Boise 41 35 53.9% - Tom Kotchman Spokane 38 38 50.0% 3 Tom Poquette Everett 37 39 48.7% 4 Terry Pollreisz 2000 - SOUTHERN DIVISION CLUB W L PCT. GB MANAGER Eugene 40 36 52.6% - Danny Sheaffer Vancouver 39 37 51.3% 1 Dave Joppie Salem-Keizer 36 40 47.4% 4 Fred Stanley POTLand 32 44 42.1% 8 Billy White PLAYOFF: Yakima defeats Eugene, 3 games to 2 2001 - NORTHERN DIVISION CLUB W L PCT. GB MANAGER

2003 - NORTHE	RN DIVISI	ON			
CLUB W	L	PCT.	GB	MANA	GER
Spokane 50	26	65.8%	-	Darryl I	Kennedy
Yakima 45	31	59.2%	5	Bill Plu	mmer
Tri-City 33	43	43.4%	17	Ron Gio	deon
Boise 27	49	35.5%	23	Steve N	AcFarland
2003 - SOUTHE	RN DIVISIO	ON			
CLUB	W	L	PCT.	GB	MANAGER
Salem-Keizer	43	33	56.6%	-	Joe Strain
Eugene	39	37	51.3%	4	Roy Howell
Vancouver	35	41	46.1%	8	Dennis Rogers
Everett	32	44	42.1%	11	Pedro Grifol
PLAYOFF: Spok	ane defeat	s Salem-Ke	izer, 3 gar	nes to 0	
·					
2004 - EASTER					_
CLUB W	L	PCT.	GB	MANA	
Boise 42	34	55.3%	-	Tom Be	•
Spokane 41	35	53.9%	1		Kennedy
Tri-City 40	36	52.6%	2	Ron Gio	deon
Yakima 35	41	46.1%	7	Bill Plu	mmer
2004 - WESTER	או חועוכוח	N			
CLUB	W	L	PCT.	GB	MANAGER
Vancouver	42	34	55.3%	-	Dennis Rogers
Everett	41	35	53.9%	1	Pedro Grifol
Salem-Keizer	37	39	48.7%	5	Joe Strain
Eugene	26	50	34.2%	16	Roy Howell
PLAYOFF: Boise					Roy Howell
1 2711 0111 20130	. acreats v	ancouver, s	Sames to		
2005 - EASTER	N DIVISION	J			
CLUB W	L	PCT.	GB	MANA	GER
Spokane 37	39	48.7%	-	Greg Ri	ddoch
Tri-City 36	40	47.4%	1	Ron Gio	deon
Boise 34	42	44.7%	3	Trey Fo	rkerway
Yakima 30	46	39.5%	7	Jay Gaiı	
2005 11155					
2005 - WESTER					
CLUB	W	L	PCT.	GB	MANAGER
Vancouver	46	30	60.5%	-	Juan Navarrette
Salem-Keizer	45	31	59.2%	1	Steve Decker
Everett	42	34	55.3%	4	Pedro Grifol
Eugene	34	42	44.7%	12	Roy Howell
PLAYOFF: Spok	ane defeat	s Vancouve	er, 3 game	s to 2	

MANAGER Fred Ocasio

Yearly Standings

2006 - EASTERN	I DIVISION				
CLUB W	L	PCT.	GB	MANAG	ER
Boise 44	32	57.9%	-	Steve M	IcFarland
Tri-City 38	38	50.0%	6	Fred Oca	asio
Yakima 28	48	36.8%	16	Jay Gain	er
Spokane 26	50	34.2%	18	Mike Mi	cucci
2006 - WESTER	N DIVISION	I			
CLUB	W	L	PCT.	GB	MANAGER
Salem-Keizer	55	21	72.4%	-	Steve Decker
Eugene	43	33	56.6%	12	Doug Dascenzo
Vancouver	39	37	51.3%	16	Richard Magnante
Everett	31	45	40.8%	24	Dave Myers
PLAYOFF: Salem	n-Keizer de	feats Bois	e, 3 games	to 1	
2007 - EASTERN	I DIVISION				
CLUB W	L	PCT.	GB	MANAG	ER
Boise 37	39	48.7%	-	Tom Bey	yers
Tri-City 37	39	48.7%	-	Fred Oca	asio
Spokane 33	42	44.0%	3 1/2	Tim Hul	ett
Yakima 33	43	43.4%	4	Mike Be	II
2007 - WESTERI					
CLUB	W	L	PCT.	GB	MANAGER
Salem-Keizer	57	19	75.0%	-	Steve Decker
Vancouver	37	38	49.3%	19 1/2	Richard Magnante
Everett	35	41	46.1%	22	Mike Tosar
Eugene	34	42	44.7%	23	Greg Riddoch
PLAYOFF: Salem	ı-Keizer de	feats Tri-C	ity, 3 gam	es to 1	
2008 - EASTERN					
CLUB W	L	PCT.	GB	MANAG	
Spokane 51	25	67.1%	-	Tim Hul	
Boise 43	33	56.6%	8	Tom Bey	,
Tri-City 36	40	47.4%	15	Fred Oca	
Yakima 28	48	36.8%	23	Bob Did	ier
2008 - WESTER					
CLUB	W	L	PCT.	GB	MANAGER
Salem-Keizer	40	36	52.6%	-	Tom Trebelhorn
Eugene	40	36	52.6%	-	Greg Riddoch
Vancouver	34	42	44.7%	6	Richard Magnante
Everett	32	44	42.1%	8	Jose Moreno
PLAYOFF: Spoka	ne defeats	Salem-Ke	eizer, 3 gar	nes to 1	

Spokane 37 Boise 34	39 42	48.7% 44.7%	10 13	Tim Hulo Casey Ko	
Yakima 28	48	36.8%	19	Bob Didi	-
rakima 20	10	30.070	.5	Bob Biai	
2009 - WESTERN	DIVISION				
CLUB	W	L	PCT.	GB	MANAGER
Salem-Keizer	49	27	64.5%	-	Tom Trebelhorn
Everett	39	37	51.3%	10	John Tamargo
Vancouver	36	40	47.4%	13	Richard Magnante
Eugene	34	42	44.7%	15	Greg Riddoch
PLAYOFF: Salem-	Keizer def	eats Tri-Ci	ity, 3 gam	es to 1	
2010 - EASTERN I					
CLUB W	L	PCT.	GB	MANAG	
Spokane 22	16	57.9%	-	Tim Hul	
Boise 19	19	50.0%	3	Jody Dav	
Yakima 18	20	47.4%	4	Bob Didi	
Tri-City 17	21	44.7%	5	Fred Oca	isio
2010 - EASTERN	DIVISION		HALF		
Yakima 25	13	65.8%	-	Bob Didi	
Spokane 21	17	55.3%	4	Tim Hul	ett
Boise 15	23	39.5%	10	Jody Dav	
Tri-City 13	25	34.2%	12	Fred Oca	
DIVISION PLAYOF	F: Spokan	e defeats	Yakima, 2	games to	0
2010 - WESTERN				GB	
CLUB	W	L	PCT.	GB	MANAGER
Everett	27	11	71.1%	-	Jose Moreno
Salem-Keizer	17	21	44.7%	10	Tom Trebelhorn
Vancouver	17	21	44.7%	10	Richard Magnante
Eugene	15	23	39.5%	12	Greg Riddoch
2010 - WESTERN		- SECOND		GB	
Vancouver	25	13	65.8%	-	Richard Magnante
Everett 22	16	57.9%	3	Jose Moi	
Eugene 17	21	44.7%	8	Greg Rid	
Salem-Keizer	14	24	36.8%	11	Tom Trebelhorn
DIVISION PLAYOF					
NWL CHAMPIONS	SHIP: Ever	ett defeat	s Spokane	e, 2 games	to 1

PCT.

61.8% -

GB

2009 - EASTERN DIVISION

29

CLUB W
Tri-City 47

Yearly Standings Yearly Standings

2011 - EA	STERN DI	VISION - F	-IRST HAL	.F	
CLUB	W	L	PCT.	GB	MANAGER
Tri-City	22	16	57.9%	-	Fred Ocasio
Spokane	20	18	52.6%	2	Tim Hulett
Boise	17	21	44.7%	5	Mark Johnson
Yakima	13	25	34.2%	9	Audo Vicente
2011 - EA	STERN DI	VISION - S	SECOND H	ALF	
CLUB	W	L	PCT.	GB	MANAGER
Tri-City	22	16	57.9%	-	Fred Ocasio
Yakima	20	18	52.6%	2	Audo Vicente
Boise	19	19	50.0%	3	Mark Johnson
Spokane	15	23	39.5%	7	Tim Hulett
DIVISION	PLAYOFF	: Tri-City o	defeats Bo	ise, 2 gan	nes to O

2011 - WESTERN DIVISION - FIRST HALF

CLUB	W	L	PCT.	GB	MANAGER
Eugene	24	14	63.2%	-	Pat Murphy
Vancouver	24	14	63.2%	-	John Schneider
Everett	16	22	42.1%	8	Scott Steinmann
Salem-Keizer	16	22	42.1%	8	Tom Trebelhorn
2011 - WESTERN	DIVISIO	N - SECON	D HALF		
Eugene	22	16	57.9%	-	Pat Murphy
Everett	21	17	55.3%	1	Scott Steinmann
Salem-Keizer	18	20	47.4%	4	Tom Trebelhorn
Vancouver	15	23	39.5%	7	John Schneider

DIVISION PLAYOFF: Vancouver defeats Eugene, 2 games to 1 NWL CHAMPIONSHIP: Vancouver defeats Tri-City, 2 games to 1

2012 - E	ASTERN D	IVISION -	FIRST HA	LF	
CLUB	W	L	PCT.	GB	MANAGER
Yakima	21	17	55.3%	-	Audo Vicente
Tri-City	18	20	47.4%	3	Fred Ocasio
Boise	13	25	34.2%	8	Mark Johnson
Spokane	12	26	31.6%	9	Tim Hulett
2012 - EA	ASTERN D	IVISION -	SECOND I	HALF	
CLUB	W	L	PCT.	GB	MANAGER
Boise	24	14	63.2%	-	Mark Johnson
Spokane	16	22	42.1%	8	Tim Hulett
Yakima	15	23	39.5%	9	Audo Vicente
Tri-City	14	24	36.8%	10	Fred Ocasio
DIVISION	N PLAYOF	F: Boise d	efeats Yak	ima, 2 ga	mes to 1

2012 - WESTERN DIVISION - FIRST HALF

CLUB	W	L	PCT.	GB	MANAGER
Everett	28	10	73.7%	-	Rob Mummau
Eugene	24	13	64.9%	3 1/2	Pat Murphy
Vancouver	22	15	59.5%	5 1/2	Clayton McCullough
Salem-Keizer	13	25	34.2%	15	Tom Trebelhorn
2012 - WESTERI	N DIVISIO	N - SECON	ID HALF	GB	
Vancouver	24	15	61.5%	-	Clayton McCullough
Eugene	23	16	59.0%	1	Pat Murphy
Salem-Keizer	19	19	50.0%	41/2	Tom Trebelhorn
Everett	18	20	47.4%	5 1/2	Rob Mummau

DIVISION PLAYOFF: Vancouver defeats Everett, 2 games to 0 NWL CHAMPIONSHIP: Vancouver defeats Boise, 2 games to 1

Yearly Standings

2013 - SOUTHE	RN DIVISIO	ON - FIRST	HALF		
CLUB	W	L	PCT.	GB	MANAGER
Salem-Keizer	23	15	60.5%	-	Gary Davenport
Boise	21	17	55.3%	2	Gary Van Tol
Eugene	13	25	34.2%	10	Jim Gabella
Hillsboro	11	27	28.9%	12	Audo Vicente
2013 - SOUTHE	RN DIVISIO	ON - SECO	ND HALF		
CLUB	W	L	PCT.	GB	MANAGER
Salem-Keizer	24	14	63.2%	-	Gary Davenport
Hillsboro	23	15	60.5%	1	Audo Vicente
Boise	20	18	52.6%	4	Gary Van Tol
Eugene	14	24	36.8%	10	Jim Gabella
DIVISION PLAY	OFF: Boise	defeats S	alem-Keize	r, 2 gam	nes to O
2013 - NORTHE	RN DIVISI	ON - FIRS	ΓHALF		
2013 - NORTHE CLUB	RN DIVISIO W	ON - FIRST L	Γ HALF PCT.	GB	MANAGER
				GB -	MANAGER Rob Mummau
CLUB	W	L	PCT.		
CLUB Everett	W 23	L 15	PCT. 60.5%	-	Rob Mummau
CLUB Everett Vancouver	23 22	L 15 16	PCT. 60.5% 57.9%	- 1	Rob Mummau Clayton McCullough
CLUB Everett Vancouver Spokane	W 23 22 20 19	L 15 16 18 19	PCT. 60.5% 57.9% 52.6% 50.0%	- 1 3	Rob Mummau Clayton McCullough Tim Hulett
CLUB Everett Vancouver Spokane Tri-City	W 23 22 20 19	L 15 16 18 19	PCT. 60.5% 57.9% 52.6% 50.0%	1 3 4	Rob Mummau Clayton McCullough Tim Hulett
CLUB Everett Vancouver Spokane Tri-City 2013 - NORTHE	W 23 22 20 19	L 15 16 18 19 ON - SECO	PCT. 60.5% 57.9% 52.6% 50.0%	- 1 3 4 GB	Rob Mummau Clayton McCullough Tim Hulett Drew Saylor
CLUB Everett Vancouver Spokane Tri-City 2013 - NORTHE CLUB	W 23 22 20 19 RN DIVISI	L 15 16 18 19 ON - SECO L	PCT. 60.5% 57.9% 52.6% 50.0% ND HALF PCT.	- 1 3 4 GB GB	Rob Mummau Clayton McCullough Tim Hulett Drew Saylor MANAGER
CLUB Everett Vancouver Spokane Tri-City 2013 - NORTHE CLUB Everett	W 23 22 20 19 RN DIVISII W 21	L 15 16 18 19 ON - SECO L 17	PCT. 60.5% 57.9% 52.6% 50.0% ND HALF PCT. 55.3%	- 1 3 4 GB GB	Rob Mummau Clayton McCullough Tim Hulett Drew Saylor MANAGER Rob Mummau
CLUB Everett Vancouver Spokane Tri-City 2013 - NORTHE CLUB Everett Spokane	W 23 22 20 19 RN DIVISIO W 21 18	L 15 16 18 19 ON - SECO L 17 20	PCT. 60.5% 57.9% 52.6% 50.0% ND HALF PCT. 55.3% 47.4%	- 1 3 4 GB GB - 3	Rob Mummau Clayton McCullough Tim Hulett Drew Saylor MANAGER Rob Mummau Tim Hulett

NWL CHAMPIONSHIP: Vancouver defeats Boise, 2 games to 1

2014 - SOUTHERN DIVISION - FIRST HALF					
CLUB	W	L	PCT.	GB	MANAGER
Hillsboro	22	16	.579	-	J.R. House
Boise	22	16	.579	-	Gary Van Tol
Salem-Keizer	18	20	.474	4.0	Gary Davenport
Eugene	15	23	.395	7.0	Robbie Wine
2014 - SOUTHER	N DIVISIOI	N - SECON	D HALF		
CLUB	W	L	PCT.	GB	MANAGER
Hillsboro	26	12	.684	-	J.R. House
Salem-Keizer	20	18	.526	6.0	Gary Davenport
Boise	19	19	.500	7.0	Gary Van Tol
Eugene	15	23	.395	11.0	Robbie Wine
DIVISION PLAYO	FF: Hillsbo	ro defeats	Boise 2-0)	
2014 - NORTHER	N DIVISIO	N - FIRST I	HALF		
CLUB	W	L	PCT.	GB	MANAGER
Spokane	25	13	.658	-	Tim Hulett
Vancouver	25	13	.658	-	John Schneider
Tri-City	14	24	.368	11.0	Drew Saylor
Everett	11	27	.289	14.0	Dave Valle
2014 - NORTHER	N DIVISIO	N - SECON	D HALF	GB	
CLUB	W	L	PCT.	GB	MANAGER
Vancouver	21	17	.553	-	John Schneider
Tri-City	19	19	.500	2.0	Drew Saylor
Everett	17	21	.447	4.0	Dave Valle
Spokane	15	23	.395	6.0	Tim Hulett
DIVISION PLAYOFF: Vancouver defeats Spokane, 2 games to 0					

NWL CHAMPIONSHIP: Hillsboro defeats Vancouver 2-0

Yearly Standings Yearly Continued

2015 - SOUTHERN DIVISION - FIRST HALF					
CLUB	W	L	PCT.	GB	MANAGER
Hillsboro	22	 16	.579	-	Shelley Duncan
Salem-Keizer	20	18	.526	2.0	Kyle Haines
Eugene	17	21	.447	5.0	Gary Van Tol
Boise	14	24	.368	8.0	Frank Gonzalez
DOISE	14	24	.500	0.0	Trank donzaiez
2015 - SOUTHERN	חואוכוחא	- SECOND	НΔΙΕ		
CLUB	W	L	PCT.	GB	MANAGER
Hillsboro	23	15	.605	-	Shelley Duncan
Eugene	23	17	.553	2.0	Gary Van Tol
Salem-Keizer	19	19	.500	4.0	Kyle Haines
Boise	16	22	.421	7.0	Frank Gonzalez
					Frank Gunzalez
DIVISION PLAYOF	r: Hillsbor	o dereats s	saiem-ke	izer 2-i	
2015 - NORTHERN	ו טו/ווכוטאו	FIDCT U	۸۱۳		
				CD	MANACED
CLUB	W	L	PCT.	GB	MANAGER
Tri-City	22	16	.579	-	Anthony Contreras
Everett	22	16	.579	-	Rob Mummau
Spokane	19	19	.500	3.0	Tim Hulett
Vancouver	16	22	.421	6.0	John Schneider
2015 - NORTHERN					
CLUB	W	L	PCT.	GB	MANAGER
Everett	20	18	.526	-	Rob Mummau
Tri-City	20	18	.526	-	Anthony Contreras
Vancouver	18	20	.474	2.0	John Schneider
Spokane	15	23	.395	5.0	Tim Hulett
DIVISION PLAYOF	F: Tri-City	defeats Ev	erett 2-0		
NWL CHAMPIONS	HIP: Hillst	oro defeat	ts Iri-Lity	2-1	
2016 - SOUTHERN	חוייוכוסאו	CIDCT II	A. F		
				CD	MANACED
CLUB	W	L	PCT.	GB	MANAGER
Eugene	28	10	.737	-	Jose Feliciano
Hillsboro	19	19	.500	9.0	Shelley Duncan
Salem-Keizer	17	21	.447	11.0	Kyle Haines
Boise	16	22	.421	12.0	Andy Gonzalez
2046 COLITHERN	DI //C/ON	CECOND			
2016 - SOUTHERN					
CLUB	W	L	PCT.	GB	MANAGER
Eugene	26	12	.684	-	Jose Feliciano
Hillsboro	23	14	.622	2.5	Shelley Duncan
Boise	17	21	.447	9.0	Andy Gonzalez
Salem-Keizer	15	21	.417	10.0	Kyle Haines
DIVISION PLAYOF	F: Eugene	defeats Hi	llsboro 2-	1	
108					

2016 - NORTHERN DIVISION - FIRST HALF					
CLUB	W	L	PCT.	GB	MANAGER
Spokane	19	19	.500	-	Tim Hulett
Tri-City	19	19	.500	-	Ben Fritz
Everett	18	20	.474	1.0	Rob Mummau
Vancouver	16	22	.421	3.0	John Tamargo
					, ,
2016 - NORTHERN	DIVISION	ı - SECONI	HALF	GB	
CLUB	W	L	PCT.	GB	MANAGER
Everett	27	11	.711	-	Rob Mummau
Tri-City	15	23	.395	12.0	Ben Fritz
Vancouver	13	23	.361	13.0	John Tamargo
Spokane	13	24	.351	13.5	Tim Hulett
DIVISION PLAYOF					· · · · · · · · · · · · · · · · · · ·
BIVISION LATOR	. Lvcictt	ucicuts 5	pokune 2	J	
NWL CHAMPIONS	HID: Fuge	ne defeat	s Everett	7-1	
INVECTIANTIONS	niir. Luge	ile deleat	5 LVCICIL.	Z-I	
2017 - SOUTHERN	חוייובוטאו	_ EIDCT L	ΛΙ Ε		
CLUB	W	L	PCT.	GB	MANAGER
Hillsboro	22	_ _	.579	-	Shawn Roof
Eugene	21	17	.553	1.0	lesus Feliciano
Boise	19	19	.500	3.0	Scott Little
Salem-Keizer	16	22	.421	6.0	Jolbert Cabrera
Saleili-Keizei	10	22	.421	0.0	Joinett Cantera
2017 - SOUTHERN	חוייובוטאו	- CECUNIC	ו או ב		
CLUB	W	L	PCT.	GB	MANAGER
Hillsboro	19	19	.500	-	Shawn Roof
Boise	18	20	.474	1.0	Scott Little
	18	20			
Eugene Emeralds			.474	1.0	Jesus Feliciano
Salem-Keizer	13	25	.342	6.0	Jolbert Cabrera
DIVISION PLAYOF	F: Eugene	аетеатs н	IIISDOro 2	-U	
2047 NODTHERN	ו פון יוכוסא	FIRST			
2017 - NORTHERN				6.0	
CLUB	W		PCT.	GB	MANAGER
Vancouver	21	17	.553	-	Rich Miller
Tri-City	20	18	.526	1.0	Ben Fritz
Everett	17	21	.447	4.0	Jose Moreno
Spokane	16	22	.421	5.0	Matt Hagen
2017 - NORTHERN	I DIVISION	I - SECONI	HALF		
CLUB	W	L	PCT.	GB	MANAGER
Spokane	23	15	.605	-	Matt Hagen
Vancouver	22	16	.579	1.0	Rich Miller
Tri-City	20	18	.526	3.0	Ben Fritz
Everett	40	19	.500	4.0	Ioaa Marana
LVEIELL	19	19	.500	4.0	lose Morerio
DIVISION PLAYOF					Jose Moreno

Composite Standings & NWL Affiliations

CLUB	WON	LOST	PCT.
Hillsboro	210	169	55.4%
Walla Walla	611	507	54.7%
Portland	444	390	53.2%
Victoria	112	99	53.1%
Southern Oregon (Medford-Rogue Valley)	1031	927	52.7%
Boise	1338	1236	52.0%
Bellingham	915	867	51.3%
Vancouver	700	665	51.3%
Salem-Keizer	2039	2006	50.4%
Everett	1294	1280	50.3%
Eugene	2518	2520	50.0%
Yakima	1637	1702	49.0%
Tri-City	1871	1948	49.0%
Lewiston	1094	1141	48.9%
Spokane	1444	1538	48.4%
Wenatchee	729	778	48.4%
Coos Bay - North Bend	114	122	48.3%
Bend (Central Oregon)	651	757	46.24%
Seattle	182	212	46.19%
Grays Harbor	147	201	42.2%
New Westminster	34	50	40.5%

BELLINGHAM

1973-76 Los Angeles, 1977-94 Seattle, 1995-96 San Francisco

BEND

1970 Hawaii, 1971 California, 1978 Oakland, 1979-86 Philadelphia, 1987 Co-op, 1988-89 California, 1990-91 Co-op, 1992-94 Colorado. (Team known as Central Oregon 1979-80) BOISE

1975-76 Oakland, 1978 Independent, 1987-89 Independent, 1990-96 California, 1997-2000 Anaheim, 2001-14 Chicago NL, 2015- Colorado

COOS BAY-NORTH BEND

1970-72 Oakland

EUGENE

1955-58 Independent, 1959-62 San Francisco, 1963 Chicago AL, 1964-65 Philadelphia, 1966 Philadelphia/St. Louis, 1967-68 Philadelphia, 1974 Independent, 1975-83 Cincinnati, 1984-94 Kansas City, 1995-98 Atlanta, 1999-2000 Chicago NL, 2001-14 San Diego 2015- Chicago NL

EVERETT

1984-94 San Francisco, 1995- Seattle

GRAYS HARBOR

1976-78 Independent, 1979 New York NL, 1980 Independent

HILLSBORO

2013 - Arizona

Northwest League Affiliations

LEWISTON

1955-56 Independent, 1957 Philadelphia, 1958-59 Independent, 1960-66 Kansas City, 1967-70 St. Louis, 1971 Independent, 1972 Baltimore, 1973-74 Oakland <u>MEDFORD</u> 1967-68 San Francisco, 1969-71 Los Angeles, 1979-99 Oakland. (Team known as Rogue Valley 1969 and Southern Oregon 1988-99)

NEW WESTMINSTER

1974 Independent

PORTLAND

1973-77 Independent, 1995-2000 Colorado

SALEM-KEIZER

1955-60 Independent, 1961-65 Los Angeles NL, 1977-80 Independent, 1981-87 California, 1988-89 Los Angeles NL, 1997- San Francisco. (Team known as Salem prior to 1997)

SEATTLE

1972 Co-op, 1973-74 Cincinnati, 1975-76 Independent

SPOKANE

1955-56 Independent, 1972 Los Angeles NL, 1983-94 San Diego, 1995-2002 Kansas City, 2003- Texas

TRI-CITY

1955-57 Independent, 1958 Pittsburgh, 1959 Independent, 1960-61 Baltimore, 1962 Independent, 1963-64 Los Angeles AL, 1965 Baltimore, 1966-68 Los Angeles NL, 1969 Oakland, 1970-72 San Diego, 1973-74 Independent, 1983-84 Texas, 1985 Independent, 1986 Co-op, 2001-14 Colorado, 2015- San Diego

VANCOUVER

2000-10 Oakland, 2011- Toronto

VICTORIA

1978-80 Independent

WALLA WALLA

1969-71 Philadelphia, 1972 Hawaii, 1973-82 San Diego, 1983 Co-op

WENATCHEE

1955-56 Independent, 1957-58 Cincinnati, 1959-60 Independent, 1961-65 Chicago NL YAKIMA

1955-57 Independent, 1958-65 Milwaukee, 1966 Atlanta, 1990-2000 Los Angeles NL, 2001-12 Arizona

Team Nicknames NWL All-Star Teams

CURRENT NORTHWEST LEAGUE CITIES & TEAM NICKNAMES

Boise Hawks Spokane Indians

> A's 1975-76 Indians 1955-56, 1972, 1983-

Buckskins 1978 Tri-City Dust Devils

Braves 1955-60, 1962 Atoms 1961, 1965-68 Emeralds 1955-68, 1974-Angels 1963-64

Padres 1970-72

A's 1969

Everett Aquasox

Giants 1984-94 Aquasox 1995-Triplets 1973, 1983-86

Ports 1974 Hillsboro Hops

Hops 2013-Dust Devils 2001-

Vancouver Canadians Salem-Keizer Volcanoes

Canadians 2000-Senators 1955-60, 1977-81

Dodgers 1961-65, 1988-89

Angels 1982-87 Volcanoes 1997-

Hawks 1987-

Eugene Emeralds

FORMER NORTHWEST LEAGUE CITIES & TEAM NICKNAMES

Bellingham, WA New Westminster, B.C., Canada

Dodgers 1973-76 Frasers 1974

Mariners 1977-94 Portland, OR

Giants 1995-96 Mavericks 1973-77 Bend, OR (a.k.a. Central Oregon) Rockies 1995-2000

Rainbows 1970-71 Seattle, WA

> Timberhawks 1978 Rainiers 1972-76 Phillies 1979-86 Victoria, B.C., Canada

Bucks 1987-91 Mussels 1978-80

Rockies 1992-94 Walla Walla, WA

Coos Bay-North Bend, OR Phillies 1969-71

> A's 1970-73 Islanders 1972

Padres 1973-82 Grays Harbor, WA

Ports 1976 Blue Mountain Bears 1983 Wentachee, WA

Loggers 1977-78, 1980 Mets 1979 Chiefs 1955-65

Lewiston, ID Yakima, WA

> Bears 1955-64, 1990-2012 Broncs 1955-74

Medford, OR (a.k.a. Rogue Valley, So. Oregon) Braves 1965-66

> Giants 1967-68 Dodgers 1969-71

A's 1979-95

Timberjacks 1996-99

	1955	1956	1957
1B	Carl Porter, Spo	Roy Nixon, Yak	Herb Anderson, Wen/Yak
2B	Joe Jacobs, Lew	Ron Jackson, Spo	Ellis Burton, TC
3B	Tom Agosta, Sal	Hillis Layne, Lew	Hillis Layne, Lew
SS	Gene Tanselli, Sal	Elwayne Wilcox, Yak	John Keller, Eug
OF	Duane Helbig, TC	Chuck Essegian, Sal	Donald Frailey, Eug
	Herm Lewis, Yak	Lawrence Segovia, Wen	John Dunn, Sal
	Napoleon Gulley, Spo	Herm Lewis, Yak	Herm Lewis, Yak
С	Robert Duretto, Wen	Joe Rossi, Spo	Don Lundberg, Wen
UTL	William Preston, Eug	Daniel Holden, TC	Mel Krause, Eug
	Mel Krause, Sal	Vince Moreci, Yak	Danial Holden, Eug
Р	Gene Hayden, Wen	Jerry Cade, Sal	James Bailey, Wen
	George Storti, Eug	Richard Young, Yak	Charles Lybeck, Wen/Sal
	1958	1959	1960
<u>1B</u>	Bruce McIntosh, Lew	Dick Wilson, Wen	Len Tucker, Yak
<u>2B</u>	Maurice Lerner, Yak	Chuck Hiller, Eug	Raymond Tabacchi, Lew
3B	Hillis Layne, Lew	Rocky Columbo, Yak	Ed Zander, Yak
SS	Reggie Hamilton, TC	Sal Ferrera, Lew	Denis Menke, Yak
<u>OF</u>	Elio Toboso, Wen	Jerry Mason, Wen	Jose Tartabull, Eug
	Photios Anthony, Sal	Walt O'Neil, Yak	Lorne Johnson, Yak
	Arnie Hallgren, Lew	Joe Wilson, Sal	Walt O'Neil, TC
<u>C</u>	John McNamara, Lew	John McNamara, Lew	Merritt Ranew, Yak
			Harry Dunlop, TC
UTL		Mel Krause (INF), Eug	
		Layton Ducote (OF), Wen	
P	Ted Kambour, Yak	Jack Curtis, Wen	John Stokoe, Yak
	Thorton Kipper, Lew	Bobby Bolin, Eug	Fred Rick, TC
	1961	1962	10.00
1B	Mo Morhardt, Wen	Gary Johnson, TC	<u>1963</u> Danny Kern, Yak
2B	Ossie Chavarria, Lew	Rafael Gomez, Yak	Jim Lefebvre, Sal
	Dick Green, Lew	Ronald Campbell, Wen	Ernie Foli, TC
<u>3B</u> SS	Michael Sinnerud, Yak	Walt Hriniak, Yak	Ted Kubiak, Lew
<u>OF</u>	Jesus Alou, Eug	Nelson Mathews, Wen	Phil Borders, Wen
	Dick Bogard, Sal	Emiliano Telleria, TC	Vic Pagel, Sal
	Jim Barbieri, Sal	Ethan Blackaby, Yak	Lorne Johnson, Yak
<u>C</u>	Bob Barton, Eug;	Rico Carty, Yak	Butler Powell, Yak
	John McNamara, Lew;	John McNamara, Lew	
	Bill Bryan, Lew	 C+	F!l V-l-
<u>P</u>	Larry Danforth, Lew	Larry Staab, Sal	Dave Eilers, Yak
	Lazaro Gomez, Eug	Ed Nottle, TC	Terry Barber, Sal

NWL All-Star Teams

NWL All-Star Teams

	1964	1965	1966
1B	Dick McLauglin, Sal	Mike Fiore, TC	Doug Paultz, Eug
2B	Rafael Gomez, Yak	Felix Milan, Yak	Billy Grabarkewitz, TC
3B	Winston Llenas, TC	Bill Southworth, Yak	Bob Young, Eug
SS	John Donaldson, Lew	Bobby Floyd, TC	Tony Canzano, TC
OF	Clarence Jones, Sal	Arlie Burge, Lew	Roger Nelson, Eug
	Bill Robinson, Yak	Dave May, TC	Oscar Brown, Yak
	Jack Warner, TC	Herman Rathman, TC	Roy Gleason, TC
			Terry Heizenrader, TC
С	Jim Campanis, Sal	Jim Procopio, Wen	Ted Sizemore, TC
	Del Bates, TC	George Farson, TC	<u></u>
UTL		<u></u>	Larry Vlasin, Lew
Р	Bill Edgerton, Lew	Sam Cook, Wen	Bob Baird, TC
	Phil Brown, Sal	Larry Loughlin, Eug	Mike Mathwig, TC
	1967	1968	1969
<u>1B</u>	Nick Van Lue, Eug	Andre Thorton, Eug	Ed Goldstone, WW
2B	Robert Leatherwood, Eug	Patrick Locanto, Eug	Tommy Thompson, Lew
3B	Noel Finley, Med	Ron Cey, TC	Bob Buckner, Med
SS	Alfonso Mairena, Lew	Lucky Thompson, Lew	Tommy Sandt, TC
			Ed Crosby, Lew
OF	Jim Magnuson, Eug	Bill Brooks, Lew	James Cardasis, Med
-	Von Joshua, TC	George Foster, Med	Robert Long, Med
	Gary York, Med	Joe Ferguson, TC	Stephen Cooley, TC
С	John Martinez, Eug	Stephen Krines, TC	Jim Dietz, WW
	Jerry Muse, Med		
UTL		Reid Braden, Eug	Stephen Krines, Med
P	Wayne Swango, Eug	Richard Dorsch, TC	Don Stanhouse, TC
	Dale Spier, Med	Ronald Henson, Eug	Ted Gilje, Med
	1970	1971	1972
<u>1B</u>	Bob Beall, WW	Tom Kostolsky, Med	Tim Steele, Spo
2B	Jim Van Wyck, Bend	Kurt Russell, Bend	Kim Andrew, Lew
3B	Dan Joost, CBNB	Marc Rhea, TC	Dan Joost, WW
SS	Dave Ristig, Med	Victor Diaz, Lew	Jim Van Wyck, WW
<u>OF</u>	Lloyd Hutchinson, WW	Dane lorg, WW	Jim Buckner, Lew
	Phil Bushman, Bend	Allan Wise, Bend	Nathaniel Clayton, Lew
	Doug Hunt, TC	John Scott, TC	Jerry Turner, TC
С	Mike Ivie, TC	John Dusenbury, WW	Michael Satterlee, Lew
	Stephen Krines, Med	Tom Trebelhorn, Bend	
UTL			John Snider, Spo
			Craig Settles, TC
<u>P</u>	Dan Spillner, TC	John Franklin, TC	Ed House, Lew
	Greg Millikan, Lew	Bob Wolf, CBNB	Don Standley, Spo

1973	1974	1975
Bill Hobbs, Lew	Mark Lucich, Eug	Mark Lucich, Eug
Ed Cervantes, TC	Ed Cervantes, Por	Tom Watkins, Eug_
Michael Dupree, WW	Gene Delyon, WW	John Helfrick, Por
Mike Champion, WW	Robert Waits, Por	Darrell Woodard, Boi
Kent Froede, TC	Clifton Holland, Por	Don Reynolds, WW
Bob Cummings, Sea	Terrence Jones, Por	George McPherson, Eug
Terrence Jones, Por	Jeff Leonard, Bel	Lynn Jones, Eug
Gerald Stone, WW	Bill Hamilton, WW	Rick Sweet, WW
	Dick Meily, Eug	Michael Rodriguez, Boi
		Paul Gilmartin, Sea
		Steve Collette. Por
Joe McIntosh, WW	Rick Sutcliffe, Bel	George Benson, Sea
Gene Lanthorn, Por	James Emery, Por	Paul Moskau, Eug
Mike Allen, WW	Guy Todd, Bel	Rick Hicks, Por
	Keith Halgerson, Sea	Ron Gill, WW
1976	1977	1978
George Kaage, Bel	Greg Jackson, Eug	Emil Drzayich, Boi
Steve Collette, Por	Barry Evans, WW	Jerry Johnson, WW
Paul O'Neil, WW	Tom Kotchman, Eug	Jim Gattis, GH
Edward Cervantes, Por	Ozzie Smith, WW Mobil Co	ox, WW
Ron McNeely, Boi	Patrick Ingraham, Eug	Albert Richmond, WW
Robert Kraft, Sea	Robert Blakley, WW/GH	Nick Belmonte, Boi
Duane Walker, Eug	Dave Henderson, Bel	Paul Stevens, GH
Doug Wantz, Por	Tom Johnson, GH	Ray Corbett, Eug
	Rodolfo Arias, Bel	Darryl Cias, Sal
Mike Rodriguez, Boi	Juan Delgado, GH	Danny Thomas, Boi
	Paul Kirsch, Sal	
		Kevin Jacobsen, Eug
George Benson, Sea	Greg Biercevicz, Bel	Jack Hobbs, Bel
Scott Brown, Eug	John Dunn, Por	David Jannusch, GH
Barry Biggerstaff, GH	Joey McLaughlin, Por	Dale Mohoric, Vic
Steve Mura, WW	Eric Mustad, WW	Randy Miller, WW
Bill Joseph, WW	John Yandle, WW	Robert Pietroburgo, Bel
	Bill Hobbs, Lew Ed Cervantes, TC Michael Dupree, WW Mike Champion, WW Kent Froede, TC Bob Cummings, Sea Terrence Jones, Por Gerald Stone, WW Reggie Thomas, Por Joe McIntosh, WW Gene Lanthorn, Por Mike Allen, WW 1976 George Kaage, Bel Steve Collette, Por Paul O'Neil, WW Edward Cervantes, Por Ron McNeely, Boi Robert Kraft, Sea Duane Walker, Eug Doug Wantz, Por Mike Rodriguez, Boi George Benson, Sea Scott Brown, Eug Barry Biggerstaff, GH	Bill Hobbs, Lew Ed Cervantes, TC Michael Dupree, WW Mike Champion, WW Robert Waits, Por Kent Froede, TC Bob Cummings, Sea Terrence Jones, Por Gerald Stone, WW Reggie Thomas, Por Joe McIntosh, WW Gene Delyon, WW Rick Sutcliffe, Bel Gene Lanthorn, Por Mike Allen, WW Gene Delyon, WW Rick Guy Todd, Bel Gene Lanthorn, Por Mike Allen, WW Gene Lanthorn, Por Mike Allen, WW Gene George Kaage, Bel Steve Collette, Por Paul O'Neil, WW For Monkolely, Boi Robert Kraft, Sea Robert Blakley, WW/GH Duane Walker, Eug Doug Wantz, Por George Benson, Sea Greg Biercevicz, Bel Scott Brown, Eug Barry Biggerstaff, GH Joey McLaughlin, Por

NWL All-Star Teams

NWL All-Star Teams

	1979	1980	1981
1B	Emil Drzayich, Vic	Monte McAbee, CO	Brick Smith, Bel
2B	Roy Clark, Bel	Juan Samuel, CO	Dennis Seatts, Eug
		Paul Serna, Bel	
3B	John Seefried, Sal	Kevin McGann, Bel	Graham Conklin, Bel
SS	Julio Franco, CO	Rod Murphy, Vic	Steve Kiefer, Med
OF	Bobby Garrett, Med	Ron Little, Eug	Eric Davis, Eug
	Ramon Estepa, Bel	George Perez, WW	Kevin Coughlin, Med
	Aaron Cain, WW	Crestwell Pratt, Eug	Phil Bradley, Bel
			Ricky Nelson, Bel
С	Herb Orensky, CO	Jerry Willard, CO	William Worden, Sal
			Scot Mitchell, Med
			Ricky Wilson, Bel
DH	Doug Lulay, WW	Willie Darkis, CO	<u></u>
UTL	Jim Durrman, Med		
<u>P</u>	Michael Barba, WW	Mike Couchee, GH	Brian Hunter, Bend
	David Froelich, WW	William Johnson, CO	Mark Langston, Bel
	Ed Koziol, Vic	Ken Klacza, Vic	
	Mike Ramsey, Eug	Jeff Stottlemyre, Bel	<u></u>
	Mark Runyan, Sal	Ed Vandeberg, Bel	
	1982	1983	1984
<u>1B</u>	Jim Eppard, Med	Jose Tolentino, Med	Ron Gideon, Bend
2B	Brian Graham, Med	Keith Thrower, Med	Greg Litton, Ev
3B	Chris James, Bend	Robert Martinez, TC	Brad Pounders, Spo
SS	Ray Thoma, Med	Tony Evans, Eug	Sergio Perez, Bend
<u>OF</u>	Tony Laurenzi, Med	Oriol Perez, Bel	Sam Haley, Bel
	Gregory Key, Sal	Larry Beardman, Med	Kevin Bootay, TC
	Roger Hill, Bel	Mike O'Hara, Sal	Brad Hill, TC
<u>C</u>	Terry McGriff, Eug	Bill Hance, TC	Dan Winters, Med
		Greg Toler, Eug	
DH	Phil Strom, Med	Jose Canseco, Med	Robyn Amble, TC
<u>P</u>	Eric Berry, Med	Mike Fulmer, Med	Greg Brake, Med
	Edward Myers, Med	Mark Bauer, Med	Jim Walker, Bel
	1985	1986	1987
<u>1B</u>	Jim McCollom, Sal	Nathan Olgesbee, Eug	Steve Hendricks, Spo
2B	Julio Alcala, Eug	John Toal, Ev	Paul Faries, Spo
<u>3B</u>	Dave Cortez, TC	Anthony Pellegrino, Spo	Mark Owens, Eug
<u>SS</u>	John Verducci, Ev	Tom LeVasseur, Spo	Jose Valentin, Spo
<u>OF</u>	Ron Jones, Bend	Lee Stevens, Sal	Ken Griffey, Jr., Bel
	Mike Loggins, Eug	Drew Stratton, Med	Bobby Moore, Eug
	Jerald Clark, Spo	Dave Nash, Ev	Jeff Mace, Boi
<u>C</u>	Chris Jelic, Eug	Mike Knapp, Sal	Andy Skeels, Spo
DH	Keith Foley, TC	Carlos Escalera, Eug	Jorge Pedre, Eug
<u>P</u>	Randy McCament, Ev	Gary Blouin, Eug	Mike Erb, Sal
116	Dave Otto, Med	Jim Peña, Ev	Jim Campbell, Eug

	1988	1989	1990
1B	Bob Hamelin, Eug	Fred Cooley, SO	Jay Gainer, Spo
2B	Scott Bingham, Spo	Kevin Higgins, Spo	Giovanni Miranda, Eug
3B	Stan Royer, SO	Craig Paquette, SO	Mike Galle, Yak
SS	Rafael Bournigal, Sal	Tim Wallace, Boi	Kevin Farlow, Spo
OF	Shannon Coppell, EV	Kevin Long, Eug	Matt Mieske, Spo
	Jeff Mace, Boi	Darrell Sherman, Spo	Eric Booker, SO
	Braulio Castillo, Sal	Steve Hosey, Ev	Mark Dalesandro, Boi
С	Eddie Tucker, Ev	Mike Piazza, Sal	Eric Helfand, SO
DH	John Kuehl, Spo	Dave Staton, Spo	Brian Stephens, Bel
Р	Tony Floyd, SO	Rick Davis, Spo	Hilly Hathaway, Boi
	Kevin MacLeod, SO	Kerry Knox, Spo	Randy Powers, Boi
			•
	1991	1992	1993
<u>1B</u>	Murph Proctor, Yak	Larry Sutton, Eug	Jason Thompson, Spo
2B	Eddy Diaz, Bel	Steve Sisco, Eug	Mark Simmons, Boi
3B	Joe Randa, Eug	Mark Sobolewski, SO	Doug Newstrom, Yak
SS	Brent Gates, SO	Jason Bates, Bend	Brett King, Ev
<u>OF</u>	Mike Neill, SO	Terrence Frazier, SO	Todd Greene, Boi
	Matt Brewer, Ev	Papo Ramos, Ev	Aaron latarola, Boi
	Mark Johnson, Eug	Bill Robbs, Spo	Keith Williams, Ev
С	Frank Charles, Ev	Chris Abbe, Yak	Mike Sweeney, Eug
DH	Leon Glenn, Bend	Fred McNair, Bel	Sal Fasano, Eug
<u>P</u>	Mike Hampton, Bel	Mike Butler, Boi	Bob Wolcott, Bel
	Julian Heredia, Boi	Mark Thompson, Bend	Glenn Dishman, Spo
	Ken Grundt, Ev	Chris Eddy, Eug	Matt Mantei, Bel
	Troy Percival, Boi	John Pricher, Boi	Steve Day, Ev
	1994	1995	1996
<u>1B</u>	John Donati, Boi	Danny Buxbaum, Boi	Rob Zachmann, Ev
2B	Chris Dean, Bel	Jon Watson, Bel	Doug Livingston, Por
			Tony Zuniga, Bel
<u>3B</u>	Greg Morris, Boi	Ryan Kane, Boi	Brain Rust, Eug
SS	Eric Martins, SO	Miguel Tejada, SO	Mike Caruso, Bel
<u>OF</u>	Ben Grieve, SO	Kevin Gibbs, Yak	Justin Bowles, SO
	Chris Latham, Yak	Kevin Ham, Boi	Adam Johnson, Eug
	Dante Powell, Ev	Joe Trippy, Eug	Nate Murphy, Boi
<u>C</u>	Bret Hemphill, Boi	Patrick Hallmark, Spo	Matt Curtis, Boi
			Dax Norris, Eug
DH	Pookie Jones, Bend	James Vida, Spo	Steve Hacker, Eug
	Paul Konerko, Yak		
P	John Vanhof, Bel	Marc D'Alessandro, Por	Ken Vining, Bel
	Marino Santana, Bel	Travis Thurmond, Boi	Brandon Leese, Bel
	Bubba Dixon, Spo	Adam Butler, Eug	Jeff Kubenka, Yak
	Tim Grieve, Eug	Grant Vermillion, Boi	Mick Pageler, Bel

NWL All-Star T	eams
----------------	------

	1997	1998	1999
1B	Mark Burke, Eug	Jason Hart, SO	Sean McGowan, S-K
	Nick Leach, Yak		<u></u>
2B	Travis Young, S-K	Jason Huisman, Boi	Alfredo Amezaga, Boi
3B	Adam Piatt, SO	Henry Calderon, Spo	G.J. Raymundo, Spo
SS	Nelson Castro, Boi	Chone Figgins, Por	Mark Ellis, Spo
OF	Dermal Brown, Spo	Jeremy Dodson, Spo	Kirk Asche, SO
	Casey Child, Boi	Juan Pierre, Por	Michael O'Keefe, Boi
	Juan LeBron, Spo	Jake Weber, Ev	Chris Snelling, Ev
С	Jason Dewey, Boi	Paul Phillips, Spo	Gerald Laird, SO
DH	Mike Marchiano, Ev	Bill Mott, Boi	Ken Harvey, Spo
P	Mike Riley, S-K	Cary Ammons, Spo	Cam Esslinger, Por
	Matt Wise, Boi	Jeff Hundley, Boi	Craig Anderson, Ev
	Clint Chrysler, Ev	Chris Mears, Ev	Jay Gehrke, Spo
	Ara Petrosian, Por	Shawn Sedlacek, Spo	Tony Cogan, Spo
		Chris Demouy, Boi	Bryan Mazur, SO
		Benji Miller, S-K	
	2000	2001	2002
<u>1B</u>	Garrett Atkins, Por	Brad Bouras, Boi	Jon Nelson, Ev
		Greg Dobbs, Ev	<u></u>
2B	Blake Blasi, Eug	Tim Merritt, Ev	Ismael Castro, Ev
		Dan Uggla, Yak	<u></u>
3B	Lance Niekro, S-K	Corey Slavik, Boi	Donnie Hood, Boi
SS	Freddie Bynum, Van	Jason Bartlett, Eug	Oscar Materano, TC
OF	Jamal Strong, Ev	Matt Allegra, Van	Carlos Arroyo, Ev
	Nick Alvarez, Yak	Syketo Anderson, Boi	Gary Harris, Ev
	Brad Hawpe, Por	J.J. Johnson, Boi	Freddy Lewis, S-K
С	Trey Lunsford, S-K	Casey Myers, Van	Rene Rivera, Ev
	Ryan Jorgensen, Eug		<u></u>
DH	Brad Downing, Boi	Greg Sain, Eug	Micah Hoffpauir, Boi
P	Wilton Chavez, Eug	Angel Guzman, Boi	Greg Bruso, S-K
	Mark Freed, Eug	Dontrelle Willis, Boi	Jared Doyle, Yak
	Charlie Thames, Boi	Wes Hutchison, S-K	Andy Sisco, Boi
	Adrian Aguilera, Yak	Jorge Sosa, Ev	Gabe Ribas, Eug
		Brett Price, Van	Billy Keppinger, Spo
			Isaac Pavlik, TC
		·	

	2003	2004	2005
1B	Brian Dopirak, Boi	Lachlan Dale, Eug	Will Thompson, S-K
2B	Nick Orlandos, Ev	Erik Dean, TC	Luis Valbuena, Ev
3B	Jamie D'Antona, Yak	Matt Macri, TC	Pablo Sandoval, S-K
SS	Omar Quintanilla, Van	Asdrubal Cabrera, Ev	German Duran, Spo
OF	Jeremy Cleveland, Spo	Javier Herrera, Van	Travis Becktel, TC
	Conor Jackson, Yak	Brian Horwitz, S-K	Mike Mooney, S-K
	Brian Wahlbrink, Eug	Luis Montanez, Boi	Steve Murphy, Spo
<u>C</u>	Todd Jennings, S-K	Mike Nickeas, Spo	Josh Ford, Yak
DH	Brad Vericker, S-K	Chris Carter, Yak	Lizahio Baez, Spo
P	Felix Hernandez, Ev	A.J. Shappi, Yak	Darin Downs, Boi
	Sean Thompson, Eug	Shawn Nottingham, Ev	Mike Madsen, Van
	Eddie Bonine, Eug	Jim Miller, TC	Brad Kilby, Van
	Dustin Glant, Yak	Jerry Blevins, Boi	Brian Anderson, S-K
	Clint Goocher, Yak		
	2006	2007	2008
<u>1B</u>	Craig Cooper, Eug	Daniel Hamblin, Van	Mike Loberg, S-K
<u>2B</u>	Emmanuel Burriss, S-K	Matthew Downs, S-K	Josh Harrison, Boi
<u>3B</u>	Alex Valdez, Van	Clayton Conner, Yak	Josh Vitters, Boi
SS	Daniel Mayora, TC	Mark Hallberg, Yak	Ryan Flaherty, Boi
OF	Cyle Hankerd, Yak	Gregory Halman, Ev	Charles Blackmon, TC
	Chad Huffman, Eug	Jonathan Wyatt, Boi	Dan Robertson, Eug
	Matt Sulentic, Van	Luis Durango, Eug	Sawyer Carroll, Eug
<u>C</u>	Chad Tracy, Spo	Jonathan Greene, Spo	Travis Howell, Eug
DH	Russ Canzler, Boi	Garrett Baker, S-K	Ryan Keedy, Boi
<u>P</u>	Shane Dove, Yak	Thomas Brewer, S-K	Wilfredo Boscan, Spo
	Adam Cowart, S-K	Edward Paredes, Ev	Kenneth Durst, TC
	Jeremy Paplebon, Boi	Daniel Otero, S-K	Jose Guzman, Van
	Juan Trinidad, S-K	Ryan Falcon, Spo	Rob Musgrave, Eug
			Tim Murphy, Spo
	2000	2010	2044
	2009	2010	<u>2011</u>
<u>1B</u>	Ryan Wheeler, Yak	Yazy Arbelo, Yak	Paul Hoilman, Boi
<u>2B</u>	Vincent Belnome, Eug	Pierre LaPage, Boi	Jon Berti, Van
<u>3B</u>	Drew Biery, S-K	Kevin Mailloux, Ev	Jimmy Comerota, Yak
	Hali In Las Dal	7	Travis Whitmore, Eug
SS	Hak-Ju Lee, Boi	Zach Walters, Yak	Joe Panik. S-K
<u>OF</u>	Jose Valdez, Boi	Alvaro Ramirez, Boi	Brett Krill, S-K
	Miguel Velazquez, Spo	Jared Hoying, Spo	Jesus Galindo, S-K
	Ryan Royster, Ev	Ryan Scoma, S-K	Jabari Blash, Ev
<u>C</u>	Vincent DiFazio, Spo	Emmanuel Quiles, Eug	Rafael Lopez, Boi
	Provi Biom C I/	Steven Baron, Ev	Miles Manney C. I/
DH	Drew Biery, S-K	A.J. Kirby-Jones, Van	Mike Murray, S-K
<u>P</u>	Jorge Bucardo, S-K	A.J. Griffin, Van	Christian Bergman, TC
	Nicholas Greenwood, Eug	Eury De La Rosa, Yak	Jose Campos, Ev
	Robert Ross, Spo	Chad Bettis, TC	Justin Nicolino, Van Drew Permison, Va h 19
	Charles Ruiz, TC	Anthony Fernandez, Ev	
	Craig Bennigson, TC		Kenneth Roberts, TC

NWL All-Star Teams

NWL All-Star Teams

2012				2015			
1B	Taylor Ard, Eve			C	Miguel Gomez, SK		
2B	Gioskar Amaya, Boi			1B	Brian Mundell, Boi		
3B	Patrick Kivlehan, Eve			2B	Frandy Delarosa, Eug		
SS	Jorge Flores, Van			3B	Kevin Padlo, Boi		
OF	Francisco, Sosa, TC			SS	Drew Jackson, Eve		
	Kyle Von Tungeln, TC			DH	Sean Hurley, Van		
	Royce Bolinger, Spo			OF	LeDarius Clark, Spo		
С	Mike Zunino, Eve				Braden Bishop, Eve		
DH	Taylor Ard, Eve				Jose Carlos Urena, TC		
Р	Christopher Nunn, Eug			Р	Carlos Hernandez, Hil		
	Roman Madrid, Eug				Oscar De La Cruz, Eug		
	Javier Avendano, Van				Andrew Leenhouts, SK		
	Alexander Carreras, Yak				Walter Lockett, TC		
					Jared Miller, Hil		
2013 All-Star Game Starters							
<u>NORTH</u>	DIVISION	SOUTH	DIVISION	<u>2016</u>			
C	Mike Reeves, Van	C	Lance Rymel, Boi	С	Luke Lowery, Hil		
INF	L.B. Danzler, Van	INF	Sam Eberle, S-K	1B	Kristian Brito, Eve		
INF	Jordan Leyland, Van	INF	Dan Lockhart, Boi	2B	Kevin Rivera, SK		
INF	Alex Mehrten, TC	INF	Jacob Rogers, Boi	3B	Nick Zammarelli, Eve		
INF	DJ Peterson, Eve	INF	Jeremy Sy, S-K	SS	Garrett Hammpson, Boi		
INF	Jack Reinheimer, Eve	OF	Yasiel Balaguert, Boi	DH	Jacob Bosiokovic, Boi		
OF	Chris Garia, Spo	OF	Tyler Hollick, S-K	0F	Eric Filia, Eve		
OF	Brendan Kalfus, Van	OF	Yogey Perez-Ramos, Hil		Gio Brusa, SK		
OF	lan Parmley, Van	OF	Ronnie Richardson, Eug		Heath Quinn, SK		
SP	Jeremy Gabryszwski, Van	SP	Andrew Leenhouts, S-K	Р	Anfernee Benitez, Hil		
SP	Eric Brown, Van	SP	James Pugliese, Boi		Dylan Cease, Eug		
SP	Lars Huijer, Eve	SP	Erik Schoenrock, Eug		Joey Lucchesi, TC		
RP	Trent Daniel, TC	RP	Will Locante, Hil		Manuel Rondon, Eug		
		RP	Raymundo, Montero, S-K		Patrick Murphy, Van		
2014 AI	Ctar Carra Ctartara			2017			
2014 All-Star Game Starters NORTH DIVISION		COLITH	DIVISION	<u>2017</u> C	Daulton Varsho, Hil		
C	Marcus Greene, Spo	C	Justin Marra, Boi	1B	Ryan Kirby, SK		
INF	Franklin Barreto. Van	INF	Christian Arroyo, S-K	2B	Bret Boswell, Boi		
INF	Ryan McBroom, Van	INF	Will Callaway, S-K	3B	Danny Edgeworth, Boi		
INF	Seth Spivey, Spo	INF	Franchy Cordero, Eug	SS	Camden Duzenack, Hil		
INF	Jose Trevino, Spo	INF	Marcus Davis, Eug	DH	Riley Adams, Van		
OF	Austin Cousino, Eve	INF	Travious Relaford, S-K	OF	Bryan Johnson, SK		
OF	Roemon Fields, Van	OF	Jeffrey Baez, Boi	UF	Miguel Aparicio, Spo		
0F	Eduard Pinto, Spo	OF	Rashad Crawford, Boi		- :		
OF	Luke Tendler, Spo	OF	· ·	_	Steven Linkous, Boi		
SP	Jairo Labourt, Van	SP	Grant Heyman, Hil	Р	Jesus Camargo, Eug		
RP	Scott Firth, TC	RP	Nick Baker, Hil Zac Curtis, Hil		Andres Torres, Eve		
RF	Scott Filtii, TC	RF	Zac Curtis, MII		Stetson Woods, SK		
					Ben Sheckler, TC		

120 Cole Ragans, Spo 121

NWL 50th Anniversary Team

NWL 50th ANNIVERSARY TEAM (1955-2004)

As selected by a special league committee in 2004

Position	Name	Club	Year
C	Mike Piazza	Salem Dodgers	1989
<u>1B</u>	Ken Harvey	Spokane Indians	1999
2B	Juan Samuel	Central Oregon Phillies	1980
3B	Hillis Layne	Lewiston Broncs	1955-59
SS	Ozzie Smith	Walla Walla Padres	1977
OF	Eric Davis	Eugene Emeralds	1980-81
OF	Ken Griffey, Jr.	Bellingham Mariners	1987
OF	Tony Gwynn	Walla Walla Padres	1981
OF	Rickey Henderson	Boise Athletics	1976
<u>Utility</u>	Mel Krause	Salem Senators/Eugene Emeralds	1955-61
SP	Bobby Bolin	Eugene Emeralds	1959
SP	Mark Bauer	Medford Athletics	1983
SP	Jesse Foppert	Salem-Keizer Volcanoes	2001
SP	Paul Moskau	Eugene Emeralds	1975
RP	Troy Percival	Boise Hawks	1991
RP	John Pricher	Boise Hawks	1992
Manager Tom Kotchman		Boise Hawks	1990-2000