2017 MEDIA GUIDE









PRESENTED BY Unique

2017 SEASON SCHEDULE

WEEK	DATE	OPPONENT	TIME
1	SAT. APRIL 8	vs. TAMPA BAY	7:00 pm
5	SAT. APRIL 15	vs. Baltimore	7:00 pm
3	SAT. APRIL 22	at TAMPA BAY	7:00 pm
4	FRI. APRIL 28	vs. WASHINGTON	7:00 pm
5	FRI. MAY 5	vs. PHILADELPHIA	7:00 pm
7	SAT. MAY 20	at PHILADELPHIA	7:00 pm
8	SAT. MAY 27	at BALTIMORE	7:00 pm
9	SAT. JUNE 3	at WASHINGTON	7:00 pm
10	SAT. JUNE 10	at PHILADELPHIA	7:00 pm
111	FRI. JUNE 16	vs. BALTIMORE	7:00 pm
12	SAT. JUNE 24	vs. PHILADELPHIA	7:00 pm
14	SAT. JULY 8	vs. TAMPA BAY	7:00 pm
16	SAT. JULY 22	at TAMPA BAY	7:00 pm
17	SAT. JULY 29	at WASHINGTON	7:00 pm

HOME

AWAY

*BYE WEEKS: 6, 13, 15, 18

DON'T DELAY! GET YOUR TICKETS TODAY!

(216) 420-2222 | CLEVELANDGLADIATORS.COM | 17/CLEVELANDGLADIATORS | 🛩 @CLEGLADIATORS



Cleveland Gladiators Staff Directory



Ownership

Majority Owner Dan Gilbert

Executives

CEO, Cavaliers / Quicken Loans Arena Len Komoroski
COO/Senior Vice President of Franchise Operations Mike Ostrowski

Communications/Digital

VP of Marketing/Communications

Mgr. of Broadcast Services &
Team Communications/Play-by-Play Announcer

Communications Coordinator

Manager, Digital Production

Pam Frasco
Tony Brown
Jeff Elston
Conor Kenney

Sales & Service

VP of Franchise Development

Sr. Director of Ticket Sales and Service

Client Event & Member Benefits Manager

Sr. Manager of Ticket Sales & Service

Manager of Membership Development

Membership Development Specialist

Grace Ferut

Brian Becka

Jr. Member Development SpecialistCollin GeaneyManager, Youth Sports and Group SalesDave AitkenYouth Football SpecialistJoe KummerlSr. Group Event SpecialistJessica KellyManager of Business DevelopmentMike DeAngeloBusiness Development SpecialistKent PetrungerJr. Business Development SpecialistErin Simmons

Corporate Partnerships

Director of Corporate Partnership Sales and Service Greg Prymicz
Partnership Marketing Managers Mike Sedlak
Mike Sansone
Partnership Development Managers Joel Seiden

Kevin Shiley Yari Natal



Corporate Sales Development Bruce Burge
Corporate Sales Activation Specialist Matt Sharp

Broadcast Services

VP, Broadcasting Dave Dombrowski

Producer/Editor Scott Smoot
Director of Engineering Joe Frietchen

Engineering Managers Ken Barski Stacy Knox

Broadcast Manager/Traffic Ryan Banks

Marketing and Game Presentation

VP of Marketing & Communications

Pam Frasco

Note Body

Sr. Director of Game Presentation Matt Bettinger

Marketing/Community Relations Manager Ben Adams

Marketing/Advertising Coordinator

Noah Volz

Manager of Video Graphics A.J. Johnson

Manager of Production Matt Eck
Production Coordinators Mark Zaremba

Coree Miracola

Senior Producer Paul Mazzoleni

Producers Chris Thomas
Alison Cole

Gameday and Metadata Manager Tim Long

Production Assistant Erik Shear

In-Arena Host/Special Projects Coordinator Ahmaad Crump

P.A. Announcer Ryan Pritt

Graphic Design

Graphic Designers Blaine Fridrick

Nick Prost

Megan Uzzel

Medical Staff

Team Physician

Team Dentist D. Todd Russell, DDS

NEO Spine and Sport Dr. Tim Keyes

Center for Orthopedics, Medical Orthopedist Harkeet Sandhu, MD

Daniel J. Zanotti, MD

John K. Krebs, MD

Robert J. Berkowitz, MD

Robert M. Zanotti, MD William B. Stanfield, MD

David G. Marsh Jr. MD

Scott Singer, MD



Center for Orthopedics, Orthopedic Surgeons



2017 AFL STANDINGS



Team	W-L	PF-PA	PCT.	Division	Home	Away
Cleveland	0-0	0-0	.000	0-0	0-0	0-0
Philadelphia	0-0	0-0	.000	0-0	0-0	0-0
Tampa Bay	0-0	0-0	.000	0-0	0-0	0-0
Washington	0-0	0-0	.000	0-0	0-0	0-0
Baltimore	0-0	0-0	.000	0-0	0-0	0-0

Week One Schedule

Friday, April 7th

Baltimore Brigade (0-0) @ Washington Valor (0-0)

Saturday, April 8th

Tampa Bay Storm (0-0) @ Cleveland Gladiators (0-0)

Bye: Philadelphia (0-0)

2017 CLEVELAND GLADIATORS

TEAM ROSTER- ALPHABETICAL

#	POS	NAME	HT	WT	DOB	COLLEGE	HOMETOWN
97	DL	Bastien, Shubert	6′5	270	08/20/93	Middle Tennessee St.	Riviera Beach, FL
8	QB	Boyd, Shane	6′1	230	09/17/78	Kentucky	Lexington, KY
1	WR	Brackins, Larry	6'4	225	11/05/82	Pearl River C.C. (MS)	Dothan, AL
2	DL	Cato-Bishop, Darryl	6′4	260	01/26/90	NC State	Roxbury, MA
79	OL	Griffin Jr., David	6'6	320	09/26/91	Hawaii	Tallahassee, FL
24	DB	Holland, Jordan	5′10	190	03/15/94	Prairie View A&M	Missouri City, TX
54	OL	Hunter, Jaylen	6'4	300	08/09/89	Middle Tennessee St.	Jacksonville, FL
21	DB	Ikner, Arness	5′8	180	07/19/90	Middle Tennessee St.	Pasadena, CA
7	DB	Kizer, Rayshaun	5′10	190	02/02/81	Walsh	Euclid, OH
74	OL	Madsen, Joe	6′3	315	08/31/85	West Virginia	Chardon, OH
44	OL	Manley, Phillipkeith	6′5	335	05/07/90	Toledo	Hamilton, OH
12	QB	Marsh, Tanner	6'4	215	05/29/90	Arkansas Tech	Carrollton, TX
56	DL	McGinnis, Willie	6′3	290	01/03/90	Rhode Island	Norwich, NY
5	JLB	Moore, Terence	6′2	225	03/15/87	Troy	Columbus, GA
6	DB	Obi, Fredrick	6′1	195	09/07/90	San Diego	Inglewood, CA
19	WR	Preston, Michael	6′5	213	06/01/89	Heidelberg	Cleveland, OH
4	DB	Richardson, Kent	6′0	190	04/21/87	West Virginia	Tallahassee, FL
99	DL	Seither, Nick	6′3	270	03/01/89	Georgetown (KY)	Hamilton, OH
18	WR	Sims, Quentin	6′3	205	07/10/86	Tennessee-Martin	Cincinnati, OH
69	OL	Somsel, Jesse	6'5	315	06/24/87	Saginaw Valley	Rockford, MI
40	DL	Squirewell, Alstevis	6′0	275	09/16/88	Newberry	Great Falls, SC
50	DL	Summers, Derrick	6′1	260	08/18/84	Toledo	Southfield, MI
17	WR	Taylor, Collin	6′1	200	02/28/87	Indiana	Carmel, IN
14	WR	Thompkins, Brandon	5′10	185	10/09/87	Arkansas State	West Palm Beach, FL
11	WR	Vaughan, Antonio	5'9	175	01/18/88	Old Dominion	Ahoskie, NC

2017 CLEVELAND GLADIATORS

TEAM ROSTER- NUMERICAL

#	POS	NAME	HT	WT	DOB	COLLEGE	HOMETOWN
97	DL	Bastien, Shubert	6′5	270	08/20/93	Middle Tennessee St.	Riviera Beach, FL
8	QB	Boyd, Shane	6′1	230	09/17/78	Kentucky	Lexington, KY
1	WR	Brackins, Larry	6′4	225	11/05/82	Pearl River C.C. (MS)	Dothan, AL
2	DL	Cato-Bishop, Darryl	6′4	260	01/26/90	NC State	Roxbury, MA
79	OL	Griffin Jr., David	6'6	320	09/26/91	Hawaii	Tallahassee, FL
24	DB	Holland, Jordan	5′10	190	03/15/94	Prairie View A&M	Missouri City, TX
54	OL	Hunter, Jaylen	6′4	300	08/09/89	Middle Tennessee St.	Jacksonville, FL
21	DB	Ikner, Arness	5′8	180	07/19/90	Middle Tennessee St.	Pasadena, CA
7	DB	Kizer, Rayshaun	5′10	190	02/02/81	Walsh	Euclid, OH
74	OL	Madsen, Joe	6′3	315	08/31/85	West Virginia	Chardon, OH
44	OL	Manley, Phillipkeith	6′5	335	05/07/90	Toledo	Hamilton, OH
12	QB	Marsh, Tanner	6′4	215	05/29/90	Arkansas Tech	Carrollton, TX
56	DL	McGinnis, Willie	6′3	290	01/03/90	Rhode Island	Norwich, NY
5	JLB	Moore, Terence	6′2	225	03/15/87	Troy	Columbus, GA
6	DB	Obi, Fredrick	6′1	195	09/07/90	San Diego	Inglewood, CA
19	WR	Preston, Michael	6′5	213	06/01/89	Heidelberg	Cleveland, OH
4	DB	Richardson, Kent	6′0	190	04/21/87	West Virginia	Tallahassee, FL
99	DL	Seither, Nick	6′3	270	03/01/89	Georgetown (KY)	Hamilton, OH
18	WR	Sims, Quentin	6′3	205	07/10/86	Tennessee-Martin	Cincinnati, OH
69	OL	Somsel, Jesse	6'5	315	06/24/87	Saginaw Valley	Rockford, MI
40	DL	Squirewell, Alstevis	6′0	275	09/16/88	Newberry	Great Falls, SC
50	DL	Summers, Derrick	6′1	260	08/18/84	Toledo	Southfield, MI
17	WR	Taylor, Collin	6′1	200	02/28/87	Indiana	Carmel, IN
14	WR	Thompkins, Brandon	5′10	185	10/09/87	Arkansas State	West Palm Beach, FL
11	WR	Vaughan, Antonio	5′9	175	01/18/88	Old Dominion	Ahoskie, NC

2016 GAME SUMMARIES

2016 GLADIATORS SCHEDULE RESULTS WK Time/Result Date Opponent April 1 **PHILADELPHIA** L, 69-41 1 W, 41-29 2 April 9 TAMPA BAY April 11 L, 42-47 3 LA KISS 4 April 23 at Philadelphia L, 67-50 5 April 29 ORLANDO L, 76-56 6 May 7 **JACKSONVILLE** W, 41-40 7 **May 16** W, 55-48 PORTLAND 8 May 23 at Tampa Bay W, 70-63 9 **May 28 PHILADELPHIA** W, 63-49 10 June 3 ARIZONA L, 77-62 11 June 11 at Orlando L, 59-56 at Portland W, 58-49 12 June 18 at Jacksonville 13 June 25 W, 48-47 14 July 2 **BYE WEEK** at Philadelphia L, 83-62 15 July 9 16 July 16 at Los Angeles L, 63-61 17 July 24 at Arizona L, 68-20 **BYE WEEK** 18 July 30 at Los Angeles W, 56-52* 19 August 7 20 August 13 at Arizona L, 82-41* NATIONAL CONFERENCE

TEAM	W	L	T	%	PF	PA
Arizona	13	3	0	.812	1068	766
Los Angeles	7	9	0	.438	736	748
CLEVELAND	7	9	0	.438	826	934
Portland	3	13	0	.188	670	932

COMMUNICATIONS CONTACTS

Cleveland Gladiators

Pam Frasco Office: 216-420-2213 Cell: 216-310-6959 pfrasco@theqarena.com

Ieff Elston

Office: 216-420-2504 Cell: 216-410-7589 jelston@theqarena.com





2016 GAME SUMMARIES

Game 1 Philadelphia Soul 69, Cleveland Gladiators 41



In the first of four meetings between the two teams, the Philadelphia Soul cruised to a 69-41 opening night victory over the Cleveland Gladiators in front of 12,944 fans at Quicken Loans Arena. Philadelphia quarterback Dan Raudabaugh threw for 233 yards and seven touchdowns with wide receivers Darius Reynolds and Shaun Kauleinamoku hauling in three touchdowns apiece. Gladiators defensive back Joe Powell returned two interceptions for touchdowns in the loss.

Philadelphia opened up the scoring as Raudabaugh found wide receivers Ryan McDaniel and Reynolds for two scores to put the Soul up 14-0 early in the first quarter. The Soul would then capitalize on a Gladiators turnover as Raudabaugh found Kauleinamoku for his first touchdown of the night, a five-yarder, as the visitors quickly built a 21-0 lead.

The Gladiator offense would respond as Dieker would find wide receiver Dominick Goodman for a six-yard score to close the gap to 21-7 at the close of the first quarter.

The Soul offense would strike back early in the second when Raudabaugh would again find Reynolds in the end zone for an 18-yard touchdown. Kicker Tommy Frevert's extra point would extend the Soul lead to 28-7. Philadelphia would hit pay dirt on the ensuing two Cleveland drives when jack linebacker Joe Goosby and defensive back Dwayne Hollis would pick off Dieker passes and return them for Soul touchdowns, increasing their lead to 42-7 with 7:25 remaining in the first half.

The Gladiators would build some momentum with a couple scores late in the second quarter as wide receiver Collin Taylor hauled in his first touchdown of the season, a 18-yarder from Dieker. That, followed by the first interception return for a touchdown by Powell, a 13-yarder, trimmed the Philadelphia lead to 42-21. The Soul would, however, close out the first half with two scores, a 32-yard strike from Raudabaugh to Kauleinamoku, and a 26-yard interception return for a touchdown by defensive back Tracy Belton to go into the half on top, 55-21.

The Cleveland offense got off to a fast start in the second half, as the Gladiators capped off a three-play, 22-yard drive with a four-yard touchdown run on a sweep by wide receiver Larry Beavers. That was followed by Powell's 45-yard interception return for a touchdown, his second of the night, which shrank the deficit to 55-34 after kicker Adrian Trevino's extra point.



2016 GAME SUMMARIES

Game 2 Cleveland Gladiators 41, Tampa Bay Storm 29



In the first of two meetings between the teams, the Gladiators outlasted the Tampa Bay Storm on Saturday night, 41-29, in front of 11,892 fans at Quicken Loans Arena. The Gladiators were led by defensive back Joe Powell who, for the second time in as many games, intercepted two passes, including the game-winner in which he returned 52 yards for a touchdown. Quarterback Dennis Havrilla led the way on the offensive side of the ball, throwing for 219 yards and five touchdowns in his debut with the Gladiators, while Thyron Lewis surpassed 5,000 career receiving yards in the game, catching ten passes for 94 yards and two touchdowns.

After a Gladiators turnover on the opening kickoff, Tampa Bay used four plays to go 17 yards capped off with a two-yard touchdown run by quarterback Adam Kennedy. A missed extra point by kicker Craig Peterson put Tampa Bay up 6-0 early. After another turnover on the ensuing possession, the Storm marched 43 yards on eight plays finished off by an 18-yard strike from Kennedy to wide receiver Phillip Barnett. Peterson would miss the extra point once again, making the score 12-0 Tampa Bay at the end of the first quarter.

The second quarter saw the momentum shift toward the direction of the Gladiators as Havrilla finished off a six-play, 42 yard drive by finding wide receiver Thyron Lewis for a nine-yard score. On the next possession, jack linebacker Arvell Nelson picked off a Kennedy pass to set up first and goal from the four. On the next play, Havrilla found wide receiver Collin Taylor for the score.

On the next drive, Kennedy would be picked off by Powell, his first of two interceptions on the night. The Cleveland offense would give it right back a few plays later when Havrilla was picked off by Tampa Bay defensive back Cortez Stubbs to close the first half of play.

The Storm would respond to open the second half as quarterback Jonathan Bane, filling in for the injured Kennedy, found wide receiver V'Keon Lacey for an eight-yard touchdown to give Tampa Bay back the lead, 19-14. The Gladiators would answer quickly as Havrilla hit a wide open Taylor for his second touchdown of the game, a 19-yard to give Cleveland the lead once more, 21-19. Tampa Bay's offense would counter again with Bane finding Lacey for a three-yard touchdown at the end of the third quarter to put the Storm back in front, 26-21.

The lead exchanges would continue into the fourth quarter as Havrilla would hit Lewis for his second touchdown of the night, a 19-yarder, as the Gladiators reclaimed the lead, 28-26. The Storm's next drive would stall out at the Cleveland 10-yard line, leaving Peterson to boot a 25-yard field goal to give Tampa Bay a 29-28 lead with 3:46 left to play.

Havrilla would hook up with Taylor for the third time in the game for a 26-yard touchdown to give the Gladiators another lead, 34-29 with just under a minute left in the ball game. On Tampa Bay's final drive, Bane's desperation pass to the end zone with nine seconds left was picked off again by Powell and returned for the game-sealing touchdown.



2016 GAME SUMMARIES

Game 3 Los Angeles KISS 47, Cleveland Gladiators 42



In front of 12,243 fans at Quicken Loans Arena, the Gladiators fell in the first of two meetings with the Los Angeles KISS by a score of 47-42, dropping Cleveland's record to 1-2. KISS quarterback Nathan Stanley threw for 191 yards and four touchdowns while wide receiver D.J. Stephens caught 12 passes for 109 and two touchdowns. Gladiators wide receiver Collin Taylor racked up 13 receptions for 101 yards and three touchdowns in the defeat.

The KISS got the scoring started when defensive back Rayshaun Kizer picked off a Dennis Havrilla pass and returned it 49 yards for a touchdown putting Los Angeles on top 7-0 early in the first quarter. After Gladiators kicker Adrian Trevino missed a 31-yard field goal attempt on the next drive, the KISS offense sputtered themselves, turning the ball over on downs and setting up the Gladiators offense on the KISS nine-yard line. Havrilla capitalized on the very next play to start the second quarter, finding Taylor in the back of the end zone for his first of three scores to even things up at 7.

The Los Angeles offense would respond, as Stanley would find wide receiver Donovan Morgan for a 14-yard hook up. On the ensuing kickoff, Goessling booted the ball off the crossbar leading to a fortuitous bounce and a Los Angeles recovery. Morgan would score again on a sweep from one-yard out to extend the KISS lead to 20-7 with 8:23 remaining in the second quarter. The Cleveland offense answered, marching 45 yards on six plays, capped by Havrilla finding Taylor for his second touchdown of the night and trimming the deficit to 20-14. After a failed onside kick by the Gladiators, Stanley would be intercepted in the end zone by defensive back Brandon Stephens and returned 49 yards to the KISS nine-yard line. The Gladiators would score on the next play, as Havrilla found offensive lineman D.J. Brandel on a screen for the score. Trevino's extra point gave the Gladiators the lead for the first time on the night, 21-20. Once again, the KISS responded quickly as Stanley found Morgan for a 27-yard gain before fullback Rory Nixon scored from six yards out to reclaim the lead for Los Angeles, 26-21, heading into halftime.

Los Angeles opened up the scoring in the second half when Stanley found Stephens for a six-yard strike, extending their lead to 33-21. On the next drive, however, Taylor would find pay dirt for the third time on the night when Havrilla hit him for a quick four-yard score to pull within 33-28. After the KISS turned the ball over on downs for the second time of the night, Havrilla plunged into the end zone from one yard out to give the Gladiators the lead. A Havrilla to wide receiver Dominick Goodman two-point conversion made the score 36-33 in favor of the Gladiators with 12:31 remaining in the game.

The KISS jumped back on top on their next drive as Stanley capped off an eight-play 44 yard drive with an 11-yard touchdown strike to wide receiver Brandon Collins, making the score 40-36 with 6:16 remaining in the contest. On the ensuing possession for the Gladiators, Havrilla was picked off by defensive back Fred Obi leading to a 19-yard throw and catch touchdown from Stanley to Stephens, extending the lead to 47-36 with 3:06 to play in the game.



2016 GAME SUMMARIES

Game 4 Philadelphia Soul 67, Cleveland Gladiators 50



In their first road contest of the season, the Cleveland Gladiators started fast but ultimately fell to the Philadelphia Soul Saturday afternoon in front of 7,057 fans at Wells Fargo Center, 67-50. Soul quarterback Dan Raudabaugh threw for 315 yards and eight touchdowns while wide receiver Darius Reynolds hauled in ten passes for 114 yards and three scores. Wide receivers Thyron Lewis, Collin Taylor, and Quentin Sims each found the end zone in the Gladiators loss.

The Gladiators opened the scoring with a three-play 35 yard drive, capped off by a two-yard scoring draw from quarterback Dennis Havrilla. On the ensuing possession, Raudabaugh would answer for the Soul, finding wide receiver Shaun Kauleinamoku for a nine-yard touchdown to even the score, 7-7. On the following drive the Cleveland offense, set-up by a 27-yard catch and run from Phillipkeith Manley, pulled ahead 14-7 on another Havrilla touchdown run, this time from one-yard out to reclaim the lead 14-7.

Raudabaugh and the Soul offense would recover as wide receiver Ryan McDaniel was left all alone in the end zone for a six-yard touchdown catch. However, another missed extra point from Clarke kept it a two-score game, 28-19. After a Gladiators turnover on downs, Raudabaugh would find Reynolds in the back corner of the end zone for his first of three touchdowns, an 11-yarder, to close the gap to 28-26 at the end of the half.

The Soul received the second-half kick-off and only took two plays to get in the end zone, as Raudabaugh connected with Reynolds for a 13-yard score, his second of the game, to give Philadelphia its first lead of the game. A third missed extra point made the score 32-28. The lead didn't last long as Havrilla would hook up with Lewis for a 35-yard score, giving the Gladiators the lead once again, 35-32.

On the following drive, Reynolds would find pay dirt for the third time, a six-yarder from Raudabaugh, to give the lead back to the Soul, 39-35 with 6:05 left in the third quarter. After Havrilla was intercepted by jack linebacker Joe Goosby on the next drive, the Soul would score once again as Richardson would plunge into the end zone from two-yards out, his second score of the game, increasing their lead to 46-35 with 1:50 left in the third quarter.

With Havrilla leaving the game due to injury on the interception, jack linebacker Arvell Nelson stepped under center and hit Sims for his first catch and touchdown as a Gladiator, a 16-yarder. The Soul responded on the next possession, with Raudabaugh tossing a six-yard touchdown pass to McDaniel to bump their lead to 53-43 with 10:29 left. Nelson would answer quickly, finding Taylor on the first play of the ensuing drive for a 35-yard touchdown. Kicker Adrian Trevino's extra point pulled Cleveland to within 53-50 with 9:02 remaining.

That was as close as the Gladiators would get as Raudabaugh would cap the scoring with touchdown throws of seven and 45 yards to Kauleinamoku and wide receiver Chris Duvalt, respectively, resulting in the 67-50 Philadelphia victory.



2016 GAME SUMMARIES Game 5 Orlando Predators 76, Cleveland Gladiators 56



In front of 13,429 fans, the team's largest home crowd of the year, the Cleveland Gladiators were defeated by the undefeated Orlando Predators (5-0) on Friday at The Q by a final score of 76-56. With the loss, the Gladiators fell to 1-4 on the season and remain alone in third place in the AFL's National Conference standings.

The Predators capped a three-play scoring drive with an eight-yard touchdown pass from quarterback Randy Hippeard to Brandon Thompkins early in the opening quarter before the Gladiators tied the game on their next possession on a three-yard touchdown rush by Larry Beavers. Orlando re-claimed the lead late in the first quarter with another Hipperad to Thompkins touchdown throw, but Beavers provided Cleveland with another response with just under five minutes remaining in the quarter by returning the ensuing kickoff 57 yards for the Gladiators' first kickoff-return touchdown of the season.

The Predators continued Friday's see-saw first half with a 28-yard touchdown toss from Hippeard to Thompkins before Cleveland capped the quarter with a 30-yard touchdown connection from Northeast Ohio native Arvell Nelson to Collin Taylor, marking Taylor's 21st-consecutive game with at least one touchdown reception. Orlando reclaimed the lead late in the second quarter on a fumble return for a touchdown, before Nelson completed a four-yard touchdown pass to Quentin Sims to again draw the Gladiators even on the scoreboard. With just over three minutes remaining in the second quarter, Hippeard and Thompkins connected again to pull the Predators ahead by a score of 34-28, but Nelson found a familiar target in veteran wideout Dominick Goodman with just under two minutes remaining in the half to put Cleveland in front 35-34 after a successful Adrian Trevino PAT.

The first half's scoring was far from over, however, as a two-yard rushing touchdown from Thompkins put Orlando up 41-35 with just 34 seconds remaining in the second quarter, but yet again, Nelson and the Gladiators punched back, as the Glenville native striped a touchdown pass into the hands of Sims to put Cleveland up 42-41 with just 17 seconds left in the half. The Gladiators stayed hot to start the third quarter, as Nelson and Taylor hooked up for a 23-yard TD pass to make it 49-41 before Thompkins registered his sixth TD of the game on a 56-yard touchdown return of the ensuing kickoff for Orlando just under five minutes into the third to draw the Predators back within just one point at 49-48. After Nelson threw his first interception of the game in the GEICO Blue Zone with just over six minutes to go in the third quarter, Hippeard completed a 45-yard touchdown strike, again to Thompkins, to give the Predators a 55-49 advantage.

A lengthy Gladiators drive ensued, culminating in Nelson's sixth touchdown throw of the night, and third to Taylor, in the third quarter's final minute to, after another successful point after from Trevino, reclaim the edge for Cleveland at 56-55. A 40 yard passing play for the Predators set up a goal-line stand for the Gladiators' defense, but after pushing Orlando to third down, Kippeard connected with offensive lineman Jordan McCray on a one-yard shovel pass for a Predators touchdown, making it 62-56 for the visitors.



2016 GAME SUMMARIES

Game 6 Cleveland Gladiators 41, Jacksonville Sharks 40



In front of 8,056 fans at Quicken Loans Arena, the Gladiators defense clamped down on Jacksonville in the second half and quarterback Arvell Nelson found wide receiver Collin Taylor for the game-winning 26-yard touchdown to cap off 20 unanswered points and a 41-40 home victory over the Sharks. Nelson threw for 221 yards and three touchdowns, while rushing for three more in the win. Taylor finished the game with six receptions for 101 yards and two touchdowns. Jacksonville wide receiver Joe Hills finished with 14 receptions for 131 yards and four touchdowns in the loss.

After a Gladiators turnover on downs, the Sharks opened up the scoring when quarterback Tommy Grady hooked up with Hills for an eight-yard touchdown on Jacksonville's opening drive. A missed extra point by kicker Marco Capozzoli gave the Sharks a 6-0 lead to start the game. Cleveland answered on the next possession when Nelson plunged ahead from three-yards out to give the Gladiators the early lead, 7-6. Jacksonville reclaimed the lead when fullback Derrick Ross took a hand-off and ran 23 yards untouched into the end zone, giving the Sharks a 13-7 lead at the end of the first quarter.

On the first drive of the second quarter, Nelson would find pay dirt once again, capping a four-play, 45-yard drive with a sneak from one-yard out to give the Gladiators the lead right back. The Shark offense answered quickly once again when Grady found Hills for his second score of the game, a 14-yarder that put Jacksonville back in front, 19-14. After the Gladiators turned the ball over on downs for the second time of the game, Hills would catch his third touchdown of the game, this time a three-yarder from Grady to extend the Sharks lead to 26-14 going into the half.

On the opening drive of the second half, Grady would find Hills for his fourth touchdown of the night, a 19-yarder to push the Sharks lead to 33-14. The Cleveland offense countered with Nelson's third rushing touchdown of the night, another three-yard scamper to close the deficit to 33-21 with 4:46 remaining in the third quarter. On Jacksonville's ensuing possession, wide receiver Tiger Jones would catch his first touchdown of the night from Grady, a six-yarder that capped off a three-play, 16-yard drive. Cleveland's next drive saw Nelson find Taylor for a 32-yard touchdown, his 22nd consecutive game with a touchdown, to pull the Gladiators to within 40-28 as the game entered the fourth and final quarter.

Cleveland's defense would step up and force a Jacksonville turnover on the next series when defensive back Marvin Ross stripped Hills of the ball and pounced on it for the recovery. The Gladiators capitalized seven plays later as Nelson hit wide receiver Quentin Sims for an eight-yard score to close the gap to 40-35 with 8:19 remaining in the game.

The Sharks would turn the ball over on downs on their next possession, setting up the Gladiators offense with a first ten at mid-field with 42 seconds remaining. On the next play, Nelson hit Taylor on the deep fade for a one-handed 24-yard score. A missed two-point conversion would put Cleveland ahead 41-40 with 34 seconds remaining in the contest. Capozzoli's game-winning field goal attempt clanked off the left upright as time expired to secure the Gladiators victory.



2016 GAME SUMMARIES

Game 7 Cleveland Gladiators 55, Portland Steel 48 (OT)



The Steel began the scoring when former Gladiator quarterback Shane Austin led a five-play, 47-yard drive capped off with a touchdown to another former Gladiator, wide receiver Tom Gilson for a 21-yard touchdown to put Portland on top 7-0 early. The Gladiators offense responded on the following drive by marching 38 yards in six plays with Arvell Nelson finding wide receiver Quentin Sims for a six-yard score to even things up 7-7. On the ensuing possession, Austin found Gilson once again for a 13-yard score to put the Steel in front 14-7, but a five-yard touchdown run from Nelson saw the first quarter end with the score all tied up, 14-14. After defensive end Curtis Young intercepted Austin on a screen pass attempt on the first drive of the second quarter, Nelson found Sims once again on the following play for a 23-yard score in the corner of the end zone to put the Gladiators in front for the first time on the night, 21-14.

The Gladiators struck again on the next series when Nelson found wide receiver Collin Taylor for a 35-yard touchdown. A missed extra point by kicker Adrian Trevino made the score 27-21 in favor of Cleveland. The next drive for Portland saw an odd turn of events as 6'3", 330 lb. offensive lineman Deveric Gallington took a hand-off from Austin and rumbled to the two yard line before fumbling into the end zone, where fellow offensive lineman John Collins pounced on it for the Steel touchdown after a wild scrum. The extra point by kicker Ernesto Lacayo put Portland back in front, 28-27. Nelson followed that up with another rushing score, this time from eight yards out to put Cleveland on top once again, 34-28, with a minute remaining in the half.

Cleveland would open the second half with the ball but a Nelson fumble on the third play of the drive would give the ball back to the Steel. Portland couldn't capitalize, however, as the Steel offense turned the ball over on downs, leading to a 33-yard strike from Nelson to wide receiver Thyron Lewis to extend the Gladiators lead to 41-28. Portland would turn it over again on the next drive as Austin would be picked off for the second time by Robinson. Robinson would return the interception 45 yards for a Gladiators score, bumping the score to 48-28.

Austin and the Portland offense answered with a six-yard throw-and-catch touchdown to Goard to make the score 48-35 with ten minutes remaining in the game. Nelson would be intercepted on the next two drives, with the first leading to an 11-yard touchdown from Austin to defensive back Christian Wise to trim the Gladiators lead to 48-42. The second interception, made by Wise, led to the Steel offense getting the ball back with under a minute to go. With 2.4 seconds left in the game, Austin would find Goard for a five-yard touchdown as time expired to tie the game. However, an unsportsmanlike conduct penalty pushed the ball back to the 12-yard line, making Lacayo's extra point a 27-yard attempt. The kick pushed wide left, sending the game into overtime.

Gladiators opened up the extra frame on offense. Six plays later, Nelson found Taylor for his second touchdown of the game, a 10-yard strike that put Cleveland back on top 55-48. On Portland's next drive, Austin would be picked off for the fourth time, this time by defensive back Marvin Ross, to seal the 55-48 win.



2016 GAME SUMMARIES

Game 8 Cleveland Gladiators 70, Tampa Bay Storm 63 (OT)



The Storm opened the scoring when Boltus hooked up with veteran wide receiver T.T. Toliver for a 31-yard touchdown on Tampa Bay's opening drive. Kicker Delbert Alvarado's extra point gave the Storm an early 7-0 lead. The Gladiators answered right back on the next drive when wide receiver Larry Beavers took a reverse hand-off from Nelson and then, to the defense's surprise, threw a five-yard touchdown pass to wide receiver Quentin Sims in the corner of the end zone to even things up at 7 with 9:27 remaining in the opening quarter. After Tampa Bay turned the ball over on downs on the ensuing possession, Nelson found wide receiver Collin Taylor on a quick hit for a six-yard score to give Cleveland their first lead of the night, 13-7 to end the first quarter.

Boltus gave the lead back to the Storm on the first drive of the second quarter by finding wide receiver Phillip Barnett for a 20-yard touchdown, making the score 14-13. Tampa Bay looked to extend their lead after the Gladiators turned the ball over on downs but Boltus' pass on 3rd-and-10 would be picked off by rookie defensive back Jamie Bender and returned 30 yards for the defensive score, giving Cleveland a 20-14 edge. The Storm offense recovered on the next possession when Boltus found offensive lineman Anthony Parker for an 11-yard score, re-claiming the lead once again for Tampa Bay. Alvarado's attempted onside kick on the ensuing kick-off backfired when defensive back Joe Powell recovered and stumbled five yards into the end zone for a Cleveland touchdown.

The seesaw battle continued as the Storm struck again when Boltus found wide receiver Julius Gregory for a 13-yard touchdown to tie the game at 28. However, another failed onside kick attempt set up the Gladiators for a quick score when fullback Phillipkeith Manley took a hand-off from Nelson and scored from four yards out to give Cleveland a 35-28 lead. Sticking with the theme of the first half, Gregory would catch a two-yard touchdown from Boltus on the final play of the half to again even the score at 35 going into the break.

The teams traded touchdowns to open the second half when Nelson tossed a 22-yard touchdown to Sims and Boltus finding Toliver for a 23-yard strike. Then, after Nelson scored again, this time on a run from three yards out, Boltus hit Toliver for his third touchdown of the night: this time, a 20-yarder to tie the game up at 49 with 11:29 remaining in the game. The following drive saw Cleveland's offense turn it over for the first time when Nelson was picked off by defensive back Cortez Stubbs. Six plays later, Boltus plunged into the end zone from one-yard out to give Tampa Bay the lead, 56-49, with 4:34 remaining in the game.

Nelson and the Gladiators offense responded, as Taylor snared a 30-yard touchdown reception at the wall despite being blanketed by coverage, his second of the game, to tie it up once again at 56 with 2:47 remaining in the contest. On the next drive, Boltus connected with Gregory for his third touchdown of the game, a 33-yarder, to give the Storm a 63-56 lead with 54 seconds remaining. Taylor came up big on the next drive, catching a 12-yard touchdown pass, his third of the game, to send the game into overtime tied at 63.

On the first drive of overtime, Nelson connected with Beavers for a 24-yard score to give the Gladiators the lead, 70-63. On Tampa's possession, defensive back Marvin Ross came through for the second time in as many weeks, intercepting Boltus to seal the game and the victory.



2016 GAME SUMMARIES

Game 9 Cleveland Gladiators 63, Philadelphia Soul 49



In front of 11,278 fans at Quicken Loans Arena for Military Salute Night, the Cleveland Gladiators defeated the Philadelphia Soul on Saturday night 63-49. The win improves Cleveland's record to 5-4 as they sit in second place in the National Conference. Quarterback Arvell Nelson threw for 307 yards and seven touchdowns in the win while wide receiver Quentin Sims caught 10 passes for 114 yards and three touchdowns. For the third game in a row Marvin Ross intercepted a pass, a 19-yarder, that he returned for a touchdown to essentially seal the win for the Gladiators. Philadelphia's quarterback Dan Raudabaugh threw for 342 yards, seven touchdowns, and an interception in the loss.

After Raudabaugh found wide receiver Shaun Kauleinamoku on the first play of the game for a 40-yard gain to set up first-and-goal from the four yard line, Cleveland's defense stood tall and forced a turnover on downs. Five plays later, Nelson found wide receiver Collin Taylor for a 10-yard scoring strike as the Gladiators jumped out to an early 7-0 lead. The Soul responded on the next drive when Raudabaugh found wide receiver Ryan McDaniel in the corner of the end zone for a 24-yard touchdown to even things up, 7-7. On the ensuing possession, Nelson found wide receiver Larry Beavers on a quick slant for a 49-yard touchdown. Philadelphia countered with two scores, a 29-yard throw-and-catch from Raudabaugh to wide receiver Darius Reynolds, and an 11-yard throw-and-catch from Raudabaugh to Kauleinamoku after a Beavers fumble to give the Soul their first lead, 21-14.

Cleveland struck again quickly on the next series when Nelson found Sims for an incredible 39-yard, one-handed touchdown grab along the wall to even the score again at 21-21 early in the second quarter. After a Soul turnover on downs, Nelson found Sims once again on a jump ball in the corner of the end zone for a four-yard touchdown, re-claiming the lead for the Gladiators 28-21 with 7:43 remaining in the first half. It didn't take long for the Soul to answer, though, as Raudabaugh hit Reynolds for his second touchdown of the night on the next possession, a 37-yarder to tie it up once again, 28-28. But it was the Sims show in the second quarter, as Nelson converted on 4th-and-9 and hit Sims for this third touchdown of the game, a 14-yarder to push Cleveland ahead 35-28 at the break.

The Gladiators opened up the second half by driving 38 yards on three plays, capped off by a 26-yard touchdown pass from Nelson to Beavers. Philadelphia quickly answered when Raudabaugh hit McDaniel on a 10-yard out to cut the Cleveland lead to 42-35 with 9:37 remaining in the third quarter. After a failed onside kick attempt from the Soul, the Gladiators scored two players later when fullback Phillipkeith Manley rumbled into the end zone, extending the Cleveland lead to 49-35. After McDaniel caught his third touchdown of the night on the next possession, Nelson would answer with a 16-yard strike of his own to Taylor, his second touchdown of the game, to again extend the Cleveland lead to 56-42 at the end of three quarters.

Raudabaugh would keep the Soul within striking distance, hitting Reynolds for his third touchdown of the game on a four-yard connection cut into the Gladiators lead, 56-49. After a Cleveland turnover on downs, the Soul offense took the field only to see Raudabaugh get sacked twice and then throw an interception to Ross on 4th-and-22. Ross returned the pick 19 yards for the score, driving the Gladiators lead back up to 63-49.



2016 GAME SUMMARIES

Game 10 Arizona Rattlers 77, Cleveland Gladiators 62



It was the Gladiators who got on the board first when Nelson found wide receiver Collin Taylor in the corner of the end zone for a 17-yard touchdown pass, giving Cleveland the early 7-0 lead. The touchdown extended Taylor's streak to 26 straight games hitting pay dirt. The former Arena Football League MVP Davila answered on the next series, finding Windsor for a 22-yard touchdown, tying the game 7-7. On the next drive, Nelson capped off a 10-play, 45-yard drive that took up 7:55 of the first quarter, by connecting with Sims on an impressive one-handed, two-yard touchdown catch up against the back wall, giving the Gladiators the lead once again, 14-7.

The Rattlers responded again on the first drive of the second quarter when Davila hooked up with wide receiver Maurice Purify for a 12-yard scoring strike to even up the score once again, 14-14. Cleveland kept the score-trading trend going when Nelson found wide receiver Devin Wilson for his first career catch, a 22-yard touchdown on fourth-and-10 to push the Gladiators back in front of Arizona, 21-14, with 6:46 remaining in the half. Windsor caught his second touchdown pass of the game on the ensuing possession for Arizona, a 2-yard strike from Davila to once again knot the score up at 21-21. After a failed onside kick attempt from kicker Alex Zendejas, Nelson hit Sims on the following play for an eight-yard touchdown. Kicker Adrian Trevino's extra point pushed Cleveland in front 28-21 with 1:50 left in the first half.

The Rattlers quickly answered as Davila hit wide receiver Chase Deadder on a 32-yard touchdown on the first play of their next series, evening things up at 28. After another failed onside kick attempt from Zendejas, Nelson would connect with offensive lineman D.J. Brandel for a nine-yard touchdown. After another failed onside kick attempt from Trevino this time, Davila and Windsor hooked up for Windsor's third touchdown of the game giving Arizona their first lead of the game, 35-34 with 44 seconds remaining in the half. However, yet another failed onside kick led to another Cleveland touchdown as Nelson completed a 12-yard pass to Sims, leading to a score and a 41-35 Gladiators lead with 28 seconds left to play in the second quarter. Arizona concluded first-half scoring with a touchdown pass from Davila to fullback Mykel Benson.

Arizona started fast in second half when Davila threw a 19-yard touchdown strike to Purify, his second of the game to increase the Rattler lead to 49-41. After the teams traded turnovers on downs, Nelson found Taylor for his second touchdown of the game, a 23-yarder to close the gap to 49-48 with 4:47 left in the third quarter. On the next series, a bubble screen from Davila saw Windsor scamper 16 yards into the end zone to extend the Rattlers lead to 56-48.

Benson would tack on two more touchdown runs in the fourth quarter to distance themselves from the Gladiators, 70-48, with 11:20 remaining in the contest. The Gladiators would end that run when wide receiver Larry Beavers scored on a reverse to close the Rattler lead to 70-55. The Rattlers would tack on one final score when Davila found offensive lineman Michael Simons on fourth down for a 17-yard screen for a touchdown, once again extending their lead to 77-55 with 2:30 remaining in the game.



2016 GAME SUMMARIES

Game 11 Orlando Predators 59, Cleveland Gladiators 56



In front of 11,117 fans at the Amway Center, the Cleveland Gladiators fell on Saturday night to the Orlando Predators on a late field goal, 59-56. With the loss the Gladiators record drops to 5-6 on the season where they remain in second place in the National Conference. Quarterback Arvell Nelson threw for 296 yards and eight touchdowns in the loss, with wide receiver Quentin Sims catching eight passes for 108 yards and four touchdowns. Predators quarterback Randy Hippeard threw for 316 yards and four scores and ran in two more touchdowns in the win, with wide receivers Brandon Thompkins and Greg Carr each catching two scores.

Orlando jumped out to a quick 7-0 lead after a one-yard touchdown run from Hippeard. Then, following a Gladiators turnover, a 26-yard touchdown pass from Hippeard to wide receiver Brandon Thompkins gave the Predators an early 14-0 advantage. Cleveland got on the board on the first play of the next drive when Nelson found wide receiver Larry Beavers for a 37-yard touchdown to pull to 14-7. The Predators answered right back, scoring on the first play of their next possession, a 32-yard strike from Hippeard to Thompkins, extending the Orlando lead to 21-7.

In the second quarter, Nelson connected with wide receiver Devin Wilson on fourth down for a 14-yard touchdown, closing the gap to 21-14. The Predators answered when Hippeard rushed for his second touchdown of the night, a 11-yarder to push their lead to 28-14. Nelson and the Gladiators followed suit when Nelson found wide receiver Quentin Sims for a six-yard touchdown, once again shrinking the Orlando lead to 28-21. However, just before halftime, Hippeard would hit wide receiver Greg Carr for a two-yard touchdown, sending the Predators to a 35-21 lead at the break.

The Gladiators offense got off to a fast start in the second half when Nelson found wide receiver Collin Taylor for a 33-yard touchdown. After the Cleveland defense recovered an Orlando fumble, the Gladiators were able to capitalize with a four-yard touchdown reception by Sims.

Similar to the previous quarter, Cleveland struck quickly when Nelson hit Sims on a 37-yard touchdown pass. Orlando responded when wide receiver Greg Carr caught a touchdown from Hippeard, giving the Predators a 49-42 lead. Sims continued to light up the scoreboard, as Nelson found him with a 30-yard touchdown pass to even the game with 3:44 remaining. The Predators regained the lead after Martinez punched in his second 1-yard rushing touchdown to put Orlando ahead 56-49 in the final minute of play. After a failed onside kick by Orlando, the Gladiators successfully knotted the game on a 4-yard touchdown completion to wide receiver Larry Beavers with 25 seconds left. In the next possession, Predators' kicker Mark Lewis made a 23-yard field goal with just two seconds to go.



2016 GAME SUMMARIES

Game 12 Cleveland Gladiators 58, Portland Steel 49



Thanks to a seven-touchdown performance from quarterback Arvell Nelson, the Cleveland Gladiators defeated the Portland Steel in front of 4,516 fans at the Moda Center in Portland, OR on Saturday by a final score of 58-49. With the win, the Gladiators improved to 6-6 on the season and remain alone in second place in the AFL's National Conference standings. Nelson got the scoring started early for Cleveland as the Northeast Ohio native connected with wide receiver Quentin Sims for a 35-yard touchdown early in the first quarter to make it 7-0 Gladiators. Portland responded with a 3-yard TD toss from former Gladiator Shane Austin to wideout Rashaad Carter to tie the game at seven before Cleveland WR Larry Beavers took a 23-yard Nelson pass to the house late in the opening quarter to help the Gladiators claim a 14-7 advantage heading into the second quarter.

Nelson hooked up with wideout Devin Wilson early in the second stanza for a 23-yard scoring strike to make it 21-7 Glads before a one-yard James Shaw touchdown run for the Steel drew Portland within seven at 21-14. Later in the second quarter, Cleveland receiver Collin Taylor hauled in a nine-yard touchdown pass from Nelson to make it 28-14 Gladiators before a two-yard strike from Nelson to Sims gave Cleveland its largest lead of the game at 35-14 with just 18 seconds left in the first half. Portland's Austin orchestrated a buzzer-beating drive late in the second quarter, however, that culminated in a three-yard TD reception for Carter with no time left on the clock that drew the Steel within two scores at the half at 35-21.

In the third quarter, Portland started quickly with a 23-yard Austin-to-Shaw TD pass that drew the Steel within a touchdown at 35-28, but Nelson and Taylor hooked up for a 15-yard TD strike shortly thereafter to put the Gladiators back up by 14 points. Portland's Austin and Carter then connected for the third time in the game to make it 42-35 Cleveland before the Gladiators closed out the third quarter with a 14-yard Nelson-to-Devin connection that made it 48-35 Glads heading into the final frame.

In the first minute of the fourth quarter, Gladiators DB Marvin Ross delivered the defensive play of the game when he returned an Austin interception 42 yards to the house to claim a 55-35 lead for Cleveland. Portland hung tough though, as back-to-back touchdown passes from Austin, to Shaw and Jared Perry respectively, drew the Steel within six points at 55-49 before another Austin pick paved the way for a 22-yard Adrian Trevino field goal, the Gladiators kicker's first field goal conversion of the season, that iced a 58-49 Gladiators victory with 1:19 remaining in regulation.

Nelson completed 21 of 35 passes for 249 yards and seven touchdown passes while Taylor extended his franchise-record streak of now 28 consecutive games with at least one touchdown catch by virtue of 90 receiving yards on eight receptions with a pair of touchdown grabs to his credit. Sims finished with eight catches of his own for 83 yards and two scores while Cleveland WR Devin Wilson hauled in two catches for 38 yards and two scores. Additionally, Larry Beavers' two receptions resulted in 32 yards and one touchdown for Cleveland as well.



2016 GAME SUMMARIES

Game 13 Cleveland Gladiators 48, Jacksonville Sharks 47



Thanks to six total touchdowns from QB Arvell Nelson, five combined touchdown receptions from WR's Collin Taylor and Devin Wilson and three turnovers forced by their defense, the Cleveland Gladiators defeated the Jacksonville Sharks by a final score of 48-47 on Saturday in front of 10,645 fans at Jacksonville Veterans Memorial Arena in Jacksonville, FL. With the win, the Gladiators swept the Sharks in the two teams' two-game season series, have won six of their past eight games, are now 7-6 on the year and remain alone in second place in the AFL's National Conference standings.

Nelson and Taylor opened the scoring by connecting on a seven-yard touchdown strike early in the first quarter before Jacksonville QB Tommy Grady sailed a 42-yard TD pass into the hands of Sharks WR Joe Hills on the ensuing possession to tie the game at seven. After a one-yard Nelson rush made it 13-7 Gladiators, the Sharks tied the game on a four-yard TD pass from Grady to Hills at the start of the second quarter.

Cleveland DB Joe Phinisee returned a fumble by Grady for the Gladiators' league-best ninth defensive score of the season on the ensuing Jacksonville possession and led 20-13 before a 33-yard Nelson-to-Taylor scoring strike with 41 seconds remaining in the half gave Cleveland their largest lead at 27-13. The catch was Taylor's 400th career AFL grab and the Indiana native's 100th career AFL TD catch.

The Sharks proceeded to rattle off 27 straight points to take a 40-27 lead before Nelson and Devin Wilson hooked up for a 12-yard score early in the fourth quarter to make it 40-34 until Jacksonville WR London Crawford found the end zone on a one-yard TD run that made it 47-34 with less than eight minutes remaining in the game. With time winding down in the fourth quarter, Nelson and Wilson struck again, this time for a 25-yard bomb with less than six minutes left to draw within one score at 47-41.

Then, with just 47 seconds left in regulation, Nelson and Wilson combined for Wilson's third TD grab of the game, a four-yard connection, to put the Gladiators on top 48-47, but left former AFL MVP Grady and Jacksonville with plenty of time with which to work. After the Sharks marched all the way to the Cleveland two-yard line on the ensuing possession, Phinisee iced the win with his second fumble recovery of the game with just ten seconds left to play to deliver the Gladiators a one-point victory.



2016 GAME SUMMARIES

Game 14 Philadelphia Soul 83, Cleveland Gladiators 62



Despite 404 passing yards and eight total touchdowns from QB Arvell Nelson, the Cleveland Gladiators fell to the Philadelphia Soul in a Week 15 road clash in front of 5,593 fans on Saturday at the PPL Center in Allentown, PA. With the loss, the Gladiators are now 7-7 on the season and remain alone in second place in the AFL's National Conference standings.

Soul QB Dan Raudabaugh started the scoring with a two-yard TD pass to OL/TE Adam Smith mid-way through the first quarter before a missed Philly extra point gave way to Cleveland's first score, a 10-yard Nelson to Collin Taylor hookup that extended Taylor's franchise-record streak to 30 consecutive games with at least one touchdown catch. Philadelphia's Jeramie Richardson capped the first-quarter scoring with a one-yard touchdown run to make it 13-7 Soul heading into the second.

The Gladiators responded with a 34-yard bomb to start to second quarter from Nelson to WR Quentin Sims that, after an unsuccessful extra point try, left the game tied at 13 apiece. Another Richardson TD scamper made it 20-13 Philadelphia with just under 12 minutes left in the first half before Cleveland WR Devin Wilson hauled in a 24-yard scoring strike from Nelson to tie the game at 20. A 37-yard Soul TD pass from Raudubaugh to Darius Reynolds put Philly back in front with eight minutes left in the second before the Glads once again pulled even on a one-yard Larry Beavers TD run with less than five minutes to go in the half.

After Philadelphia parlayed a successful onside kick attempt into 14 more first half points, the Soul scored their third unanswered TD on the first possession of the third quarter on a 10-yard Raudabaugh-to-Shaun Kauleinamoku connection that pushed the Soul edge to three scores at 48-27. A 12-yard TD grab from Taylor, courtesy of Nelson, cut the Philly advantage to 14 points with 10 minutes left in the third quarter, but the Soul rattled off two more unanswered touchdowns to claim their largest lead, a 28-point edge, at 62-34.

In the fourth quarter, a 35-yard Nelson-to-Beavers bomb started things in the right direction for Cleveland to make it 62-41, before Raudabaugh connected with Reynolds for a five-yard score. The Gladiators benefitted from back-to-back eight-yard Nelson touchdown passes, to Wilson and Sims respectively, to get back to within two touchdowns at 69-55, but the Soul posted two of the game's final three scores to claim victory by the final score of 83-62.

With the win, Philadelphia claimed the four-game season series vs. the Gladiators three games to one, while Raudabaugh finished the game completing all but one of 21 pass attempts for 335 yards and eight touchdowns. Sims led the way for the Gladiators' receiving corps with 128 receiving yards on 10 catches for two scores, barely outpacing another big performance from Taylor (10 catches, 101 yards, two TD's).



2016 GAME SUMMARIES

Game 15 Los Angeles KISS 63, Cleveland Gladiators 61



Despite eight total touchdowns from QB Arvell Nelson, the Cleveland Gladiators were defeated by the LA KISS on Saturday in front of 8,069 fans at the Honda Center in Anaheim, Calif., by a final score of 63-61. With the loss, the Gladiators fell to 7-8 on the season and currently sit alone in third place in the AFL's National Conference standings.

Nelson started the scoring for the Gladiators with a 19-yard strike to WR Quentin Sims early in the first quarter before LA tied the game at seven thanks to a six-yard touchdown pass from QB Nathan Stanley to KISS WR Donovan Morgan shortly thereafter. Later in the frame, Nelson delivered a three-yard rushing TD before Stanley connected with Morgan once more to knot things up at 14 apiece. Cleveland WR Collin Taylor had the last opening-quarter laugh, however, as the Indiana native reeled in a 28-yard TD heave from Nelson as time expired in the first to extend his franchise-record streak to 31 straight games with at least one touchdown reception.

In the second quarter, Stanley connected with OL/TE Colin Madison on a four-yard TD pass to tie the game at 21 before Nelson and Sims combined on a seven-yard pitch-and-catch to deliver the Gladiators a 28-21 advantage. However, LA once again rallied to tie the game as Stanley and wideout DJ Stephens hooked up for an 11-yard score with just seconds remaining in the half.

In the third and early fourth quarters, LA rattled off 21 unanswered points before Nelson hit Sims for another passing TD, this one from 15 yards out, to start a Gladiators comeback at 49-34 midway through the final stanza. After a successful onside kick attempt, Nelson launched a 38-yard bomb, again to Sims, to continue the rally before an eight-yard passing score from LA's Stanley to Morgan stopped the bleeding for the KISS and pushed LA's edge to 56-41. The ensuing drive resulted in a one-yard Nelson QB sneak that made it 56-48 and led to another successful onside kick that was batted all the way inside the KISS 10-yard line before it was scooped up by Cleveland rookie DL Nick Seither, who took it to the house, hoisting the Glads to within a single score at 56-54.

LA recovered the ensuing onside kick attempt though and benefitted from Stanley's eighth TD pass of the night with less than one minute remaining in the game, a seven-yard connection to Stephens, and, after a 19-yard Nelson to Sims hookup for Cleveland, the KISS held on for a dramatic 63-61 victory.

Nelson finished with 21 completions on 31 pass attempts for 332 yards and eight total touchdowns (two rushing), while Sims paced the Gladiators' receiving corps with 12 catches for 197 yards and five touchdowns and Taylor supplied four grabs for 81 yards and one score.



2016 GAME SUMMARIES

Game 16 Arizona Rattlers 68, Cleveland Gladiators 20



In the team's final game of the 2016 AFL regular season, the Cleveland Gladiators were defeated by the Arizona Rattlers on Sunday at Talking Stick Resort Arena in Phoenix, Ariz., by a final score of 68-20 in front of 12,823 fans. With the loss, the Gladiators finished the campaign at 7-9 to end the year in third place in the AFL's National Conference standings. Cleveland will face the second-place LA KISS on the road in the first round of the AFL Postseason on August 6th with the time of the game currently TBD.

After the Rattlers registered a safety on the Gladiators' first play from scrimmage, Arizona's Anthony Amos returned the ensuing Cleveland kickoff 56 yards for a touchdown to give the Rattlers a 9-0 edge. Arizona pushed their lead to 15-0 less than five minutes into the game when Rattlers QB Nick Davila connected with WR Rod Windsor for an 11-yard touchdown strike.

The Gladiators responded with a 16-yard touchdown pass from QB Arvell Nelson to WR Larry Beavers to make it a one-score game, but multiple Cleveland turnovers led to 20 unanswered Arizona points to make it 35-7 Rattlers late in the second quarter. With just over two minutes remaining before halftime, the Gladiators' offense perked up and delivered a 16-yard Nelson touchdown toss to wideout Collin Taylor that extended Taylor's franchise-record streak to 32 consecutive games with at least one touchdown reception. Arizona added a late second guarter Davila-to-Windsor score, however, to take a 42-14 lead into halftime.

From the start of the third quarter into the early stages of the final frame, Arizona piled up three more unanswered scores to make it 61-14 before Taylor reeled in another Gladiators TD, this time from backup QB Stephen Panasuk, to make it 61-20. The touchdown pass was Panasuk's first in his AFL career and it came with just 6:05 remaining in the game. A nine-yard TD pass from backup signal-caller Shane Boyd to Windsor with 2:30 remaining in the fourth quarter was the cherry on top for Arizona in a 68-20 Rattlers victory.

Nelson threw for 155 yards on 13-of-34 passing with two touchdowns, while Taylor led all Cleveland receivers with six receptions for 88 yards and two scores and Beavers caught five balls for 71 yards and one TD. On the other side, Davila turned in a 223-yard performance on 20-of-25 passing with six touchdowns and one interception, hauled in by Gladiators DB Joe Powell in the first half. Arizona's Windsor reeled in seven catches for 75 yards and five scores while Amos led all Rattler receivers with 96 yards on six receptions. Arizona WR Maurice Purify was solid as well, catching five passes for 57 yards and two touchdowns.



2016 GAME SUMMARIES

Game 17 Cleveland Gladiators 56, LA KISS 52



In round one of the 2016 AFL Postseason, the Cleveland Gladiators defeated the LA KISS on Sunday in front of 4,269 fans at Valley View Casino Center in San Diego, CA by a final score of 56-52. With the win, the Gladiators advanced to the 2016 National Conference Championship Game vs. the Arizona Rattlers with the opening kickoff set for 9:30 pm EST on Saturday, August 13th at Talking Stick Resort Arena in Phoenix, AZ with a trip to ArenaBowl XXIX on the line.

The Gladiators took a 6-0 lead early in the first quarter when Cleveland QB Arvell Nelson connected with FB P.K. Manley for a 21-yard score before LA tied the game on a two-yard Rory Nixon rushing touchdown less than one minute later. Just 43 seconds after that, Cleveland's Larry Beavers returned the ensuing kickoff 58 yards for a touchdown and on the very next KISS drive, LA QB Nathan Stanley was intercepted by Glads DB Joe Powell in the end zone before Powell scampered 50 yards for a touchdown to make it 20-6 Cleveland.

Stanley connected with LA WR Donovan Morgan on a 44-yard pitch-and-catch to start the second quarter to make it 20-12 Gladiators before a long scoring drought ended with a four-yard Stanley-to-D.J. Stephens pass that drew the KISS within a point at 20-19 with four minutes remaining in the half. Manley responded with a four-yard rushing score on Cleveland's next possession to make it 27-19 before LA capped the second quarter with a seven-yard Stanley-to-Morgan passing TD made it a one-point game at the half.

In the third quarter, a nine-yard Nixon rushing score for LA led to a 27-yard connection between Stanley and Morgan that made it 39-27 KISS with 3:52 remaining in the frame. The Gladiators got back in it moments later when Nelson found Cleveland WR Collin Taylor in the end zone from 16 yards out to make it 39-34 KISS and extend Taylor's franchise-record streak to 33 consecutive games with at least one touchdown reception.

In the fourth quarter, LA started fast with a two-yard Nixon rushing touchdown that pushed the KISS lead to 46-34 before the Gladiators rattled off three straight scores, starting with a 27-yard Nelson TD strike to Devin Wilson that came on 4th and 15 with less than seven minutes remaining in the game. Cleveland parlayed that momentum into a defensive stop that led to a lengthy drive culminating in a one-yard Nelson rushing touchdown with a successful two-point conversion. Beavers added a second special teams score with just 30 seconds remaining in the game when he recovered a Gladiators kickoff off the KISS net and ran it in for a critically-important score. Leading 56-46 in the final minute, Cleveland allowed an inconsequential eight-yard Stanley-to-Fred Williams TD pass, but held on for the victory.



2016 GAME SUMMARIES

Game 18 National Conference Championship Arizona Rattlers 82, Cleveland Gladiators 41



In front of 15,103 fans at Talking Stick Resort Arena Saturday night, the Cleveland Gladiators fell to the Arizona Rattlers, 82-41, in the National Conference Championship, ending their 2016 season with an 8-10 overall record. Wide receiver Quentin Sims was a bright spot in the loss, racking up 14 receptions for 172 yards and three touchdowns. Quarterback Arvell Nelson passed for 248 yards and three touchdowns in the defeat. For the Rattlers, quarterback Nick Davila passed for seven touchdowns, with wide receivers Rod Windsor, Maurice Purify, and Anthony Amos each catching three touchdowns. Arizona advances to ArenaBowl XXIX where they will take on the winner of the American Conference Championship game between the Jacksonville Sharks and Philadelphia Soul.

The Rattlers got off to a fast start, jumping out to a 14-0 lead in the first quarter after a one-yard touchdown run by fullback Mykel Benson as well as a five-yard scoring strike from Davila to Amos. The Cleveland offense would respond on their next possession when Nelson found Sims for the first of his three touchdowns, a 12-yarder to close the gap to 14-7 at the end of the first quarter.

To open the second quarter, Davila found Windsor for his first touchdown of the night, a 13-yarder to give Arizona a 21-7 lead. On the next drive, defensive back Jeremy Kellem intercepted a Nelson pass and returned it 25 yards for the score, increasing the Rattler lead to 28-7 with 11:19 remaining in the first half. The Gladiators offense would find the end zone on the next series when Nelson connected with Sims once again for a 29-yard throw-and-catch touchdown to trim the Rattlers lead to 28-14.

After two more Rattlers drives resulted in touchdowns to extend the Arizona lead to 42-14, defensive back Joe Powell fielded an onside kick attempt from the Rattlers and waltzed into the end zone for an eight-yard score, once again closing the gap to 42-20. The Rattlers would, however, find the end zone once again when Benson plunged into the end zone from one-yard out, giving Arizona a 48-20 lead heading into the break.

The Gladiators opened the second half with an eight-play, 34-yard drive, capped off with a three-yard touchdown reception by Sims. Kicker Adrian Trevino's extra point made the score 48-27. Arizona answered quickly on the next drive, with Davila hitting Purify for a 24-yard touchdown, giving the Rattlers a 54-27 lead with 8:08 left in the third quarter. Then, as a result of turnovers on each of the next two Cleveland drives, Davila hit Purify and Windsor for two more touchdowns, further extending their lead to 68-27 early in the fourth quarter. The Gladiators never backed down, however, as wide receiver Larry Beavers returned the kickoff 58 yards for a quick Cleveland score. The Gladiators tacked on another score in the form of a 17-yard rushing touchdown from fullback Phillipkeith Manley with 8:15 left in the game, pulling Cleveland to a 68-41 score.



Overall Team Statistics

TEAM STATISTICS	CLE	OPP
SCORING	826	934
Points Per Game	51.6	58.4
Points Off Turnovers	118	163
FIRST DOWNS	310	358
Rushing	37	38
•	226	261
Passing	226 47	59
Penalty RUSHING YARDAGE	339	369
Yards gained rushing	357	376
Yards lost rushing	18	7
Rushing Attempts	101	109
Average Per Rush	3.4	3.4
Average Per Game	21.2	23.1
TDs Rushing	22	21
PASSING YARDAGE	4100	4534
Comp-Att-Int	336-572-20	389-593-19
Average Per Pass	7.2	7.6
Average Per Catch	12.2	11.7
Average Per Game	256.2	283.4
TDs Passing	85	104
TOTAL OFFENSE	4439	4903
Total Plays	697	713
Average Per Play	6.4	6.9
Average Per Game	277.4	306.4
KICK RETURNS: #-Yards	98-1519	96-1515
FG RETURNS: #-Yards	1-7	2-1
INT RETURNS: #-Yards	19-416	20-264
KICK RETURN AVERAGE	15.5	15.8
FG RETURN AVERAGE	7.0	0.5
INT RETURN AVERAGE	21.9	13.2
FUMBLES-LOST	19-14	12-6
PENALTIES-Yards	122-777	134-917
Average Per Game	48.6	57.3
KICKOFFS-Yards	117-6323	131-7013
Average Per Kick	54.0	53.5
Net kick average	40.0	40.7
TIME OF POSSESSION/Game	31:02	30:14
3RD-DOWN Conversions	45/105	51/94
3rd-Down Pct	43%	54%
4TH-DOWN Conversions	24/46	13/33
4th-Down Pct	52%	39%
SACKS BY-Yards	11-55	24-101
MISC YARDS	-12	18
TOUCHDOWNS SCORED	-12 119	
		135
FIELD GOALS-ATTEMPTS	1-4	2-3



ON-SIDE KICKS 4-20 3-15 (54-64) 84% **RED-ZONE SCORES** (69-82) 84% **RED-ZONE TOUCHDOWNS** (53-64) 83% (68-82) 83% 0-0 4-point drop-kick FGs 0-0 **PAT-ATTEMPTS** (103-112) 92% (116-134) 87% 0-0 2-point drop-kick PATs 0-0 **ATTENDANCE** 88372 69542 8/11046 8/8693 Games/Avg Per Game **Neutral Site Games** 0/0

Score by quarters1st2nd3rd4thOTTotalCleveland Gladiators17326415222314826Opponents2132991942280934

Overall Individual Statistics

GP	Att	Gain	Lss	Net	Avg	TD	Long	Avg/G
16	59	212	0	212	3.6	11	14	13.2
4	7	36	0	36	5.1	3	21	9.0
16	17	39	6	33	1.9	3	8	2.1
16	8	27	1	26	3.2	4	13	1.6
1	3	26	0	26	8.7	1	23	26.0
16	5	13	9	4	0.8	0	8	0.2
7	2	4	2	2	1.0	0	4	0.3
16	101	357	18	339	3.4	22	23	21.2
16	109	376	7	369	3.4	21	23	23.1
	16 4 16 16 1 16 7 16	16 59 4 7 16 17 16 8 1 3 16 5 7 2 16 101	16 59 212 4 7 36 16 17 39 16 8 27 1 3 26 16 5 13 7 2 4 16 101 357	16 59 212 0 4 7 36 0 16 17 39 6 16 8 27 1 1 3 26 0 16 5 13 9 7 2 4 2 16 101 357 18	16 59 212 0 212 4 7 36 0 36 16 17 39 6 33 16 8 27 1 26 1 3 26 0 26 16 5 13 9 4 7 2 4 2 2 16 101 357 18 339	16 59 212 0 212 3.6 4 7 36 0 36 5.1 16 17 39 6 33 1.9 16 8 27 1 26 3.2 1 3 26 0 26 8.7 16 5 13 9 4 0.8 7 2 4 2 2 1.0 16 101 357 18 339 3.4	16 59 212 0 212 3.6 11 4 7 36 0 36 5.1 3 16 17 39 6 33 1.9 3 16 8 27 1 26 3.2 4 1 3 26 0 26 8.7 1 16 5 13 9 4 0.8 0 7 2 4 2 2 1.0 0 16 101 357 18 339 3.4 22	16 59 212 0 212 3.6 11 14 4 7 36 0 36 5.1 3 21 16 17 39 6 33 1.9 3 8 16 8 27 1 26 3.2 4 13 1 3 26 0 26 8.7 1 23 16 5 13 9 4 0.8 0 8 7 2 4 2 2 1.0 0 4 16 101 357 18 339 3.4 22 23

PASSING	GP	Kating	Cmp-Att-Int	PCT	Yaras	שו	Long	Avg/G	
NELSON, Arvell	16	113.3	261-439-11	59.5	3425	70	49	214.1	
HAVRILLA, D.	4	88.0	52-89-4	58.4	535	11	35	133.8	
DIEKER, C.	1	45.4	19-35-4	54.3	196	2	33	196.0	
Panasuk, Stephe	1	45.8	3-8-1	37.5	40	1	17	40.0	
BEAVERS, Larry	16	127.1	1-1-0	100.0	5	1	5	0.3	
TEAM	13	39.6	0-0-0	0.0	-101	0	0	-7.8	
Total	16	103.5	336-572-20	58.7	4100	85	49	256.2	
Opponents	16	114.8	389-593-19	65.6	4534	104	46	283.4	



RECEIVING	GP	No.			Avg		Long	Avg/G
TAYLOR, Collin	16	110	143	37	13.1	32	43	89.8
SIMS, Quentin	12	92	11	12	12.1	27	39	92.7
BEAVERS, Larry	16	50	70)3	14.1	8	49	43.9
LEWIS, Thyron	8	25	36	52	14.5	4	35	45.2
GOODMAN, D.	4	24	18	38	7.8	3	22	47.0
WILSON, Devin	7	21	26	52	12.5	9	25	37.4
MANLEY, Phillip-Keit	16	7	-	78	11.1	0	27	4.9
BRANDEL, DJ	15	5		36	7.2	2	11	2.4
SOMSEL, J	15	2	2	23	11.5	0	20	1.5
Total	16	336	420	01	12.5	85	49	262.6
Opponents	16	389	458	39	11.8	104	46	286.8
FG RETURNS No	. Ya	ards	Avg	Т	D Lo	ong		
	1	7	7.0		0	7		
Total	1	7	7.0		0	7		
Opponents	2	1	0.5		0	1		
INTERCEPTIONS	N	o. Y	ards	A	vg -	TD L	ong	
ROSS, Marvin		6	97		5.2	3	42	
POWELL, Joe		5	160		2.0	3	52	
ROBINSON, Demarcu	ıs	3	63		0	1	45	
RODGERS, Kelvin		1	2		2.0	0	2	
YOUNG, Curtis		1	5		5.0	0	5	
NELSON, Arvell		1	8		3.0	0	8	
STEPHENS, B.		1	49		9.0	0	49	
BENDER, Jamie		1	32		2.0	1	32	
Total		- 19	416		9	8	52	
Opponents		20	264		3.2	4	49	
KICK RETURNS			ards				ong	
BEAVERS, Larry			1488		5.5	1	58	
LEWIS, Thyron		2	11		5.5	0	9	
GOODMAN, D.		1	4		1.0	0	4	
ROBINSON, Demarcu	ıs	1	0		0.0	0	0	
PHINISEE, Joe		1	0		0.0	0	0	
POWELL, Joe		1	5		5.0	1	5	
SIMS, Quentin		1	3		3.0	0	3	
TAYLOR, Collin		1	8		3.0	0	8	
Total			1519		5.5	2	58	
Opponents			1515		5.8	3	56	
FUMBLE RETURNS	No.			lvg				
PHINISEE, Joe	2		2	1.0			2	
RODGERS, Kelvin	1			0.0			0	
SEITHER, Nick	1			2.0			.2	
HAVRILLA, D.	0			0.0			8	



Total Opponents	4 3	22 26	5.5 8.7	2	12 22					
Орропенся	3	20	0.7	J	PATS					
SCORING	TD	FGs	Kic	k	Rush	Rcv	Pass	2PT	Saf	Points
TAYLOR, Collin	32	0-0	0-0		0-0	C		0	0	192
SIMS, Quentin	27	0-0	0-0		0-0	O		0	0	162
TREVINO, Adrian	0	1-4	98-1		0-0	C		0	0	101
BEAVERS, Larry	13	0-0	0-0		0-0	C		0	0	78
NELSON, Arvell	11	0-0	0-0		1-1	C		0	0	68
WILSON, Devin	9	0-0	0-0		0-0	C		0	0	54
LEWIS, Thyron	4	0-0	0-0)	0-0	1		0	0	26
POWELL, Joe	4	0-0	0-0)	0-0	C	0-0	0	0	24
GOODMAN, D.	3	0-0	0-0)	0-0	1	0-0	0	0	20
ROSS, Marvin	3	0-0	0-0)	0-0	C	0-0	0	0	18
HAVRILLA, D.	3	0-0	0-0)	0-0	C	1-3	0	0	18
MANLEY, Phillip-Keit	3	0-0	0-0)	0-0	C	0-0	0	0	18
BRANDEL, DJ	2	0-0	0-0)	0-0	C	0-0	0	0	12
DIEKER, C.	1	0-0	0-0)	0-0	C	0-0	0	0	6
BENDER, Jamie	1	0-0	0-0)	0-0	C	0-0	0	0	6
ROBINSON, Demarcu	s 1	0-0	0-0)	0-0	C	0-0	0	0	6
SEITHER, Nick	1	0-0	0-0)	0-0	C	0-0	0	0	6
PHINISEE, Joe	1	0-0	0-0)	0-0	C	0-0	0	0	6
STRIEFSKY, Jon	0	0-0	5-5	5	0-0	C	0-0	0	0	5
Total	119	1-4	103-1	112	1-1	2	2-6	0	0	826
Opponents	135	2-3	116-1	134	0-1	C	0-0	0	1	934
TOTAL OFFENSE	GP P	ays	Rush	Pas	s Tot	al A	lvg/G			
NELSON, Arvell	16	498	212	342	5 363	37	227.3			
HAVRILLA, D.	4	96	36	53			142.8			
DIEKER, C.	1	38	26	190			222.0			
Panasuk, Stephe	1	8	0	40	0 4	10	40.0			
MANLEY, Phillip-Keit	16	17	33			33	2.1			
BEAVERS, Larry	16	9	26			31	1.9			
TAYLOR, Collin	16	5	4	(0	4	0.2			
WILSON, Devin	7	2	2		0	2	0.3			
TEAM	13	0	0	-10			-7.8			
Total	16	673	339	4100			277.4			
Opponents	16	702	369	453			306.4		•	
FIELD GOALS Made-Att	25.0	01-19 0-0	20-29 1-2	30-39 0-2	40-49 0-0	50- 0-	• 99 Long •0 22	Blkd 1		
	nd Glad		Oppone		0 0	Ū	0 22	-		
Philadelphia Soul -			- (2E)							
Tampa Bay Storm - LA KISS 31,35			(25) -							
Philadelphia Soul -			-							
Orlando Predators -			-							



Jacksonville Sharks	-	30
Portland Steel	-	-
Tampa Bay Storm	-	-
Philadelphia Soul	-	-
Arizona Rattlers	-	-
Orlando Predators	-	(23)
Portland Steel	(22)	-
Jacksonville Sharks	27	-
Philadelphia Soul	-	-
LA KISS	-	-
Arizona Rattlers	-	-

Numbers in (parentheses) indicate field goal was made.

KICKOFFS	No.	Yards	Avg	ТВ	ОВ	Retn	Net	YdLn		
TREVINO, Adrian	111	5994	54.0	24	2					
STRIEFSKY, Jon	6	329	54.8	1	0					
Total	117	6323	54.0	25	2	15.8	40.0	9		
Opponents	131	7013	53.5	32	5	15.5	40.7	9		
2-POINT DK PATS: None. 4-POINT DK FGS: None.										

ALL PURPOSE	GP	Rush	Rcv	FG	KR	IR	Total	Avg/G
BEAVERS, Larry	16	26	703	7	1488	0	2224	139.0
TAYLOR, Collin	16	4	1437	0	8	0	1449	90.6
SIMS, Quentin	12	0	1112	0	3	0	1115	92.9
LEWIS, Thyron	8	0	362	0	11	0	373	46.6
WILSON, Devin	7	2	262	0	0	0	264	37.7
NELSON, Arvell	16	212	0	0	0	8	220	13.8
GOODMAN, D.	4	0	188	0	4	0	192	48.0
POWELL, Joe	8	0	0	0	5	160	165	20.6
MANLEY, Phillip-Keit	16	33	78	0	0	0	111	6.9
ROSS, Marvin	16	0	0	0	0	97	97	6.1
ROBINSON, Demarcus	14	0	0	0	0	63	63	4.5
STEPHENS, B.	9	0	0	0	0	49	49	5.4
HAVRILLA, D.	4	36	0	0	0	0	36	9.0
BRANDEL, DJ	15	0	36	0	0	0	36	2.4
BENDER, Jamie	2	0	0	0	0	32	32	16.0
DIEKER, C.	1	26	0	0	0	0	26	26.0
SOMSEL, J	15	0	23	0	0	0	23	1.5
YOUNG, Curtis	11	0	0	0	0	5	5	0.5
RODGERS, Kelvin	5	0	0	0	0	2	2	0.4
Total	16	339	4201	7	1519	416	6482	405.1
Opponents	16	369	4589	1	1515	264	6738	421.1

Overall Defensive Statistics



2017 MEDIA GUIDE

					Fackles		Sacks	Pass	Def	ense		Fumble	s	Blkd	
DE	FENSIVE LEADERS	GP	Solo			TFL-Yds	No-Yds					Rcv-Yds		Kick	Saf
4	ROSS, Marvin	16	72	25	84.5			6 - 97	24	30		1 - 0	2		
3	ROBINSON, Demarcus	14	63	25	75.5			3 - 63	14	17					
1	STEPHENS, B.	9	35	14	42.0			1 - 49	7	8			1		
21	POWELL, Joe	8	30	22	41.0			5 - 160	6	11					
20	PHINISEE, Joe	12	22	14	29.0				6	6		3 - 2			
9	RODGERS, Kelvin	5	21	7	24.5			1 - 2	2	3		1 - 0			
22	KEOSHIAN, Collin	15	17	9	21.5	3.0 - 19	2.5 - 18		3	3	7		2		
18	SIMS, Quentin	12	16	8	20.0			•							
96	COLLING, Randy	16	14	11	19.5	6.0 - 29	4.5 - 28				11				
2	NELSON, Arvell	16	12	8	16.0			1 - 8		1					
11	KOROMA, Alim	9	10	6	13.0	2.0 - 8	2.0 - 8	•					2		
93	YOUNG, Curtis	11	5	16	13.0	0.5 - 0		1 - 5		1	6		1	1	
17	TAYLOR, Collin	16	7	3	8.5				1	1					
13	WILSON, Devin	7	6	5	8.5										
33	Brikowski, Brian	5	6	5	8.5	2.0 - 2	1.0 - 1								
8	DUNNING, Isiah	10	5	5	7.5				2	2	2				
10	BEAVERS, Larry	16	6	3	7.5										
19	TREVINO, Adrian	15	6	1	6.5										
24	BENDER, Jamie	2	4	5	6.5			1 - 32	1	2					
7	LITTLE, R.	1	3	1	3.5				3	3					
6	LEWIS, Thyron	8	3	1	3.5										
9	ROSE, Robert	3		7	3.5	0.5 - 1			1	1					
74	MADSEN, Joe	15	3		3.0										
42	WILLIAMS, M.	4	1	3	2.5						2		1		
69	BRANDEL, DJ	15	2		2.0										
44	MANLEY, Phillip-Keit	16	1	1	1.5			•							
78	JASPERSE, Chris	7	1	1	1.5			•							
66	SOMSEL, J	15	1	1	1.5										
16	GOODMAN, D.	4	1		1.0										
99	SEITHER, Nick	2	1		1.0							1 - 12			
45	HARDISON, M.	2		1	0.5						2				
12	HAVRILLA, D.	4						•				0 - 8			
	Total	16	374	208	478.0	14 - 59	11 - 55	19 - 416	70	89	30	6 - 22	9	1	
	Opponents	16	346	196	444.0	31 - 111	24 - 101	20 - 264	60	80	27	14 - 26	16	3	1

Combined Team Statistics

RECORD:	OVERALL	HOME	AWAY	NEUTRAL
ALL GAMES	(7-9)	(4-4)	(3-5)	(0-0)
CONFERENCE	(2-3)	(1-2)	(1-1)	(0-0)
NON-CONFERENCE	(5-6)	(3-2)	(2-4)	(0-0)



DATE	OPPONENT	W/L	SCORE	ATTEND
Apr 01, 2016	PHILADELPHIA SOUL	L	41-69	12944
Apr 09, 2016	TAMPA BAY STORM	W	41-29	11892
Apr 16, 2016	LA KISS	L	42-47	12243
Apr 23, 2016 at	Philadelphia Soul	L	50-67	7057
Apr 29, 2016	ORLANDO PREDATORS	L	56-76	13429
May 07, 2016	JACKSONVILLE SHARKS	W	41-40	8056
May 16, 2016	PORTLAND STEEL	W OT	55-48	6733
May 23, 2016 at	Tampa Bay Storm	W OT	70-63	9722
May 28, 2016	PHILADELPHIA SOUL	W	63-49	11278
Jun 03, 2016	ARIZONA RATTLERS	L	62-77	11797
Jun 11, 2016 at	Orlando Predators	L	56-59	11117
Jun 18, 2016 at	Portland Steel	W	58-49	4516
Jun 25, 2016 at	Jacksonville Sharks	W	48-47	10645
Jul 09, 2016 at	Philadelphia Soul	L	62-83	5593
July 16,2016 at	LA KISS	L	61-63	8069
Jul 24, 2016 at	Arizona Rattlers	L	20-68	12823

TEAM STATISTICS	CLE	ОРР
FIRST DOWNS	310	358
Rushing	37	38
Passing	226	261
Penalty	47	59
RUSHING YARDAGE	339	369
Rushing Attempts	101	109
Average Per Rush	3.4	3.4
Average Per Game	21.2	23.1
TDs Rushing	22	21
PASSING YARDAGE	4100	4534
Comp-Att-Int	336-572-20	389-593-19
Average Per Pass	7.2	7.6
Average Per Catch	12.2	11.7
Average Per Game	256.2	283.4
TDs Passing	85	104
TOTAL OFFENSE	4439	4903
Average Per Play	6.4	6.9
Average Per Game	277.4	306.4
KICK RETURNS: #-Yards	98-1519	96-1515
FG RETURNS: #-Yards	1-7	2-1
INT RETURNS: #-Yards	19-416	20-264
FUMBLES-LOST	19-14	12-6
PENALTIES-Yards	122-777	134-917
TIME OF POSSESSION/Game	31:02	30:14
3RD-DOWN Conversions	45/105	51/94
4TH-DOWN Conversions	24/46	13/33

Score by quarters1st2nd3rd4thOTTotalCleveland Gladiators17326415222314826Opponents2132991942280934

RUSHING	GP	Att	Gain	Loss	Net	Avg	TD	Long	Avg/G
NELSON, Arvell	16	59	212	0	212	3.6	11	14	13.2
HAVRILLA, D.	4	7	36	0	36	5.1	3	21	9.0



								The second second		SHELLING THE PROPERTY OF THE PARTY.
MANLEY, Phillip	-Keit	16	17	39	6	33	1.9	3	8	2.1
BEAVERS, Larr	У	16	8	27	1	26	3.2	4	13	1.6
DIEKER, C.		1	3	26	0	26	8.7	1	23	26.0
TAYLOR, Collin		16	5	13	9	4	0.8	0	8	0.2
WILSON, Devir	1	7	2	4	2	2	1.0	0	4	0.3
Total		16	101	357	18	339	3.4	22	23	21.2
Opponents		16	109	376	7	369	3.4	21	23	23.1
PASSING		atin		np-Att		Pct			Long	Avg/G
NELSON, Arvell	16	113		61-439		59.5	342		49	214.1
HAVRILLA, D.	4	88		52-89		58.4	53		35	133.8
DIEKER, C.	1	45		19-35		54.3	19		33	196.0
Panasuk, Stephe	1	45		3-8-1		37.5	4	0 1	17	40.0
BEAVERS, Larry		127		1-1-0		100.0	1.0	5 1	5	0.3
TEAM	13	39		0-0-0		0.0	-10		0	-7.8
Total		103		36-572		58.7	410		49	256.2
Opponents RECEIVI		114		89-593		65.6	453		46	283.4
			GP 16	No. \	1437	Avg 13.1	TD 32	Long 43	Avg/G 89.8	
TAYLOR, (SIMS, Qu			12	92	1112	12.1	32 27	43 39	92.7	
BEAVERS,			16	50	703	14.1	8	49	43.9	
	•		8	25	362	14.1	6 4	49 35	45.9 45.2	
LEWIS, TI GOODMAI	-		6 4	25 24	188	7.8	3	33 22	45.2 47.0	
WILSON,	•		7	21	262	12.5	9	25	37.4	
MANLEY,		Kai+		7	78	11.1	0	23 27	4.9	
BRANDEL	-	Keit	15	5	36	7.2	2	11	2.4	
SOMSEL,	•		15	2	23	11.5	0	20	1.5	
Total			16	336	4201	12.5	85	49	262.6	
Opponent			16	389	4589	11.8	104	46	286.8	
FIELD GOALS		e-Att				30-39	40-49			kd
TREVINO, Adria	an 1-	-4	25.0	0-0	1-2	0-2	0-0	0-0	22 1	
						\Ts				
SCORING			Gs	Kick	Rus		v Pa			Points
TAYLOR, Collin			0-0	0-0	0-	-	0 0-		0 0	192
SIMS, Quentin			0-0	0-0	0-		0 0-		0 0	162
TREVINO, Adrian			1-4	98-107			0 0-		0 0	101
BEAVERS, Larry			0-0	0-0	0-		0 0-		0 0	78
NELSON, Arvell]		0-0	0-0	1-		0 1-		0 0	68
WILSON, Devin			0-0	0-0	0-		0 0-		0 0	54
LEWIS, Thyron			0-0	0-0	0-		1 0-		0 0	26
POWELL, Joe			0-0	0-0	0-		0 0-		0 0	24
GOODMAN, D.			0-0	0-0	0-		1 0-		0 0	20
HAVRILLA, D.			0-0	0-0	0-		0 1-		0 0	18
ROSS, Marvin			0-0	0-0	0-		0 0-		0 0	18
MANLEY, Phillip-k	Keit	3	0-0	0-0	0-	U	0 0-	0	0 0	18



BRANDEL, DJ	2	0-0	0-0	0-0	0	0-0	0	0	12
BENDER, Jam	ie 1	0-0	0-0	0-0	0	0-0	0	0	6
PHINISEE, Joe	e 1	0-0	0-0	0-0	0	0-0	0	0	6
Total	119	1-4	103-112	1-1	2	2-6	0	0	826
Opponents	135	2-3	116-134	0-1	0	0-0	0	1	934
	INTERCEPT:	IONS	No.	Yards	Ava	TD	Long		

INTERCEPTIONS	No.	Yards	Avg	TD	Long
ROSS, Marvin	6	97	16.2	3	42
POWELL, Joe	5	160	32.0	3	52
ROBINSON, Demarcus	3	63	21.0	1	45
NELSON, Arvell	1	8	8.0	0	8
BENDER, Jamie	1	32	32.0	1	32
YOUNG, Curtis	1	5	5.0	0	5
RODGERS, Kelvin	1	2	2.0	0	2
STEPHENS, B.	1	49	49.0	0	49
Total	19	416	21.9	8	52
Opponents	20	264	13.2	4	49
EC DETUDNIC N		anda As	TI		10.61

FG RETURNS	No.	Yards	Avg	TD	Long
BEAVERS, Larry	1	7	7.0	0	7
Total	1	7	7.0	0	7
Opponents	2	1	0.5	0	1

KICK RETURNS	No.	Yards	Avg	TD	Long
BEAVERS, Larry	90	1488	16.5	1	58
LEWIS, Thyron	2	11	5.5	0	9
SIMS, Quentin	1	3	3.0	0	3
PHINISEE, Joe	1	0	0.0	0	0
GOODMAN, D.	1	4	4.0	0	4
POWELL, Joe	1	5	5.0	1	5
TAYLOR, Collin	1	8	8.0	0	8
ROBINSON, Demarcus	1	0	0.0	0	0
Total	98	1519	15.5	2	58
Opponents	96	1515	15.8	3	56

ALL PURPOSE	GP	Rush	Rcv	FG	KR	IR	Total	Avg/G
BEAVERS, Larry	16	26	703	7	1488	0	2224	139.0
TAYLOR, Collin	16	4	1437	0	8	0	1449	90.6
SIMS, Quentin	12	0	1112	0	3	0	1115	92.9
LEWIS, Thyron	8	0	362	0	11	0	373	46.6
WILSON, Devin	7	2	262	0	0	0	264	37.7
Total	16	339	4201	7	1519	416	6482	405.1
Opponents	16	369	4589	1	1515	264	6738	421.1
TOTAL OFFER	ICE	CD	DI	-	L B-			10

TOTAL OFFENSE	GP	Plays	Rush	Pass	Total	Avg/G
NELSON, Arvell	16	498	212	3425	3637	227.3
HAVRILLA, D.	4	96	36	535	571	142.8
DIEKER, C.	1	38	26	196	222	222.0
Panasuk, Stephe	1	8	0	40	40	40.0



MANLEY, Phillip-Keit	16	17	33	0	33	2.1
Total	16	673	339	4100	4439	277.4
Opponents	16	702	369	4534	4903	306.4

				Ţ	ackles		Sacks	Pass	Def	ense	•	Fumble	es	Blkd	
DE	FENSIVE LEADERS	GP	Solo	Ast	Total	TFL-Yds	No-Yds	Int-Yds	BU	PD	Qbh	Rcv-Yds	FF	Kick	Saf
4	ROSS, Marvin	16	72	25	84.5			6 - 97	24	30		1 - 0	2		
3	ROBINSON, Demarcus	14	63	25	75.5			3 - 63	14	17					
1	STEPHENS, B.	9	35	14	42.0			1 - 49	7	8			1		
21	POWELL, Joe	8	30	22	41.0			5 - 160	6	11					
20	PHINISEE, Joe	12	22	14	29.0				6	6		3 - 2			
	Total	16	374	208	478.0	14 - 59	11 - 55	19 - 416	70	89	30	6 - 22	9	1	
	Opponents	16	346	196	444.0	31 - 111	24 - 101	20 - 264	60	80	27	14 - 26	16	3	1

Game Superlatives

INDIVIDUAL GAME HIGHS

Rushes	9	NELSON, Arvell at Jacksonville Sharks (Jun 25, 2016)
Yards Rushing	35	HAVRILLA, D. at Philadelphia Soul (Apr 23, 2016)
TD Rushes	3	NELSON, Arvell vs Jacksonville Sharks (May 07, 2016)
Long Rush	23	DIEKER, C. vs Philadelphia Soul (Apr 01, 2016)
Pass attempts	44	NELSON, Arvell at Tampa Bay Storm (May 23, 2016)
Pass completions	32	NELSON, Arvell at Philadelphia Soul (Jul 09, 2016)
Yards Passing	404	NELSON, Arvell at Philadelphia Soul (Jul 09, 2016)
TD Passes	8	NELSON, Arvell at Orlando Predators (Jun 11, 2016)
Long Pass	49	NELSON, Arvell vs Philadelphia Soul (May 28, 2016)
Receptions	13	TAYLOR, Collin vs LA KISS (Apr 16, 2016)
Yards Receiving	198	SIMS, Quentin at LA KISS (July 16,2016)
TD Receptions	5	SIMS, Quentin at LA KISS (July 16,2016)
Long Reception	49	BEAVERS, Larry vs Philadelphia Soul (May 28, 2016)
Field Goals	1	TREVINO, Adrian at Portland Steel (Jun 18, 2016)
Long Field Goal	22	TREVINO, Adrian at Portland Steel (Jun 18, 2016)
Long MFG Return	7	BEAVERS, Larry vs Jacksonville Sharks (May 07, 2016)
Long Kickoff Return	58	BEAVERS, Larry vs Orlando Predators (Apr 29, 2016)
Tackles	13.5	ROSS, Marvin vs Portland Steel (May 16, 2016)
Sacks	1.0	KEOSHIAN, Collin vs Tampa Bay Storm (Apr 09, 2016)
		COLLING, Randy vs Tampa Bay Storm (Apr 09, 2016)
		KEOSHIAN, Collin vs LA KISS (Apr 16, 2016)
		COLLING, Randy vs Philadelphia Soul (May 28, 2016)
		COLLING, Randy vs Arizona Rattlers (Jun 03, 2016)
		COLLING, Randy at Orlando Predators (Jun 11, 2016)



		Brikowski, Brian at Portland Steel (Jun 18, 2016) KOROMA, Alim at Jacksonville Sharks (Jun 25, 2016)
		KOROMA, Alim at Arizona Rattlers (Jul 24, 2016)
Tackles For Loss	2.0	COLLING, Randy vs Tampa Bay Storm (Apr 09, 2016)
		Brikowski, Brian at Portland Steel (Jun 18, 2016)
Interceptions	2	POWELL, Joe vs Philadelphia Soul (Apr 01, 2016)
		POWELL, Joe vs Tampa Bay Storm (Apr 09, 2016)
		ROBINSON, Demarcus vs Portland Steel (May 16, 2016)

TEAM GAME HIGHS

Rushes	10	at Portland Steel (Jun 18, 2016)
		at Jacksonville Sharks (Jun 25, 2016)
Yards Rushing	53	at Philadelphia Soul (Apr 23, 2016)
Yards Per Rush	7.6	at Philadelphia Soul (Apr 23, 2016)
TD Rushes	3	at Philadelphia Soul (Apr 23, 2016)
		vs Jacksonville Sharks (May 07, 2016)
Pass attempts	45	at Tampa Bay Storm (May 23, 2016)
Pass completions	32	at Philadelphia Soul (Jul 09, 2016)
Yards Passing	385	at Philadelphia Soul (Jul 09, 2016)
Yards Per Pass	10.6	at LA KISS (July 16,2016)
TD Passes	8	at Orlando Predators (Jun 11, 2016)
Total Plays	52	at Tampa Bay Storm (May 23, 2016)
Total Offense	409	at Philadelphia Soul (Jul 09, 2016)
Yards Per Play	9.1	at LA KISS (July 16,2016)
Points	70	at Tampa Bay Storm (May 23, 2016)
Sacks By	3	at Jacksonville Sharks (Jun 25, 2016)
First Downs	29	at Philadelphia Soul (Jul 09, 2016)
Penalties	16	at Orlando Predators (Jun 11, 2016)
Penalty Yards	90	at Orlando Predators (Jun 11, 2016)
Turnovers	5	vs Philadelphia Soul (Apr 01, 2016)
Interceptions By	4	vs Portland Steel (May 16, 2016)
Long MFG Return	7	vs Jacksonville Sharks (May 07, 2016)

OPPONENT INDIVIDUAL GAME HIGHS

Rushes Yards Rushing TD Rushes	48	RICHARDSON, Jer, at Philadelphia Soul (Jul 09, 2016) ROSS, Derrick, vs Jacksonville Sharks (May 07, 2016) RICHARDSON, Jer, at Philadelphia Soul (Jul 09, 2016)
Long Rush		ROSS, Derrick, vs Jacksonville Sharks (May 07, 2016)
Pass attempts		AUSTIN, Shane, vs Portland Steel (May 16, 2016)
Pass completions	36	AUSTIN, Shane, vs Portland Steel (May 16, 2016)
Yards Passing	363	AUSTIN, Shane, vs Portland Steel (May 16, 2016)
TD Passes	9	DAVILA, Nick, vs Arizona Rattlers (Jun 03, 2016)
Long Pass	46	RAUDABAUGH, Dan, at Philadelphia Soul (Jul 09, 2016)
Receptions	16	GILSON, Tom, vs Portland Steel (May 16, 2016)



Yards Receiving TD Receptions	160 5	GILSON, Tom, vs Portland Steel (May 16, 2016) THOMPKINS, Bran, vs Orlando Predators (Apr 29, 2016) HILLS, Joe, at Jacksonville Sharks (Jun 25, 2016) WINDSOR, Rod, at Arizona Rattlers (Jul 24, 2016)					
Long Reception	46	KAULEINAMOKU, S, at Philadelphia Soul (Jul 09, 2016)					
Field Goals	1	PETERSON, Craig, vs Tampa Bay Storm (Apr 09, 2016)					
		LEWIS, Mark, at Orlando Predators (Jun 11, 2016)					
Long Field Goal	25	PETERSON, Craig, vs Tampa Bay Storm (Apr 09, 2016)					
Long MFG Return	1	THOMAS, Clevan, vs LA KISS (Apr 16, 2016)					
Long Kickoff Return	56	THOMPKINS, Bran, vs Orlando Predators (Apr 29, 2016)					
		AMOS, Anthony, at Arizona Rattlers (Jul 24, 2016)					
Tackles	10.0	BELTON, Tracy, at Philadelphia Soul (Jul 09, 2016)					
Sacks	2.0	FRITZ, Rodney, at Arizona Rattlers (Jul 24, 2016)					
		GLASPER, Tyre, at Arizona Rattlers (Jul 24, 2016)					
Tackles For Loss	3.0	FRITZ, Rodney, at Arizona Rattlers (Jul 24, 2016)					
Interceptions	2	HOLLIS, Dwayne, vs Philadelphia Soul (Apr 01, 2016)					

OPPONENT TEAM GAME HIGHS

Rushes	14	at Orlando Predators (Jun 11, 2016)
Yards Rushing	48	vs Jacksonville Sharks (May 07, 2016)
Yards Per Rush	6.0	at Jacksonville Sharks (Jun 25, 2016)
TD Rushes	4	at Orlando Predators (Jun 11, 2016)
Pass attempts	56	vs Portland Steel (May 16, 2016)
Pass completions	36	vs Portland Steel (May 16, 2016)
Yards Passing	363	vs Portland Steel (May 16, 2016)
Yards Per Pass	16.0	at Philadelphia Soul (Jul 09, 2016)
TD Passes	9	vs Arizona Rattlers (Jun 03, 2016)
Total Plays	64	vs Portland Steel (May 16, 2016)
Total Offense	401	vs Portland Steel (May 16, 2016)
Yards Per Play	11.5	at Philadelphia Soul (Jul 09, 2016)
Points	83	at Philadelphia Soul (Jul 09, 2016)
Sacks By	5	at Arizona Rattlers (Jul 24, 2016)
First Downs	31	vs Portland Steel (May 16, 2016)
		at Orlando Predators (Jun 11, 2016)
Penalties	16	vs Portland Steel (May 16, 2016)
Penalty Yards	126	at LA KISS (July 16,2016)
Turnovers	4	vs Portland Steel (May 16, 2016)
Interceptions By	4	vs Philadelphia Soul (Apr 01, 2016)
Long MFG Return	1	vs LA KISS (Apr 16, 2016)



CCOPING OFFENCE	-	TD I	-6	V D T	OVDD	VD C	- 6 D		Α.	· · · / C
SCORING OFFENSE 1. Arizona Rattlers	G	TD 1		XP I 120	2XP D	OXP S	af P 1	01m 106		vg/G 66.8
					5					
2. Philadelphia Soul		141		125	2 1	0	1 2	98		61.4
 Orlando Predators Jacksonville Sharks 		127 124		111 86	1	0		89		55.7
 Jacksonville Sharks Cleveland Gladiators 			1	103	3	0	0	83 82		52.2 51.6
			_	73	3	0	0			
 6. LA KISS 7. Portland Steel 		109 97	1 4	73 76	9	0 0	0 0	73		46.0
	16 16	83	2	64		0	0	67 56		41.9 35.5
8. Tampa Bay Storm	10	65	2	04	Ø	Ø	0	50	0	33.3
SCORING DEFENSE	G	TD I	FG)	KPT	2XP D	XP S	af P	oint	s A	vg/G
1. LA KISS		108	1	87	3	0	2	74		46.8
2. Arizona Rattlers	16	111	2	88	3	0	0	76	6	47.9
3. Jacksonville Sharks	16	111	3	95	1	0	1	77	4	48.4
Philadelphia Soul	16	112	4	84	3	0	0	77	4	48.4
5. Orlando Predators	16	115	1	84	2	0	0	78	1	48.8
6. Tampa Bay Storm	16	127	0	102	2	0	0	86	8	54.2
Portland Steel	16	137	2	102	1	0	0	93	2	58.2
8. Cleveland Gladiators	16	135	2	116	0	0	1	93	4	58.4
			_					- 1-		
TOTAL OFFENSE	G				Plays		Av			
1. Jacksonville Sharks	16	432			723	4885			118	
2. Philadelphia Soul	16	354			630	4760			126	
3. Arizona Rattlers	16	323			645	4631			138	
4. Orlando Predators	16	336			651	4467			115	
5. Cleveland Gladiators		339			673	4439			107	
 6. LA KISS 7. Portland Steel 	16 16	154 305			699 763	4228 4034		5.3	102 90	
8. Tampa Bay Storm	16		37		699	4027		5.8	77	
o. Tampa bay Scottii	10	240	, ,,	,,	000	4027		J.0	,,	231.7
TOTAL DEFENSE	G	Rush	ı Pa	ISS	Plays \	/ards	Av	g/P	TD	Avg/G
1. Tampa Bay Storm	16	267			646	3942			110	
2. LA KISS	16	404	. 38	26	672	4230		6.3	97	264.4
3. Portland Steel	16	455	38	109	618	4264		6.9	121	266.5
4. Philadelphia Soul	16	236	41	.07	700	4343		6.2	100	271.4
5. Orlando Predators	16	151	42	61	689	4412		6.4	109	275.8
6. Jacksonville Sharks	16	322	42	46	716	4568		6.4	103	285.5
7. Arizona Rattlers	16	287	45	22	740	4809		6.5	108	300.6
8. Cleveland Gladiators	16	369	45	34	702	4903		7.0	125	306.4
RUSHING OFFENSE	G				Avg. Ti					
1. Jacksonville Sharks		126	-	32	3.4 24		27.	-		
2. Philadelphia Soul		119		54	3.0 2		22.			
3. Cleveland Gladiators		101		39 26	3.4 2		21.			
4. Orlando Predators		115		36 22	2.9 2		21.			
5. Arizona Rattlers		111		23 ac	2.9 24		20.			
6. Portland Steel		105		05 40	2.9 2		19.			
 Tampa Bay Storm LA KISS 	16 16	81 88		48 54	3.1 13 1.8 18		15. 9.			
U. LA N133	10	00	1	J -1	1.0 10	,	۶.	J		
RUSHING DEFENSE	G	Att \	Yar	ds/	Avg. Ti) Yar	ds/	G		
1. Orlando Predators	16	95		51	1.6 19		9.			
Philadelphia Soul	16	82	2	36	2.9 1	5	14.	8		
3. Tampa Bay Storm	16	114	2	67	2.3 20	9	16.	7		
4. Arizona Rattlers	16	84	2	87	3.4 18	3	17.	9		
		116			2 8 2		20			



```
6. Cleveland Gladiators 16 109 369 3.4 21 23.1 7. LA KISS 16 127 404 3.2 26 25.2 8. Portland Steel 16 119 455 3.8 25 28.4
```

PA	SS OFFENSE	G	Comp	Att	Int	Pct.	Yards	Avg.	TD	Avg/G
1.	Jacksonville Sharks	16	403	597	7	67.5	4453	7.5	94	278.3
2.	Philadelphia Soul	16	349	511	13	68.3	4406	8.6	103	275.4
3.	Arizona Rattlers	16	366	534	11	68.5	4308	8.1	114	269.2
4.	Orlando Predators	16	344	536	11	64.2	4131	7.7	92	258.2
5.	Cleveland Gladiators	16	336	572	20	58.7	4100	7.2	85	256.2
6.	LA KISS	16	353	611	20	57.8	4074	6.7	84	254.6
7.	Tampa Bay Storm	16	336	618	24	54.4	3779	6.1	64	236.2
8.	Portland Steel	16	379	658	30	57.6	3729	5.7	68	233.1

PA	SS DEFENSE	G	Comp	Att	Int	Pct.	Yards	Avg.	TD	Avg/G
1.	Tampa Bay Storm	16	341	532	8	64.1	3675	6.9	90	229.7
2.	Portland Steel	16	315	499	10	63.1	3809	7.6	96	238.1
3.	LA KISS	16	344	545	19	63.1	3826	7.0	71	239.1
4.	Philadelphia Soul	16	356	618	25	57.6	4107	6.6	85	256.7
5.	Jacksonville Sharks	16	379	600	18	63.2	4246	7.1	78	265.4
6.	Orlando Predators	16	397	594	18	66.8	4261	7.2	90	266.3
7.	Arizona Rattlers	16	345	656	19	52.6	4522	6.9	90	282.6
8.	Cleveland Gladiators	16	389	593	19	65.6	4534	7.6	104	283.4

PA	SS EFFICIENCY	G	Comp	Att	Int	Pct.	Yards	TD	Effic.
1.	Philadelphia Soul	16	349	511	13	68.3	4406	103	123.9
2.	Jacksonville Sharks	16	403	597	7	67.5	4453	94	123.9
3.	Arizona Rattlers	16	366	534	11	68.5	4308	114	123.8
4.	Orlando Predators	16	344	536	11	64.2	4131	92	118.7
5.	Cleveland Gladiators	16	336	572	20	58.7	4100	85	103.5
6.	LA KISS	16	353	611	20	57.8	4074	84	98.7
7.	Tampa Bay Storm	16	336	618	24	54.4	3779	64	82.6
8.	Portland Steel	16	379	658	30	57.6	3729	68	80.5

PΑ	SS DEFENSE EFFIC.	G	Comp	Att	Int	Pct.	Yards	TD	Effic.
1.	Philadelphia Soul	16	356	618	25	57.6	4107	85	95.3
2.	Arizona Rattlers	16	345	656	19	52.6	4522	90	96.9
3.	LA KISS	16	344	545	19	63.1	3826	71	102.0
4.	Jacksonville Sharks	16	379	600	18	63.2	4246	78	104.2
5.	Orlando Predators	16	397	594	18	66.8	4261	90	112.9
6.	Cleveland Gladiators	16	389	593	19	65.6	4534	104	114.8
7.	Tampa Bay Storm	16	341	532	8	64.1	3675	90	117.6
8.	Portland Steel	16	315	499	10	63.1	3809	96	117.7

ΚI	CKOFF RETURNS	G	No.	Yards	TD	Avg
1.	Orlando Predators	16	106	1847	7	17.4
2.	Tampa Bay Storm	16	105	1796	5	17.1
3.	Arizona Rattlers	16	86	1448	5	16.8
4.	Portland Steel	16	112	1749	4	15.6
5.	Cleveland Gladiators	16	98	1519	2	15.5
6.	Philadelphia Soul	16	84	1288	5	15.3
7.	LA KISS	16	79	1200	0	15.2
8.	Jacksonville Sharks	16	80	1173	1	14.7

FG	RETURNS	5	G	No.	Yards	TD	Avg.
1.	Orlando P	redators	16	1	54	1	54.0
2.	Arizona R	attlers	16	2	45	0	22.5



3.	Cleveland Gladiators	16	1	7	0	7.0
4.	LA KISS	16	1	1	0	1.0
5.	Tampa Bay Storm	16	0	0	0	0.0
	Philadelphia Soul	16	0	0	0	0.0
	Jacksonville Sharks	16	1	0	0	0.0
	Portland Steel	16	0	0	0	0.0

IN	TERCEPTIONS	G	No.	Yards	TD	Avg.
1.	Philadelphia Soul	16	25	364	9	14.6
2.	Arizona Rattlers	16	19	279	8	14.7
3.	Cleveland Gladiators	16	19	416	8	21.9
4.	LA KISS	16	19	360	4	18.9
5.	Orlando Predators	16	18	118	1	6.6
6.	Jacksonville Sharks	16	18	231	3	12.8
7.	Portland Steel	16	10	128	0	12.8
8.	Tampa Bay Storm	16	8	127	0	15.9

KI(CKOFF COVERAGE	G	No.	Yards	Avg.	Return	ТВ	Net Avg.
1.	Arizona Rattlers	16	157	8388	53.4	1735	38	41.2
2.	Philadelphia Soul	16	134	7334	54.7	1663	35	41.0
3.	Cleveland Gladiators	16	117	6323	54.0	1515	25	40.0
4.	Orlando Predators	16	124	6421	51.8	1361	30	39.6
5.	LA KISS	16	112	5751	51.3	1362	22	38.2
6.	Portland Steel	16	95	4938	52.0	1290	13	37.7
7.	Tampa Bay Storm	16	91	4498	49.4	1166	8	36.2
8.	Jacksonville Sharks	16	129	6694	51.9	1928	21	36.1

FI	ELD GOALS	G	Made-Att	Pct.
1.	Orlando Predators	16	4-4	1.000
	Philadelphia Soul	16	2-2	1.000
	LA KISS	16	1-1	1.000
4.	Portland Steel	16	4-6	.667
5.	Tampa Bay Storm	16	2-4	.500
6.	Jacksonville Sharks	16	1-3	.333
7.	Cleveland Gladiators	16	1-4	.250
8.	Arizona Rattlers	16	0-0	.000

PA	T KICKING	G	Made-Att	Pct.
1.	Cleveland Gladiators	16	103-112	.920
2.	Orlando Predators	16	111-123	.902
3.	Philadelphia Soul	16	125-139	.899
4.	Arizona Rattlers	16	120-146	.822
5.	Tampa Bay Storm	16	64-78	.821
6.	Portland Steel	16	76-93	.817
7.	Jacksonville Sharks	16	86-117	.735
8.	LA KISS	16	73-102	.716

SA	CKS BY	G	No.	Yards
1.	Arizona Rattlers	16	29	135
2.	Philadelphia Soul	16	22	120
3.	Jacksonville Sharks	16	18	91
4.	Portland Steel	16	15	83
5.	Orlando Predators	16	13	74
6.	LA KISS	16	12	36
7.	Cleveland Gladiators	16	11	55
8.	Tampa Bay Storm	16	8	41



SA	CKS AGAINST	G	No.	Yards
1.	Philadelphia Soul	16	5	24
2.	Arizona Rattlers	16	8	47
3.	Jacksonville Sharks	16	10	55
4.	LA KISS	16	19	113
	Tampa Bay Storm	16	19	106
6.	Portland Steel	16	21	96
7.	Orlando Predators	16	22	93
8.	Cleveland Gladiators	16	24	101

FIF	RST DOWNS	G	Rush	Pass	Pen	Total	Avg/G
1.	Jacksonville Sharks	16	46	247	59	352	22.0
2.	Arizona Rattlers	16	37	255	40	332	20.8
3.	Philadelphia Soul	16	38	246	32	316	19.8
4.	Orlando Predators	16	39	226	49	314	19.6
5.	Cleveland Gladiators	16	37	226	47	310	19.4
6.	Portland Steel	16	38	206	50	294	18.4
7.	LA KISS	16	30	214	44	288	18.0
8.	Tampa Bay Storm	16	27	196	36	259	16.2

OP	PONENT 1ST DOWNS	G	Rush	Pass	Pen	Total	Avg/G
1.	Philadelphia Soul	16	26	207	50	283	17.7
2.	Arizona Rattlers	16	31	228	37	296	18.5
3.	Portland Steel	16	42	213	42	297	18.6
4.	Tampa Bay Storm	16	32	211	55	298	18.6
5.	LA KISS	16	48	217	34	299	18.7
6.	Jacksonville Sharks	16	44	234	33	311	19.4
7.	Orlando Predators	16	31	245	47	323	20.2
8.	Cleveland Gladiators	16	38	261	59	358	22.4

3RI	D-DOWN CONVERSIO	NS G	Conv.	Att.	Pct.
1.	Orlando Predators	16	61	103	59.2
2.	Jacksonville Sharks	16	56	98	57.1
3.	Arizona Rattlers	16	50	88	56.8
4.	LA KISS	16	53	110	48.2
5.	Philadelphia Soul	16	34	72	47.2
6.	Portland Steel	16	58	135	43.0
7.	Cleveland Gladiators	16	45	105	42.9
8.	Tampa Bay Storm	16	47	117	40.2

OP	P 3RD-DN CONVERT	G	Conv.	Att.	Pct.
1.	Arizona Rattlers	16	40	113	35.4
2.	Philadelphia Soul	16	50	116	43.1
3.	Orlando Predators	16	49	101	48.5
4.	Tampa Bay Storm	16	53	105	50.5
5.	LA KISS	16	49	97	50.5
6.	Cleveland Gladiators	16	51	94	54.3
7.	Jacksonville Sharks	16	62	114	54.4
8.	Portland Steel	16	50	88	56.8

4Th	1-DOWN CONVERSIONS	SG	Conv.	Att.	Pct.
1.	Orlando Predators	16	20	32	62.5
2.	Philadelphia Soul	16	17	29	58.6
3.	Arizona Rattlers	16	18	32	56.2
4.	LA KISS	16	27	51	52.9
5.	Cleveland Gladiators	16	24	46	52.2
6.	Jacksonville Sharks	16	17	34	50.0



7.	Portland Steel	16	25	63	39.7
8.	Tampa Bay Storm	16	15	59	25.4

ΟP	P 4TH-DN CONVERT	G	Conv.	Att. Pct.
1.	Arizona Rattlers	16	22	59 37.3
2.	Cleveland Gladiators	16	13	33 39.4
3.	Philadelphia Soul	16	23	56 41.1
4.	Jacksonville Sharks	16	20	44 45.5
5.	LA KISS	16	20	39 51.3
6.	Portland Steel	16	16	30 53.3
7.	Orlando Predators	16	23	41 56.1
8.	Tampa Bay Storm	16	26	44 59.1

PE	NALTIES	G	No.	Yards	Avg/G
1.	Arizona Rattlers	16	92	674	42.1
2.	Philadelphia Soul	16	123	759	47.4
3.	Cleveland Gladiators	16	122	777	48.6
4.	Portland Steel	16	123	799	49.9
5.	Jacksonville Sharks	16	120	874	54.6
6.	Tampa Bay Storm	16	152	911	56.9
7.	LA KISS	16	134	950	59.4
8.	Orlando Predators	16	132	1025	64.1

OP	PONENT PENALTIES	G	No.	Yards	Avg/G
1.	Jacksonville Sharks	16	139	947	59.2
2.	Portland Steel	16	131	945	59.1
3.	Cleveland Gladiators	16	134	917	57.3
4.	Orlando Predators	16	141	876	54.8
5.	Philadelphia Soul	16	124	824	51.5
6.	Arizona Rattlers	16	122	791	49.4
7.	Tampa Bay Storm	16	100	754	47.1
8.	LA KISS	16	107	715	44.7

TI	ME OF POSSESSION	G	Poss. Time	Avg/G
1.	Portland Steel	16	517:13	32:19
2.	Cleveland Gladiators	16	496:33	31:02
3.	Jacksonville Sharks	16	490:47	30:40
4.	LA KISS	16	489:40	30:36
5.	Tampa Bay Storm	16	488:35	30:32
6.	Arizona Rattlers	16	469:12	29:19
7.	Orlando Predators	16	463:09	28:56
8.	Philadelphia Soul	16	444:49	27:48

			Ga	ine	d	L	.ost			
TU	RNOVER MARGIN	G	Fumb	Int	Total F	umb	Int	Total	Margin	Per/G
1.	Arizona Rattlers	16	16	19	35	7	11	18	+17	1.06
2.	Orlando Predators	16	10	18	28	6	11	17	+11	0.69
3.	LA KISS	16	15	19	34	6	20	26	+8	0.50
4.	Philadelphia Soul	16	6	25	31	13	13	26	+5	0.31
	Jacksonville Sharks	16	7	18	25	13	7	20	+5	0.31
6.	Cleveland Gladiators	16	6	19	25	14	20	34	-9	-0.56
7.	Tampa Bay Storm	16	10	8	18	9	24	33	-15	-0.94
8.	Portland Steel	16	9	10	19	11	30	41	-22	-1.38

Red Zone Touchdowns Field Goals Lost possession RED ZONE OFFENSE G Scores-Chances Pct. TDs Rush-Pass Made-Att Fumb Int. Downs Other



1.	Orlando Predators	16	70-81	86.4	66	21-45	4-4	1	3	5	2
2.	Cleveland Gladiators	16	54-64	84.4	53	21-32	1-1	3	5	2	0
3.	Jacksonville Sharks	16	68-81	84.0	67	19-48	1-1	5	2	6	0
4.	Arizona Rattlers	16	78-94	83.0	78	24-54	0-0	2	5	8	1
5.	LA KISS	16	51-63	81.0	50	18-32	1-1	1	4	6	1
6.	Philadelphia Soul	16	71-88	80.7	69	23-46	2-2	4	3	4	6
7.	Portland Steel	16	58-79	73.4	55	22-33	3-3	2	5	12	2
8.	Tampa Bay Storm	16	39-58	67.2	38	12-26	1-1	1	5	12	1

		Red Zone		Tou	chdowns	Field Goals	Los	t po	ossession	
RED ZONE DEFENSE	G	Scores-Chances	Pct.	TDs	Rush-Pass	Made-Att	Fumb I	nt.	Downs Othe	r
1. LA KISS	16	57-75	76.0	56	24-32	1-1	6	6	5 1	L
Philadelphia Soul	16	54-71	76.1	50	14-36	4-4	1	6	9 1	L
Arizona Rattlers	16	53-69	76.8	51	16-35	2-2	0	4	11 1	L
4. Orlando Predators	16	62-78	79.5	62	18-44	0-0	3	6	5 2	2
5. Tampa Bay Storm	16	64-80	80.0	64	19-45	0-0	5	2	6 3	3
6. Jacksonville Sharks	16	68-82	82.9	65	25-40	3-3	1	4	9 0)
7. Cleveland Gladiators	16	69-82	84.1	68	20-48	1-1	2	3	6 2	2
8. Portland Steel	16	62-71	87.3	60	24-36	2-2	1	1	4 3	3

ON	-SIDE KICKS BY	G	On-side Pct	ď
1.	LA KISS	16	5-12 41.	7
2.	Orlando Predators	16	5-19 26.	3
3.	Philadelphia Soul	16	4-19 21.	1
4.	Cleveland Gladiators	16	4-20 20.	0
5.	Portland Steel	16	2-17 11.	8
6.	Jacksonville Sharks	16	1-10 10.	0
7.	Arizona Rattlers	16	1-13 7.	7
8.	Tampa Bay Storm	16	0-10 0.	0

ON	-SIDE KICKS AGAINS	TG	On-side	e Pct.
1.	Arizona Rattlers	16	1-20	5.0
2.	Orlando Predators	16	1-10	10.0
3.	LA KISS	16	2-13	15.4
4.	Philadelphia Soul	16	5-26	19.2
5.	Jacksonville Sharks	16	3-15	20.0
	Cleveland Gladiators	16	3-15	20.0
7.	Portland Steel	16	3-13	23.1
8.	Tampa Bay Storm	16	4-8	50.0

ATTENDANCE	Home	Avg	Away	Avg	Neutral Avg	Total attend Avg
Arizona Rattlers	8-100694	12587	8-67840	8480	0-0 0	16-168534 10533
Cleveland Gladiators	8-88372	11046	8-69542	8693	0-0 0	16-157914 9870
Jacksonville Sharks	8-80026	10003	8-67585	8448	0-0 0	16-147611 9226
LA KISS	9-63505	7056	7-69437	9920	0-0 0	16-132942 8309
Orlando Predators	8-93464	11683	8-73527	9191	0-0 0	16-166991 10437
Philadelphia Soul	8-64663	8083	8-79168	9896	0-0 0	16-143831 8989
Portland Steel	7-35389	5056	9-87709	9745	0-0 0	16-123098 7694
Tampa Bay Storm	8-71838	8980	8-83143	10393	0-0 0	16-154981 9686
Totals	64-597951	9343	64-597951	9343	0-0 0	128-1195902 9343





FRANCHISE ALL-TIME ROSTER

(All players listed appeared on the roster during the season)

PLAYERS

r LA I ENS		
Alford, Dominic	OL	2014
Alston, Mike	DL	2015
Amey, Otis	WR	2008
Anderson, Brandon	DB	2013
Arp, Donovan	DL	2008,2010
Aumaitre, Nyere	WR	2012
Austin, Shane	QB	2014-15
Ball, Jason	K	2008
Barksdale, Rashad	DB	2014
Bassuener, Matt	QB	2012
Baston, Jaron	DL	2011
Battles, Adrian	OL	2015
Beavers, Larry	WR	2016
Bell, Dustin	DB/LB	2012
Bender, Jamie	DB	2016
Bergeron, Troy	WR	2011
Berube, Drew	DL	2011-12
Black, Luke	DL	2014
Blanks, Joe	DL	2011
Bonner, Cornelius	WR/LB	2008
Bowers, Ryan	DB	2008
Boyd, Derrick	DB	2012
Bragg, Mike	DB	2010-11
Branch, Darren	DL	2013
Breen, Shannon	OL	2013-14
Brikowski, Brian	DL	2012-16
Browden, Terrell	FB	2010
Brown, Levy	DB	2010-12
Brandel, D.J.	OL	2016
Bryant, Colin	DL	2011
Butler, Gary	MLB	2014
Byrd, Terrill	DL	2013
Caldwell, Lance	DB	2013
Camay, Craig	K	2013
Campbell, Carlos	DB	2010
Carter, Darnell	LB	2012
Carter, Jalil	WR/DB	2012
Cerami, Rudy	DL	2014



Cheatwood, Tim	DL/LB	
Clavell-Head, Jamie	DL	2014
Cobb, C.J.	OL	2013-15
Colling, Randy	DL	2013-16
Collins, Tyrone	WR	2014
Cooke, Kris	DL	2013
Coston, Trevor	DB	2015
Crittenton, Jarrett	DL	2012
Cruse, Andy	WR	2015
Dace, Devon	DB	2015
Daniels, Alex	DL	2014
Davey, Rohan	QB	2008
	OL	2012
Davis, Eric	QB	
Davis, Jose	-	2008
Degrate, Anthony	DL	2014-15
Demary, Silas	DL	2008
Denny, Matt	K	2010-11
Denson, Brandon	FB/LB	2012-13
Dieker, Chris	QB	2013-16
Dillon, Ronald	DB	2013
Dingle, Johnny	OL	2010
Dixon, Denayne	DL/LB	
Douzart, Byron	FB/LB	
Downey, Carlos	FB/LB	
Dunning, Isiah	DL	2016
Dutton, John	QB	2010-12
Dyer, Michael	OL/DL	
Economou, James	OL	2012
Eisenhardt, Billy	OL	2010-11
Fletcher, Donnie	DB	2015
Ford, Larry	DL	2014
Franklin, Carlese	WR	2013
Fusilier, Donald	WR/DB	2013
Galassi, Michael	OL/DL	2010
Gibson, Aaron	OL	2008
Gilson, Tom	WR	2014
Goodman, Dominick	WR	2011-16
Gornall, Ross	K	2013
Hannah, Justin	DB	2015
Hardison, Matt	DL	2016
Hardwick, Jacob	DL	2013-14
Harrell, Clay	FB	2013
Harris, Erick	DB	2010
Harrison, Larry	DL	2010
Haver, Ron	OL	2012-14
Havrilla, Dennis	QB	2016
Hefflin, Brandon	DB	2008
Heimburger, Craig	OL	2008
Heyman, Earl	DL	2011
Hines, Andrico	QB	2011-13
Hodge, Alphonso	DB	2008



Hoke, Anthony	DL	2010-11
Holderman, A.J.	MLB	2015
Holmes, Brent	WR	2010
Holt, Josiah	WR	2015-16
Horn, Joe	WR	2012
Howard, Corey	FB	2014-15
Howard, Jamar	WR	2013
Hymes, Randy	WR	2008
Jackson, Alvin Ray	JLB	2014
Jackson, Amarri	WR	2015
Jackson, LaRoche	DB	2013-14
Jackman, Leslie	DB	2011
Jackson, Marlion	FB/LB	2008
Jasperse, Chris	OL/FB	2016
Johnson, Chris	WR	2010
Johnson, Ron	WR/LB	2008
Jones, Dominic	DB	2012; 2014-15
	OL	2010-11; 2014
Jones, Jason	OL OL	
Jones, Kimani		2008
Kegg, AJ	WR	2011
Keoshian, Collin	DL	2016
Koroma, Abe	DL	2016
Lewis, Jermaine	WR	2010
Lewis, Thyron	WR	2011-16
Little, Ray	DB	2016
Louis, Cliff	OL	2011
Love, Jamar	DB	2013
Maddux, Jeff	OL/TE	
Madsen, Joe	OL	2016
Magner, Cole	WR	2010
Manley, Phillip-Keith	OL/FB	2015-16
Marshall, Willis	WR/LB	2008
McCabe, Kevin	QB	2010
McCauley, Tango	OL	2008
McCullough, Andy	WR	2008
McFadden, Mike	FB/LB	2010
McGinnis, Willie	DL	2014-15
Minucci, Joe	DL	2008
Mitchell, Davion	DB	2010-12
Monk, Russell	FB/LB	2010-11
Mosely, Kendrick	WR	2008
Moye, Jermaine	WR	2010
Narcisse, Antonio	OL	2008
Nelson, Arvell	QB/JLB	2016
Nelson, Ben	WR	2010
Norman, Marrio	DB	2013-15
Nzegwu, Louis	DL	2014
O'Brien, Kitt	OL	2013-15
Palmgren, Jayson	OL	2015
Panasuk, Stephen	QB	2016
Parrish, Augustus	OL	2010



Patterson, Nick	DB	2010
Payne, Quorey	WR	2011, 2015
Pearcy, Cody	WR	2013
Pedescleaux, Everette	DL	2011
Peterson, Jesse	OL	2015
Pettrey, Aaron	K	2012-14
Phillips, Al	DB	2008
Phinisee, Joe	DB	2010-16
Philyaw, Raymond	QB	2008
Pollard, Royce	WR	2014
Powell, Joe	DB	2016
Purnell, Prentice	DL	2011-12
Redd, Robert	WR/DB	
Reed, Elex	DL	2008, 2011
Reilly, Conor	DL	2011
Reese, Rico	DL	2010
Richardson, Jeramie	DL	2012, 2015
Richardson, Ramon	OL/DL	
Riley, Karon	DL DL	2008
Robinson, Bryan	DL	2010
Robinson, Demarcus	DB	2010 2011, 2016
Rocco, Kurt	QB	2011, 2010
Rodgers, Kelvin	DB	2016
Rose, Robert	DB DL	2016 2014, 2016
	DE DB	2014, 2010
Ross, Marvin	DB DB	2018
Royal, Chris		2008
Rue, Joshua	FB/LB WR	
Sanders, Steve	DB	2010 2015
Sanders, Terrance	OL	
Schofield, Chad	K	2013-16
Schott, Steven		2015
Scott, Sean	WR/LB	2008
Scott, Tony	DB	2008
Seither, Nick	DL	2016
Sewell, Almondo	DL	2012
Sharon, Charles	WR	2010
Shaw, Bryant	DL	2008
Shaw, Fred	DB	2015
Sims, Quentin	WR	2016
Somsel, Jesse	OL	2016
Southwick, Danny	QB	2013
Stanchek, Ryan	OL	2010
Steiner, Derik	FB/LB	2012-13
Stephens, Brandon	DB	2014-16
Sterling, Aslam	OL	2016
Storm, Todd	DL	2013
Striefsky, Jon	K	2016
Tadisch, Adam	OL	2010-11
Tatum, Tony	JLB	2014
Taylor, Collin	WR	2014-16
Teems, Alex	DB	2008



Thurman, Andrae	WR	2015
Trevino, Adrian	K	2015-16
Tucker, Nate	OL	2011
Turner, Pierre	DL	2011
Ville, Zach	LB/DL	2010
Wallace, Nick	K	2012
Ward, Michael	OL	2011-12
Watkins, TJ	OL	2010
Way, Colby	DL	2015
Weatherhead, Troy	QB	2011
Whalen, Dan	QB	2011
Wicks, Lenny	DB	2012-13
Williams, Maurice	WR	2012-13
Williams, Meshak	DL	2016
Williams, Victor	WR/LB	2010-11
Wilson, Calvin	OL	2011
Wilson, Devin	WR	2016
Wilson, Jonathan	WR	2013
Wilson, Kyle	OL	2011
Wise, Christian	DB	2014
Witherspoon, Lance	DL	2010
Woods, Pierre	DL	2013
Word, Mark	DL	2008
Wright, Sakeen	WR/LB	2008
Young, Curtis	DL	2012, 2015-16
Zbydniewski, Brian	QB	2013

ALL-TIME HEAD COACHES

Thonn, Steve 2010-16 Wilpolt, Mike 2008

ALL-TIME ASSISTANT COACHES

Bell, Whitney	2011
Booth, Brennen	2010
Cheatwood, Tim	2014
Freshwater, Jason	2010-12
Gussman, Gary	2015
James, Ron	2015
Johnson, Chris	2013
Johnson, Lee	2008
Miller, Rod	2010
Partlow, Brian	2008
Poinsett, Dave	2012
Selesky, Ron	2010-14, 2016
Smith, Mike	2010-16
Smith, Tim	2013
Taylor, Brandon	2015
Ward, Nick	2011-12
Wood Jr., Willie	2008



ALL-ARENA SELECTIONS

2016	Joe Madsen	OL	1st Team
2016	Randy Colling	DL	1st Team
2016	Collin Taylor	WR	2 nd Team
2016	DJ Brandel	OL	2 nd Team
2016	Marvin Ross	DB	2 nd Team
2016	Larry Beavers	KR	2 nd Team
2015	Willie McGinnis	DL	2 nd Team
2014	Dominick Goodman	WR	1st Team
2014	Marrio Norman	DB	1st Team
2014	Shane Austin	QB	2 nd Team
2014	Shannon Breen	OL	2 nd Team
2014	Willie McGinnis	DL	2 nd Team
2012	Dominick Goodman	WR	2 nd Team
2011	Adam Tadisch	OL	1st Team
2011	Tim Cheatwood	LB	2 nd Team
2010	Ben Nelson	WR	1st Team
2010	Adam Tadisch	OL	1st Team
2010	Anthony Hoke	DL	2 nd Team
2008	Marlion Jackson	FB/LB	1st Team
2008	Otis Amey	WR	2 nd Team

COACH OF THE YEAR SELECTIONS

2014 Steve Thonn2008 Mike Wilpolt

ASSISTANT COACH OF THE YEAR SELECTIONS

2014 Ron Selesky

AL LUCAS HERO TEAM

2008	Otis Amey	WR
2012	John Dutton	QB



2017 CLEVELAND GLADIATORS BROADCAST TEAM

TONY BROWN - PLAY-BY-PLAY BROADCASTER

A 28-year old Rochester, Minnesota native and 2010 graduate of the S.I. Newhouse School of Public Communications at Syracuse University, Tony Brown is currently in the midst of his second season as the voice of the Arena Football League's Cleveland Gladiators, calling regular-season and postseason action on the radio on 92.3 The Fan in Cleveland, and statewide on television Fox Sports Ohio and SportsTime Ohio. Brown also serves as the voice of the AHL's Cleveland Monsters on radio and TV, calling all regular-season and playoff action on 99X in Cleveland, with select games simulcast on Fox Sports Ohio, SportsTime Ohio and WUAB CLE 43.

Prior to his time in Cleveland, Brown called games for the expansion Indy Fuel during their inaugural 2014-15 season in the ECHL on CBS Sports 1430 in Indianapolis. Brown spent the 2013-14 campaign broadcasting for the USHL's Omaha Lancers following two years as the radio voice of the NAHL's Odessa (TX) Jackalopes from 2011 to 2013.

Brown spent the summer of 2010 as the inaugural voice of the Northwoods Baseball League's expansion Willmar (MN) Stingers and served as a producer and host at Syracuse, New York's ESPN Radio affiliate



DUSTIN FOX - COLOR COMMENTATOR

Dustin Fox returns for his sixth season providing color commentary for all Cleveland Gladiators home broadcasts. Fox, who can be heard weekdays from 2:00-7:00 p.m. as co-host of 92.3 The Fan's "Bull & Fox" show, brings a wealth of football experience to Gladiators broadcasts.

Fox, a Canton native and graduate of GlenOak high school, was a member of the 2002 Ohio State National Championship football team.

After completing his four years as a starter with the Buckeyes, the defensive back was selected in the third round of the 2005 NFL Draft by the Minnesota Vikings.

Between 2005 and 2008, Fox played in the NFL with the Vikings, Philadelphia Eagles and Buffalo Bills.

In addition to co-hosting a daily talk show, Fox also serves as an analyst on the Cleveland Browns radio network, working on the pregame and postgame shows.



ADAM THE BULL - FILL-IN PLAY-BY-PLAY VOICE

Entering his second season as the fill-in voice for the Cleveland Gladiators, Adam the Bull has been talking sports on the radio since he was a senior at Sheepshead Bay High School in Brooklyn, NY. His radio career began when he did play by play for a football game that aired on a local college radio station.

In the spring of 1999 The Bull earned his first paid gig as the play-by-play voice of the Batavia Muckdogs of the New York Penn League. During his three summers in Batavia Adam was able to watch as Marlon Byrd, Ryan Madson, Chase Utley

and Ryan Howard cut their teeth with the Muckdogs. He graduated from SUNY Brockport in 2000, where he majored in Communications on the broadcasting track.

From 2002-2007 The Bull hosted sports talk shows for several stations in Utica, NY. During his time in central New York, Adam also called football, basketball and hockey games for Utica College and the now defunct UHL team the Mohawk Valley Prowlers. He also did the play-by-play for three Major League Baseball Hall of Fame Games.

In 2007 The Bull returned to NYC to work for Sports Radio 66-WFAN. When he started at WFAN Adam split his time as a host and update anchor for the station. Over the next three years, The Bull was one of the most versatile sports announcers for WFAN in all dayparts.

Adam "The Bull" now begins a new chapter as the afternoon drive host on the new Sports Radio 92.3 The Fan. Within a week of being in town Adam knew that Cleveland had the kind of fans that could match his passion for sports. He is excited to be able to talk sports five days a week with the people of Northeast Ohio.

A native New Yorker, Adam was born and raised in Brooklyn. He is a die-hard fan of the Chicago Cubs and Cincinnati Bengals. The Bull tied the knot in October 2010. He and his beautiful wife Elizabeth reside in Lakewood, OH. In addition to sports, Adam enjoys reading the novels of Lee Child, Michael Connelly and many other mystery and thriller authors, going to the movies, hanging out with his bride, and a great slice of pizza.



KENNY RODA - SIDELINE REPORTER

Veteran sports broadcaster Kenny Roda brings a quarter-century of experience to Cleveland Gladiators broadcasts, serving as the on-field reporter.

Roda, a graduate of Baldwin Wallace University, currently serves as the host of "The Kenny Roda Show", weekdays from 3:00 p.m. to 7:00 p.m. on WHBC-AM 1480 in Canton. Ohio.

2017 CLEVELAND GLADIATORS THE COACHES



RON SELESKY Head Coach

Ron Selesky enters his seventh season with the Gladiators but his first as Head Coach. Selesky served as Assistant Head Coach from 2013-2014, 2016, and as Director of Player Personnel in 2010 and 2011. Selesky spent the 2015 season as a U.S. scout for the Saskatchewan Roughriders of the Canadian Football League.

Selesky was named the AFL's Assistant Coach of the Year in 2014 after helping lead the Gladiators to a historic 17-1 regular season, an American Conference Championship and a trip to ArenaBowl XXVII. During that run, Selesky commanded a defense, nicknamed the "No Fly Zone," that allowed a mere 43.4 points per game, the third-fewest in the AFL that season, and recovered a league-high 17 fumbles en route to the AFL's third-best turnover margin (+16).

Prior to joining Cleveland, Selesky was the Defensive Coordinator/Director of Player Personnel for the Grand Rapids Rampage in 2008, helping the team advance to the American Conference Championship after a five year playoff drought. He boasts several years of Arena Football experience at both head coaching and assistant coaching positions. He returned to the AFL in 2008 season after serving two years (2006-07) as head coach of arenafootball2's Alabama Steeldogs.

Selesky began his Arena Football coaching career as the director of player personnel and assistant coach for the AFL's Tampa Bay Storm from 1997-99, helping to lead the team to a 31-11 regular-season record and a 1998 ArenaBowl appearance. Selesky spent the 2000 season as director of player personnel/line coach for the expansion Carolina Cobras.

He then took his first head coaching position with the af2's Louisville Fire in 2001 and, the following year, earned af2 Coach of the Year honors after guiding the Albany Conquest to a 13-3 regular-season mark and a Northeast Division title.

Upon returning to the AFL in 2003, Selesky led the Buffalo Destroyers as their head coach and director of football operations for one season before the team relocated to Columbus, Ohio. He then joined the Carolina Cobras in 2004, serving as the team's defensive coordinator before taking the reins as an interim head coach for the team's final six games. Selesky rejoined the Columbus Destroyers in 2005, serving as defensive coordinator for one year before returning to the af2 and the Steeldogs.

Selesky also spent several years as a lineman at both the collegiate and professional levels. He played his college ball at North Central College.

Selesky went on to play in two games for the NFL's Minnesota Vikings in 1987, and attended training camps with the San Diego Chargers in 1988, the Miami Dolphins in 1990, and the Detroit Lions in 1992. He also spent three years (1995-97) as a scout for ProQuest Management.

The New Brunswick, N.J., native and his wife, Michelle, have four children: Mallorie, 7; Erin, 13; Madelyn, 17; and Brandt, 19, who is currently a redshirt freshman long-snapper at Southeast Missouri State University.





DOMINIC JONESAssistant Head Coach/Defensive Coordinator

Dominic Jones enters his second season on the Gladiators coaching staff as Assistant Head Coach/Director of Football Operations. Jones served as Defensive Backs Coach in 2016.

An Arena Football League veteran of four seasons, Jones spent three of those in Cleveland and totaled 335 tackles, nine interceptions, five forced fumbles, and seven total touchdowns over the course of his career. Jones also owns two franchise records with most missed field goal return yards in both career and in a single season with 52.

In his final season as a player in 2015, Jones recorded 82.5 tackles, 23 pass break-ups, and one interception.

In 2014, as the leader of the 'No Fly Zone' secondary, Jones posted 93.5 tackles, 27 pass break-ups, four interceptions, four fumble recoveries, and four forced fumbles as the Gladiators posted a 17-1 regular season record en route to an American Conference Championship victory over the Orlando Predators and a birth in ArenaBowl XXVII.

Jones earned Second-Team All-Arena as a kick returner in 2013 in his lone season with the Orlando Predators, setting the franchise record with 1,795 kick return yards and posting 91.5 tackles and two interceptions. Before joining Orlando, Jones made 70 tackles and two interceptions as a rookie in 2012 with Cleveland.

Prior to his professional career, Jones player two seasons at the University of Minnesota (2005-2006), totaling 137 tackles, two and a half tackles for loss, two interceptions, and five pass break-ups as a Golden Gopher before finishing his collegiate career at Otterbein University in 2010 where he notched 66 tackles, 13 tackles-for-loss, four sacks and two interceptions while being named All-OAC, All-Region, and All-America in his lone season.

The Columbus, OH, native prepped at Brookhaven High School where he was first-team All-District, All-State, and was Defensive Player of the Year.

Off the field, Jones has made just as big an impact as he did when he was on it. He is a sought-after motivational speaker, delivering speeches all over the United States. He continues on his quest to give back to his community through local charities and businesses, including the American Red Cross, Big Brother Big Sister, The Driven Foundation, The Salvation Army, Help for Humanity, Toys for Tots and Champions of Choices, Inc.

In 2011, Dominic, along with Nationwide Children's Hospital, formed the Holiday Gospel Charity Classic where he raised \$10,000 to benefit a young child battling cancer. In 2013 he joined the "Power 107.5 City School Tour", during which he traveled to inner city schools in the Columbus area and spoke out against violence. Jones then went on to acquire the Mifflin Sharks Little League Organization in hopes of continuing to educate young athletes on the fundamentals of football while emphasizing the importance of education. Dominic started a company called Start Local End Global, an organization geared towards bettering the lives of others through motivational speaking, mentoring and partnering with charities and outreach programs. In 2014, Dominic Jones was honored with an NAACP Image Hometown Champion Award due to his charitable work in his hometown of Columbus, Ohio. Dominic, also affectionately known as "DJ", is a firm believer and living example that if "you can change one person, you can change the world!"

Jones has a fiancé, Heather, and four children: Domiyon, 11; Dominic Jr., 10; Damaiya, 8; Dillan, 7.





SIAHA BURLEY Offensive Coordinator/Asst. Director of Player Personnel

Siaha Burley enters his first season on the coaching staff with the Gladiators as Offensive Coordinator and Director of Player Personnel and is in his sixth season as a coach in the Arena Football League.

Burley comes to Cleveland from Arizona, where he spent the 2016 season as the Rattlers Offensive Coordinator and Director of Football Operations. He spent the 2014 and 2015 seasons as the Offensive Coordinator for the Orlando Predators. During his time in Orlando, the Predators consistently ranked in the top three on offense, including ranking first in the league in 2015 in yards per offensive play, averaging 7.1 yards per attempt, and in rushing

offense, earning 4.0 yards per rush. Burley was named the 2015 Assistant Coach of the Year.

Prior to his stint with the Predators, Burley was the Offensive coordinator for the Central Division champion Chicago Rush in 2013. That year, the Rush finished in the top five in total offense. In 2011, Burley was named the wide receivers coach for the Arizona Rattlers. As a player, Burley spent the 2004-05 seasons, as well as the 2008 and 2010 seasons with the Arizona Rattlers. In 2005, he set a franchise record with 45 touchdown receptions. Additionally, Burley also spent time with the Utah Blaze where he earned his second AFL Offensive Player of the Year award in 2007 when he set the league record for reception yards in a season (2,129). Burley began his playing career with the Orlando Predators, where he earned AFL All-Rookie Team honors in 2001. Burley was named to the All-Arena team three times throughout the course of his career.

The Mesa, AZ, native attended Central Florida University, where he led his team in receiving yards for two straight seasons.

Burley has two daughters, Sia Jonet, 12, and N'Lae, 8.



CHAD SCHOFIELD Offensive Line Coach

Chad Schofield enters his first season on the staff as Offensive Line Coach as well as Football Outreach/Community Ambassador. Schofield played four seasons in the Arena Football League, all with the Gladiators, before retiring at the end of the 2016 season. Over the course of his four seasons, Chad appeared in 33 games as a fullback or along the offensive line as a center.

Schofield started in all 18 regular season games in 2014 when the Gladiators posted a 17-1 regular season record, featuring an American Conference Championship and a birth in ArenaBowl XXVII.

Prior to joining the AFL, Schofield played one season in the Indoor Football League with the Colorado Ice in 2012.

Schofield played collegiately at Marshall University where he played in 30 games over three seasons at Center for the Thundering Herd. He was named Second-Team All-Conference USA in 2010 and was named the team's Lifter of the Year in 2008.

The Strongsville, OH native and his wife Shawna welcomed their first child, Capri, in August.





CLAY HARRELL Defensive Line Coach

Clay Harrell joins the Gladiators staff for the 2017 season as Defensive Line/Strength Coach. Harrell comes to Cleveland after serving as Offensive/Defensive Line Coach for the Orlando Predators in 2016.

Harrell spent the 2014 and 2015 seasons serving in the same role as Offensive/Defensive Line Coach for the Portland Thunder, where he developed a unit that surrendered the fifth fewest sacks, 19, in the Arena Football League in 2015.

He began his coaching career with the Spokane Shock in 2012, serving as the team's line coach.

Prior to his coaching career, Harrell started every game at fullback for the Spokane Shock during the 2010 and 2011 seasons. As a runner, he totaled 135 yards with nine touchdowns on 24 carries in helping Spokane win ArenaBowl XXIII in 2010.

Harrell began his Arena Football career in 2006 as a member of the af2's Everett Hawks, where he earned All-af2 Second-Team honors as a defensive lineman. He entered the Arena Football League the following year with the Nashville Kats and converted to the offensive line. Harrell joined the Los Angeles Avengers in 2008, where he caught seven passes for 79 yards and four touchdowns. Harrell played his final year with the Gladiators in 2013, playing seven games, before retiring and joining the Thunder coaching staff in 2014.

A native of West Sacramento, CA, Harrell played collegiately at Northern State University where he earned All-Conference honors as a senior in 2005.



JEFF LAMBERT-SHEMO Athletic Trainer



AIMEE CLINE Head Athletic Trainer



BRENT OVERHOLT Equipment Mgr.



GIOVANNI DISIENA Asst. Equipment Mgr.



ANDRES GISPERT Video Coordinator



2017 CLEVELAND GLADIATORS

THE TEAM

DL Shubert Bastien #97

6'5 252 08/20/93 Middle Tennessee

AFL CAREER NOTES

• Enters first season with the Cleveland Gladiators as a rookie.

COLLEGE/PERSONAL NOTES

- Played collegiately at Middle Tennessee State University.
- Appeared in 49 games over the course of his collegiate career.
- All-Honorable Mention Conference USA in 2012.
- From Riviera Beach, Florida.



QB Shane Boyd #8

6'1 225 09/18/82 Kentucky

AFL CAREER NOTES

- Enters first season with the Cleveland Gladiators.
- Played last two season with the Arizona Rattlers, appearing in 11 games.
- Passed for 581 yards, 13 touchdowns, and two interceptions.
- Spent 2014 seasons with the San Antonio Talons.
- Passed for 2,295 yards, 38 touchdowns, and 23 interceptions in 10 games.
- Spent 2013 season with the Tampa Bay Storm; appeared in three games.
- Spent 2012 rookie season with Milwaukee Mustangs; appeared in 3 games.
- 3,430 yards, 60 touchdowns, and 27 interceptions in his AFL career.

OTHER PROFESSIONAL NOTES

- Spent brief time in the CFL with the Montreal Alouettes in 2009.
- Briefly played for the Indianapolis Colts, Houston Texans, Arizona Cardinals, Pittsburgh Steelers, and Tennessee Titans in the NFL.

- Played collegiate football at the University of Kentucky.
- Appeared in 36 games with the Wildcats over his four seasons.
- Finished his college career with 2,484 passing yards and 13 touchdowns.
- Gained another 845 rushing yards on 191 carries and ran for 13 more touchdowns throughout his college career.





WR Larry Brackins #1

6'4 225 11/05/82 Pearl River CC (MS)

AFL CAREER NOTES

- Enters first season with the Cleveland Gladiators.
- Played the last two seasons with the Orlando Predators.
- Totaled 99 receptions for 1,071 yards and 43 touchdowns over the last two years in Orlando.
- Split the 2014 season between Orlando and the Philadelphia Soul.
- Combined for 55 receptions, 685 yards, and 17 touchdowns with both teams in 2014.
- Returned for his second stint with the Soul from 2011-2013.
- Made 88 receptions for 484 yards and 40 touchdowns during his three seasons with the Soul.
- Spent the 2010 season with the Dallas Vigilantes where he caught 61 passes for 734 yards and 20 touchdowns.
- Played first two seasons in the AFL with the Philadelphia Soul (2007-08).
- Totaled 163 receptions for 2,198 yards and 50 touchdowns in his first two seasons in the league.

OTHER PROFESSIONAL NOTES

- Spent time in the National Football League (NFL) with the New York Jets in 2008.
- Also spent time with the Tampa Bay Buccaneers in 2005 and 2006.

COLLEGE/PERSONAL NOTES

- Played collegiate football at Pearl River Community College.
- Caught 101 passes for 1,834 yards and 19 touchdowns during his collegiate career.
- Named First-Team NJCAA All-American, All-MACJC, and All-Region 23 in 2004.
- Named All-MACJC and All-Region 23 in 2003.

DL Darryl Cato-Bishop #2


6'4 260 01/26/90 North Carolina State

AFL CAREER NOTES

- Enters first season with the Cleveland Gladiators.
- Appeared in 11 games with the Orlando Predators in 2016.
- Collected 20.5 tackles, four sacks, two forced fumbles, and a fumble recovery in 2016.
- Played his first two seasons in the AFL with the LA KISS (2014-2015).
- Appeared in 20 games over the course of two season with the KISS.
- Totaled 28 tackles and five sacks over the course of his two years in LA.

COLLEGE/PERSONAL NOTES

- Played collegiate football at North Carolina State University.
- Appeared in 48 games during his career with the Wolfpack.
- Made 24 tackles, including four and a half tackles for loss in nine games as a senior at North Carolina State.
- Collected 99 tackles, 20.5 TFL, and 11 sacks during his collegiate career.



NovaCare REHABILITATION



OL David Griffin #79

6'6 320 09/15/91 Hawaii

AFL CAREER NOTES

• Enters first season with the Cleveland Gladiators as a rookie.

OTHER PROFESSIONAL NOTES

- Played last two seasons in Indoor Football League with the Iowa Barnstormers.
- Spent 2014 season with the Edmonton Eskimos of the Canadian Football League.

COLLEGE/PERSONAL NOTES

- Played collegiately at the University of Hawaii.
- Appeared in five games in 2013 with the Warriors.
- Prior to transferring to Hawaii, played at Mesa Community College.
- Earned First-Team All-Conference Honors.
- From Tallahassee, Florida.



DB Jordan Holland #24

5'10 190 03/15/94 Prairie View A&M

AFL CAREER NOTES

• Enters first season with the Cleveland Gladiators as a rookie.

- Played collegiately at Prairie View A&M University.
- From Missouri City, Texas.





OL Jaylen Hunter #54

6'4 300 08/10/93 Middle Tennessee

AFL CAREER NOTES

• Enters first season with the Cleveland Gladiators as a rookie.

OTHER PROFESSIONAL NOTES

• Signed as an undrafted free agent with the Seattle Seahawks in 2016.

COLLEGE/PERSONAL NOTES

- Played collegiately at Middle Tennessee State University.
- Helped produce first 3,000 yard passer and 1,000 yard rusher in school history.
- Named First-Team All-Conference USA in 2015.
- From Jacksonville, Florida.



DB Arness Ikner #21

5'8 180 07/19/90 Middle Tennessee

AFL CAREER NOTES

- Enters first season with the Cleveland Gladiators.
- Played 2016 season with the Portland Steel.
- Appeared in eight games in 2016, collecting 40.5 tackles and ten pass break-ups.
- Played the 2014-15 seasons with the Orlando Predators.
- Totaled 55.5 tackles and 11 pass break-ups in two seasons in Orlando.
- Played rookie season with the Utah Blaze in 2013.
- Made 37 tackles while collecting five pass break-ups and three interceptions in 2013.

- Played collegiately at Middle Tennessee State University.
- Appeared in 25 games over two seasons with the Blue Raiders.
- From Pasadena, California.





DB Rayshaun Kizer #7

5'10 190 02/03/85 Walsh

AFL CAREER NOTES

- Enters first season with the Cleveland Gladiators.
- Played five games for the LA KISS in 2016, totaling 17 tackles and two interceptions.
- Appeared in 14 games for the KISS and New Orleans VooDoo in 2015.
- Earned Second-Team All-Arena in 2015 after making 67 tackles, 21 pass break-ups, and five interceptions.
- Played with Philadelphia Soul from 2012-2014.
- Totaled 264.5 tackles, 90 pass break-ups, 29 interceptions, 7 fumble recovered over three seasons in Philadelphia.
- Earned Second-Team All-Arena Honors in 2013-2014 seasons.
- Played first two AFL seasons with the Orlando Predators in 2010-2011.
- Earned First-Team All-Arena both seasons in Orlando, totaling 171 tackles, 24 pass break-ups, and 28 interceptions.

OTHER PROFESSIONAL NOTES

- Spent time in the Canadian Football League (CFL) with Hamilton in 2011 and Montreal in 2007,2008, and 2011.
- Signed as undrafted free agent with the New York Jets (NFL) in 2007.



- Played collegiate football at Walsh University.
- 14 career interceptions at Walsh, returning five for touchdowns.
- Named First-Team All-American and First-Team All-Conference as a sophomore at Walsh.



6'3 315 09/01/89 West Virginia

AFL CAREER NOTES


- Appeared and started in 15 games on the OL during the 2016 season.
- Enters second season with the Gladiators.
- Spent two seasons with LA KISS in 2014-15.
- Named First-Team All-Arena as an OL.

OTHER PROFESSIONAL NOTES

- Spent training camp with the Pittsburgh Steelers as an undrafted rookie free agent in 2013.
- Signed to the Green Bay Packers practice squad in January, 2015.
- Appeared in training camps with the Browns and Lions in 2015.

- Four-Year starter at West Virginia, starting 50 games.
- Earned Second Team All-Big 12 honors as a senior in 2012.
- Prepped at Chardon High School in Chardon, Ohio.







OL Phillipkeith Manley #44

6'4 340 05/07/90 Toledo

AFL CAREER NOTES

- Enters third season with the Gladiators.
- Appeared and started in all 16 games at FB and OL in 2016.
- Rushed for three touchdowns while also catching seven passes for 78 yards during 2016 campaign.
- Started nine games in 2015 on the offensive line and as fullback
- Played in one game with the Orlando Predators in 2014.

OTHER PROFESSIONAL NOTES

- Signed as an undrafted free agent with the Atlanta Falcons in 2012.
- Spent Mini-camp with the Carolina Panthers in 2014.

COLLEGE/PERSONAL NOTES

- Two-Year Starter at the University of Toledo.
- Prepped at Hamilton High School in Hamilton, Ohio.



QB Tanner Marsh #12

6'4 215 05/29/90 Arkansas Tech

AFL CAREER NOTES

• Enters first season with the Cleveland Gladiators as a rookie.

OTHER PROFESSIONAL NOTES

- Spent three seasons in the Canadian Football League with the Montreal Alouettes.
- Won his first game as a starter 9/13/2013 when he defeated the Toronto Argonauts.
- Appeared in 44 games from 2013-15 where he passed for 1,351 yards.

- Played collegiately one season at Arkansas Tech.
- Transferred from West Texas A&M.
- From Carrollton, Texas.





DL Willie McGinnis #56

6'3 305 01/03/89 Rhode Island

AFL CAREER NOTES

- Enters third season with the Gladiators, first since 2015.
- Appeared and started in all 16 games for the Orlando Predators in 2016.
- Made 16 tackles and four sacks for Orlando in 2016
- Appeared in 16 games for the Gladiators in 2015
- Made 31 tackles, 13 tackles-for-loss, 9.5 sacks and forced three fumbles in 2015 for Cleveland
- Named Second-Team All-Arena as a DL in 2015.
- Team-leading 10 tackles-for-loss and nine sacks in 2014 with Cleveland
- Recorded 25 tackles and 4 sacks in 16 starts as a rookie for the Pittsburgh Power in 2012.

COLLEGE/PERSONAL NOTES

- Played collegiately at Rhode Island.
- Played 36 games over four season with the Rams.
- Prepped at Bainbridge-Guilford High School in New York.



JLB Terence Moore #5

6'2 225 03/05/87 Troy State

AFL CAREER NOTES

- Enters first season with the Cleveland Gladiators.
- Played the past two seasons with the Orlando Predators.
- Totaled 61 tackles and two interceptions with Orlando in 2016.
- Totaled 79.5 tackles, ten pass break-ups, and four interceptions with Orlando in 2015.
- Named Second-Team All-Arena as a JLB in 2015 with the Predators.
- Spent first three seasons in AFL with the Spokane Shock from 2012-2014.
- Totaled 85 tackles, seven fumble recoveries, and five interceptions in 2014 with Spokane.
- Made 67 tackles, five fumble recoveries, and three interceptions in 2013 with the Shock.
- Collected 47 tackles and three interceptions/forced fumbles/fumble recoveries as a rookie in 2012 with Spokane.

- Played collegiately at Troy State University.
- Played in eight games as a senior where he intercepted six passes, returning one for a touchdown.
- Nine career interceptions while with the Trojans.
- From Columbus, Georgia.





DB Fredrick Obi #6

6'1 190 09/07/90 San Diego

AFL CAREER NOTES

- Enters first season with the Cleveland Gladiators.
- Played 2016 season with the LA KISS.
- Collected 91.5 tackles, 18 pass break-ups, and five interceptions in 16 games with the KISS in 2016.
- Earned Second-Team All-Arena honors in 2016 as a Defensive Back.
- Played rookie season with the San Jose Sabercats in 2015.
- Appeared in seven regular season games with San Jose where he collected 48 tackles and four interceptions.
- Played in all three postseason games with the Sabercats in 2015 and won ArenaBowl XXVIII.

COLLEGE/PERSONAL NOTES

- Played collegiately at University of San Diego.
- From Inglewood, California.



WR Michael Preston #19

6'5 213 06/01/89 Heidelberg


AFL CAREER NOTES

- Enters first season with the Cleveland Gladiators.
- Spent rookie season with the Utah Blaze in 2011.
- Played in three games for the Blaze, catching 26 passes for 319 yards and five touchdowns.

OTHER PROFESSIONAL NOTES

- Briefly spent time with the Hamilton Tiger-Cats of the Canadian Football League in 2016.
- Spent 2015 season in the National Football League with the Miami Dolphins.
- Played for the Tennessee Titans from 2013-15.
- Caught two touchdowns in his NFL debut with the Titans on December 15th, 2013.

- Played collegiately at Heidelberg University from 2007-10.
- Appeared in 39 games for the Student Princes.
- Career totals of 167 receptions, 2,748 yards, and 27 touchdowns.
- From Euclid, Ohio.





DB Kent Richardson #4

6'0 200 04/21/87 West Virginia

AFL CAREER NOTES

- Enters first season with the Cleveland Gladiators.
- Played in 14 games for the Orlando Predators in 2016.
- Made 59 tackles and intercepted three passes with Orlando in 2016.
- Spent his first four AFL seasons with the Philadelphia Soul (2011-12, 2014-15).
- Named Defensive Back of the Year and First-Team All-Arena in 2012.
- Totaled 214 tackles, 40 pass break-ups, 23 interceptions, and eight fumble recoveries during his time with the Soul.

OTHER PROFESSIONAL NOTES

- Spent time in the Canadian Football League (CFL) with the Toronto Argonauts in 2014.
- Briefly spent time with the Cleveland Browns of the National Football League (NFL) in 2013.



- Played collegiate football at West Virginia.
- Earned Athletic Director's Academic Honor Roll in 2008 at West Virginia.



DL Nick Seither #99

6'3 270 03/02/93 Georgetown College

AFL CAREER NOTES

- Enters second season with the Gladiators.
- Appeared in two games in 2016, recovering a fumble on special teams for a touchdown on July 16th against the LA KISS.

OTHER PROFESSIONAL NOTES

• Spent Rookie Mini-camp with the Arizona Cardinals in 2015.

- NAIA All-American and MSC Player of the Year at Georgetown College in Georgetown, Ky.
- All-Conference, All-County and All-Ohio Defensive Lineman at Stephen T. Badin High School in Hamilton, Ohio.





WR Quentin Sims #18

6'3 205 07/11/90 Tennessee-Martin

AFL CAREER NOTES

- Enters second season with the Gladiators.
- Caught 92 passes for 1,112 yards and 27 touchdowns in his first season with Cleveland in 2016.
- Earned Cutters Catch of the Week honors in Week 9.
- Played in one game with the Arizona Rattlers in 2015, catching 3 passes and 2 touchdowns in a Week 20 win vs. Portland.
- Played in one game with the Orlando Predators in 2014.

OTHER PROFESSIONAL NOTES

 Played four games in the preseason with the New England Patriots in 2013.

COLLEGE/PERSONAL NOTES

- Finished college career at Tennessee-Martin from 2011-12.
- Caught 140 passes for 1,804 yards and 26 touchdowns for the Skyhawks.
- Started college career at Georgia Tech.
- Prepped at Colerain High School in Cincinnati, Ohio.



OL Jesse Somsel #69

6'4 315 06/25/91 Saginaw Valley State

AFL CAREER NOTES

- Entering second season with the Gladiators.
- Appeared and started in 15 games as a rookie during the 2016 season.

OTHER PROFESSIONAL NOTES

• Attended Mini-Camp with the Minnesota Vikings in 2015.

- Four-Year Starter at Saginaw Valley State.
- Prepped at Rockford High School in Rockford, Mich.
- Was part of state champion football and wrestling teams.





FB Alstevis Squirewell #40

6'0 275 09/17/92 Newberry

AFL CAREER NOTES

• Enters first season with the Cleveland Gladiators as a rookie.

OTHER PROFESSIONAL NOTES

• Signed as undrafted free agent with the Green Bay Packers in 2016.

COLLEGE/PERSONAL NOTES

- Played collegiately at Newberry College as a defensive lineman.
- From Great Falls, South Carolina.

DL Derrick Summers #50

6'1 260 08/18/84 Toledo

AFL CAREER NOTES

- Enters first season with the Cleveland Gladiators.
- Played in 16 games for the LA KISS in 2016
- Made 19 tackles and registered three and a half sacks with LA in 2016
- Played 2014-15 seasons with the Spokane Shock.
- Totaled 87 tackles, 22 sacks, and three forced fumbles during 2014-15 in Spokane
- Played first three AFL seasons with the Jacksonville Sharks from 2011-2013.
- Totaled 63 tackles, 16 sacks, seven forced fumbles, and six fumble recoveries in those three seasons with the Sharks.
- Earned Second-Team All-Arena as a rookie in 2011.

OTHER PROFESSIONAL NOTES

• Spent time in the Canadian Football League (CFL) in 2012 with the Hamilton Tiger-Cats and Toronto Argonauts.

- Played collegiate football at the University of Toledo.
- Posted 135 tackles and five sacks during his four-year career with the Rockets.





WR Collin Taylor #17

6'1 195 02/28/87 Indiana

AFL CAREER NOTES

- Enters fourth season with the Gladiators
- Caught 110 passes for 1,437 yards and 32 touchdowns in 2016, which were all team-highs.
- Awarded Al Lucas Hero Jason Foundation Award in 2016 for his contributions to both his community and the game of Arena Football
- Named Second-Team All-Arena as a WR.
- Earned Cutters Catch of the Week in Week 6, J. Lewis Small Playmaker the Week in Week 8 and AFL Highlight of the Week in Week 13
- Caught 144 passes for 1,597 yards and 43 touchdowns in 2015.
- Recorded 15.5 tackles and an interception as a JLB in 2015.
- Caught 80 passes for 976 yards and 20 touchdowns in 2014 as a Gladiator.
- Recorded an interception as a JLB in 2014 as a Gladiator.
- Caught 25 passes for 272 yards and 2 touchdowns during 2013 season with the Iowa Barnstormers.
- Caught 63 passes for 670 yards and 7 touchdowns in 2012 season with Iowa Barnstormers.
- Spent his 2010 rookie season with the Tulsa Talons.

- Played collegiately at Indiana.
- Played wide receiver for 3 seasons before switching to safety as a senior.
- Prepped at Carmel High School in Carmel, Ind





WR Brandon Thompkins #14

5'10 185 10/09/87 Arkansas State

AFL CAREER NOTES

- Enters first season with the Cleveland Gladiators.
- Appeared in 16 games for the Orlando Predators in 2016.
- Named AFL's Playmaker of the Year in 2016.
- Caught 134 passes for 1,630 yards and 38 touchdowns with Orlando.
- Returned 95 kickoffs for 1,775 yards and six more scores with Orlando.
- Appeared in 17 games for the Predators in 2015.
- Named Second-Team All-Arena as a Kick Returner in 2015.
- Returned 91 kickoffs for 1,916 yards and six scores in 2015.
- Caught 100 passes for 1,266 yards and 23 touchdowns in 2015.
- Split 2014 season with LA KISS and Spokane Shock.
- Caught 78 passes for 888 yards and 17 touchdowns in 2014.
- Split 2013 season with Spokane Shock and Utah Blaze.
- Caught 92 passes for 1,257 yards and 20 touchdowns in 2013.
- Played first two AFL seasons with the Spokane Shock in 2011-2012.
- Caught 87 passes for 275 yards and 29 touchdowns over two seasons with the Shock.



OTHER PROFESSIONAL NOTES

Spent time with the BC Lions of the Canadian Football League (CFL) in 2011.

COLLEGE/PERSONAL NOTES

- Played collegiate football at Arkansas State University.
- Caught 128 passes for 1,701 yards and seven touchdowns in his collegiate career.
- Returned 124 kickoffs for 2,696 yards during career with Red Wolves.

WR Antonio Vaughan #11

5'9 175 01/19/92 Old Dominion

AFL CAREER NOTES

- Enters first season with the Cleveland Gladiators.
- Spent 2016 rookie season with the Arizona Rattlers.

OTHER PROFESSIONAL NOTES

Signed as an UFA with the Jacksonville Jaguars in 2015.

- Played collegiately at Old Dominion University.
- Holds career records at ODU for receptions (230), receiving yards (3,267), and touchdowns (37).
- First-Team All-Conference USA as a Senior.
- From Ahoskie, North Carolina.





Contact Info:

Pam Frasco

VP of Marketing and Communications Office: (216)-420-2534 Cell: (216)-310-6959

Tony Brown

Manager, Broadcasting and Team Communications Office: (216)-420-2534 Cell: (216)-571-9006

Jeff Elston

Communications Coordinator Office: (216)-420-2504 Cell: (330)-307-6474

