

2008 POSTSEASON MEDIA GUIDE Prepared in August 2008



2008 CLEVELAND GLADIATORS RESULTS

Monday, March 3 Sunday, March 9 Saturday, March 15 Friday, March 21

Saturday, April 5 Friday, April 11 Saturday, April 19 Saturday, April 26 Friday, May 2 Friday, May 9 Saturday, May 17 Friday, May 23 Saturday, May 31 Saturday, June 7 Saturday, June 14 Saturday, June 21

PLAYOFFS

Monday, June 30 Monday, July 7 Saturday, July 12

NEW YORK DRAGONS UTAH BLAZE	W, 61-49 W, 66-63
at Columbus Destroyers	W, 59-57
at New Orleans VooDoo	L, 24-63
BYE WEEK	
at Dallas Desperados	L, 51-58
COLORADO CRUSH	L, 66-69
at Los Angeles Avengers	W, 83-69
at New York Dragons	L, 39-56
PHILADELPHIA SOUL	W, 67-55
ORLANDO PREDATORS	W, 43-62
at Colorado Crush	W, 50-46
at Tampa Bay Storm	L, 48-58
DALLAS DESPERADOS	L, 52-68
CHICAGO RUSH	W, 65-44
at Philadelphia Soul	L, 61-62
COLUMBUS DESTROYERS	W, 47-35

ORLANDO PREDATORS (Wild Card)	W, 69-66
at Georgia Force (Divisional)	W, 73-70
at Philadelphia Soul (Conf. Champ)	L, 35-70











TABLE OF CONTENTS

ORGANIZATION	
OWNERSHIP - JIM FERRARO	
PRESIDENT - BERNIE KOSAR	
HEAD COACH MIKE WILPOLT	5
COACHING STAFF	5
STAFF DIRECTORY	6
AFL LEAGUE DIRECTORY	6
ALPHABETICAL ROSTER	7
NUMERICAL ROSTER	7
TRANSACTIONS	
2008 REVIEW	
2008 FINAL STANDINGS	
SEASON REVIEW	
REGULAR SEASON NEWS & NOTES	
POSTSEASON NEWS & NOTES	
PLAYER BIOS	
WAIVED OR RELEASED PLAYERS	
PARTICIPATION CHART	
STARTING LINEUPS	
FINAL REGULAR SEASON STATS	
FINAL POSTSEASON STATS	
FINAL REGULAR SEASON DEFENSIVE STATS	
FINAL POSTSEASON DEFENSIVE STATS	
TOP OFFENSIVE PERFORMANCES	
2008 SINGLE-GAME HIGHS	
2008 RECORD WHEN	
PLAYER OF THE GAME	
DEFENSIVE GAME-BY-GAME	
2008 GAME RESULTS	

HISTORY

FRANCHISE HISTORY	68
ALL-TIME AWARD WINNERS	68
ALL-TIME ROSTER	~~
YEAR-BY-YEAR RESULTS	70
ALL-TIME ATTENDANCE / RECORDS	
THE LAST TIME	71
ALL-TIME VS. AFL	72

RECORDS

н	
l	REGULAR SEASON INDIVIDUAL
l	POSTSEASON INDIVIDUAL
l	POSTSEASON TEAM

Editor-in-Chief: Phil Tesar Layout and Design: Phil Tesar Contributing Editor: John Hepp, Bill Lawrence, Mark Gorenc, Carl Crennel II Statistical Information: Elias Sports Bureau





<u>JIM FERRARO - Owner</u>

Longtime trial lawyer Jim Ferraro purchased the Arena Football League's New Jersey franchise in 2000, and relocated the team to Las Vegas in December of 2002. Following the 2007 season, Ferarro, along with new business partner Bernie Kosar, relocated the Gladiators to Cleveland. The 2008 season marks Ferraro's eighth season in the Arena Football League.

Mr. Ferraro is President of The Ferraro Law Firm based in Miami and a founding owner of the Cleveland-based firm Kelley & Ferraro, LLP. Mr. Ferraro has fashioned his law practices in

the areas of product liability, wrongful death, catastrophic personal injury and medical malpractice. He has specialized in asbestos litigation for over 15 years and currently represents more than 40,000 asbestos victims.

In 1997, Mr. Ferraro was one of ten finalists for Trial Lawyer of the Year. Mr. Ferraro invested his money and more than 10 years of his time to win the first-ever verdict in the world against a chemical company for causing a birth defect. In Castillo v. E.I. DuPont de Nemours and Company, the manufacturer of the fungicide Benlate, Mr. Ferarro proved that DuPont produced a chemical that caused severe microphthalmia (a defect that causes infants to be born without eyes). The 1996 trial resulted in a \$4 million verdict, was covered in its entirety on Court TV and received worldwide attention.

Mr. Ferraro has negotiated settlements totaling close to \$1 billion. Mr. Ferraro is also a Certified Public Accountant and taught Accounting at the University of Miami while in law school. He is a member of the Florida, New York, Massachusetts and Ohio Bars; American Bar Association, Florida Institute of Certified Public Accountants; Association of Trial Lawyers of America; Academy of Florida Trial Lawyers, Florida State Coordinator for Trial Lawyers for Public Justice; and the Million Dollar Advocates Forum.

A native of Greenwich, Connecticut, Mr. Ferraro graduated from the University of Miami with a Bachelor of Business Administration in 1978 and a Master of Science in Accounting in 1979. He also received his law degree from the University of Miami School of Law in 1983.

Mr. Ferraro is a member of the Order of Saint John of Jerusalem Knights of Malta. He was a recipient of the prestigious Ellis Island Medal of Honor in May 2001 in the same class as former New York City Mayor Rudy Giuliani and Yankees great Yogi Berra. Mr. Ferraro is a Trustee of the William J. Clinton Presidential Foundation and serves on the Board of Directors for the Make-A-Wish Foundation of Southern Florida.



BERNIE KOSAR - President

One of the most prolific quarterbacks in Cleveland Browns history, minority owner Bernie Kosar will lead the Gladiators in their inaugural season, serving as President and CEO. Kosar will oversee the football operations aspect of the team, as well as a variety of strategic marketing opportunities.

Born in Youngstown, Ohio, Kosar was a Parade Magazine All-American football player as a senior in 1981 at Boardman High School. Kosar continued his education and football career at the University of Miami, leading the Hurricanes to the school's first football national championship in 1983, while being named MVP

of the Orange Bowl.

Kosar enjoyed a 12-year NFL career, spending time with the Browns, Dallas Cowboys and the Miami Dolphins. After being selected by the Browns in the 1985 NFL supplemental draft, Kosar made an immediate impact with the Browns, starting in 10 games in '85 season. He guided the Browns to an 8-8 record and a playoff birth; just one season after the franchise suffered a 5-11 record.

As a full-time starter in 1986 season, Kosar established himself as one of the premier quarterbacks in the NFL. In just his second season, Kosar threw for 3,854 yards and finished second in the league with 310 completions, leading the Browns to a 12-4 record and a top seed in the AFC playoffs. Kosar threw for a playoff-record 489 yards in a 23-20 double overtime victory over the New York Jets. The Browns eventually fell to the Denver Broncos a week later in the AFC championship game.

Kosar saw his finest statistical season as a professional in 1987. That year, he completed 62 percent of his passes (241-of-389) for 3,033 yards, threw for a career-high 22 touchdowns and tallied a career-best 95.4 quarterback rating.

In 1993, Kosar signed a one-year deal with the Dallas Cowboys. He appeared in four games with the Super Bowl Champion Cowboys, completing 36-of-63 passes for 410 yards and three touchdowns. Kosar spent the final three seasons of his career with the Miami Dolphins.

For his career, Kosar threw for 23,301 yards, 124 touchdowns and finished with an 81.8 quarterback rating. In 1986 he led the NFL with a 1.9% interception ratio, establishing his hallmark for accuracy as a passer and holds the NFL record set in 1991 for the most consecutive passes without an interception at 308

Personally, Kosar serves as Honorary Chairman of the Paula and Anthony Rich Center for the Study and Treatment of Autism at Youngstown State University and he is Trustee of The Bernie J. Kosar Charitable Trust. The trust allows him to assist in research and treatment of medical problems affecting young people.

In addition to overseeing the activities of a dozen corporations representing his diversified business and charitable interests, Kosar is currently President of BJK L.L.C., a real estate investment company that purchases and develops land. In addition, he opened "Bernie Kosar's Steakhouse" in South Miami.





MIKE WILPOLT - Head Coach

Mike Wilpolt will enter his second season as the head coach of the Cleveland Gladiators in 2009. One of the premier defensive minds in the Arena Football League, was named head coach of the Las Vegas Gladiators on September 9, 2007. Wilpolt made the transition to Cleveland with the team, and led the Cleveland Gladiators in their inaugural season of AFL action in 2008.

Wilpolt guided the Gladiators to a 9-7 regular season finish and the franchise's first playoff berth since 2003 (Las Vegas Gladiators). After winning the wild card and divisional round games, the Gladiators advanced to the National Conference Championship game in Philadelphia, where they lost to the Soul. Under his tutelage, the Gladiators posted one of the finest turnarounds in AFL history.

For his efforts, Wilpolt became the first coach in franchise history to be named the AFL's Coach of the Year.

Prior to Cleveland, Wilpolt spent three seasons as the defensive coordinator with the Los Angeles Avengers. In 2007, his defense ranked fifth in the league in rushing yards allowed with 231 and tied for third with an average of two yards per carry. The defense finished 10th with 848 yards

In 2006, the Avengers finished second in the AFL in defensive scoring percentage,

allowing opponents to score on just 63.6 percent on their possessions. L.A. also ranked second in interceptions (22) and quarterback sacks (23).

Prior to joining the Avengers, Wilpolt dramatically turned around the fortunes of the Indiana Firebirds. He took over as the head coach of the Firebirds in March of 2004, after the team lost its first five games under the direction of Steve DeBerg. Wilpolt responded immediately by leading Indiana to six consecutive victories and into playoff contention. The Firebirds ended the 2004 season at 8-8, giving Wilpolt an 8-3 record and establishing him as a finalist for the AFL's «Coach of the Year» award.

Before assuming the reigns in Indiana, Wilpolt was the team's defensive coordinator for the previous three seasons. He continued in that role in 2004, which was his sixth year with the Firebirds, and also coached the defensive backs.

In 1999, when the Firebird franchise was still in Albany, Wilpolt was the special teams coordinator and helped the Firebirds capture the world championship at ArenaBowl XIII. The following season, he was promoted to defensive coordinator.

Wilpolt played four years in the AFL with the Charlotte Rage (1992), Las Vegas Sting (1994-95) and Anaheim Piranhas (1996). During his stint with Anaheim, he established a since-broken league record with 16 tackles in a single game.

Wilpolt was a two-sport athlete at Mesa State College (Grand Junction, Colo.). On the gridiron, he was a three-year starter as a defensive back. Wilpolt was named to the All-Rocky Mountain Athletic Conference team two times. As a senior in 1991, he was an NAIA All-America selection and earned the school's «Scholar Athlete of the Year» award. Wilpolt originally went to Mesa State on a wrestling scholarship and was a national qualifier in both of the seasons he competed in for the Mavericks (1988-89).

After concluding his playing career in the AFL, he returned to Mesa State to begin his coaching career, tutoring the defensive backs in 1998.

A native of Broomfield, Colo., Wilpolt was born on Jan. 4, 1968. He and his wife, Deseree, Rylie.

ALL-TIME AFL COACH OF THE YEAR HONOREES

SEASON	СОАСН	TEAM
2008	Mike Wilpolt	Cleveland Gladiators
2007	Doug Plank	Georgia Force
2006	Will McClay	Dallas Desperados
2005	Doug Plank*	Georgia Force
2004	Mike Neu	New Orleans VooDoo
2003	Todd Shell	New York Dragons
2002	Darren Arbet	San Jose SaberCats
2001	Michael Trigg	Grand Rapids Rampage
2000	Darren Arbet	San Jose SaberCats
1999	Mike Dailey	Albany Firebirds
1998	Tim Marcum	Tampa Bay Storm
1997	Eddie Khayat	Nashville Kats
1996	John Gregory	Iowa Barnstormers
1995	John Gregory*	Iowa Barnstormers
1994	Perry Moss	Orlando Predators
1993	Danny White	Arizona Rattlers
1992	Perry Moss	Orlando Predators
1991	Fran Curci*	Tampa Bay Storm
1990	Ernie Stautner*	Dallas Texans
1989	Vito "Babe" Parilli	Denver Dynamite
1988	Perry Moss*	Chicago Bruisers
1987	Tim Marcum*	Denver Dynamite
* AFL first-yea	ar head coach	



Offensive Coordinator Brian Partlow



Line Coach Lee Johnson



WR/DB & Special Teams Willie Wood Jr.



STAFF DIRECTORY

EXECUTIVE MANAGEMENT

Jim Ferraro	Owner
Bernie Kosar	President
Mike Levy	General Manager / COO

FOOTBALL OPERATIONS

Mike Wilpolt	Head Coach
Brian Partlow	Offensive Coordinator
Lee Johnson	Offensive / Defensive Line
Willie Wood Jr	WR / DB & Special Teams
Chris Hauler, Med., ATC	Head Athletic Trainer
Anthony Trem, MPT	Sports Physical Therapist
Tim Doggett	Head Equipment Manager
Giovani Di Siena	Equipment, Assistant
Phil Tesar	Director of Communications / Travel Coordinator
Matt Carlson	Video Coordinator

COMMUNICATIONS

Phil Tesar	Director of Communications
Carl Crennel II	Director of Community Relations
Mike Case	Radio Broadcaster
Hanford Dixon	Radio Broadcaster
Tom Cammett	Team Photographer

SALES & ADMINISTRATION

Jaclyn Thuener	.Director of Administration
George Manias	Director of Corporate Sales
Brooke Novak	.Manager, Client Services
Chris Tipton	Manager, Ticket Sales
Brooke Novak	Manager, Client Services
Mark Gorenc	Account Executive
Bill Lawrence	.Account Executive
Lee Tate	Account Executive
Yao Williams	Account Executive

MARKETING & GAME OPERATIONS

John Adams	.Director of Marketing & Game Operations
Crystal Colar	.Goddesses Choreographer
Heather Zidek	Kickoff Crew Coordinator
Mark «MUNCH» Bishop	.In-Arena Host
Leah Haslage	.In-Arena Host
Dan Zullo	.Public Address Announcer

MEDICAL STAFF

Scott E. Singer, MD, MPH	. Team Physician
Donald Goodfellow, MD	.Team Orthopedic Surgeon
Matthew Levy, MD	.Team Orthopedic Surgeon
Michael Retino, DO	.Team Orthopedic Surgeon
William Saar, MD	.Team Orthopedic Surgeon
Scott Zimmer, MD	.Team Orthopedic Surgeon
Noel Abood, DC	.Team Sports Chiropractor
Tim Keyes, DC	.Team Sports Chiropractor
Todd Russell, DDS	.Team Dentist
Mike Lynch, DDS	. Team Dentist

TEAM HEADQUARTERS

631 Huron Rd. Cleveland, Ohio 44115 PH: 216.685.9000 FX: 216.685.9002 www.clevelandgladiators.com

FOOTBALL OPERATIONS HEADQUARTERS

MultiPlex Events & Sports Center, Located at THE WORD CHURCH 18909 South Miles Rd. Warrensville Heights, Ohio 44128 Phone: 216.662.9820 Fax: 216.662.9821

ARENA ADDRESS

Quicken Loans Arena One Center Court Cleveland, Ohio 44115 216.420.2000 www.thegarena.com

GENERAL TEAM INFORMATION

Team Colors	Red, Black, Gray
Alignment	.National Conference - Eastern Division
Home Arena	Quicken Loans Arena
Flagship Radio	ESPN 850 WNKR (Good Karma Broadcasting)
Radio Broadcasters	Mike Case (Play-by-play), Hanford Dixon (Color)
Team Photographer	Tom Cammett, Diamond Images

AFL LEAGUE INFORMATION

Office of the Commissioner 105 Madison Ave, 9th Floor

New York, NY 10016 Telephone: 212.252.8100 Facsimile: 212.252.8030

AFL Chicago Office

8700 West Bryn Mawr Ave Suite 120 S Chicago, IL 60631 Telephone: 773.444.1000 Facsimile: 773.444.1010

AFL New York Office 105 Madison Ave 9th Floor

New York, NY 10016 Telephone: 212.252.8100

OFFICE OF THE COMMISIONER Ed Policy, Interim Commissioner Lori Abramson. Asst. to the Commissioner ADMINISTRATION Matthew Block, Director, IT Services Shennil Fleary, Receptionist/Office Director

COMMUNICATIONS

Chris McCloskey, EVP, Communications Chris Madigan, Dir., Public Relations Brian Smith, Coordinator, Media Services

LEAGUE DEV. & LEGAL AFFAIRS

Ed Policy, Deputy Commissioner & President John Master, EVP & General Counsel Alison Wagner, Dir., League Dev. & Legal Affairs Gregg Kligman, Staff Attorney Soraya Diaz, EA to Deputy Commissioner/President

AFL PROPERTIES

BROADCASTING & NEW MEDIA Marc Lowitz, President, AFL Network Tim Farrell, Dir., Broadcasting Benjamin Baker, Coordinator, Broadcasting Micah Tannenbaum, Internet & New Media Cord.

CONSUMER PRODUCTS

Mike Loparo, VP, Consumer Products Ariel Yarmus, Dir., Consumer Products Alyssa Chargar, Cord. Consumer Products

MARKETING & FAN DEVELOPMENT David Haney, Sr. VP, Marketing & Fan Dev. Michelle LaMothe, Mgr, Marketing & Fan Dev.

PARTNERSHIP SALES & SERVICES

Will Wilson, Executive VP, AFL Sales Michael McNeil, VP, National Sales Charlie Taylor, Dir., Partnership Services Michael Stewart, Regional Sales Director Nyron Fauconier, Research Manger Natasha Antonucci, Mgr, Partnership Sales Mike Pepperman, Mgr, Partnership Services Rachel Hasegawa, Prtnrshp Serv Cord. John Chaiet, Senior Graphic Designer

FINANCE & ADMINISTRATION

Laura Skarnulis, CFO Mike Szpylman, Controller Matt Brash, Manager, Finance & Admin Carl Thompson, Cord. Player Ben. & Admin Susan York, EA, AFL & Travel Cord.

FOOTBALL OPERATIONS

Craig Bornemeier, VP, Player Personnel Jerry Trice, VP, Football Operations Mike Durst, Dir., Salary Cap & Player Benefits

OPERATIONS & AFL EVENTS

Jill Bokalders, VP, Sp Events & Game Op. Jason Huggler, Dir., Game Operations Andy Giambroni, Op & Events Cord.

LEAGUE DEVELOPMENT & LEGAL AFFAIRS

Jerry Kurz, VP, Intl. Development Atsushi Suzuki, Intl. Dev. Coordinator



<u>Clev</u>	eland Gladiators	Alphabe	tical R	oster			
NO . 10 11 80 245 222 54 689 2521 27 22 54 699 2521 27 31 7	NAME Amey, Otis Ball, Jason Davey, Rohan Demary, Silas Hefflin, Brandon Heimberger, Craig Hodge, Alphonso Hymes, Randy Jackson, Marlion Johnson, Ron Jones, Kimani Marshall, Willis McCauley, Tango Minucci, Joe Narcisse, Antonio Philyaw, Raymond Redd, Robert Reed, Elex Richardson, Ramon Riley, Karon Rue, Joshua Shaw, Bryant Teems, Alex Wright, Sakeen	POS WR K GB DL DB OL DB WR FB/LB WR/LB OL OL C/OL GB WR DL OL DL C/DL DL FB/LB DL DL DL DL WR	HGT 5-10 5-7 6-3 6-3 6-3 6-3 6-3 6-3 6-3 6-3 6-3 6-3	WGT 192 190 245 285 185 320 203 220 255 222 310 193 305 298 307 180 195 270 295 245 245 287 195 225	DOB 12.4.81 1.20.79 4.14.79 12.12.71 9.1.80 2.3.77 5.30.82 8.7.79 10.11.77 5.23.80 12.21.81 8.12.75 10.27.78 11.6.81 8.4.82 7.30.74 9.1.80 9.1.84 9.1.679 8.23.78 8.19.79 7.17.78 12.11.83 12.7.82	EXP. 1 2 1 7 3 2 R R 4 1 1 7 2 3 1 8 2 R 4 1 5 R 1 5 R 1 5 R	COLLEGE Sacramento State North Texas LSU Virginia State Toledo Missouri Miami (OH) Grambling Saginaw Valley State Minnesota Arkansas State Youngstown State Alabama State Delaware Portland State Louisiana-Monroe Bowling Green State Mary Hardin-Baylor Oklahoma Minnesota Duquesne Mississippi College Washington State Rowan
PRACT 21	TICE SQUAD (1) Phillips, Al	DB	5-11	195	10.14.85	R	Wagner
78	ED RESERVE (1) Gibson, Aaron	OL/DL	6-7	375	9.27.77	1	Wisconsin
NO. 23458901137342245559501278 9199999999999999999999999999999999999	eland Gladiators NAME Robert Redd Alex Teems Willis Marshall Ron Johnson Rohan Davey Raymond Philyaw Otis Amey Jason Ball Randy Hymes Sakeen Wright Alphonso Hodge Brandon Hefflin Marlion Jackson Joshua Rue Kimani Jones Elex Reed Tango McCauley Antonio Narcisse Craig Heimburger Silas Demary Karon Riley Ramon Richardson Bryant Shaw Joe Minucci	POS WR DB WR/DB WR/DB WR/LB GB WR K WR K WR DB DB FB/LB FB/LB FB/LB FB/LB OL OL OL OL DL OL OL DL DL DL DL DL	Cal Hos HGT 5-10 5-11 5-10 6-3 5-10 5-10 5-10 5-7 6-3 5-7 6-3 5-10 5-7 6-3 6-1 6-2 6-3 6-4 6-5 6-4 6-5 6-2 6-3 6-3 6-3 6-4 6-5 6-3	ter WGT 195 195 193 2245 180 192 245 180 225 203 185 245 305 245 307 307 320 285 295 298	EXP. 2 R 7 1 1 8 1 2 R 1 R 3 4 1 1 R 2 1 2 7 1 4 5 3	Wash Young Minne LSU Louisi Sacra North Graml Rowar Miami Toledo Sagina Duque Arkan Mary Alabar Portla Misso Virgini Minne Oklaho	ng Green State ington State istown State isota ana-Monroe mento State Texas bling n i (OH) aw Valley State isas sas State Hardin-Baylor ma State nd State uri ia State isota soma sisota
PRACT 21	TICE SQUAD (1) Al Phillips	DB	5-9	195	R	Wagn	er
INJUR 78	ED RESERVE (1) Aaron Gibson	OL/DL	6-7	375	1	Wisco	onsin



2008 CLEVELAND GLADIATORS TRANSACTIONS

June 27, 2008 Re-signed DL Silas Demary

June 20, 2008 Re-signed WR Otis Amey Re-signed OL Craig Heimburger Re-signed OL Tango McCauley Re-signed DB Brandon Hefflin Activated DL Elex Reed from IR Sianed WR Randy Hymes from Practice Squad

June 6, 2008 Activated WR/LB Ron Johnson from Refused to Report Re-signed WR/LB Ron Johnson Signed DB AI Phillips to Practice Squad

June 3, 2008 Waived WR Kendrick Mosley

May 30, 2008 Placed WR/LB Ron Johnson on Refused to Report

May 29, 2008 Signed WR Randy Hymes to practice squad

May 28, 2008 Awarded WR/LB Ron Johnson via Waivers from Orlando Predators

May 22, 2008 Placed on IR OL Aaron Gibson

May 8, 2008 Activated DL Silas Demary from IR Activated OL Tango McCauley from IR Released DB Tony Scott

May 6, 2008 Waived DL Mark Word

May 5, 2008 Waived K Josh Huston

April 30, 2008 Signed DL Mark Word

April 23, 2008 Re-signed FB/LB Joshua Rue

April 22, 2008 Released WR/LB Sean Scott

April 18, 2008 Activated WR/LB Sean Scott from IR Activated FB/LB Joshua Rue from IR Placed DL Elex Reed on IR

April 17, 2008 Signed DB Alphonso Hodge from practice squad

April 10, 2008 Activated OL Craig Heimburger from IR Activated DL Elex Reed from IR Placed DL Sials Demary on IR Placed OL Tango McCauley on IR

April 8, 2008 Signed DB Alphonso Hodge to practice squad Traded OL/DL Donovan Arp to Grand Rapids for Future Considerations April 3, 2008 Signed QB Rohan Davey

March 31, 2008 Waived DB Ryan Bowers Relased WR Cornelius Bonner Released QB Jose Davis Signed WR/DB Willis Marshall

March 18, 2008 Released WR Andy McCullough Signed OL/DL Aaron Gibson Placed on IR OL Craig Heimburger

February 27, 2008 Signed DB Chris Royal to practice squad Signed DB Tony Scott

February 26, 2008 Signed WR Andy McCullough

February 25, 2008 Placed on IR DL Donovan Arp Placed on IR FB/LB Joshua Rue Re-signed WR Otis Amey Re-signed OL Tango McCauley

February 24, 2008 Re-signed DL Silas Demary Re-signed DL Donovan Arp Re-signed DL Joe Minucci Re-signed DL Karon Riley Re-signed QB Raymond Philyaw Re-signed OL/DL Ramon Richardson

February 23, 2008 Activated DL Silas Demary from IR Released DB Terrance Joseph Placed on IR DL Elex Reed Traded to Kansas City DL Khaleed Vaughn Waived WR Richard Alston Waived OB Scott Cunningham Waived OB Jason Fife Waived OL Brandon Leyritz Waived FB/LB Jon Sessler Waived FB/LB Gustavus Tyson

February 21, 2008 Released DB Kevin Gaines Waived OL Amos Lamb Waived OL Richard Seals

February 19, 2008 Placed on IR WR Richard Alston Placed on IR WR Kendrick Mosely Placed on IR DL Silas Demary Placed on IR WR Sean Scott

February 18, 2008 Signed K Jason Ball

February 12, 2008 Signed OL Brandon Leyritz

February 11, 2008 Signed FB/LB Gustavus Tyson

February 10, 2008 Signed WR Kendrick Mosely

February 9, 2008 Waived OL/DL Terrance Martin February 7, 2008 Signed QB Jose Davis

February 4, 2008 Placed FB/LB Kevin Aldridge on Refused to Report Placed K Josh Huston on Refused to Report Placed WR Kevin Prentiss on Refused to Report

January 24, 2008 Waived DB Jovon Johnson Signed DB Kevin Gaines

January 23, 2008 Waived WR Peter Warrick

January 3, 2008 Released QB Nick Rolovich

December 31, 2007 Waived OL/DL Lance Reynolds Signed OL/DL Richard Seals

December 28, 2007 Waived DL Louis Gachelin Signed DL Donovan Arp

December 10, 2007 Signed DL Bryant Shaw

December 3, 2007 Waived DL Patrice Mwamba

November 28, 2007 Signed WR Richard Alston Signed WR Cornelius Bonner

November 27, 2007 Signed DB Terrance Joseph

November 21, 2007 Signed OL Antonio Narcisse

November 14, 2007 Signed WR Robert Redd

November 9, 2007 Signed OL Tango McCauley

November 8, 2007 Signed DB Ryan Bowers Signed OL Craig Heimburger Signed WR Sean Scott Signed DB Alex Teems

November 6, 2007 Signed OL Amos Lamb

November 2, 2007 Signed DL Silas Demary Signed DL Elex Reed

October 30, 2007 Signed DB Brandon Hefflin Signed QB Raymond Philyaw Signed FB/LB Jon Sessler Waived DL Chris Eggelston

October 26, 2007 Released WR/DB Joe Douglass Traded WR Travis LaTendresse to Chicago Rush for 14th selection in 2008 Dispersal Draft Waived K Steve Azar Waived FB/LB Sarth Benoit Waived OL/DL Joe Crear Waived WR/DB Sidney Haugabrook Waived QB Brian Jones Waived OL/DL Carlos Joseph Waived WR/DB Terrance Quattlebaum

October 22, 2007 Traded DL Will Thompson to Georgia Force for FB/LB Kevin Aldridge

2008 Cleveland Gladiators Postseason Media Guide

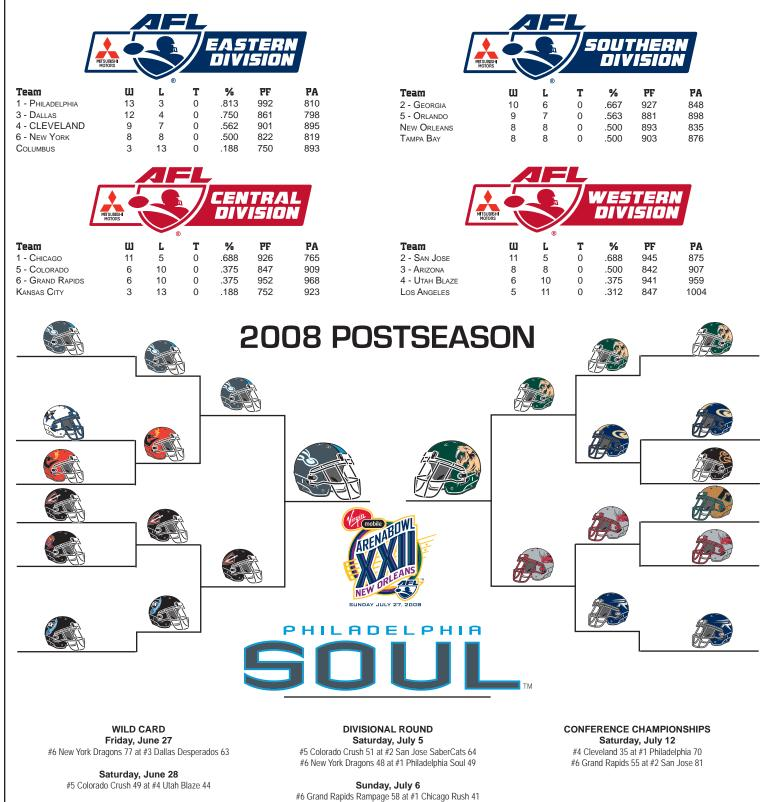




2008 SEASON REVIEW



2008 Final Standings



Monday, June 30 #5 Orlando Predators 66 at #4 Cleveland Gladiators 69 #6 Grand Rapids Rampage 48 at #3 Arizona Rattlers 41 Monday, July 7

#4 Cleveland 73 at #2 Georgia Force 70

PAGE 10

2008 Cleveland Gladiators Postseason Media Guide



2008 Postseason Media Guide SEASON REVIEW

By Phil Tesar

The 2008 Cleveland Gladiators season was full of highs and lows and was capped by a berth in the 2008 Arena Football League postseason. Advancing to the National Conference Championship game, where they lost to the eventual Virgin Mobile ArenaBowl XXII World Champion Philadelphia Soul, the Gladiators surprised the masses. Looking back, it was definitely a season to remember.



In their season-opener versus the New York Dragons, Cleveland came out on top of a 61-49 win in front of 17,391 fans, proving arena football's worth in Cleveland. A week later, the team improved to 2-0 as they beat not only the blizzard, but the Utah Blaze, improving to 2-0, matching the win total from a year ago when the team was located in Las Vegas. A Week 3 victory over the Columbus Destroyers put the Gladiators three games over .500 and gave the city something to cheer about.

All of sudden, three straight losses to New Orleans, Dallas and a home loss to Colorado brought the team back to reality and evened the record at .500. As the Gladiators stared at two-week road trip that covered each coast of the United States, Cleveland hung 83 points on the Los Angeles Avengers in Week 8 but lost in New York a week later.

In Week 10, the Gladiators were the first team to knock off the eventual Virgin Mobile ArenaBowl XXII World Champion Soul, with a 67-55 win at Quicken Loans Arena. A week later, Cleveland won their second-straight game, taking down the Orlando Predators. A road trip to Denver, Colorado pitted the Gladiators and Colorado Crush – where Cleveland notched its second three-game win-streak of the season. Then it was on to Tampa, Florida. A close game with some key plays led to a Storm win, snapping the Gladiators win-streak.

A home loss to the Dallas Desperados in Week 14 saw the Gladiators slip to 7-6 before hosting the Chicago Rush at The Q. Chicago's offense never found a rhythm, as Cleveland rolled to a 65-44 win. In Week 16, trailing 61-62, head coach Mike Wilpolt opted for the two-point conversion try to win the game, but Raymond Philyaw's pass intercepted, as the Gladiators fell to the host Soul.



In the season finale, the Gladiators hosted the Columbus Destroyers, where a win meant a postseason berth. With their destiny in their own hands, Cleveland took home a 47-35 win and earned the right to host the Orlando Predators in the Wild Card Round of the AFL Postseason.

Postseason

Having qualified for the postseason just five previous times in franchise history, the Gladiators hosted the Orlando Predators in the Wild Card round. The fourth-seeded Gladiators managed to squeak out a 69-66 win and travelled on to face the Georgia Force in Duluth, GA. With a right to play for the National Conference Championship at stake, the Gladiators won another close game, this time taking home a 73-70 win over the Force, advancing to play the Soul just five days later. The Gladiators dream season came to an end in Philadelphia, as the home team slowed the Gladiators offense, and defeated Cleveland, 70-35. Cleveland finished 2008 with an overall record of 11-8 (9-7 regular season and 2-1 postseason).



OH WHAT A START

In front of over 17,391 fans in their Inaugural Game, the Gladiators wasted no time in giving their fans something to cheer about. On the team's first-ever play from scrimmage, QB Raymond Philyaw hit WR Andy McCullough for a 37 yard touchdown pass. It seems fitting that two of the players on the Gladiators with the most AFL experience (eight years for Philyaw and six for McCullough) would lead the team to its first touchdown. For McCullough, it marks the fifth different AFL franchise that he has caught a touchdown for, while Philyaw has thrown touchdowns for four different franchises. Philyaw finished the game with five touchdown passes, including two to WR Otis Amey and one each to McCullough, WR Robert Redd and FB/LB Marlion Jackson.

SET THE RECORD STRAIGHT

With the Inaugural Game complete, the Gladiators history books have now been started. Here is a look at some of the "firsts" in Gladiators history.

First TD Pass: Raymond Philyaw to Andy McCullough (3/3/08 vs. NY) First TD Rush: Marlion Jackson (3/3/08 vs. NY)

First Play from Scrimmage: Raymond Philvaw pass to Andy McCullough for a 37-yard touchdown (3/3/08 vs. NY)

First Interception: Sakeen Wright (3/3/08 vs. NY)

First Fumble Recovery: Bryant Shaw (3/3/08 vs. NY)

First Interception Returned for a Touchdown: Robert Redd (3/3/08 vs. NY)

First 300-yard passing game: Raymond Philyaw (4/5/08 at DAL)

ROAD WARRIORS

In their inaugural season, the Gladiators travelled the country from coast to coast. Over the course of the season, the team will covered over 8,000 miles. With the exception of their game at Columbus on March 15 (142 miles), the next closest destination was 431 miles away in Philadelphia on June 14. The rest of the grueling road schedule included the March 21 contest at New Orleans (1,052 miles), April 5 at Dallas (1,183 miles), May 17 at Colorado (1,332 miles), and May 23 at Tampa Bay (1,096 miles). The longest trip of the year was when the Gladiators travel 2.347 miles to Los Angeles to take on the Avengers on April 19. With the following game 462 miles away at New York on April 26, the Gladiators will have traveled over 2,800 miles in one week, which was their longest back-toback stretch of the season.

WE'RE GOING STREAKING

In 2008, the Cleveland Gladiators closed out the regular season with some streaks in tact - ones that will look to be continued in the 2009 regular season. Below are a list of the streaks from 2008:

Event	Streak	Player
At least two TD receptions	7 games	Otis Amey
	1	Randy Hymes
Attempts w/o an INT	238 Att.	Raymond Philyaw
At least 10 yards rushing	9 games	Marlion Jackson

CROWDED

The Cleveland Gladiators received unbelievable support from the great fans of the city of Cleveland. In their inaugural season of Arena Football League action, the Gladiators drew some impressive crowds at Quicken Loans Arena. Here is a look at the Gladiators attendance and the league average from that week:

WEEK #	Орр.	Gladiators Att.	League Avg.
Week 1	New York	17,391	13,978
Week 2	Utah	14,765	12,798
Week 3	at Columbus	15,946	12,983
Week 4	at New Orleans	13,027	13,048
Week 5	BYE WEEK		12,130
Week 6	at Dallas	11,497	12,285
Week 7	Colorado	15,079	12,325
Week 8	at Los Angeles	13,863	14,079
Week 9	at New York	9,991	12,070
Week 10	Philadelphia	13,721	13,071
Week 11	Orlando	13,808	12,9 94
Week 12	at Colorado	11,214	11,855
Week 13	at Tampa Bay	15,976	13,808
Week 14	Dallas	11,717	12,351
Week 15	Chicago	11,377	12,455
Week 16	at Philadelphia	16,637	12,867
Week 17	Columbus	14,397	14,406
	Quicken I	Loans Arena Game	es

icken Loans Arena Game

SCORING MACHINE

After suffering three straight losses following their 3-0 start, the Gladiators offense seemed to be on a mission to make sure they would come home from Los Angeles victorious on April 19, en route to an 83-point outburst against the Avengers. The onslaught included 12 touchdowns, nine coming from the arm of QB Raymond Philvaw. The 83 ranked as the second-most in franchise history for a single-game, as the New Jersey Red Dogs posted 91 on June 20, 1997 against the Texas Terror. Here is a look at franchise history for most points scored in regular season games:

Points	Opponent	Date	Result
91	Texas	June 20, 1997	W, 91-62
83	at Los Angeles	April 19, 2008	W, 83-69
76	New York	May 18, 2002	W, 76-69 OT
76	at New York	July 6, 2002	W, 76-50
75	San Jose	March 28, 2005	L, 75-81
70	Grand Rapids	June 8, 2002	W, 70-42

DEFENSE EQUALS SIX

With Arena Football being such an offensive-based scoring game, a defensive stop can turn the tide of a game or even put a game out of reach. Defensive touchdowns are another way teams can slow down their opponents. Below are the defensive touchdowns scored by the Gladiators this season:

6.7.08 vs. CHI - Brandon Hefflin INT 45-yd TD return 3.9.08 vs. UTA - Sakeen Wright INT 7-yd TD return 3.3.08 vs. NYD - Robert Redd INT 50-yd TD return



NO SOPHOMORE SLUMP



With a knack for getting off of blocks and into opponents backfields, Karon Riley was one of three players the Gladiators chose to keep in their move from Las Vegas to Cleveland. The second-year linebacker from Minnesota, and former fourth round draft pick of the Chicago Bears, is now having a standout season for the team and his skills were on adjuster Weak 13 seatest actigate Tampa Bay. Diley fields

full display in the Gladiators Week 13 contest against Tampa Bay. Riley finished the game with a career-high four tackles, including one for a loss. Closing out the regular season, Riley totaled 42.5 tackles, 8.0 tackles for loss, and 5.5 sacks on the year, leaving him second on the team behind Joe Minucci in both TFLs and sacks. Last season in Las Vegas, Riley finished the year with 22 tackles, two sacks and two TFLs. While he has already tripled his number of tackles for loss, Riley is also on pace to double the total number of tackles he put up in his rookie year with the Gladiators. In addition, Riley caught his first touchdown pass this season in the finale over the Destroyers.

TOTAL TEAM EFFORT

While numerous individual efforts highlighted the Gladiators Week 11 win over the Orlando Predators, a closer look at the numbers shows that it was a complete team effort that guided the team to victory. For starters, the Gladiators were flawless in protecting the ball, and their quarterback. It was the first time this season that the Gladiators did not



give up a sack or turn the ball over in the same game. The last they did not allow a sack in a game was April 11 versus Colorado, and they had zero turnovers at Columbus on March 15, but they had yet to accomplish both feats in the same game. Another major factor was scoring in the middle of the game. Prior to Week 11, the Gladiators had been outscored in the second and third quarters this season by a combined 290-243, including 170-112 in the second quarter alone. This was not the case against Orlando, as the Gladiators offense outscored the Predators 41-16 in those periods. It was also the first time this year that the Gladiators scored a touchdown on every offensive possession.

IMMEDIATE IMPACT

While numerous individual efforts highlighted the Gladiators Week 11 win over the Orlando Predators, a closer look at the numbers shows that it was a complete team effort that guided the team to victory. For starters, the Gladiators were flawless in protecting the ball, and their quarterback. It was the first time this season that the Gladiators did not give up a sack or turn the ball over in the same game. The last they did not allow a sack in a game was April 11 versus Colorado, and they had zero turnovers at Columbus on March 15, but they had yet to accomplish both feats in the same game. Another major factor was scoring in the middle of the game. Prior to Week 11, the Gladiators had been outscored in the second and third quarters this season by a combined 290-243, including 170-112 in the second quarter alone. This was not the case against Orlando, as the Gladiators offense outscored the Predators 41-16 in those periods. It was also the first time this year that the Gladiators scored a touchdown on every offensive possession.

REWARDED

Each week, the Arena Football League rewards individual performances with the Offensive Player of the Week, ADT Defensvie Player of the Week and Ironman of the Week awards. These awards are based on individual statistics. DB Brandon Hefflin took home Defensive Player of the Week honors for his Wild Card Round performance on the defensive side of the ball, recording two intercpetions and a key fumble recovery in the fourth guarter, leading to the Gladiators game-winning touchdown. Gladiators WR Otis Amey was named AFL Offensive Player of the Week for his Week 8 performance versus the Los Angeles Avengers. In that game, Amey set record-highs with 15 catches and 208 yards receiving. On top of that, he tied his career-best with six touchdowns - a record he set just a week earlier versus Colorado. Gladiators WR/DB Robert Redd put on quite a performance in the team's victory over Utah on March 9. The third-year man out of Bowling Green led all Gladiators receivers with 105 yards and three touchdowns on seven catches, including an impressive 34 yard touchdown reception. Redd also made 3.5 tackles on defense and made a momentum-swinging fumble recovery in the second quarter, making him the clear choice as the Gladiators Ironman of the Game. To add to his resume, Redd was named Ironman of the Week by the Arena Football League office. In the Divisional Round of the playoffs, FB/LB Joshua Rue was named Ironman of the Week for the Gladiators 73-70 win over the Force.

ON TOP OF HIS GAME

With his seven catch, 109 yard and four touchdown performance on May 2 against the Philadelphia Soul, Gladiators Otis Amey completed one of the best four game stretches in the franchise history. In the Gladiators four games between April 11 and May 2, Amey hauled in 35 receptions, 473 yards and 17 touchdowns. This includes back-to-back six touchdown games against Colorado and Los Angeles in Weeks 7 and 8. Perhaps even more impressive about those numbers is the fact that Amey had only four catches for 38 yards and one score at New York on April 26. Former Gladiators receiver and current Dallas Desperado Marcus Nash is the last Gladiator to put together such an impressive run. In 2005, Nash was unstoppable, going for 60 catches, 648 yards and 20 touchdowns in a four game stretch from March 12 through April 3. After tying Nash with his four touchdown grabs on June 14 at Philadelphia, Amey passed him with two more touchdown receptions in the regular season finale against Columbus on June 21.

RETURN TO GLORY

While the Gladiators put together a strong all-around team performance in their win over Chicago on June 7, it was two return touchdowns that marked the turning point of the game. The first came near the end of the first quarter, when WR Otis Amey returned a missed Paul Edinger field goal attempt and outran the entire Rush team down the sideline for a 50-yard touchdown. Not only was it the first missed field goal return touchdown in Amey's career, but it was also the first in the 12-year history of the franchise. On their very next offensive possession Chicago took seven plays to drive to the Gladiators 11-yardline, but had their scoring hopes dashed when DB Brandon Hefflin stepped in front of a Russ Michna pass and returned it 45 yards for a score. For Hefflin, it was the second interception he's taken all the way back in his career, but first since his rookie year in 2005. It marked the third time this season that a Gladiators defender has taken an interception back for a touchdown (Robert Redd and Sakeen Wright), and in both of those previous contests the Gladiators won as well.



CLIMBING THE LADDER

With his six catches in Week 15, WR Otis Amey joined WR Robert Redd as the first teammate duo to catch 100 passes in the same year in franchise history. In just their first season with the Gladiators, both men already rank in the top ten in career receiving yards in Gladiators history too. While Amey has surpassed the numbers he put up in his rookie campaign with Austin last year (88 receptions, 1,036 yards), Redd has bested the number of receptions (106) and yards (1,021) from his previous two years in the league combined. Here is a look at the projected yards for each player this season.

Player	Year	Rec.	Yards	Team
Marcus Nash	2004	154	1,771	Las Vegas Gladiators
Marcus Nash	2005	131	1,769	Las Vegas Gladiators
Mike Horacek	2003	126	1,568	Las Vegas Gladiators
Robert Redd	2008	129	1,523	Cleveland Gladiators
Otis Amey	2008	112	1,516	Cleveland Gladiators
Larry Willis	1998	81	1,426	New Jersey Red Dogs
Marcus Nash	2006	123	1,317	Las Vegas Gladiators
Larry Willis	1997	93	1,366	New Jersey Red Dogs
Alvin Ashley	1999	109	1,352	New Jersey Red Dogs
Mike Horacek	2002	118	1,281	New Jersey Gladiators

A LEG UP

The Gladiators boast one of the top offenses in the league, finishing up the regular season scoring 56.3 points per game. While most of the accolades have gone to QB Raymond Philyaw, FB Marlion Jackson, and WR "Otis" Amey, it seems that kicker Jason Ball's 147 points have gone unnoticed. Ball ranked third on the Gladiators with his point total, and third in the league in scoring for kickers. Ball also surpassed his career high for points in a season (141) that he set last year with Colorado. In addition, his 16 field goals were good for second-most in the AFL behind San Jose's A.J. Haglund. Ball made 99 extra points this year, breaking the franchise record of 92, set by Steve Videtich in 2003.

Scoring	Team	n G	PATs	2PAT	FGs	4FG	Pts
A.J. Haglund	SJS	16	116-124	0-0	21-25	0-0	179
Brian Gowins	GRA	15	119-126	0-0	10-17	0-0	149
Jason Ball	CLE	16	99-118	0-0	16-21	0-0	147
Seth Marler	TAM	15	112-125	0-0	11-19	0-0	145
Connor Hughes	PHI	16	123-136	0-0	5-14	0-0	138

LAST LINE OF DEFENSE

Gladiators DB Brandon Hefflin proved to be one of the top at his position this seaons. The University of Toledo Rocket totaled 110.0 tackles, ranking him near the top of that statistical category. Here's a look at the rest of the group:

Player	Team	Tot.
Lin-J Shell	NVD	118.5
Rashad Floyd	COL	117.5
Eddie Canonico	LAA/UTA	115.5
Omarr Smith	SJS	114.0
Traco Rachal	TAM	110.5
Brandon Hefflin	CLE	110.0

JACK OF ALL TRADES

Already known as one of the Gladiators top Ironmen, WR/DB Robert Redd proved there's even more to his game in the Gladiators win over Orlando on May 9. While Redd caught nine passes for 126 yards and three touchdowns in being named Offensive Player of the Game, he also threw a six-yard touchdown pass to QB Raymond Philyaw in the Week 11 contest. It was the second touchdown pass Redd has thrown in his three years in the league, and first since 2004 while with Colorado. Redd hit another career milestone in the May 9 win, going over 1,000 receiving yards in a season for the first time in his career. Prior to this season, Redd had recorded 1,021 yards receiving in his other two years combined. In addition to his outstanding offensive numbers, Redd has amassed 417 kick return yards, 14.0 tackles, an interception (which he returned 50 yards for a touchdown in Week 1 against New York), and leads the team with five fumble recoveries. Two of those recoveries came via net recoveries on kickoffs, which means Redd has now scored four different ways for the Gladiators this season.

RUNNING DOWN HISTORY

In Marlion Jackson's previous four years in the league, he totaled 391 rushing yards, with a single-season high of 192 in 2005. This year, Jackson has become only the 10th player in AFL history to reach the 300-yard mark in a season. The last player to accomplish this feat was Adrian McPherson, who gained 358 yards while splitting time with Grand Rapids and Austin last season. Not only did Jackson have one of the top rushing yardage seasons of all-time, but he also became just the ninth player in league history to run for more than 20 touchdowns in a season following Week 14. Here's a look at where Jackson's season falls amongst the top rushing seasons in AFL history.

TOP 10 SINGLE-SEAONS RUSHING YARDS

1	2005	Grand Rapids Rampage	Michael Bishop	459
2	2007	Nashville Kats	Dan Alexander	426
3	1991	Columbus Thunderbolts	Major Harris	424
4	1996	St Louis Stampede	Bernard Hall	372
5	1997	Albany Firebirds	Chad Dukes	364
	1998	Albany Firebirds	Chad Dukes	364
7	2007	Grand Rapids/Austin	Adrian McPherson	360
8	2008	Cleveland Gladiators	Marlion Jackson	356
9	2004	New Orleans VooDoo	Dan Curran	336
10	1993	Tampa Bay Storm	Andre Bowden	308

TOP 5 SINGLE-SEASON RUSHING TOUCHDOWNS

1 2	2007	Nashville Kats	Dan Alexander	41
2 1	1996	St Louis Stampede	Bernard Hall	26
3 2	2008	Cleveland Gladiators	Marlion Jackson	23
	2008	Tampa Bay Storm	Torrance Marshall	23
5 2	2004	Chicago Rush	Bob McMillen	22



JACKSON FIVE

Apparently leading the AFL in rushing wasn't enough for Gladiators FB Marlion Jackson, as he had perhaps his biggest impact in the team's 83-69 win over Los Angeles through the air. On the Gladiators first two possessions of the game, Jackson caught dump passes from Raymond Philyaw and raced untouched to the end zone for touchdowns. The first score covered 26 yards, while the second went for 39, tying the longest reception of Jackson's career. It marked the third time in his five AFL seasons that Jackson has caught two touchdown passes in a game. The fifth-year man out of



Saginaw Valley did his usual ground damage as well, scoring on three separate one-yard runs. The three rushing touchdowns, a new career-high for Jackson, could have been four, but a questionable holding penalty called back a 45-yard run in the second quarter. The five total touchdowns were a new career-high for Jackson, and it was a first time he has scored more than two touchdowns in a game since 2004 when he was with the Philadelphia Soul.

JACKSON PT. 2

Once the Gladiators franchise knew they were coming to Cleveland at the end of 2007, they had to decide which players they wanted to keep from Las Vegas. One of those was FB Marlion Jackson, who has proven to be one of the most consistent rushers in the AFL over the past four years, averaging over three yards per carry during his career. Entering the playoffs, Jackson is in the midst of the best season of his career. He led the AFL in rushing yards and touchdowns.

Player Marlion Jackson	Team CLE				-	TD 23
Josh White	DAL	16	88	258	2.9	8
Dan Alexander	CHI	16	73	252	3.5	12
Dawan Moss	КС	15	86	242	2.8	10
Matt D'Orazio	PHI	16	54	227	4.2	11

FRANCHISE RECORDS

The fact that the Gladiators put an abrupt ending to Philadelphia's hope at a perfect season had to have been satisfying in itself for Marlion Jackson. Perhaps it was personal for the Gladiators FB, who was let go by the Soul early in his second season with the team in 2005. Jackson rumbled over and around his former team, carrying the ball eleven times for 49 yards and four touchdowns. The eleven carries and four scores were both career highs for Jackson. In the process, Jackson topped the 200yard mark in a season for the first time in his career. His previous high for a season was 192 yards, which he did in



2005 while splitting time with the Soul and the Las Vegas Gladiators. The four rushing touchdowns topped the three Jackson ran for against the Los Angeles Avengers in Week 8 of this year. Through May 2, Jackson had 16 rushing touchdowns, which doubled the eight he had rushed for in his entire career prior to this season.

100-YARD RECEIVING GAMES

Listed are the 100-yard receiving performances by the Gladiators players this sesaon:

0000000		
Yards	Player	Game
108	Robert Redd	6.14 at Philadelphia
125	Otis Amey	6.7 vs. Chicago
132	Otis Amey	5.31 vs. Dallas
127	Robert Redd	5.31 vs. Dallas
106	Otis Amey	5.23 at Tampa Bay
131	Otis Amey	5.17 at Colorado
126	Robert Redd	5.9 vs. Orlando
109	Robert Redd	5.2 vs. Philadelphia
107	Otis Amey	5.2 vs. Philadelphia
101	Robert Redd	4.26 at New York
208	Otis Amey	4.19 at Los Angeles
123	Otis Amey	4.11 vs. Colorado
100	Robert Redd	4.11 vs. Colorado
125	Robert Redd	4.5 at Dallas
117	Willis Marshall	4.5 at Dallas
131	Robert Redd	3.21 at New Orleans
105	Robert Redd	3.9 vs. Utah
101	Otis Amey	3.3 vs. New York

25-YARD RUSHING GAMES

Listed are the 25-yard rushing performances by the Gladiators players this sesaon:

Yards	Player	Game
29	Joshua Rue	6.7 vs. Chicago
29	Marlion Jackson	6.7 vs. Chicago
49	Marlion Jackson	5.2 vs. Philadelphia
42	Marlion Jackson	3.15 at Columbus
62	Marlion Jackson	3.3 vs. New York

WITH A PURPOSE

In the Arena Football League - one of the more impressive stats is the All-Purpose Yard statistics. Combining a single-players total offensive yards in the game counts towards All-Purpose yards. Below are the Gladiators 200+ All-Purpose Yard performances this season:

raia periori		1.
Yards	Player	Game
220	Robert Redd	Wild Card 6.30 vs. Orlando
213	Otis Amey	4.19 at Los Angeles
200	Willis Marshall	4.5 at Dallas
231	Otis Amey	3.15 at Columbus
	-	



TAKE 'EM DOWN

The Gladiators did all they could to select DE Joe Minucci with the first pick in the AFL Dispersal Draft. The return on that investment became more apparent each game, as Minucci led the Gladitors with 6.5 sacks and ranked near the top in the league in that category. Here is a look at the rankings.

2008 AFL Sack Leaders

Player	Team	G	Sacks
Colston Weatherington	DAL	16	10.5
Henry Taylor	NYD	16	9.5
Gabe Nyenhuis	PHI	16	9.5
Aaron McConnell	COL	16.	9.0
Steve Watson	SJS	16	9.0
Joe Minucci	CLE	15	6.5



HIT KINGS

Part of the reason for the Gladiators failures in Vegas was due to a lack of intensity on the defensive side of the ball. That team had only two players with more than 45 tackles, and only one with more than 60 stops. Veteran DB Brandon Hefflin has gotten most of the credit, and rightfully so, with a franchise record 110.0 tackles and sixth in the league. However, it's was the hard-hitting style of two AFL rookies, DBs Alex Teems and Alphonso Hodge, that has helped give the Gladiators secondary a reputation for being one of the best tackling units in the league. Hodge, a former fifth-round draft pick of the Kansas City Chiefs, signed with the Gladiators midway through the season and made an immediate impact, registering 12 tackles and five pass breakups against Los Angeles in his debut on April 17. Despite missing the team's first six games, he finished third on the team with 60 tackles and second in pass breakups with eight. Teems came to the Gladiators after spending last year with the Spokane Shock of the af2, where he led the team with 98 tackles. He has continued his strong play this season, currently ranking second on the Gladiators with 82.5 tackles. Teems also recorded the first interception of his AFL career in Week 14 versus Dallas.

STILL STANDING

The grind of a 16-week AFL schedule takes a toll on the players coaches and staff. Of the 16 regular season games this year, a handful of Gladiators players started in every game. Below is a list of the players who started in every game during the regular season:

QB Raymond Philyaw (also started 3 postseason) WR Robert Redd (also started 3 postseason) WR Otis Amey (also started 3 postseason) FB Marlion Jackson (also started 3 postseason) MLB Karon Riley (also started 3 postseason) JLB Sakeen Wright DB Brandon Hefflin (also started 3 postseason)

RUE-D AWAKENING

In preparation for their Week 15 game against the Gladiators, it can be assured that the Rush were prepared for a heavy dose of league-leading rusher Marlion Jackson. While Jackson did have a solid night against Chicago (29 yards on 12 carries), it was second-year FB/LB Josh Rue that provided a spark for the Gladiators in their victory. Rue, who was on injured reserve for the first six games of the season, broke through the line of scrimmage and plowed through the second line of defenders on a 28-yard run on his first carry of the game. He would add another yard to finish with a career-high 29 yards on three carries. The 28-yard run also bested his previous long run of 16 yards that he had in his rookie season last year with Las Vegas. Along with Jackson and LB Karon Riley, Rue was one of only three players to make the move to Cleveland from Las Vegas with the team. In addition to his increasing offensive role, Rue has also registered 9.5 tackles this season, mainly on special teams.

RECORDS ARE MADE TO BE BROKEN

This season the Gladiators have put up some outstanding individual and team numbers. Here is a look at the records from this season that the Gladiators were chasing - and in some cases, set new franchise marks:

Record	Stats	Year	Player	2008 Player	Stats	Status
Points (team)	868	2004	Las Vegas Gladiators	Cleveland Gladiators	901	Set on June 21 vs. Columbus
Points (individual)	300	2004	Marcus Nash	Otis Amey	302	Set on June 21 vs. Columbus
Total touchdowns	49	2004	Marcus Nash	Otis Amey	50	Set on June 21 vs. Columbus
Extra points	92	2003	Steve Videtich	Jason Ball	99	Set on June 14 at Philadelphia
Field Goals	21	1997	Steve Videtich	Jason Ball	16	3 to tie, 4 to set record
Pass completions	382	2004	Clint Dolezel	Raymond Philyaw	358	24 to tie, 25 to set record
Completion percentage	65.7	2004	Clint Dolezel	Raymond Philyaw	68.2	Set on June 21 vs. Columbus
Receiving Yards	1,771	2004	Marcus Nash	Otis Amey	1,516	256 to tie, 257 to set record
				Robert Redd	1,523	248 to tie, 249 to set record
100-yard receiving games	9	2005	Marcus Nash	Robert Redd	8	1 to tie, 2 to set record
				Otis Amey	8	1 to tie, 2 to set record
Receiving touchdowns	46	2004	Marcus Nash	Otis Amey	48	Set on June 21 vs. Columbus





RAYMOND PHILYAW

5-10, 180, QB Louisiana-Monroe AFL Exp. 8 Hometown: Shreveport, LA

SINGLE-GAME CAREER HIGHS

Rushing Touchdowns: 3 (4/14/04 vs. Grand Rapids)

Passing Attempts: 49 (3x)(4/5/07 at Dallas) Passing Completions: 36 (2x)(5/5/07 at Philadelphia) Passing Touchdowns: 10 (6/23/01 at Grand Rapids) Passing Yards: 411 (2x)*(4/19/08 at Los Angeles) Rushing Yards: 21 (2/16/03 vs. Chicago)

SPREADING THE WEALTH

Raymond Philyaw, now in his ninth year in the AFL, has thrown 464 career touchdown passes. Currently ranked 10th all-time in AFL history, Philyaw has a long resume when it comes to finding receivers in the endzone. He has thrown touchdowns to 49 different receivers in his eight-plus seasons. In 2008, he has thrown touchdowns to Robert Redd, Otis Amey, Andy McCullough, Cornelius Bonner, Marlion Jackson, Joe Minucci, Willis Marshall, Kimani Jones, Sakeen Wright, Karon Riley, Randy Hymes and Ramon Richardson. Below is the list of players that Philyaw has completed touchdowns to in his career:

Alfonzo, DeJuan Alford, Brian Amey, Otis Baron, James Bech, Brett Blackwell, Terrance Bonner, Cornelius Brown, Cyron Brown, Eddie Boone, Aaron Caldwell, Donnie Compton, Garv Cook, Charlie Davis, Terence Douglas, Henry Fleshman, Lindsay Foreman, Shawn Frederick, Charles

Gooch, Ira Hall, Robert Hines, Anthony Hymes, Randy Evan Hlavacek, Evan Hopkins, Greg Jackson, Marlion Johnson, C.J. *Johnson, Van Jones, Jay Jones, Kimani Ladd, Anthony Marshall, Willis McDaniel, Jeremy McCullough, Andy McMillen, Bob Minucci, Joe Molden, Etu

Moore, Cecil Moss, Dawan Moyer, John Myers, Jerel Pauley, Charles Redd, Robert Richardson, Ramon **Riley, Karon** Shaw, Russell Simmons, Sam Ward, Jamaar Williams, Boo Wright, Sakeen

*First Career TD **Current Gladiators**

PHILYAW's CAREER PASSING STATS (Regular Season)													
YEAR	GP	ATT	CMP	YDS	CMP%	Yds/Att.	TD	TD%	INT	INT%	LONG	SACK/LOST	RATING
2000 (ALB)	3	13	6	83	46.2	6.38	2	15.3	0	0.0	33	0/0	104.97
2001 (IND)	13	404	276	3518	68.3	8.71	68	16.8	3	0.7	45	10/52	131.79
2002 (IND)	13	450	266	3167	59.1	7.01	56	12.4	9	2.0	48	10/50	111.92
2003 (IND)	11	317	192	2329	61.0	7.39	44	13.9	3	0.9	45	7/37	114.64
2004 (CHI)	15	389	247	3053	63.5	7.85	52	13.3	4	1.0	49	2/21	116.83
2005 (CHI)	14	480	324	3669	67.5	7.64	67	13.9	13	2.7	45	5/24	113.79
2006 (K.C.)	2	63	43	424	68.3	6.73	7	11.1	1	1.5	40	1/6	108.17
2007 (K.C.)	16	538	371	4338	69.0	8.06	85	15.7	11	2.0	42	7/41	124.12
2008 (CLE)	16	525	358	4287	68.2	8.17	83	15.8	10	1.9	45	18/102	124.50
TOTALS	103	3179	2083	24865	65.5	7.80	464	14.5	54	1.6	49	60/333	118.6

AMONG THE ELITE

Cleveland fans may not realize, but their quarterback is amongst the top quarterbacks all-time in the Arena Football league's 22-year history. He ranks in the top 10 in a number of statistical categories. Here is a look at Philyaw's career numbers and where he ranks:

PASSING YARDS

PASSING ATTEMPTS

PASSING ATTEMPTS				PASSING TARDS				
1	Andy Kelly	6224	1	Clint Dolezel	44559			
2	Clint Dolezel	5693	2	Andy Kelly	42528			
3	Sherdrick Bonner	5435	3	Sherdrick Bonner	42295			
4	Aaron Garcia	5187	4	Aaron Garcia	41376			
5	John Kaleo	4878	5	Mark Grieb	36846			
6	Mark Grieb	4409	6	John Kaleo	35244			
7	John Dutton	3873	7	John Dutton	28183			
8	Todd Hammel	3860	8	Todd Hammel	27247			
9	Shane Stafford	3242	9	Raymond Philyaw	24865			
10	Raymond Philyaw	3179	10	Shane Stafford	24064			
PAS	SSING COMPLET	IONS	PAS	SSING TOUCHDO	WNS			
PA 1	SSING COMPLET Andy Kelly	TIONS 3885	PA 1	SSING TOUCHDC Clint Dolezel	9 31			
					-			
1	Andy Kelly	3885	1	Clint Dolezel	931			
1 2	Andy Kelly Clint Dolezel	3885 3751	1 2	Clint Dolezel Aaron Garcia	931 880			
1 2 3	Andy Kelly Clint Dolezel Sherdrick Bonner	3885 3751 3361	1 2 3.	Clint Dolezel Aaron Garcia Sherdrick Bonner	931 880 855			
1 2 3 4	Andy Kelly Clint Dolezel Sherdrick Bonner Aaron Garcia	3885 3751 3361 3317	1 2 3. 4	Clint Dolezel Aaron Garcia Sherdrick Bonner Andy Kelly	931 880 855 809			
1 2 3 4 5	Andy Kelly Clint Dolezel Sherdrick Bonner Aaron Garcia Mark Grieb	3885 3751 3361 3317 2956	1 2 3. 4 5	Clint Dolezel Aaron Garcia Sherdrick Bonner Andy Kelly Mark Grieb	931 880 855 809 715			
1 2 3 4 5 6	Andy Kelly Clint Dolezel Sherdrick Bonner Aaron Garcia Mark Grieb John Kaleo	3885 3751 3361 3317 2956 2939	1 2 3. 4 5 6	Clint Dolezel Aaron Garcia Sherdrick Bonner Andy Kelly Mark Grieb John Kaleo	931 880 855 809 715 581			
1 2 3 4 5 6 7	Andy Kelly Clint Dolezel Sherdrick Bonner Aaron Garcia Mark Grieb John Kaleo John Dutton	3885 3751 3361 3317 2956 2939 2442	1 2 3. 4 5 6 7	Clint Dolezel Aaron Garcia Sherdrick Bonner Andy Kelly Mark Grieb John Kaleo John Dutton	931 880 855 809 715 581 563			



AMONG THE ELITE

Below are each of Philyaw's touchdown passes from the 2008 regular

season:			•		0
Andy McCullough	37-yd	(3.3 vs. NY)	Otis Amey	21-yd	(5.2 vs. PHI)
Robert Redd	22-yd	(3.3 vs. NY)	Otis Amey	16-yd	(5.2 vs. PHI)
Otis Amev	13-yd	(3.3 vs. NY)	Joe Minucci	5-yd	(5.2 vs. PHI)
Otis Amey	3-yd	(3.3 vs. NY)	Otis Amey	23-yd	(5.2 vs. PHI)
Marlion Jackson	6-yd	(3.3 vs. NY)	Robert Redd	6-yd	(5.9 vs. ORL)
Robert Redd	19-yd		Otis Amey	3-yd	(5.9 vs. ORL)
Cornelius Bonner	5-yd	(3.9 vs. UTA)	Robert Redd	19-yd	(5.9 vs. ORL)
Robert Redd	12-yd	(3.9 vs. UTA)	Otis Amey	14-yd	(5.9 vs. ORL)
Otis Amey	10-yd	(3.9 vs. UTA)	Sakeen Wright	27-yd	(5.9 vs. ORL)
Otis Amey	6-yd	(3.9 vs. UTA)	Robert Redd	27-yd	(5.9 vs. ORL)
Robert Redd	34-yd	(3.9 vs. UTA)	Otis Amey	11-yd	(5.9 vs. ORL)
Otis Amey	20-yd	(3.15 at CLB)	Otis Amey	5-yd	(5.17 at COL)
Otis Amey	24-yd	(3.15 at CLB)	Otis Amey	34-yd	(5.17 at COL)
Otis Amey	6-yd	(3.15 at CLB)	Robert Redd	11-yd	(5.17 at COL)
Robert Redd	8-yd	(3.15 at CLB)	Otis Amey	17-yd	(5.17 at COL)
Robert Redd	17-yd	(3.15 at CLB)	Willis Marshall	8-yd	(5.17 at COL)
Otis Amey	25-yd	(4.5 at DAL)	Otis Amey	23-yd	(5.17 at COL)
Robert Redd	5-yd	(4.5 at DAL)	Otis Amey	8-yd	(5.23 at TAM)
Otis Amey	11-yd	(4.5 at DAL)	Otis Amey	14-yd	` '
Joe Minucci	2-yd	(4.5 at DAL)	Willis Marshall	8-yd	(5.23 at TAM)
Ramon Richardson	3-yd	(4.5 at DAL)	Otis Amey	12-yd	(5.31 vs. DAL)
Otis Amey	13-yd	(4.11 vs. COL)	Otis Amey	20-yd	(5.31 vs. DAL)
Otis Amey	13-yd	(4.11 vs. COL)	Otis Amey	7-yd	(5.31 vs. DAL)
Otis Amey	6-yd	(4.11 vs. COL)	Otis Amey	12-yd	(5.31 vs. DAL)
Otis Amey	8-yd	(4.11 vs. COL)	Otis Amey	45-yd	(6.7 vs. CHI)
Otis Amey	9-yd	(4.11 vs. COL)	Joe Minucci	9-yd	(6.7 vs. CHI)
Robert Redd	11-yd	(4.11 vs. COL)	Otis Amey	34-yd	(6.7 vs. CHI)
Otis Amey	3-yd	(4.11 vs. COL)	Otis Amey	13-yd	(6.7 vs. CHI)
Marlion Jackson Marlion Jackson	26-yd	(4.19 at LA)	Robert Redd Robert Redd	28-yd	(6.7 vs. CHI)
Otis Amey	39-yd	(4.19 at LA) (4.19 at LA)	Otis Amey	22-yd	(6.14 at PHI) (6.14 at PHI)
Otis Amey	9-yd 13-yd	(4.19 at LA) (4.19 at LA)	Otis Amey Otis Amey	17-yd 9-yd	(6.14 at PHI)
Otis Amey	4-yd	(4.19 at LA)	Otis Amey	9-yu 8-yd	(6.14 at PHI)
Otis Amey	4-yu 30-yd	(4.19 at LA)	Marlion Jackson	22-yd	(6.14 at PHI)
Willis Marshall	22-yd	(4.19 at LA)	Otis Amey	9-yd	(6.14 at PHI)
Otis Amey	9-yd	(4.19 at LA)	Randy Hymes	13-yd	(6.21 vs. CLB)
Otis Amey	8-yd	(4.19 at LA)	Randy Hymes	43-yd	(6.21 vs. CLB)
Otis Amey	7-yd	(4.26 at NYD)	Karon Riley	6-yd	(6.21 vs. CLB)
Robert Redd	35-yd	(4.26 at NYD)	Randy Hymes	16-yd	(6.21 vs. CLB)
Robert Redd	29-yd	(4.26 at NYD)	Otis Amey	42-yd	(6.21 vs. CLB)
Kimani Jones	4-yd	(4.26 at NYD)	Otis Amey	26-yd	(6.21 vs. CLB)
Otis Amey	12-yd	(5.2 vs. PHI)	3	<u> </u>	. ,

TOUCHDOWN NOTES

Touchdowns of 20 yards or more:	27	
Touchdowns of 19 yards or less:	56	
Most Consecutive to one Player:	5 (2x) *Otis Amey
Most Touchdowns to one Player:	48	Otis Amey
Most Touchdowns versus one team:	9	Los Angeles (4.19)
*Fewest Touchdowns versus one team:	0	New Orleans (3.21)

EVERYBODY LOVES RAYMOND

Raymond Philyaw was the artist behind the Gladiators offensive masterpiece in Los Angeles in Week 8, combining timely decision making with perfect touch passes in finishing the game 30-of-39 for 411 yards and nine touchdowns. The 411 yards tied for his career-high, and marks the fourth time in his nine-year career that he has gone over 400 yards in a game. Philyaw has thrown for 1,048 yards the past three weeks, good for a 349.3 yards per game average. It marks the first time his career that he has thrown for 300-plus yards in three consecutive games. The nine touchdown passes also left him just one short of his careerhigh in that category, while tying him for the highest individual single-game total in the league this year. Philyaw threw four touchdowns in both the first and fourth quarters, with his other coming in the second.

ALL CAUGHT UP

While Raymond Philyaw has spent his entire career throwing touchdown passes to 47 players with four different franchises, having never caught a touchdown pass himself in 96 games. That all changed in Week 11, when Philyaw caught his first career touchdown on a six-yard pass from WR Robert Redd in the Gladiators victory over Orlando. Fullback Marlion Jackson lined up as quarterback in the shotgun and tossed the ball to a reversing Redd, who hit Philyaw in the back left corner of the end zone for the score. It was the third catch of Philyaw's career, and coincidentally each one has been for six yards. In each of those three games, Philyaw's team has come out with the win.

Philyaw's Career receptions

Date	Rec	Yds	Opponent	Result
5.9.08	1	6	vs.Orlando	W 62-43
6.8.07	1	6	at Columbus	W 47-34
7.20.08	1	6	at Chicago	W 51-41



2008 Postseason Media Guide POSTSEASON NEWS & NOTES

YARDS 'R' US

Raymond Philyaw got off to a slow start in the Wild Card Round of the 2008 playoffs - a cold start that heated up fast. With eight minutes left in the third quarter, Philyaw had already thrown for over 300 yards and climbing. He finished the game with a grand total of 436 passing yards on 29-of-48 attempts and eight touchdowns. His 436 yards are the second-most in AFL Postseason history, second only to former New Jersey Red Dogs quarterback Rickey Foggie. Foggie tossed 446 yards at Albany on August 8, 1998. With that being said, Philyaw's fine performance ranks second all-time in franchise history behind Foggie. Unfortuantely for Raymond, Foggie playing for the Red Dogs set a majority of the "Gladiators" franchise records while playing with the Red Dogs.

POSTSEASON SUCCESS

With their win over the Orlando Predators in the Wild Card game on June 30, the Gladiators won the first Wild Card game in franchise history. Previously, the Gladiators had played in one Wild Card game in 2003 when the franchise was in Las Vegas. They lost that game to the Arizona Rattlers 69-26. Here is a look at the All-Time Playoff Results (3-5) in franchise history:

2008

Conference Championship -- Cleveland 35, PHILADELPHIA 70 Wild Card -- CLEVELAND 69, Orlando 66 Quarterfinals - Cleveland 73, GEORGIA 70

2003

Wild Card -- Las Vegas 26, ARIZONA 69

2002

Quarterfinals -- NEW JERSEY 46, Orlando 49

1998

Quarterfinals -- New Jersey 66, ALBANY 59 Semifinals -- New Jersey 23, TAMPA BAY 49

1997

Quarterfinals -- New Jersey 37, ORLANDO 45

*Home team in CAPS

HIGH SCORING AFFAIR

A week removed from a 69-point output versus the Orlando Predators in the Wild Card round, the Gladiators posted 73 points on the Georgia Force, advancing them to the National Conference Championship game versus Philadelphia Soul. The Gladiators set a record with the 69 points and broke it a week later. In their eight total postseason games, the Gladiators have scored over 60 points in three, winning each of them.

ACCORDING TO JIM

Gladiators Owner Jim Ferraro named Mike Wilpolt head coach on September 9, 2007, just one month before he moved the franchise to Cleveland. Wilpolt guided the Gladiators to a 9-7 regular season record and earned a wild card berth in the AFL playoffs in just their first season. Two wins later, the Gladiators find themselves playing for the National Conference Championship and the right to represent the National Conference in Virgin Mobile ArenaBowl XXII New Orleans. Led by Raymond Philyaw, the Gladiators became the fourth team in AFL history to advance to an AFL conference championship game/semifinal after posting the League's worst record the year before. Of the four, Cleveland would become the third team to advance to the ArenaBowl with a win. No team in AFL history has won an ArenaBowl after posting the League's worst record the year before.

REDD-Y OR NOT

Robert Redd had a playoff game to remember on June 30 versus Orlando. The Bowling Green State University product caught 14 passes for 204 yards and four touchdowns. His 14 catches tied for second all-time in franchise postseason history, while his 204 yards and four touchdowns each set franchise postseason records. He shattered the previous record for receiving yards in a game by 27 (previously 177 by Larry Willis in 1998). His four touchdowns receiving also set a franchise postseason mark, topping Willis' three scores on August 8, 1998.

RETURN TO SENDER

With his 34 kickoff return yards in the 73-70 win over the Georgia Force, WR/ LB Willis Marshall moved into fifth place all time in AFL postseason history with 646 return yards. Marshall has some work to do to move into fourth place, as former Detroit and Nashville return-man Ron Carpenter finished his career with 828 yards.





2008 GLADIATORS PLAYERS



2008 Cleveland Gladiators Postseason Media Guide

2 - Robert Redd - WR/DB

5-10 • 195 • Bowling Green State University • 3 yrs. exp.



2008 Review:

In his first season with the Gladiators, appeared in 19 games (16 regular season, three postseason) - all starts. Became the favorite target of Raymond Philyaw, catching a team-high 129 passes. Led the Gladiators receiving corps with 1,523 yards and tallied 16 touchdown receptions. Became the first of two Gladiators player to reach the 1,000-yards receiving plateau (Otis Amey). Despite seeing limited action at the defensive back position, intercepted a pass in the season opener versus New York, returning it 50 yards for a touchdown. Saw arguably his best game as a pro in the Wild Card round of the playoffs, leading all players with 14 catches, 204 yards receiving and caught four touchdowns in the win over Orlando. His 204 yards receiving set a franchise record for receiving yards in a postseason game. Finished the postseason with 399 receiving yards and nine touchdowns, leading the Gladiators in both categories.

Season Highlights:

3.3 vs. New York: Started at WR...had an outstanding overall game, finishing second on the team with six catches for 78 yards and a touchdown, returning two kicks for 48 yards, and returning an interception 50 yards for a touchdown...his 176 all-purpose yards (78 receiving, 48 kick-returns, and 50 interception returns) were good for second on the team...3.9 vs. Utah: Started at WR and DB...put on another impressive all-around performance, leading all Gladiators receivers with 105 yards and three touchdowns on seven receptions, as well as making 3.5 tackles and recovering a fumble on defense to garner Ironman Player of the Game honors...named Ironman of the Week by the Arena Football League office...3.15 at Columbus: Started at WR...led the Gladiators in receptions with seven, racking up 74 yards receiving and two touchdowns...saw action as a kick returner, taking three returns for 62 yards...finished the game with 136 all-purpose yards...3.21 at New Orleans: Started at WR... led all receivers with 13 catches and 131 yards...did not record a touchdown for the first time this season...added two kickoffs for 23 yards...4.5 at Dallas: Started at WR... led all receivers with 10 catches for 125 yards and one touchdown...4.11 vs. Colorado: Started at WR...finished the game with 136 all-purpose yards...caught nine passes for 100 yards and one score on offense...returned two kicks for 38 yards, including a long of 25...4.19 at Los Angeles: Started at WR...finished second on the team with eight catches for 77 yards, and returned three kicks for 34 yards to give him 111 all-purpose yards on the night... also made two tackles and recovered two fumbles on defense...4.26 at New York: Started at WR...led the team with eight receptions for 101 yards and two scores, as well as returning three kicks for 49 yards to finish second on the team with 150 all-purpose yards...5.2 vs. Philadelphia: Started at WR...led the Gladiators 109 receiving yards on nine catches...also finished with 1.5 tackles and scored a touchdown on a net recovery...5.9 vs. Orlando: Started at WR...hauled in 9 receptions, led all players with 126 receiving yards, and caught three touchdown passes, as well as throwing the second touchdown pass of his career, on his way to being named Offensive Player of the Game...also became the first Gladiator receiver to go over 1,000 yards on the year, marking the first time Redd has topped the century mark for receiving yards in a season...5.17 at Colorado: Started at WR...totaled nine catches for 68 yards and a touchdown in the win...came up with a big tackle on a kickoff return by Colorado...5.23 at Tampa Bay: Started at WR... recorded eight catches for 67 catches...recorded a net recovery (fumble) in the first quarter, giving the Gladiators a 19-14 lead...his eight catches put him over the 100-catch mark - his most in a single-season...5.31 vs. Dallas: Started at WR...led the team with 10 receptions, good for 127 yards...marked the eighth straight game he has caught at least seven passes...registered 1.5 tackles as well...6.7 vs. Chicago: Started at WR...totaled 110 all-purpose yards (64 receiving, two rushing, 44 kick return yards) including one receiving and one rushing touchdown...also made 1.5 tackles on the night...6.14 at Philadelphia: Started at WR...hauled in seven receptions for 108 yards and one touchdown...also returned three kicks for 32 yards...6.21 vs. Columbus: Started at WR...led the team with six receptions, good for 68 yards...also returned one kick for 21 yards.

PLAYOFFS: 6.30 vs. Orlando: Started at WR...had his best game as a pro, leading all players with 14 receptions for 204 yards and four touchdowns in the Gladiators win, sharing Offensive Player of the Game honors with QB Raymond Philyaw...also returned one kick for 16 yards...set franchise playoff records for receiving yards and touchdowns in a game...7.7 at Georgia: Started at WR...caught five passes for 43 yards and three touchdowns in the win...added two kickoff returns for 10 yards...7.12 at Philadelphia: Started at WR...caught a game-high 11 passes for 152 yards and two touchdowns in the loss...added three kickoff returns for 80 yards, finishing the game with 232 all-purpose yards.

Offe	nse	Defe	ense	Special Teams		
REG SEASON Receptions: 129 Yards: 1,523 TD: 23	POSTSEASON Receptions: 30 Yards: 399 TD: 9	REG SEASON Tackles: 14.0 Solo: 10 Assists: 8	POSTSEASON Tackles: 3.0 Solo: 2 Assists: 1	REG SEASON Kick Ret: 28 Yards: 417 Avg: 14.9	POSTSEASON Kick Ret: 6 Yards: 106 Avg: 17.7	
Rushes: 1 Yards: -2 TD: 0	Rushes: 0 Yards: 0 TD: 0	Sacks: 0 TFL: 0 INT's: 1-50 PBU: 0 FF: 0 FR: 2 TD: 1	Sacks: 0 TFL: 0 INT's: 0 PBU: 0 FF: 0 FR: 0 TD: 0	TD: 0	TD: 0	



3 - Alex Teems - DB

5-11 • 195 • Washington State • 1 yr. exp.



2008 Review:

In his rookie season in Arena Football, appeared in 17 games (14 regular season, three postseason) - all starts. Was listed inactive in Week 2 versus Utah and Week 8 at Los Angeles. Finished second on the team with 82.5 tackles during the regular season and 15.5 during the postseason. Notched his first career interception in Week 14 versus Dallas, returning it 25 yards. Forced three fumbles and recovered two in his rookie campaign.

Season Highlights:

3.3 vs. New York: Started at DB...recorded two total tackles on the game (one solo, two assists) in his AFL debut... **3.9 vs. Utah:** Listed as Inactive...**3.15 at Columbus:** Started at DB...led the Gladiators with 6.0 tackles (five solo, two

assists)...forced a fumble in the fourth quarter that led to a Gladiators touchdown, giving Cleveland a 59-51 lead with 43 seconds left in the game...**3.21 at New Orleans:** Started at DB...recorded 3.0 tackles (all solo) in the loss...added a fumble recovery...**4.5 at Dallas:** Saw action at DB, recording 1.5 total tackles...**4.11 vs. Colorado:** Started at DB...finished second on the team with 8.5 tackles (eight solo), and broke up two passes...**4.19 at Los Angeles:** Listed as Inactive...**4.26 at New York:** Started at DB...led the team in tackles for the second time this season with nine (seven solo, four assisted), as well as breaking up one pass...**5.2 vs. Philadelphia:** Started at DB...finished second on the team with six total tackles (four solo, four assisted)...**5.9 vs. Orlando:** Started at DB...totaled three tackles in the win over the Predators...**5.17 at Colorado:** Started at DB...finished second on the team with 8.0 tackles in the win...**5.23 at Tampa Bay:** Started at DB...totaled 6.0 tackles in the loss...forced one fumble late in the fourth quarter, that Tampa Bay recovered...**5.31 vs. Dallas:** Started at DB...tallied 5.5 tackles and also recorded the first interception of his AFL career...**6.7 vs. Chicago:** Started at DB...recorded seven tackles, including a season-high six assisted stops...also broke up one pass...**6.14 at Philadelphia:** Started at DB...led the team and tied his career-high with nine total tackles (eight solo, 2 assisted), as well as forcing and recovering a fumble...**6.21 vs. Columbus:** Started at DB...tied for the team lead with seven tackles (six solo).

PLAYOFFS: 6.30 vs. Orlando: Started at DB...recorded five tackles, and broke up one pass in the win...**7.7 at Georgia:** Started at DB...led the team with 7.5 tackles while contributing one forced fumble and one fumble recovery for 11 yards...**7.12 at Philadelphia:** Started at DB...finished with 3.0 tackles in the loss.

Offense		Defe	ense	Special Teams		
REG SEASON Receptions: N/A Yards: N/A TD: N/A	POSTSEASON Receptions: N/A Yards: N/A TD: N/A	REG SEASON Tackles: 82.5 Solo: 66 Assists: 33 Sacks: 0	POSTSEASON Tackles: 3.0 Solo: 2 Assists: 1 Sacks: 0	REG SEASON Kick Ret: N/A Yards: N/A Avg: N/A TD: N/A	POSTSEASON Kick Ret: N/A Yards: N/A Avg: N/A TD: N/A	
Rushes: N/A Yards: N/A TD: N/A	Rushes: N/A Yards: N/A TD: N/A	TFL: 0 INT's: 1-25 PBU: 4 FF: 2 FR: 3 TD: 0	TFL: 0 INT's: 0 PBU: 0 FF: 0 FR: 0 TD: 0	12.1971	12.1971	



4 - Willis Marshall - WR/LB

5-10 • 193 • Youngstown State • 8 yrs. exp.



2008 Review:

Began the 2008 season with the Georgia Force, before being released on March 28. Signed with the Gladiators on March 31. Appeared in three games with the Force and 16 games with the Gladiators (14 starts). Saw action mostly at wide receiver, finishing the season with 61 catches for 616 yards and three touchdowns (with the Gladiators) and 63 catches for 635 yards combined between Georgia and Cleveland. Combining rushing totals, finished the season with 17 rushes for 41 yards and five touchdowns (6 rushes for 21 yards and three touchdowns with Cleveland). Served as the Gladiators primary kick-returner, finishing the season with 52 returns for 1,009 yards (33 returns for 670 yards with Cleveland).

Season Highlights:

3.5: Signed with the Georgia Force...3.7 at Tampa Bay: Started at WR...carried the ball three times for -5 yards...did not record a reception... recorded one tackle... 3.15 vs. Los Angeles: Started at JLB...offensively, carried the ball four times for 23 yards and a touchdown...returned five kickoffs for 74 yards...3.22 at Orlando: Saw action on offense...carried the ball four times for two yards and a touchdown...added two receptions for 19 yards and seven kickoffs for 96 yards...3.28: Released by the Georgia Force...3.31: Signed by the Gladiators...4.5 at Dallas: Started at WR... caught eight passes for 117 yards in his Gladiators debut...also returned three kicks for 83 yards, giving him a game-high 200 all-purpose yards...4.11 vs. Colorado: Started at WR...finished second on the team with seven catches for 92 yards...returned two kicks for 19 yards to finish with 109 allpurpose yards, his second 100-plus yard effort in as many games for the Gladiators...4.19 at Los Angeles: Started at WR...caught five passes for 65 yards, including his first touchdown with the Gladiators...returned two kicks for 40 yards to finish the game with 101 all-purpose yards...added one tackle on defense...4.26 at New York: Started at WR...led the team with 158 all-purpose yards, catching five passes for 31 yards and returning five kicks for 125...recorded 1.5 tackles...5.2 vs. Philadelphia: Started at WR...led all players with 193 all-purpose yards, 125 of which came on kick returns, on his way to being named Ironman of the Game...totaled 68 receiving yards on seven catches, as well as making two tackles...his 52 yard fourth guarter return was the longest of his AFL career, and set up the go-ahead score for the Gladiators... 5.9 vs. Orlando: Started at WR...had an outstanding all-around game, making five catches for 49 yards, returning two kicks for 39 yards, and scoring on a seven yard run in the fourth guarter of the Gladiators win...finished second on the team with 95 all-purpose yards...also made one solo tackle...5.17 at Colorado: Started at WR...caught seven passes for 78 yards and one score...the touchdown was the go-ahead points with 4:06 left in the game, giving the Gladiators 43-38 lead...carried the ball one time for four yards... totaled four kickoff returns for 12 yards...5.23 at Tampa Bay: Started at WR...finished with three catches for 22 yards, including an eight-yard score that brought the Gladiators within a touchdown with 1:23 left to play...carried the ball one time for eight yards and a touchdown...split time with Robert Redd on kickoff duties, returning three kicks for 61 yards...added one tackle on special teams...5.31 vs. Dallas: Started at WR...finished the game with 72 all-purpose yards...made three receptions for nine yards, returned four kicks for 62 yards and ran once for a one-yard gain...also registered two tackles and broke up one pass...6.7 vs. Chicago: Listed as Inactive...6.14 at Philadelphia: Appeared in the game...saw action on both sides of the ball, as well as returning three kicks for 85 yards...caught six passes for 76 yards...also ran the ball once for a one-yard score...6.21 vs. Columbus: Started at WR...led the team in all-purpose yards with 96, catching five passes for 44 yards, and returning two kicks for 52 yard, including a 40-yard return in the third guarter.

PLAYOFFS: 6.30 vs. Orlando: Started at WR...had an outstanding overall performance, totaling 99 all-purpose yards (eight rushing, 39 receiving, and 52 on kickoff returns), and scoring two touchdowns (one rushing, one receiving) in the Gladiators win...he also recorded 1.5 tackles, and was named Ironman of the Game...**7.7 at Georgia:** Started at WR...caught five passes for 64 yards and one touchdown in the win...doubled as the Gladiators return-man and totaled two kickoff returns for 34 yards... named Ironman of the Game for his efforts...**7.12 at Philadelphia:** Started at WR and JLB... caught four passes for 55 yards...added three kick returns for 36 yards...recorded 0.5 tackles in the loss.

Offe	nse	Defe	ense	Special Teams		
REG SEASON Receptions: 63 Yards: 635 TD: 3	POSTSEASON Receptions: 13 Yards: 158 TD: 2	REG SEASON Tackles: 10.0 Solo: 8 Assists: 4 Sacks: 0	POSTSEASON Tackles: 2.0 Solo: 1 Assists: 2 Sacks: 0	REG SEASON Kick Ret: 52 Yards: 1,009 Avg: 19.4 TD: 0	POSTSEASON Kick Ret: 9 Yards: 122 Avg: 13.6 TD: 0	
Rushes: 17 Yards: 41 TD: 5	Rushes: 1 Yards: 8 TD: 1	TFL: 0 INT's: 0 PBU: 1 FF: 0 FR: 0 TD: 0	TFL: 0 INT's: 0 PBU: 0 FF: 0 FR: 0 TD: 0	10.0	10.0	



5 - Ron Johnson - WR/DB

6-3 • 222 • Minnesota • 1 yr. exp.



2008 Review:

Began the 2008 season with the Orlando Predators, where he caught 102 passes for 956 yards before being put on waivers. Claimed off waivers by the Gladiators and signed to the active roster on June 6. Appeared in just two regular season games (both starts) with Cleveland. Caught six passes for 43 yards and one touchdown.

Season Highlights:

5.30: Signed with the Gladiators...**6.6:** Signed to active roster...**6.7 vs. Chicago:** Started at WR...caught five passes for 37 yards and a touchdown in his first game with the Gladiators...also made two tackles on special teams...**6.14 at Philadelphia:** Started at WR...caught one pass for six yards in his second game with the Gladiators...**6.21 vs. Columbus:** Listed as inactive.

PLAYOFFS: 6.30 vs. Orlando: Listed as Inactive...7.7 at Georgia: Listed as Inactive...7.12 at Philadelphia: Listed as Inactive.

Offense		Defense		Special Teams	
REG SEASON Receptions: 108 Yards: 999 TD: 11	POSTSEASON Receptions: N/A Yards: N/A TD: N/A	REG SEASON Tackles: 16.5 Solo: 10 Assists: 8 Sacks: 0	POSTSEASON Tackles: 3.0 Solo: 2 Assists: 1 Sacks: 0	REG SEASON Kick Ret: 28 Yards: 417 Avg: 14.9 TD: 0	POSTSEASON Kick Ret: 6 Yards: 106 Avg: 17.7 TD: 0
Rushes: 1 Yards: 1 TD: 1	Rushes: N/A Yards: N/A TD: N/A	TFL: 0 INT's: 1-50 PBU: 0 FF: 0 FR: 2 TD: 1	TFL: 0 INT's: 0 PBU: 0 FF: 0 FR: 0 TD: 0	12.0	10.0



8 - Rohan Davey - QB

6-3 • 245 • LSU • 2 yrs. exp.



2008 Review:

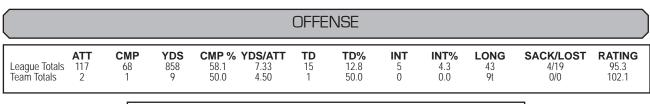
Began the 2008 season with the New York Dragons before being placed on Waivers on March 27. Signed with the Gladiators on April 4. In New York, appeared in four games (two starts), completing 67-of-115 passes for 849 yards and 14 touchdowns. Saw his only action of the season with Cleveland in Week 15 versus Chicago, taking over for Raymond Philyaw in the fourth quarter. He completed 1-of-2 passes for nine yards and a touchdown to WR Ron Johnson.

Season Highlights:

3.3 at Cleveland: Saw action at QB...completed 21-of-30 passes for 249 yards and five touchdowns...added nine yards rushing on one attempt...**3.9 vs. Kansas City:** Started at QB...led the Dragons over the Kansas City Brigade with a

strong performance, throwing for six touchdowns on 22-of-36 passes for 233 yards, as well as gaining 29 yards on the ground on four attempts...**3.16** vs. Philadelphia: Active as the backup quarterback...saw action in the fourth quarter of the game, completing 3-of-5 passes...**3.21 at Arizona:** Started at QB...threw for a season-high 334 yards, completing 21-of-43 passes and three touchdowns...gained seven yards on one rush...**3.27:** Placed on waivers by the Dragons...**4.3:** Signed with the Gladiators...**4.5 at Dallas:** Active as the backup quarterback...did not play...**4.11 vs. Colorado:** Active as the backup quarterback... did not play...**4.19 at Los Angeles:** Active as the backup quarterback... did not play...**4.26 at New York:** Active as the backup quarterback... did not play...**5.2 vs. Philadelphia:** Active as the backup quarterback... did not play...**5.9 vs. Orlando:** Active as the backup quarterback... did not play...**5.17 at Colorado:** Active as the backup quarterback...did not play...**5.31 vs. Dallas:** Active at the backup quarterback...did not play...**5.31 vs. Dallas:** Active at the backup quarterback...did not play...**5.31 vs. Dallas:** Active at the backup quarterback...did not play...**5.31 vs. Dallas:** Active at the backup quarterback...did not play...**6.7 vs. Chicago:** Active as the backup quarterback...made his first appearance of the season with the Gladiators in the fourth quarter...completed one pass for a nine-yard touchdown to WR Ron Johnson...**6.14 at Philadelphia:** Active as the backup quarterback...did not play...**6.21 vs. Columbus:** Active as the backup quarterback...did not play..

PLAYOFFS: 6.30 vs. Orlando: Active as the backup quarterback...did not play...**7.7 at Georgia:** Active as the backup quarterback...did not play...**7.12 at Philadelphia:** Active as the backup quarterback...did not play.



REG SEASON	POSTSEASON
Receptions: 0	Receptions: 0
Yards: 0	Yards: 0
TD: 0	TD: 0
Rushes: 7	Rushes: 0
Yards: 45	Yards: 0
TD: 0	TD: 0



9 - Raymond Philyaw - QB

5-10 • 180 • Louisianna-Monroe • 9 yrs. exp.



2008 Review:

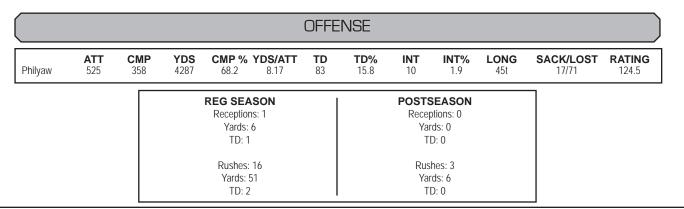
In his first season with the Gladiators, Philyaw started in all 16 regular season games and each of the three playoff games. During the regular season, completed 358-of-525 passes for 4,287 yards and 83 touchdowns. He was intercepted just 10 times. One of the most prolific quarterbacks in AFL history, Philyaw moved into 10th place all-time in the regular season with 3,179 career passing attempts, 9th place all-time in the regular season with 2,083 career passing completions, 9th place all-time in the regular season with 24,865 career passing yards and 9th place all-time in the regular season with 464 career touchdown passes. His 124.5 passer rating in 2008 was second in the league amongst quarterbacks with at least 300 pass attempts. Threw for 411 yards in Week 8 at Los Angeles, tying his career high. Broke that mark in the Wild Card round of the playoffs, throwing for 436 yards in the win over Orlando. His 436 yards were second-most in AFL postseason history, second only to former New Jersey Red Dog QB Ricky Foggie's 446 in 1998. Finished the regular season with 238 straight passing attempts without throwing an interception. In the Week 11 win over the Orlando Predators, Philyaw caught his third career touchdow pass on

the Gladiators opening drive.

Season Highlights:

3.3 vs. New York: Started at QB...completed 18-of-23 passes for 240 yards and five touchdowns to earn Offensive Players of the Game honors...threw a 37 yard touchdown pass to Andy McCullough on the first play from scrimmage in Cleveland Gladiators history...3.9 vs. Utah: Started at QB...led the Gladiators offensive attack in defeating the Blaze, throwing for 297 yards on 24-of-38 passing and six touchdowns, as well as gaining 13 yards on the ground on two attempts...named Offensive Player of the Game for the second straight week...3.15 at Columbus: Started at QB...completed 19-of-28 passes for 209 yards and five touchdowns...connected with five different receivers on the night, hitting Robert Redd for two touchdowns and Otis Amey for three touchdowns...carried the ball two times for eight yards, scoring once...his five touchdown passes tied him for 10th place all-time in AFL history for TD passes with Jay Gruden... 3.21 at New Orleans: Started at QB...completed 15-of-29 passes for 146 yards and two interceptions...rushed for a touchdown in the second guarter, cutting the VooDoo lead to 21-7...did not complete a passing touchdown in the loss... left the game in the third quarter with an injured hand and did not return...4.5 at Dallas: Started at QB...completed 25-of-49 passes for a season-high 321 yards and five touchdowns...the 49 attempts tied his career high...also ran for six yards on two carries...4.11 vs. Colorado: Started at QB...completed 70% of his passes (26-of-37) for 316 yards and seven touchdowns, six of those going to WR Otis Amey...was his second 300-yard game of the season, and second in as many weeks...4.19 at Los Angeles: Started at QB...had one of the best games of his nine-year career, completing 30-of-39 passes for 411 yards and nine touchdowns in leading the Gladiators offense to 83 points against the Avengers...the 411 yards tied his career-high for a game, and marked the third week in a row he has gone over 300 yards, the first such streak of his career...4.26 at New York: Started at QB...completed 19-of-34 passes for 179 yards and four touchdowns...also ran the ball once for four yards...5.2 vs. Philadelphia: Started at QB...had one of the most accurate days of his career, completing 25-of-30 passes (83%) for 290 yards and five touchdowns in the victory over also made his third career touchdown catch in the win over the Predators...also ran twice for four yards...5.17 at Colorado: Started at QB...completed 28-of-40 passes for 324 yards and six touchdowns in the win...completed four of the six touchdowns to WR Otis Amey...was not intercepted in the game, marking back-to-back games without throwing an interception...connected with Amey for the game-winning touchdown with 0:28 seconds left in the game...5.23 at Tampa Bay: Started at QB...completed just 21-of-28 passes for 206 yards and three touchdowns...was sacked one time...did not throw in interception for the third straight game...connected with WR/DB Willis Marshall with 1:23 left in the game, bringing the Gladiators within a touchdown...with his 206 yards, cracked the 3,000-yard mark for the sixth time in nine seasons...5.31 vs. Dallas: Started at QB...completed 68.6% of his passes (24-of-35) for 291 yards and four touchdowns...also ran twice for nine yards...6.7 vs. Chicago: Started at QB...was very efficient, completing 14-of-19 passes for 222 yards and five touchdowns...6.14 at Philadelphia: Started at QB...led the Gladiators offense, throwing for 319 yards on 26-of-38 passing and six touchdowns...6.21 vs. Columbus: Started at QB...completed 20-of-27 passes for 269 yards and six touchdowns on his way to being named Offensive Player of the Game.

PLAYOFFS: 6.30 vs. Orlando: Started at QB...had one of the best passing performances in AFL playoff history, throwing for 436 yards and eight touchdowns in the win, earning co-Offensive Player of the Game honors...his 436 yards were the second most in a playoff game in league history, behind only former New Jersey Red Dog QB Ricky Foggie's 446 in 1998...**7.7 at Georgia:** Started at QB...completed 20-of-29 passes for 295 yards and eight touchdowns...was intercepted once in the win...rushed one time for 10 yards...connected with Otis Amey for three touchdowns, finding him six times for 130 yards...**7.12 at Philadelphia:** Started at QB...completed 25-of-49 passing for 303 yards and four touchdowns in the loss...was intercepted twice by Soul DB Eddie Moten.





10 - Otis Amey - WR

5-10 • 192 • Sacramento State • 2 yrs. exp.



2008 Review:

In his first season with the Gladiators, Amey appeared in all 19 games (16 regular season, three postseason) - all starts. Despite finishing second on the team with 112 catches, Amey led the AFL in total touchdowns with 50 (48 receiving, one rushing and one missed field goal return). His 48 receiving touchdowns was second in the league behind Offensive Player of the Year winner - Chris Jackson of Philadelphia. Jackson hauled in 49 touchdowns in 2008. Amey finished second on the team with 1,516 yards and along with teammate Robert Redd, the duo became the third group in franchise history to have two 1,000-yard receivers in the same season. In Week's 7 & 8, Amey recorded back-to-back six-touchdown games at home versus Colorado and on the road at Los Angeles. Amey was rewarded for his efforts in 2008 by being named to the All-Arena Second Team and for his contributions to the Cleveland Community - named to the All Lucas Hero Team and was a finalist for the Al Lucas Hero Award.

Season Highlights:

3.3 vs. New York: Started at WR...recorded seven catches for a team-high 101 yards and two touchdowns...carried the ball four times for a net of zero and one touchdown...led the Gladiators in all-purpose yards with 177 (101 receiving, 58 kick returns, 18 field goal returns)...**3.9 vs. Utah:** Started at WR...caught four passes for 29 yards and two touchdowns, as well as carrying the ball four times for five yards...recorded 94 kickoff return yards on five returns, with a long of 37 yards...3.15 at Columbus: Started at WR...named Offensive Player of the Game after recording a game-high 238 all-purpose yards (71 receiving and 167 kickoff returns)...his receiving yards came on six catches...he led all Gladiators receivers with three touchdown receptions...3.21 at New Orleans: Started at WR...caught five passes for 49 yards... returned five kickoffs for 104 yards...totaled 153 yards of total offense...4.5 at Dallas: Started at WR...made four catches for 56 yards and two touchdowns...returned five kickoffs for 62 yards...finished with 118 all-purpose yards...4.11 vs. Colorado: Started at WR...put on an impressive performance, catching nine passes for 123 yards and a career-high six touchdowns en route to being named Offensive Player of the Game...also returned three kicks for 13 yards, finishing with a team high 138 all-purpose vards...4.19 at Los Angeles: Started at WR...had a career day, leading all receivers with 15 receptions (tving his career-high), for 208 vards and six touchdowns in the Gladiators victory...the 208 receiving yards were a career-high...also returned one missed field goal five yards to finish with 213 all-purpose yards, a season-high for the team...4.26 at New York: Started at WR...caught four passes for 38 yards and his team-leading 22nd touchdown...5.2 vs. Philadelphia: Started at WR...finished second on the team with seven receptions, good for 107 yards and four touchdowns in the Gladiators win over previously undefeated Philadelphia...also had a 28-yard missed field goal return and ran in a two-point conversion...5.9 vs. Orlando: Started at WR...had seven receptions for 78 yards and three touchdowns in the Gladiators 62-43 win over the Predators... 5.17 at Colorado: Started at WR...recorded a game-high 131 yards receiving on nine catches...caught four touchdown passes, including the game-winner with 0:28 seconds left in the game...earned Offensive Player of the Game honors for his performance...5.23 at Tampa Bay: Started at WR...caught a 10-yard pass on the Gladiators first play from scrimmage, giving him 1,001 yards on the year...finished the game with eight catches for a game-high 106 yards...added two touchdown receptions in the loss...5.31 vs. Dallas: Started at WR...finished second on the team with nine receptions for a game-high 132 yards and four touchdowns in the loss...was his fifth game of the season with at least four touchdown receptions...6.7 vs. Chicago: Started at WR...led the Gladiators with six catches, 125 yards and three touchdowns on offense, and also returned a missed field goal 50 yards for a score on the way to being name Ironman of the Game for the first time this season...it was the first touchdown on a missed field goal return in franchise history...his six receptions made him the second Gladiators receiver to reach 100 catches this season...6.14 at Philadelphia: Started at WR...caught a team-high nine passes for 91 yards and four touchdowns in the loss...6.21 vs. Columbus: Started at WR...caught three passes, two of which were touchdowns, for 71 yards...set a Gladiators franchise record with his 50th total touchdown of the season.

PLAYOFFS: 6.30 vs. Orlando: Started at WR...finished second on the team with seven receptions for 119 yards...also returned two kicks for 20 yards to total 139 all-purpose yards in the win...7.7 at Georgia: Started at WR...caught six passes for 130 and three touchdowns in the win...his 130 yards led the team...7.12 at Philadelphia: Started at WR...caught nine passes for 85 yards and two touchdowns in the loss.

Offense		Defense		Special Teams	
REG SEASON Receptions: 112 Yards: 1,516 TD: 48	POSTSEASON Receptions: 22 Yards: 333 TD: 5	REG SEASON Tackles: 1.0 Solo: 1 Assists: 0	POSTSEASON Tackles: . N/A Solo: N/A Assists: N/A	REG SEASON Kick Ret: 28 Yards: 517 Avg: 18.5	POSTSEASON Kick Ret: 1 Yards: 14 Avg: 14
Rushes: 9 Yards: 5 TD: 1	Rushes: N/A Yards: N/A TD: N/A	Sacks: 0 TFL: 0 INT's: 0 PBU: 0 FF: 0 FR: 0 TD: 0	Sacks: N/A TFL: N/A INT's: N/A PBU: N/A FF: N/A FR: N/A TD: N/A	TD: 0	TD: 0



11 - Jason Ball - K

5-7 • 160 • North Texas • 3 yrs. exp.



2008 Review:

In his first season with the Gladiators, appeared in all 19 games (16 regular season, three postseason) Ball handled kicking duties in each of the games. He fnished the season third on the team with 147 points, having converted on 99-of-118 extra point attempts (83.9%) and 16-of-21 field goal attempts. Ball finished the season with 8.5 tackles - all on special teams. He scored a season-high 15 points at Dallas in Week 6, converting on six extra point attempts and nailing all three of his field goal attempts.

Season Highlights:

3.3 vs. New York: Handled all kicking duties...scored 13 points, connecting on seven of eight PATs and both of his field goal attempts (28 and 32 yards)... 3.9 vs. Utah: Handled all kicking duties...made six-of-nine extra points, two of which were blocked...made two out of three field goals attempts, including a career-long 46 yarder, to finish the game with 12 points... **3.15 at Columbus**: Handled all kicking duties...converted on both field goal attempts, while managing just 5-of-8 on extra point tries... 3.21 at New Orleans: Handled all kicking duties...converted on 1-of-2 field goal attempts (30 yds) while making both extra point tries in the loss...4.5 at Dallas: Handled all kicking duties...scored a season-high 15 points, hitting on all six extra points and nailing 3-of-3 field goal attempts...4.11 vs. Colorado: Handled all kicking duties...made a season-high nine extra points on nine attempts, as well as one-of-two field goals to finish with 12 points...4.19 at Los Angeles: Handled all kicking duties...connected on 11-of-12 extra points...did not attempt or make a field goal for the first time all season...4.26 at New York: Handled all kicking duties...made three out of four extra points and missed his only field goal attempt...5.2 vs. Philadelphia: Handled all kicking duties...connected on five-of-seven extra point attempts...5.9 vs. Orlando: Handled all kicking duties...made seven out of eight extra point attempts...5.17 at Colorado: Handled all kicking duties...converted on five-of-six extra points and recorded a 22-yard field goal...recorded nine kickoffs for 385 yards and three touchbacks...5.23 at Tampa Bay: Handled all kicking duties...converted on 4-of-6 PATs...did not attempt a field goal...5.31 vs. Dallas: Handled all kicking duties...finished a perfect seven-of-seven on extra points and nailed a 41-yard field goal to finish the game with 10 points...6.7 vs. Chicago: Handled all kicking duties...made eight-of-nine extra point attempts and converted a 19-yard field goal in the win, finishing with 10 points...6.14 at Philadelphia: Handled all kicking duties...converted seven-of-eight extra point attempts, but missed a 28-yard field goal to finish with seven points...6.21 vs. Columbus: Handled all kicking duties...made five-of-six extra points and connected on two field goals (18 and 26 yards) to finish the game with 11 points.

PLAYOFFS: 6.30 vs. Orlando: Handled all kicking duties...tied his season-high with 15 points, converting on all nine extra point attempts and two-of-two field goals...**7.7 at Georgia:** Handled all kicking duties...converted on 7-of-11 extra point attempts...his lone missed field goal was a 51-yard drop-kick attempt that the Gladiators recovered and eventually led to a Joshua Rue two-yard touchdown rush...**7.12 at Philadelphia:** Handled all kicking duties...converted on 3 only field goal attempt.

KICK	(ING	DEFENSE		
REG SEASON Extra Points: 99/118 Field Goals: 16/21 Points: 147 Long Field Goal: 46 yd	POSTSEASON Extra Points: 21/25 Field Goals: 2/4 Points: 27 Long Field Goal: 27 yd	REG SEASON Tackles: 8.5 Solo: 8 Assists: 1 Sacks: 0 TFL: 0 INT's: 0 PBU: 0 FF: 0	POSTSEASON Tackles: 0.5 Solo: 0 Assists: 1 Sacks: 0 TFL: 0 INT's: 0 PBU: 0 FF: 0	
		FR: 0 TD: 0	FR: 0 TD: 0	



12 - Randy Hymes - WR

6-3 • 220 • Grambling • 1 yr. exp.



2008 Review:

In his first season with the Gladiators, appeared in four games (one regular season, three postseason). Made his AFL debut on June 21 versus the Columbus Destroyers, catching four passes for 78 yards and three touchdowns. In the Wild Card round of the playoffs, caught three passes - all touchdowns - for 58 yards. Finished the regular season with four receptions for 78 yards and three scores. Hymes posted five catches for 104 yards and four touchdowns in the playoffs.

Season Highlights:

5.29: Signed to practice squad...**6.7 vs. Chicago:** Practice Squad...**6.14 at Philadelphia:** Practice Squad...**6.20:** Activated from practice squad...**6.21 vs. Columbus:** Appeared in the game on offense and special teams...had an outstanding AFL debut, catching the first three touchdowns of his career for touchdowns, including a 43-yarder in the second guarter...finished the game

with four receptions for 78 yards...left the game in due to injury in the third quarter, but returned to the bench later in the period. **PLAYOFFS: 6.30 vs. Orlando:** Appeared in the game on offense and special teams...caught three passes, all touchdowns, for 58 yards...Hymes now has six touchdowns in seven career catches in the league...**7.7 at Georgia:** Active, seeing action at WR...caught two passes for 46 yards and one

now has six touchdowns in seven career catches in the league...**7.7 at Georgia:** Active, seeing action at WR...caught two passes for 46 yards and one touchdown...now has seven career touchdowns on nine career touchdowns...**7.12 at Philadelphia:** Appeared in the game on offense and special teams...did not record a catch for the first time this season.

Offense		Defense		Special Teams	
REG SEASON Receptions: 4 Yards: 78 TD: 3	POSTSEASON Receptions: 5 Yards: 104 TD: 4	REG SEASON Tackles: 0 Solo: 0 Assists: 0 Sacks: 0	POSTSEASON Tackles: 1 Solo: 0 Assists: 2 Sacks: 0	REG SEASON Kick Ret: N/A Yards: N/A Avg: N/A TD: N/A	POSTSEASON Kick Ret: N/A Yards: N/A Avg: N/A TD: N/A
Rushes: 0 Yards: 0 TD: 0	Rushes: 0 Yards: 0 TD: 0	TFL: 0 INT's: 0 PBU: 0 FF: 0 FR: 0 TD: 0	TFL: 0 INT's: 0 PBU: 0 FF: 0 FR: 0 TD: 0	ID. N/A	ID: NA



17 - Sakeen Wright - WR/LB

6-3 • 225 • Rowan • 2 yrs. exp.



2008 Review:

In his first season with the Gladiators, saw action in 18 games (16 regular season and two postseason). Was injured prior to the National Conference Championship game in Philadelphia and was listed Inactive for the game. Started in each of the 18 games he played in, all at the Jack linebacker position. Led the Gladiators defense with five interceptions, returning one of his INT's for a touchdown. Finished the season with 63.5 tackles (third on the team), including one tackle for a loss. Wright forced two fumbles and added eight pass breakups. A former college quarterback/receiver, Wright caught one pass for 27 yards - good for his first touchdown.

Season Highlights:

3.3 vs. New York: Started at JLB...recorded his first interception of the season, broke up another pass, and finished tied for second on the team with seven total tackles in a victory over the Dragons...**3.9 vs. Utah:** Started at JLB...played a dominant game on defense, tallying 3.5 tackles and forcing a fumble, in addition to returning an interception seven yards for his first career return touchdown...named Defensive Player of the Game for his efforts...**3.15** at Columbus: Started at JLB...finished the game with 4.5 tackles (four solo, one assist) and one PBU...**3.21 at New Orleans:** Started at JLB... recorded 1.5 tackles (one solo, one assist) and notched his third interception of the season...returned the pick for two yards...also appeared on offense at wide receiver...did not record a catch in the loss...**4.5 at Dallas:** Started at JLB...recorded three total tackles on the game...**4.11 vs. Colorado:** Started at JLB...tallied 4.5 tackles (three solo, three assisted) and intercepted his fourth pass of the season...also broke up another pass...**4.19 at Los Angeles:** Started at JLB...recorded 3.5 tackles and two pass break-ups...**4.26 at New York:** Started at JLB...tallied 1.5 tackles in the loss...**5.2 vs. Philadelphia:** Started at JLB...made 4.5 tackles and picked off his fifth pass of the season in the third quarter, propelling the Gladiators to a 67-55 upset of the Philadelphia Soul...**5.9 vs. Orlando:** Started at JLB...was named Ironman of the Game after registering a career-high 8.5 tackles and catching his first pass of the year for a 27-yard touchdown...**5.17 at Colorado:** Started at JLB...finished with 1.0 tackle in the game...**5.23 at Tampa Bay:** Started at JLB...totaled 5.5 tackles (1.0 for a loss of one yard)...added two pass breakups...**5.31 vs. Dallas:** Started at JLB...finished third on the team with 4.5 tackles, as well as breaking up one pass...**6.7 vs. Chicago:** Started at JLB...totaled in the win (three assisted)....**6.14 at Philadelphia:** Started at JLB...registered three tackles in the l

PLAYOFFS: 6.30 vs. Orlando: Started at JLB...finished the game with 2.5 tackles...**7.7 at Georgia:** Started at JLB...collared 4.0 tackles on defense, forcing two fumbles and recovering one in the win...**7.12 at Philadelphia:** Listed as Inactive for the game...injured his knee during pre-game warmups and did not play in the loss.

Offense		Defense		Special Teams	
REG SEASON Receptions: 1 Yards: 27 TD: 1	POSTSEASON Receptions: N/A Yards: N/A TD: N/A	REG SEASON Tackles: 63.5 Solo: 41 Assists: 45	POSTSEASON Tackles: 6.5 Solo: 5 Assists: 3	REG SEASON Kick Ret: 1 Yards: 3 Avg: 3	POSTSEASON Kick Ret: N/A Yards: N/A Avg: N/A
Rushes: N/A Yards: N/A TD: N/A	Rushes: N/A Yards: N/A TD: N/A	Sacks: 0 TFL: 1 INT's: 5-39 PBU: 8 FF: 2 FR: 0 TD: 1	Sacks: 0 TFL: 0 INT's: 0 PBU: 0 FF: 2 FR: 1-0 TD: 0	TD: 0	TD: N/A



23 - Alphonso Hodge - DB

5-11 • 203 • Miami (OH) • 1 yr. exp.



2008 Review:

In his first season in the AFL and first with the Gladiators, appeared in 13 games (10 regular season and three postseason) - a In his AFL debut in Week 8 at Los Angeles, recorded a game-high 12.0 tackles and five PBU's. Finished the season 60.0 tackles (54 solo, 12 assists) and 10 PBU's. Hodge recovered one fumble for a two-yard return.

Season Highlights:

4.8: Signed by the Gladiators to the practice squad...**4.11 vs. Colorado:** Practice Squad...**4.17:** Signed by the Gladiators from the Practice Squad...**4.19 at Los Angeles:** Started at DB...made his AFL and Gladiators debut, recording a game and single-game season high 12.0 tackles (all solo) in the win...had a near interception on the first defensive play from scrimmage...

recorded five PBU's in his debut...**4.26 at New York:** Started at DB...finished second on the team with eight total tackles in his second career start... also broke up two passes...**5.2 vs. Philadelphia:** Started at DB...tallied 4.5 total tackles in the win over Philadelphia...**5.9 vs. Orlando:** Started at DB...finished second on the team with 7.5 tackles...**5.17 at Colorado:** Started at DB...recorded a game-high 9.0 tackles (all solo) and 1.0 tackle for a loss...came up with a key fumble recovery with 0:38 seconds remaining in the game, leading to a Gladiators touchdown that put them up 12 points with under a minute remaining...named Defensive Player of the Game for the first time this year...**5.23 at Tampa Bay:** Started at DB...finished the game with a season-low 2.0 tackles...added one pass break up...**5.31 vs. Dallas:** Started at DB...finished second on the team with eight tackles...also had one pass breakup...**6.14 at Philadelphia:** Started at DB...tallied three solo tackles on the night...**6.21 vs. Columbus:** Started at DB...made three solo tackles and recorded the first interception of his AFL career by picking off QB Matt Nagy in the end zone in the second quarter to thwart a Destroyers go-ahead score.

PLAYOFFS: 6.30 vs. Orlando: Started at DB...tallied six total tackles, good for second on the team, and had a key pass breakup in the Gladiators win...**7.7 at Georgia:** Started at DB...tallied finished second on the team with 7.0 tackles in the win...**7.12 at Philadelphia:** Started at DB...did not record a tackle in the loss.

Offense		Defense		Special Teams	
REG SEASON Receptions: N/A Yards: N/A TD: N/A	POSTSEASON Receptions: N/A Yards: N/A TD: N/A	REG SEASON Tackles: 60.0 Solo: 54 Assists: 12 Sacks: 0	POSTSEASON Tackles: 13 Solo: 13 Assists: 0 Sacks: 0	REG SEASON Kick Ret: N/A Yards: N/A Avg: N/A TD: N/A	POSTSEASON Kick Ret: N/A Yards: N/A Avg: N/A TD: N/A
Rushes: N/A Yards: N/A TD: N/A	Rushes: N/A Yards: N/A TD: N/A	FL: 1.5 INT's: 1-0 PBU: 10 FF: 0 FR: 1-2 TD: 1	TFL: 0 INT's: 0 PBU: 1 FF: 0 FR: 0 TD: 0	12. 1/A	10.10



24 - Brandon Hefflin - DB

6-1 • 185 • Toledo • 4 yrs. exp.



2008 Review:

In his first season with the Gladiators, Hefflin appeared in all 19 games (16 regular season, three postseason) - all starts. A key free agent signing in the offseason, Hefflin led the Gladiators in tackles with 110.0 (89 solo, 42 assists) and recorded two interceptions, one for a touchdown. Also led the defense with 18 PBU's. His 18 PBU and 110.0 total tackles both ranked him tied for fifth place in the AFL in each category. At Georgia on July 7, recovered a net recovery for a touchdown in the second quarter. The 110.0 tackles set a franchise record for tackles in a single-season. During the playoffs, recorded two interceptions against Orlando, becoming the first player in Gladiators history to intercept two or more passes in a postseason game.

Season Highlights:

3.3 vs. New York: Started at DB...was named Defensive Player of the Game, leading the team with 10.5 tackles (nine solo), to go along with a pass breakup...3.9 vs. Utah: Started at DB...led all players in tackles for the second game in a row with nine...also broke up two passes...3.15 at **Columbus:** Started at DB...finished the game with 5.5 tackles (four solo, three assists)...recovered a fumble that led to a Gladiators score and gave Cleveland a 59-51 lead with 43 seconds remaining in the game... 3.21 at New Orleans: Started at DB...led the Gladiators for the third time this season with 8.0 tackles (all solo)...4.5 at Dallas: Started at DB...led all players with 6.5 tackles, including a season high five assisted stops...4.11 at Colorado: Started at DB...led all players with 11.5 tackles (nine solo), and also broke up a pass...4.19 at Los Angeles: Started at DB...totaled 6.5 tackles for the Gladiators, forced two fumbles and recorded his first interception of the season...4.26 at New York: Started at DB...made two solo tackles and broke up a season-high three passes...5.2 vs. Philadelphia: Started at DB...recorded a team-high nine tackles, one for loss, and broke up two passes against the Soul...5.9 vs. Orlando: Started at DB...made four total tackles and led all players with three pass breakups...5.17 at Colorado: Started at DB...finished the game with 5.0...5.23 at Tampa Bay: Started at DB...led the Gladiators defense with 7.5 tackles...added one fumble recovery and broke up two passes...5.31 vs. Dallas: Started at DB...recorded a game-high 7.0 tackles, leading the Gladiators for the eighth time this season on his way to being named Defensive Player of the Game...also broke up one pass...6.7 vs. Chicago: Started at DB...led the Gladiators with 8.5 tackles and returned an interception 45-yards for a touchdown in the second quarter to earn Defensive Player of the Game honors...also broke up one other pass...6.14 at Philadelphia: Started at DB...finished second on the team with 5.0 tackles and broke up one pass...became the first Gladiators player to ever make 100 tackles in a season...6.21 vs. Columbus: Started at DB...tallied 5.5 tackles in the win (five solo), and broke up a pass...set the franchise record for tackles in a season with 110.0.

PLAYOFFS: 6.30 vs. Orlando: Started at DB...had the best defensive game in franchise playoff history, leading the team with seven tackles, recovering a fumble, and interception two passes on his way to being named Defensive Player of the Game...Hefflin became the first player in Gladiators playoff history to intercept two passes in a game...**7.7 at Georgia:** Started at DB...totaled 3.5 tackles in the win...scored a touchdown on special teams by recovering a net recovery in the second quarter...**7.12 at Philadelphia:** Led the team with 7.0 tackles in the loss.

Offense		Defense		Special Teams	
REG SEASON Receptions: N/A Yards: N/A TD: N/A	POSTSEASON Receptions: N/A Yards: N/A TD: N/A	REG SEASON Tackles: 110.0 Solo: 89 Assists: 42 Sacks: 0	POSTSEASON Tackles: 17.5 Solo: 15 Assists: 5 Sacks: 0	REG SEASON Kick Ret: N/A Yards: N/A Avg: N/A TD: N/A	POSTSEASON Kick Ret: N/A Yards: N/A Avg: N/A TD: N/A
Rushes: N/A Yards: N/A TD: N/A	Rushes: N/A Yards: N/A TD: N/A	TFL: 0 INT's: 2-45 PBU: 18 FF: 0 FR: 2-0 TD: 1	TFL: 0 INT'S: 2-5 PBU: 1 FF: 0 FR: 2-3 TD: 0		



32 - Marlion Jackson - FB/LB

6-1 • 255 • Saginaw Valley State • 5 yrs. exp.



2008 Review:

In his fourth season with the Gladiators, appeared in all 19 games (16 regulars season and three playoff) - all starts. In what was arguably the best season for a fullback in franchise history, Jackson re-wrote the Gladiators history books, rushing for 356 yards on 108 carries - both franchise records. His 23 rushing touchdowns tied for the league-lead and also set a new franchise mark for a single-season. He was named All-Arena First Team for his terrific season. Set the Gladiators single-game rushing record with his 62 yards versus the New York Dragons in Week 1.

Season Highlights:

3.3 vs. New York: Started at FB...put on a strong performance against the Dragons, leading the team in rushing with 62 yards on seven carries, including a 32-yard touchdown run...also caught one pass for six yards and one touchdown...named Ironman of the Game for his efforts...established career highs in rushing yards and attempts...**3.9 vs. Utah:** Started at FB...carried the ball seven times, totaling four yards and a score, as well as catching one pass for 12 yards...3.15 at Columbus: Started at FB...carried the ball a career-best eight times for 42 yards and two touchdowns...caught one pass for 18 yards in the win...3.21 at New Orleans: Started at FB...carried the ball three times for seven yards...caught one pass for four yards...did not score a touchdown for the first time this season...4.5 at Dallas: Started at FB...gained three yards on two carries, including one for a score...caught one pass for 18 yards...4.11 vs. Colorado: Started at FB...led all rushers with 23 yards on seven carries, and scored two touchdowns on the ground...4.19 at Los Angeles: Started at FB...had one of the best games of his five-year career, rushing for three touchdowns and catching two passes for 65 yards and two more scores...set new career-highs with the three rushing touchdowns and five total touchdowns...4.26 at New York: Started at FB...gained 31 yards on six carries, scoring twice in the Gladiators loss...5.2 vs. Philadelphia: Started at FB...was named Offensive Player of the Game after running for 49 yards and a career-high four touchdowns on eleven carries in the win over the Soul...the eleven carries were also a career-high....5.9 vs. Olrando: Started at FB...gained 23 yards on seven carries before leaving the game in the third guarter with a hamstring injury...5.17 at Colorado: Started at FB...carried the ball seven times for 11 yards and one touchdown...added two catches for 44 yards with a long of 31...5.23 at Tampa Bay: Started at FB...carried the ball six times for 18 yards and two touchdowns...added one catch for four yards...recorded his seventh multiple-touchdown game of the year...5.31 vs. Dallas: Started at FB...ran for 12 yards on six carries, three of those for touchdowns, in the loss...added two catches for 23 yards...6.7 vs. Chicago: Started at FB...carried the ball for a franchise-record 12 times, gaining 29 yards...became just the 10th player in AFL history to run for 300 yards in a season...also credited with 0.5 tackle on special teams...6.14 at Philadelphia: Started at FB...totaled 58 all-purpose yards (20 rushing, 38 passing)...scored on a 14-yard run, and caught a 22-yard pass for a touchdown...6.21 vs. Columbus: Started at FB...carried the ball seven times for 12 yards and caught one pass for two yards...also recorded one solo tackle in the win.

PLAYOFFS: 6.30 vs. Orlando: Started at FB...carried the ball five times for 12 yards, as well as catching one pass for 16 yards...**7.7 at Georgia:** Started at FB...carried the ball one time for two yards and caught one pass for three yards in the win...**7.12 at Phildelphia:** Carried the ball two times for four yards and one touchdown.

Offense		Defense		Special Teams	
REG SEASON Receptions: 18 Yards: 238 TD: 4 Rushes: 108 Yards: 356 TD: 23	POSTSEASON Receptions: 2 Yards: 19 TD: 0 Rushes: 8 Yards: 18 TD: 1	REG SEASON Tackles: 3.5 Solo: 2 Assists: 3 Sacks: N/A TFL: N/A INT's: N/A PBU: N/A FF: N/A FR: N/A TD: N/A	POSTSEASON Tackles: N/A Solo: N/A Assists: N/A Sacks: N/A TFL: N/A INT's: N/A PBU: N/a FF: N/A FR: N/A TD: N/A	REG SEASON Kick Ret: N/A Yards: N/A Avg: N/A TD: N/A	POSTSEASON Kick Ret: 1 Yards: -2 Avg: -2 TD: 0



42 - Joshua Rue - FB/LB

6-2 • 245 • Duquesne • 2 yrs. exp.



2008 Review:

In his second season with the Gladiators, appeared in 13 games (10 regular season and three postseason). Rue carried the ball 12 times for 63 yards during the regular season, scoring one touchdown. In the postseason, he added six rushes for 15 yards and two touchdowns and also caught two passes for 20 yards. He was named Ironman of the Week for his performance on July 7 at Georgia.

Season Highlights:

3.3 vs. New York: Injured Reserve...3.9 vs. Utah: Injured Reserve...3.15 at Columbus: Injured Reserve...3.21 at New Orleans: Injured Reserve...4.5 at Dallas: Injured Reserve...4.11 vs. Colorado: Injured Reserve...4.18:

Activated from Injured Reserve...**4.19 at Los Angeles:** Appeared in his first game of the season, seeing time at fullback and linebacker...finished with 0.5 tackle...**4.26 at New York:** Saw action on both sides of the ball, totaling 0.5 tackle...**5.2 vs. Philadelphia:** Appeared in the game on both sides of the ball, recording one tackle...**5.9 vs. Orlando:** Saw action on offense and specials teams...carried the ball five times for a season-high 20 yards in the Gladiators win...also made one solo tackle...**5.17 at Colorado:** Appeared in the game...collared two tackles on special teams...**5.23 at Tampa Bay:** Appeared in the game...totaled one tackle on defense (1.0 for a loss)...**5.31 vs. Dallas:** Saw action on offense and special teams...carried the ball one time for seven yards and recorded two tackles on special teams...**6.7 vs. Chicago:** Appeared in the game...ran three times for a career-high 29 yards, including a career-long 28-yard run in the first quarter...picked up 0.5 tackle as well...**6.14 at Philadelphia:** Appeared in the game...had an outstanding overall game, carrying the ball twice for five yards and his first touchdown of the year, recording two tackles, recovering a fumble, and recording the first blocked kick of the season for the Gladiators...**6.21 vs. Columbus:** Appeared in the game...carried the ball once on offense for two yards. **PLAYOFFS: 6.30 vs. Orlando:** Appeared in the game...provided solid blocking on offense, while also making two tackles on special teams for the Gladiators...**7.7 at Georgia:** Appeared in the game, seeing time at fullback and on special teams...carried the ball five times for 16 yards and two touchdowns...caught one pass for nine yards in the win...named Ironman of the Week for his performance, totaling one tackle on defense...**7.12 at Philadelphia:** Appeared in the game, seeing time at fullback...carried the ball one tackle on defense...**7.12 at Philadelphia:** Appeared in the game, seeing time at fullback....carried the ball one pass for 11 yards.

Offense		Defense		Special Teams	
REG SEASON Receptions: N/A Yards: N/A TD: N/A	POSTSEASON Receptions: 2 Yards: 20 TD: 0	REG SEASON Tackles: 9.5 Solo: 7 Assists: 5 Sacks: N/A	POSTSEASON Tackles: 3 Solo: 0 Assists: 0 Sacks: 0	REG SEASON Kick Ret: N/A Yards: N/A Avg: N/A TD: N/A	POSTSEASON Kick Ret: N/A Yards: N/A Avg: N/A TD: N/A
Rushes: 12 Yards: 63 TD: 1	Rushes: 6 Yards: 15 TD: 2	TFL: 1 INT's: 0 PBU: 0 FF: 0 FR: 1-0 TD: 0	TFL: 0 INT's: 0 PBU: 0 FF: 0 FR: 0 TD: 0		



54 - Kimani Jones - OL/DL

6-3 • 310 • Arkansas State • 2 yrs. exp.



2008 Review:

In his first season with the Gladiators, Jones appeared in 19 games (16 regular season, three postseason) - 18 starts. Starting at tight end, finished the season with six receptions for 20 yards and one touchdown. Between defense and special teams, totaled 6.0 tackles on the year.

Season Highlights:

3.3 vs. New York: Started at TE... was a part of a blocking effort that allowed FB Marlion Jackson to rush for a gamehigh 62 yards...**3.9 vs. Utah:** Started at TE... part of offensive line that gave up just one sack on 38 pass attempts as QB Raymond Philyaw threw for 297 yards and six touchdowns...**3.15 at Columbus:** Started at TE...part of a blocking effort

that allowed FB Marlion Jackson to rush for 42 yards and two touchdowns...**3.21 at New Orleans:** Started at TE...**4.5 at Dallas:** Started at TE... teamed with the rest of the offensive line to not allow a sack for the first time this season, in route to Raymond Philyaw throwing for a season-high 321 yards...**4.11 vs. Colorado:** Appeared in the game at OL, and was part of an offensive line effort that allowed FB Marlion Jackson to run for 23 yards and two touchdowns...**4.19 at Los Angeles:** Started at TE... provided protection that allowed QB Raymond Philyaw to throw for 411 yards and nine touchdowns...**4.26 at New York:** Started at TE...caught two passes, the first of his career, for nine yards and the first touchdown of his AFL career...**5.2 vs. Philadelphia:** Started at TE... paved the way for FB Marlion Jackson to rush for 49 yards and a career-high four touchdowns in the win against the Soul...**5.9 vs. Orlando:** Started at TE... part of a strong blocking effort that gave up no sacks in 32 attempts and allowed the Gladiators to rush for 54 yards as a team...also caught one pass for no gain...**5.17 at Colorado:** Started at TE...recorded one catch for three yards...part of a blocking effort that allowed QB Raymond Philyaw to complete 28-of-40 passes for 324 yards and six touchdowns...**5.23 at Tampa Bay:** Started at TE...caught one pass for seven yards in the loss...was a part of a blocking effort that allowed the Gladiators to rush for 59 yards and a touchdown runs...**6.7 vs. Chicago:** Started at TE...part of an offensive line that led the Gladiators to rush for 59 yards and a touchdown...**6.14 at Philadelphia:** Started at TE...part of an offensive line that led the Gladiators to rush for 59 yards and a touchdown...**6.14 at Philadelphia:** Started at Tight End...helped lead the Gladiators to 28 yards on the ground and three rushing touchdowns...**6.21 vs. Columbus:** Started at Tight End...proved his versatility, providing outstanding blocking on the offensive side, and recording 2.5 tackles on defense, includi

PLAYOFFS: 6.30 vs. Orlando: Started at Tight End...teamed up with C Craig Heimburger and G Tango McCauley to allow QB Raymond Philyaw to throw for 436 yards and eight touchdowns in the win...**7.7 at Georgia:** Started at TE...part of a blocking effort that allowed fullback Joshua Rue to rush for two touchdowns...**7.12 at Philadelphia:** Started at TE...part of a blocking effort that allowed Raymond Philyaw to throw for 303 yards in the National Conference Championship game.

Offense		Defense		Special Teams	
REG SEASON Receptions: 6 Yards: 20 TD: 1	POSTSEASON Receptions: N/A Yards: N/A TD: N/A	REG SEASON Tackles: 6.0 Solo: 5 Assists: 2	POSTSEASON Tackles: . N/A Solo: N/A Assists: N/A	REG SEASON Kick Ret: n/a Yards: N/A Avg: N/A	POSTSEASON Kick Ret: N/A Yards: N/A Avg: N/A
Rushes: N/A Yards: N/A TD: N/A	Rushes: N/A Yards: N/A TD: N/A	Sacks: 0 TFL: 1 INT's: 0 PBU: 0 FF: 0 FR: 0 TD: 0	Sacks: N/A TFL: N/A INT's: N/A PBU: N/A FF: N/A FR: N/A TD: N/A	TD: N/A	TD: N/A



55 - Elex Reed - DL

6-5 • 270 • Mary Hardin-Baylor • 1 yr. exp.



2008 Review:

In his rookie season in AFL and first year with the Gladiators, appeared in one game. Reed began the season on injured reserve before being activated from IR on April 10. Appeared in the game on April 11 versus Colorado, finishing the game with one assisted tackle. Was injured in the game and placed on injured reserve on April 18. Was activated from IR on June 20 and listed as inactive for the season finale versus Columbus and the three postseason games.

Season Highlights:

3.3 vs. New York: Injured Reserve...3.9 vs. Utah: Injured Reserve...3.15 at Columbus: Injured Reserve...3.21 at New Orleans: Injured Reserve...4.5 at Dallas: Injured Reserve...4.10: Activated from Injured Reserve...4.11 at Colorado: Appeared in his first game of the season, making one assisted tackle...4.19 at Los Angeles: Injured Reserve...4.26 at New York: Injured

Reserve...5.2 vs. Philadelphia: Injured Reserve...5.9 vs. Orlando: Injured Reserve...5.17 at Colorado: Injured Reserve...5.23 at Tampa Bay: Injured Reserve...5.31 vs. Dallas: Injured Reserve...6.7 vs. Chicago: Injured Reserve...6.14 at Philadelphia: Injured Reserve...6.20: Activated from Injured Reserve...6.21 vs. Columbus: Listed as Inactive.

PLYAOFFS: 6.30 vs. Orlando: Listed as Inactive...7.7 at Georgia: Listed as Inactive...7.12 at Philadelphia: Listed as Inactive.

Offense		Defense		Special Teams	
REG SEASON Receptions: N/A Yards: N/A TD: N/A	POSTSEASON Receptions: N/A Yards: N/A TD: N/A	REG SEASON Tackles: .5 Solo: 0 Assists:. 5 Sacks: 0	POSTSEASON Tackles: N/A Solo: N/A Assists: N/A Sacks: N/A	REG SEASON Kick Ret: N/A Yards: N/A Avg: N/A TD: N/A	POSTSEASON Kick Ret: N/A Yards: N/A Avg: N/A TD: N/A
Rushes: n/a Yards: N/A TD: N/A	Rushes: N/A Yards: N/A TD: N/A	TFL: 0 INT's: 0 PBU: 0 FF: 0 FR: 0 TD: 0	TFL: N/A INT'S: N/A PBU: N/A FF: N/A FR: N/A TD: N/A	12. 10	ID. NA

65 - Tango McCauley - OL

6-4 • 305 • Alabama State • 3 yrs. exp.



2008 Review:

In his first season with the Gladiators, appeared in 12 games (nine regular season, three postseason) including 11 starts. Saw action primarily at guard, and was a part of a front three that allowed Marlion Jackson to lead the league in rushing yards and tied for the league lead in touchdowns.

Season Highlights:

3.3 vs. New York: Started at G...was a part of a blocking effort that allowed FB Marlion Jackson to rush for a game-high 62 yards...**3.9 vs. Utah:** DNP...**3.15 at Columbus:** Saw action at G...was a part of a blocking effort that allowed FB Marlion Jackson to rush eight times for 42 yards and two touchdowns...**3.21 at New Orleans:** Started at G...**4.5 at Dallas:** Started at G... teamed with the rest of the offensive line to not allow a sack for the first time this season, in route to Raymond Philyaw throwing for a season-high 321 yards...**4.10:**

Placed on Injured Reserve...4.11 vs. Colorado: Injured Reserve...4.19 at Los Angeles: Injured Reserve...4.26 at New York: Injured Reserve...5.2 vs. Philadelphia: Injured Reserve...5.8: Activated from Injured Reserve...5.9 vs. Orlando: Active as a reserve offensive lineman...5.17 at Colorado: Inactive... 5.23 at Tampa Bay: Started at G...part of a blocking effort that allowed the Gladiators to rush for three touchdowns in the loss...5.31 vs. Dallas: Started at G... paved the way for the Gladiators 29 team rushing yards, including Marlion Jackson's three touchdown runs...6.7 vs. Chicago: Started at G...part of an offensive line that led the Gladiators to rush for 59 yards and a touchdown...6.14 at Philadelphia: Started at G...helped lead the Gladiators to 28 yards on the ground and three rushing touchdowns...6.21 vs. Columbus: Started at G... helped provide the protection that allowed QB Raymond Philyaw to throw for 269 yards and six touchdowns in the victory.

PLAYOFFS: 6.30 vs. Orlando: Started at G... teamed up with C Craig Heimburger and TE Kimani Jones to allow QB Raymond Philyaw to throw for 436 yards and eight touchdowns in the win...**7.7 at Georgia:** Started at G...part of a blocking effort that allowed Joshua Rue to rush for two touchdowns...**7.12 at Philadelphia:** Started at G...part of a blocking effort that allowed Joshua Rue to rush for two touchdowns...**7.12 at Philadelphia:** Started at G...part of a blocking effort that allowed Joshua Rue to rush for two touchdowns...**7.12 at Philadelphia:** Started at G...part of a blocking effort that allowed Raymond Philyaw to throw for 303 yards in the National Conference Championship loss.



69 - Antonio Narcisse - OL

6-2 • 307 • Portland State • 2 yrs. exp.



2008 Review:

In his first season with the Gladiators, appeared in eight regular season games (seven starts) and was listed inactive for 10 games. During his eight games, saw most of the action at center and was a part of a front three that allowed Marlion Jackson to lead the league in rushing yards and tied for the league lead in touchdowns.

Season Highlights:

3.3 vs. New York: Listed as Inactive...**3.9 vs. Utah:** Started at Center...anchored offensive line that gave up just one sack on 38 pass attempts as QB Raymond Philyaw threw for 297 yards and six touchdowns...**3.15 at Columbus:** Started at Center...was a part of a blocking effort that allowed FB Marlion Jackson to rush for 42 yards on eight carries and two

touchdowns...**3.21 at New Orleans:** Started at Center...**4.5 at Dallas:** Started at Center... teamed with the rest of the offensive line to not allow a sack for the first time this season, in route to Raymond Philyaw throwing for a season-high 321 yards...**4.11 vs. Colorado:** Started at Center... part of an offensive line effort that allowed FB Marlion Jackson to run for 23 yards and two touchdowns...**4.19 at Los Angeles:** Listed as Inactive...**4.26 at New York:** Active for the game as a reserve lineman...**5.2 vs. Philadelphia:** Entered the game when Aaron Gibson went down with a left shoulder injury in the second quarter...**5.9 vs. Orlando:** Started at Center...part of a strong blocking effort that gave up no sacks in 32 attempts and allowed the Gladiators to rush for 54 yards as a team...**5.17 at Colorado:** Appeared in the back as a backup offensive lineman...part of a blocking effort that allowed QB Raymond Philyaw to throw for 324 yards on 28-of-40 passing and six touchdowns...**5.23 at Tampa Bay:** Listed as Inactive...**5.31 vs. Dallas:** Listed as Inactive...**6.7 vs. Chicago:** Listed as Inactive...**6.14 at Philadelphia:** Listed as Inactive...**6.21 vs. Columbus:** Listed as Inactive...**7.7** at Georgia: Listed as Inactive...**7.12 at Philadelphia:** Started at G...part of a blocking effort that allowed Raymond Philyaw to throw for 303 yards in the National Conference Championship loss.

75 - Craig Heimburger - OL

6-3 • 320 • Missouri • 3 yrs. exp.



2008 Review:

In his first season with the Gladiators, appeared in 16 games (13 regular season, three postseason) - all starts. Saw action primarily at center and was a part of a front three that allowed Marlion Jackson to lead the league in rushing yards and tied for the league lead in touchdowns.

Season Highlights:

3.3 vs. New York: Started at Center... was a part of a blocking effort that allowed FB Marlion Jackson to rush for a gamehigh 62 yards...**3.9 vs. Utah:** Started at guard...part of offensive line that gave up just one sack on 38 pass attempts as QB Raymond Philyaw threw for 297 yards and six touchdowns...**3.13:** Placed on Injured Reserve...**3.21 at New Orleans:**

Injured Reserve...**4.5 at Dallas:** Injured Reserve...**4.10:** Activated from Injured Reserve...**4.11 vs. Colorado:** Started at Tight End...appeared in his first game since being place in IR on March 13, and was part of an offensive line effort that allowed FB Marlion Jackson to run for 23 yards and two touchdowns...**4.19 at Los Angeles:** Started at Center...provided protection that allowed QB Raymond Philyaw to throw for 411 yards and nine touchdowns...**4.26 at New York:** Started at Center...**5.2 vs. Philadelphia:** Started at Center...paved the way for FB Marlion Jackson to rush for 49 yards and a career-high four touchdowns in the win against the Soul...**5.9 vs. Orlando:** Started at Guard...part of a strong blocking effort that gave up no sacks in 32 attempts and allowed the Gladiators to rush for 54 yards as a team...**5.17 at Colorado:** Started at Center...part of a blocking effort that allowed FB/LB Marlion Jackson to rush for two touchdowns and WR/DB Willis Marshall to rush for one...**5.31 vs. Dallas:** Started at Center...part of a center...part of the Gladiators 29 team rushing yards, including Marlion Jackson's three touchdown runs...**6.7 vs. Chicago:** Started at Center...helped lead the Gladiators to 28 yards on the ground and three rushing touchdowns...**6.21 vs. Columbus:** Started at Center...helped provide the protection that allowed QB Raymond Philyaw to throw for 269 yards and six touchdowns in the victory.

PLAYOFFS: **6.30 vs. Orlando:** Started at Center...teamed up with TE Kimani Jones and G Tango McCauley to allow QB Raymond Philyaw to throw for 436 yards and eight touchdowns in the win...**7.7 at Georgia:** Started at center...part of an offensive line unit that allowed just one sack and allowed FB Joshua Rue to rush for two touchdowns...**7.12 at Philadelphia:** Started at G...part of a blocking effort that allowed Raymond Philyaw to throw for 303 yards in the National Conference Championship loss.



78 - Aaron Gibson - OL

6-7 • 375 • Wisconsin • 2 yrs. exp.



2008 Review:

In his first season with the Gladiators, Gibson appeared in eight regular season games (six starts). Orginally signed on March 13 and started all six games at guard. Was a part of a front three that allowed Marlion Jackson to lead the league in rushing yards and tied for the league lead in touchdowns. Suffered an injury against the Philadelphia Soul on May 2 and was placed on injured reserve on May 22.

Season Highlights:

3.13: Signed with the Cleveland Gladiators...**3.15 at Columbus:** Started at Guard...**3.21 at New Orleans:** Active but did not appear in the game...**4.5 at Dallas:** Saw action at OL...**4.11 vs. Colorado:** Started at Guard...part of offensive line effort that allowed FB Marlion Jackson to run for 23 yards and two touchdowns...**4.19 at Los Angeles:** Started at Guard...provided protection that allowed QB Raymond Philyaw to throw for 411 yards and nine touchdowns...**4.26 at New York:** Started at Guard...**5.2 vs. Philadelphia:**

Started at Guard...paved the way for FB Marlion Jackson to rush for 49 yards and a career-high four touchdowns in the win against the Soul...left the game with a left shoulder injury in the second quarter...**5.9 vs. Orlando:** Listed at Inactive for the game...**5.17 at Colorado:** Started at G...part of a blocking effort that allowed QB Raymond Philyaw to throw for 324 yards and six touchdowns...**5.22:** Placed on Injured Reserve...**5.31 vs. Dallas:** Injured Reserve...**6.7 vs. Chicago:** Injured Reserve...**6.14 at Philadelphia:** Injured Reserve...**6.21 vs. Columbus:** Injured Reserve...

PLAYOFFS: 6.30 vs. Orlando: Injured Reserve...7.7 at Georgia: Injured Reserve...7.12 at Philadelphia: Injured Reserve.

90 - Silas Demary - DL





2008 Review:

In his first season with the Gladiators, Demary appeared in 13 games (10 regular season, three postseason) - all starts. Finished the season with 9.5 tackles and 3.0 for a loss. On April 10, Demary was placed on injured reserve, missing four games. On June 21 in the season finale, had arguably his best game of the season, recording 2.0 tackles (both for a loss), one sack, two quarterback hurries and a pass breakup.

Season Highlights:

3.3 vs. New York: Started at DE...made one solo tackle for a loss...**3.9 vs. Utah:** Started at DE...left game in the third quarter due to injury...**3.15 at Columbus:** Listed as Inactive for the game...**3.21 at New Orleans:** Listed as Inactive for the game...**4.5 at Dallas:** Started at DE...made 1.5 tackles (one solo, one assisted) and broke up a pass...**4.10:** Placed on Injured Reserve...**4.11 vs. Colorado:** Injured Reserve...**4.19 at Los Angeles:** Injured Reserve...**4.26 at New York:** Injured Reserve...**5.2 vs. Philadelphia:** Injured

Reserve...5.8: Activated from Injured Reserve...5.9 vs. Orlando: Started at DE...made two tackles, including one for an eight yard loss, in his first action since April 5...5.17 at Colorado: Started at DE...put pressure on Colorado QB John Dutton all night...finished with 1.5 tackles and two passes broken up...5.23 at Tampa Bay: Started a DE...did not record a tackle, but added two quarterback hurries...5.31 vs. Dallas: Started at DE...constantly pressured Dallas QB Clint Dolezel...6.7 vs. Chicago: Started at DE...credited with one solo tackle in the win...delivered a number of hard hits to Rush QB Russ Michna...6.14 at Philadelphia: Started at DE...registered 1.5 tackles in the loss (one solo, one assisted)...6.21 vs. Columbus: Started at DE...had his best performance of the season, totaling two tackles, both for loss, including one sack, two quarterback hurries, and a pass breakup.

PLAYOFFS: 6.30 vs. Orlando: Started at DE...registered two tackles and recovered a fumble in the victory...also provided heavy pressure on Predators QB Shane Stafford all night, deflecting a ball at the line which was picked off by teammate Brandon Hefflin...**7.7 at Georgia:** Started at DE...put constant pressure on Force QB Chris Greisen, finishing the game with two tackles...**July 12 at Philadelphia:** Started at DE...finished the game with 0.5 tackles.

Offense		Defense		Special Teams	
REG SEASON Receptions: N/A Yards: N/A TD: N/A Rushes: n/a Yards: N/A TD: N/A	POSTSEASON Receptions: N/A Yards: N/A TD: N/A Rushes: N/A Yards: N/A TD: N/A	REG SEASON Tackles: 9.5 Solo: 8 Assists: 3 Sacks: 1 TFL: 3.0 INT's: 0 PBU: 0 FF: 0 FR: 1-0 TD: 0	POSTSEASON Tackles: 4.5 Solo: 4 Assists: 1 Sacks: 0 TFL: 0 INT's: 0 PBU: 0 FF: 2 FR: 1-0 TD: 0	REG SEASON Kick Ret: N/A Yards: N/A Avg: N/A TD: N/A	POSTSEASON Kick Ret: N/A Yards: N/A Avg: N/A TD: N/A



91 - Karon Riley - DL/LB

6-2 • 265 • Minnesota • 2 yrs. exp.



2008 Review:

In his second season with the Gladiators, Riley appeared in all 19 games (16 regular season, three postseason) - all starts. Riley finished the 2008 season fifth on the team with 42.5 tackles, including 8.0 for a loss. His 5.5 sacks ranked second on the team, behind Joe Minucci (6.5). On May 17 at Colorado, Riley collared 3.5 tackles and forced a fumble on the goal line, stopping a Crush touchdown and leading to a Gladiators field goal. In the Gladiators season finale versus Columbus, caught a six-yard touchdown pass from Raymond Philyaw and forced a fumble on defense.

Season Highlights:

3.3 vs. New York: Started at MLB...proved to be a force on defense, racking up four solo tackles, two sacks and one tackle for loss...also forced two fumbles...3.9 vs. Utah: Started at MLB...had a major impact on the game, recording two tackles, one for a loss, and a sack to go along with his first career interception in the Gladiators victory...3.15 at Columbus: Started at MLB...recorded 3.0 tackles (two solo, two assists)... added a half tackle for a loss of one yard...3.21 at New Orleans: Started at MLB...added two tackles (both solo) in the loss...4.5 at Dallas: Started at MLB...recorded three tackles (two solo, two assisted), including 0.5 for loss...4.11 vs. Colorado: Started at MLB...recorded three total tackles (two solo, two assisted), including 0.5 for loss...4.11 vs. Colorado: Started at MLB...recorded three total tackles (two solo, two assisted), including 0.5 for loss...4.11 vs. Colorado: Started at MLB...recorded two total tackles, 0.5 for loss...5.2 vs. Philadelphia: Started at MLB...recorded two solo tackles in the win...5.9 vs. Orlando: Started at MLB...made one solo tackle and helped cement the win by recovering a fourth-quarter onside kick...5.17 at Colorado: Started at MLB... collared 3.5 tackles...forced a fumble of Crush WR Chad Owens on the goal line and recovered the ball for a touchback, ending a Crush scoring opportunity, leading to a Gladiators field goal...5.23 at Tampa Bay: Started MLB...totaled 4.0 tackles in the loss (1.0 tackles for a loss)...added one quarterback hurry...5.31 vs. Dallas: Started at MLB...tallied four total tackles in the game (two solo, four assisted)....6.7 vs. Chicago: Started at MLB... registered two assisted tackles and two pass breakups in the win....6.14 at Philadelphia: Started at MLB...tallied 2.5 tackles, including a career-high two sacks against the Soul...6.21 vs. Columbus: Started at MLB...stepped up huge for the Gladiators in their regular season finale, recording 3.5 tackles and forcing a fumble on defense, as well as catching the first touchdown o

PLAYOFFS: 6.30 vs. Orlando: Started at MLB...was a force on defense all game, recording 1.5 tackles, including a sack...also broke up one pass...**7.7 at Georgia:** Started at MLB...totaled 4.0 tackles on defense, including one for a loss of four yards...**7.12 at Philadelphia:** Started at MLB...totaled 4.0 tackles in the loss, including one solo and six assists.

Offe	Offense		Defense		Special Teams		
REG SEASON Receptions: 1 Yards: 3 TD: 1	POSTSEASON Receptions: N/A Yards: N/A TD: N/A	REG SEASON Tackles: 42.5 Solo: 29 Assists:27 Sacks: 5.5	POSTSEASON Tackles: 9.5 Solo: 6 Assists: 7 Sacks: 1	REG SEASON Kick Ret: 1 Yards: 2 Avg: 2 TD: 0	POSTSEASON Kick Ret: N/A Yards: N/A Avg: N/A TD: N/A		
Rushes: 1 Yards: -5 TD: 0	Rushes: N/A Yards: N/A TD: N/A	FL: 8.0 INT's: 15 PBU: 3 FF: 4 FR: 1-0 TD: 0	TFL: 02.0 INT's: 0 PBU: 1 FF: 0 FR: 0 TD: 0				



92 - Ramon Richardson - DL

6-2 • 295 • Oklahoma • 5 yrs. exp.



2008 Review:

In his second season with the Gladiators, Richardson appeared in 16 games (14 regular season, two postseason) - with 11 starts. Finished the season with 12.0 tackles on defense (seven solo, 10 assists) and one sack. Used in goaline offensive situations, totaled two touchdowns, one receiving and one rushing. Richardson caught his fifth career touchdown pass on April 5 at Dallas. In the second game of the year versus Utah, he carried the ball twice, scoring once.

Season Highlights:

3.3 vs. New York: Appeared in the game on both the offensive and defensive lines...**3.9 vs. Utah:** Appeared in the game on both the offensive and defensive lines ...in addition to providing solid blocking for QB Raymond Philyaw and the rest

of the Gladiators backs, he also carried the ball twice for one yard and his second career rushing touchdown...made one solo tackle on defense...**3.15 at Columbus:** Started at DE...replaced the injured Silas Demary, making his first start of the year at defensive end...made an impact on the line, recording 2.5 tackles (two solo, one assist)... **3.21 at New Orleans:** Started at DE for the second consecutive game, replacing Silas Demary who was inactive... recorded 3.0 tackles (one solo, four assists) and one tackle for a loss of four yards...**4.5 at Dallas:** Started at NT...made one solo tackle on defense... caught the fifth touchdown pass of his career in the fourth quarter...**4.11 vs. Colorado:** Started at DE...recorded one assisted tackle in the game... **4.19 at Los Angeles:** Started at DE...registered 1.5 tackles, including his first sack of the season...**4.26 at New York:** Started at DE...**5.2 vs. Philadelphia:** Started at DE...made 1.5 tackles and recovered a fumble in the Gladiators win...**5.9 vs. Orlando:** Started at NG...made a key fumble recovery in the Gladiators victory...**5.17 at Colorado:** Inactive...**5.23 at Tampa Bay:** Appeared in the game...did not record a tackle...**5.31 vs. Dallas:** Appeared in the game...did not record a tackle...**6.7 vs. Chicago:** Appeared in the game...recorded 0.5 tackle...**6.14 at Philadelphia:** Listed as Inactive...**6.21 vs. Columbus:** Started at DE...totaled 0.5 tackle in the win.

PLAYOFFS: 6.30 vs. Orlando: Started at DE...did not record a tackle...**7.7 at Georgia:** Listed as Inactive...**7.12 at Philadelphia:** Started at NG...finished the game with 1.5 tackles.

Offense		Defense		Special Teams		
REG SEASON Receptions: 1 Yards: 3 TD: 1 Rushes: 2 Yards: 1 TD: 1	POSTSEASON Receptions: N/A Yards: N/A TD: N/A Rushes: N/A Yards: N/A TD: N/A	REG SEASON Tackles: 12 Solo: 7 Assists: 10 Sacks: 1 TFL: 2.0 INT's: 0 PBU: 0 FF: 0 FR: 2-0 TD: 0	POSTSEASON Tackles: 1.5 Solo: 1 Assists: 1 Sacks: 0 TFL: 0 INT's: 0 PBU: 0 FF: 0 FR: 0 TD: 0	REG SEASON Kick Ret: N/A Yards: N/A Avg: N/A TD: N/A	POSTSEASON Kick Ret: N/A Yards: N/A Avg: N/A TD: N/A	



97 - Bryant Shaw - DL

6-3 • 287 • Mississippi College • 6 yrs. exp.



2008 Review:

In his first season with the Gladiators, appeared in 17 games (14 regular season, three postseason) - with 15 starts. Saw action at nose guard in each of his 15 starts. He was listed as inactive for May 2 versus Philadelphia and May 9 versus Orlando. Shaw collared 18 tackles (17 solo, two assists) on the year, including three sacks and three tackles for a loss. He also forced two fumbles and recovered two, in helping the Gladiators reach the National Conference Championship game.

Season Highlights:

3.3 vs. New York: Started at NG...part of defensive effort that held New York to 13 yards rushing...**3.9 vs. Utah:** Started at NG...made two tackles, both solo, anchoring the defensive line which held the Blaze to 13 rushing yards...**3.15 at**

Columbus: Started at NG...recorded 3.0 tackles, all solo...3.21 at New Orleans: Started at NG...recorded 2.5 tackles (two solo, one assist) and one sack for a loss of six yards in the loss...took down VooDoo quarterback Danny Wimprine in the third quarter...4.5 at Dallas: Active but did not appear in the game...4.11 vs. Colorado: Started at NG...4.19 at Los Angeles: Started at NG...had his best game of the season, recording 3.0 tackles, two sacks, one forced fumble and one fumble recovery...the two sacks were a new single-game best...4.26 at New York: Started at NG...registered two tackles on the game...5.2 vs. Philadelphia: Listed as Inactive...5.9 vs. Orlando: Listed as Inactive...5.17 at Colorado: Started at NG...registered one tackle in the win...5.23 at Tampa Bay: Started at NG...did not record a tackle in the loss...5.31 vs. Dallas: Started at NG...registered 2.5 tackles in the loss...6.7 vs. Chicago: Started at NG...did not record a tackle...6.14 at Philadelphia: Started at NG...did not record a tackle...6.21 vs. Columbus: Started at NG...registered one solo tackle and forced a fumble in the Gladiators victory.

PLAYOFFS: 6.30 vs. Orlando: Started at NG...finished the game with one solo tackle and a pass breakup...**7.7 at Georgia:** Started at NG... did not record a tackle in the win...**7.12 at Philadelphia:** Appeared in the game on defense...did not record a tackle.

Offense		Defense		Special Teams		
REG SEASON Receptions: N/A Yards: N/A TD: N/A Rushes: N/a Yards: N/A TD: N/A	POSTSEASON Receptions: N/A Yards: N/A TD: N/A Rushes: N/A Yards: N/A TD: N/A	REG SEASON Tackles: 18 Solo: 17 Assists: 2 Sacks: 3.0 TFL: 3.0 INT's: 0 PBU: 0 FF: 2 FR: 2-0 TD: 0	POSTSEASON Tackles: 1.0 Solo: 1 Assists: 0 Sacks: 0 TFL: 0 INT's: 0 PBU: 1 FF: 0 FR: 0 TD: 0	REG SEASON Kick Ret: N/A Yards: N/A Avg: N/A TD: N/A	POSTSEASON Kick Ret: N/A Yards: N/A Avg: N/A TD: N/A	



98 - Joe Minucci - DL

6-3 • 298 • Delaware • 4 yrs. exp.



2008 Review:

In his first season with the Gladiators, Minucci appeared in 17 games (15 regular season, two postseason) - all starts. In Week 16 at Philadelphia, Minucci suffered a knee injury, left the game and did not return. He was listed as inactive for the regular season finale versus Columbus and the Wild Card playoff game with Orlando. He returned to action at Georgia on July 7. He finished the regular season with 27.5 tackles (20 solo, 15 assists) and a team-best 6.5 sacks. Minucci also forced four fumbles. During the regular season, he caught three passes for 12 yards and three touchdowns in limited goaline offensive sets.

Season Highlights:

3.3 vs. New York: Started at DE...cemented a Gladiators victory over the Dragons with two sacks and a forced fumble, all in the fourth quarter...3.9 vs. Utah: Started at DE...had another strong outing, recording 2.5 tackles, one for loss, and one sack in the win over the Blaze...3.15 at Columbus: Started at DE...recorded a PBU and one assisted tackle in the win...added constant pressure to Destroyers QB Matt Nagy all game...3.21 at New Orleans: Started at DE...recorded 1.5 tackles (one solo, one assist)...notched his fourth sack of the year, taking down VooDoo quarterback Danny Wimprine in the third quarter...4.5 at Dallas: Started at DE...tallied three tackles (two solo, two assisted), including 1.5 for loss...4.11 at Colorado: Started at DE...made one assisted tackle...4.19 at Los Angeles: Started at DE...recorded two assisted tackles and 0.5 sack, as well as breaking up one pass...4.26 at New York: Started at DE...made one assisted tackle...5.2 vs. Philadelphia: Started at DE... was an all-around force for the Gladiators against Philadelphia, recording four tackles, one sack and a forced fumble on defense and catching one pass for five yards and his second touchdown of the season...5.9 vs. Orlando: Started at DE...was all over the field, finishing with two tackles, one sack, one forced fumble and one pass breakup to earn Defensive Player of the Game honors...5.17 at Colorado: Started at DE...recorded 3.0 tackles... came up big with a forced fumble in the fourth quarter, allowing DB Alphonso Hodge to recover it and the Gladiators eventually scored the game-winning touchdown...5.23 at Tampa Bay: Started at DE...totaled 2.0 tackles and two quarterback hurries in the loss...5.31 vs. Dallas: Started at DE... recorded three total tackles on the night (two solo, two assisted)....6.7 vs. Chicago: Started at DE...made one solo tackle on defense and caught his third touchdown pass of the season on a five-yard pass from QB Raymond Philyaw in the first quarter...6.14 at Philadelphia: Started at DE...made one solo tackle

PLAYOFFS: 6.30 vs. Orlando: Listed as Inactive...**7.7 at Georgia:** Started at DE...appeared in his first playoff game of the 2008 season after being listed inactive for the Wild Card round versus Orlando...tallied one tackle on defense in the win...**7.12 at Philadelphia:** Started at DE...recorded 2.0 tackles (one solo, two assists) in the Gladiators National Conference Championship loss to the Soul.

Offense		Defense		Special Teams		
REG SEASON Receptions: 3 Yards: 12 TD: 3	POSTSEASON Receptions: N/A Yards: N/A TD: N/A	REG SEASON Tackles: 27.5 Solo: 20 Assists: 15 Sacks: 6.5	POSTSEASON Tackles: 3.0 Solo: 2 Assists: 2 Sacks: 0	REG SEASON Kick Ret: 1 Yards: 0 Avg: 0 TD: 0	POSTSEASON Kick Ret: N/A Yards: N/A Avg: N/A TD: N/A	
Rushes: N/a Yards: N/A TD: N/A	Rushes: N/A Yards: N/A TD: N/A	FL: 8.0 INT's: 0 PBU: 3 FF: 4 FR: 0 TD: 0	TFL: 0 INT's: 0 PBU: 0 FF: 0 FR: 0 TD: 0	10:0	ID: NA	



2008 Postseason Media Guide RELEASED OR WAIVED PLAYERS

Donovan Arp - DL

6-3 • 285 • Louisville • 5 yrs. exp.

Season Highlights:

3.3 vs. New York: Injured Reserve...3.9 vs. Utah: Injured Reserve...3.15 at Columbus: Injured Reserve...3.21 at New Orleans: Injured Reserve...4.5 at Dallas: Injured Reserve...4.8: Traded to Grand Rapids.

Cornelius Bonner - WR

6-0 • 170 • Cincinnati • 7 yrs. exp.

Season Highlights:

3.3 vs. New York: Saw action at WR...made one tackle on special teams...**3.9 vs. Utah:** Saw action at WR...made four catches for 71 yards, including his first touchdown of the season...also had an assisted tackle on special teams...**3.15 at Columbus:** Saw action at WR...recorded three catches for 25 yards and a long of nine...added an assisted tackle on defense...**3.21 at New Orleans:** Started at WR...recorded just two catches, but totaled 77 yards and two touchdowns...caught both touchdown passes from backup quarterback Jose Davis who replaced Raymond Philyaw in the third quarter...both receptions were for 31 and 46 yards, respectively...**3.31:** Released.

Offe	Offense		Defense		Special Teams	
REG SEASON Receptions: 9 Yards: 173 TD: 3	POSTSEASON Receptions: N/A Yards: N/A TD: N/A	REG SEASON Tackles: N/A Solo: N/A Assists: N/A Sacks: N/A	POSTSEASON Tackles: N/A Solo: N/A Assists: N/A Sacks: N/A	REG SEASON Kick Ret: N/A Yards: N/A Avg: N/A TD: N/A	POSTSEASON Kick Ret: N/A Yards: N/A Avg: N/A TD: N/A	
Rushes: N/A Yards: N/A TD: N/A	Rushes: N/A Yards: N/A TD: N/A	TFL: N/A INT'S: N/A PBU: N/A FF: N/A FR: N/A TD: N/A	TFL: N/A INT's: N/A PBU: N/A FF: N/A FR: N/A TD: N/A			

Ryan Bowers - WR

6-1 • 210 • Presbyterian College • 2 yrs. exp.

Season Highlights:

3.3 vs. New York: Started at DB...finished tied for second on the team with seven total tackles (six solo, two assisted)...**3.9 vs. Utah:** Started at DB...finished the game with five total tackles and a pass breakup...**3.15 at Columbus:** Started at DB...recorded 4.5 tackles (four solo, one assist)... notched a half-tackle for a loss of one yard...**3.21 at New Orleans:** Started at DB...recorded 4.0 tackles (all four solo) in the loss...**3.31:** Waived.

Offense		Defense		Special Teams	
REG SEASON Receptions: N/A Yards: N/A TD: N/A Rushes: N/A Yards: N/A TD: N/A	POSTSEASON Receptions: N/A Yards: N/A TD: N/A Rushes: N/A Yards: N/A TD: N/A	REG SEASON Tackles: 20.5 Solo: 18 Assists: 5 Sacks: 0 TFL: 0.5 INT's: 0 PBU: 1 FF: 0 FR: 0 TD: 0	POSTSEASON Tackles: N/A Solo: N/A Assists: N/A Sacks: N/A TFL: N/A INT's: N/A PBU: N/A FF: N/A FR: N/A TD: N/A	REG SEASON Kick Ret: N/A Yards: N/A Avg: N/A TD: N/A	POSTSEASON Kick Ret: N/A Yards: N/A Avg: N/A TD: N/A



Jose Davis - QB

6-1 • 200 • Kent State • 5 yrs. exp.

Season Highlights:

3.3 vs. New York: Active as the backup quarterback, holding on all PATs...**3.9 vs. Utah:** Active as the backup quarterback, holding on all PATs...**3.15 at Columbus:** Served as the backup quarterback to Raymond Philyaw, seeing time on special teams...**3.21 at New Orleans:** Active as the backup quarterback, replacing starter Raymond Philyaw in the third quarter...completed 6-of-10 passes for 115 yards, two touchdowns and two interceptions in his Gladiators debut...connected with Cornelius Bonner for his first touchdown pass – a 31-yard pass...also served as the holder on all of Jason Ball's kicking attempts...**3.31:** Released.

	OFFENSE											
Davis	ATT	CMP	YDS	CMP %	YDS/ATT	TD	TD%	INT	INT%	LONG	SACK/LOST	RATING
	10	6	115	60.0	11.50	2	20.0	2	20.0	46t	1/4	100.0

Andy McCullough - WR

6-4 • 220 • Tennessee • 6 yrs. exp.

Season Highlights:

3.3 vs. New York: Started at WR...scored a touchdown on a 37 yard pass from QB Raymond Philyaw on the first play from scrimmage against the Dragons...finished the game with four catches for 55 yards...**3.9 vs. Utah:** Started at WR...hauled in eight catches for 80 yards in the victory...**3.15 at Columbus:** Started at WR...caught two passes for 21 yards...recovered the onside kick attempt at the end of the game, preserving the victory...**3.18**: Released.

Offense		Defense		Special Teams	
REG SEASON Receptions: 14 Yards: 156 TD: 1	POSTSEASON Receptions: N/A Yards: N/A TD: N/A	REG SEASON Tackles: 4.0 Solo: 3 Assists: 2 Sacks: 0.0	POSTSEASON Tackles: N/A Solo: N/A Assists: N/A Sacks: N/A	REG SEASON Kick Ret: N/A Yards: N/A Avg: N/A TD: N/A	POSTSEASON Kick Ret: N/A Yards: N/A Avg: N/A TD: N/A
Rushes: N/A Yards: N/A TD: N/A	Rushes: N/A Yards: N/A TD: N/A	TFL: 0.0 INT's: 0 PBU: 0 FF: 0 FR: 0 TD: 0	TFL: N/A INT's: N/A PBU: N/A FF: N/A FR: N/A TD: N/A	ID. NA	TD. N/A

Kendrick Mosley - WR

6-2 • 210 • Western Michigan • R yr. exp.

Season Highlights:

3.3 vs. New York: Injured Reserve...3.9 vs. Utah: Injured Reserve...3.15 at Columbus: Injured Reserve...3.21 at New Orleans: Injured Reserve...4.5 at Dallas: Injured Reserve...4.11 vs. Colorado: Injured Reserve...4.19 at Los Angeles: Injured Reserve...4.26 at New York: Injured Reserve...5.2 vs. Philadelphia: Injured Reserve...5.9 vs. Orlando: Injured Reserve...5.17 at Colorado: Injured Reserve...5.23 at Tampa Bay: Injured Reserve...5.31 vs. Dallas: Injured Reserve...6.3: Waived.



Chris Royal - DB

5-10 • 190 • Marshall • R yr. exp.

Season Highlights:

3.3 vs. New York: Practice Squad...**3.9 vs. Utah:** Practice Squad...**3.15 at Columbus:** Practice Squad...**3.21 at New Orleans:** Practice Squad...**4.5 at Dallas:** Practice Squad...**4.11 vs. Colorado:** Practice Squad...**4.15:** Waived.

Sean Scott - WR/LB

6-2 • 210 • Millersville • 5 yrs. exp.

Season Highlights:

3.3 vs. New York: Injured Reserve...**3.9 vs. Utah:** Injured Reserve...**3.15 at Columbus:** Injured Reserve...**3.21 at New Orleans:** Injured Reserve...**4.5 at Dallas:** Injured Reserve...**4.11 vs. Colorado:** Injured Reserve...**4.18:** Activated from Injured Reserve...**4.19 at Los Angeles:** Appeared in his first game of the season on defense and special teams...totaled 0.5 tackle...**4.22:** Released.

Offense		Defense		Special Teams	
REG SEASON Receptions: N/A Yards: N/A TD: N/A	POSTSEASON Receptions: N/A Yards: N/A TD: N/A	REG SEASON Tackles: 0.5 Solo: 0 Assists: 0.5	POSTSEASON Tackles: N/A Solo: N/A Assists: N/A	REG SEASON Kick Ret: N/A Yards: N/A Avg: N/A	POSTSEASON Kick Ret: N/A Yards: N/A Avg: N/A
Rushes: N/A Yards: N/A TD: N/A	Rushes: N/A Yards: N/A TD: N/A	Sacks: 0 TFL: 0 INT's: 0 PBU: 0 FF: 0 FR: 0 TD: 0	Sacks: N/A TFL: N/A INT'S: N/A PBU: N/A FF: N/A FR: N/A TD: N/A	TD: N/A	TD: N/A

Tony Scott - DB

5-10 • 190 • North Carolina State • 4 yrs. exp.

Season Highlights:

3.3 vs. New York: Inactive...**3.9 vs. Utah:** Inactive...**3.15 at Columbus:** Inactive...**3.21 at New Orleans:** Active for the game, appearing on defense, making his Gladiators debut...recorded 4.5 tackles (four solo, one assist) and one pass break up in the loss...**4.5 at Dallas:** Started at DB...finished second on the team with 4.5 tackles, as well as breaking up one pass...**4.11 vs. Colorado:** Started at DB...recorded 4.5 tackles for the third straight game...made his first career interception in the second quarter, returning it 26 yards...**4.19 at Los Angeles:** Started at DB...tallied 3.5 tackles...**4.26 at New York:** Inactive...**5.2 vs. Philadelphia:** Inactive...**5.8:** Released.

Offense		Defense		Special Teams	
REG SEASON Receptions: N/A Yards: N/A TD: N/A Rushes: N/A Yards: N/A TD: N/A	POSTSEASON Receptions: N/A Yards: N/A TD: N/A Rushes: N/A Yards: N/A TD: N/A	REG SEASON Tackles: 17 Solo: 14 Assists: 6 Sacks: 0 TFL: 0 INT's: 1-26 PBU: 2 FF: 0 FR: 0 TD: 0	POSTSEASON Tackles: N/A Solo: N/A Assists: N/A Sacks: N/A TFL: N/A INT's: N/A PBU: N/A FF: N/A FR: N/A TD: N/A	REG SEASON Kick Ret: N/A Yards: N/A Avg: N/A TD: N/A	POSTSEASON Kick Ret: N/A Yards: N/A Avg: N/A TD: N/A



Mark Word - DB

6-6 • 290 • Jacksonville State • 1 yr. exp.

Season Highlights:

5.1: Signed by the Gladiators...**5.2 vs. Philadelphia:** Appeared in the game on defense, recording two solo tackles in his first game with the Gladiators...**5.6:** Waived.

Offense		Defense		Special Teams		
REG SEASON Receptions: N/A Yards: N/A TD: N/A	POSTSEASON Receptions: N/A Yards: N/A TD: N/A	REG SEASON Tackles: 2.5 Solo: 2 Assists: 0.5 Sacks: 0	POSTSEASON Tackles: N/A Solo: N/A Assists: N/A Sacks: N/A	REG SEASON Kick Ret: N/A Yards: N/A Avg: N/A TD: N/A	POSTSEASON Kick Ret: N/A Yards: N/A Avg: N/A TD: N/A	
Rushes: N/a Yards: N/A TD: N/A	Rushes: N/A Yards: N/A TD: N/A	FFL: 0 INT's: 0 PBU: 0 FF: 0 FR: 0 TD: 0	TFL: N/A INT'S: N/A PBU: N/A FF: N/A FR: N/A TD: N/A			





2008 FINAL STATISTICS



PARTICIPATION CHART

	NY	UT	@CLB	@NO	@DAL	COL	@LA	@NY	PHI	ORL	@COL	@TB	DAL	CHI	@PHI	CLB	ORL	@GEO	@PHI	GP/GS/DNP/IA
Player	3/3	3/9	3/15	3/21	4/5	4/11	4/19	4/26	5/2	5/9	5/17	5/23	5/31	6/7	6/14	6/21	6/30	7/7	7/12	
Amey, Otis	WR	WR	WR	WR	WR	WR	WR	WR	WR	WR	WR	WR	WR	WR	WR	WR	WR	WR	WR	19/19/0/0
Arp, Donovan	IR	IR	IR	IR	IR	Ν	Ν	Ν	Ν	Ν	N	Ν	Ν	Ν	Ν	Ν	Ν	N	Ν	0/0/0/0
Ball, Jason	Х	Х	Х	Х	Х	Х	Х	Х	Х	Х	Х	Х	Х	Х	Х	Х	Х	Х	Х	19/0/0/0
Bonner, Cornelius	Х	Х	Х	WR	N	N	N	N	Ν	N	N	N	Ν	N	N	Ν	N	N	N	4/1/0/0
Bowers, Ryan	DB	DB	DB	DB	Ν	Ν	Ν	Ν	Ν	N	N	Ν	Ν	N	N	N	N	N	N	4/4/0/0
Davey, Rohan	Ν	N	N	N	DNP	DNP	DNP	DNP	DNP	DNP	DNP	DNP	DNP	Х	DNP	DNP	DNP	DNP	DNP	5/3/12/0
Davis, Jose	Х	Х	Х	Х	N	N	N	N	N	N	N	N	N	N	N	N	N	N	N	40/0/0
Demary, Silas	DE	DE	IA	IA	DE	IR	IR	IR	IR	DE	DE	DE	DE	DE	DE	DE	DE	DE	DE	13/13/0/2
Gibson, Aaron	Ν	N	G	Х	Х	G	G	G	G	IA	G	IR	IR	IR	IR	IR	IR	IR	IR	8/6/0/1
Hodge, Alphonso	N	N	N	N	N	PS	DB	DB	DB	DB	DB	DB	DB	DB	DB	DB	DB	DB	DB	13/13/0/0
Hefflin, Brandon	DB	DB	DB	DB	DB	DB	DB	DB	DB	DB	DB	DB	DB	DB	DB	DB	DB	DB	DB	19/19/0/0
Heimburger, Craig	С	G	IR	IR	IR	TE	С	С	С	G	С	С	С	С	С	С	С	С	С	16/16/0/0
Hymes, Randy	N	N	N	N	N	N	N	N	N	N	N	N	PS	PS	PS	Х	Х	Х	Х	4/0/0/0
Jackson, Marlion	FB	FB	FB	FB	FB	FB	FB	FB	FB	FB	FB	FB	FB	FB	FB	FB	FB	FB	FB	19/19/0/0
Johnson, Ron	N	N	N	N	N	N	Ν	N	N	N	N	N	RR	WR	WR	IA	IA	IA	IA	15/14/0/4
Jones, Kimani	TE	TE	TE	TE	TE	Х	TE	TE	TE	TE	TE	TE	TE	TE	TE	TE	TE	TE	TE	19/18/0/0
Marshall, Wilils	N	N	N	N	WR	WR	WR	WR	WR	WR	WR	WR	WR	IA	Х	WR	WR	WR	WR/JLB	16/15/0/1
McCauley, Tango	G	DNP	Х	G	G	IR	IR	IR	IR	DNP	IA	G	G	G	G	G	G	G	G	12/11/2/1
McCullough, Andy	WR	WR	WR	N	N	N	N	N	N	N	N	N	N	N	N	N	N	N	N	4/4/0/0
Minucci, Joe	DE	DE	DE	DE	DE	DE	DE	DE	DE	DE	DE	DE	DE	DE	DE	IA	IA	DE	DE	17/17/0/2
Mosley, Kendrick	IR	IR	IR	IR	IR	IR	IR	IR	IR	IR	IR	IR	IR	N	N	N	N	N	N	0/0/0/0
Narcisse, Antonio	IA	С	С	С	С	С	IA	DNP	Х	С	Х	IA	IA	IA	IA	IA	IA	IA	IA	8/7/2/8
Phillips, Al	N	N	N	N	Ν	Ν	Ν	N	Ν	N	N	N	N	PS	PS	PS	PS	PS	PS	0/0/0/0
Philyaw, Raymond	QB	QB	QB	QB	QB	QB	QB	QB	QB	QB	QB	QB	QB	QB	QB	QB	QB	QB	QB	19/19/0/0
Redd, Robert	WR	WR/DE		WR	WR	WR	WR	WR	WR	WR	WR	WR	WR	WR	WR	WR	WR	WR	WR	19/19/0/0
Reed, Elex	IR	IR	IR	IR	IR	Х	IR	IR	IR	IR	IR	IR	IR	IR	IR	IA	IA	IA	IA	1/0/0/4
Richardson, Ramon	Х	Х	DE	DE	NG	DE	DE	DE	DE	NG	IA	Х	Х	Х	IA	DE	DE	IA	NG	16/11/0/3
Riley, Karon	MLB	MLB	MLB	MLB	MLB	MLB	MLB	MLB	MLB	MLB	MLB	MLB	MLB	MLB	MLB	MLB	MLB	MLB	MLB	19/19/0/0
Royal, Chris	PS	PS	PS	PS	PS	PS	Ν	N	Ν	N	N	N	N	N	N	N	N	N	N	0/0/0/0
Rue, Joshua	IR	IR	IR	IR	IR	IR	Х	Х	Х	Х	Х	Х	Х	Х	Х	Х	Х	Х	Х	13/0/0/0
Scott, Sean	IR	IR	IR	IR	IR	IR	Х	N	N	N	N	N	N	N	N	N	N	N	N	2/0/0/0
Scott, Tony	IA	IA	IA	Х	DB	DB	DB	IA	IA	N	N	N	N	N	N	N	N	N	N	4/3/0/5
Shaw, Bryant	NG	NG	NG	NG	Х	NG	NG	NG	IA	IA	NG	NG	NG	NG	NG	NG	NG	NG	Х	17/15/0/2
Teems, Alex	DB	IA	DB	DB	DB	DB	IA	DB	DB	DB	DB	DB	DB	DB	DB	DB	DB	DB	DB	17/17/0/2
Word, Mark	N	N	N	N	N	N	N	N	Х	N	N	N	N	N	N	N	N	N	N	2/1/0/0
Wright, Sakeen	JLB	JLB	JLB	JLB	JLB	JLB	JLB	JLB	JLB	JLB	JLB	JLB	JLB	JLB	JLB	JLB	JLB	JLB	IA	18/18/0/1

(X-played) (N-not with team) (SUS-suspended) (IR-Injured Reserve) (IA-inactive) (DNP-did not play) (PS-Practice Squad)(RR-Refused to Report) Offense = WR – Wide Receiver: QB – Quarterback: TE – Tight End: FB – Full Back: C – Center: G- Guard Defense = DB – Defensive Back: MLB – Mac Linebacker: JLB – Jack Linebacker: DE – Defensive Tackle: NG – Nose Guard

STARTING LINEUPS

OFFENSE NY (3/3) UT (3/9) @ CLB (3/15) @ NO (3/21) @ DAL (4/5) COL (4/11) @ LA (4/19) @ NY (4/26) PHI (5/2) ORL (5/9) @ COL (5/17) @ TB (5/23) DAL (5/31) CHI (6/74) COL (6/21) PLAYOFFS ORL (6/30) @ GEO (7/7) @ PHI (7/12)	QB Philyaw	WR Redd Redd Redd Redd Redd Redd Redd Re	WR Amey Amey Amey Amey Amey Amey Amey Amey	WR McCullough McCullough Bonner Marshall Marshall Marshall Marshall Marshall Marshall Marshall Marshall Marshall Marshall Marshall Johnson Johnson Marshall Marshall Marshall	G McCauley Heimburger McCauley McCauley Gibson Gibson Gibson Gibson Heimburger Gibson McCauley McCauley McCauley McCauley McCauley McCauley McCauley McCauley McCauley	C Heimburger Narcisse Narcisse Narcisse Narcisse Heimburger Heimburger Heimburger Heimburger Heimburger Heimburger Heimburger Heimburger Heimburger Heimburger Heimburger Heimburger Heimburger Heimburger Heimburger Heimburger Heimburger Heimburger	TE Jones Jones Jones Jones Heimburger Jones Jones Jones Jones Jones Jones Jones Jones Jones Jones Jones Jones Jones Jones	FB Jackson Jackson Jackson Jackson Jackson Jackson Jackson Jackson Jackson Jackson Jackson Jackson Jackson Jackson Jackson Jackson Jackson Jackson
DEFENSE NY (3/3) UT (3/9) @ CLB (3/15) @ NO (3/21) @ DAL (4/5) COL (4/11) @ LA (4/19) @ NY (4/26) PHI (5/2) ORL (5/9) @ COL (5/17) @ TB (5/23) DAL (5/31) CHI (6/7) @ PHI (6/14) COL (6/21) PLAYOFFS ORL (6/30) @ GEO (7/7) @ PHI (7/12)	DE Demary Demary Richardson Richardson Richardson Richardson Richardson Demary Demary Demary Demary Demary Demary Demary Demary Demary Demary Demary Demary	NG Shaw Shaw Shaw Richardson Shaw Shaw Word Richardson Shaw Shaw Shaw Shaw Shaw Shaw Shaw Shaw	DE Minucci Minucci Minucci Minucci Minucci Minucci Minucci Minucci Minucci Minucci Minucci Minucci Richardson Richardson Minucci Minucci	MLB Riley	JLB Wright Marshall	DB Bowers Bowers Bowers T. Scott T. Scott T. Scott Hodge Hodge Hodge Hodge Hodge Hodge Hodge Hodge Hodge Hodge Hodge Hodge Hodge	DB Teems Redd Teems Teems Teems Hodge Teems Teems Teems Teems Teems Teems Teems Teems Teems Teems	DB Hefflin Hefflin Hefflin Hefflin Hefflin Hefflin Hefflin Hefflin Hefflin Hefflin Hefflin Hefflin Hefflin Hefflin Hefflin



Cleve	eland Gladiators (9-7)			
3.3	NEW YORK DRAGÒNS	W	61-49	17, 391
3.9	UTAH BLAZE	W	66-63	14,765
3.15	@ Columbus Destroyers	W	59-57	15,936
3.21	@ New Orleans VooDoo	L	24-63	13,027
4.5	@ Dallas Desperados	L	51-58	11,497
4.11	Colorado Crush	L	66-69	15,079
4.19	@ Los Angeles Avengers	W	83-69	13,863
4.26	@ New York Dragons	L	39-56	9,991
5.2	PHILADELPHIA ŠOUL	W	67-55	13,721
5.9	ORLANDO PREDATORS	W	62-43	13,808
5.17	@ Colorado Crush	W	50-46	11,214
5.23	@ Tampa Bay Storm	L	48-58	15,976
5.31	DALLAS DEŠPERADOS	L	52-68	11,717
6.7	CHICAGO RUSH	W	65-44	11,377
6.14	@ Philadelphia Soul	L	61-62	16,637
6.21	COLUMBUS DESTROYERS	W	47-35	14,397

TEAM STATS	Cleveland	Opponent
Total First Downs	331	368
Rushing	57	32
Passing	230	280
Penalty	44	56
3rd Down: Made/Att.	39/95	55/111
3rd Down Pct.	41.1	49.5
4th Down: Made/Att.	13/23	18/34
4th Down Pct.	56.5	52.9
POSSESSION AVG.	29:11	30:49
TOTAL NET YARDS	4837	5004
Avg. Per Game	302.3	312.8
Total Plays	710	781
Avg. Per Play	6.8	6.4
NET YAŘDS RUSHING	495	278
Avg. Per Game	30.9	17.4
Total Rushes	154	120
NET YARDS PASSING	4342	4726
Avg. Per Game	271.4	295.4
Sacked/Yds. Lost	18/75	18/102
Gross Yds.	4417	4828
Att/Completions	538/366	643/434
Completion Percentage	68.0	67.5
Had Intercepted	12	12
PENALTIES/YARDS	137/805	121/750
FUMBLES/BALL LOST	17/11	27/16
TOUCHDOWNS	125	126
Rushing	31	20
Passing	81	100
Returns	7	6

PASSING	ΔΤΤ	CMP	V	าร	CMP%	Vdc/At	+ Т	р т
Opponents: 18	,				2			
Sacks: Minucci	6.5, Riley 5	5.5, Shaw 3	, Richard	son 1, D	emary 1, Te	, am 18		
2-Pt. Conv: Am							0	075
Opponents	125	20	100	6	109/110	8/16	0	895
Team	125	31	87	7	99/118	16/21	0	0 901
Riley Rue	1	0 1	0	0	0/0 0/0	0/0 0/0	0 0	6 6
McCullough	1 1	0	1 1	0	0/0	0/0	0	6
Jones	1	0	1	0	0/0	0/0	0	6
Hefflin	1	0	0	1	0/0	0/0	0	6
Wright	2	0	1	1	0/0	0/0	0	12
Richardson	2	1	1	0	0/0	0/0	0	12
Philyaw	3	2	1	0	0/0	0/0	0	18
Minucci	3	0	3	Ō	0/0	0/0	Ō	18
Hymes	3 3	Õ	3	Ő	0/0	0/0	Õ	18
Bonner TM		ŏ	3	Ő	0/0	0/0	ŏ	18
Marshall TM	6	3	3 3 3 3 3	Ő	0/0	0/0	Ő	38
Marshall LG	8	5		Ő	0/0	0/0	0	50
Johnson TM	1	0	1	0	0/0	0/0	0	6
Johnson LG	20 11	0	10	4	0/0	0/0	0	66
Ball Redd	20	0 0	16	4	0/0	0/0	0 0	147 120
Jackson	27 0	23	4 0	0	0/0 99/118	0/0 16/21	0	162
Amey	50	1	48	1	0/0	0/0	0	302
SCORING	TD	Ru	Pa	Rt	PAT	FG	S	PTS
Opponents	181	28	4	173	257	1	0	895
Gladiators	200	25	7	185	259)	0	901
Team	1	2		3	4		OT	PTS
SCORE B	Y PERIO	DS						

	u	a	U	u		-	
RUSHING Jackson Rue Philyaw Davey LG Marshall LG Marshall TM Amey Johnson LG Richardson Redd TEAM OPPONENTS	No. 108 12 16 7 17 6 9 1 2 1 2 1 154 120	Yds. 356 63 51 45 41 21 5 1 1 -2 495 278	Avg. 3.3 5.3 3.2 6.4 2.4 3.5 0.6 1.0 0.5 -2.0 3.2 2.3	Long 32t 28 12 14 13 8t 4t 1 1t -2t 32t 18	TD 23 1 2 0 5 3 1 0 1 0 31 20		
RECEIVING Redd Amey Johnson LG Johnson TM Marshall LG Marshall TM Jackson McCullough Bonner TM Jones Hymes Minucci Wright Philyaw Riley Richardson TEAM OPPONENTS	No. 129 112 108 6 63 61 18 14 9 6 4 3 1 1 1 1 366 434	Yds. 1523 1516 999 43 635 616 238 156 173 20 78 12 27 6 6 3 4417 4828	Avg. 11.8 13.5 9.3 7.2 10.1 10.1 13.2 11.1 19.2 3.3 19.5 4.0 27.0 6.0 3.0 12.1 11.1	Long 37 45t 41 9t 34 34 39t 37t 46t 7 43t 46t 6t 6t 6t 6t 46t 44	TD 16 48 11 1 3 4 1 3 1 1 1 1 87 100		
INTERCEPTI Wright Heffin Redd T. Scott Teems Hodge Riley TEAM OPPONENTS	ONS	No. 5 2 1 1 1 1 1 1 12 12	Yds. 39 45 50 26 25 0 -5 180 147	Avg. 7.8 22.5 50.0 26.0 25.0 0.0 -5.0 15.0 12.3	Long 20 45t 50t 26 25 0 -5 50t 41	TD 1 1 1 0 0 0 3 1	
KICKOFF RE Marshall (LG) Marshall (T M) Amey Redd Johnson LG Minucci Riley Wright TEAM OPPONENTS	TURNS	No. 52 33 28 28 1 1 1 1 92 87	Yds. 1009 670 517 417 0 2 3 1609 1499	Avg. 19.4 20.3 18.5 14.9 0.0 0.0 2.0 3.0 17.5 17.2	Long 52 52 50 33 0 0 2 3 52 56t	TD 0 0 0 0 0 0 0 0 0 0 1	
COMBINED F Amey Johnson (LG) Marshall (LG) Marshall (T M) Minucci Redd Riley Shaw Wright TEÂM OPPONENTS	RETURN	S Ret. 32 1 52 33 1 28 1 1 97 92	Yds. 618 0 1009 670 0 417 2 0 3 1710 1581	Avg. TE 19.3 1 0.0 0 19.4 0 20.3 0 0.0 0 14.9 0 20.0 0 0.0 0 14.9 0 0.0 0 0.0 0 17.6 1 17.2 2)		
FIELD GOAL Ball TEAM OPPONENTS Ball: (28G, 32G) (22G) () (41G) (1 OPPONENTS: (- (37N, 21G) (33B	4/4 4/4 0/1 (21G, 46G 9G) (28N) 46N), () (27	(18G, 260	G)				

ATT 525	CMP 358	YDS 4287	CMP%	Yds/Att. 8 17	TD 83	TD%	INT	INT%	LONG	SACK/LOST	RATING 124.5
117	68	858	58.1	7.33	15	12.8	5	4.3	43	4/19	95.3
2	1	9	50.0	4.50	1	50.0	0	0.0	9t	0/0	102.1
10	6	115	60.0	11.50	2	20.0	2	20.0	46t	1/4	100.0
1	1	6	100.0	6.00	1	100.0	0	0.0	6t	0/0	131.3
538	366	4417	68.0	8.21	87	16.2	12	2.2	46t	18/75	123.3
643	434	4828	67.5	7.51	100	16.2	11	1.8	44	18/102	120.7
	525 117 2 10 1	525 358 117 68 2 1 10 6 1 1 538 366	$\begin{array}{cccccccccccccccccccccccccccccccccccc$	$\begin{array}{cccccccccccccccccccccccccccccccccccc$	$\begin{array}{cccccccccccccccccccccccccccccccccccc$	525 358 4287 68.2 8.17 83 117 68 858 58.1 7.33 15 2 1 9 50.0 4.50 1 10 6 115 60.0 11.50 2 1 1 6 100.0 6.00 1 538 366 4417 68.0 8.21 87	525 358 4287 68.2 8.17 83 15.8 117 68 858 58.1 7.33 15 12.8 2 1 9 50.0 4.50 1 50.0 10 6 115 60.0 11.50 2 20.0 1 1 6 100.0 6.00 1 100.0 538 366 4417 68.0 8.21 87 16.2	525 358 4287 68.2 8.17 83 15.8 10 117 68 858 58.1 7.33 15 12.8 5 2 1 9 50.0 4.50 1 50.0 0 10 6 115 60.0 11.50 2 20.0 2 1 1 6 100.0 6.00 1 100.0 0 538 366 4417 68.0 8.21 87 16.2 12	525 358 4287 68.2 8.17 83 15.8 10 1.9 117 68 858 58.1 7.33 15 12.8 5 4.3 2 1 9 50.0 4.50 1 50.0 0 0.0 10 6 115 60.0 11.50 2 20.0 2 20.0 1 1 6 100.0 6.00 1 100.0 0 0.0 538 366 4417 68.0 8.21 87 16.2 12 2.2	$ \begin{array}{cccccccccccccccccccccccccccccccccccc$	525 358 4287 68.2 8.17 83 15.8 10 1.9 45t 17/71 117 68 858 58.1 7.33 15 12.8 5 4.3 43 4/19 2 1 9 50.0 4.50 1 50.0 0 0.0 9t 0/0 10 6 115 60.0 11.50 2 20.0 2 20.0 46t 1/4 1 1 6 100.0 6.00 1 100.0 0 0.0 6t 0/0 538 366 4417 68.0 8.21 87 16.2 12 2.2 46t 18/75



RUSHING

Jackson

Rue Marshall

Philyaw

Redd Amey

Marshall

Hymes Rúe

Jackson TEAM

Hefflin TEAM

Marshall

Amey Jackson

Redd

MISC

TEAM

Amey Jackson

MISC

Redd

TFAM

Ball TEAM

OPPONENTS

OPPONENTS

OPPONENTS

FIELD GOALS

Ball: (23G, 27G) () (35N) OPPONENTS:

OPPONENTS

OPPONENTS

INTERCEPTIONS

KICKOFF RETURNS

COMBINED RETURNS

TEÁM OPPONENTS

RECEIVING

6 47 101

Yds. 399 333

158 104

20

19

1033

904

No.

2 2 3

No.

9

6

1

1

. 18 14

Ret. Yds.

1

1

6 19

15 300

1-19

0/0

0/0

0/0

Avg. 2.3 2.5 8.0

2.0

2.6 3.9

Avg. 13.3 15.1

12.2 20.8

10.0

9.5 14.0

11.9

Yds.

5

5 9

Yds.

122

255 300

14 -2 15

106 17.7

255

20-39

2/2 2/2 0/0

No.

8

6 1

3

18 26

No. 30 22

13 5 2

2 74

76

Long

. 10t 8t

10

10t 14

Long

42t

35t 33t

11

16 42t

31t

Avg. 2.5 2.5 3.0

Avg. 13.6 17.7

14.0 -2.0 15.0

14.2 21.4

Avg. 14.0 TD

13.4 0

20.0 2

30-39

0/1 0/1

0/0

0 -2.0

0 0 15.0

TD

2 1

Ó

4 4

TD 9 5

2 4

0

0 20 24

Long

5 5 9

Long

40-49

0/0

0/0

0/0

TD

0 0 0

TD

50+

0/1 0/1 0/0

6.30 ORLANDO P 7.7 @ Georgia Fo	.7 @ Georgia Force (Divisional Round) W 73-70 10,173												
TEAM STATS Total First Downs Rushing Passing Penalty 3rd Down: Made/At 3rd Down: Made/At 4th Down Pct. 4th Down Pct. POSSESSION AVG. TOTAL NET YARDS Avg. Per Game Total Plays Avg. Per Game Total Rushes NET YARDS RUSHING Avg. Per Game Total Rushes NET YARDS PASSING Avg. Per Game Sacked/Yds. Lost Gross Yds. Att/Completions Completion Percent Had Intercepted PENALTIES/YARDS FUMBLES/BALL LOST TOUCHDOWNS Rushing Passing Returns	47.4 2/8 25.0 32:09 1047 349.0 148 7.1 47 15.7 18 1000 333.3 4/33 1033 126/74	Opponent 71 7 55 9 10/15 66,7 3/4 75,0 27:51 997 332.3 133 7.5 101 33.7 26 896 298.7 1/8 904 106/76 71.7 2 2 23/187 6/5 30 4 24 2											
SCORE BY PERITeam1Gladiators28Opponents48	ODS 2 67 62	3 4 48 34 48 48	4 0	PTS 177 206									
SCORING TD Redd 9 Amey 5 Ball 0 Hymes 4 Marshall 3 Rue 2 Hefflin 1 Jackson 1 TEAM 25 Opponents 30 2-Pt. Conv: TEAM 0-0, C Sacks: Riley 1, Team 1, 0		Rt PAT 0 0 0 21/25 0 0 0 0 0 0 0 0 0 0 0 0 1 0 2 26/28	FG S 0 0 2/4 0 0 0 0 0 0 0 0 0 0 0 0 0 0 0 0 0 0 0 0 0 0/0 0	PTS 54 30 27 24 18 12 6 6 6 177 206									

PASSING	ATT	СМР	YDS	CMP%	Yds/Att.	TD	TD%	INT	INT%	LONG	SACK/LOST	RATING
Philyaw	126	74	1033	58.7	8.20	20	15.9	3	2.4	43t	4/33	114.8
TEĂM	126	74	1033	58.7	8.20	20	15.9	3	2.4	43t	4/33	114.8
OPPONENTS	106	76	904	71.7	8.53	24	22.6	2	1.9	31t	1/8	129.1





2008 CLEVELAND GLADIATORS REGULAR SEASON DEFENSIVE

		TAC	KLES						FUMBLES		BLO	CKED
DEFENSIVE LEADERS	GP	Solo	Ast.	Total	TFL	Sacks	Int-Yds	PBU	Rcv-Yds	FF	Kick	Saf
Brandon Hefflin	16	89	42	110.0	0.0	0	2-45	18	2-0	2	-	-
Alex Teems	14	66	33	82.5	0.0	0	1-25	4	2-0	3	-	-
Sakeen Wright	16	41	45	63.5	1.0	0	5-39	8	-	2	-	-
Alphonso Hodge	10	54	12	60.0	1.5	0	1-0	10	1-2	0	-	-
Karon Riley	16	29	27	42.5	8.0	5.5	15	3	1-0	4	-	-
Joe Minucci	16	20	15	27.5	8.0	6.5	-	3	-	4	-	-
Bryant Shaw	14	17	2	18.0	3.0	3.0	-	0	2-0	2	-	-
Tony Scott	4	14	6	17.0	0.0	0	1-26	2	-	0	-	-
Ron Johnson	16	12	9	16.5	0.0	0	-	1	-	0	-	-
Robert Redd	16	10	8	14.0	0.0	0	1-50	0	5-14	0	-	-
Ramon Richardson	13	7	10	12.0	2.0	1	-	0	2-0	0	-	-
Willis Marshall	14	8	4	10.0	0.0	0	-	1	-	0	-	-
Silas Demary	12	8	3	9.5	3.0	1	-	5	-	0	-	-
Joshua Rue	10	7	5	9.5	1.0	0	-	0	1-0	0	1	-
Jason Ball	16	8	1	8.5	0.0	0	-	0	-	0	-	-
Kimani Jones	16	5	2	6.0	1.0	0	-	0	-	0	-	-
Andy McCullough	3	3	2	4.0	0.0	0	-	0	-	0	-	-
Marlion Jackson	16	2	3	3.5	0.0	0	-	0	-	0	-	-
Mark Word	2	2	1	2.5	0.0	0	-	0	-	0	-	-
Otis Amey	16	1	0	1.0	0.0	0	-	0	-	0	-	-
Antonio Narcisse	8	1	0	1.0	0.0	0	-	0	-	0	-	-
Elex Reed	1	0	1	0.5	0.0	0	-	0	-	0	-	-
Rohan Davey	6	0	0	0.0	0.0	0	-	0	-	0	-	-
Raymond Philyaw	16	0	0	0.0	0.0	0	-	0	-	0	-	-
TEAM	16	25	0	25.0	1.0	1	-	0	-	0	-	-
TOTALS	16	438	230	553.0	30.0	18	12-180	55	16-16	17	1	0
OPPONENTS	16	422	228	536.0	42.0	18	12-147	37	11-16	10	6	0

INTERCEPTIONS (12)

- 5: Sakeen Wright
- 2: Brandon Hefflin
- 1: Karon Riley
- 1: Robert Redd
- 1: Tony Scott
- 1: Alex Teems 1: Alphonso Hodge

QB SACKS (16.0)

- 6.5: Joe Minucci
- 5.5: Karon Riley
- 3.0: Bryant Shaw
- 1.0: Silas Demary

TOUCHDOWNS (3)

- 1: Sakeen Wright 1: Robert Redd
- 1: RODert Redu
- 1: Brandon Hefflin

SINGLE-GAME HIGHS

Tackles

12.0 - Alphonso Hodge 4.19 at LAA 11.5 - Brandon Hefflin 4.11 vs. COL 10.5 - Brandon Hefflin 3.3 vs. NYD 9.0 (3x) - *Brandon Hefflin 5.2 vs. PHI

Solo Tackles

12 - Alphonso Hodge 4.19 at LAA 9 (2x) - *Brandon Hefflin 4.11 vs. COL 8 (4x) - *Alphonso Hodge vs. COL

Assisted Tackles

6 (3x) - Alex Teems 6.7 vs. CHI 5 (6x) - *Brandon Hefflin 6.7 vs. CHI **Sacks** 2.0 (2x) - *Bryant Shaw 4.19 at LAA 1.0 (8x) - *Joe Minucci 5.9 vs. ORL

Interceptions

1 (12x) - *Alphonso Hodge 6.21 vs. CLB

PBU

5 - *Alphonso Hodge 4.26 at NYD



2008 CLEVELAND GLADIATORS POSTSEASON DEFENSIVE STATS

		ТАС	KLES						FUMBLES		BLO	CKED
DEFENSIVE LEADERS	GP	Solo	Ast.	Total	TFL	Sacks	Int-Yds	PBU	Rcv-Yds	FF	Kick	Saf
Brandon Hefflin	3	15	5	17.5	0.0	0	2-5	0	2-3	0	0	0
Alex Teems	3	14	3	15.5	0.0	0	0	1	1-15	1	0	0
Alphonso Hodge	3	13	0	13.0	0.0	0	0	1	0	0	0	0
Karon Riley	3	6	7	9.5	2.0	1	0	1	0	0	0	0
Sakeen Wright	2	5	3	6.5	0.0	0	0	0	1-0	2	0	0
Silas Demary	3	4	1	4.5	0.0	0	0	0	1-0	0	0	0
Joe Minucci	2	2	2	3.0	0.0	0	0	0	0	0	0	0
Joshua Rue	3	3	0	3.0	0.0	0	0	0	0	0	0	0
Willis Marshall	3	1	2	2.0	0.0	0	0	0	0	0	0	0
Robert Redd	3	2	0	2.0	0.0	0	0	0	0	0	0	0
Raymond Philyaw	3	1	1	1.5	0.0	0	0	0	0	0	0	0
Ramon Richardson	2	1	1	1.5	0.0	0	0	0	0	0	0	0
Randy Hymes	3	0	2	1.0	0.0	0	0	0	0	0	0	0
Bryant Shaw	3	1	0	1.0	0.0	0	0	1	0	0	0	0
Jason Ball	3	0	1	0.5	0.0	0	0	0	0	0	0	0
Otis Amey	3	0	0	0.0	0.0	0	0	0	0	0	0	0
(Team)	3	8	0	8.0	0.0	0	0	0	0	0	0	0
GLADIATORS	3	76	28	90.0	2.0	1	2-5	4	5-18	3	0	0
OPPONENTS	3	84	24	96.0	8.0	4	3-9	10	10-3	4	0	0

INTERCEPTIONS (2) 2: Brandon Hefflin

QB SACKS (1.0) 1.0: Karon Riley

TOUCHDOWNS (0)

SINGLE-GAME HIGHS

Tackles7.5 - Alex Teems 7.7 at GEO7.0 (3x) - *Brandon Hefflin 7.12 at PHI6.0 - Alphonso Hodge 6.30 vs. ORL

Solo Tackles

7 (2x) - Alex Teems 7.7 at GEO 6 (3x) *Brandon Hefflin 7.12. at PHI

Assisted Tackles

6 - Karon Riley 7.12 at PHI

3 - Sakeen Wright 6.30 vs. ORL

Sacks

1.0 - Karon Riley 6.30 vs. ORL

Interceptions

2 - Brandon Hefflin 6.30 vs. ORL

PBU

1 (4x) *Hodge/Teems/Riley/Shaw 6.30 vs. ORL



TOP OFFENSIVE PERFORMANCES

GLADIATORS

Passing Attempts

- 49 (2x) *Raymond Philyaw (7.12 at PHI) # Raymond Philyaw (6.30 vs. ORL) 48
- Raymond Philyaw (5.17 at COL) 40
- Raymond Philyaw (4.19 at LA) 39

Pass Completions

- Raymond Philyaw (4.19 at LA) 30 # Raymond Philyaw (6.30 vs. ORL) 29
- Raymond Philyaw (5.17 at COL) 28
- 26 (2x) Raymond Philyaw (6.14 at PHI)

Passing Yards

- # Raymond Philyaw (6.30 vs. ORL) 436
- Raymond Philyaw (4.19 at LA 411
- Raymond Philyaw (5.17 at COL) Raymond Philyaw (4.5 at DAL) 324
- 321

- Passing Touchdowns 9 Raymond Philyaw (4.19 at LA) 8 (2x) #*Raymond Philyaw (7.7 at GEO) 7 (2x) *Raymond Philyaw (5.9 vs. ORL)
- *Raymond Philyaw (6.21 vs. CLB) 6 (4x)
- Rushing Attempts
- Marlion Jackson (6.7 vs. CHI) 12
- 11 Marlion Jackson (5.2 vs. PHI)
- Marlion Jackson (3.15 at CLB) 8

Rushing Yards

- Marlion Jackson (3.3 vs. NYD) 62 49
- Marlion Jackson (5.2 vs. PHI) Marlion Jackson (3.15 at CLB) 42

Rushing Touchdowns4Marlion Jackson (5.2 vs. PHI)

*Marlion Jackson (5.31 vs. DAL) 3 (2x) 2 (5x) #*Marllion Jackson (7.7 at GEO)

Longest Rush

- Marlion Jackson (3.3 vs. NYD) 32T 28 Joshua Rue (6.7 vs. CHI) Marlion Jackson (5.2 vs. PHI) 25

Receptions

- Otis Amey (4.19 at LA) # Robert Redd (6.30 vs. ORL) 15 14
- Robert Redd (3.21 at NVD) 13
- #Robert Redd (7.12 at PHI) 11
- 10 (2x) *Robert Redd (5.31 vs. DAL)

Receiving Yards

Otis Amey (4.19 at LA) # Robert Redd (6.30 vs. ORL) #Robert Redd (7.12 at PHI) 208 204 152 132 Otis Amey (5.31 vs. DAL) 131 (2x) *Otis Amey (5.17 at COL)

Longest Reception

- Cornelius Bonner (3.21 at NVD)
- 45 (2x) *Otis Amey (6.7 vs. CHI) 43 Randy Hymes (6.21 vs. CLB)

All-Purpose Yards

- 238 Otis Amey (71Rcv, 167KR) (3.15 at CLB) #Robert Redd (152Rcv, 80KR) (7.12 at PHI) 232
- # Robert Redd (204Rcv, 16KR) (6.30 vs. ORL) 220
- Otis Amey (208Rcv, 5FGR) (4.19 at LA) 213
- Willis Marshall (117Rcv, 83KR) (4.11 at DAL) 200

Longest Field Goal

- 46 Jason Ball (6.21 vs. CLB)
- 41 Jason Ball (5.31 vs. DAL) 32 Jason Ball (3.3 vs. NYD)

TOP OFFENSIVE PERFORMANCES

OPPONENTS

Passing Attempts John Dutton (4.11 vs. COL)

Tim Hicks (4.19 at LAA) 45 43 (4x) *Matt Nagy (6.21 vs. CLB)

- Pass Completions 33 John Dutton (4.11 vs. COL)
- # Shane Stafford (6.30 vs. ORL) 30 31 (2x) *John Dutton (5.17 at COL)
- 29 (2x) #*Chris Greisen (7.7 at GEO)

Passing Yards

- Tim Hicks (4.19 at LA) 378
- # Shane Stafford (6.30 vs. ORL) 376
- Joe Germaine (3.9 vs. UTA) 374 Matt Nagy (3.15 at CLB) 351

Passing Touchdowns

- 8 (7x) #*Matt D'Orazio (7.12 at PHI) 7 (2x) *Aaron Garcia (4.26 at NYD)
- 6 (4x) *Matt D'Orazio (6.14 vs. PHI)

Rushing Attempts

- James Lynch (3.21 at NVD) 10
- Harold Wells (6.21 vs. CLB) 8 Matt D'Orazio (6.14 vs. PHI)

Rushing Yards

- Harold Wells (3.15 at CLB) 48
- Matt D'Orazio (5.2 vs. PHI) 45 39 #Troy Bergeron (7.7 at GEO)
- 25 James Lynch (3.21 at NVD)

Rushing Touchdowns

2 (4x) #*Matt Huebner (7.7 at GEO) 1 (14x) *#Shane Stafford (6.30 vs. ORL)

Longest Rush

- Matt D'Orazio (5.2 vs. PHI)
- 14 #Tiger Jones (7.7 at GEO) #Troy Bergeron (7.7 at GEO)
- 12 Tim Hicks (4.19 at LA) 11

- Receptions

 14 (2x)
 #*Troy Bergeron (7.7 at GEO)

 13 (2x)
 *Will Pettis (5.31 vs. DAL)

 12 (2x)
 *Travis LaTendresse (6.7 vs. CHI)
- # Chas Gessner (6.30 vs. ORL) 12

Receiving Yards

- # T.T. Toliver (6.30 vs. ORL) 185
- # Troy Bergeron (7.7 at GEO) 178
- 173 C.J. Johnson (6.21 vs. CLB) Derek Lee (3.15 at CLB) 171
- 158 Jason Willis (4.26 at NYD)

Longest Reception

- Derek Lee (3.15 at CLB) 44
- 43T Marcus Nash (4.5 at DAL) 41
- C.J. Johnson (6.21 vs. CLB)

All-Purpose Yards

- #T.T. Toliver (185Rcv, 134KR) (6.30 vs. ORL) 319 284 Timon Marshall (115Rcv, 169KR) (4.19 at LA)
- 229 C.J. Johnson (173Rcv, 56KR) (6.21 vs. CLB)

PAGE 53

Clay Rush (4.11 vs. COL)

Mark Lewis (3.15 at CLB)

Longest Field Goal Todd France (5.9 vs. ORL) 43

34 27

2008 Cleveland Gladiators Postseason Media Guide

T- Touchdown

- Playoffs

- Most Recent

SINGLE-GAME REGULAR SEASON HIGHS

BOTH TEAMS MOST PASSING YARDS GLADIATORS: 411, Raymond Philyaw (4.19 at LA) OPPONENT: 378, Tim Hicks (4.19 at LA)

MOST PASSING ATTEMPTS GLADIATORS: 49, Raymond Philyaw (4.5 at DAL) OPPONENT: 48, John Dutton (4.11 vs. COL)

MOST PASSING COMPLETIONS GLADIATORS: 30, Raymond Philyaw (4.19 at LA) OPPONENT: 33, John Dutton (4.11 vs. COL)

MOST PASSING TDs GLADIATORS: 9, Raymond Philyaw (4.19 at LA) OPPONENT: 8 (4x), Clint Dolezel (5.31 at DAL)

MOST RECEPTIONS GLADIATORS: 15, Otis Amey (4.19 at LA) OPPONENT: 14, Larry Brackins (5.2 vs. PHI)

MOST RECEIVING YARDS GLADIATORS: 208, Otis Amey (4.19 at LA) OPPONENT: 173, C.J. Johnson (6.21 vs. CLB)

MOST RECEIVING TDs GLADIATORS: 6 (2x), *Otis Arney (4.19 at LA) OPPONENT: 5, Marcus Nash (4.5 at DAL)

MOST RUSHING YARDS GLADIATORS: 62, Marlion Jackson (3.3 vs. NYD) OPPONENT: 48, Harold Wells (3.15 at CLB)

MOST RUSHING ATTEMPTS GLADIATORS: 12, Marlion Jackson (6.7 vs. CHI) OPPONENT: 12, Harold Wells (3.15 at CLB)

MOST RUSHING TDs GLADIATORS: 4, Marlion Jackson (5.2 vs. PHI) OPPONENT: 2 (3x), *Matt D'Orazio (6.14 at PHI)

MOST FIELD GOAL ATTEMPTS GLADIATORS: 3 (2x), Jason Ball (4.5 at DAL) OPPONENT: 2 (3x), *Paul Edinger (6.7 vs. CHI)

MOST FIELD GOALS MADE GLADIATORS: 3, Jason Ball (4.5 at DAL) OPPONENT: 2, Clay Rush (4.11 vs. COL)

MOST INTERCEPTIONS GLADIATORS: 2, Wright/T. Scott (4.11 vs. COL) OPPONENT: 3, Calvin Spears (3.21 at NVD)

*denotes most recent

SINGLE-GAME POSTSEASON HIGHS

BOTH TEAMS MOST PASSING YARDS GLADIATORS: 436, Raymond Philyaw (6.30 vs. ORL)

OPPONENT: 376, Shane Stafford (6.30 vs. ORL)

MOST PASSING ATTEMPTS GLADIATORS: 49, Raymond Philyaw (7.12 at PHI) OPPONENT: 42, Shane Stafford (6.30 vs. ORL)

MOST PASSING COMPLETIONS GLADIATORS: 29, Raymond Philyaw (6.30 vs. ORL) OPPONENT: 30, Shane Stafford (6.30 vs. ORL)

MOST PASSING TDs GLADIATORS: 8 (2x), *Raymond Philyaw (7.7 at GEO) OPPONENT: 8 (3x), *Matt D'Orazio (7.12 at PHI)

MOST RECEPTIONS

GLADIATORS: 14, Robert Redd (6.30 vs. ORL) OPPONENT: 14, Troy Bergeron (7.7 at GEO)

MOST RECEIVING YARDS GLADIATORS: 204, Robert Redd (6.30 vs. ORL) OPPONENT: 185, T.T. Toliver (6.30 vs. ORL)

MOST RECEIVING TDs GLADIATORS: 4, Robert Redd (6.30 vs. ORL) OPPONENT: 4 (2x), T.T. Toliver (6.30 vs. ORL)

MOST RUSHING YARDS GLADIATORS: 16, Joshua Rue (7.7 at GEO) OPPONENT: 39, Troy Bergeron (7.7 at GEO)

MOST RUSHING ATTEMPTS GLADIATORS: 5 (2x), *Marlion Jackson (7.7 at GEO) OPPONENT: 5, (2x), *Clifton Smith (7.12 at PHI)

MOST RUSHING TDs GLADIATORS: 2, Joshua Rue (7.7 at GEO) OPPONENT: 2 (2x), *Wes Ours (7.12 at PHI)

MOST FIELD GOAL ATTEMPTS GLADIATORS: 2, Jason Ball (6.30 vs. ORL) OPPONENT: N/A

MOST FIELD GOALS MADE GLADIATORS: 2, Jason Ball (6.30 vs. ORL) OPPONENT: N/A

MOST INTERCEPTIONS GLADIATORS: 2, Brandon Hefflin (6.30 vs. ORL) OPPONENT: 2, Eddie Moten, (7.12 at PHI)

*denotes most recent

SINGLE-GAME

REGULAR SEASON TEAM HIGHS

MOST POINTS Gladiators: 83, 4.19 at L.A. Opponent: 69 (2x), *4.19 at L.A. Combined: 152, 4.19 at L.A.

MOST POINTS, QUARTER Gladiators: 28 (4th), 4.19 at L.A. Opponent: 27 (2x), (2nd), 5.31 vs. DAL Combined: 49 (4th), 4.19 at L.A.

MOST POINTS, HALF Gladiators: 42, (2nd) 4.19 at L.A. Opponent: 41, (1st) 6.14 at PHI Combined: 77, (2nd) 4.19 at L.A.

MOST FIRST DOWNS Gladiators: 26 (3x), * 5.9 vs. ORL Opponent: 27 (3x), * 5.31 vs. DAL Combined: 51 (2x), 5.31 vs. DAL

MOST YARDS RUSHING (NET) Gladiators: 62, 3.3 vs. NYD Opponent: 59, 5.2 vs. PHI Combined: 108, 5.2 vs. PHI

MOST YARDS PASSING (NET) Gladiators: 402, 4.19 at L.A. Opponent: 367, 3.9 vs. UTA Combined: 752, 4.19 at L.A.

MOST PASSING ATTEMPTS Gladiators: 49, 4.5 at DAL Opponent: 48, 4.11 vs. COL Combined: 85, 4.11 vs. COL

MOST PASSING COMPLETIONS Gladiators: 30, 4.19 at L.A. Opponent: 33, 4.11 vs. COL Combined: 61, 4.19 at L.A.

MOST # PENALTIES Gladiators: 14, 5.23 at TAM Opponent: 15, 6.21 vs. CLB Combined: 23, 3.3 vs. NYD

MOST PENALTY YARDS Gladiators: 91, 4.26 at NYD Opponent: 94, 6.21 vs. CLB Combined: 173, 4.26 at NYD

MOST TIME OF POSSESSION Gladiators: 36:03, 3.9 vs. UTA Opponent: 35:40, 5.23 at TAM

*denotes most recent

SINGLE-GAME POSTSEASON TEAM HIGHS MOST POINTS

Gladiators: 73, 7.7 at GEO Opponent: 70 (2x), *7.12 at PHI Combined: 143, 7.7 at GEO

MOST POINTS, QUARTER Gladiators: 33 (2nd) 7.7 at GEO Opponent: 28 (2nd) 7.7 at GEO Combined: 61 (2nd) 7.7 at GEO

MOST POINTS, HALE Gladiators: 40, (1st) 7.7 at GEO Opponent: 42, (1st) 7.7 at GEO Combined: 82, (1st) 7.7 at GEO

MOST FIRST DOWNS Gladiators: 26, 6.30 vs. ORL Opponent: 31, 7.7 at GEO Combined: 52, 7.7 at GEO

MOST YARDS RUSHING (NET) Gladiators: 28, 7.7 at GEO Opponent: 62, 7.7 at GEO Combined: 90, 7.7 at GEO

MOST YARDS PASSING (NET) Gladiators: 418, 6.30 vs. ORL Opponent: 368, 6.30 vs. ORL Combined: 786, 6.30 vs. ORL

MOST PASSING ATTEMPTS Gladiators: 49, 7.12 at PHI Opponent: 42, 6.30 vs. ORL Combined: 90, 6.30 vs. ORL

MOST PASSING COMPLETIONS Gladiators: 29, 6.30 vs. ORL Opponent: 30, 6.30 vs. ORL Combined: 59, 6.30 vs. ORL

MOST # PENALTIES Gladiators: 9 (2x) *7.7 at GEO Opponent: 10, 7.7 at GEO Combined: 19, 7.7 at GEO

MOST PENALTY YARDS Gladiators: 50, 6.30 vs. ORL Opponent: 106, 7.7 at GEO Combined: 140, 7.7 at GEO

MOST TIME OF POSSESSION Gladiators: 33:13, 6.30 vs. ORL Opponent: 29:06, 7.7 at GEO

*denotes most recent

	REGULAR SEASON SCORE BY QUARTERS												
	1	2	3	4	OT	TOTAL							
GLADIATORS	200	257	185	259	0	901							
OPPONENTS	181	284	173	257	0	895							

			POSTSEASON SCORE BY QUARTERS						
1	2	3	4	OT	TOTAL				
GLADIATORS 2	3 67	48	34	0	177				
OPPONENTS 4	3 62	48	48	0	206				



2008	REGUL	AR SE	ASON

Home Road Friday Saturday Sunday Monday	3-5 2-3 5-4 1-0
March April May June July	1-3 3-2 2-1
Gladiators Score First Opponent Score First	3-3 6-4
Red Jersey White Jersey	
Leading after 1st qtr Trailing after 1st qtr Tied after 1st qtr	3-3
Leading at Half Trailing at Half Tied at Half	2-6
Leading entering 4th qtr Trailing entering 4th qtr Tied entering 4th qtr	1-5
Leading entering the final minute Trailing entering final minute Tied entering the final minute	0-6
Score 30-less Score 31-40 Score 41-50 Score 51-60 Score 60+	0-1 1-1 2-2
Allow 20-less Allow 21-30 Allow 31-40 Allow 41-50 Allow 51-60 Allow 61+	0-0 1-0 4-0 2-3

2008 POSTSEASON
Home1-0
Road1-1
Friday
Saturday0-1 Sunday0-0
Monday2-0
-
March0-0
April
May0-0 June1-0
July1-1
Gladiators Score First0-0
Opponent Score First2-1
Red Jersey1-0
White Jersey1-1
,
Leading after 1st qtr0-0
Trailing after 1st qtr2-1
Tied after 1st qtr0-0
Leading at Half1-0
Trailing at Half1-1
Tied at Half0-0
Leading entering 4th qtr1-0
Trailing entering 4th qtr1-1
Tied entering 4th qtr0-0
Leading entering the final minute2-0 Trailing entering final minute0-1
Tied entering the final minute0-0
Score 30-less0-0
Score 31-400-1
Score 41-500-0
Score 51-600-0 Score 60+2-0
Score 00+
Allow 20-less0-0
Allow 21-300-0
Allow 31-400-0
Allow 41-500-0 Allow 51-600-0
Allow 61+2-1

OFFENSIVE PLAYER OF THE GAME

	_	
<u>Week</u>		<u>Player</u>
1	CLE	QB Raymond Philyaw
2	CLE	QB Raymond Philyaw
3	CLE	WR Otis Amey
4	NVD	WR James Jordan
5	BYE W	/EEK
6	DAL	QB Clint Dolezel
7	CLE	WR Otis Amey
8	CLE	WR Otis Amey
9	NYD	WR Kevin Swayne
10	CLE	FB/LB Marlion Jackson
11	CLE	WR/DB Robert Redd
12	CLE	WR Otis Amey
13	TAM	WR Tyrone Timmons
14	CLE	WR Otis Amey
15	CLE	QB Raymond Philyaw
16	PHI	QB Matt D'Orazio
17	CLE	QB Raymond Philyaw
WC	CLE	QB Philyaw & WR Redd
DV	GEO	QB Chris Greisen
NC	PHI	QB Matt D'Orazio

DEFENSIVE PLAYER OF THE GAME

Week	Team	<u>Player</u>
1	CLE	DB Brandon Hefflin
2	CLE	WR/LB Sakeen Wright
3	CLB	DB Rober' Freeman
4	NVD	DB Calvin Spears
5	BYE W	/EEK
6	DAL	LB Bobby Perry
7	COL	DB Rashad Floyd
8	CLE	DB Brandon Hefflin
9	NYD	LB Idris Price
10	CLE	LB/WR Sakeen Wright
11	CLE	DE Joe Minucci
12	CLE	DB Alphonso Hodge
13	TAM	DL Tim McGill
14	CLE	DB Brandon Hefflin
15	CLE	DB Brandon Hefflin
16	PHI	DL Bryan Save
17	CLE	WR/LB Sakeen Wright
WC	CLE	DB Brandon Hefflin
DV	GEO	DL Will Thompson
NC	PHI	DB Eddie Moten

IRONMAN OF THE GAME

	INON	
Week	Team	Player
1	CLE	FB/LB Marlion Jackson
2	CLE	WR/DB Robert Redd
3		NONE
4	NVD	WR/DB Wendall Williams
5	BYE W	/EEK
6	DAL	WR/DB Will Pettis
7		NONE
8		NONE
9	NYD	FB/LB Ricky Hall
10	CLE	WR/DB Willis Marshall
11	CLE	WR/LB Sakeen Wright
12		NONE
13	TAM	WR/LB Lawrence Samuels
14	DAL	WR/DB Will Pettis
15	CLE	WR Otis Amey
16	PHI	WR/DB Rob Keefe
17	CLE	LB Karon Riley
WC	CLE	WR/LB Willis Marshall
DV	CLE	WR/LB Willis Marshall
NC	PHI	WR/LB Mike Brown



2008 CLEVELAND GLADIATORS GAME-BY-GAME DEFENSIVE STATS

INTERCEPTIONS

Game	INTs	Yards	LG	TD	Player
New York (3/3)	2	62	50	1	Redd (TD), Wright
Utah (3/9)	2	2	7	1	Wright (TD), Riley
@ Columbus (3/15)	0	0	0	0	
@ New Orleans (3-31)	1	2	2	0	Wright
@ Dallas (4/5)	0	0	0	0	
Colorado (4/11)	2	46	26	0	Wright, T. Scott
@ Los Angeles (4/19)	1	0	0	0	Hefflin
@ New York (4/26)	0	0	0	0	
Philadelphia (5/2)	1	-2	-2	0	Wright
Orlando (5/9)	0	0	0	0	
@ Colorado (5/17)	0	0	0	0	
@ Tampa Bay (5/23)	0	0	0	0	
Dallas (5/31)	1	25	25	0	Teems
Chicago (6/7)	1	45	45	1	Hefflin (TD)
@ Philadelphia (6/14)	0	0	0	0	
Columbus (6/21)	1	0	0	0	Hodge
TOTALS	12	180	50	3	
PLAYOFFS					
ORLANDO (6/30)	2	5	5	0	Hefflin (2)
@ Georgia (7/7)	0	0	0	0	
@ Philadelphia (7/12)	0	0	0	0	
TOTALS	14	185	50	3	

	FUME	ILES
Game	Forced	Recovered
New York (3/3)	3	Shaw (1)
Utah (3/9)	1	Redd (1)
@ Columbus (3/15)	1	Hefflin (1)
@ New Orleans (3-31)	0	Teems (1)
@ Dallas (4/5)	0	
Colorado (4/11)	0	
@ Los Angeles (4/19)	3	Redd (2), Shaw (1)
@ New York (4/26)	0	
Philadelphia (5/2)	1	Richardson (1), Redd (1)
Orlando (5/9)	1	Richardson (1)
@ Colorado (5/17)	2	Riley (1), Hodge (1)
@ Tampa Bay (5/23)	1	Hefflin (1), Redd (1 TD)
Dallas (5/31)	0	
Chicago (6/7)	0	
@ Philadelphia (6/14)	2	Teems, Rue
Columbus (6/21)	2	
TOTALS	17	16
PLAYOFFS		
ORLANDO (6/30)	0	
@ Georgia (7/7)	3	Teems (1), Wright (1), Hefflin (3)
@ Philadelphia (7/12)	0	
TOTALS	3	5

QUARTERBACK SACKS

Games	No.	Yards	Players
New York (3/3)	4	16	Riley (2), Minucci (2)
Utah (3/9)	2	7	Minucci (1), Riley (1)
@ Columbus (3/15)	0	0	
@ New Orleans (3-31)	2	13	Shaw (1), Minucci (1)
@ Dallas (4/5)	0	0	
Colorado (4/11)	0	0	
@ Los Angeles (4/19)	4	28	Shaw (2), Richardson (1), Riley (0.5), Minucci (0.5)
@ New York (4/26)	0	0	
Philadelphia (5/2)	1	4	Minucci (1)
Orlando (5/9)	1	7	Minucci (1)
@ Colorado (5/17)	0	0	
@ Tampa Bay (5/23)	0	0	
Dallas (5/31)	0	0	
Chicago (6/7)	0	0	
@ Philadelphia (6/14)	2	11	Riley (2)
Columbus (6/21)	1	10	Demary (1)
TOTALS	17	96.0	
PLAYOFFS			
ORLANDO (6/30)	1	8.0	Riley (1)
@ Georgia (7/7)	0	0	
@ Philadelhpia (7/12)	0	0	
TOTALS	1	8.0	





GLADIATORS 61 DRAGONS 49 WEEK 1 · March 3, 2008 Quicken Loans Arena



CLEVELAND - In front of 17,391 screaming Clevelanders, the Gladiators opened their inaugural season in grand fashion, defeating the New York Dragons, 61-49 on Monday night. The Gladiators begin the 2008 regular season 1-0, while the Dragons slip to 0-1. Raymond Philyaw earned offensive player of the game honors for his five touchdown performance. Philyaw completed 18-of-23 attempts for 240 yards and the five passing touchdowns, including a 37-yard touchdown strike on the first play from scrimmage to Andy McCullough. The Gladiators led 7-0 after just 25 seconds into the game. Otis Amey was the beneficiary of two Philyaw touchdown passes while he also added one score on the ground. Amey led all Gladiators receivers with 101 vards and two scores. Ironman recipient Marlion Jackson carried the ball seven times for a game-high 62 yards and one score. His lone rushing touchdown was the result of a 32-yard scamper in the third quarter. Dragons guarterback Aaron Garcia left the game early in the second guarter and did not return. His replacement, Rohan Davey stepped in and completed 21-of-30 passes for 249 yards and five scores. He faced pressure from the Cleveland front three all night, and was taken to the ground on four separate occasions. Kevin Swayne paced the Dragons receiving corps with a game-high 10 catches for 130 yards and three touchdowns.

Team	1	2	3	4	FINAL
New York	0	21	14	14	49
Cleveland	14	16	10	21	61

SCORING SUMMARY

Qtr	Time	Scoring Play	H-V
1st	14:35	CLE - McCullough 37 yd pass from Philyaw (Ball kick)	7-0
	3:25	CLE - Redd 22 yd pass from Philyaw (Ball kick)	14-0
2nd	12:19	NYD - Swayne 5 yd pass from Davey (Onorato kick)	14-7
	10:50	CLE - Amey 3 yd pass from Philyaw (kick failed)	20-7
	6:57	NYD - Idris Price 1 yd run (Onorato kick)	20-14
	1:24	CLE - Amey 3 yd pass from Philyaw (Ball kick)	27-14
	0:31	NYD - Swayne 16 yd pass from Davey (Onorato kick)	27-21
	0:00	CLE - Jason Ball 28 yd Field Goal	30-21
3rd	11:40	NYD - Swayne 4 yd pass from Davey	30-28
	4:38	CLE - Jason Ball 32 yd Field Goal	33-28
	2:15	NYD - Anthony 10 yd pass from Davey (Onorato kick)	33-35
	1:00	CLE - Jackson 32 yd run (Ball kick)	40-35
4th	13:54	CLE - Amey 4 yd run (Ball kick)	47-35
	8:55	NYD - Anthony 4 yd pass from Davey (Onorato kick)	47-42
	6:45	CLE - Jackson 6 yd pass from Philyaw (Ball kick)	54-42
	0:06	CLE - Redd 50 yd interception return (Ball kick)	61-42
	0:00	NYD - Groce 56 yd kickoff return (Onorato kick)	61-49

TEAM STATISTICS

20

62

234

296

	NYD
First Downs	25
Net Yds Rushing	13
Net Yds Passing	297
Total Off. Yds	310

INDIVIDUAL STATISTICS

PASSING: CLE: R. Philyaw 18-23-240 (5 TDs, 1 INT); **NY**: A. Garcia 7-16-64, R. Davey 21-30-249 (5 TDs, 1 INT)

RUSHING: CLE: M. Jackson 7-62-1, O. Amey 4-0-1, R. Philyaw 1-0; NY: R. Davey 1-9, J. Willis 1-2, I. Price 1-1-1, D. Shack 2-1

RECEIVING: CLE: O. Amey 7-101-2, R. Redd 6-78-1, A. McCullough 4-55-1, M. Jackson 1-6-1; **NY**: K. Swayne 10-130-3, C. Anthony 8-83-2, J. Willis 7-81, D. Groce 2-12, D. Shack 1-7

INTERCEPTIONS: CLE: R. Redd 1-50-1, S. Wright 1-12; NY: L. Brown 1-23 MISSED FIELD GOAL RETURNS: CLE: O. Amey 1-18 KICKOFF RETURNS: CLE: O. Amey 4-58, R. Redd 2-48; NY: D. Groce 7-127



GLADIATORS 66 BLAZE 63 WEEK 2 · March 9, 2008 Quicken Loans Arena



CLEVELAND - On a cold Cleveland winter afternoon, the Cleveland Gladiators hosted the Utah Blaze, defeating the visitors 66-63 in front of 14,765 fans at Quicken Loans Arena. The Gladiators improve to 2-0 while the Blaze remains winless on the young 2008 season. Gladiators guarterback Raymond Philyaw completed 24-of-38 passes for 297 yards, six touchdowns and no interceptions in his second straight Offensive Player of the Game effort. Philyaw connected with five different receivers on the afternoon, finding Robert Redd seven times for team-high 105 yards and three touchdowns. Otis Amey added two receiving touchdowns in the win. Blaze quarterback and former Ohio State Buckeye Joe Germaine completed 29-of-38 passes for a game-high 374 yards and eight touchdowns. He was intercepted twice. Sakeen Wright recorded one of those picks, returning Germaine's pass for a touchdown. Germaine hooked up with three receivers on the day, each recording over 100 yards. J.J. McKelvey led all receivers with 11 catches for a game-high 131 yards and three touchdowns. Aaron Boone grabbed 10 passes for 127 yards and two scores while Huey Whittaker contributed eight receptions for 116 yards and three scores. Redd was named Ironman of the Game for his offensive output, as well as his 3.5 tackles and one recovered fumble on defense. Wright garnered Defensive Player of the Game honors for his 3.5 tackles and interception return for a touchdown.

Team Utah Clevela	and	1 2 3 4 FINAL 14 15 7 27 63 9 23 13 21 66							
			SCO	RING S		RY			
Qtr	Time	Scoring Play							
1st	12:41	UTA – Boo	ne 14 yd pa	ass from Ge	ermaine (A	zar kick)	0-7		
	07:51	CLE – Ball	21 yd Field	d Goal			3-7		
	04:53	CLE – Rec	ld 19 yd pa	ss from Phi	lyaw (kick f	ailed)	9-7		
	02:26	UTA – Whi	ttaker 25 yo	d pass from	Germaine	(Azar kick)	9-14		
2nd	13:24	CLE – Bon	iner 5 yd pa	ass from Ph	ilyaw (Ball	kick)	16-14		
	10:46	UTA – Boo	ne 26 yd pa	ass from Ge	ermaine (A	zar kick)	16-21		
	05:10	CLE – Rich	hardson 1 y	d run (Ball	kick)		23-21		
	04:09	CLE – Wright 7 yd interception return (kick blocked)							
	00:09	UTA – Germaine 2 yd run (Whittaker rush)							
	00:00	CLE – Ball	46 yd Field	d Goal			32-29		
3rd	11:30		ld 12 yd pa				39-29		
	09:20		Celvey 8 yd				39-36		
	06:26	CLE – Ame	ey 10 yd pa	ss from Ph	ilyaw (kick	blocked)	45-36		
4th	14:55	CLE – Ame	ey 6 yd pas	s from Phily	yaw (Ball ki	ck)	52-36		
	12:09	UTA – McKelvey 15 yd pass from Germaine (Azar kick)							
	09:34	CLE – Redd 34 yd pass from Philyaw (Ball kick)							
	07:50	UTA – Whittaker 16 yd pass from Germaine (Germaine pass failed)							
	04:19		Celvey 5 yd			Azar kick)	59-56		
	01:30		kson 1 yd r				66-56		
	00:30	UTA – Whi	ttaker 8 yd	pass from (Germaine (Azar kick)	66-63		

TEAM STATISTICS

22

23

295

318

	UTA
First Downs	27
Net Yds Rushing	13
Net Yds Passing	367
Total Off. Yds	380

INDIVIDUAL STATISTICS

PASSING: CLE: R. Philyaw 24-38-297 (6 TDs); **UTA**: J. Germaine 29-38-374 (8 TDs, 2 INT)

RUSHING: CLE: M. Jackson 7-4-1, O. Amey 4-5, R. Philyaw 2-13; R Richardson 2-1-1 **UTA**: R. Filer 2-10, J. Germaine 1-2-1, H. Whittaker 1-1

RECEIVING: CLE: A. McCullough 8-80, R. Redd 7-105-3, C. Bonner 4-71-1, O. Amey 4-29-2. M. Jackson 1-12; **UTA**: J. McKelvey 11-131-3, A. Boone 10-127-2, H. Whittaker 8-116-3

INTERCEPTIONS: CLE: S. Wright 1-7-1, K. Riley 1-5 MISSED FIELD GOAL RETURNS: UT: J. Jones 1-12 KICKOFF RETURNS: CLE: O. Amey 5-94; UTA: J. Jones 4-89





GLADIATORS 59 DESTROYERS 57 WEEK 3 · March 15, 2008 Nationwide Arena



COLUMBUS - The Cleveland Gladiators visited the Columbus Destroyers in the "Battle of the Buckeye State" on Saturday night at Nationwide Arena, defeating the Destroyers, 59-57 in front of 15,946 fans. The Gladiators improve to 3-0 while the Destroyers fall to 0-3 on the season. Raymond Philyaw found Robert Redd on a 17-yard touchdown strike late in the game, giving the Gladiators a 59-51 lead. After Destroyers signal-caller Matt Nagy connected with Derek Lee on a 33-yard score, Columbus failed on the two-point conversion and the Destroyers trailed 59-57. The Gladiators recovered the Mark Lewis onside kick attempt with 20 seconds left in the game, preserving the victory. Philyaw finished 19of-28 for 209 yards and five touchdowns in the win. Redd followed up his spectacular performance from a week ago, leading the Gladiators receiving corps with seven catches for 74 yards and two touchdowns. Otis Amey notched six receptions for 71 yards and three touchdown receptions. Marlion Jackson carried the ball eight times for 47 yards and two touchdowns. He also added one catch for 18 yards. Amey recorded a season-best 238 all-purpose yards with 71 receiving and 167 kick return yards. Nagy finished 24-of-35 for a game-high 351 yards and seven touchdowns for the Destroyers. His favorite target on the night was Lee, who recorded game-highs with 11 catches and 171 yards.

T			•	•					
Tear		1	2	3	4	FINAL			
	eland	14	9	19	17	59			
Colu	mbus	10	21	7	19	57			
			כרו) RING S	1 mm A	RV			
Qtr	Time	Scorin					V-H		
1st	8:45		wis 27 yd	field goal			0-3		
151	5:07			yd run (Ba	ll kick)		7-3		
	2:24			ss from Na		s kick)	7-10		
	0:11		5 1	d run (Ball	0, 1	3 KICK)	14-10		
2nd	12:20		5 5	ss from Na	,	c kick)	14-10		
ZHU	7:41		all 26 yd fie		igy (Lewi	S NICK)	17-17		
	4:55				kick)		17-17		
	4.55 2:16		CLB - Wells 8 yd run (Lewis kick) CLE - Amey 20 yd pass from Philyaw (kick failed)						
	0:05		, ,	ass from I	5	• • •	23-24 23-31		
3rd	12:47		5 1		05 1	(kick failed)	23-31		
JIU	8:46		5 5	yd run (kic	,	(KICK Talleu)	35-31		
	3:49			· ·	,	Lewis kick)	35-31		
	3.49 1:14			ass from l			42-38		
4th	14:38		5 5 1		· ·	,	42-30		
401	12:45		CLB - Wells 20 yd pass from Nagy (kick failed)						
	12.45		CLE - Redd pass from Philyaw (Ball kick) CLB - Marshall 34 yd pass from Nagy (Lewis kick)						
	6:54		49-51 52-51						
	0:54 0:43		all 19 yd fie odd 17 yd		Dhilyow	(Pall kick)			
			CLE - Redd 17 yd pass from Philyaw (Ball kick) 59-51 CLB - Lee 33 yd pass from Nagy (pass failed) 59-57						
	0:22	CLB - Le	e ss yu pa	ass 110111 IV	iayy (pas	s raileu)	59-57		
			TE		TISTI	רק			

TEAM STATISTICS CLB

21

47

351

398

	CLE	
First Downs	19	
Net Yds Rushing	50	
Net Yds Passing	204	
Total Off. Yds	254	

INDIVIDUAL STATISTICS

PASSING: CLE: R. Philyaw 19-28-209 (5 TDs); CLB: M. Nagy 24-35-351 (7 TDs) RUSHING: CLE: M. Jackson 8-42-2TD, R. Philyaw 2-8-1TD; CLB: H. Wells 12-48-1TD, M. Nagy 2- -1

RECEIVING: CLE: R. Redd 7-74-2, O. Amey 6-71-3, C. Bonner 3-25-0, A. McCullough 2-21-0, M. Jackson 1-18-0; CLB: D. Lee 11-171-3, C. Russell 5-96-0, R. Marshall 3-39-2, M. Thomas 3-22-0, H. Wells 2-23-2

INTERCEPTIONS: NONE MISSED FIELD GOAL RETURNS: NONE

KICKOFF RETURNS: CLE: O. Amey 6-167, R. Redd 3-62; CLB: C. Russell 7-103



VooDoo 63 **GLADIATORS 24** WEEK 4 · March 21, 2008 New Orleans Arena



NEW ORLEANS - The Cleveland Gladiators suffered their first loss of the season on Friday night, falling to the New Orleans VooDoo 63-24 in front of 13,027 in New Orleans Arena. New Orleans capitalized on numerous Gladiators turnovers and missed opportunities. Raymond Philyaw and backup guarterback Jose Davis were each intercepted twice in the loss. Davis replaced Philyaw, who left the game in the third guarter with a sore right hand. Danny Wimprine led the VooDoo attack, finishing 19-of-26 for 235 yards and four touchdown passes in the win. His favorite target was James Jordan, who led the VooDoo receivers with 11 catches for a team-high 113 yards. Jordan and Tyronne Jones each recorded two receiving touchdowns, while Javarus Dudley added one. Former Ohio State guarterback Steve Bellisari relieved Wimprine in the fourth quarter, completing 3-of-4 passes for 32 yards and a touchdown. Prior to exiting the game, Philyaw completed 15-of-29 passes for 146 yards in the loss. He did not complete a touchdown pass, but did rush for a score in the second quarter. Davis completed 6-of-10 passes for 115 yards, two touchdowns and the two interceptions in his Gladiators debut. Robert Redd led all receivers with 13 catches for a game-high 131 yards receiving. Cornelius Bonner was the recipient of both of Davis' touchdown passes. Bonner finished with the two grabs for 77 yards and both scores.

Team	1	2	3	4	FINAL
Cleveland	0	10	0	14	24
New Orleans	21	14	7	21	63

SCORING SUMMARY

Qtr	Time	Scoring Play	V-H
1st	12:14	NVD - Jordan 16 yd pass from Wimprine (Ruffin kick)	0-7
	7:39	NVD - Dudley 20 yd pass from Wimprine (Ruffin kick)	0-14
	3:09	NVD - Jones 36 yd pass from Wimprine (Ruffin kick)	0-21
2nd	13:49	CLE - Philyaw 7 yd run (Ball kick)	7-21
	2:18	CLE - Ball 30 yd field goal	10-21
	0:29	NVD - Lynch 2 yd run (Ruffin kick)	10-28
	0:00	NVD - Williams 53 yd net recovery (Ruffin kick)	10-35
3rd	11:05	NVD - Jones 18 yd pass from Wimprine (Ruffin kick)	10-42
4th	12:25	NVD - Lynch 1 yd run (Ruffin kick)	10-49
	10:26	CLE - Bonner 31 yd pass from Davis (Ball kick)	17-49
	9:16	NVD - Jordan 14 yd pass from Bellisari (Ruffin kick)	17-56
	8:16	NVD - Williams 3 yd net recovery (Ruffin kick)	17-63
	4:51	CLE - Bonner 46 yd pass from Davis (Ball kick)	24-63

TEAM STATISTICS

	CLE	NVD
First Downs	14	17
Net Yds Rushing	14	25
Net Yds Passing	255	254
Total Off. Yds	269	279

INDIVIDUAL STATISTICS

PASSING: CLE: R. Philyaw 15-29-146 (0 TDs), J. Davis 6-10-115 (2 TDs); NVD: D. Wimprine 19-26-235 (4 TDs), S. Bellisari 3-4-32 (1 TD)

RUSHING: CLE: M. Jackson 3-7, R. Philyaw 1-7-1TD; NVD: J. Lynch 10-25-2TD, W. Williams 1_0

RECEIVING: CLE: R. Redd 13-131, O. Amey 5-49, C. Bonner 2-77-2TDs, M. Jackson 1-4; NVD: J. Jordan 11-113-2TDs, T. Jones 6-104-2TDs, J. Dudley 2-26-1TD, J. Lynch 1-12, I. Ross 1-9 W Williams 1-2

INTERCEPTIONS: CLE: S. Wright 1-2; NVD: C. Spears 3-9, L. Shell 1-41

MISSED FIELD GOAL RETURNS: NONE

KICKOFF RETURNS: CLE: O. Amey 5-104, R. Redd 2-23; NVD: W. Williams 2-30, T. Jones 1-5





DESPERADOS 58 GLADIATORS 51 WEEK 6 · April 5, 2008 American Airlines Center



DALLAS - The Dallas Desperados recovered a Jason Ball onside kick attempt with 1.8 seconds remaining, sealing the 58-51 victory over Cleveland on Saturday night in front of 11,497 at the American Airlines Center. Dallas remains a perfect 6-0 on the season while the Gladiators dropped their second straight game, slipping to 3-2. Clint Dolezel returned to the Desperados' lineup after being activated from the Injured Reserve list on Friday afternoon. After suffering a Week 1 shoulder injury, he missed the next four games before lining up under center against the Gladiators on Saturday night. Dolezel, the AFL's alltime leading touchdown passer, added five more to his career total (877), finding Marcus Nash for all five touchdowns. He finished the game 18-of-27 passing for 220 yards and the five scores and also added one rushing touchdown. Nash totaled eight catches for a team-high 118 yards. Raymond Philyaw, who was injured in the Week 4 loss to the New Orleans VooDoo, returned to action for the Gladiators. He set season-highs with his 25-of-49 passing for a season-high 321 yards and five touchdowns. The 321 yards passing are a single-game high for the Gladiators in 2008. Robert Redd led all receivers with 10 catches and a game-high 125 yards in the loss. Philyaw, who entered the game having thrown touchdown passes to 42 different receivers in his eight-plus seasons, added two more names to his list. Defensive end Joe Minucci and nose-guard Ramon Richardson each caught touchdown passes, bringing Philyaw's career number to 44. Newly signed wide receiver and former Desperado Willis Marshall was impressive in his Gladiators debut, totaling 117 yards on eight catches and 83 kickoff return yards. His 200 all-purpose yards marks the second time a Gladiator player has recorded 200 or more in a game this season.

Team	1	2	3	4	FINAL
Cleveland	7	17	10	17	51
Dallas	7	21	20	10	58

SCORING SUMMARY

Qtr	Time	Scoring Play	V-H
1st	9:42	DAL - Perry 33 yd INT return (Hamilton kick)	0-7
	2:51	CLE - Jackson 1 yd run (Ball kick)	7-7
2nd	11:16	DAL - Dolezel 2 yd run (Hamilton kick)	7-14
	9:20	CLE - Amey 25 yd pass from Philyaw (Ball kick)	14-14
	6:36	DAL - Nash 43 yd pass from Dolezel (Hamilton kick)	14-21
	0:47	CLE - Redd 5 yd pass from Philyaw (Ball kick)	21-21
	0:28	DAL - Nash 10 yd pass from Dolezel (Hamilton kick)	21-28
	0:00	CLE - Ball 28 yd field goal	24-28
3rd	9:43	CLE - Ball 22 yd field goal	27-28
	7:56	DAL - Nash 4 yd pass from Dolezel (Hamilton kick)	27-35
	7:07	DAL - Dixon 0 yd net recovery (kick failed)	27-41
	3:21	CLE - Amey 11 yd pass from Philyaw (Ball kick)	34-41
	0:12	DAL - Nash 23 yd pass from Dolezel (Hamilton kick)	34-48
4th	11:33	CLE - Minucci 2 yd pass from Philyaw (Ball kick)	41-48
	6:10	DAL - Nash 4 yd pass from Dolezel (Hamilton kick)	41-55
	3:09	CLE - Richardson 3 yd pass from Philyaw (Ball kick)	48-55
	0:22	DAL - Hamilton 20 yd field goal	48-58
	0:03	CLE - Ball 26 yd field goal	51-58
		TEAM STATISTICS	

TEAM STATISTICS

CLE	DAL
21	16
9	6
321	220
330	226
	21 9 321

INDIVIDUAL STATISTICS

PASSING: CLE: R. Philyaw 25-49-321 (5 TDs); DAL: C. Dolezel 18-27-220 (5 TDs) RUSHING: CLE: M. Jackson 2-6-1, R. Philyaw 2-3, O. Amey 1-0; DAL: J. White 6-4, C. Dolezel 1-2-1, C. Sanders 1-1, M. Nash 2--1

RECEIVING: CLE: R. Redd 10-125-1, W. Marshall 8-117, O. Amey 4-56-2, M. Jackson 1-18, R. Richardson 1-3-1, J. Minucci 1-2-1; **DAL**: M. Nash 8-118-5, A. Armstrong 6-70, W. Pettis 3-29, J. White 1-3

INTERCEPTIONS: B. Perry 1-33-1

MISSED FIELD GOAL RETURNS: NONE

KICKOFF RETURNS: CLE: O. Amey 5-62, W. Marshall 3-83; DAL: W. Pettis 5-105



CRUSH 69 GLADIATORS 66 WEEK 7 · April 11, 2008 Quicken Loans Arena



CLEVELAND – Otis Amey caught nine passes for 123 yards and a season-high six touchdowns but it was not enough as the Gladiators fell to the Colorado Crush, 69-66 in front of 15,072 fans at Quicken Loans Arena on Friday night. Cleveland suffered their first home loss of the year evening their record to 3-3 while the Crush improves to 3-3. Colorado signal-caller John Dutton completed 33-of-48 passes for 314 yards and eight touchdowns in the win. Crush wide out Ben Nelson led all receivers with 13 catches for a game-high 142 yards and two scores. Dutton found Willie Quinnie just nine times – four going for touchdowns. For the second straight week, two Gladiators receivers recorded 100 or more yards. Amey's 123 accompanied by Robert Redd's 100 yards and one touchdown all figured in Raymond Philyaw's 26-of-37 passing for 316 yards and seven touchdowns. Philyaw threw two interceptions in the game. The 316 yards marked the 17th career 300-plus game for the Gladiators eight-year veteran. With his eight touchdowns, Dutton has now thrown 506 touchdowns in his career. He is just the seventh player all-time to throw 500 or more career touchdowns.

Team	1	2	3	4	FINAL
Colorado	7	24	21	17	69
Cleveland	17	21	14	14	66

SCORING SUMMARY

Qtr	Time	Scoring Play	V-H
1st	12:56	CLE – Amey 13 yd pass from Philyaw (Ball kick)	7-0
	07:20	CLE – Amey 13 yd pass from Philyaw (Ball kick)	14-0
	05:03	COL – Quinnie 23 yd pass from Dutton (Rush kick)	14-7
	02:11	CLE – Ball 18 yd Field Goal	17-7
2nd	14:55	COL – Nelson 16 yd pass from Dutton (Rushl kick)	17-14
	11:13	CLE – Jackson 3 yd run (Ball kick)	24-14
	80:80	COL – Pyatt 6 yd pass from Dutton (Rush kick)	24-21
	01:16	CLE – Amey 6 yd pass from Philyaw (Ball kick)	31-21
	00:51	COL – Quinnie 7 yd pass from Dutton (Rush kick)	31-28
	00:37	CLE – Amey 8 yd pass from Philyaw (Ball kick)	38-28
	00:00	COL – Rush 21 yd Field Goal	38-31
3rd	13:06	COL – Dutton 4 yd run (Rush kick)	38-38
	10:29	CLE – Jackson 2 yd run (Ball kick)	45-38
	08:01	COL – Quinnie 10 yd pass from Dutton (Rush kick)	45-45
	05:19	CLE – Amey 9 yd pass from Raymond Philyaw (Ball kick)	52-45
	02:50	COL – Nelson 8 yd pass from Dutton (Rush kick)	52-52
4th	08:59	COL – Pyatt 10 yd pass from Dutton (Rush kick)	52-59
	02:01	COL – Rush 34 yd Field Goal	52-62
	01:01	CLE – Redd 11 yd pass from Philyaw (Ball kick)	59-62
	00:44	COL – Quinnie 5 yd pass from Dutton (Rush kick)	59-69
	00:27	CLE – Amey 3 yd pass from Philyaw (Ball kick)	66-69

TEAM STATISTICS

	COL	CLE
First Downs	22	26
Net Yds Rushing	17	21
Net Yds Passing	314	316
Total Off. Yds	331	337

INDIVIDUAL STATISTICS

PASSING: CLE: R. Philyaw 26-37-317 (7 TDs, 2 INT); COL: J. Dutton 33-48-314 (8 TDs, 2 INT)

RÚSHING: CLE: M. Jackson 7-23-2, W. Marshall 1-0, R. Redd 1- -2; COL: R. Thomas 4-13, J. Dutton 1-2-1

RECEIVING: CLE: O. Amey 9-123-6, R. Redd 9-100-1, W. Marshall 7-92, M. Jackson 1-1; COL: B. Nelson 13-142-2, B. Pyatt 10-74-2, W. Quinnie 9-64-4, R.Thomas 1-34

INTERCEPTIONS: CLE: T. Scott 1-26, S. Wright 1-20; COL: R. Floyd 2-12

MISSED FIELD GOAL RETURNS: COL: J. Harmon 1-19

KICKOFF RETURNS: CLE: O. Amey 3-15, R. Redd 2-38, W. Marshall 2-17; COL: C. Owens 3-61, J. Harmon 2-50





GLADIATORS 83 AVENGERS 69 WEEK 8 · April 19, 2008 STAPLES Center



LOS ANGELES - The Cleveland Gladiators offense was hitting on all cylinders, as they snapped their three-game losing streak with an 83-69 win over the Los Angeles Avengers at STAPLES Center Saturday night. Cleveland improves to 4-3 while the Avengers fall to 3-5. Raymond Philyaw found Otis Amey in the end zone with 19 seconds left in the game, giving the Gladiators a 14 point lead and sealing the win. The score was Amey's sixth receiving touchdown and Philyaw's ninth on the night. Amey tied his career-best with 15 catches for a game, season and career-high 208 yards in the win. Raymond Philyaw finished 30-of-39 for 411 yards and nine touchdowns. His 411 yards passing tied his career-best and marked the fourth time in his career he has thrown for over 400 yards. It was also the first time in 2008 he cracked the 400-yard mark. Not to be outdone, Marlion Jackson scored a career-best five touchdowns, including a career-high three rushing. He added two receiving scores on passes of 26 and 39 yards, respectively. Tom Hicks finished 31-of-45 and 378 yards for the Avengers, who have now lost five of their last six games. Hicks found J.R. Tolver for a team-best 11 catches, 120 yards and four touchdowns in the loss. The Gladiators posted 41 points in the first half and 42 in the second half. The 83 points is the most in franchise history.

Team	1	2	3	4	FINAL
Cleveland	27	14	14	28	83
Los Angeles	13	21	14	21	69

SCORING SUMMARY

Qtr	Time	Scoring Play	H-V
1st	13:55	CLE – Jackson 26 yd pass from Philyaw (Ball kick)	0-7
	11:07	LAA – Perkins 2 yd run (Davis kick failed)	6-7
	09:13	CLE – Jackson 39 yd pass from Philyaw (Ball kick failed)	6-13
	08:01	LAA – Marshall 37 yd pass from Hicks (Davis kick)	13-13
	04:15	CLE – Jackson 1 yd run (Ball kick)	13-20
	03:31	CLE – Amey 9 yd pass from Philyaw (Ball kick)	13-27
2nd	09:12	LAA – Tolver 19 yd pass from Hicks (Davis kick)	20-27
	02:59	LAA – Hicks 7 yd run (Davis kick)	27-27
	01:20	CLE – Amey 13 yd pass from Philyaw (Ball kick)	27-34
	00:41	LAA – Ward 5 yd pass from Hicks (Davis kick)	34-34
	00:12	CLE – Amey 4 yd pass from Philyaw (Ball kick)	34-41
3rd	11:14	LAA – Tolver 14 yd pass from Hicks (Davis kick)	41-41
	09:13	CLE – Jackson 1 yd run (Ball kick)	41-48
	08:11	CLE – Jackson 1 yd run (Ball kick)	41-55
	03:19	LAA – Tolver 10 yd pass from Hicks (Davis kick)	48-55
4th	10:53	LAA – Harrell 6 yd pass from Hicks (Davis kick)	55-55
	08:37	CLE – Amey 30 yd pass from Raymond Philyaw (Ball kick)	55-62
	07:31	LAA – Ward 20 yd pass from Hicks (Davis kick)	62-62
	05:15	CLE – Marshall 22 yd pass from Philyaw (Ball kick)	62-69
	01:54	CLE – Amey 9 yd pass from Philyaw (Ball kick)	62-76
	00:37	LAA – Tolver 4 yd pass from Hicks (Davis kick)	69-76
	00:19	CLE – Amey 8 yd pass from Philyaw (Ball kick)	69-83

TEAM STATISTICS

LAA

25

21

350 371

	CLE
First Downs	26
Net Yds Rushing	7
Net Yds Passing	402
Total Off. Yds	409

INDIVIDUAL STATISTICS

PASSING: CLE: R. Philyaw 30-39-411 (9 TDs); LAA: T. Hicks 31-45-378 (8 TDs) RUSHING: CLE: M. Jackson 7-11-3; LAA: T. Hicks 3-19-1, B. Perkins 1-2-1, L. Ford 1-0-0, L. Ward 1-0-0

RECEIVING: CLE: O. Amey 15-208-6, R. Redd 8-77-0, W. Marshall 5-61-1, M. Jackson 2-65-2; LAA: J.R. Tolver 11-120-4, T. Marshall 9-115-1, L. Ward 8-112-2, J. Hicks 1-18-0, B. Perkins 1-7-0, C. Harrell 1-6-1

INTERCEPTIONS: CLE: B. Hefflin 1-0; LAA: D. Wheeler 1-0, K. Ingram 1-17

MISSED FIELD GOAL RETURNS: CLE: 0. Amey 1-5

KICKOFF RETURNS: CLE: R. Redd 3-34, W. Marshall 2-40; LAA: T. Marshall 8-169, D. Wheeler 1-19





DRAGONS 56 **GLADIATORS 39** WEEK 9 · April 26, 2008 Nassau Coliseum



Uniondale, NY - The Cleveland Gladiators offense could not get going on Saturday night, as they fell to the New York Dragons, 56-39 in front of 9,991 fans at Nassau Coliseum. Cleveland (4-4) slips back to .500 for the second time this season, while the Dragons (5-4) head into their bye week. Raymond Philyaw, riding three-straight 300+ yard passing performances, never found a rhythm, completing just 19-of-34 passes for 179 yards and four touchdowns. Eight of his 19 completions went to Robert Redd, who finished with 101 yards and two scores. Reigning Arena Football League Offensive Player of the Week Otis Amey was limited to just four catches for 38 yards and a score. Kimani Jones caught his first touchdown of the season - a five yard pass from Philyaw. Marlion Jackson carried the ball six times for 31 yards and two touchdowns. He has now rushed for five touchdowns in his last two games. Dragons quarterback Aaron Garcia continued to shine since returning from an early-season injury, completing 26-of-43 passes for 279 yards and seven scores. Jason Willis led all receivers with 12 catches and a game-high 158 yards. Kevin Swayne recorded nine catches for 93 yards and four touchdowns, earning Offensive Player of the Game honors.

Team	1	2	3	4	FINAL
Cleveland	13	7	13	6	39
New York	14	21	14	7	56

SCORING SUMMARY Qtr Time Scoring Play V-H CLE - Amey 7 yd pass from Philyaw (Ball kick) 1st 11:13 7-0 NYD - Swayne 9 yd pass from Garcia (Onorato kick) 7-7 8:24 CLE - Jackson 1 yd run (Ball kick failed) 3.28 13-7 1.03NYD - Hall 1 yd run (Onorato kick) 13-14 12:35 NYD - Moss 12 yd pass from Garcia (Onorato kick) 13-21 2nd 2:17 NYD - Willis 4 yd pass from Garcia (Onorato kick) 13-28 CLE - Redd 35 yd pass from Philyaw (Ball kick) 0.5420-28 0:30 NYD - Swayne 6 yd pass from Garcia (Onorato kick) 20-35 3rd 11:27 NYD - Swayne 4 yd pass from Garcia 20-42 9:40 CLE - Jackson 14 yd run (Philyaw pass failed) 26-42 3.27 CLE - Robert Redd 29 yd pass from Philyaw (Ball kick) 33-42 0:55 NYD - Swayne 30 yd pass from Garcia (Onorato kick) 33-49 CLE - Jones 4 yd pass from Philyaw (Philyaw pass int) 4th 10:14 39-49 39-56

NYD - Willis 31 yd pass from Garcia (Onorato kick) 0.23

TEAM STATISTICS

	CLE	NYD
First Downs	17	22
Net Yds Rushing	10	16
Net Yds Passing	174	279
Total Off. Yds	209	295

INDIVIDUAL STATISTICS

PASSING: CLE: R. Philyaw 19-34-179 (4 TDs); NYD: A. Garcia 26-43-279 (7 TDs) RUSHING: CLE: M. Jackson 6-31-2; R. Philyaw 1-4-0 NYD: R. Hall 4-16-1 RECEIVING: CLE: R. Redd 8-101-2; W. Marshall 5-31-0; O. Amey 4-38-1; K. Jones 2-9-1; NYD: J. Willis 12-158-2; K. Swayne 9-93-4; T. Moss 3-15-1; C. Anthony 2-13-0 INTERCEPTIONS: CLE: None: NYD: B. Parker 1-11 MISSED FIELD GOAL RETURNS: CLE: None; NYD: J. Walker 1--2 KICKOFF RETURNS: CLE: R. Redd 3-49; W. Marshall 5-125; NYD: L. Brown 3-57



GLADIATORS 67 SOUL 55 WEEK 10 - May 2, 2008

Quicken Loans Árena



CLEVELAND - The Cleveland Gladiators did what no other team has been able to do in 2008, defeating the Philadelphia Soul 67-55 in front of 13,721 fans at Quicken Loans Arena on Friday night. The Gladiators improve to 5-4 while the Soul slips to 9-1. No teams remain unbeaten. The Arena Football League's top rusher Marlion Jackson carried the ball 11 times for 41 yards and four touchdowns in the victory. His four rushing touchdowns set a single-game career high. Raymond Philyaw found Otis Amey with 42 seconds left in the game on a 23-yard touchdown pass, sealing the Gladiators victory. Philyaw threw just five incomplete passes all game, completing 25-of-30 passes for 290 yards and five touchdowns. Amey accounted for four touchdowns while Joe Minucci added his second score of the season. Willis Marshall returned four kicks for 125 yards, including a 52-yard return with 6:21 left in the game, setting up the Minucci touchdown pass. Matt D'Orazio started but was replaced by Tony Graziani after suffering an injury in the third quarter. D'Orazio finished 16-of-21 for 141 yards and three scores before exiting the game. Graziani, despite being intercepted on his first attempt from scrimmage, finished 15-of-23 for 150 yards and three scores. Larry Brackins led all receivers with 14 catches and 146 yards. Chris Jackson became just the third player in AFL history to total over 300 receiving touchdowns following his second quarter touchdown. Jackson hauled in eight passes for 65 yards and three scores. Jackson earned Offensive Player of the Game honors, while Sakeen Wright nabbed ADT Defensive Player of the Game. Marshall's return yards plus 68 yards receiving earned him Ironman of the Game.

Team	1	2	3	4	FINAL
Philadelphia	20	14	14	7	55
Cleveland	14	13	20	20	67

SCORING SUMMARY

Qtr	Time	Scoring Play	V-H
1st	12:24	PHI - Brackins 18 yd pass from D'Orazio (kick failed)	6-0
	10:53	PHI - Webb net recovery (Hughes kick)	13-0
	8:07	CLE - Jackson 2 yd run (Ball kick)	13-7
	4:21	PHI - Brackins 6 yd pass from D'Orazio (Hughes kick)	20-7
	2:01	CLE - Amey 12 yd pass from Philyaw (Ball kick)	20-14
2nd	12:49	PHI - Jackson 3 yd pass from D'Orazio (Hughes kick)	27-14
	8:22	CLE - Amey 21 yd pass from Philyaw (kick failed)	27-20
	0:36	PHI - D'Orazio 4 yd run (Hughes kick)	34-20
	0:17	CLE - Amey 16 yd pass from Philyaw (Ball kick)	34-27
3rd	13:56	CLE - Jackson 5 yd run (Ball kick)	34-34
	12:29	CLE - Redd net recovery (Ball kick)	34-41
	9:47	PHI - Watts 20 yd pass from Graziani (Hughes kick)	41-41
	5:06	CLE - Jackson 3 yd run (kick blocked)	41-47
	0:09	PHI - Jackson 8 yd pass from Graziani (Hughes kick)	48-47
4th	11:24	CLE - Jackson 4 yd run (Amey rush)	48-55
	6:57	PHI - Jackson 7 yd pass from Graziani (Hughes kick)	55-55
	4:04	CLE - Minucci 5 yd pass from Philyaw (kick blocked)	55-61
	0:42	CLE - Amey 23 yd pass from Philyaw (pass failed)	55-67
		TEAM STATISTICS	
		PHI CLE	

First Downs 24 24 59 49 287 284

Net Yds Rushing Net Yds Passing Total Off. Yds 346 333

INDIVIDUAL STATISTICS

PASSING: CLE: R. Philyaw 25-30-290 (5 TDs); PHI: M. D'Orazio 16-21-141 (3 TDs); T. Graziani 15-23-150 (3 TDs)

RUSHING: CLE: M. Jackson 11-49-4; PHI: M. D'Orazio 5-45-1, C. Smith 3-10, Wes Ours 2-4

RECEIVING: CLE: R. Redd 9-109, O. Amey 7-107-4, W. Marshall 7-68, J. Minucci 1-5-1, K. Jones 1-1; PHI: L. Brackins 14-146-2, C. Jackson 8-65-3, D. Watts 7-68-1, P. Bogle 1-8, M. Bibla 1-4

INTERCEPTIONS: CLE: S. Wright 1- -2; PHI: S. Scott 1-1

MISSED FIELD GOAL RETURNS: CLE: O. Amey 1-28;

KICKOFF RETURNS: CLE: W. Marshall 4-125; PHI: E. Moten 4-38, C. Smith 1-0



GLADIATORS 62 PREDATORS 43 WEEK 11 · May 9, 2008 Quicken Loans Árena



CLEVLEAND - Robert Redd's 27-yard touchdown reception in the third guarter gave the Cleveland Gladiators a 48-29 lead and put the third-year receiver over the 1,000 yard mark, as the Gladiators defeated the Orlando Predators 62-43 in front of 13,808 fans at Quicken Loans Arena on Friday night. Cleveland improves to 6-4 and 4-1 at home, while the Predators slip to 7-4 on the year. Redd earned Offensive Player of the Game honors with nine catches for 126 yards and three touchdowns. In a little role reversal in the first quarter, Redd found quarterback Raymond Philyaw on a six-yard pass, giving the Gladiators a 7-6 lead. Philyaw finished 23-of-31 for 280 yards and seven touchdown passes, connecting with Redd and Otis Amey for three scores each, and Sakeen Wright for his first touchdown of the year. Predators quarterback Shane Stafford completed 27-of-38 passes for 312 yards and six touchdowns in the loss. Ron Johnson grabbed a game-high 10 passes for 118 yards and three touchdowns, leading the Predators receiving corps. T. T. Toliver also cracked the 100-yard mark, hauling in eight passes for 117 yards and one score. Wright took home Ironman of the Game honors for his first receiving touchdown of the year and a team-high 8.5 tackles. Gladiators defensive lineman Joe Minucci nabbed Defensive Player of the Game for his 2.0 tackles (1.0 sack for seven yards), one pass defended and a forced fumble

Team Orlando Cleveland		1 13 7	2 9 20	3 7 21	4 14 14	FINAL 43 62	
			SCO	RING S	umma	RY	
Qtr	Time	Scoring	g Play				H-V
1st	11:32	ORL – H	ill 4 yd pas	s from St	afford (kic	k failed)	0-6
	05:11	CLE – Pł	nilyaw 6 ya	ard pass fi	rom Redd	(Ball kick)	7-6
	01:43	ORL – To	oliver 31 yo	d pass fro	m Stafford	l (France kick)	7-13
2nd	13:07	CLE – Re	edd 9 yd p	ass from	Philyaw (I	Ball kick)	14-13
	06:58	CLE – Ar	ney 3 yd p	ass from	Philyaw (Ball kick failed)	20-13
	04:06	ORL – Jo	hnson 8 y	d pass fro	om Staffor	d (kick failed)	20-19
	00:19	CLE – Re	edd 19 yd	pass from	n Philyaw	(Ball kick)	27-19
	00:00	ORL – Fr	ance 31 y	d Field Go	bal		27-22
3rd	12:45	CLE – Ar	ney 14 yd	pass from	n Philyaw	(Ball kick)	34-22
	12:01	ORL – Jo	hnson 30	yd pass f	rom Staffo	ord (France kick)	34-29
	10:48	CLE – W	right 27 yc	d pass froi	m Philyaw	(Ball kick)	41-29
	02:01	CLE – Redd 27 yd pass from Philyaw (Ball kick)					48-29
4th	14:22	ORL – Gessner 3 yd pass from Stafford (Gessner pass					
		from Stafford)				48-37	
	09:36	CLE – Amey 11 yd pass from Philyaw (Ball kick)					55-37
	07:25		,			d (pass failed)	55-43
	05:54	CLE – M	arshall 7 y	d run (Ba	ll kick)		62-43

TEAM STATISTICS

	ORL	CLE
First Downs	21	26
Net Yds Rushing	11	54
Net Yds Passing	305	286
Total Off. Yds	316	340

INDIVIDUAL STATISTICS

PASSING: CLE: R. Philyaw 23-31-280 (7 TDs), R. Redd 1-1-6 (TD); ORL: S. Stafford 27-38-312 (6 TDs)

RUSHING: CLE: M. Jackson 7-28, J. Rue 5-20, W. Marshall 1-7 (TD), R. Philyaw 2-4; ORL: S. Stafford 4-11

RECEIVING: CLE: R. Redd 9-126-4. O. Amey 7-78-3. W. Marshall 5-49. S. Wright 1-27-1. R. Philyaw 1-6-1, K. Jones 1-0; ORL: R. Johnson 10-118-3, T.T. Toliver 8-117-1, C. Gessner 6-69-1, O. Armstrong 2-4, C. Hill 1-4-1

INTERCEPTIONS: NONE MISSED FIELD GOAL RETURNS: NONE

KICKOFF RETURNS: CLE: R. Redd, W. Marshall 2-39, K. Riley 1-2; ORL: T.T. Toliver 4-66





GLADIATORS 50 CRUSH 46 WEEK 12 · May 17, 2008 Pepsi Center



DENVER – Bernie Kosar's Cleveland Gladiators split the season series with John Elway's Colorado Crush with a 50-46 win at the Pepsi Center on Saturday night in front of 11,214 fans. Cleveland (7-4) has now won three straight and four of their last five, while the Crush (4-7) has now lost four of their last five. Raymond Philyaw connected with Willis Marshall for an eight-yard touchdown pass with 3:21 remaining in the game, giving the Gladiators a 43-38 lead. Philyaw's two point conversion pass fell incomplete. On the ensuing Colorado drive, former St. Edward High School standout Alphonso Hodge recovered a fumble by Crush fullback Chris Watton, giving Cleveland the ball. Philyaw then found Otis Amey for a 23-yard touchdown pass, giving the Gladiators a 50-38 lead, preserving the victory. Philyaw finished 28-of-40 for 324 yards and six touchdown passes in the win. Amey recorded a game-high 131 yards on nine catches and four touchdowns. He now has 991 receiving yards on the year – needing just nine to reach the 1,000 yard plateau. Along with Robert Redd – the two will mark the first time the Gladiators have had two 1,000-yard receivers in the same season. Redd totaled 68 yards on nine catches and a score. Marshall finished with seven catches for 78 yards and the go-ahead touchdown. For the Crush, John Dutton completed 31-of-40 passes for 272 yards and three touchdowns.

Team	1	2	3	4	FINAL
Cleveland	7	20	7	16	50
Colorado	7	17	7	15	46

SCORING SUMMARY

Qtr	Time	Scoring Play	V-H
1st	8:09	COL - Owens 1 yd run (Yaussi kick)	0-7
	4:37	CLE - Amey 5 yd pass from Philyaw (Ball kick)	7-7
2nd	13:08	COL - Yaussi 25 yd field goal	7-10
	11:12	CLE - Amey 34 yd pass from Philyaw (Ball kick)	14-10
	9:09	COL - Nelson 6 yd pass from Dutton (Yaussi kick)	14-17
	3:10	CLE - Redd 11 yd pass from Philyaw (kick failed)	20-17
	0:40	COL - Nelson 11 yd pass from Dutton (Yaussi kick)	20-24
	0:04	CLE - Jackson 1 yd run (Ball kick)	27-24
3rd	10:19	CLE - Amey 17 yd pass from Philyaw (Ball kick)	34-24
	7:21	COL - Hosack 12 yd pass from Dutton (Yaussi kick)	34-31
4th	10:00	CLE - Ball 22 yd field goal	37-31
	8:26	COL - Nelson 6 yd pass from Dutton (Yaussi kick)	37-38
	4:06	CLE - Marshall 8 yd pass from Philyaw (pass failed)	43-38
	0:28	CLE - Amey 23-yd pass from Philyaw (Ball kick)	50-38
	0:00	COL - Quinnie 7 yd pass from Dutton (Hosack pass	
		from Dutton	50-46

TEAM STATISTICS

	CLE	COL
First Downs	19	23
Net Yds Rushing	15	13
Net Yds Passing	324	272
Total Off. Yds	339	285

INDIVIDUAL STATISTICS

PASSING: CLE: R. Philyaw 28-40-324 (6 TDs); COL: J. Dutton 31-40-272 (5 TDs) RUSHING: CLE: M. Jackson 7-11-1, W. Marshall 1-4-0; COL: C. Watton 4-7-0, Nagle 3-4-0, C. Owens 2-2-2

RECEIVING: CLE: O. Amey 9-131-4, R. Redd 9-68-1, W. Marshall 7-78-1, M. Jackson 2.44, K. Jones 1-3; **COL**: B. Nelson 11-125-3, C. Owens 9-78-0, W. Quinnie 7-43-1, A. Hosack 3-25-1, C. Watton 1-1-0

INTERCEPTIONS: NONE

MISSED FIELD GOAL RETURNS: NONE

KICKOFF RETURNS: CLE: W. Marshall 4-12; COL: C. Owens 4-76, J. Harmon 1-1, Nagle 1-0



STORM 58 GLADIATORS 48 WEEK 13 · Mag 23, 2008 St. Pete Times Forum



TAMPA - The Cleveland Gladiators fell to the Tampa Bay Storm 58-48 in front of 15,976 fans at the St. Pete Times Forum on Friday night. Cleveland (7-5) saw their three game win streak end while the Storm (6-6) has now won three straight games. Torrance Marshall's two-yard touchdown run with 6:44 in the game broke a 41-41 tie and Phil Glover's net recovery on the ensuing kickoff gave the ball back to the Storm at the Cleveland nine yard line. Two plays later, Tyrone Timmons touchdown reception gave Tampa Bay a 14-point lead. Trailing 55-41 with just over a minute to play, Raymond Philyaw found Willis Marshall for an eight-yard touchdown pass and a successful extra point brought the Gladiators to within seven points. Storm kicker Seth Marler closed out the scoring with a 23-yard field goal with 13 seconds left, sealing the victory for the Storm. Philvaw finished 21-of-27 passing for 206 yards and three touchdowns. Marshall added three catches for 22 yards, one touchdown and one rushing touchdown. Needing just nine receiving yards entering the game, Otis Amey finished with game-high 106 yards on the night, cracking the 1,000-yard mark for the second consecutive season. Joining teammate Robert Redd, the Gladiators now have two 1,000-yard receivers in the same season - a feat that has never occurred in franchise history. The AFL's leading rusher Marlion Jackson carried the ball six times for 18 vards and two touchdowns. For the Storm, Brett Dietz completed 28-of-43 for 297 vards and six touchdowns. Timmons grabbed seven passes for 69 yards and three touchdowns.

Team	1	2	3	4	FINAL
Cleveland	19	7	7	15	48
Tampa Bay	14	14	6	24	58

SCORING SUMMARY

Qtr	Time	Scoring Play	V-H
1st	13:11	TAM - Shaw 9 yd pass from Dietz (Marler kick)	0-7
	9:25	CLE - Amey 8 yd pass from Philyaw (kick failed)	6-7
	6:48	TAM - Shaw 29 yd pass from Dietz (Marler kick)	6-14
	3:05	CLE - Marshall 8 yd run (Ball kick)	13-14
	2:10	CLE - Redd 2 yd net recovery (kick blocked)	19-14
2nd	9:21	CLE - Jackson 3 yd run (Ball kick)	26-14
	3:35	TAM - Timmons 4 yd pass from Dietz (Marler kick)	26-21
	0:21	TAM - Timmons 9 yd pass from Dietz (Marler kick)	28-21
3rd	10:57	CLE - Jackson 1 yd run (Ball kick)	33-28
	2:51	TAM - Marshall 2 yd run (rush failed)	33-34
4th	13:45	TAM - Shaw 15 yd pass from Dietz (Marler kick)	33-41
	11:51	CLE - Amey 14 yd pass from Philyaw (Marshall pass	
		from Philyaw)	41-41
	6:43	TAM - Marshall 2 yd run (Marler kick)	41-48
	4:21	TAM - Timmons 8 yd pass from Dietz (Marler kick)	41-55
	1:23	CLE - Marshall 8 yd pass from Philyaw (Ball kick)	48-55
	0:13	TAM - Marler 23 yd field goal	48-58

TEAM STATISTICS

	CLE	TAM
First Downs	16	27
Net Yds Rushing	26	-5
Net Yds Passing	202	292
Total Off. Yds	228	287

INDIVIDUAL STATISTICS

PASSING: CLE: R. Philyaw 21-27-206 (3TDs); TAM: B. Dietz 28-43-296 (6TDs) RUSHING: CLE: M. Jackson 6-18-2, W. Marshall 1-8-1; TAM: P. Glover 1- -1-2, T. Marshall 6- -4-2

RECEIVING: CLE: O. Amey 8-106-2, R. Redd 8-67-0, W. Marshall 3-22-1, K. Jones 1-7-0, M. Jackson 1-4; TAM: L. Samuels 9-72-0, T. Timmons 7-69-3, T. Shaw 5-81-3, 4-51-0, S. Robinson 4-51-0, T. Kaleita 1-10-0, P. Glover 1-8-0, T. Marshall 1-5-0 INTERCEPTIONS: NONF

MISSED FIELD GOAL RETURNS: NONE

KICKOFF RETURNS: CLE: R. Redd 3-56, W. Marshall 3-61; TAM: L. Sameuls 1- -15, S. Robinson 3-56





DESPERADOS 68 GLADIATORS 52 WEEK 14 - May 31, 2008 Quicken Loans Arena



CLEVELAND - The Cleveland Gladiators suffered a 68-52 loss to the Dallas Desperados, in front of 11,717 fans on Saturday night at Quicken Loans Arena. The Gladiators (7-6) have now lost two straight while the Desperados (11-2) improve to 6-1 on the road. On his second pass attempt of the game, Raymond Philyaw connected with Robert Redd for an 11-yard strike, becoming just the 10th player all-time to complete 2,000 passes in their career. Philyaw finished 24-of-35 for 291 yards and four touchdowns in the loss. His favorite target Otis Amey, who garnered Offensive Player of the Game honors for the fifth time this year. Amey caught nine passes for a game-high 132 yards and four touchdowns. Redd also cracked the 100-yard mark, hauling in 10 passes for 127 yards. Marlion Jackson totaled three rushing touchdowns, bringing his season total to 22. The Arena Football League's leading rusher carried the ball six times for 12 yards. Clint Dolezel completed 28-of-38 passes for 252 yards and eight touchdowns. Will Pettis, named Ironman of the Game, caught 13 passes for 118 yards and four touchdowns on offense, and collared 6.0 tackles on defense. Marcus Nash caught two touchdowns, while Anthony Armstrong added three in the win for Dallas.

Team	1	2	3	4	FINAL
Dallas	7	27	14	20	68
Cleveland	10	21	14	7	52

SCORING SUMMARY

Qtr	Time	Scoring Play	V-H
1st	9:43	CLE – Ball 41 yard field goal	0-3
	4:20	DAL – Armstrong 3 yd pass from Pettis (Hamilton kick)	7-3
	0:43	CLE – Jackson 4 yd run (Ball kick)	7-10
2nd	13:52	DAL - Pettis 21 yd pass from Dolezel (Hamilton kick failed)	13-10
	10:48	DAL – Nash 10 yd pass from Dolezel (Hamilton kick)	20-10
	5:48	CLE – Jackson 2 yd run (Ball kick)	20-17
	3:19	DAL – Armstrong 2 yd pass from Dolezel (Hamilton kick)	27-17
	1:49	CLE – Jackson 1 yd run (Ball kick)	27-24
	0:56	DAL – Pettis 5 yd pass from Dolezel (Hamilton kick)	34-24
	0:09	CLE – Amey 12 yd pass from Philyaw (Ball kick)	34-31
3rd	11:59	DAL – Armstrong 13 yd pass from Dolezel (Hamilton kick)	41-31
	10:10	CLE – Amey 20 yd pass from Philyaw (Ball kick)	41-38
	6:59	DAL – Pettis 9 yd pass from Dolezel (Hamilton kick)	48-38
	2:27	CLE – Amey 7 yd pass from Philyaw (Ball kick)	48-45
4th	10:17	DAL – Pettis 2 yd run (Hamilton kick)	55-45
	4:48	DAL – Nash 9 yd pass from Dolezel (Hamilton kick)	62-45
	2:38	CLE – Amey 12 yd pass from Philyaw (Ball kick)	62-52
	0:56	DAL – Pettis 2 yd pass from Dolezel (Hamilton kick failed)	68-52

TEAM STATISTICS

	CLE	DAL
First Downs	24	27
Net Yds Rushing	29	14
Net Yds Passing	285	255
Total Off. Yds	314	269

INDIVIDUAL STATISTICS

PASSING: CLE: R. Philyaw 24-35-291 (4 TDs); DAL: C. Dolezel 28-38-252 (8 TDs) RUSHING: CLE: M. Jackson 7-12-3, R. Philyaw 2-9-0, J. Rue 1-7-0, W. Marshall 1-1-0; DAL: J. White 6-12-0, W. Pettis 1-2-1 RECEIVING: CLE: R. Redd 10-127-0, O. Amey 9-132-4, W. Marshall 3-9-0, M. Jackson

2-23; DAL: W. Pettis 13-118-4, M. Nash 8-86-2, A. Armstrong 6-42-3, T. Dotsay 2-9-0 INTERCEPTIONS: CLE: A. Teems 1-18

MISSED FIELD GOAL RETURNS: NONF

KICKOFF RETURNS: CLE: W. Marshall 4-62, M. Jackson 1-0, J. Minucci 1-0, TEAM 1-0; **DAL:** J. Bush 6-110, D. Pettijohn 1-18, A. Thurman 1-0, D. Franklin 1-1



GLADIATORS 65 RUSH 44 WEEK 15 - June 7, 2008 Quicken Loans Arena



CLEVELAND - Raymond Philyaw connected with Otis Amey on a 45-yard touchdown pass on the first offensive play from scrimmage, en route to a 65-44 Cleveland Gladiators victory over the Chicago Rush in front of 11,377 fans at Quicken Loans Arena in Cleveland. The Gladiators improved to 8-6 with the win, while the Rush (10-4) lost for just the fourth time this season. Philyaw was nearly flawless, throwing just five incomplete passes all night. Named Offensive Player of the Game, he completed 14-of-19 passes for 222 yards and five touchdowns. He connected with Amey for three scores and Robert Redd and Joe Minucci for one touchdown each. He has now thrown 173 consecutive passes without an interception. That spans his last five games. Amey led the Gladiators with six catches for 125 yards. He was named Ironman of the Game for his receiving performance and contributions on special teams, returning 50-yard missed field goal for a touchdown. Having scored on offense and special teams, defensive back Brandon Hefflin intercepted his second pass of the season, returning it 45 yards for a touchdown, giving the Gladiators 28-7 lead early in the second quarter. He was named Defensive Player of the Game for his team-leading 8.5 tackles and touchdown return. Newly acquired wide receiver Ron Johnson contributed five catches for 37 yards and one touchdown in his Gladiators debut. Rush quarterback Russ Michna completed 28-of-43 passes for 310 yards and six touchdowns. His lone interception was the Hefflin return. Travis LaTendresse led all receivers with 12 catches and 146 yards. He added three touchdowns.

Tean Chic	-	1 7	2 10	3 7	4 20	FINAL 44	
Clev	eland	21	17	7	20	65	
			SCO	RING S	umma	RY	
Qtr	Time	Scorin	g Play				V-H
1st	14:38	CLE – Ar	ney 45 yd	pass from	n Philyaw	(Ball kick)	0-7
	11:56	CHI – Mo	organ 9 yd	pass fron	n Michna	(Edinger kick)	7-7
	6:37					(Ball kick)	7-14
	2:23		ney 50 yd				7-21
2nd	11:39					(Ball kick)	7-28
	7:38	CHI – Ed	linger 21 y	d field goa	al		10-28
	5:45	CLE – Ar	ney 34 yd	pass from	n Philyaw	(Ball kick)	10-35
	2:47	CHI – La	Tendresse	16 yd pa	ss from N	lichna (Ball kick)	17-35
	0:00	CLE – Ba	all 19 yd fie	eld goal			17-38
3rd	10:17	CHI – Bo	iss 8 yd pa	iss from N	lichna (E	dinger kick)	24-38
	6:20	CLE – Ar	ney 13 yd	pass from	n Philyaw	(Ball kick)	24-45
4th	14:19	CLE – R	edd 0 yd fu	imble rec	overy (Ba	ll kick blocked)	24-51
	12:24	CHI – La	Tendresse	12 yd pa	ss from N	lichna	
		(Edinger	kick failed)			30-51
	8:02	CLE – R	edd 28 yd	pass from	Philyaw	(Ball kick)	30-58
	4:40	CHI – La	Tendresse	7 yd pas	s from Mi	chna (Edinger kick)	37-58
	2:36	CLE – Jo	hnson 9 y	d pass fro	m Davey	(Ball kick)	37-65
	0:51	CHI – Ha	rrell 17 yd	pass fror	n Michna	(Edinger kick)	44-65

TEAM STATISTICS

	CLE	CHI
First Downs	17	20
Net Yds Rushing	59	4
Net Yds Passing	225	310
Total Off. Yds	284	314

INDIVIDUAL STATISTICS

PASSING: CLE: R. Philyaw 14-19-222 (5 TDs), R. Davey 1-2-9 (1 TD); CHI: R. Michna 28-43-310 (6 TDs)

RUSHING: CLE: M. Jackson 12-29-0, J. Rue 3-29-0, R. Redd 1-2-1, R. Philyaw 1--1-0; CHI: D. Alexander 2-4-0, R. Michna 1-0-0

RECEIVING: CLE: O. Amey 6-125-3, R. Johnson 5-37-1, R. Redd 3-64-1, J. Minucci 1-5-1; CHI: T. LaTendresse 12-146-3, D. Morgan 10-103-1, D. Harrell 5-53-1, R. Boss 1-8-1 INTERCEPTIONS: CLE: B. Hefflin 1-45-1

MISSED FIELD GOAL RETURNS: CLE: O. Amey 1-50-1

KICKOFF RETURNS: CLE: R. Redd 3-44; CHI: J. Ordway 7-114, T. LaTendresse 1-14





SOUL 62 GLADIATORS 61 WEEK 16 - June 14, 2008 Wachovia Spectrum



PHILADELPHIA – Raymond Philyaw's two-point conversion pass with just five seconds left in the game was intercepted by Eddie Moten, as the Cleveland Gladiators fell to the Philadelphia Soul, 62-61 in front of a sellout crowd of 16,637 at the Wachovia Spectrum on Saturday night. The Gladiators slip to 8-7 while the Soul improves to 12-3 with one week left in the 2008 regular season. Trailing 62-55, Otis Amey caught his fourth touchdown of the game, pulling the Gladiators to within one. Head Coach Mike Wilpolt opted for the two-point conversion, leading to the Moten interception. Trailing by one, the Gladiators had one more opportunity on the ensuing on-side kick. Soul wide receiver Chris Jackson fell on the ball, preserving the win. Philyaw finished 26-of-38 for a game-high 319 yards and six touchdowns. His counterpart, Ohio native Matt D'Orazio also tossed six touchdowns on 25-of-39 passing for 283 yards. Amey paced the Gladiators receiving corps with nine catches for 91 yards and the four scores. Robert Redd contributed 108 yards on seven catches and one touchdown. The Arena Football League's leading rusher, Marlion Jackson carried the ball four times for 20 yards and a score. He also added one receiving touchdown in the loss. For the Soul, Brent Holmes hauled in 11 catches for 125 yards and two touchdowns. Jackson caught nine passes for 104 yards and three touchdowns; including the go-ahead score that qave the Soul the 62-55 lead.

Team	1	2	3	4	FINAL
Cleveland	14	21	13	13	61
Philadelphia	20	21	7	14	62

SCORING SUMMARY

Qtr	Time	Scoring Play	V-H
1st	14:31	PHI - Holmes 38-yd pass from D'Orazio (Hughes kick)	0-7
	11:36	PHI - Holmes 14-yd pass from D'Orazio (Hughes kick)	0-14
	8:36	CLE - M. Jackson 14-yd run (Ball kick)	7-14
	4:22	PHI - C. Jackson 24-yd pass from D'Orazio (kick failed)	7-20
	2:12	CLE - Redd 22-yd pass from Philyaw (Ball kick)	14-20
2nd	12:03	PHI - D'Orazio 5-yd run (Hughes kick)	14-27
	10:23	CLE - Rue 2 yd-run (Ball kick)	21-27
	4:47	PHI - C. Jackson 5-yd pass from D'Orazio (Hughes kick)	21-34
	2:28	CLE - Amey 17-yd pass from Philyaw (Ball kick)	28-34
	0:39	PHI - Ours 2-yd run (Hughes kick)	28-41
	0:11	CLE - Amey 9-yd pass from Philyaw (Ball kick)	35-41
3rd	11:01	CLE - Amey 8-yd pass from Philyaw (kick failed)	41-41
	8:12	CLE - Marshall 1-yd run (Ball kick)	48-41
	2:48	PHI - Scott 7-yd pass from D'Orazio (Hughes kick)	48-48
4th	3:15	PHI - D'Orazio 1-yd run (Hughes kick)	48-55
	1:06	CLE - M. Jackson 22-yd pass from Philyaw (Ball kick)	55-55
	0:37	PHI - C. Jackson 15-yd pass from D'Orazio (Hughes kick)	55-62
	0:05	CLE - Amey 9-yd pass from Philyaw (pass intercepted)	61-62

TEAM STATISTICS

CLE	PHI	
23	23	
28	16	
300	272	
328	288	
	23 28 300	23 23 28 16 300 272

INDIVIDUAL STATISTICS

PASSING: CLE: R. Philyaw 26-39-319 (6 TDs); PHI: Matt D'Orazio 25-39-283 (6 TDs) RUSHING: CLE: M. Jackson 4-23-1, J. Rue 2-5-1, W. Marshall 1-1-1; PHI: M. D'Orazio 7-14-2, W. Ours 2-2-1

RECEIVING: CLE: O. Amey 9-91-4, R. Redd 7-108-1, W. Marshall 6-76, M. Jackson 3-38-1, R. Johnson 1-6; **PHI**: B. Holmes 11-125-2, C. Jackson 9-104-3, S. Scott 5-54-1

INTERCEPTIONS: NONE

MISSED FIELD GOAL RETURNS: NONE

KICKOFF RETURNS: CLE: R. Redd 3-32, W. Marshall 3-85; PHI: C. Jackson 3- -2, R. Keefe 4-65, E. Moten 1-14



GLADIATORS 47 DESTROYERS 35 WEEK 17 - June 21, 2008 Quicken Loans Arena



CLEVELAND – The Cleveland Gladiators are headed to the playoffs after a 47-35 victory over the Columbus Destroyers at Quicken Loans Arena in front of 14,397 on Saturday night. Cleveland can still host a home playoff game with a Philadelphia Soul victory over the New York Dragons on Sunday afternoon. With the win, Cleveland closes out the 2008 regular season 9-7, one year removed from a 2-14 finish while in Las Vegas. Columbus closes the door on a 3-13 year, after claiming the 2007 National Conference Championship and an appearance in the ArenaBowl XXI. Raymond Philyaw completed 20-of-27 passes on the night for 269 yards and six touchdowns. He was named Offensive Player of the Game for his performance. His favorite target early on was the newly-signed Randy Hymes, who was making his Arena Football debut. Hymes hauled in four catches for 78 yards and three touchdowns, before leaving the game in the third quarter. Hymes was flipped over the wall while trying to make a one-handed catch and was slow to get up. For Columbus, Matt Nagy completed 24-of-43 passes for 293 yards and three touchdowns. He was intercepted once. C.J. Johnson led all receivers with 11 catches for 717 yards and one touchdown.

Tean		1	2	3	4	FINAL	
	mbus	7	14	7	7	35	
Clev	eland	7	21	3	16	47	
			SCO	RING S	umma	RY	
Qtr	Time	Scorin	g Play				V-H
1st	12:53	CLB – W	ells 5 yd ru	un (Lewis	kick)		7-0
	8:16	CLE – H	ymes 13 y	d pass fro	m Philya	v (Ball kick)	7-7
2nd	13:21	CLE – H	ymes 43 y	d pass fro	m Philya	v (Ball kick)	7-14
	10:30	CLB – Jo	hnson 41	yd pass fi	om Nagy	(Lewis kick)	14-14
	6:20	CLE – Riley 6 yd pass from Philyaw (Ball kick)					
	0:49	CLB – N	agy 2 yd ru	un (Lewis	kick)		21-21
	0:06	CLE – Hymes 16 yd pass from Philyaw (Ball kick)					
3rd	7:47	CLE – Ball 18-yd field goal					
	4:05	CLB – Wells 4 yd pass from Nagy (Lewis kick)					
4th	14:54	CLE – Ball 26 yd field goal					
	8:07	CLE – Amey 42 yd pass from Philyaw (Ball kick failed)					
	5:11	CLB – W	/ells 6 yd p	ass from	Nagy (Le	wis kick)	35-40
	2:55	CLE – Ar	mey 26 yd	pass from	n Philyaw	(Ball kick)	35-47

		TEAM STATISTICS	5
	CLE	CLB	
First Downs	24	20	
Net Yds Rushing	13	11	
Net Yds Passing	259	283	
Total Off. Yds	272	294	

INDIVIDUAL STATISTICS

PASSING: CLE: R. Philyaw 20-27-269 (6 TDs); CLB: M. Nagy 24-43-293 (3 TDs) RUSHING: CLE: M. Jackson 7-12-0, J. Rue 1-2-0, R. Philyaw 1--1-0; CLB: H. Wells 8-14-1, M. Nagy 1-2-1, R. Marshall 1--5

RECEIVING: CLE: R. Redd 6-68-0, W. Marshall 5-44-0, R. Hymes 4-78-3, O. Amey 3-71-2, K. Riley 1-6-1, M. Jackson 1-2-0; **CLB:** C. Johnson 12-173-1, D. Lee 9-90-0, H. Wells 3-12-2, C. Russell 1-18-0

INTERCEPTIONS: CLE: A. Hodge 1-0-0; CLB: None

MISSED FIELD GOAL RETURNS: CLE: None; CLB: None

KICKOFF RETURNS: CLE: W. Marshall 2-52, R. Redd 1-21-0; CLB: R. Marshall 3-57, C. Johnson 3-56





(4) GLADIATORS 69 (5) PREDATORS 66 WILD CARD - June 30, 2008 Quicken Loans Arena



CLEVELAND - The fourth-seeded Cleveland Gladiators defeated the fifth-seeded Orlando Predators 69-66 in front of 13,896 fans at Quicken Loans Arena on Monday night, advancing to the Arena Football League's Divisional Round of the 2008 playoffs. Cleveland will travel to Georgia to take on the Force on Monday, July 7 on ESPN2 at 8:00 p.m. For Cleveland, Raymond Philyaw completed 29-of-48 passes for 436 yards and eight touchdowns. The 436 yards is the second highest all-time in AFL postseason history, behind Rickey Foggie's 446 in 1998 while with the New Jersey Red Dogs. Philyaw moved into second place ahead of Kurt Warner, former AFL guarterback and NFL Super Bowl XXXIV MVP. Philyaw's favorite target on the night was Bowling Green product Robert Redd. Redd caught a franchisebest 204 yards on 14 catches and four touchdowns. All-Arena Second Team selection Otis Amey grabbed 119 yards on seven catches, while Randy Hymes caught just three passes - all touchdowns, for 58 yards. Shane Stafford led the Predators offensively with 376 yards on 30-of-42 passing and eight touchdowns. He was intercepted twice in the game. T.T. Toliver grabbed 185 yards on 11 catches and four touchdowns and added one kickoff return for a touchdown. Philyaw and Redd were named Co-Offensive Players of the Game for their performances, respectively. Brandon Hefflin intercepted two of Stafford's passes and recovered a key fumble late in the game, leading to a Gladiators score and a 69-60 lead. He was named Defensive Player of the Game for his efforts. Willis Marshall helped out on all sides for Cleveland, garnering Ironman of the Game honors.

Team	1	2	3	4	FINAL
#5 Orlando	20	13	20	13	66
#4 Cleveland	14	20	14	21	69

SCORING SUMMARY

Qtr	Time	Scoring Play	V-H
1st	13:10	ORL – Gessner 10 yd pass from Stafford (Frantz kick)	7-0
	11:28	CLE – Redd 25 yd pass from Philyaw (Ball kick)	7-7
	7:51	ORL – Gessner 24 yd pass from Stafford (Frantz kick)	14-7
	4:29	CLE – Marshall 15 yd pass from Philyaw (Ball kick)	14-14
	3:35	ORL – Toliver 57 yd kickoff return (Frantz kick failed)	20-14
2nd	11:55	ORL – Gessner 4 yd pass from Stafford (Frantz kick failed)	26-14
	7:14	CLE – Hymes 29 yd pass from Philyaw (Ball kick)	26-21
	2:41	CLE – Ball 23 yd field goal	26-24
	1:20	ORL – Armstrong 31 yd pass from Stafford (Frantz kick)	33-24
	0:38	CLE – Redd 29 yd pass from Philyaw (Ball kick)	33-31
	0:00	CLE – Ball 27 yd field goal	33-34
3rd	13:16	CLE – Redd 26 yd pass from Philyaw (Ball kick)	33-41
	12:32	ORL – Toliver 24 yd pass from Stafford (Frantz rush fumbled)	39-41
	9:19	CLE – Hymes 14 yd pass from Philyaw (Ball kick)	39-48
7:05	ORL –	Toliver 25 yd pass from Stafford (Frantz kick)	46-48
	2:30	ORL – Toliver 29 yd pass from Stafford (Frantz kick)	53-48
4th	13:59	CLE – Redd 29 yd pass from Philyaw (Ball kick)	53-55
	9:33	ORL – Stafford 6 yd run (Frantz kick)	60-55
	6:49	CLE – Hymes 15 yd pass from Philyaw (Ball kick)	60-62
	0:52	CLE – Marshall 8 yd run (Ball kick)	60-69
	0:21	ORL – Toliver 3 yd pass from Stafford (Stafford pass failed)	66-69

TEAM STATISTICS

380

	CLE	
First Downs	26	
Net Yds Rushing	20	
Net Yds Passing	418	
Total Off. Yds	438	

INDIVIDUAL STATISTICS

 PASSING:
 CLE:
 R. Philyaw 29-48-436 (8 TDs);
 ORL:
 S. Stafford 30-42-376 (8 TDs);

 RUSHING:
 CLE:
 M. Jackson 5-12, W. Marshall 1-8-1;
 ORL:
 S. Stafford 2-12-1, O.

 Armstrong 1-2, K. Nickerson 1- -2
 RECEIVING:
 CLE:
 R. Redd 14-204-4, O. Amey 7-119, W. Marshall 4-39-1, R. Hymes

3-58-3, M. Jackson 1-16; **ORL:** C. Gessner 12-101-3, T.T. Toliver 11-185-4, K. Nickerson 5-56, O. Armstrong 2-34-1

INTERCEPTIONS: CLE: B. Hefflin 2; ORL: 1 INT MISSED FIELD GOAL RETURNS: NONE

KICKOFF RETURNS: CLE: R. Redd, 1-16, O. Amey 2-20, W. Marshall 4-52, M. Jackson 1- -2; ORL: T.T. Toliver 5-134-1, K. Nickerson 1-6



PAGE 65



Duluth, GA – The Cleveland Gladiators advanced to the National Conference Championship round with a 73-70 win over the second-seeded Georgia Force on Monday night, in front of 10,173 fans at the Arena at Gwinnett Center. Cleveland will travel to Philadelphia to face the top-seeded Soul on Saturday, July 12 at 1 p.m. on ESPN. Raymond Philyaw's touchdown pass to Robert Redd with 1:19 left proved to be the game-winner as the Gladiators took a 73-63 lead. Force quarterback Chris Greisen found Troy Bergeron in the back of the end zone with eight seconds left, pulling Georgia within three, but the ensuing onside kick attempt failed and Cleveland ran the remainder of the clock, preserving the win. Philyaw finished 20-of-29 for 295 yards and eight touchdowns. Otis Armey led all Gladiators receivers with six catches for 130 yards and three touchdowns. Former Force player Willis Marshal hauled in five catches for 64 yards and one touchdown – a 35-yard strike that gave put the Gladiators up 67-56 with 7:38 left in the game. Redd's touchdown reception was his third of the game, finishing with five catches for 43 yards. Fullback Joshua Rue rushed for two scores in the win. Greisen led the Force with 343 yards on 29-of-39 passing and eight touchdowns. Bergeron led all receivers with 14 catches and 178 yards. His four touchdown, along with four by Tiger Jones, accounted for each of the passing scores.

Team	1	2	3	4	FINAL
#4 Cleveland	7	33	20	13	73
#2 Georgia	14	28	7	21	70

SCORING SUMMARY

Qtr	Time	Scoring Play	V-H
1st	10:40	GEO - Jones 6 yd pass from Greisen (Martinez kick)	0-7
	4:27	CLE - Rue 2 yd run (Ball kick)	7-7
	0:13	GEO - Bergeron 4 yd pass from Greisen (Martinez kick)	7-14
2nd	13:46	CLE - Amey 23 yd pass from Philyaw (kick failed)	13-14
	11:31	GEO - Jones 15 yd pass from Greisin (Martinez kick)	13-21
	9:30	CLE - Amey 42 yd pass from Philyaw (Ball kick)	20-21
	6:14	GEO - Huebner 2 yd run (Martinez kick)	20-28
	3:27	CLE - Hymes 33 yd pass from Philayw (Ball kick)	27-28
	2:49	CLE - Hefflin 3 yd net recovery (kick failed)	33-28
	1:15	GEO - Bergeron 7 yd pass from Greisen (Martinez kick)	33-35
	0:33	GEO - Bergeron 21 yd pass from Greisen (Martinez kick)	33-42
	0:05	CLE - Redd 11 yd pass from Philyaw (Ball kick)	40-42
3rd	12:01	CLE - Rue 10 yd run (kick failed)	46-42
	6:46	CLE - Amey 7 yd pass from Philyaw (Ball kick)	53-42
	3:40	GEO - Jones 8 yd pass from Greisen (Martinez kick)	53-49
	2:17	CLE - Redd 6 yd pass from Philyaw (Ball kick)	60-49
4th	11:12	GEO - Huebner 2 yd run (Martinez kick)	60-56
	7:38	CLE - Marshall 35 yd pass from Philyaw (Ball kick)	67-56
	5:09	GEO - Jones 19 yd pass from Greisen (Martinez kick)	67-63
	1:43	CLE - Redd 8 yd psas from Philyaw (kick failed)	73-63
	0:08	GEO - Bergeron 2 yd pass from Greisen (Martinez kick)	73-70

TEAM STATISTICS

	GEO	CLE
First Downs	31	21
Net Yds Rushing	62	28
Net Yds Passing	343	289
Total Off. Yds	405	317

INDIVIDUAL STATISTICS

PASSING: CLE: R. Philyaw 20-29-295 (8 TDs); GEO: C. Greisen 29-39-343 (8 TDs) RUSHING: CLE: J. Rue 5-19-2, R. Philyaw 1-10, M. Jackson 1-2; GEO: T. Bergeron 5-39-0, T. Jones 1-14, C. Morris 1-9, M. Huebner 3-4-2, C. Greisen 2- -4 RECEIVING: CLE: O. Amey 6-130-3, W. Marshall 5-64-1, R. Redd 5-64-1, R. Hymes 2-46-1, J. Rue 1-9, M. Jackson 1-3; GEO: T. Bergeron 14-178-4, T. Jones 9-83-4, C. Morris 6-82

INTERCEPTIONS: NONE MISSED FIELD GOAL RETURNS: NONE

KICKOFF RETURNS: CLE: W. Marshall 2-34, R. Redd 2-10, TEAM 1-0; GEO: C. Pauley 3-75, C. Martinez 1-5



(4) GLADIATORS 35 (1) SOUL 70 CONF. CHAMP. - July 12, 2008





PHILADELPHIA – The Cleveland Gladiators dream season came to an end on Saturday afternoon, after suffering a 70-35 loss to the Philadelphia Soul in front of 13,389 at the Wachovia Center. Cleveland finishes its first season in Cleveland 11-8, while the Soul (15-3) is crowned Arena Football League's National Conference Champions and advance to Virgin Mobile ArenaBowl XXII New Orleans on July 27. Cleveland's offense never seemed to find a rhythm, trailing 35-21 at the half. With 5:08 remaining in the game and the Soul leading 63-35. Raymond Philyaw was pressured and stripped of the ball, as the Soul closed out the game for the win with their eighth touchdown pass of the game. Philyaw finished 25-of-49 passing for 304 yards and four touchdowns in the loss. Robert Redd continued his hot play in the postseason, catching 11 passes for a game-high 152 yards and two touchdowns. Otis Amey also contributed two touchdowns for Cleveland. Soul quarterback and Ohio-native Matt D'Orazio threw eight touchdowns on 17-of-25 passing for 184 yards. The Gladiators managed to hold AFL Offensive Player of the Year Chris Jackson in check, so D'Orazio turned his focus to Larry Brackins. Brackins caught seven passes for 92 yards and three touchdowns, leading the Soul to its first National Conference Championship in franchise history.

Team	1	2	3	4	FINAL
#4 Cleveland	7	14	14	0	35
#1 Philadelphia	14	21	21	14	70

SCORING SUMMARY

Qtr	Time	Scoring Play	V-H
1st	10:19	PHI - Brackins 13 yd pass from D'Orazio (Hughes kick)	0-7
	6:28	CLE - Amey 17 yd pass from Philyaw (Ball kick)	7-7
	0:41	PHI - Holmes 7 yd pass from D'Orazio (Hughes kick)	7-14
2nd	12:35	PHI - Jackson 5 yd pass from D'Orazio (Hughes kick)	7-21
	8:07	PHI - Ours 2 yd run (Hughes kick)	7-28
	5:30	CLE - Amey 8 yd pass from Philyaw (Ball kick)	14-28
	4:36	PHI - Jackson 9 yd pass from D'Orazio (Hughes kick)	14-35
	2:04	CLE - Jackson 4 yd run (Ball kick)	21-35
3rd	12:52	PHI - Brackins 17 yd pass from D'Orazio (Hughes kick)	21-42
	10:14	CLE - Redd 16 yd pass from Philyaw (Ball kick)	28-42
	9:30	PHI - Brown 57 yd kickoff return (Hughes kick)	28-49
	4:52	CLE - Redd 22 yd pass from Philyaw (Ball kick)	35-49
	3:55	PHI - Brackins 18 yd pass from D'Orazio (Hughes kick)	35-56
4th	8:38	PHI - Holmes 16 yd pass from D'Orazio (Hughes kick)	35-63
	1:31	PHI - Holmes 2 yd pass from D'Orazio (Hughes kick)	35-70

TEAM STATISTICS

CLE
18
-1
294
293

INDIVIDUAL STATISTICS

PASSING: CLE: R. Philyaw 25-49-303 (4 TDs); PHI: M. D'Orazio 17-25-184 (8 TDs) RUSHING: CLE: M. Jackson 2-4-1, J. Rue 1- -1, R. Philyaw 1- -4; PHI: C. Smith 5-16, M. D'Orazio 2-4, W. Ours 2-4-2, Holmes 1-1 RECEIVING: CLE: R. Redd 11-152-2, O. Amey 9-85-2, W. Marshall 4-55, J. Rue 1-11; PHI: L. Brackins 7-92-3, Holmes 5-57-3, C. Jackson 5-35-2

INTERCEPTIONS: PHI: E. Moten 2-9

MISSED FIELD GOAL RETURNS: NONE

KICKOFF RETURNS: CLE: R. Redd 3-80, W. Marshall 3-36; PHI: C. Jackson 1- -1, M. Brown 3-88-1





FRANCHISE HISTORY



2008 Cleveland Gladiators Postseason Media Guide

GLADIATORS FRANCHISE HISTORY

July 12, 2008 - Just five days after a win in Georgia, the Gladiators dream season comes to an end with a disappointing 70-35 loss in the National Conference Championship game. The Philadelphia Soul is crowned National Conference Champions and will face the San Jose SaberCats at VIRGIN MOBILE ARENABOWL XXII NEW ORLEANS.

July 7, 2008 - With a 73-70 win over the Georgia Force, the Gladiators earn a right to play in the AFL's National Conference Championship game at Philadelphia.

June 30, 2008 - Cleveland defeats the #5 Orlando Predators in front of 13,896 fans at Quicken Loans Arena in the Wild Card round.

June 21, 2008 - Having defeated the Columbus Destroyers, the Cleveland Gladiators qualified for the AFL playoffs for the first time since 2003.

May 2, 2008 - The Gladiators snapped the nine-game win streak of the Philadelphia Soul with a 67-55 win at Quicken Loans Arena. Philadelphia was the only remaining undefeated until playing the Gladiators.

March 3, 2008 – The Cleveland Gladiators defeated the New York Dragons 61-49 at Quicken Loans Arena in front of 17,391 for the first win in Cleveland Gladiators history.

February 5, 2008 - The Cleveland Gladiators open their inaugural training camp

January 11, 2008 – The Cleveland Gladiators announce that ESPN 850 WKNR will be the official flagship station for the 2008 season.

December 7, 2007 -- The Cleveland Gladiators move into their permanent home at 631 Huron Rd., Cleveland Ohio, 44115.

November 28, 2007 -- At the Crown Centre Building in Independence, Ohio, Cleveland AFL owner Jim Ferraro and Bernie Kosar announce the "CLEVELAND GLADIATORS" will be Cleveland's newest professional sports franchise. The official colors of the Cleveland Gladiators will be red, black and silver. The Gladiators also name Mike Levy as General Manger & COO.

October 29, 2007 -- Wilpolt makes a statement in AFL Free Agency, signing three of the league's top free agents. These include: OB Raymond Philyaw, DL Silas Demary and DB Brandon Hefflin.

October 26, 2007 -- With the AFL's Austin Wranglers and Nashville Kats folding, Cleveland AFL acquired six players in the dispersal draft. Highlighting the day was the number one overall selection of DL Joe Minucci.

October 16, 2007 -- Jim Ferraro, along with new business partner and team President & CEO Bernie Kosar announce the move to Cleveland at a press conference held at Quicken Loans Arena in Cleveland. Season Ticket deposits are accepted.

October 2007 – Jim Ferraro receives approval from the AFL Board of Directors to relocate the Las Vegas Gladiators to Cleveland, Ohio. The Cleveland AFL team will begin play starting in 2008 at Quicken Loans Arena.

BEFORE CLEVELAND

Jim Ferraro completed his purchase of the Arena Football League's New Jersey Franchise in 2000 – which was set to begin play in 2001. After naming the team the New Jersey Gladiators, the franchise played two seasons in New Jersey, compiling an 11-18 record in those two seasons. Just over two years after Mr. Ferraro took over control of the team, it was announced he would relocate the franchise to Las Vegas, Nevada and play their home games at the Thomas & Mack Center. The team remained in Las Vegas over the next five seasons, compiling and overall record of 31-50. The team played the 2007 season at the Orleans Arena, finishing with a 2-14 record. Before Mr. Ferraro took over, the franchise played in New Jersey from 1997 (New Jersey Red Dogs) until 2000, compiling a 27-29 record in four seasons. They qualified for the postseason in 1997 and 1998.

ALL-TIME AWARD WINNERS

ALL-ARENA SELECTIONS

2008	Marlion Jackson	FB/LB	First Team
2008	Otis Amey	WR	Second Team
2006	Marlion Jackson	FB/LB	Second Team
2005	Frank Carter	FB/LB	First Team
2004	Marcus Nash	OS	First Team
2003	Steve Videtich	К	Second Team
2002	Steve Videtich	K	First Team
2002	Damon Mason	DS	Second Team
1998	Alvin Ashley	WR/DB	First Team
1998	Robert Stewart	OL/DL	Second Team
1998	Steve Videtich	К	Second Team
1997	Steve Videtich	K	First Team
1997	Alvin Ashley	WR/DB	Second Team
1997	Robert Stewart	OL/DL	Second Team

ALL-ROOKIE SELECTIONS

2002	Dennisson Robinson	WR/DB
2000	David Saunders	WR/DB
2000	Michael Lewis	0S
1999	Jermaine Younger	FB/LB
1999	Dimitrious Stanley	WR/DB

ALL-IRONMAN SELECTIONS

1998	Alvin Ashley	WR/DB
1998	Adrian Lunsford	DS/KR

OFFENSIVE PLAYER OF THE YEAR

2004 Marcus Nash.....OS

COACH OF THE YEAR

2008 Mike Wilpolt

KICKER OF THE YEAR

2002	Steve VidetichK
1997	Steve VidetichK

AL LUCAS HERO TEAM

2008 Otis Amey.....WR

AL LUCAS HERO AWARD

1999 Latish KinslerDS



ALL-TIME ROSTER

* D				_				1007.00			0000.01
* = Practice			OL/DL	E Falsan Dan	.2001		Lindsey, Chad Lord, Junior		WR/LB		
# = Injured	t appear in a game		WR/DB			DS			K OL/DL		
a = Diu Hoi	<u>A</u>		QB				Lunsford, Adrian		WR/DB		
	Adams, Hunter		FB/LB			WR/DD	Lunsiolu, Aunan <u>M</u>		WR/LB		
	Alcorn, Daron		FB/LB	Flores, Dan	2003-00	QB			DB		
	Allen, Kevin		OB	Foggie, Rickey	1997-00	WR/DB			OL/DL		
	Amey, Otis		OB	Foley, Glenn		DS			DL		
WR/I B	Andrews, David		OL/DL	Fort, Neal			Mandina, Paul		WR/DB		
	Arceneaux, Anthony		OL/DL	Fortney, Denny			Marsh, Rondel		OL/DL		
	#&Arp, Donovan		OL/DL	Fortune, Elliot		WR/LB			DS		
	Ashley, Alvin		FB/LB	Francis, Asa		DL			OL/DL	Slay, Henry	
	Azar, Steve			G		DS			DS		
	B		S	Gaines, Kevin		OL/DL			OL/DL	Smith, Brian	
WR/LB			QB			QB/WR	Mavnor, Connell		OL/DL	Spellman, Alonzo	
DS	Bailey, Ken	2000-01	QB	García, Aaron		WR/DB	McCann, Ivory		WR/LB	Spencer, Chris	1998
DS	Baker, Henry		WR/DB			0L	McCauley, Tango		OL/DL	Stanavitch, Rob	
WR			OL/DL			WR	McCullough, Andy		WR/DB	Stanley, Dimitrious	
QB			QB		2006	QB	McDonagh, Jay	2002-03	OL/DL	Steeple, Matt	
WR/DB	Banks, DeVon	2004	0L	Gibson, Aaron	2008	0L			OL/DL	Stewart, Robert	
	Barber, Chris		FB/LB	Glover, Phil	2004		Miller, Scott		OL/DL		
OL/DL		2002-03, 2005	0L		2007	DL			WR/DB	Sutton, Chameion	2004-05
OL/DL	Bazile, Wilky 1999, 2		К	Gowins, Brian		OL/DL					
	Bell, Herman			Greenwood, Carl	2002	FB				Ī	
LB					2000	WR/LB			FB/LB	Taylor, Craig	
WR/DB			WR/DB	Guy, Kevin		OL/DL			WR/DB	Taylor, Marvin	2004-05
QB				<u>H</u>		OL/DL				Teems, Alex	
WR/LB	Bonner, Cornelius		OL/DL			DS			WR/LB	Thomas, Damon	
OS				Hamilton, Malcolm		WR	#&Mosley, Kendrick		WR/DB	Thomas, Danny	
DB				Hammel, Todd		WR/LB	Mounds, Otis	2001		Thomas, Stevie	
FB/LB				Hankton, Furnell			Naccon Drugt	0001		Thompson, Larry	
OL/DL				Harris, Aundrae			Naccara, Brent		DL		
	Brantley, Chris			Haugabrook, Sidney .			Narcisse, Antonio			Troy, Damon	
OS			DB	Hefflin, Brandon		OS			OL/DL	Turner, Jerry	
DS			0L	Heimburger, Craig		LB					
OL/DL				Henderson, Tony		DL			DC	Uporti Joromy	
FB/LB	Brown, Marvin			Herrington, Harvie Hill, Chris		WR/LB OL/DL	Nixon, Larry		DS	Unertl, Jeremy	2004
FB/LB DB			UL/DL	Hill, T.J		0L/DL		2006		N	
WR/DB						OL/DL	Obnacion Data		DL	Vaughn, Khaleed	2007
			WK/DB	Hixon, Pierre Hochertz, Marty		DS				Videtich, Steve	
	Bryant, Maurice		DB			OL/DL			κ	videlich, Sleve	1997-99, 2001-03
WR/LB OL/DL				Hodge, Alphonso Horacek, Mike		UL/DL		2001		14/	
OL/DL	Bullard, Thaddeus Burch, Joe			Houle, Eric		WR/LB	Payton, Anthony	2000 01 2005	DS	Walker, Cedric	
OL/DL				Houston, Alex		OL/DL				Walters, Jason	
OL/DL			К	Howfield, Ian		FB/LB	Perry, Ron		OL/DL		
OL/DL		2003	WR			FB/LB		1007 00	WR/LB	Ware, Lenny	
0L/DL	<u>C</u>		VVIX	Hymes, Randy J	2000	DB			QB		
WR/DB	Canonico, Eddie		WR/DB			QB				Whitson, Tyshaun	2003-00
	Canty, Chris			Jackson, Malik		WR/LB	Pina, Manny	1998-99	DS	Wiggins, Lee	
	Carman, Matt		FB/LB			OL/DL	Pittman, Cedric	2004	WR/LB	Wilkinson, Jeremy	2002-04
FB/LB	Carter, Frank		QB			WR/DB			WR/DB	Williams, George	
	Chance, Cameron	2004-05		Jackson, Patrick		FB/LB				Williams, Marc	
OL/DL	Chickillo, Tony	2001	FB/LB			WR/DB	Porter, Dameon		0S		1997-98
	Clark, Aleric		OL/DL	Janek, John «Chris».		WR/DB			DS		
	Clemens, Kevin		OL/DL			FB/LB			OL/DL	Woolridge, Charles	
DS			WR/DB	Jasper, Harold		OL/DL	Pugh, Jimond		DL	Word, Mark	
DS			OL/DL	Jenkins, A.J		QB			OL/DL	Worley, Jason	
	Crafts, Jerry			Johnson, Carlos						Wright, Sakeen	
DL			DB				<u>Q</u>			v	
DL	Crear, Joe			Johnson, Jeroid		WR/DB	Quattlebaum, Terrance	e2007		<u>Y</u>	
	Crespina, Keita			Johnson, Ron					OL/DL	Yarnell, Lucas	
OL/DL	Croff, Tim			Johnson, Van			<u>R</u>		OL/DL	Young, Tyler	
OL/DL	Cunningham, Rick	2003-04	QB	Jones, Brian	2007		Rachal, Traco			Younger, Jermaine	
	Cunningham, Scott		OL/DL	Jones, Kimani	2008	WR/DB	Redd, Robert			-	
	D			Joseph, Carlos			Reed, Elex			Z	
	Davey, Rohan			<u>K</u>		OL/DL			OL/DL	Zinser, John	1997
QB				King, Shaun			Riley, Jerome				
	Davis, Nick			Kinsinger, Matt			Riley, Karon				
	Davis, Terrence			Kinsler, Latish			Riley, Sean				
	Davis, Thabiti			Konopka, Steve		WR/DB					
	Dean, Konrad			Koons, Dan			Robinson, John				
Κ			OL/DL	Krulikowski, Brian	1997-98		Robinson, Rod				
FB/LB				Ē			Robinson, Sedrick				
	Demary, Silas			LaCombe, Brad			Rodriguez, Alex				
	DeWitt, John			Ladd, Anthony			Rolovich, Nick				
	Dixon, John			Lafrance, George			Ross, Ricky				
QB				LaQuerre, Paul			Rowser, Chris				
	Douglass, Joe			LaSane, Bruce			*&Royal, Chris				
	Dowden, Corey			LaTendresse, Travis		FB/LB	Rue, Joshua				
		2007	К	Latourette, Todd							
	Duff, Vontez		1 4 4 m								
DB	E			Latta, Willie			<u>S</u>				
DB	Eggleston, Chris		OL/DL	Latta, Willie Lewandowski, Joe	2001	OL/DL	Sabb, Dwayne				
DB DL DB	E		OL/DL K	Latta, Willie	2001 2005	OL/DL		2001			



2008 (Cleveland Gladiators)

2000 (Cleveland Gladialors)					
Record	l: 9-7 (2-1)				
March 3	NEW YORK	W, 61-49	17,391		
March 9	UTAH	W, 66-63	14,765		
March 15	at Columbus	W, 59-57	15,946		
March 21	at New Orleans	L, 24-63	13,037		
April 5	at Dallas	L, 51-58	11,497		
April 11	COLORADO	L, 66-69	15,079		
April 19	at Los Angeles	W, 83-69	13,863		
April 26	at New York	L, 39-56	9,991		
May 2	PHILADELPHIA	W, 67-55	13,721		
May 9	ORLANDO	W, 62-43	13,808		
May 17	at Colorado	W, 50-46	11,214		
May 23	at Tampa Bay	L, 48-58	15,976		
May 31	DALLAS	L, 52-68	11,717		
June 7	CHICAGO	W, 65-44	11,377		
June 14	at Philadelphia	L, 61-62	16,637		
June 21	COLUMBUS	W, 47-35	14,397		
WILD CAR	D ROUND				
June 30	ORLANDO	W, 69-66	13,896		
DIVISIONA	L ROUND				
July 7	at Georgia	W, 73-70	10,173		
CONFERE	NCE CHĂMPIONSH	P			
July 12	at Philadelphia	L, 35-70	13,389		

2007 (Las Vegas Gladiators)

Record	2-14		
March 4	at Austin	L, 36-57	10,422
March 8	at Grand Rapids	W, 79-69	6,932
March 18	NEW ORLEANS	L, 31-59	6,593
		L, 41-68	
April 1	UTAH	L, 47-57	5,416
April 8	KANSAS CITY	L, 31-65	4,838
April 15	at Georgia	L, 68-69	11,123
April 20	at Colorado	L, 53-63	16,723
April 29	ORLANDO	L, 34-69	5,684
May 6	LOS ANGELES	L, 37-59	5,698
May 12	at San Jose	L, 34-61	13,654
May 18	at Utah	W, 54-53	14,305
		L, 20-41	
June 10	NASHVILLE	L, 48-63	5,072
June 17	at Los Angeles	L, 42-60	12,482
June 25	SAN JOSE	L, 46-73	5,027

2006 (Las Vegas Gladiators) Record: 5-11

January 27 at Austin	L, 46-64	11,081
February 6 SAN JOSE	W, 51-48	11,346
February 12 at Colorado	L, 55-65	15,116
February 17 GEORGIA	L, 34-54	10,902
February 25 at Dallas	L, 48-55	11,439
March 5 PHILADELPHIA	W, 67-49	10,903
March 10 GRAND RAPIDS	W, 66-41	8,872
March 17 ARIZONA	L, 33-47	9,265
March 24 at Utah	W, 49-47	14,472
April 2 LOS ANGELES	W, 63-49	9,652
April 9 NASHVILLE	L, 44-58	9,763
April 14 at San Jose	L, 59-69	12,154
April 23 at Chicago	L, 47-67	16,230
April 29 UTAH	L, 52-63	11,127
May 5 at Arizona	L, 28-75	10,687
May 13 at Los Angeles	L, 27-44	11,182

2005 (Las Vegas Gladiators) Record: 8-8

January 30 LOS ANGELES		
February 5 at San Jose	L, 31-66	16,221
February 11 NEW YORK	W, 41-37	8,226
February 20 GEORGIA	L, 13-38	9,722
February 26 at Nashville	W, 40-32	16,420
March 4 AUSTIN		
March 12 at Columbus	W, 63-34	17,171
March 19 at Arizona	W, 66-63	11,346
March 28 SAN JOSE	L, 75-81	9,277
April 3 at Colorado	L, 40-61	13,589
April 8 GRAND RAPIDS	W, 56-28	8,816
April 17 at Philadelphia	W, 56-49	16,514
May 1 at Chicago	L, 62-63	12,994
May 7 DALLAS	W, 58-38	10,028
May 14 at Los Angeles		
May 22 ARIZONA		

YEAR-BY-YEAR RESULTS

2004 (Las Vegas Gladiators) Record: 8-8

Record: 8-8		
February 6 at Colorado	L, 42-43	18,063
February 14 LOS ANGELES	L, 55-62	7,862
February 22 at Grand Rapids	W, 51-14	7,299
February 29 NEW ORLEANS	W, 50-30	10,255
March 7 at Georgia	L, 40-55	8,517
March 14 ARIZONA	W, OT 65-64	10,274
March 20 at San Jose	L, 62-79	12,163
March 27 at Orlando	L, 43-60	13,149
April 4 CHICAGO	L, 55-57	10,310
April 10 at Arizona	L, 63-80	12,641
April 25 DETROIT	W, 60-34	9,988
May 2 INDIANA	W, 60-38	9,891
May 8at Philadelphia	W, 63-35	15,141
May 16 SAN JOSE	W, 44-35	9,910
May 22 at Los Angeles	L, 51-54	14,588
May 30 COLUMBUS	W, 64-51	10,302

2003 (Las Vegas Gladiators) Record: 8-8 (0-1)

February 2 at Los Angeles		
February 9 at Arizona	L, 42-46	16,221
February 17 TAMPA BAY	W, 61-55	12,521
February 22 at New York	W, 46-45	10,211
March 2 SAN JOSE	L, 37-72	8,627
March 9 at Carolina	W, 51-41	6,112
March 16 CHICAGO	L, 48-68	8,324
March 23 at Buffalo	W, 50-32	8,936
March 29 GEORGIA	W, 46-41	9,618
April 5 COLORADO	W, 68-34	9,080
April 13 at Grand Rapids	L, 21-69	7,909
April 20 at Orlando	L, 31-56	10,159
April 27 DETROIT	W, 58-45	10,157
May 3 NEW YORK	L, 42-43	10,301
May 11 at Detroit	L, 52-76	4,914
May 18 BUFFALO	W, 55-38	9,701
FIRST ROUND PLAYOFF GAM	E	
May 25 at Arizona	L, 26-69	11,862

2002 (New Jersey Gladiators) Record: 9-5 (0-1)

April 19	at Buffalo	L. 51-53	7.093
	DALLAS		
	at Orlando	W, 45-44	11,690
May 11	CAROLINA	L, 28-40	5,346
May 18	NEW YORK	W, OT 76-69	5,850
May 24	at Toronto	W, 45-38	7,112
June 2	at Chicago	L, 14-44	7,094
June 8	GRAND RAPIDS	W, 70-42	5,992
June 15	at Tampa Bay	W, 55-33	15,394
June 23	BUFFALO	L, 45-52	5,862
	at Detroit		
July 6	at New York	W, 76-50	9,212
	TORONTO		
July 20	ARIZONA	L, 45-53	6,341
QUARTERF	INAL PLAYOFF GAME		
August 3	ORLANDO	L, 46-49	6,034

2001 (New Jersey Gladiators) Record: 2-12

April 14	CAROLINA	L, 21-52	3,542
April 20	at Buffalo	L, 28-39	10,212
April 27	TORONTO	L, 25-28	2,127
May 3	at Nashville	L, 28-38	8,804
May 11	DETROIT	W, 57-20	3,500
May 18	at Orlando	L, 47-58	11,734
May 25	at New York	L, 49-71	8,336
	BUFFALO		
June 8	at Carolina	L, 22-68	12,136
June 15	FLORIDA	L, 51-54	3,112
June 30	NEW YORK	L. 36-59	3.461
	INDIANA		
July 14	at Toronto	L. 45-52	7.912
	at Tampa Bay		
,			

2000 (New Jersey Red Dogs) Record: 4-10

Record.	4-10		
April 15	at Orlando	L, 21-38	. 10,323
April 21	ARIZONA	L, 41-48	. 5,072
May 6	at Buffalo	W, 62-42	. 7,526
May 12	NASHVILLE	L, 44-49	. 4,107
May 18	at Tampa Bay	L, 26-40	. 8,741
May 26	ALBANY	L, 55-63	. 4,029
June 3	at Grand Rapids	W, 59-52	. 8,177
June 10	OKLAHOMA	W, 56-40	. 4,154
June 16	at Albany	L, 54-61	. 9,233
June 25	BUFFALO	L, 54-79	. 4,294
June 30	at New England	L, 63-69	. 5,720
July 8	NEW ENGLAND	L, 59-63	. 4,416
July 14	at Carolina	L, 47-77	. 13,014
July 22	FLORIDA	W, 57-52	. 4,821

1999 (New Jersey Red Dogs) Record: 6-8

April 23	at Arizona	L, 54-62	13,137
May 2	ALBANY	W, 52-51	8,461
May 7	at Buffalo	W, 41-39	14,600
May 17	at Portland	W, 38-24	6,791
May 22	ORLANDO	L, 38-51	4,128
May 28	MILWAUKEE	L, 40-53	4,062
June 12	at Albany	L, 34-38	11,452
June 18	NEW ENGLAND	W, 44-43	4,223
June 25	BUFFALO	W, 34-20	4,064
July 2	at Houston	L, 38-44	2,767
July 10	IOWA	L, 23-56	4,889
July 17	at Tampa Bay	L, 31-55	11,247
		W, 65-64	
July 30	NASHVILLE	L, 51-66	5,636

1998 (New Jersey Red Dogs) Record: 8-6 (1-1)

May 4 at New York	W, 53-34	8,271
May 11 ALBANY	L, 38-52	8,817
May 15 at Nashville	L, 42-46	11,120
May 22at Milwaukee	W, 60-56	14,144
May 30 TAMPA BAY	L, 42-81	9,583
June 8 at Orlando	W, 60-49	12,758
June 14 SAN JOSE	L, 33-51	9,136
June 19 FLORIDA		
June 27 at Albany		
July 2 NEW YORK		
July 11 MILWUAKEE	L, 48-49	7,574
July 18 at Iowa	L, 49-58	9,613
July 26 ARIZONA	W, 64-57	12,956
August 1 PORTLAND	W, 55-52	10,314
QUARTERFINAL PLAYOFF GA	AME	
August 8 at Albany	W, 66-59	10,636
SEMIFINAL PLAYOFF GAME		
August 14 at Tampa Bay	L, 23-49	10,051

1997 (New Jersey Red Dogs)

Record: 9-5	(0-1)		
May 4 at Ana		N, 33-32	10,582
May 9 IOWA	١	N, 45-21	17,500
May 15 at Flor	rida (in Ottawa) l	, 28-44	7,098
May 23 NEW	YORK \	N, 59-27	9,698
May 30 ALBA	NY\	N, 53-52	8,677
June 7 at Nas			
June 14 at Tan	npa Bay\	N, 44-28	11,488
June 20 TEXA	Ś١	N, 91-62	12,091
June 27 at Sar	۱ Jose۱	N, 24-22	14,196
July 6 ORLA	NDO l	, 33-45	9,180
July 11 SAN J	IOSE l	., 36-51	10,499
July 19 at Alb	anyl	, 49-70	11,232
July 24 at Nev	v Ýork \	N, 61-28	6,741
August 1 NASH	VILLE l	, 45-59	13,977
QUARTERFINAL F	PLAYOFF GAME		
August 8 at Orla	andol	_, 37-45	15,270



ALL-TIME REGULAR SEASON

YEAR	RE	CORE)	но	ME		RO	AD		NE	UT	RAL
	W	L	%	W	L	%	W	L	%	W	L	%
1997	9	5	.643	4	3	.571	5	1	.833	0	1	.000
1998	8	6	.571	4	4	.500	4	2	.667	0	0	.000
1999	6	8	.429	3	4	.429	3	4	.429	0	0	.000
2000	4	10	.286	2	5	.286	2	5	.286	0	0	.000
2001	2	12	.143	2	5	.286	0	7	.000	0	0	.000
2002	9	5	.643	4	3	.571	5	2	.714	0	0	.000
2003	8	8	.500	5	3	.625	3	5	.375	0	0	.000
2004	8	8	.500	6	2	.750	2	6	.250	0	0	.000
2005	8	8	.500	4	4	.500	4	4	.500	0	0	.000
2006	5	11	.313	4	4	.500	1	7	.125	0	0	.000
2007	2	14	.125	0	8	.000	2	6	.250	0	0	.000
2008	9	7	.563	6	2	.750	3	5	.375	0	0	.000
TOTALS	78	102	.433	44	47	.484	34	54	.386	0	1	.000

L-TIME POSTSEASON

	LHO		RO		URTR	AL.		
W	L	W	L	w	L	W	L	PCT.
0	1	0	1	0	0	-	-	.000
1	1	0	0	1	1	-	-	.500
Ó	1	Õ	1	Ó	Ó	-	-	.000
Õ	1	Õ	Ó	Ō	1	-	-	.000
ž	1	ĭ	ŏ	ı 1	1	-	-	.667
3	5	1	Ž	2	3	-	-	.375
	AL W 0 1 0 0 2 3	W L 0 1 1 1 0 1 0 1 2 1	$\begin{array}{cccccccccccccccccccccccccccccccccccc$	W L W L 0 1 0 1 1 1 0 0 0 1 0 1 0 1 0 1 0 1 0 0 2 1 1 0	W L W L W 0 1 0 1 0 1 1 0 0 1 0 1 0 1 0 0 1 0 1 0 0 1 0 0 0 2 1 1 0 1	W L W L W L 0 1 0 1 0 0 1 1 0 0 1 1 0 1 0 0 1 1 0 1 0 0 0 0 0 1 0 0 0 1 2 1 1 0 1 1	W L W L W L W 0 1 0 1 0 0 - 1 1 0 0 1 1 - 0 1 0 1 1 - - 0 1 0 0 1 - - 0 1 0 0 1 - - 2 1 1 0 1 1 -	W L O L O I <thi< th=""> <thi< th=""> <thi< th=""> <thi< th=""></thi<></thi<></thi<></thi<>

ALL-TIME COMBINED RECORD

	RE W	GULAR	PC W	STSEASON	TO	TAL	PCT.	
1997	9	5	0	1	9	6	.600	
1998	8	6	1	1	9	7	.563	
1999	6	8	Ó	0	6	8	.429	
2000	4	10	0	0	4	10	.286	
2001	2	12	0	0	2	12	.143	
2002	9	5	0	1	9	6	.600	
2003	8	8	0	1	8	9	.471	
2004	8	8	0	0	8	8	.500	
2005	8	8	0	0	8	8	.500	
2006	5	11	0	0	5	11	.313	
2007	2	14	0	0	2	14	.125	
2008	9	7	2	1	11	8	.579	
TOTALS	78	102	3	5	81	107	.431	

ALL-TIME ATTENDANCE

	HOME				
Year	GAMES	Home	Road	Playoff	Total
1997	7	81,622	66,321	15.270	163,213
1998	8	77,299	75,251	20,687	173,237
1999	7	35,463	70,470	-	105,933
2000	7	30,893	62,734	-	93,627
2001	7	23,185	79,001	-	102,186
2002	7	39,591	73,025	11,862	124,478
2003	8	78,392	72,289	6,034	156,715
2004	8	78,792	101,561	-	180,353
2005	8	75,806	116,128	-	191,934
2006	8	81,830	102,361	-	184,191
2007	8	43,064	95,271	-	138,355
2008	8	112,255	108,161	13,896	222,312
TOTAL	S 91	758,192	1,022,573	91,311	1,872,076

ALL-TIME HEAD COACHES

		Reg	Regular Season			tseas	on	Com		
YEAR	COACH	w	L	PCT.	W	L	PCT	W	L	PCT
2002-04	Frank Haege	25	21	.543	0	2	.000	25	23	.521
1997-98	John Hufnagel	17	11	.607	1	2	.333	18	13	.581
2005-06	Ron James	13	18	.419				13	18	.419
2008	Mike Wilpolt	9	7	.563	2	1	.667	11	8	.579
1999-00	Frank Mattiace	9	15	.375				9	15	.375
2007	Danton Barto	2	14	.125				2	14	.125
2001	Lary Kuharich	2	12	.143				2	12	.143
2000	Kevin Guy	1	3	.250				1	3	.250
2006	Mike Hold	0	1	.000				0	1	.000

300 Yard Passer

By Gladiators: 319, Raymond Philyaw at Philadelphia, 6.14.08 376, #Shane Stafford vs. Orlando, 6.30.08 By Opponent:

400 Yard Passer

By Gladiators: 436, #Raymond Philyaw vs. Orlando 6.30.08 By Opponent: N/A

Six+ TD Passes

By Gladiators: 8, #Raymond Philyaw at Georgia 7.7.08 8, #Chris GrAeisen at Georgia 7.7.08 By Opponent:

200 Yard Receiver

204, #Robert Redd vs. Orlando 6.30.08 By Gladiators: By Opponent: N/A

Two 100 Yard Receivers in Same Game

By Gladiators: #Otis Amey (119) & #Robert Redd (204) vs. Orlando 6.30.08

#Chas Gessner (101) & #T.T. Toliver (185) vs. Orlando 6.30.08 By Opponent:

10+ Receptions

#Robert Redd (14) vs. Orlando 6.30.08 By Gladiators: By Opponent: #Troy Bergeron (14) at Georgia 7.7.08

Three+ TD Receiving

#Otis Amey (3) & #Robert Redd (3) at Georgia 7.7.08 By Gladiators: By Opponent: #Chas Gessner (3) & #T.T. Toliver (4) vs. Orlando 6.30.08

10+ Rushes

12, Marlion Jackson vs. Chicago, 6.7.08 By Gladiators: By Opponent: 10, James Lynch, at New Orleans, 3.21.08

Three+ TD Rushing

By Gladiators: 3, Marlion Jackson vs. Dallas, 5.31.08 By Opponent: 5, Dan Alexander, vs. Nashville, 6.10.07

50+ Rushing Yards

By Gladiators: 62, Marlion Jackson, vs. New York, 3.3.08 By Opponent: 50, Harold Wells, at Columbus, 3.15.08

2+ Interceptions

2, #Brandon Hefflin vs. Orlando 6.30.08 By Gladiators: By Opponent: 3, Calvin Spears, at New Orleans, 3.21.08

Interception Return for TD

45 yards, Brandon Hefflin vs. Chicago, 6.7.08 By Gladiators: 33 yards, Bobby Perry at Dallas 4.11.08 By Opponent:

Fumble Return for TD 23 yards, Khaleed Vaughn, vs. San Jose, 6.25.07 By Gladiators: 0 yards, Steve Watson, vs. San Jose, 6.25.07 By Opponent:

Kickoff Return for TD

57 yards, Aleric Clark, vs. Utah, 4.29.06 By Gladiators: #57 yards, T.T. Toliver vs. Orlando 6.30.08 By Opponent:

MFG Return for TD

50 yards, Otis Amey vs. Chicago, 6.7.08 By Gladiators: By Opponent: 53 yards, Wendall Williams, at New Orleans, 3.21.08

200+ All Purpose Yards

220, #Robert Redd vs. Orlando 6.30.08 By Gladiators: By Opponent: 217, #Troy Bergeron at Georgia 7.7.08

Score 65+ Points

By Gladiators: 73, # at Georgia 7.7.08 By Opponent: 70, # at Georgia 7.7.08

Win by 20+ Points

65-44, vs. Chicago, 6.7.08 By Gladiators: 63-24, at New Orleans, 3.21.08 By Opponent:

Overtime Win

By Gladiators: 65-64, vs. Arizona, 3.14.04 By Opponent: N/A

Safety Scored

By Gladiators: at Utah, 5.18.07 By Opponent: at Los Angeles, 6.17.07 Italic - occurred in 2008 # - playoff game



THE LAST TIME ...

			VS	ΔF		ΤΕΑ	М	S										
	Ы		EASON					ROA	П	NE	EUTF		PC	ото	EASON	<u> </u>	MBI	NED
	w	LG. 3	%	w	L	۲ %	w	L	%	W	L	%	w	L	%	w	L	%
Albany-Indiana Firebirds	5	5	0.500	4	2	0.667	1	3	0.250	0	0	0.000	1	0	1.000	6	5	0.545
Arizona Rattlers	3	10	0.231	2	5	0.286	1	5	0.167	0	0	0.000	0	1	0.000	3	11	0.214
Austin Wranglers	0	3	0.000	0	1	0.000	0	2	0.000	0	0	0.000	0	0	0.000	0	3	0.000
Buffalo-Columbus Destroyers	9	5	0.643	4	3	0.571	5	2	0.714	0	0	0.000	0	0	0.000	9	5	0.643
Carolina Cobras	1	4	0.200	0	2	0.000	1	2	0.333	0	0	0.000	0	0	0.000	1	4	0.200
Charlotte Rage	0	0	0.000	0	0	0.000	0	0	0.000	0	0	0.000	0	0	0.000	0	0	0.000
Chicago Bruisers	0	0	0.000	0	0	0.000	0	0	0.000	0	0	0.000	0	0	0.000	0	0	0.000
Chicago Rush	1	5	0.167	1	2	0.333	0	3	0.000	0	0	0.000	0	0	0.000	1	5	0.167
Cincinnati Rockers	0	0	0.000	0	0	0.000	0	0	0.000	0	0	0.000	0	0	0.000	0	0	0.000
Columbus-Cleveland Thunderbolts	0	0	0.000	0	0	0.000	0	0	0.000	0	0	0.000	0	0	0.000	0	0	0.000
Colorado Crush	2	5	0.286	1	1	0.500	1	4	0.200	0	0	0.000	0	0	0.000	2	5	0.286
Connecticut Coyotes	0	0	0.000	0	0	0.000	0	0	0.000	0	0	0.000	0	0	0.000	0	0	0.000
Dallas Desperados	2	3	0.400	2	1	0.667	0	2	0.000	0	0	0.000	0	0	0.000	2	3	0.400
Dallas Texans	0	0	0.000	0	0	0.000	0	0	0.000	0	0	0.000	0	0	0.000	0	0	0.000
Denver Dynamite	0	0	0.000	0	0	0.000	0	0	0.000	0	0	0.000	0	0	0.000	0	0	0.000
Detroit Drive-Mass Marauders	0	0	0.000	0	0	0.000	0	0	0.000	0	0	0.000	0	0	0.000	0	0	0.000
Detroit Fury	4	1	0.800	3	0	1.000	1	1	0.500	0	0	0.000	0	0	0.000	4	1	0.800
Forth Worth Cavalry	0	0	0.000	0	0	0.000	0	0	0.000	0	0	0.000	0	0	0.000	0	0	0.000
Georgia Force	1	4	0.200	1	2	0.333	0	2	0.000	0	0	0.000	1	0	1.000	2	4	0.333
Grand Rapids Rampage	6	1	0.857	3	0	1.000	3	1	0.750	0	0	0.000	0	0	0.000	6	1	0.857
Iowa Barnstormers-New York Dragons	6	6	0.500	4	3	0.571	2	3	0.400	0	0	0.000	0	0	0.000	6	6	0.500
Kansas City Brigade	0	1	0.000	0	1	0.000	0	0	0.000	0	0	0.000	0	0	0.000	0	1	0.000
Las Vegas Sting-Anaheim Piranhas	1	0	1.000	0	0	0.000	1	0	1.000	0	0	0.000	0	0	0.000	1	0	1.000
Los Angeles Avengers	3	7	0.300	2	2	0.500	1	5	0.167	0	0	0.000	0	0	0.000	3	7	0.300
Los Angeles Cobras	0	0	0.000	0	0	0.000	0	0	0.000	0	0	0.000	0	0	0.000	0	0	0.000
Washington-Maryland Commandos	0	0	0.000	0	0	0.000	0	0	0.000	0	0	0.000	0	0	0.000	0	0	0.000
Memphis Pharaohs-Portland Forest Dragons-Oklahoma Wranglers	3	0	1.000	2	0	1.000	1	0	1.000	0	0	0.000	0	0	0.000	3	0	1.000
Milwaukee Mustangs	1	2	0.333	0	2	0.000	1	0	1.000	0	0	0.000	0	0	0.000	1	2	0.333
Minnesota Fighthing Pike	0	0	0.000	0	0	0.000	0	0	0.000	0	0	0.000	0	0	0.000	0	0	0.000
Nashville Kats	2	7	0.222	0	5	0.000	2	2	0.500	0	0	0.000	0	0	0.000	2	7	0.222
New England Steamrollers	0	0	0.000	0	0	0.000	0	0	0.000	0	0	0.000	0	0	0.000	0	0	0.000
New Orleans Night	0	0	0.000	0	0	0.000	0	0	0.000	0	0	0.000	0	0	0.000	0	0	0.000
New Orleans VooDoo	1	2	0.333	1	1	0.500	0	1	0.000	0	0	0.000	0	0	0.000	1	2	0.333
New York Knights	0	0	0.000	0	0	0.000	0	0	0.000	0	0	0.000	0	0	0.000	0	0	0.000
New York Cityhawks-New England Sea Wolves-Toronto Phantoms	8	4	0.667	4	2	0.667	4	2	0.667	0	0	0.000	0	0	0.000	8	4	0.667
Orlando Predators	3	7	0.300	1	3	0.250	2	4	0.333	0	0	0.000	1	2	0.333	4	9	0.308
Philadelphia Soul	4	1	0.800	2	0	1.000	2	1	0.667	0	0	0.000	0	1	0.000	4	2	0.667
Pittsburgh Gladiators-Tampa Bay Storm	3	5	0.375	1	1	0.500	2	4	0.333	0	0	0.000	0	1	0.000	3	6	0.333
Sacramento Attack-Miami Hooters-Florida Bobcats	2	2	0.500	2	1	0.667	0	0	0.000	0	1	0.000	0	0	0.000	2	2	0.500
San Antonio Force	0	0	0.000	0	0	0.000	0	0	0.000	0	0	0.000	0	0	0.000	0	0	0.000
San Jose Sabercats	3	9	0.250	2	5	0.286	1	4	0.200	0	0	0.000	0	0	0.000	3	9	0.250
St. Louis Stampede	0	0	0.000	0	0	0.000	0	0	0.000	0	0	0.000	0	0	0.000	0	0	0.000
Texas Terror-Houston Thunderbears	1	1	0.500	1	0	1.000	0	1	0.000	0	0	0.000	0	0	0.000	1	1	0.500
Utah Blaze	3	2	0.600	1	2	0.333	2	0	1.000	0	0	0.000	0	0	0.000	3	2	0.600
TOTALS	78	102	0.433	44	47	0.484	34	54	0.386	0	1	0.000	3	5	0.375	81	107	0.431

vs. TEAM by TEAM

Albany-Indiana Firebirds (1990-2004)	at Arizona 3.23.07 L 41-68	at Columbus 3.15.08 W 59-57	Playoffs 0-0
Albany 5.30.97 W 53-52	Arizona 6.3.07 L 20-41	Columbus 6.21.08 W 47-35	
at Albany 7.19.97 L 49-70	Regular Season 3-10	Regular Season 9-5	Chicago Rush (2001-current)
Albany 5.11.98 L 38-52	Home 2-5	Home 4-3	at Chicago 6.2.02 L 14-44
at Albany 6.27.98 W 55-48	Away 1-5	Away 5-2	Chicago 3.16.03 L 48-68
*at Albany 8.8.98 W 66-59	Playoffs 0-1	Playoffs 0-0	Chicago 4.4.04 L 55-57
Albany 5.2.99 W 52-51			at Chicago 5.1.05 L 62-63
at Albany 6.12.99 L 34-38		Carolina Cobras (2000-04)	at Chicago 4.23.06 L 47-67
··· ··· , · · · · · · · · · · · · · · · · · · ·	Austin Wranglers (2004-07)	at Carolina 7.14.00 L 44-77	
	Austin 3.4.05 L 41-42	Carolina 4.14.00 L 44-77	
	at Austin 1.27.06 L 46-64		
Indiana 7.8.01 W (OT) 62-61	at Austin 3.4.07 L 36-57	at Carolina 6.8.01 L 22-68	Home 1-2
Indiana 5.2.04 W 60-38	Regular Season 0-3	Carolina 5.11.02 L 28-40	Away 0-3
Regular Season 5-5	Home 0-1	at Carolina 3.9.03 W 51-41	Playoffs 0-0
Home 4-2	Away 0-2	Regular Season 1-4	
Away 1-3	Playoffs 0-0	Home 0-2	Cincinnati Rockers (1992-93)
Playoffs 1-0		Away 1-2	NO MEETINGS
	Buffala Calumbua Destroyers (1000 surrant)	Playoffs 0-0	Regular Season 0-0
Arizona Rattlers (1992-current)	Buffalo-Columbus Destroyers (1999-current)		Home 0-0
Arizona 7.26.98 W 64-57	at Buffalo 5.7.99 W 41-39	Charlotte Rage (1992-96)	Away 0-0
at Arizona 4.23.99 L 54-62	Buffalo 6.25.99 W 34-20	NO MEETINGS	Playoffs 0-0
Arizona 4.21.00 L 41-48	at Buffalo 5.6.00 W 62-42	Regular Season 0-0	
Arizona 7.20.02 L 45-53	Buffalo 6.25.00 L 54-79	Home 0-0	Columbus-Cleveland Thunderbolts (1991-94)
at Arizona 2.9.03 L 42-46	at Buffalo 4.20.01 L 28-39	Away 0-0	NO MEETINGS
*at Arizona 5.25.03 L 26-69	Buffalo 6.1.01 L 31-51	Playoffs 0-0	Regular Season 0-0
Arizona 3.14.04 W (OT) 65-64	at Buffalo 4.19.02 L 51-53		Home 0-0
at Arizona 4.10.04 L 63-80	Buffalo 6.23.02 L 45-52	Chicago Bruisers (1987-89)	Away 0-0
at Arizona 3.19.05 W 66-63	at Buffalo 3.23.03 W 50-32	NO MEETINGS	Playoffs 0-
Arizona 5.22.05 L 42-49	Buffalo 5.18.03 W 55-38	Regular Season 0-0	
Arizona 3.17.06 L 33-47	Columbus 5.30.04 W 64-51	Home 0-0	Colorado Crush (2003-current)
at Arizona 5.5.06 L 28-75	at Columbus 3.12.05 W 63-34		Colorado 4.5.03 W 68-34
at Alizona 5.5.00 L 20-73		Away 0-0	00101au0 4.3.03 W 00-34



at Colorado 2.6.0 at Colorado 4.3.0 at Colorado 2.12. at Colorado 4.21. Colorado 4.21. at Colorado 4.11. at Colorado 5.17.0 Regular Season Home Away Playoffs	5 L 06 L 07 L 08 L	42-43 40-61 55-65 53-63 66-69 50-46
Connecticut Coyo NO MEETINGS Regular Season Home Away Playoffs	otes (1995-96) 0-0 0-0 0-0 0-0	
Dallas Desperado Dallas 4.28.0 Dallas 5.7.00 at Dallas 2.25.0 at Dallas 4.5.00 Dallas 5.31.0 Regular Season Home Away Playoffs	02 W 5 W 06 L 3 L	45-44 58-38 48-55 51-58 52-68
Dallas Texans (19: NO MEETINGS Regular Season Home Away Playoffs	90-93) 0-0 0-0 0-0 0-0	
Denver Dynamite NO MEETINGS Regular Season Home Away Playoffs	(1987-91) 0-0 0-0 0-0 0-0	
Detroit Drive-Mas: NO MEETINGS Regular Season Home Away Playoffs	s Marauders (1988 0-0 0-0 0-0 0-0	3-94)
Detroit Fury (2001 Detroit 5.11.0 at Detroit 6.29.0 Detroit 4.27.0 at Detroit 5.11.0 Detroit 4.27.0 at Detroit 5.11.0 Detroit 4.27.0 Betroit 5.11.0 Detroit 4.27.0 Betroit 5.11.0 Detroit 4.25.0 Regular Season Home Away Playoffs	01 W 02 W 03 W 03 L	57-20 62-45 58-45 52-76 60-34
Fort Worth Calvar NO MEETINGS Regular Season Home Away Playoffs	y (1994) 0-0 0-0 0-0 0-0	
Georgia Force (20 Georgia 3.29. at Georgia 3.7.0 Georgia 2.20. Georgia 2.177. at Georgia 4.15.0 *at Georgia 7.7.08 Regular Season Home Away Playoffs	03 W 4 L 05 L 06 L 07 L	46-41 40-55 13-38 34-54 68-69 73-70
Grand Rapids Rar at Grand Rapids Grand Rapids at Grand Rapids at Grand Rapids Grand Rapids Grand Rapids Regular Season Home	mpage (1998-curre 6.3.00 W 6.8.02 W 4.13.03 L 2.22.04 W 4.8.05 W 3.10.06 W 3.8.07 W 6-1 4-0	ent) 59-52 70-42 21-69 51-14 56-28 66-41 79-69

Away Playoffs	2-1 0-0		
Iowa Barnstormer (1995-current) Iowa 5.9.5 at lowa 7.18 Iowa 7.18 Iowa 7.10 at New York 5.25 New York 5.26 New York 5.18 at New York 5.18 at New York 5.22 New York 2.21 New York 3.3.0 at New York 3.3.1 at New York 4.26 Regular Season Home Away Playoffs	97 98 99 01 01 02 02 03 03 05 98	v York Drago W L L W (OT) W W U U W W L U U	45-21 49-58 23-56 49-71 36-59 76-69 76-50 46-45 42-43 41-37 61-49 39-56
Kansas City Brig Kansas City 4.8.0 Regular Season Home Away Playoffs		06-current) ∟	31-65
Las Vegas Sting 97) at Anaheim 5.4.5 Regular Season Home Away Playoffs		eim Piranha W	s (1994- 33-32
Los Angeles Ave at Los Angeles Los Angeles at Los A	ngers (2.2.03 2.14.0 5.22.0 1.30.0 5.14.0 4.2.06 5.13.0 5.6.07 6.17.0 4.19.0 3-7 2-2 1-5 0-0	L 4 L 5 W 5 L 6 L 6 L 7 L	tt) 48-60 55-62 51-54 46-37 60-63 63-49 27-44 37-59 42-60 83-69
Los Angeles Cot NO MEETINGS Regular Season Home Away Playoffs Washington-Mary 90) NO MEETINGS Regular Season	0-0 0-0 0-0 0-0		(1987-
Home Away Playoffs Memphis Pharoh - Oklahoma Wrar	nglers (1995-01)	-
Portland 8.1.9 at Portland 5.17 Oklahoma 6.10 Regular Season Home Away Playoffs	.99	W W W	55-52 38-24 56-40
Milwaukee Musta at Milwaukee 5.22 Milwaukee 7.11 Milwaukee 5.28 Regular Season Home Away Playoffs	.98 .98 .99 1-2 0-2 1-0 0-0	W L L	60-56 48-49 40-53
Minnesota Fighti NO MEETINGS Regular Season	ng Pike 0-0	e (1996)	

Home Away Playoffs	0-0 0-0 0-0	
Nashville 8.1.3 at Nashville 6.7.9 Nashville 6.7.9 at Nashville 5.15 Nashville 5.15 Nashville 5.12 at Nashville 5.12 at Nashville 5.3.0 at Nashville 2.26 Nashville 6.10 Regular Seesor Home Away Playoffs	7 W 7 L 98 L 99 L 00 L 1 L 05 W 6 L	59-55 45-59 42-46 51-66 44-49 28-38 40-32 44-58 48-63
New England Ster NO MEETINGS Regular Season Home Away Playoffs	amrollers (1988) 0-0 0-0 0-0 0-0	
New Orleans Nigh NO MEETINGS Regular Season Home Away Playoffs	nt (1991-92) 0-0 0-0 0-0 0-0	
New Orleans Voo New Orleans New Orleans at New Orleans Regular Season Home Away Playoffs	Doo (2004-current) 2.29.04 W 3.18.07 L 3.21.08 L 1-2 1-1 0-1 0-0	50-30 31-59 24-63
New York Knights NO MEETINGS Regular Season Home Away Playoffs	s (1988) 0-0 0-0 0-0 0-0	
	Vks - New England 3 Phantoms (1997-02 5.23.97 W 7.24.97 W 5.4.98 W 7.2.98 W 6.18.99 W 7.26.99 W 6.30.00 L 7.8.00 L 4.27.01 L 5.24.92 W 7.14.01 L 5.24.02 W 7.13.02 W (OT) 8-4 4-2 0-0	
Orlando 7.6.9 Orlando 7.6.9 *at Orlando 8.85 at Orlando 6.8.9 Orlando 5.22 at Orlando 5.42 at Orlando 5.42 at Orlando 5.42 at Orlando 5.40 orlando 5.40 at Orlando 4.20 at Orlando 4.20 at Orlando 4.20 orlando 5.9.0 "Orlando 5.9.0 "Bome Away Playoffs Totalo	7 L 37 L 37 L 99 L 99 L 00 L 01 L 2 W 2 L 03 L 04 L 07 L 8 W 08 W 3-7 1-3 2-4	33-45 37-45 60-49 38-51 21-38 47-58 45-44 46-49 31-56 34-69 63-42 69-66
	1-2	

Philadelphia 5.2 at Philadelphia 6.1	.06 W .08 W 4.08 L 2.08 L	67-49 67-55 61-62 35-70
Pittsburgh Gladiators - 1 (1987-current) at Tampa Bay 6.14.97 Tampa Bay 5.30.98 *at Tampa Bay 8.14.98 at Tampa Bay 7.17.99 at Tampa Bay 5.18.00 at Tampa Bay 5.18.00 at Tampa Bay 6.15.02 Tampa Bay 6.15.02 Tampa Bay 5.23.08 Regular Season 3-5 Home 1-1 Away 2-1 Playoffs 0-1	W L L L L W W	44-28 42-81 23-49 31-55 26-40 41-44 55-33 61-55 48-58
Florida 6 Florida 7	mi Hooters - .15.97 L .19.98 W .22.00 W .15.01 L	Florida 28-44 41-34 57-52 51-54
San Antonio Force (1992 NO MEETINGS Regular Season 0-0 Home 0-0 Away 0-0 Playoffs 0-0	2)	
San Jose SaberCats (19) at San Jose 6.27.97 San Jose 7.11.97 San Jose 6.14.98 San Jose 3.20.3 at San Jose 3.20.4 San Jose 5.16.04 at San Jose 3.28.05 San Jose 2.6.06 at San Jose 2.6.06 at San Jose 6.25.07 San Jose 6.25.07 Regular Season 3-9 Home 2-5 Away 1-4 Playoffs 0-0	95-current) W L L U W L L U L L L	24-22 36-51 33-51 37-72 62-79 44-35 31-66 75-81 51-48 59-69 34-61 46-73
St. Louis Stampede (199 NO MEETINGS Regular Season 0-0 Home 0-0 Away 0-0 Playoffs 0-0	5-96)	
Texas Terror - Houston 1 (1996-01) Texas 6.20.97 at Houston 7.2.99 Regular Season 1-1 Home 1-0 Away 0-1 Playoffs 0-0	Thunderbears W L	91-62 38-44
Utah Blaze (2006-curren at Utah 3.24.06 Utah 4.29.06 Utah 4.1.07 at Utah 5.18.07 Utah 3.9.08 Regular Season 3-2 Home 1-2 Away 2-0 Playoffs 0-0	t) W L W W	49-47 52-63 47-57 54-53 66-63



REGULAR SEASON INDIVIDUAL RECORDS

SCORING

Most Points, Career	
757 Steve Videtich	
728 Marcus Nash	
498 Alvin Ashley	
402 Mike Horacek	
366 Larry Willis	1997-98
302 Otis Amey	
302 Joe Douglass	
278 Coco Blalock	
246 Marlion Jackson	

Most Points, Season

302 Otis Amey	2008
300 Marcus Nash	2004
258 Marcus Nash	2005
216 Mike Horacek	2003
192 Larry Willis	1997
192 Alvin Ashley	1998
186 Mike Horacek	2002
174 Larry Willis	1998
170 Marcus Nash	2006
162 Marlion Jackson	2008

Most Points, Game

54 Kevin Prentiss	at Grand Rapids Rampage, 3.8.07.
42 Marcus Nash	.at Arizona Rattlers, 4.10.04
36 (7x) *Otis Amey	at Los Angeles Avengers, 4.19.08
30 (11x) *Marlion Jackson	.at Los Angeles Avengers, 4.19.08
26 Otis Amey	.vs. Philadelphia Soul, 5.2.08

Most Touchdowns, Career

120 Marcus Nash	2004-06
83 Alvin Ashley	1997-99, 2002
67 Mike Horacek	2002-03
61 Larry Willis	1997-98
50 Otis Amey	2008
46 Coco Blalock	2003-06
41 Marlion Jackson	2005-08

Most Touchdowns, Season

50 Otis Amey	2008
49 Marcus Nash	2004
43 Marcus Nash	2005
36 Mike Horacek	2003
31 Mike Horacek	2002
28 Marcus Nash	2006
27 Marlion Jackson	2008
23 Joe Douglass	2006

Most Touchdowns, Game

9 Kevin Prentiss	.at Grand Rapids Rampage, 3.8.07
7 Marcus Nash	at Arizona Rattlers, 4.10.04
6 (7x) *Otis Amey	.at Los Angeles Avengers, 4.19.08
5 (11x) *Marlion Jackson	.at Los Angeles Avengers, 4.19.08

Most Extra Points Made, Career

445 Steve Videtich	1997-99, 2001-03
99Jason Ball	
87 Eric Houle	2006
87 Mark Lewis	2005
77 Derek Schorejs	
72 Brian Gowins	2004

Most Extra Points Made, Season

99	Jason Ball	.2008
92	Steve Videtich	.2003
88	Steve Videtich	.2002
87	Eric Houle	.2006
87	Mark Lewis	.2005
82	Steve Azar	.2007
77	Derek Schorejs	.2000
72	Brian Gowins	.2004

Most Extra Points Made, Game

13	Steve	Videtich.	 .VS.	lexas	lerror,	6.20.97

11 Jason Ball	at Los Angeles Avengers, 4.19.08
10 (4x) *Steve Azar	at Grand Rapids Rampge, 3.8.07
9 (8x) *Jason Ball	vs. Colorado Crush, 4.11.08
8 (14x) *Jason Ball	vs. Chicago Rush, 6.7.08

Most Field Goals Attempted, Career

207 Steve Videtich	
31 Derek Schorejs	
21 Jason Ball	
18 Steve Azar	
15 Eric Houle	

Most Field Goals Attempted, Season

43 Steve	Videtich	.1999
42 Steve	Videtich	.2001
41 Steve	Videtich	.1997
31 Derek	Schorejs	.2000
28 Steve	Videtich	.2003
28 Steve	Videtich	.1998
25 Steve	Videtich	.2002
21 Jasor	ı Ball	.2008

Most Field Goals Attemped, Game

6at Tampa Bay Storm, 7.21.01
5at Orlando Predators, 5.18.01
4vs. New Orleans VooDoo, 3.18.07

Most Field Goals Made, Career

104 Steve Videtich	.1997-99,
16 Jason Ball	.2008
9 Derek Schorejs	.2000
9 Steve Azar	.2007
7Brian Gowins	.2004
7 Mark Lewis	.2005

Most Field Goals Made, Season

21	Steve Videtich	.1997
20	Steve Videtich	.1999
19	Steve Videtich	.2001
16	Jason Ball	.2008
16	Steve Videtich	.1998
14	Steve Videtich	.2003
14	Steve Videtich	.2002
9	Steve Azar	.2007
9	Derek Schorejs	.2000

Most Field Goals Made, Game

5 Steve Videtich	at Tampa Bay Storm, 7.21.01
4 Steve Videtich	at Anaheim Piranhas, 5.4.97
3 (6x) *Jason Ball	at Dallas Desperados, 4.5.08

Longest Field Goal Made

56	Steve Videtich	at Anaheim Piranhas, 5.4.97.
55	Brian Gowins	at Georgia Force, 3.7.04.
54	Derek Schorejs	at Buffalo Destroyers, 5.6.00
51	Steve Videtich	at Arizona Rattlers, 4.23.99
49	Steve Videtich	at Orlando Predators, 4.20.03.

PASSING

Most Passes Attempted, Career				
1290 Rickey Foggie	1997-00			
1046 Clint Dolezel	2004-05			
944 Jay McDonagh	2002-03			
525 Raymond Philyaw	2008			
490 Tommy Maddox	2000			
360 Connell Maynor	2001			
357 Jason Fife	2006			
315 Craig Whelihan	2005-06			

Most Passes Attempted, Season

581	. Clint Dolezel	.2004
540	. Rickey Foggie	.1999
536	. Jay McDonagh	.2002
525	. Raymond Philyaw	.2008
490	. Tommy Maddox	.2000
465	. Clint Dolezel	.2005
408	. Jay McDonagh	.2003
360	. Connell Maynor	.2001

Most Passes Attempted, Game

61 Jay McDonagh	.at Los Angeles Avengers, 2.2.03
55 Clint Dolezel	.vs. San Jose SaberCats, 3.28.05

52Jason Fife	at Arizona Rattlers, 5.5.06
51 Tommy Maddox	
50 (5x) *Clint Dolezel	
49(5x) *Raymond Philyaw	at Dallas Desperados, 4.5.08
48 Craig Whelihan	

Most Passes Completed, Career

758 Rickey Foggie	1997-00
684 Clint Dolezel	2004-05
578 Jay McDonagh	
358 Raymond Philyaw	
283 Tommy Maddox	

Most Passes Completed, Season

382	Clint Dolezel	2004
358	Raymond Philyaw	2008
334	Jay McDonagh	2002
309	Rickey Foggie	
302	Clint Dolezel	2005

Most Passes Completed, Game

38at	New England Sea Wolves, 6.30.00
36at Jay McDonagh	Los Angeles Avengers, 2.2.03
34at 2x) *Clint Dolezelat	Los Angeles Avengers, 5.14.05
32at Clint Dolezelat	Los Angeles Avengers, 5.22.04
31at /	Arizona Rattlers, 3.19.05
30at (4x) *Raymond Philyawat	Los Angeles Avengers, 4.19.08

Highest Completion Percentage, Career (Min. 300 attempts)

Highest Completion Percentage, Season (Min. 150 attempts)

68.2	Raymond Philyaw	.2008
65.7	Clint Dolezel	.2004
64.9	Clint Dolezel	.2005
63.9	Brian Jones	.2007
62.3	Jay McDonagh	.2002
60.6	Connell Maynor	.2001
60.2	Rickey Foggie	.1997

Highest Completion Percentage, Game (Min. 20 attempts)

83.3 Raymond Philyaw	vs. Philadelphia Soul, 5.2.08
81.8 Rickey Foggie	at Carolina Cobras, 7.14.00
81.5 Rickey Foggie	at New England Sea Wolves
80.8 Jason Fife	vs. Los Angeles Avengers, 4.2.06
80.0 Clint Dolezel	vs. Grand Rapids Rampage, 4.8.05
79.3 Rickey Foggie	at New York CityHawks, 7.24.97
78.4 Clint Dolezel	at Arizona Rattlers, 4.10.04
78.3 Clint Dolezel	vs. Columbus Destroyers, 5.30.04
77.8 Clint Dolezel	at Chicago Rush, 5.1.05
77.5 Clint Dolezel	at Arizona Rattlers, 3.19.05

Most Passing Yards, Career

9374 Rickey Foggie	
8005 Clint Dolezel	2004-05
6368 Jay McDonagh	2002-03
4287 Raymond Philyaw	
3378 Tommy Maddox	
2644 Connell Maynor	2001

Most Passing Yards, Season

4450 Clint Dole	ezel2004
4287 Raymond	l Philyaw
3599 Jay McDo	onagh2002
3555 Clint Dole	ezel2005
3487 Rickey Fo	oggie1999
3378 Tommy N	1addox2000
2812 Rickey Fo	oggie1998

Most Passing Yards, Game

	Clint Dolezel	at San Jose SaberCats, 3.20.04
437	Tommy Maddox	at New England Sea Wolves, 6.30.00
411	Raymond Philyaw	at Los Angeles Avengers, 4.19.08



394	Clint Dolezel	vs. San Jose SaberCats, 3.28.05
		at Los Angeles Avengers, 2.2.03
		at Grand Rapids Rampage, 3.8.07
	Brian Jones	
		at New York Dragons 5 25 01

Most Touchdown Passes, Career

171 Clint Dolezel	2004-05
170 Rickey Foggie	1997-00
107 Jay McDonagh	2002-03
83 Raymond Philyaw	2008
62 Tommy Maddox	2000
43 Craig Whelihan	2005-06

Most Touchdown Passes, Season

93 Clint Dolezel	2004
83 Raymond Philyaw	2008
78 Clint Dolezel	2005
62 Jay McDonagh	2002
62 Tommy Maddox	2000
56 Rickey Foggie	1998
54 Rickey Foggie	1999
45 Jay McDonagh	2003
45 Rickey Foggie	1997
41 Jason Fife	2006

Most Touchdown Passes, Game

11al	San Jose SaberCats, 3.28.05
10al	Grand Rapids Rampage, 3.8.07
9at (6x) *Raymond Philyawat	Los Angeles Avengers, 4.19.08
8(7x) *Brian Jonesat	Georgia Force, 4,15,07

Most Passes Had Intercepted, Game

4 (6x) *Brian Jones	.at San Jose SaberCats, 5.12.07
3 (19x) *Brian Jones	.at Colorado Crush, 4.20.07

Most Times Sacked, Game

7at Orlando Predators, 5.18.08
5at Toronto Phantoms, 7.14.01
4

RECEIVING

Most Pass Receptions, Career	
408 Marcus Nash	
329 Alvin Ashley	
244 Mike Horacek	
209 Coco Blalock	
188 Joe Douglass	
174 Larry Willis	

Most Pass Receptions, Season

154 Marcus Nash	2004
131 Marcus Nash	2005
129 Robert Redd	2008
126 Mike Horacek	2003
123 Thabiti Jones	2007
123 Marcus Nash	2006
118 Mike Horacek	2002
112 Otis Amey	2008

Most Pass Receptions, Game


meet i dee meephene, eam	
16 (2x) *Marcus Nash	vs. Arizona Rattlers (OT), 3.14.04
15 (5x) *Otis Amey	at Los Angeles Avengers, 4.19.08
14 (2x) *Thabiti Davis	at Georgia Force, 4.15.07
13 (5x) *Robert Redd	at New Orleans VooDoo, 3.21.08

Most Receiving Yards, Career

4857 Marcus Nash	2004-06
3904 Alvin Ashley	
2849 Mike Horacek	2002-03
2792 Larry Willis	1997-98
2613 Coco Blalock	2003-06
1963 Joe Douglass	2005-07
1523 Robert Redd	2008
1516 Otis Amey	2008
1516 Otis Amey	2008

Most Receiving Yards, Season

1771 Marcus Nash	2004
1769 Marcus Nash	2005
1568 Mike Horacek	2003
1523 Robert Redd	2008
1516 Otis Amey	2008
1426 Larry Willis	1998



Most Receiving Yards, Game

235 Kevin Prentiss	at Grand Rapids Rampage, 3.8.07
229 Marcus Nash	vs. San Jose SaberCats, 3.28.05
210 Travis LaTendresse	at Los Angeles Avengers, 6.17.07
208 Otis Amey	at Los Angeles Avengers, 4.19.08
204 Travis LaTendresse	vs. Nashville Kats, 6.10.07
195 Larry Willis	at Orlando Predators, 6.8.98
192 Marcus Nash	vs. Arizona Rattlers (OT), 3.14.04
189 Marcus Nash	at San Jose SaberCats, 3.20.04
184 Marcus Nash	at Philadelphia Soul, 5.8.04
183 Larry Willis	at Albany Firebirds, 7.19.97

Most Receiving Touchdowns, Career

115 Marcus Nash	
79 Alvin Ashley	
67 Mike Horacek	
61 Larry Willis	
48 Otis Amey	
41 Joe Douglass	2005-07

Most Receiving Touchdowns, Season

48 Otis Amey	2008
46 Marcus Nash	2004
41 Marcus Nash	2005
36 Mike Horacek	2003
32 Larry Willis	1997
31 Mike Horacek	2002
30 Alvin Ashley	1998
29 Larry Willis	1998
28 Marcus Nash	2006

Most Receiving Touchdowns, Game

9 Kevin Prentiss	at Grand Rapids Rampage, 3.8.07
7 Marcus Nash	at Arizona Rattlers, 4.10.04
6 (4x) *Otis Amey	at Los Angeles Avengers, 4.19.08
5 (10x) *Marcus Nash	at Arizona Rattlers, 3.19.05

RUSHING

Most Rushing Attempts, Career			
170 Marlion Jackson	2005-08		
120 Frank Carter	2002-05		
66 Jay McDonagh	2002-03		
54 Rodney Filer	2005-06		
54 Ron Perry			
51 Chris Pope			

Most Rushing Attempts, Season

moor readining recompto,	0000011
108 Marlion Jackson	2008
49 Jason Fife	2006
43 Connell Maynor	2001
42 Jay McDonagh	2003
38 Frank Carter	2004
32 Frank Carter	2005
31 George Del Ricco	2001
29 Ron Perry	
28 Sedrick Robinson	2003

Most Rushing Attempts, Game

12 Marlion Jac	ksonvs.	Chicago Rush, 6.7.08
11 Marlion Jac	ksonvs.	Philadelphia Soul, 5.2.08
9Jay McDoni	naghvs.	New York Dragons, 5.3.03
8 (6x) *Marlio	n Jacksonat	Los Angeles Avengers, 4.19.08
7 (12x) *Marli	on Jacksonvs.	Columbus Destroyers, 6.21.08

Most Rushing Yards, Career

585	Marlion Jackson	2005-08
368	Frank Carter	
235	Rodney Filer	2005-06
178	Jason Fife	
171	Jay McDonagh	
135	Connell Maynor	2001
127	Joshua Rue	2007-08

Most Rushing Yards, Season

356 Marlion Jackson	2008
178 Jason Fife	2006
140 Marlion Jackson	2006
135 Connell Maynor	2001

130	Rodney Filer	2006
	Frank Carter	
	Frank Carter	
	Rodney Filer	
101	Jay McDonagh	

Most Rushing Yards, Game

62 Marlion Jackson	vs. New York Dragons, 3.3.08
53 Marlion Jackson	at Los Angeles Avengers, 5.14.05
49 (2x) *Marlion Jackson	vs. Philadelphia Soul, 5.2.08
43 Frank Carter	vs. Grand Rapids Rampage, 6.8.02
42 (2x) *Marlion Jackson	at Columbus Destroyers, 3.15.08
41 Marlion Jackson	vs. San Jose SaberCats, 2.6.06

Most Rushing Touchdowns, Career

29	Marlion Jackson	
22	Frank Carter	
22	Jay McDonagh	2002-03
14	Sedrick Robinson	2002-03
12	Jason Fife	2006
10	Rickey Foggie	

Most Rushing Touchdowns, Game

4vs.	Philadelphia Soul, 5.2.08
3	Dallas Desperados, 5.31.08

ALL-PURPOSE YARDS

Most All-Purpose Yards	s, Career
6746 Alvin Ashley	
5181 Coco Blalock	
4904 Marcus Nash	2004-06
4002 Sedrick Robinson	2002-03
2946 Mike Horacek	2002-03
2856 Joe Douglass	2005-07
2796 Larry Willis	
2139 Otis Amey	2008

Most All-Purpose Yards, Season

2570 Alvin Ashley	1999
2394 Sedrick Robinson	2003
2139 Otis Amey	2008
1999 Robert Redd	2008
1948 Alvin Ashley	1997
1794 Marcus Nash	2004
1783 Marcus Nash	2005
1705 Coco Blalock	2005
1629 Michael L. Lewis	2000
1608 Sedrick Robinson	2002

Most All-Purpose Yards, Game

397 George Lafrancevs. Florida Bobcats, 7.22.00
328 Sedrick Robinsonvs. New York Dragons (OT), 5.18.02
315 Kevin Prentissat Grand Rapids Rampage, 3.8.07
311 Sedrick Robinsonvs. Toronto Phantoms (OT), 7.13.02
286 Coco Blalockvs. New York Dragons, 6.30.01
282 Sedrick Robinsonat Detroit Fury, 5.11.03
271 Michael L. Lewisat Tampa Bay Storm, 5.18.00
268 George Lafranceat Orlando Predators, 4.15.00
261 Coco Blalockvs. Indiana Firebirds (OT), 7.8.01
259 Alvin Ashleyat Arizona Rattlers, 4.23.99
-

KICKOFF RETURNS

Most Kickoff Returns, Career			
141 Alvin Ashley	1997-99, 02		
117 Coco Blalock	2003-06		
113 Sedrick Robinson	2002-03		
73 Adrian Lunsford	1997-99		
57 Aleric Clark	2006		
41 George Lafrance			
39Joe Douglass	2005-07		

Most Kickoff Returns, Season

73	. Sedrick Robinson	.2003	
64	Alvin Ashley	.1999	
61	Adrian Lunsford	.1998	
57	Aleric Clark	.2006	
44	. Coco Blalock	.2005	
41	. George Lafrance	.2000	
41	. Alvin Ashley	.1997	
40	. Sedrick Robinson	.2002	
35	Michael L. Lewis	.2000	
33	. Willis Marshall	.2008	



Most Kickoff Returns, Game

- 10......(2x) *Aleric Clark.....vs. Nashville Kats, 4.9.06 9.....(2x) *Sidney Haugabrook....at San Jose SaberCats, 5.12.07

Most Kickoff Return Yards, Career

2533 Sedrick Robinson	2002-03
2458 Alvin Ashley	1997-99, 02
2408 Coco Blalock	2003-06
1344 Adrian Lunsford	1997-99
1205 Aleric Clark	2006
786 George Lafrance	2000
719 Michael L. Lewis	2000
671 Dennison Robinson	2002-04
670 Willis Marsahll	2008
665 Joe Douglass	2005-07

Most Kickoff Return Yards, Season

1205 Aleric Clark
1022 Adrian Lunsford
957 Sedrick Robinson2002
843 Coco Blalock
786 George Lafrance
719 Michael L. Lewis
715 Alvin Ashley1997
670 Willis Marshall

Most Kickoff Return Yards, Game

256at Detro	oit Fury, 5.11.03
208 Sedrick Robinsonvs. New	w York Dragons (OT), 5.18.02
191at San	Jose SaberCats, 4.14.06
182at Flori	da Bobcats, 5.15.97
180vs. Geo	orgia Force, 3.29.03
176vs. Tore	onto Phantoms (OT), 7.13.02
168at Orla	ndo Predators, 4.15.00
167at Colu	mbus Destroyers, 3.15.08
166vs. Nas	shville Kats, 4.9.06
160at Alba	ny Firebirds, 6.16.00

Most Kickoff Return Touchdowns, Career

8 Sedrick Robinson	2002-03
4 Adrian Lunsford	1997-99
3 Coco Blalock	2003-06
3 Aleric Clark	2006
2 Chris Brantley	2001
2 Michael L. Lewis	2000
1 Alvin Ashley	1997-99, 02
1 George Lafrance	2000
1 Dwayne Sabb	2001-03

Most Kickoff Return Touchdowns, Season

4 Sedrick Robinson	2003
4 Sedrick Robinson	
3 Aleric Clark	
2 Chris Brantley	
2 Michael L. Lewis	
2 Adrian Lunsford	
1 Coco Blalock	
1 Coco Blalock	2004
1 Coco Blalock	
1 George Lafrance	
1 Adrian Lunsford	1998
1 Alvin Ashley	1998
1 Adrian Lunsford	

Most Kickoff Return Touchdowns, Game

3.....vs. New York Dragons (OT) 1......(22x) *Aleric Clark....vs. Utah Blaze, 4.29.06

INTERCEPTIONS

Most Interceptions, Career				
21 Jeroid Johnson	2000-04			
13 Adrian Lunsford	1997-99			
12 Cornelius Bonner	2004-05, 08			
12 Marvin Taylor	2004-05			
11 Alvin Ashley	1997-99, 02			
9Keita Crespina	1999-01			
8 Dennison Robinson	2002-04			

Most Interceptions, Season

7 Marvin Taylor	
6 Alvin Ashley	
6 Adrian Lunsford	
6 Kevin Gaines	
6 Jeroid Johnson	2001
6 Cornelius Bonner	
6 Cornelius Bonner	
5 Adrian Lunsford	
5 Keita Crespina	2001
5 Dennison Robinson	2004
5 Marvin Taylor	2004
5 Sakeen Wright	2008

Most Interceptions, Game

3......(4x) *Cornelius Bonner.....vs. Dallas Desperados, 5.7.05 2.....(17x) *Earthwind Moreland .at Grand Rapids Rampage, 3.8.07

Most Interception Return Yards, Career

250 Jeroid Johnson	2000-04
200 Adrian Lunsford	1997-99
146 Cornelius Bonner	2004-05, 08
115 Alvin Ashley	
102 Marvin Taylor	2004-05
99 Dennison Robinson	2002-04

Most Interception Return Yards, Season

127 Adrian	Lunsofrd	
93 Jeroid	Johnson	
90Jeroid	Johnson	
88 Dennis	on Robinson	
83 Cornel	ius Bonner	
67 Earthw	ind Moreland.	
66 Adrian	Lunsford	
63 Marvin	Taylor	
63 Cornel	ius Bonner	
63 Damor	n Mason	

Most Interception Return Yards, Game

63 Cornelius Bonnerat Philadelphia Soul, 5.8.04
55vs. Grand Rapids Rampage, 4.8.05
51(2x) *Earthwind Morelandat Grand Rapids Rampage, 3.8.07
50 Robert Reddvs. New York Dragons, 3.3.08
47vs. Philadelphia Soul, 3.5.06
46at Tampa Bay Storm, 6.15.02
45vs. Chicago Rush, 6.7.08

TACKLES

Most Tackles, C	areer
-----------------	-------

218.5 Jeroid Johnson	2000-04
183.5 T.J. Hill	2003-06
143.5 Adrian Lunsford	1997-99
133.5 Cornelius Bonner	2004-05, 08
131.0 Chad Lindsey	1997-99
128.5 Keita Crespina	1999-01
117.5 Damon Mason	2002-03
110.0 Brandon Hefflin	2008

Most Tackles, Season

WUST IDUNIES, SEDSUIT	
110.0 Brandon Hefflin	.2008
83.0 Jeroid Johnson	.2002
82.5 Alex Teems	.2008
76.0 Cornelius Bonner	.2005
76.0 T.J. Hill	.2006
68.5 Adrian Lunsford	1998
67.5 Damond Mason	.2003
67.0 Scott Cunningham	.2007
63.5 Sakeen Wright	.2008
62.5 Marvin Taylor	.2005

Most Tackles, Game

12.5 Damon Masonvs. Buffalo Destroyers, 5.18.03
11.5 (3x) *Brandon Hefflinvs. Colorado Crush, 4.11.08
11.0 (4x) *Alphonso Hodgeat Los Angeles Avengers, 4.19.08
10.5 (3x) *Brandon Hefflinvs. New York Dragons, 3.3.08
10.0 (3x) *Ivory McCannvs. Utah Blaze, 4.29.06

Most Sacks, Career

20.5 Robert Stewart	
16.0 Frank Carter	
11.5 Wilky Bazile	
11.5 Steve Konopka	
9.0 Otis Moore	
7.5 Karon Riley	
6.5 Joe Minucci	

Most Sacks, Season

9.0 Frank Carter	2005
8.0 Robert Stewart	1999
6.5 Joe Minucci	2008
6.0 Otis Moore	2001
5.5 Karon Riley	2008
5.0 Robert Stewart	1997
4.5 Frank Carter	2003
4.5 Dwayne Sabb	2001
4.5 Elliott Fortune	2000
4.5 Robert Stewart	2000

Most Sacks, Game

3.0I	Frank	Carter	VS.	New	York Dr	agons,	2.11.05	5
2.5	Steve	Konopka	VS.	Los A	Angeles	Avenge	ers, 4.2	.06
2.0	(12x) '	Karon Riley	at F	Philad	lelphia S	Soul, 6.	14.08	



RECORDS

SCORING

wost Points, Career	
48 Steve Videtich	1997-99, 2001-03
42 Robert Redd	. 2008
30 Larry Willis	. 1997-98
24 (4x) *Randy Hymes	. 2008
22 Jason Ball	. 2008

Most Points, Game

24 Robert Redd	vs. Orlando Predators, 6.30.08
18 (6x) *Redd/Amey	at Georgia Force, 7.7.08
15 Jason Ball	vs. Orlando Predators, 6.30.08
13 Steve Videtich	at Orlando Predators, 8.8.97

Most Touchdowns, Career

	rouonaonnio, ouroor	
9	Robert Redd	2008
5	Otis Amey	2008
5	Larry Willis	1997-98
4	Randy Hymes	2008

Most Touchdowns, Game

4 Robert Redd	vs. Orlando Predators, 6.30.08
3 (4x) *Redd/Amey	at Georgia Force, 7.7.08

Most Extra Points Made, Career

21 Steve Videtich	1997-99, 2001-03
21 Jason Ball	2008

Most Extra Points Made, Game

9 (2x) *Jason Ball	vs. Orlando Predators, 6.30.08
7 Jason Ball	at Georgia Force, 7.7.08
5 Jason Ball	at Georgia Force, 7.7.08

Most Field Goals Attempted, Career

13 Steve	Videtich	1997-99,	2001-03
4 Jason	Ball	2008	

Most Field Goals Attemped, Game

3 (4x) *Steve Videtich	at Arizona Rattlers, 5.25.03
2Jason Ball	vs. Orlando Predators, 6.30.08

Most Field Goals Made, Career

		Videtich		
2	Jason	Ball	2008	

Most Field Goals Made, Game

3...... (2x) *Steve Videtich at Tampa Bay, 8.14.98 2 (2x) *Jason Ballvs. Orlando Predators, 6.30.08

Longest Field Goal Made

56 Steve Videtichat	Orlando Predators, 8.8.97
27 Jason Ballvs	s. Orlando Predators, 6.30.08
23 Jason Ballvs	6. Orlando Predators, 6.30.08

PASSING

Most Passes Attempted, Career		
142 Rickey Foggie		
126 Raymond Philyaw		
33 Jay McDonagh		
30 Todd Hammel		

Most Passes Attempted, Game

59 Rickey Foggie	at Albany Firebirds, 8.8.98
49 Raymond Philyaw	at Philadelphia Soul, 7.12.08
48 Raymond Philyaw	vs. Orlando Predators, 6.30.08
46 Rickey Foggie	at Tampa Bay Storm, 8.14.98
37 Rickey Foggie	at Orlando Predators, 8.8.97
33 Jay McDonagh	vs. Orlando Predators, 8.3.02
30 Todd Hammel	at Arizona Rattlers, 5.25.03

Most Passes Completed, Career

84	Rickey Foggie	1997-2000
74	Doumond Dhiluouu	2000

Most Passes Completed, Game

39 Rickey Foggie	at Albany Firebirds, 8.8.98
29 Raymond Philyaw	vs. Orlando Predators, 6.30.08
25 (2x) *Raymond Philyaw	at Philadelphia Soul, 7.12.08
22 Jay McDonagh	vs. Orlando Predators, 8.3.02
20 (2x) *Raymond Philyaw	at Georiga Force, 7.7.08
15 Todd Hammel	. at Arizona Rattlers, 5.25.03

Highest Completion Percentage, Game

68.9 Raymond Philyaw	at Georgia Force, 7.7.08
66.6 Jay McDonagh	at Orlando Predators, 8.8.97
66.1 Rickey Foggie	at Albany Firebirds, 8.8.98
60.4 Raymond Philyaw	vs. Orlando Predators, 6.30.08
59.5 Rickey Foggie	at Tampa Bay Storm, 8.14.98

Most Passing Yards, Career

1033 Raymond Philyaw	
928 Rickey Foggie	1997-2000
227 Jav McDonagh	

Most Passing Yards, Game

446 Rickey Foggie	. at Albany Firebirds, 8.8.98
436 Raymond Philyaw	.vs. Orlando Predators, 6.30.08
303 Raymond Philyaw	. at Philadelphia Soul, 7.12.08
295 Raymond Philyaw	. at Georgia Force, 7.7.08
289 Rickey Foggie	. at Tampa Bay Storm, 8.14.98
269 Jay McDonagh	.vs. Orlando Predators, 8.3.02
209 Rickey Foggie	. at Orlando Predators, 8.8.97
178 Todd Hammel	. at Arizona Rattlers, 5.25.03

Most Touchdown Passes, Career

20	Raymond Philyaw	. 2008
13	Rickey Foggie	1997-2000
4	Todd Hammel	. 2003

Most Touchdown Passes, Game

9 Rickey Foggie	at Albany Firebirds, 8.8.98
8 (2x) *Raymond Philyaw	at Georgia Force, 7.7.08
4 (2x) *Raymond Philyaw	at Philadelphia Soul, 7.12.08
3 Jay McDonagh	vs. Orlando Predators, 8.3.02
2 (2x) * Rickey Foggie	at Orlando Predators, 8.8.97

Most Passes Had Intercepted, Game

2 (2x) *Raymond Philyaw at Philadelphia Soul, 7.12.08 1....... (4x) *Raymond Philyawvs. Orlando Predators, 6.30.08

Most Times Sacked, Game

4...... Todd Hammelat Arizona Rattlers, 5.25.03 2...... (2x) *Raymond Philyawvs. Orlando Predators, 6.30.08 1 (3x) *Raymond Philyaw at Philadelphia Soul, 7.12.08

RECEIVING

ntiona Caraar

most Pass Receptions,	Career
32 Alvin Ashley	
30 Robert Redd	
28 Larry Willis	
22 Otis Amey	
17 Mike Horacek	2002-03

17 Mike F	loracek	. 2002-03
13 Willis I	Varshall	2008

Most Pass Receptions, Game

17 Larry Willis	at Albany Firebirds, 8.8.98
14 (2x) *Robert Redd	vs. Orlando Predators, 6.30.08
12 Mike Horacek	vs. Orlando Predators, 8.3.02
11 (2x) *Robert Redd	at Philadelphia Soul, 7.12.08
9 Otis Amey	at Philadelphia Soul, 7.12.08

Most Receiving Yards, Career

399 Robert Redd	2008
372 Alvin Ashley	1997-99, 2002
333 Otis Amey	2008
321 Larry Willis	1997-98
195 Mike Horacek	2002-03
158 Willis Marshall	2008

Most Receiving Yards, Game

I	204 Robert Redd	.vs. Orlando Predators, 6.30.08
	177 Larry Willis	. at Albany Firebirds, 8.8.98
	152 Robert Redd	. at Philadelphia Soul, 7.12.08
	151 Alvin Ashley	. at Albany Firebirds, 8.8.98
	150 Alvin Ashley	. at Tampa Bay Storm, 8.14.98
	131 Mike Horacek	.vs. Orlando Predators, 8.3.02
	130 Otis Amey	. at Georgia Force, 7.7.08
	119 Otis Amey	.vs. Orlando Predators, 6.30.08

Most Receiving Touchdowns, Career

9 Robert Redd	2008
5 Larry Willis	1997-98
5 Otis Amey	2008
9Robert Redd 5Larry Willis 5Otis Amey 4Randy Hymes	2008

Most Receiving Touchdowns, Game

4 Robert Redd	vs. Orlando Predators, 6.30.08
3 (4x) *Redd/Amey	at Georgia Force, 7.7.08
2 (5x) *Redd/Amey	at Philadelphia Soul, 7.12.08

RUSHING

Most Rushing Attempts,	Career
8 Marlion Jackson	2005-08
Most Rushing Attempts, 8 Marlion Jackson 6 Joshua Rue 5 Rickey Foggie	
5 Rickey Foggie	1997-2000

Most Rushing Attempts, Game

5 (2x) *Joshua Rueat Georgia Force, 7.7.08
4 (3x) *Craig Taylor at Orlando Predators, 8.8.97
2 (3x) *Marlion Jackson at Philadelphia Soul, 7.12.08

Most Rushing Yards, Career

18 Marlion Jackson	2005-08
15 Joshua Rue	2007-08
10 Craig Taylor	1997-98

Most Rushing Yards, Game

I	16 Joshua Rueat Georgia Force, 7.7.08
I	12 Marlion Jacksonvs. Orlando Predators, 6.30.08
I	12 Marlion Jacksonvs. Orlando Predators, 6.30.08 10 (2x) *Marlion Jacksonat Georgia Force, 7.7.08

Most Rushing Touchdowns, Career

2 Joshua Rue	2007-08
1 (5x) *Marlion Jackson	2005-08

Most Rushing Touchdowns, Game

2...... Joshua Rueat Georgia Force, 7.7.08 1 (5x) *Marlion Jackson at Philadelphia Soul, 7.12.08

KICKOFF RETURNS

Most Kickoff Returns, Career 13Alvin Ashley 1997-99, 2002 11Sedrick Robinson 2002-03 9Willis Marshall 2008 6Adrian Lunsford 1997-99 6Robert Redd 2008		
13 Alvin Ashley		
11 Sedrick Robinson		
9 Willis Marshall		
6 Adrian Lunsford		
6 Robert Redd		

Most Kickoff Returns, Game

7 Sedrick Robinson	vs. Orlando Predators, 8.3.02
6 Alvin Ahsley	at Orlando Predators, 8.8.97
5 (2x) *Alvin Ashley	at Tampa Bay Storm, 8.14.98
4 (2x) *Willis Marshall	vs. Orlando Predators, 6.30.08
3 (3x) *Redd/Marshall	

Most Kickoff Return Yards, Career

223 Sedrick Robinson	
170 Alvin Ashlov	1007.00 2002
122 Willis Marshall	
106 Robert Redd	
83 Adrian Lunsford	
70 Jamaine Blalock	



Most Kickoff Return Yards, Game

124 Sedrick Robinson	vs. Orlando Predators, 8.3.02
99Sedrick Robinson	at Arizona Rattlers, 5.25.03
80 Robert Redd	at Philadelphia Soul, 7.12.08
76 Alvin Ashley	at Orlando Predators, 8.8.97
71 Alvin Ashley	at Tampa Bay Storm, 8.14.98
70 Jamaine Blalock	at Arizona Rattlers, 5.25.03
52 Willis Marshall	vs. Orlando Predators, 6.30.08

Most Kickoff Return Touchdowns, Game

1 Jeroid Johnson vs. O	Orlando Predators,	8.3.02
------------------------	--------------------	--------

INTERCEPTIONS

Most Inter	ceptions,	Career	
2	. Brandon	Hefflin	2008
1	. (2x) *T.J.	Hill	2003-06

Most Interceptions By, Game

2 Brandon Hefflin	.vs. Orlando Predators, 6.30.08
1(2x) *T.J. Hill	. at Arizona Rattlers, 5.25.03

Most Interception Return Yards, Career

19 T.J. Hill	2003-06
5 Brandon Hefflin	2008

Most Interception Return Yards, Game

19 T.J. Hill	at Arizona Rattlers, 5.25.03
5 Brandon Hefflin	vs. Orlando Predators, 6.30.08

DEFENSE

Most	Tackl	es. Car

most rackies	3, 001001	
18.0 Adria	in Lunsford	1997-99
17.5 Bran	don Hefflin	
15.5 Dam	on Mason	
13.0 Alpho	onso Hodge	
9.5 Karo	n Riley	

Most Tackles, Game

11.5 Damon Mason	vs. Orlando Predators, 8.3.02
7.5 Alex Teems	at Georgia Force, 7.7.08
7.0(4x) *Brandon Hefflin	at Philadelphia Soul, 7.12.08
6.0(3x) *Alphonso Hodge	vs. Orlando Predators, 6.30.08
5.5	at Arizona Rattlers, 5.25.03

Most Sacks, Career

1.5 Frank	Carter	
1.0 Karon	Riley	

Most Sacks, Game

1.5 Frank Carter	vs. Orlando Predators, 8.3.02
1.0Karon Riley	vs. Orlando Predators, 6.30.08
0.5 Wilky Bazile	vs. Orlando Predators, 8.3.02

POSTSEASON TEAM RECORDS

SCORING Most Points, Gladiators

Most Points Combined

143	at Georgia Force, 7.7.08
135	vs. Orlando Predators, 6.30.08
125	at Albany Firebirds, 8.8.98
105	at Philadelphia Soul, 7.12.08
95	vs. Orlando Predators, 8.3.02
95	at Arizona Rattlers, 5.25.03
82	at Orlando Predators, 8.8.97
72	at Tampa Bay Storm, 8.14.98

Fewest Points Allowed

45	at Orlando Predators, 8.8.97
	at Tampa Bay Storm, 8.14.98
49	vs. Orlando Predators, 8.3.02
59	at Albany Firebirds, 8.8.98
66	vs. Orlando Predators, 6.30.08
69	at Arizona Rattlers, 5.25.03

Fewest Points Combined

 72......at Tampa Bay Storm, 8.14.98

 82.....at Orlando Predators, 8.8.97

 95.....at Arizona Rattlers, 5.25.03

 95......vs. Orlando Predators, 8.3.02

 125.....at Albany Firebirds, 8.8.98

Most Points, Quarter

Most Points, Half

Most Touchdowns

11......at Georgia Force, 7.7.08 (2 Rush, 8 Rec. 1 Fmb) 9.....(2x) *vs. Orlando Predators, 6.30.08 (1 Rush, 8 Rec.) 6.....vs. Orlando Predators, 8.3.02 (2 Rush, 3 Rec., 1 KR)

Most Touchdowns Allowed

- 10.....(4x) * at Philadelphia Soul (1 Rush, 8 Rec., 1 KR)
- 8.....at Albany Firebirds, 8.8.98 (8 Rec.) 7 vs. Orlando Predators, 8.3.02 (2 Rus

7.....vs. Orlando Predators, 8.3.02 (2 Rush, 5 Rec.) 7.....at Tampa Bay Storm, 8.14.98 (2 Rush, 4 Rec., 1 INT)

Most Field Goals Made

2.....(2x) *vs. Orlando Predators, 6.30.08(3x) *vs. Orlando Predators 8.3.02

FIRST DOWNS

Most First Downs 27.....at Albany Firebirds, 8.8.98

- 26.....vs. Orlando Predators, 6.30.08
- 21......(2x) * at Georgia Force, 7.7.08
- 18.....at Philadelphia, 7.12.08
- 10.....at Filiadeipilia, 7.12.00

17.....at Tampa Bay Storm, 8.14.98 16.....at Orlando Predators, 8.8.97 11.....at Arizona Rattlers, 5.25.03

Most First Downs, Combined

51at Georgia Force, 7.7.08
50vs. Orlando Predators, 6.30.08
43vs. Orlando Predators, 8.3.02
41at Albany Firebirds, 8.8.98
34at Philadelphia Soul, 7.12.08
33at Tampa Bay Storm, 8.14.98
30at Arizona Rattlers, 5.25.03
24at Orlando Predators, 8.8.97

Most First Downs, Rushing

k	3 (2x) * at Georgia Force, 7.7.08
Ĺ	2vs. Orlando Predators, 8.3.02
ŀ	3(2x) * at Georgia Force, 7.7.08 2vs. Orlando Predators, 8.3.02 1(4x) *at Philadelphia Soul, 7.12.08

Most First Downs, Passing

24at Albany Firebirds, 8.8.98
20vs. Orlando Predators, 6.30.08
16at Philadelphia Soul, 7.12.08
15vs. Orlando Predators, 8.3.02
14at Tampa Bay Storm, 8.14.98
13(2x) * at Georgia Force, 7.7.08
10at Arizona Rattlers, 5.25.03

Most First Downs, Passing Combined

41vs. Orlando Predators, 6.30.08
38at Albany Firebirds, 8.8.98
34at at Georgia Force, 7.7.08
30vs. Orlando Predators, 8.3.02
29at Philadelphia Soul, 7.12.08
27at Tampa Bay Storm, 8.14.98
23at Arizona Rattlers, 5.25.03
20at Orlando Predators, 8.8.97

Most First Downs by Penalty

5at Georgia Force, 7.7.08
3(2x) *vs. Orlando Predators, 6.30.08 2(3x) *at Tampa Bay Storm, 8.14.98
2 (3x) *at Tampa Bay Storm, 8.14.98

NET YARDS GAINED

Most Yards, Game
452at Albany Firebirds, 8.8.98
438vs. Orlando Predators, 6.30.08
317 at Georgia Force, 7.7.08
293at Philadelphia Soul. 7.12.08
285at Tampa Bay Storm, 8.14.98

Most Yards, Game Combined

818vs. Orlando Predators, 6.30.08
805at Albany Firebirds, 8.8.98
722 at Georgia Force, 7.7.08
547 at Tampa Bay Storm, 8.14.98
509vs. Orlando Predators, 8.3.02
502at Philadelphia Soul, 7.12.08
459at Orlando Predators, 8.8.97

PASSING

Most Passes Attempted, Game

wosti	asses Allempleu, Game
59	at Albany Firebirds, 8.8.98
49	at Philadelphia Soul, 7.12.08
48	vs. Orlando Predators, 6.30.08
47	at Tampa Bay Storm, 8.14.98
47	at Orlando Predators, 8.8.97
34	vs. Orlando Predators, 8.3.02
30	at Arizona Rattlers, 5.25.03

Most Passes Attempted, Game Combined

- 90.....vs. Orlando Predators, 6.30.08
- 85.....at Albany Firebirds, 8.8.98
- 4.....at Philadelphia Soul, 7.12.08
- 3.....vs. Orlando Predators, 8.3.02



72.....at Tampa Bay Storm, 8.14.98 70.....at Orlando Predators, 8.8.97

- 65..... at Georgia Force, 7.7.08
- 60..... at Arizona Rattlers, 5.25.03

Most Passes Completed, Game

- 39.....at Albany Firebirds, 8.8.98
- 29.....vs. Orlando Predators, 6.30.08 25.....(2x) *at Philadelphia Soul, 7.12.08
- 24......at Orlando Predators, 8.8.97
- 22.....vs. Orlando Predators, 8.3.02
- 20.....at Georgia Force, 7.7.08
- 15......at Arizona Rattlers, 5.25.03

Most Passes Completed, Game Combined

Most Passing Yards, Game

446......at Albany Firebirds, 8.8.98
418.....vs. Orlando Predators, 6.30.08
294.....at Philadelphia Soul, 7.12.08
289.....at Georgia Force, 7.7.08
281....at Tampa Bay Storm, 8.14.98
240.....at Orlando Predators, 8.8.97

Most Passing Yards, Game Combined

Most Touchdown Passes, Game

Most Touchdown Passes, Game Combined

17......at Albany Firebirds, 8.8.98 16.......(2x) * at Georgia Force, 7.7.08 12......at Philadelphia Soul, 7.12.08

Most Passes Had Intercepted, Game

Most Passes Had Intercepted, Game Combined

- 3.....vs. Orlando Predators, 6.30.08
- 2.....(2x) *at Philadelphia Soul, 7.12.08

Most Times Sacked, Game

5.....at Arizona Rattlers, 5.25.03 2.....at Orlando Predators, 8.8.97 1.....(4x) *at Philadelphia Soul, 7.12.08

Most Times Sacked, Game Combined

5at Arizona Rattlers, 5.25.03
3vs. Orlando Predators, 6.30.08
2(2x) *vs. Orlando Predators, 8.3.02
1(3x) *at Philadelphia Soul, 7.12.08

RUSHING

Most Yards Rushing, Game

 28.......at Georgia Force, 7.7.08

 20......vs. Orlando Predators, 6.30.08

 13......at Orlando Predators, 8.8.97

 7.....vs. Orlando Predators, 8.3.02

Most Yards Rushing, Game Combined

46...... at Tampa Bay Storm, 8.14.98
32..... vs. Orlando Predators, 6.30.08
31..... at Orlando Predators, 8.8.97
28..... vs. Orlando Predators, 8.3.02
24..... at Philadelphia Soul, 7.12.08

Most Rushing Touchdowns, Game

2.....(2x) * at Georgia Force, 7.7.08 1.....(3x) *at Philadelphia Soul, 7.12.08

Most Rushing Touchdowns, Game Combined

4......(2x) * at Georgia Force, 7.7.08 3.....(2x) *at Arizona Rattlers, 5.25.03 2.....(3x) *at Philadelphia Soul, 7.12.08

KICKOFF RETURNS

Most Kickoff Returns, Game

9.....vs. Orlando Predators, 6.30.08 8.......(3x) *at Arizona Rattlers, 5.25.03 7.......(2x) *at Tampa Bay Storm, 8.14.98

Most Kickoff Returns, Game Combined

15(2x) *vs. Orlando Predators, 6.30.0
14at Albany Firebirds, 8.8.98
13vs. Orlando Predators, 8.3.02
10(2x) *at Philadelphia Soul, 7.12.08
9at Georgia Force, 7.7.08
8at Arizona Rattlers, 5.25.03

Most Kickoff Return Yards, Game

most mekon neturn rarus, oam
172at Arizona Rattlers, 5.25.03
131vs. Orlando Predators, 8.3.02
101vs. Orlando Predators, 6.30.08
116at Philadelphia Soul, 7.12.08
99at Orlando Predators, 8.8.97
98at Tampa Bay Storm, 8.14.98
92at Albany Firebirds, 8.8.98
•

Most Kickoff Return Yards, Game Combined

 241......vs. Orlando Predators, 6.30.08

 234.....at Orlando Predators, 8.8.97

 208....at Albany Firebirds, 8.8.98

 201.....at Philadelphia Soul, 7.12.08

 174....vs. Orlando Predators, 8.3.02

 172.....at Arizona Rattlers, 5.25.03

 139.....at Tampa Bay Storm, 8.14.98

Most Kickoff Return Touchdowns, Game

1.....vs. Orlando Predators, 8.3.02

FUMBLES

Most Fumbles, Game Combined

6.....at Georgia Force, 7.7.08 5.....vs. Orlando Predators, 6.30.08 4.....at Arizona Rattlers, 5.25.03

Most Fumbles Lost, Game

2..... (2x) * at Georgia Force, 7.7.08

1.....(4x) *at Philadelphia Soul, 7.12.08

Most Fumbles Lost, Game Combined

5.....at Georgia Force, 7.7.08 3.....vs. Orlando Predators, 6.30.08 2.....at Arizona Rattlers, 5.25.03

PENALTIES

Most Times Penalized, Game

12at Tampa Bay Storm, 8.14.98
11vs. Orlando Predators, 8.3.02
10 (2x) *at Arizona Rattlers, 5.25.03
9(2x) * at Georgia Force, 7.7.08
7at Philadelphia Soul, 7.12.08
5at Orlando Predators, 8.8.97

Most Times Penalized, Game Combined

22vs. Orlando Predators, 8.3.02
19at Georgia Force, 7.7.08
17 (2x) *at Tampa Bay Storm, 8.14.98
15vs. Orlando Predators, 6.30.08
14at Philadelphia Soul, 7.12.08
11 (2x) *at Arizona Rattlers, 5.25.03

Most Yards Penalized, Game

68	at Tampa Bay Storm, 8.14.98
67	vs. Orlando Predators, 8.3.02
54	at Arizona Rattlers, 5.25.03
52	at Albany Firebirds, 8.8.98
50	vs. Orlando Predators, 6.30.08
35	at Philadelphia Soul, 7.12.08
34	at Georgia Force, 7.7.08

Most Yards Penalized, Game Combined

147vs. Orlando Predators, 8.3.02
140at Georgia Force, 7.7.08
91at Albany Firebirds, 8.8.98
87vs. Orlando Predators, 6.30.08
83at Tampa Bay Storm, 8.14.98
77at Philadelphia Soul, 7.12.08
59at Arizona Rattlers, 5.25.03
56at Orlando Predators, 8.8.97

TURNOVERS

Most Turnovers, Game
4vs. Orlando Predators, 6.30.08
3(3x) *at Philadelphia Soul, 7.12.08
2at Georgia Force, 7.7.08
1 (2x) *vs. Orlando Predators, 8.3.02

Most Turnovers, Game Combined

6vs. Orlando Predators, 6.30.08
5at Georgia Force, 7.7.08
4at Arizona Rattlers, 5.25.03
3(2x) *at Philadelphia Soul, 7.12.08
2 vs. Orlando Predators 8.3.02

