

SANTA CRUZ WARRIORS MEDIA GUIDE 2019-20

Official NBA G League Affiliate of the Golden State Warriors







2019-2020 SEASON PRESENTED BY









	SUN	MON	TUE	WED	THU	FRI	SAT
,20	1	2	3	4 SLC 6:00PM	5	SXF 5:00PM	7
MARCH '20	8 IWA 1:00PM	9	10	n	19 12 OKL 7:00PM	13	20 14 AUS 3:00PM
Ŵ	15	16	17	21 18 RGV 7:00PM	19	22 20 MHU 7:00PM	21
	22 NAS 3:00PM	23	24	25 OKL 5:00PM	26	23 27 TEX 7:00PM	24 28 SBL 7:00PM
	29	30	31				

HOME AWAY
HARLEM
GLOBETROTTERS
VS
THE WORLD
ALL-STARS
GAME AT CHASE CENTER

ALL TIMES PACIFIC

- STO- Stockton Kings IWA- Iowa Wolves SBL- South Bay Lakers NAS- Northern Arizona Suns SLC- Salt Lake City Stars TEX- Texas Legends SXF- Sioux Falls Skyforce RGV- Rio Grande Valley Vipers
- AUS- Austin Spurs OKL- Oklahoma City Blue MHU- Memphis Hustle GBO- Greensboro Swarm ACC- Agua Caliente Clippers FWN- Fort Wayne Mad Ants WCB- Windy City Bulls WIS- Wisconsin Herd



INDEX

2019-20 SCW Season Schedule
Santa Cruz Warriors History/Kaiser Permanente Arena 4
Basketball Operations & Front Office Staff
2019-20 SCW Roster
2018-19 Season Review
Franchise History
Community
NBA G League Teams



SEASON

SCW/KPA HISTORY

SANTA CRUZ WARRIORS HISTORY

On December 23, 2012, the Warriors tipped off the first professional basketball game in Santa Cruz history with a 93-88 victory against the Bakersfield Jam in front of a sellout crowd at Kaiser Permanente Arena. The game was a culmination of months of hard work and collaboration with the City of Santa Cruz, a partnership that began with the team's move from Bismarck, North Dakota at the end of the 2011-12 season. With one NBA G League Championship in 2014-15, three Finals appearances and the most passionate fans in the league, the Warriors enter their sixth season proud to represent the Santa Cruz community on and off the court.

On June 27, 2011, new Golden State Warriors owners Joe Lacob and Peter Guber acquired the Dakota Wizards, with the intention of moving the team from Bismarck to Santa Cruz, California. Re-branding to the Santa Cruz Warriors, the purpose of the acquisition was to turn the team into a full-service minor league system for the franchise, a move that Lacob described as, "a critical step and another plus for our organization." Operating only 80 miles south of the Golden State headquarters, the Santa Cruz Warriors provide its parent club with opportunities to develop on- and off-court talent while also celebrating its own unique identity and supporting the local community.

A vibrant and diverse community with a passionate basketball culture, the Warriors are fortunate to call Santa Cruz their home. Through the team's community outreach initiatives, the Warriors are able to partner with local schools and nonprofits, connecting with the community and creating fans for life. The team's 2,500 seat Kaiser Permanente Arena in downtown Santa Cruz is the arena the team calls home.

KAISER PERMANENTE ARENA




The Santa Cruz Warriors play their home games at Kaiser Permanente Arena, located at 140 Front Street in Downtown Santa Cruz. It is the largest Green Certified venue in the Monterey Bay area, boasting a comprehensive recycling program, environmentally friendly cleaning practices and efficient water textures. The Green Business program calculates that Kaiser Permanente Arena saves more than 15,000 pounds of carbon dioxide and more than 82,000 gallons of water per year.

Kaiser Permanente Arena, which measures 29,928 square feet plus modular buildings housing locker rooms and public restrooms, is the largest indoor sports venue in the City of Santa Cruz. In addition to serving as the home of the Santa Cruz Warriors, Kaiser Permanente Arena hosted more than 80 outside events during the 2016-17 season, including the University of California Santa Cruz men's and women's basketball, United Way's Stuff The Bus, author events with Carli Lloyd, Ayesha Curry and Dav

Pilkey, and Santa Cruz High School's graduation. Entering its sixth year in the City of Santa Cruz, it is the Warriors'

hope that Kaiser Permanente Arena becomes a positive force in the community and serves as the top youth sports center in the region.





🚧 KAISER PERMANENTE ARENA

THE LOGO



THE UNIFORM

SOCIAL MEDIA



Back to Index

OWNERSHIP



JOE LACOB

Co-Executive Chairman & CEO, Golden State Warriors

In his role as co-executive chairman & CEO, Joe Lacob is the managing member of the Golden State Warriors' ownership group. Currently in his tenth year in this capacity, he serves on the NBA Board of Governors and is a member of the league's Planning Committee and Labor Committee.

Under Lacob's guidance, the Warriors became only the second team in NBA history (joining the Boston Celtics of the 1960's) to appear in five consecutive NBA Finals. Additionally, the Warriors matched the Celtics for the best-ever record over a six-season span in league history (373-119, .758) and with three championships in four seasons prior to last year (2015, 2017, 2018) the Warriors joined the Celtics, Chicago Bulls and Los Angeles Lakers as the only NBA franchises to ever accomplish this feat.

The franchise's success in recent years has also extended to the business side. In 2014 and again in 2016, the Warriors were named "Sports Team of the Year" by the Sports Business Journal, in recognition of the organization's innovative and successful business practices. Additionally, under Lacob's leadership, the Warriors were named the 2016 winner of the Entrepreneurial Company of the Year (ENCORE) Award by the Stanford University Graduate School of Business in recognition of the organization's entrepreneurial spirit in redefining sports management, pioneering the use of sports analytics in the NBA, and adopting new technologies that have transformed the fan experience. The Warriors are the first sports organization to win the ENCORE Award, which has been presented annually since 1982 to recognize best in class entrepreneurial companies from around the world and has included such recent winners as Google (2004), Apple (2005), and Amazon (2010).

In addition to the Warriors' organization-wide honors, Lacob was named the 2016 recipient of the Sports Executive of the Year award by the Sports Business Journal. He was also named one of the Bay Area's Most Admired CEO's by the San Francisco Business Times in November of 2015.

Since making a then-record-setting \$450 million bid to purchase his hometown NBA Club on November 12, 2010, Lacob's revamped Warriors Community Foundation has delivered over \$12 million in economic impact to local school districts and non-profits serving at-risk and underserved Bay Area youth.





PETER GUBER

Co-Executive Chairman, Golden State Warriors

Peter Guber, a prominent figure in the entertainment industry for more than 35 years, is currently in his tenth season as co-executive chairman of the Golden State Warriors.

Dedicated to the enhancement of the fan experience, from entrance to exit, Guber's wealth of experience and location-based entertain-

ment has been on display at Chase Center, the organization's 100% privately-financed, state-of-the-art sports and entertainment complex in San Francisco's Mission Bay. Unveiled on September 9, 2019, Chase Center was immediately acclaimed and became the first-ever arena in the City of San Francisco.

One of the most successful executives and entrepreneurs in the entertainment and communications industries, Guber's impressive resume includes serving as the Chairman & CEO of Sony Entertainment, President of Columbia Pictures, Chairman and CEO of Polygram Entertainment and Co-Owner and Co-Chairman of Casablanca Record & Filmworks. Among the films he personally produced or executive produced are Rain Man (Academy Award – Best Picture), Batman, The Color Purple, Midnight Express, Gorillas in the Mist, The Witches of Eastwick, Missing and Flashdance. Guber's personal movies have earned more than \$3 billion worldwide, while also garnering more than 50 Academy Award nominations.

Guber is the Founder and CEO of Mandalay Entertainment, a visionary multimedia venture spanning movies, TV, sports and digital media. Guber expanded Mandalay into a national entertainment sports provider and is currently the Chairman of the Board of Directors and the Managing Director of Mandalay Baseball LLC, a joint venture with the Los Angeles Dodgers that acquired the Minor League Baseball franchise in Oklahoma City that became the Dodgers Triple-A affiliate.



NBA G LEAGUE TEAMS

2019-20 Media Guide

BUSINESS EXECUTIVES



RICK WELTS

President & Chief Operating Officer, Golden State Warriors

One of the most respected business executives in the NBA and a member of the Basketball Hall of Fame's Class of 2018, Rick Welts owns 45 years of experience in the league and has spent the last eight seasons as president and chief operating officer of the Golden State Warriors. In this role,

reporting to Co-Executive Chairmen Joe Lacob and Owner Peter Guber, Welts oversees all business-related operations.

Welts, 66, owns the rare distinction of being part of championship teams in the NBA (4), WNBA (2) and NBA G League (1). Prior to joining the Warriors in October 2011, he spent nine years as president of the Phoenix Suns. Welts' responsibilities in Phoenix included the supervision of all business operations, while also overseeing the team's interest in the management of US Airways Center and the WNBA's Phoenix Mercury.

A native of Seattle, Washington, Welts began his NBA career in 1969, at the age of 16, as a ball boy with the Seattle Super Sonics. He spent 10 years with his hometown team serving a number of roles, including as the team's director of public relations during back-to-back appearances in the NBA Finals (1978 and 1979) and the Super Sonics' Ione NBA Championship in 1979. In 2006, he was the recipient of the annual Splaver/ McHugh "Tribute to Excellence Award," which is given annually by the NBA Public Relations Directors' Association to a current or former member of the NBA PR family who has demonstrated an outstanding level of performance and service during their NBA career.

In May of 2011, in a front page story in the New York Times, Welts became the highest ranking executive in men's professional team sports to publicly acknowledge he is gay. He was presented with a United States Tennis Association 2011 ICON Award at the US Open in New York City, an award that recognizes and celebrates those who have had a positive impact on diversity and inclusion in the sports industry and society.





CHRIS MURPHY

President, Santa Cruz Warriors

Chris Murphy enters his fifth season as president of the Santa Cruz Warriors, the NBA G League affiliate of the Golden State Warriors. The 2017 NBA G League Team Executive of the Year, Murphy oversees all dayto- day aspects of the franchise's business operations.

Murphy led the front office efforts to win the 2017-18 NBA G League Franchise of the Year award, which honors the organization that best exemplifies the league's core pillars: Compete with Intensity, Lead With Integrity and Inspire Play. The Santa Cruz Warriors enter the 2019-20 season with a home sellout streak of 77 games at Kaiser Permanente Arena and have participated in over 240 community events in the last 12 months.

Murphy began his career in the Golden State Warriors organization in June 2005 as a group sales account executive. Throughout 10 seasons with Golden State he progressed and served in multiple capacities within the ticket sales management group, last serving as senior director of group ticket sales before transitioning to Santa Cruz.

Outside of his responsibilities with the Sea Dubs, Murphy serves on the NBA G League's Sponsorship Committee, and Merchandise Committee. Murphy also serves as a Board Member for the Santa Cruz Chamber of Commerce and the Santa Cruz Museum of Art and History. He is also a member of the Rotary Club of Santa Cruz.

A graduate of Le Moyne College in Syracuse, New York, Murphy currently resides in Santa Cruz with his wife KJ, five-year-old son Connor, three-year-old daughter Taylor, and six-year-old terrier mix Boots. In his free time, he enjoys spending time with family and friends, golfing and being outdoors.



Back to Index

COACHING STAFF





RYAN ATKINSON

General Manager

Ryan Atkinson is entering his first season as general manager, spending the past three seasons as assistant general manager and director of team player development.

Atkinson was formally responsible for player education and programming throughout the season. Atkinson served as the team's director of basketball operations for three seasons (2013-16) before becoming assistant general manager.

Atkinson owns eight years of NBA G League experience, including two seasons as the director of basketball operations with the 2013 NBA G League Champion Rio Grande Valley Vipers and one season with the Reno Bighorns as the team's assistant video coordinator/basketball operations.

Originally from Atlanta, Georgia, Atkinson received a master's degree in sports management from the University of San Francisco and a bachelor's degree in sports management from Missouri Western State University. Atkinson began his career with the Golden State Warriors, Oakland Athletics, and Prestige Sports International sports agency. Atkinson and his wife, Lakisha, welcomed their first child, a daughter named Ryla, in the summer of 2019.



KRIS WEEMS

Head Coach

Kris Weems is entering his third season with the Santa Cruz Warriors, and first as the team's head coach. He is continuing his second stint in the Warriors organization, previously serving as player development coach and scout for the Golden State Warriors for three seasons (2011-14), two of which were postseason appearances (2013 and 2014).

Before joining the Santa Cruz Warriors, Weems spent three years as director of athletics for the Menlo School in Atherton, California from 2014-17. Prior to joining Golden State in 2011, Weems spent seven seasons as the head coach at Menlo(2004-11), leading his teams to seven Central Coast Section postseason appearances, five league championships and three appearances in the Northern California bracket of the CIF State Championships.

Before his coaching career, Weems attended the University of Stanford, where he led the Cardinals to four consecutive NCAA Tournament appearances and a trip to the 1998 Final Four. After earning his degree in sociology, Weems played one season professionally with Hapoel-Tel Aviv in Israel before returning to the Bay Area to work for Stanford's athletic department for six years.

Weems also served as a college basketball analyst with Comcast SportsNet Bay Area (now NBC Sports Bay Area) for two seasons, providing color commentary for Pac-10 and West Coast Conference telecasts.

A Kansas City, Kansas native, Weems and his wife Neda have two daughters, Aaliyah (5) and Kiyana (2).

COACHING STAFF

MICHAEL LEE



SEASON

Assistant Coach

Michael Lee is in his third season as an assistant coach with the Santa Cruz Warriors after spending two seasons as the varsity boys basketball coach at Roosevelt High School in Portland, Oregon.

Prior to joining the organization, Lee served as an assistant men's basketball coach at the University of San Francisco from 2010-13 after an assistant coaching stint at Gardner-Webb University in Boiling Springs, North Carolina. Lee began his coaching career at the University of Kansas, serving as a graduate student manager and director of player development for his alma mater's 2008 NCAA Tournament Championship season.

High school teammates with former Santa Cruz Warriors Head Coach Aaron Miles at Jefferson High School in Northeast Portland, Lee was part of one of the best high school teams in Oregon

history, leading the Democrats to an undefeated record (28-0) and the state championship in his junior season. The pair of Oregon natives went on to play for the Kansas Jayhawks from 2001-05, appearing in back-to-back NCAA Tournament Final Fours in 2002 and 2003.

Before launching his career in coaching and youth leadership, he spent one year with the Harlem Globetrotters as an entertainer/ ambassador, instructing the organization's CHEER for Character program in more than 200 U.S. cities.



ANTHONY VEREEN

Assistant Coach

Anthony Vereen enters his third season on the Santa Cruz Warriors coaching staff, most recently serving as player development coach for the Sea Dubs for the 2018-19 season. A three-year NBA G League veteran, Vereen joined Santa Cruz Warriors staff as a coaching coordinator for the 2017-18 season.

Originally from Hammond, Louisiana, Vereen attended the University of Texas at Arlington where he played basketball for four years leaving as the school's 2nd all-time scorer (1,447 points). In his 2007-08 junior season, Vereen led UT-Arlington to the school's first Southland conference championship with a 21-12 record and the first trip to the NCAA Men's Basketball Tournament in school history.

Vereen, 33, enjoyed a seven-year playing career oversees, spending time in Spain, Finland and CHina, as well as one season with the 2011-12 Texas Legends. Vereen played 74 games for the Santa Cruz Warriors from 2014-16, capturing his first league title as a member of the 2014-15 Santa Cruz Warriors championship team.



JAMES ANDRISEVIC

Assistant Coach

James Andrisevic is making his second stint with the Santa Cruz Warriors organization after most recently spending the 2018-19 NBA G League season as an assistant coach with the Northern Arizona Suns.

During the 2017-18 season, Andrisevic served as head coach of the Hiroshima Dragonflies in Japan, one of the nation's premier teams of the former National Basketball League and the current B. League. During his time coaching the 33-27 Dragonflies in the B2 division, he coached former Santa Cruz Warriors forward Terrence Drisdom.

Andrisevic, 37, rejoins the Santa Cruz Warriors after spending three seasons as an associate head coach (2015-16) and assistant coach (2013-15) for current Los Angeles Clippers assistant coach Casey Hill. During his inaugural 2013-14 season in Surf City, Andrisevic helped lead the team to the 2014 NBA G League Finals and assisted three Sea Dubs to a league-high eight GATORADE Call-Ups to the NBA. During the 2014-15 NBA G League season, Andrisevic helped Santa Cruz to the 2015 NBA G League Championship, a franchise-record 35 wins and six GATORADE Call-Ups to the NBA.

A Kansas City, Missouri native, Andrisevic originally joined Santa Cruz after serving as head coach of BC Prievidza in Slovakia. Previously, he was the head coach of Asker BC in Norway's top basketball league during the 2011-12 season, leading the youngest team in the history of the league to a championship berth with a 15-6 record.

While studying to complete his M.B.A. at Drake University in Des Moines, Iowa, Andrisevic worked as the men's basketball team coordinator from 2009-11. He played professionally in Germany, Denmark and England after a three-year collegiate career at Arizona State University, where he was teammates with former Golden State Warriors forward lke Diogu.

santacruzbaskteball.com

Back to Index

BASKETBALL OPERATIONS



ADAM HELMER

Basketball Operations Manager

Adam Helmer is in his second season with the Warriors organization, arriving to Santa Cruz in 2018 after serving as graduate assistant for the San Diego State University men's basketball program. Helmer was responsible for opponent scouting, basketball analytics, video production, and on court player development for SDSU. While working with the Aztecs, Helmer earned his Masters of Business Administration.

Prior to his time with the Aztecs, Helmer gained professional sports experience as a communications intern for the WNBA's Los Angeles Sparks. Helmer, 28, is a San Jose native and earned his high school diploma from Archbishop Mitty.



LONG LAM

Head Athletic Trainer

Long Lam is entering his fourth season as Head Athletic Trainer for the Santa Cruz Warriors, where he is responsible for day-to-day player treatments and rehabilitation. Lam has athletic training experience across all areas of sports-professional, collegiate and high school. Prior to joining the Warriors staff, Lam worked with the Rio Grande Valley Vipers 2013-16. He also worked as the head athletic trainer for the Rio Grande Valley FC Toros, a professional soccer team in the USL.

Before entering the work field, Lam completed an Athletic Training Internship with the Houston Rockets, where he provided treatment and inventory management for the team's training staff. Lam served as an Athletic Training Graduate Assistant at the University of Houston for two seasons. In Houston, he also worked the 2011 NCAA Slam Dunk and 3-Point Contests, and the 2011 Senior Olympics for Memorial Hermann. During his undergraduate years at the University of Texas-Arlington (2005-10), Lam served as a student trainer for the school's men's basketball, baseball and women's softball teams. Lam also earned his Master's of Education in Sport and Fitness Administration from the University of Houston in 2011.

ISAIAH COVINGTON



Isaiah Covington is in his second season as Head Performance Coach for the Santa Cruz Warriors. In this position, he is responsible for the strength & training regimen, nutrition and recovery facets for the 2019-20 team roster. Covington joined the Warriors after spending the 2017-18 NBA season with the Indiana Pacers, helping Coach Nate McMillan's training staff on strength training and sport science for the 2017-18 playoff team that took the Conference Champion Cleveland Cavaliers to seven games.

Covington, 25, also has experience as a graduate assistant/sports performance coach at Long Island University-Brooklyn, focusing primarily on the school's men's lacrosse and women's field hockey teams while contributing to the men's basketball team's training efforts. A Philadelphia native, Covington received his bachelor's degree in movement science with a minor in coaching management at Delaware State University, as well as a graduate degree at LIU-Brooklyn in exercise science with a concentration in strength & conditioning and nutrition.



santacruzbaskteball.com

Back to Index

SEASON SCHEDULE

SCW/KPA HISTORY

FRANCHISE HISTORY

COMMUNITY

NBA G LEAGUE TEAMS

BASKETBALL OPERATIONS

MIKE NEWTON



Basketball Operations Associate & Player Development

Mike Newton is entering his first season in Santa Cruz, coming to the Warriors after gaining NBA G League experience as a basketball operations intern with the Wisconsin Herd during the 2017-18 and 2018-19 seasons. Newton most recently served as a basketball operations associate for the 2018 and 2019 NBA Summer League, where he day to day operations.

Newton, 26, attended Urbana University in Urbana, Ohio graduating with a degree in business management and a minor in marketing while playing for the men's basketball team starting in 66 out of his 74 games and was a three-year captain. During the 2019-20 season, Newton will assist Manager of Basketball Operations Adam Helmer's day-to-day operations and off-court player development.

MAC OSBORNE

Basketball Operations Associate

Mac Osborne is entering his first season in Santa Cruz after spending time as the Junior Varsity Head Coach and Varsity Assistant Coach at Menlo School in Atherton. Osborne coached the AAU boys' basketball teams Peninsula Magic and Crush during the 2015-18 seasons. During the 2019-20 season, Osborne will be assisting Manager of Basketball Operations Adam Helmer day to day operations.

Obsorne, 26, attended Southern Methodist University from 2011-15, where he played on the men's basketball practice squad and earned a Bachelor of Science in Applied Physiology and Sport Management. Osborne is from Woodside, California and attended Menlo School where he was coached by Santa Cruz Warriors Head Coach Kris Weems.



MICHAEL SALAME

Basketball Operations Associate

Michael Salame is entering his first season in Santa Cruz, most recently spending time assisting with the execution of youth basketball clinics with Jr. NBA China and India during the 2018-19 season. Before joining the NBA, Salame worked as a basketball analytics data journalist for Sport Radar, with his main role of scouting NCAA talent through data analytics.

During the 2019-20 season, Salame will support Manager of Basketball Operations Adam Helmer day to day operations and basketball analytics. Salame, 25, earned the First Generation Scholarship at the University of Colorado Boulder, where he graduated with a bachelor of business administration, operations and information management with a minor in leadership. Salame was the men's basketball video intern during the 2016-17 season for University Colorado Boulder.



NICKOLAS COYLE

Assistant Athletic Trainer

Nickolas Coyle is entering his first season in Santa Cruz, having spent the 2018-19 NCAA season as the assistant athletic trainer at Tusculum University in Greeneville, Tennessee. Coyle's focus was day to day support and gameday support with the football and women's lacrosse team, as well as provided training needs for cheer-leading teams. During the 2019-20 season, Coyle will support Santa Cruz Warriors Head Athletic Trainer Long Lam in providing the players with care including injury prevention, treatment and rehab of sports injuries.

Coyle, 25, has previous experience with NFL's Atlanta Falcons training staff as a seasonal athletic trainer in 2017, as well as a student internship in athletic training with the Iowa Wolves (then the Iowa Energy) during the 2011-12 and 2012-13 seasons. Coyle completed his Bachelor of Arts degree in athletic training at Graceland University in Lamoni, Iowa in 2016, and a Master of Science in physical education with emphasis in exercise science at the University of North Georgia in 2018.

FRONT OFFICE STAFF



Director, Marketing

JOE CARROLL Manager, Partnership Development



CATAP Marketing Coordinator

MICHAEL DUQUETTE **Facilities Coordinator**





Account Service Executive



Ticket Sales Representative



DEB GOZZO

Business Manager







JOBE Account Executive, Group Sales



Corporate Partnerships Manager



2019-20 SCW ROSTER

SEASON

SCW/KPA HISTORY

BASKETBALL OPERATIONS & FRONT OFFICE

MELISSA MARZAN Senior Graphic Designer



Director, Operations



Community Relations

santacruzbaskteball.com

Back to Index

2019-20 Media Guide



2019-20 ROSTER ALPHABETICAL

#	NAME	POS	DOB	HT	WT	FROM	ACQUIRED
36	Vander Blue	G	7-17-1992	6-4	196	Marquette / USA	Draft
12	Ky Bowman	G	6-16-1997	6-1	188	Boston College / USA	Two-Way
19	Jared Cunningham	G	5-22-1991	6-5	187	Oregon State / USA	Affiliate
21	Deyonta Davis	С	12-2-1996	6-11	260	Michigan State / USA	Returning
33	Andrew Harrison	G	10-28-1994	6-6	213	Kentucky / USA	Affiliate
93	DJ Johnson	F	10-8-1993	6-9	237	Kansas State / USA	Tryout
1	Damion Lee	G	10-21-1992	6-6	210	Louisville/ USA	Two-Way
15	Devyn Marble	G	9-21-1992	6-6	200	Iowa / USA	Affiliate
20	Jeremy Pargo	G	3-17-1986	6-2	218	Gonzaga / USA	Returning
31	Isaiah Reese	G	12-13-1996	6-5	185	Canisius / USA	Trade
95	Juan Toscano-Anderson	F	4-10-1993	6-6	215	Marquette / USA	Returning
40	Kevin Young	F	6-24-1990	6-8	200	Kansas / USA	Returning

COACHING STAFF

HEAD COACH: Kris Weems (Stanford)

ASSISTANT COACHES: Mike Lee (Kansas), James Andrisevic (Drake), Anthony Vereen (Texas- Arlington)

GSW PLAYER DEVELOPMENT COACH: Seth Cooper (Edgewood)

HEAD ATHLETIC TRAINER: Long Lam (Texas-Arlington)

HEAD PERFORMANCE COACH: Isaiah Covington (Long Island)

NUMERICAL

1	Damion Lee	31	Isaiah Reese
12	Ky Bowman	33	Andrew Harrison
15	Devyn Marble	36	Vander Blue
19	Jared Cunningham	40	Kevin Young
20	Jeremy Pargo	93	DJ Johnson
21	Deyonta Davis	95	Juan Toscano-Anderson

PRONUNCIATION GUIDE

Deyonta Davis - Dee-on-Tay

Devyn Marble- Devin

James Andrisevic - Andres-evic

SCHEDULE

SCW/KPA HISTORY

2019-20 Media Guide

2019-20 SCW ROSTER



AVERAGES



HEIGHT: 6-4 WEIGHT: 200 BIRTHDATE: JULY17, 1992 BIRTHPLACE: MADISON, WI COLLEGE: MARQUETTE (11-13) HIGHSCHOOL: JAMES MADISON (WI) G LEAGUEVEXPERIENCE: 6 YEARS NBA EXPERIENCE: 3 YEARS HOW ACQUIRED: 2019 NBA G LEAGUE DRAFT

	A CAREER VERAGES	R
21.0	4.7	3.6
PTS	REB	AST
NE	BA TOTALS	5
10	30	12
GAMES	PTS	AST

<u>Personal</u>

 \cdot Son of Rita Blue

• Member of USA Basketball U18 National Team that won 2010 FIBA Americas U18 Gold Medal

C $(A A' A')$

VANDER BLUE Guard | 6'4 | 200 lbs

NBA RECORD

AVERAGE														JL3									
Season	Tean	n (GP (GS MIN	FGM	FGA	FG%	3PM	3PA	3P%	FTM	FTA	FT%	OFF	DEF	TRB	AST	STL	BLK	PTS	PPG	RPG	APG
2013-14	BOS		3	0 15	2	4	0.5	0	1	0	1	5	0.2	0	3	3	1	0	0	5	1.7	1	0.3
2014-15	LAL		2	1 74	9	30	0.3	2	10	0.2	2	5	0.4	2	7	9	8	3	0	22	11.0	4.5	4
2017-18	LAL		5	0 45	1	5	0.2	0	2	0	1	2	0.5	0	1	1	3	1	0	3	0.6	0.2	0.6
CAREER		I	10	1 133	12	39	0.31	2	13	0.15	4	12	0.33	2	11	13	12	4	0	30	3.0	1.3	1.2
G LE/	AGI	JE I	REC	ORD																	A	VERAC	SES
Season	Team	GP	GS	MIN	FGM	FGA	FG%	3PM	3PA	3P%	FTM	FTA	FT%	OFF	DEF	TRB	AST	STL	BLK	PTS	PPG	RPG	APG
2013-14 *	DEL	16	13	537	91	232	0.39	25	69	0.36	90	120	0.75	11	74	85	62	22	2	297	18.6	5.3	3.9
2013-14 *	IDA	10	1	233	49	125	0.39	9	36	0.25	37	45	0.82	10	22	32	12	14	2	144	14.4	3.2	1.2
2013-14 *	MNE	1	0	25	5	12	0.42	1	2	0.5	2	4	0.5	1		2	4	0	0	13	13	2	4
2014-15	SBL	49	47	1825	418	883	0.47	74	178	0.42	232	319	0.73	53	213	266	262	93	7	1142	23.3	5.4	5.3
2015-16	SBL	48	48	1836	412	937	0.44	89	270	0.33	349	431	0.81	49	191	240	163	85	2	1262	26.3	5	3.4
2016-17	SBL	47	46	1638	359	826	0.43	85	242	0.35	363	450	0.81	43	197	240	141	76	3	1166	24.8	5.1	3
2017-18	SBL	15	13	521	96	246	0.39	32	97	0.33	61	74	0.82	7	46	53	79	22	1	285	19	3.5	5.3
2018-19	WIS	22	10	630	66	194	0.34	14	69	0.20	47	64	0.73	19	73	92	63	27	1	193	8.8	4.2	2.9
2018-19	TEX	17	4	449	79	189	0.42	17	53	0.32	47	60	0.78	8	49	57	31	20	2	222	13.1	3.3	1.8
'CAREER		225	182	7695	1575	3644	0.43	346	1016	0.34	1228	1567	0.78	201	866	1067	817	359	20	4724	21	4.7	3.6
	NR	Δ		TES																			

- NBA NOTES

• Has appeared in ten career NBA games (one start) with the Boston Celtics and Los Angeles Lakers, holding career averages of 3.0 points, 1.3 rebounds and 1.2 assists in 13.3 minutes per game.

- Signed by the Los Angeles Lakers to a 10-day contract on April 13, 2015. Later signed a two-way contract with the Lakers prior to the 2017-18 season before being placed on waiver on January 12, 2018.
- Signed by the Washington Wizards on September 26, 2014 before being released on October 5, 2014.
- Signed by the Boston Celtics to a 10-day contract on January 22, 2014.
- Signed by the Philadelphia 76ers as an undrafted free agent on September 24, 2013 and waived on October 25, 2013.

G LEAGUE NOTES

- Owns career averaged of 21.0 points, 4.7 rebounds, 3.6 assists and 1.60 steals in 34.2 minutes over 225 games (182 starts).
- Ranks third on the NBA G League's all time list for points (4,758), fourth in field goals made (1,586) and fourth in free throws made (1,236).
- Played 39 games in 2018-19 season for the Wisconsin Herd (22 games) and the Texas Legends (17 games), totalling 10.6 points, 3.8 rebounds, 2.4 assists and 1.21 steals in 27.7 minutes.
- Previously played four consecutive seasons with the South Bay Lakers from 2014-18, where he averaged 18.5 points, 3.8 rebounds and 3.1 assists in 208 games (204 starts)/
- Earned the 2016-17 NBA G League Most Valuable Player Award after averaging 24.8 points, 5.1 rebounds and 3.0 assists in 34.8 minutes over 47 games (46 starts).
- · A two-time NBA G League First Team Selection (2016-17) and three-time All-Star (2015-17).
- Played in 27 games (14 starts) for three teams (Delaware, Idaho, Maine) during th 2013-14 season, averaging 16.8 points, 4.4 rebounds, 2.9 assists and 1.33 steals in 29.4 minutes.

INTERNATIONAL NOTES

- Played 10 games for Fiat Torino in the Italian League in 2017-18, averaging 5.4 points, 1.6 rebounds and 1.5 assists in 21.7 minutes.
- Plated seven games for Maccabi Rishon Lezion in the Israeli League in 2013-14, averaging 11.4 points, 3.0 rebounds, 2.7 assists and 1.57 steals in 25.0 minutes.

- COLLEGE NOTES

- Appeared in 106 games (80 starts), averaging 9.3 points, 3.5 rebounds, 2.0 assists and 1.01 steals in 25.7 minutes at Marquette University.
- Registered 47 double-digit scoring nights, including eight games with over 20 points
- Started all 34 games in his 2012-13 junior season, averaging 14.8 points, 3.2 rebounds, 1.8 assists and 1.03 steals in 25.8 minutes.
- Ranked fifth in the Big East in field goal percentage (.454), 10th in points (502) and 10th in field goals (183).
- Averaged 8.4 points, 4.5 rebounds, 2.6 assists and 1.11 steals in 25.8 minutes over 35 games (34 starts) in his 2011-12 sophomore season.
- As a freshman at Marquette in 2010-11, appeared in 37 games (12 starts) and averaged 5.0 points, 2.8 rebounds and 1.6 assists.
- Named the Big East Rookie of the Week on December 13, 2010 after averaging 14.0 points, 4.0 rebounds and 2.0 steals in two games, shooting 64.7 percent from the floor and 83.3 percent from the free throw line.

SEASON

SCW/KPA HISTORY





COLLEGE RECORD

#12

COLL	COLLEGE RECORD															A	AVERAGES					
Season	School	GP	GS	MIN	FGM	FGA	FG%	3PA	3P%	FTM	FTA	FT%	OFF	DEF	TRB	AST	STL	BLK	PTS	PPG	RPG	APG
2016-17	Boston College	32	129	922	325	325	0.49	138	0.45	74	104	0.71	25	130	155	92	37	4	456	14.2	4.8	2.9
2017-18	Boston College	35	34	1337	521	521	0.42	221	0.36	96	119	0.81	29	210	239	165	51	12	616	17.6	6.8	4.7
2018-19	Boston College	31	30	1220	485	485	0.40	211	0.37	118	155	0.76	26	207	233	125	43	18	589	19	7.5	4.0
CAREER	NCAA DI	98	93	347	1331	1331	0.43	570	0.39	288	378	0.76	80	547	627	382	131	34	1661	16.9	6.4	4.0

NBA NOTES

- Appeared in seven games with the Golden State Warriors in the 2019 Summer League in Sacramento and Las Vegas, averaging 3.2 points, 1.7 rebounds and 1.8 assists in 16.1 minutes.
- Played in four preseason games with the Golden State Warriors averaging 2.2 points, 1.2 rebounds and 1.2 assists in 8.5 minutes.
- Scored first NBA points on October 27, 2019 vs. OKC, scoring five points (2-8 FG) in 12 minutes.
- Played season-high (as of Nov. 6) of 19 points, eight assists and 37:15 minutes on Nov. 4 against Portland.
 - Signed to two-way contract on July 31, 2019 after not being selected by in the 2019 NBA Draft.

COLLEGE NOTES

- Appeared in 98 career games at Boston College, averaging 16.9 points, 6.4 rebounds, 3.9 assists and 1.3 steals in 35.5 minutes.
- Led NCAA Division I in minutes played (39.3 mpg) as a junior after finishing fourth as a sophomore.
- 2018-19 All-ACC Second Team selection, after averaging career-high 19.0 points and 7.5 rebounds to go with 4.0 assists and 1.39 steals in 39.3 minutes per game.
- 2.55 made three-pointers per game average in his 2018-19 junior season marked a career-high and ranked fifth in the ACC
- Two-time All-USBWA District 1 selection.
- Named to All-ACC Third Team by the media and ACC All-Tournament Second Team in 2017-18.



HEIGHT: 6-1 WEIGHT: 188 BIRTHDATE: JUNE 16, 1997 BIRTHPLACE: HAVELOCK, NORTH CAROLINA **COLLEGE:** BOSTON COLLEGE (17-19) HIGH SCHOOL: HAVELOCK (NC) NBA EXPERIENCE: ROOKIE **DRAFTED BY: UNDRAFTED** ACQUIRED: SIGNED AS A FREE AGENT ON JULY 31, 2019 TO A TWO-WAY CONTRACT

COLLEGE CAREER AVERAGES

16.9	6.4	4.0	.39 256%
PTS	REB	AST	3FG%

Personal

- Originally committed to North Carolina to play football as a wide receiver. Was offered a football scholarship by Alabama. • His cousin Bruce Carter is an
- NFL linebacker who starred at North Carolina.

• Fan of the NFL's Cincinnati Bengals because of childhood idol Corey Dillon.

SCW/KPA HISTORY

BASKETBALL OPERATIONS & FRONT OFFICE

2019-20 SCW ROSTER

2018-19 SEASON

REVIEW





HEIGHT: 6-5 **WEIGHT: 204** BIRTHDATE: MAY 22, 1991 BIRTHPLACE: OAKLAND, CA COLLEGE: OREGON STATE ('10-'12) HIGH SCHOOL: SAN LEANDRO (CA) NBA EXPERIENCE: 4YEARS DRAFTED: 24TH OVERALL IN 2012 BY **CLEVELAND CAVALIERS ACQUIRED: AFFILIATE**

	IBA CARE	
2.3	0.5	.35
PTS	AST	FG%

G LEAGUE CAREER AVERAGES

17.2	3.7	.39
PTS	AST	FG%

Personal

• Son of Jeffrey and Lucille

- Cunningham.
- Has one sister, Jade.
- Majored in New Media

Communications. Played club basketball with

Oakland Soldiers, Bay Area

Hoosiers and EBO.

JARED CUNNINGHAM Guard | 6'5 | 204 lbs #19

NBA R	ECORD																				AV	AVERAGES	
Season	Team	GP	GS	MIN	FGM	FGA	FG%	3PM	3PA	3P%	FTM	FTA	FT%	OFF	DEF	TRB	AST	STL	BLK	PTS	PPG	RPG	APG
2012-13	DAL	8	0	26	6	14	0.43	2	3	0.67	2	2	1	1	2	3	1	1	0	16	2	0.4	0.1
2013-14 *	SAC	8	0	58	5	19	0.26	1	6	0.17	13	14	0.93	1	4	5	5	3	0	24	3	0.6	0.6
2013-14 °	ATL	5	0	22	1	2	0.5	0	1	0	0	2	0	0	1	1	3	0	0	2	0.4	0.2	0.6
2014-15	LAC	19	0	89	12	33	0.36	4	13	0.31	7	13	0.54	1	8	9	10	3	0	35	1.8	0.5	0.5
2015-16*	CLE	40	3	355	32	91	0.35	10	32	0.31	30	48	0.62	3	26	29	19	12	2	104	2.6	0.7	0.5
2015-16 *	MIL	4	0	55	4	14	0.29	2	7	0.29	6	7	0.86	0	9	9	1	2	0	16	4	2.2	0.2
CAREER		84	3	605	60	173	0.35	19	62	0.31	58	86	0.67	6	50	56	39	21	2	197	2.3	0.6	0.5

NRA GI FAGUE DECODO

Se 2

NDA G	LEAGU		CO																		AV	ERAGE	:S
Season	Team	GP	GS	MIN	FGM	FGA	FG%	3PM	3PA	3P%	FTM	FTA	FT%	OFF	DEF	TRB	AST	STL	BLK	PTS	PPG	RPG	APG
2012-13	TEX	15	13	518	68	203	0.33	19	74	0.26	75	104	0.72	10	34	44	45	18	2	230	15.3	2.9	3
2013-14	BAK	22	19	685	106	269	0.39	34	103	0.33	118	147	0.80	22	54	76	109	29	3	364	16.5	3.4	4.9
2014-15 °	DEL	18	16	645	94	229	0.41	32	97	0.33	94	116	O.81	18	36	54	55	26	5	314	17.4	3.0	3.1
2014-15 *	IDA	11	6	348	61	139	0.44	19	61	0.31	87	112	0.78	11	25	36	35	8	4	228	20.7	3.3	3.2
2015-16	IDA	3	3	96	12	43	0.28	7	19	0.37	21	25	0.84	0	10	10	14	2	0	52	17.3	3.3	4.7
CAREER		69	57	2292	341	883	0.39	111	354	0.31	395	504	0.78	61	159	220	258	83	14	1188	17.2	2.3	3.7

NBA NOTES

- Owns career averages of 2.3 points and 7.2 minutes in 84 games (three starts) with the Mavericks, the Atlanta Hawks, Sacramento Kings, Los Angeles Clippers, Cleveland Cavaliers and Milwaukee Bucks.
- Selected 24th overall by Cleveland Cavaliers in the 2012 NBA Draft, with his draft rights acquired by the Dallas Mavericks, along with the draft rights to Jae Crowder and the draft rights to Bernard James, in exchange for Kelenna Azubuike and the draft rights to Tyler Zeller.
- Traded to the Atlanta Hawks in the 2013 NBA draft, with the draft rights to Mike Muscala, the draft rights to Lucas Nogueira and cash, with Dallas receiving the draft rights to Shane Larkin.
- After appearing in five games, placed on waivers by the Atlanta Hawks on February 22 and signeda 10-day contract with the Sacramento Kings on March 31, 2014, where he was signed for the rest of the season and averaged 3.0 points in eight games.
- On September 18, 2014, signed with the Los Angeles Clippers, averaging 1.8 points in 19 games, then traded to the 76ers later that season and released without playing a game on January 7, 2015.
- Joined the Utah Jazz for 2015 Summer League, averaging 10.0 points in eight games.
- . On September 28, 2015 signed with the Cleveland Cavaliers, where he appeared in 40 games, averaging 2.6 points before being traded to the Orlando Magic on February 18, 2016 and waived without ever playing a game on February 22, 2016.
- On March 16, 2016 signed a 10-day contract with the Milwaukee Bucks, averaging 4.0 points, 2.2 rebounds in four games before being reacquired by the Idaho Stampede.
- Joined the Washington Wizards for 2017 NBA Summer League, scoring 15.2 points and logging 1.7 rebounds over 19.4 minutes in four games (one start).
- Signed by the Golden State Warriors on October 18, 2019 and waived the following day, with his rights acquired by the Santa Cruz Warriors.

NBA G LEAGUE NOTES

- Appeared in 69 games (57 starts) with four NBA G League teams, averaging 17.2 points, 3.7 assists and 1.20 steals in 33.2 minutes.
- Assigned to the Texas Legends two times during the 2012-13 season, averaging 15.3 points in 15 games.
- Assisgned to the Bakersfield Jam as a member of the Atlanta Hawks four times during the 2013-14 season, playing in 22 games (19 starts) and averaging 4.9 assists and 1.32 steals.
- Acquired by Deleware 87ers after being released from 76ers on January 15, 2015, averaging 17.4 points, 3.0 assists, 3.0 rebounds and 1.4 steals in 35.9 minutes over 18 games (16 starts).
- Acquired by the Idaho Stampede from the Deleware 87 ers in a trade on March 9, 2015, averaging 17.3 points, 4.7 assists in 31.9 minutes in 14 games during the 2014-15 and 2015-16 NBA G League seasons.

INTERNATIONAL NOTES

- On August 23, 2016 signed with Jiangsu Monkey Kings of the Chinese Basketball Association during the 2016-17 season, averaging 34.0 points, 2.2 assists and 2.1 steals in 31 games (29 starts).
- Played for the Bayern Munich of the Basketball Bundesliga during 2017-18 season, averaging 12.5 points in 69 games (61 starts) and won the German National Championship after defeating Alba Berlin 3-2 in the finals.
- Played for the Basket Brescia Leonessa of Lega Basket Serie A during 2018-19 season, appearing in 20 games (13 starts) and averaging 14.0 points.

COLLEGE NOTES

- Finished his 3-year Oregon State career 13th all-time in scoring (1,271), second in steals (219), third in free throws made (427) and fifth in free throws attempted (566)
- Holds 11 Oregon State records.
- Had a steal in 28 consecutive games between sophomore and junior seasons, the third longest streak in Oregon State history.
- Led Pac-12 in steals in back-to-back seasons.
- Named to All-Pac-12 First Team (junior season) and All-Pac-12 Second Team (sophomore season).
- Selected to Pac-12 All-Defensive Team two times and Named to Pac-12 All-Tournament Team two consecutive years.
- Named to NABC All-District 20 First Team
- Selected Pac -12 Player of the Week two times.

COMMUNITY

NBA G LEAGUE TEAMS



BASKETBALL OPERATIONS & FRONT OFFICE

2019-20 SCW ROSTER

2018-19 SEASON

REVIEW



Forward | 6'11 | 245 lbs

2019-20 SCW ROSTER



WEIGHT: 245 BIRTHDATE: DECEMBER 2, 1996 BIRTHPLACE: MUSKEGON, MI COLLEGE: MICHIGAN STATE (16) HIGH SCHOOL: MUSKEGON (MI) NBA EXPERIENCE: 3 YEARS DRAFTED: DRAFTED 31 OVERALL BY BOSTON CELTICS IN 2016 ACQUIRED: RETURNING RIGHTS

NBA CAREER AVERAGES

4.2 PTS	3.2 REB	.60 FG%
	A G LEAG ER AVER/	
		= 0

10.1	7.6	.58
PTS	REB	FG%

<u>Personal</u>

Son of Ronda Davis and grandson of Bonnie Davis.
A member of the Muskegon Big Brothers Big Sisters organization as a youth.
Nickname is DD.

DEYONTA DAVIS

NBA RECORD

#2

		κ υ																		AVE	RAG	ES
Season	Team	GP	GS	MIN	FGM	FGA	FG%	3PM	3PA	3 P %	FTM	FTA	FT%	OFF	DEF	TRB	AST	STL	BLK PTS	PPG	RPG	APG
2016-17	MEM	36	0	7	0.67	1.31	0.51	0	0	0	0.28	0.5	0.56	0.56	1.11	1.67	0.06	0.08	0.47 58	1.6	1.7	0.1
2017-18	MEM	62	6	15	2.6	4.27	0.61	0	0	0	0.61	0.92	0.67	1.21	2.82	4.03	0.65	0.24	0.63 360	5.8	4.0	0.6
2018-19	ATL	9	0	13	1.67	2.44	0.68	0	0	0	0.67	1.11	0.6	1.11	2.89	4	0.56	0.33	0.56 36	4	4.0	0.6
CAREER		107	6	12	1.87	3.12	0.60	0	0	0	0.5	0.79	0.63	0.98	2.25	3.23	0.44	0.2	0.57 454	4.2	3.2	0.4
NBA G	S LEAC	GUE I	REC	ORD																AVE	RAGE	s
Season	Team	GP	GS	MIN	FGN	N FGA	A FG%	6 3PN	A 3P/	A 3P	% FT <i>I</i>	M FTA	A FT%	5 OF	F DE	F TR	B AS	r st	L BLK PTS	PPG	RPG	APG

TID/ C			L.C.C																		AVER	AGES	
Season	Team	GP	GS	MIN	FGM	FGA	FG%	ЗРМ	3PA	3 P %	FTM	FTA	FT%	OFF	DEF	TRB	AST	STL	BLK	PTS	PPG	RPG /	APG
2016-17	IWA	11	10	306	55	100	0.55	0	0	0	6	9	0.67	33	62	95	5	10	26	116	10.5	8.6	8.6
2017-18	MHU	2	1	52	15	27	0.56	0	0	0	2	3	0.67	5	7	12	0	6	6	32	16	6.0	6
2018-19	SCW	43	43	1007	199	336	0.59	0	2	0	20	24	0.83	80	240	320	54	39	57	418	9.7	7.4	7.4
CAREER		56	54	1365	269	463	0.58	0	2	0	28	36	0.78	118	309	427	59	55	89	566	10.1	7.6	7.6

NBA NOTES

- Signed a 10-day contract with the Atlanta Hawks at the end of the 2018-19 season.
- Acquired by the Sacramento Kings, along with guard Ben McLemore and a 2021 Memphis second round pick in exchange for guard Garrett
 Temple before being placed on waivers.
- Has two years of NBA experience, playing in 98 games (six starts) for the Memphis Grizzles with averages of 4.3 points on 59.3 percent from the field (185-of-312 FG) along with 3.2 rebounds and 0.57 blocks in 12.0 minutes.
- In 62 games (six starts) for the Grizzles in 2017-18, averaged 5.8 points on 60.8 percent from the field to go along with 4.0 rebounds and 0.63 blocks in 15.2 minutes.
- Logged career-highs of 16 points on 8-of-14 from the field and 11 rebounds in 21 minutes against the Philadelphia 76ers, his only double-double
 of the season.
- Scored in double figures 14 times in 2017-18, his latest being on April 10 against the April 9 against the Minnesota Timberwolves (10 points on fiveof-eight from the field).
- As a rookie in 2016-17, appeared in 36 games with averages of 1.6 points and 1.7 rebounds in 6.6 minutes while shooting 51.1 percent from the field.
 Came off the bench in three games during the 2017 NBA Playoffs against the San Antonio Spurs, averaging 2.3 points and 1.7 rebounds in 3.7
- minutes.
- Drafted by the Boston Celtics in the second round (31st overall) in the 2016 NBA Draft, with his draft rights traded along with the 35th overall selection (Rade Zagorac) to the Grizzlies for a future first round draft pick.

NBA G LEAGUE NOTES

- Appeared in 43 games (43 starts) during 2018-19 season shooting 59.2 percent from the field.
- Appeared in 13 career G League games (11 starts), averaging 11.4 points, 8.2 rebounds and 2.39 blocks in 27.5 minutes during 2017-18 season.
- Has 3 years of NBA G League experience with the lowa Energy (2016-17), Memphis Hustle (2017-18) and Santa Criz Warriors (2018-19).
- Appeared in two games (one start) on a pair of assignments to the Hustle, averaging 16.0 points on 55.6 percent from the field to go along with 6.0 rebounds and 2.50 blocks in 25.8 minutes.
- Scored a career-high 17 points on 8-of 17 from the field to go along with 10 rebounds, three steals and four blocks against the Iowa Wolves on November 17, 2017.
- Appeared in 11 games (10 starts) on four flex assignments to the lowa Energy, averaging 10.5 points, 8.6 rebounds and 2.36 blocks in 27.9 minutes on 55.0 percent from the field and 66.7 percent from the line.
- Scored in double figures eight times, including five double-doubles in 2016-17.
- In his NBA G League debut, tallied 14 points, nine rebounds and four blocks on February 7 against Oklahoma City.
- Set career-high 12 rebounds to go with 16 points against Santa Cruz on March 12, 2017.

COLLEGE NOTES

- Appeared in 35 games (16 starts) for the Spartans, averaging 7.5 points, 5.5 rebounds and 1.83 blocks in 18.6 minutes while shooting 59.8 percent from the field in 2015-16.
- Set a then-Spartans freshman blocks record with 64, the second-most in a single-season in program history after Ken Johnson and since broken by Jaren Jackson Jr. in 2017-18.
- One of three freshman in school history to post a double-double in their collegiate debut after recording 13 points and career-high 11 rebounds to
 go with five blocks against Florida Atlantic on November 13, 2015.
 - Blocked a career-high six shots on January 28, 2016 against Northwestern.
- Started 16 of the Spartans final 17 games in 2016, including double digit rebounding totals on four occasions.

HIGH SCHOOL NOTES

- Led the Big Reds with 18.3 points, 15.2 rebounds and 6.7 blocks on 67 percent shooting from the field en route to a 23-2 record and a spot in the Michigan Class A quarterfinals.
- Ranked second on the state of Michigan's career blocked shots list.
 - Participated in the 2015 McDonald's All-American game, totaling six points and a team-high nine rebounds for the West team.
 - 2015 Associated Press Class A Player of the Year, Hal Schram Michigan Mr. Basketball Award winner and the Gatorade Michigan Player of the Year.
- Led Muskegon to a perfect 28-0 record and the Michigan Class A State Championship as a junion, averaging 15.0 points, 13.6 rebounds and 6.7 blocks as a junior.
- Established a Michigan state high school single-season record with 199 blocks in 2013-14, including 16 swats in two separate games.

2019-20 SCW ROSTER

2018-19 SEASON REVIEW

FRANCHISE HISTORY

COMMUNITY

NBA G LEAGUE TEAMS

SCW/KPA HISTORY

SEASON



ANDREW HARRISON Guard | 6'6 | 215 lbs #19

CORD)																			AVI	ERAGE	S
Team	GP	GS	MIN	FGM	FGA	FG%	3PM	3PA	3P%	FTM	FTA	FT%	OFF	DEF	TRB	AST	STL	BLK	PTS	PPG	RPG	APG
MEM	72	18	1474	117	360	0.32	43	156	0.28	148	194	0.76	23	113	136	198	53	21	425	5.9	1.9	2.7
MEM	56	46	1326	181	429	0.42	47	142	0.33	124	159	0.78	23	108	131	177	39	26	533	9.5	2.3	3.2
CLE	10	0	144	12	39	0.31	3	14	0.21	16	16	1	4	11	15	17	4	2	43	4.3	1.5	1.7
NOP	6	0	37	3	12	0.25	2	10	0.2	1	2	0.5	2	3	5	7	0	0	9	1.5	.8	1.2
MEM	1	0	4.5	1	2	0.5	0	1	0	0	0	0	0	0	0	0	0	0	2	2	0	0
	145	64	2986	314	842	0.37	95	323	0.29	289	371	0.78	52	235	287	399	96	49	1012	7.0	2.0	2.7
	Team MEM MEM CLE NOP	Team GP MEM 72 MEM 56 CLE 10 NOP 6 MEM 1	Team GP GS MEM 72 18 MEM 56 46 CLE 10 0 NOP 6 0 MEM 1 0	Team GP GS MIN MEM 72 18 1474 MEM 56 46 1326 CLE 10 0 144 NOP 6 0 37 MEM 1 0 45	Team GP GS MIN FGM MEM 72 18 1474 17 MEM 56 46 1326 18 CLE 10 0 144 12 NOP 6 0 37 3 MEM 1 0 4.5 1	Team GP GS MIN FGM FGA MEM 72 18 1474 117 360 MEM 56 46 1326 181 429 CLE 10 0 144 12 39 NOP 66 0 37 3 12 MEM 10 0 455 1 26	Team GP GS MIN FGM FGA FG% MEM 72 18 1474 117 360 0.32 MEM 56 46 1326 181 429 0.42 CLE 10 0 144 12 39 0.31 NOP 66 0 37 3 12 0.25 MEM 1 0 45 1 2 0.5	Team GP GS MIN FGM FGA FG% SPM MEM 72 18 1474 117 360 0.32 43 MEM 56 46 1326 181 429 0.42 47 CLE 10 0 144 12 39 0.31 3 NOP 66 0 37 3 12 0.25 2 MEM 1 0 4.55 1 2 0.5 0	Team GP GS MIN FGM FGA FG% 3PM PA MEM 72 18 147 117 360 0.32 43 156 MEM 56 46 1326 181 429 0.42 47 142 CLE 10 0 144 12 39 0.31 3 14 NOP 6 0 37 3 12 0.25 2 10 MEM 1 0 455 1 2 0.5 0 1	Team GP GS MIN FGM FGA FGA 3PM 3PA 3PA MEM 72 18 H74 117 360 3.2 43 56 0.28 MEM 56 46 1326 181 429 0.42 47 142 0.33 CLE 10 0 144 12 39 0.31 3 14 0.21 NOP 6 0 3.7 3 12 0.25 2 10 0.2 MEM 1 0 455 1 2 0.5 0 1 0	Team GP GS MIN FGM FGA FG% 3PM 3PM FTM MEM 72 18 147 117 360 0.32 43 156 0.48 MEM 56 46 1326 181 429 0.42 47 142 0.33 124 CLE 10 0 144 12 39 0.31 3 14 0.21 16 NOP 6 0 37 3 12 0.25 2 10 0.2 1 MEM 10 0 45 1 2 0.5 0 1 0 0	Team GP GS MIN FGM FGA FGA 3PM 3PA 3P% FTM FTA MEM 72 18 1474 117 360 3.2 43 156 0.28 148 197 MEM 56 46 1326 181 429 0.42 47 142 0.33 124 155 CLE 10 0 144 12 39 0.31 3 14 0.21 16 16 NOP 6 0 377 3 12 0.25 2 10 0.2 1 2 MEM 11 0 455 1 2 0.5 0 1 0 0 0	Team GP GS MIN FGM FGA SPM SPM SPM SPM FIM FIA FTM MEM 72 18 1474 117 360 0.32 43 156 0.28 184 194 0.76 MEM 56 46 1326 181 429 0.42 47 142 0.33 124 150 0.78 CLE 10 0 144 12 39 0.31 3 14 0.21 16 16 1 NOP 66 0 377 3 12 0.25 2 10 0.2 1 2 0.5 MEM 11 0 45 12 2 0.5 0 1 0	Team GP GS MIN FGM FGA FG% 3PM 3PM 3PM FIM FTA FT% OFF MEM 72 18 147 117 360 0.32 43 156 0.28 M8 194 0.76 233 MEM 56 46 1326 181 429 0.42 47 142 0.33 124 159 0.78 233 CLE 10 0 144 12 39 0.31 3 14 0.21 16 16 1 4 NOP 6 0 37 3 12 0.25 2 10 0.2 1 2 0.5 1 0	Team GP GS MIN FGM FGA FG% 3PM 3PA 3P% FTM FTA FT% OFF DEF MEM 72 18 1474 117 360 0.32 43 156 0.28 148 194 0.76 2.3 113 MEM 56 46 1326 181 429 0.42 47 142 0.33 124 159 0.78 2.3 103 CLE 10 0 144 12 39 0.31 3 14 0.21 16 1 4 11 NOP 66 0 37 3 12 2.2 10 0.2 1 2 0.5 2 3 14 0.2 1 4 11 4 11 1 1 1 1 2 0.5 2 10 0.2 1 2 0.5 2 1 0 0	Team GP GS MIN FGM FGA FG% SPM SPM SPM FIM FIM	Team GP GS MIN FGM FGA FGA SPA SPA SPA FTM FTA FTM OFF DEF TRB AST MEM 72 18 1474 117 360 0.2 43 156 0.28 148 194 0.76 2.3 13.3 136 198 MEM 56 46 132 18 429 0.4 147 142 0.33 124 159 0.78 2.3 108 131 136 137 CLE 10 0 144 12 39 0.3 3 124 164 1 4 11 15 17 NOP 6 0 37 3 12 2.2 10 0.2 1 2 0.5 2 3 1 1 1 1 1 1 1 3 1 1 1 1 1 1 1	Team GP GS MIN FGM FGA SPM SPM SPM FTM FTA FTM OFF DEF TRB AST STA MEM 72 18 147 117 360 0.32 43 156 0.28 188 194 0.76 0.76 DEF TRB AST STA MEM 72 18 1474 117 360 0.32 43 156 0.28 184 10.7 0.76 2.3 133 136 193 53 MEM 56 46 132 181 429 0.42 142 0.33 124 159 0.78 2.03 108 131 177 39 CLE 10 0 144 12 39 0.3 14 12 16 16 1 1 15 17 41 NOP 6 0 37 3 12 0.5 <	Team GP GS MIN FGM FGA FGM 3PM 3PM FTM FTM FTM FTM FTM DEF DEF TRB AST STL BLK MEM 72 18 174 177 300 0.32 43 150 0.28 184 194 0.76 2.3 113 108 198 5.3 21 MEM 56 46 1326 181 429 0.42 4.7 42 0.33 124 159 0.78 2.3 108 107 39 2.6 CLE 10 0 144 12 39 0.31 3 14 0.21 16 1 4 11 17 30 26 CLE 10 0 14 12 39 0.31 3 14 0.21 16 1 4 11 1 17 4 2 NOP 6	Team GP GS MIN FGM FGA FGM 3PM 3PM FTA FTA CFF DEF TRB AST STL BLL PTI MEM 72 18 1474 117 360 0.32 43 156 0.28 148 076 0.23 13 136 198 2.3 2.3 130 136 130 130 2.3 2.3 130 131 170 39 2.6 5.3 2.1 4.25 3.3 124 150 0.78 0.78 0.8 131 170 39 2.6 5.3 CLE 10 0 144 12 3.3 14 0.2 1.6 1.6 1 4 1 15 17 4 2.4 3.3 NOP 6 0 3.7 3.1 1.2 0.5 1 1.6 1 4 1 1.4 1.4 1.5 1.7 <t< td=""><td>Team GP GS MIN FGM FGA FG% 3PM 3PM FIA FTA OFF DEF TRB AST SIL BLK PTS PFG MEM 72 18 147 117 360 0.32 43 156 0.28 148 167 0.76 2.3 113 136 198 53 2.1 425 5.5 MEM 56 46 132 131 132 130 131 17 39 26 53 92 MEM 50 44 12 39 0.31 3 14 12 150 0.78 2.3 108 131 17 39 26 53 92 43 43 CLE 10 0 44 12 39 0.3 14 0.2 1.6 1 1 4 1 15 17 4 2 4.3 4.3 <</td><td>Team GP GS MIN FGM FGA FG% 3PM 3PA 3PM FTM FTM FTM OFF DEF TRB AST STL BLK PTS PPG PPG MEM 72 18 1474 117 360 0.32 43 156 0.28 148 194 0.76 23 113 136 198 53 21 425 5.9 1.9 MEM 56 46 1326 181 429 0.42 4.7 42 0.33 124 159 0.78 23 108 131 177 39 26 533 9.5 2.3 CLE 10 0 144 12 39 0.31 3 14 0.21 16 1 4 11 15 17 4 2 4.3 4.3 15 NOP 6 0 37 3 12 0.5 1</td></t<>	Team GP GS MIN FGM FGA FG% 3PM 3PM FIA FTA OFF DEF TRB AST SIL BLK PTS PFG MEM 72 18 147 117 360 0.32 43 156 0.28 148 167 0.76 2.3 113 136 198 53 2.1 425 5.5 MEM 56 46 132 131 132 130 131 17 39 26 53 92 MEM 50 44 12 39 0.31 3 14 12 150 0.78 2.3 108 131 17 39 26 53 92 43 43 CLE 10 0 44 12 39 0.3 14 0.2 1.6 1 1 4 1 15 17 4 2 4.3 4.3 <	Team GP GS MIN FGM FGA FG% 3PM 3PA 3PM FTM FTM FTM OFF DEF TRB AST STL BLK PTS PPG PPG MEM 72 18 1474 117 360 0.32 43 156 0.28 148 194 0.76 23 113 136 198 53 21 425 5.9 1.9 MEM 56 46 1326 181 429 0.42 4.7 42 0.33 124 159 0.78 23 108 131 177 39 26 533 9.5 2.3 CLE 10 0 144 12 39 0.31 3 14 0.21 16 1 4 11 15 17 4 2 4.3 4.3 15 NOP 6 0 37 3 12 0.5 1

NBA G LEAGUE RECORD

Season	Team	GP	GS	MIN	FGM	FGA	FG%	3PM	3PA	3P%	FTM	FTA	FT%	OFF	DEF	TRB	AST	STL	BLK	PTS	PPG	RPG	AP
2015-16	TEX	44	46	1622	262	599	0.44	76	208	0.36	249	318	0.78	22	177	199	226	67	24	849	18.5	4.3	4.9

NBA NOTES

.

- Appeared in 145 career games (64 starts), averaging 7.0 points (.373 FG%, .294 3P%, .779 FT%), 2.0 rebounds and 2.8 assists in 20.6 minutes per game over three seasons with the New Orleans Pelicans, Cleveland Cavaliers and Memphis Grizzlies.
- Appeared in six playoff games, averaging 6.5 points (.448 FG%, .385 3P%, .889 FT%), 1.8 rebounds and 2.2 assists in 19.8 minutes per game with the Memphis Grizzlies.
- After being drafted by the Phoenix Suns 44th overall, traded to the Memphis Grizzlies for Jon Leuer.
- Appered in 129 games for Memphis, averaging 7.4 points, 2.9 assists and 2.0 rebounds over 21.7 minutes over three seasons (2016-18) before being released on November 1, one game into the 2018-19 NBA season.
- Logged a career-high 28 points on February 14, 2018 against the Oklahoma City Thunder, shooting 10-of-16 from the field (62.5%) and 5-of-5 from three in 33 minutes during the Grizzlies 121-114 defeat at the FedEx Forum.
- Signed a two-way contract with the Cleveland Cavailers on November 9, 2018 and was waived by the Cavaliers on December 2, 2018.
- Appeared in ten games for the Cavaliers, averaging 4.3 points, 1.7 assists and 1.5 rebounds over 14.4 minutes.
 - Signed a two-way contract with New Orleans Pelicans on December 5, 2018 and was waived by the Pelicans January 8, 2019.
- Appeared in six games for the Pelicans, logging nine points, seven assists and five rebounds in 38 minutes.

NBA G LEAGUE NOTES

- Appeared in 46 games (45 starts) with the lowa Energy, averaging 18.5 points (.437 FG%, .365 3P%, .783 FT%), 4.3 rebounds, 4.9 assists and 1.5 steals in 18.5 minutes per game during 2015-16 season.
- Scored in double figures 41 times, including 17 with 20 plus points, 6 with 30 plus points.
- Career-high 36 points on February 16, 2016 vs Canton Charge.

COLLEGE NOTES

- Appeared in 79 games (78 starts) over two seasons at the University of Kentucky, averaging 10.1 points (.372 FG%, .367 3P%, .777 FT%), 2.7 rebounds and 3.8 assists in 28.6 minutes per game.
- Appeared in the NCAA Men's Final Four in both of his collegiate seasons, advancing to the NCAA Men's National Championship Game as a freshman
- Led the team in free throws made (126) and attempted (159) his sophomore season (2014-15).
- Registered 298 assists over the span of his two collegiate seasons, marking the most assists through two seasons at Kentucky all-time

VARRIORS
HEIGHT: 6-6

WEIGHT: 215 BIRTHDATE: OCTOBER 28, 1994 BIRTHPLACE: SAN ANTONIO, TX. COLLEGE: KENTUCKY ('15-'16) HIGH SCHOOL: TRAVIS (TX) NBA EXPERIENCE: 3 YEARS

DRAFTED: 44TH OVERALL BY PHOE-NIX SUNS IN THE 2015 NBA DRAFT ACQUIRED: AFFILIATE FROM GSW TRAINING CAMP,

NBA CAREER
AVERAGES

7.0	2.0	2.7
PTS	REB	AST
	AGUE CA IGHLIGH	
18.5	4.3	4.9
PTS	REB	AST

<u>Personal</u>

· Hometown is San Antonio, TX. • Son of Aaron and Marian Harrison.

 Played at Kentucky with twin brother Aaron Harrison.

 Averaged 15.8 points, 7.0 rebounds, and 7.0 assists as a senior for Travis High School, where he led the Tigers to the 2013 State title.

• Appeared in the 2013 McDonald's High School All-Maerican and Jordan Brand Classic games.

AVERAGES

2019-20 SCW ROSTER

COMMUNITY

NBA G LEAGUE TEAMS



SCHEDUL SEASON

SCW/KPA HISTORY

2019-20 SCW ROSTER

DJ JOHNSON

Forward | 6'8 | 240 lbs

INTERNATIONAL RECORD

#21

Season	Team	GP	GS	MIN	FGM	FGA	FG%	3PM	3PA	3P%	FTM	FTA	FT%	OFF	DEF	TRB	AST	STL	BLK	PTS	F	PG	RPG	AP
2017-18	GS Lavrio	17	2	224	44	73	0.6	0	0	0	16	28	0.57	21	35	56	4	2	6	104		6.1	3.3	0.
2018-19 Uls	an Mobis Phoebus	18	9	127	34	55	0.62	0	0	0	7	14	0.5	21	36	57	3	5	5	75		4.2	3.2	0.

COLLEGE RECORD

COL	LEGE RE	COI	RD																		AVER	AGE	5
Season	School	GP	GS	MIN	FGM	FGA	FG%	3PM	3PA	3P%	FTM	FTA	FT%	OFF	DEF	TRB	AST	STL	BLK	PTS	PPwG	RPG	APG
2012-13	Kansas State	30	0	279	28	50	0.56	0	0	0	12	22	0.54	42	33	75	3	10	11	68	2.3	2.5	0.1
2013-14	Kansas State	33	5	459	45	88	0.511	0	0	0	24	47	0.51	52	65	117	3	10	18	114	3.4	3.5	0.1
2015-16	Kansas State	32	12	651	107	176	0.61	0	0	0	82	122	0.67	84	82	166	9	23	29	296	9.2	5.2	0.3
2016-17	Kansas State	34	33	883	147	236	0.62	0	0	0	91	130	0.7	74	119	193	15	24	52	385	11.3	5.7	0.4
CAREER	NCAA DI	129	50	2272	327	550	0.59	0	0	0	209	321	0.65	252	299	551	30	67	110	863	6.7	4.3	0.2

INTERNATIONAL NOTES

- Played 18 games (9 starts) for Ulsan Mobis Phoebus in South Korea, logging 4.2 points on 61.8 percent shooting from the field, along with 3.2 rebounds in 7.1 minutes per game.
- Joined Lavrio in the Greek Basketball League for the 2017-18 season, appearing in 17 games (2 starts) and averaging 6.1 points (.603 FG) and 3.3 rebounds in 13.2 minutes,

COLLEGE NOTES

- Owns career averages of 6.7 points, 4.3 rebounds, 0.85 blocks and 59.5 percent shooting from the field in 17.6 minutes over 129 games (50 starts) at Kansas State University.
- Only the fourth Kansas State player to shoot 60 percent or better in a single season, joining Tony Kitt, Marcus McCollough and Steve Soldner.
- Averaged a career-high 11.3 points, 5.7 rebounds and 1.53 blocks and 62.3 shooting from the field in 26.0 minutes in his 2016-17 senior season.
- Selected to the 2017 All-Big 12 Honorable Mention, and the 2017 Academic All-Big 12 Second Team.
- After a 2014-15 redshirt season due to a broken foot, averaged 9.2 points and 5.2 rebounds and 60.8 percent from the field in 20.3 minutes over 32 games (12 starts).
- Ranked first on the team in field goal percentage, offensive rebounds (84), and blocked shots (0.9 blocks per game) and second in reboundding . averaae
- Averaged 3.5 points, 3.5 rebounds and 0.5 bloicks in 13.9 minutes as a sophomore in 33 games, ranking second on the team with a .511 field goal . percentage
- Averaged 2.3 points, 2.5 rebounds and 9.3 minutes in 30 games as a frehman.
- Became the first player to commit to Kansas State Head Coach Bruce Weber.

HIGH SCHOOL NOTES

- Three-year starter and letterman at Parkway North High School in St. Louis. .
- Averaged 16.3 points, 11.9 rebounds, 5.0 blocks, 1.6 steals and 1.2 assists in 28 games as a senior in 2011-12, shooting 64.6 percent from the field (190-of-294 FG). Led the team in scoring, rebounding, field goal percentage and blocks.
- Earned second team All-Class 5 honors, first team All-Suburban South Conference and co-Defensive Player of the Year as a senior.
- Played tight end and defensive end in high school, amassing 45 tackles and four sacks and named all-conference as a senior.



HEIGHT: 6-8 **WEIGHT: 240** BIRTHDATE: OCTOBER 8, 1993 BIRTHPLACE: ST. LOUIS, MO COLLEGE: KANSAS STATE ('13-'17) HIGH SCHOOL: PARKWAY NORTH (MO) **DRAFTED: UNDRAFTED** ACQUIRED: LOCAL TRYOUT

COLLEGE CAREER AVERAGES

6.7 PTS	4.3 REB	.59 FG%
	RNATION	
4.2	2 2	40

4.2	3.2	.62
PTS	REB	FG%

Personal

• Son of Darrell Johnson Sr. and Danielle Little.

 Has three older sisters Denetra, Denisha and Denae and younger brother Johnathan. · Earned a bachelor's degree in social science and is working towards a Master's degree in community planning and design.

• Member of Urban Outreach Inc. a Houston based non-profit supporting families and schools in the intercities

FRANCHISE HISTORY

COMMUNITY

2019-20 SCW ROSTER



DAMION LEE

Guard | 6'6 | 210 lbs

NBA RECORD

#1

																				~	LIVAG	200
Season Team	GP	GS	MIN	FGM	FGA	FG%	3PM	3PA	3P%	FTM	FTA	FT%	OFF	DEF	TRB	AST	STL	BLK	PTS	PPG	RPG	AP
2017-18 ATL	15	11	404	62	152	0.41	15	60	0.25	22	29	0.76	11	60	71	29	19	1	161	10.7	4.7	1.9
2018-19 GSW	32	0	375	56	127	0.44	27	68	0.40	19	22	0.86	8	56	64	13	13	0	158	4.9	2.0	0
CAREER	47	11	779	118	279	0.42	42	128	0.32	41	51	0.80	19	116	135	42	32	1	319	7.8	3.3	1

G LEAGUE RECORD

DEN STA

HEIGHT: 6-6

WEIGHT: 210

(12-15)

BIRTHDATE: OCTOBER 21, 1992

BIRTHPLACE: BALTIMORE, MD

NBA EXPERIENCE: 2 YEARS

DRAFTED BY: UNDRAFTED

AUGUST 24, 2017.

7.8

PTS

17.6

PTS

Personal

Stephen Curry.

June 2015.

22, 2018.

COLLEGE: LOUISVILLE (16'), DREXEL

HIGHSCHOOL: ST. THOMAS MORE (CT)

HOW ACQUIRED: THREE-TEAM TRADE WITH MAINE & AGUA CALIENTE ON

NBA CAREER

AVERAGES

G LEAGUE CAREER

AVERAGES

1.1

AST

2.6

AST

.32

3FG%

.37

3FG%

3.3

REB

5.5

REB

Son of Michelle Riddick.

· Wife, Sydel, is younger sister of

Earned a general humanities

and social science degree at

Selected to USA World Cup

Qualifying Team on February

Drexel University, graduating in

	-00		LC																		AV	ERAC	JES
Season	Team	GP	GS	MIN	FGM	FGA	FG%	3PM	3PA	3P%	FTM	FTA	FT%	OFF	DEF	TRB	AST	STL	BLK	PTS	PPG	RPG	APG
2016-17	MNE	16	16	545	93	197	0.47	41	88	0.47	58	71	0.82	14	86	100	53	17	6	285	17.8	6.2	3.3
2017-18	SCW	38	13	1130	199	438	0.45	50	163	0.31	151	165	0.91	32	155	187	101	57	7	599	15.8	4.9	2.7
2018-19	SCW	24	24	756	168	355	0.47	49	123	0.40	101	122	0.83	19	124	143	53	32	1	486	20.2	6.0	2.2
CAREER		78	53	2431	460	990	0.46	140	374	0.37	310	358	0.87	65	365	430	207	106	14	1370	17.6	5.5	2.6

NBA NOTES

- Appeared in 47 career games, averaging 6.8 points (.423 FG%, .328 3P%, .804 FT%), 2.9 rebounds, 0.9 assists in 16.6 minutes per game in two seasons with the Atlanta Hawks (2017-18) and Golden State Warriors (2018-19).
- Sgned with the Golden State Warriors as a Two-Way player on July 12, 2018, appearing in 32 games and averaging 4.9 points (.441 FG%, .397 3P%, .864 FT%), 2.0 rebounds, 0.4 assists in 11.7 minutes per game.
- With the Atlanta Hawks, appeared in 15 games (11 starts), averaging 10.7 points (.408 FG%, .250 3pt%, .759 FT%), 4.7 rebounds, 1.9 assists, 1.27 steals in 26.9 minutes after signing a 10-day contract on March 13, 2018.

- NBA G LEAGUE NOTES

- Owns NBA G League career averages of 17.5 points, 5.5 rebounds, 2.6 assists and 1.36 steals in 78 games (53 starts) with the Maine Red Claws and Santa Cruz Warriors.
- In 24 games (all starts) with the Santa Cruz Warriors in 2018-19, averaged a team-high 20.2 points on to go along with 5.9 rebounds, 2.2 assists and 1.33 steals for the Pacific Division champions.
- Selected to the 2018-19 All-NBA G League Midseason Team with teammate Kendrick Nunn.
- Traded to Santa Cruz Warriors on August 24, 2017 in a three-team trade with Maine Red Claws and Agua Caliente.
- In his first season in Santa Cruz, appeared in 38 games (13 starts), averaging 15.8 points (.454 FG%, .305 3P%, .915 FT%), 4.9 rebounds, 2.6 assists, 1.50 steals in 29.7 minutes
- With the Maine Red Claws, the Boston Celtics' NBA G League affiliate, appeared in 16 games (all starts), averaging 17.8 points (.472 FG%, .466 3P%, .817 FT%), 6.3 rebounds, 3.4 assists, 1.06 steals in 34.0 minutes per game in 2016-17. Season cut short due to a knee injury in January 2017.
- Ranked ninth in 3-point field goal percentage (.466 3P%) in the G League during the 2016-17 season.

COLLEGE NOTES

- Played one season (2015-16) at Louisville as a graduate transfer, starting in all 30 games he played in, averaging 15.9 points (.428 FG%, .341 3P%, .843 FT%), 3.9 rebounds, 2.0 assists, 1.53 steals in 33.6 minutes.
- Appeared in 95 games (91 starts) in four seasons (2011-12 2014-15) at Drexel, averaging 16.2 points (.435 FG%, .369 3P%, .842 FT%), 5.1 rebounds, 1.9 assists, 1.01 steals in 32.6 minutes per game.
- Ranks 10th in Drexel's all-time scoring list (1,538 career points), second in free throw percentage (.842) and third in career three-pointers (196).
- Conected on 38 of his last 39 free throw attempts at Drexel.
- Member of the 2015 All-Colonial Athletic Association five-person first team and an NABC All-District 10 first team selection.
- Named to the 2015 CAA All-Defensive Team and All-Academic Team.
- With Drexel in 2014-15 redshirt junior season, ranked among the Colonial Athletic Association top 10 in rebounding (seventh, 6.1 rpg), defensive rebounding (second, 5.2 drpg), steals (fourth, 1.5), field goal percentage (ninth, .438 FG%), three-point percentage (ninth, .385 3P%), free throw percentage (second, .887 FT%; 14th in the NCAA) and 3-pointers per game (fifth, 2.4).
- Topped 20 points in 14 of his 27 games during the 2014-15 season, including five games of 30 or more points.
- His 2013-14 season was cut short after just five games when he suffered a season-ending knee injury.
- Led Drexel and was third in the CAA averaging 17.1 points as a sophomore (2012-13) and was an All-CAA Second Team selection.
- As a freshman (2011-12), averaged 12.0 points, 4.4 rebounds and 1.7 assists per game and scored in double digits on 22 occasions in earning CAA Rookie of the Year honors.
- Scored in double figures in 23 games, including a career-high 34 points against Old Dominion.

SEASON

FRANCHISE



Guard | 6'6 | 200 lbs

NBA RECORD

#15

NBA R	RECOR	D																		AV	ERAG	ES
Season	Team	GP	GS	MIN	FGM	FGA	FG%	3PM	3PA	3P%	FTM	FTA	FT%	OFF	DEF	TRB	AST	STL	BLK PTS	PPG	RPG	APG
2014-15	ORL	16	7	20	14	44	0.32	4	22	0.18	5	16	0.31	5	26	31	17	9	2 37	2.3	1.9	1.1
2015-16	ORL	28	0	249	21	71	0.30	8	32	0.25	10	24	0.42	6	32	38	12	13	1 60	2.1	1.4	0.4
CAREER		44	7	457	35	115	0.30	12	54	0.22	15	40	0.37	11	58	69	29	22	3 97	2.2	4.6	0.7

NBA G LEAGUE RECORD

NBA (NBA G LEAGUE RECORD												AV	AVERAGES									
Season	Team	GP	GS	MIN	FGM	FGA	FG%	ЗРМ	3PA	3P%	FTM	FTA	FT%	OFF	DEF	TRB	AST	STL	BLK	PTS	PPG	RPG	APG
2014-15	ERI	6	2	185	28	82	0.34	9	28	0.32	13	22	0.59	10	21	31	13	7	1	78	13	5.2	2.2
2015-16	ERI	14	1	433	74	186	0.40	24	68	0.35	35	44	0.79	14	59	73	31	22	2	207	14.8	5.2	2.2
CAREER		20	3	618	102	268	0.38	33	96	0.34	48	66	0.73	24	80	104	44	29	3	285	14.2	5.2	2.2

NBA NOTES

- Selected by the Denver Nuggets in the second round (56th overall) of the 2014 NBA Draft (June 26, 2014).
- Draft rights traded to Orlando, along with Evan Fournier, in exchange for Arron Afflalo (June 27, 2014).
- Traded to the Los Angeles Clippers, along with a 2020 second round pick, in exchange for C.J. Wilcox (July 15, 2016). Signed a contract with the Golden State Warriors (August 2019).
- Appeared in 44 games (seven starts), averaging 2.2 points (.304 FG%, .222 3P%, .375 FT%) and 1.6 rebounds per game over
- two seasons with the Orlando Magic (2014-16).
- Made his NBA regular-season debut on October 28, 2014 at New Orleans and his first career NBA start on January 10, 2016 at Portland.

NBA G LEAGUE NOTES

• Appeared in 20 games (three starts), averaging 14.3 points (.381 FG%, .344 3P%, .727 FT%), 5.2 rebounds, 2.2 assists and 1.5 steals in 30.9 minutes per game over the span of two seasons with the Erie Bayhawks.

INTERNATIONAL NOTES

 Appeared in 60 games over two seasons (2016-17; 2018-19) with Aris BC and Dolomiti Energia Trentino, averaging 10.8 points (.393 FG%, .271 3P%, .764 FT%), 2.9 rebounds, 1.7 assists and 1.1 steals in 25.0 minutes per game.

COLLEGE NOTES

- Appeared in 136 games (103 starts) during his four year collegiate career at Iowa, averaging 12.5 points (.415 FG%, .338 3P%, • .726 FT%), 3.4 rebounds, 2.9 assists and 1.3 steals in 27.6 minutes per game.
- Was named to the 2014 All-Big Ten First Team as a senior and the 2013 All-Big Ten Third Team as a junior.

2018-19 SEASON

REVIEW

Back to Index



HEIGHT: 6-6 **WEIGHT: 200** BIRTHDATE: SEPTEMBER 21, 1992 BIRTHPLACE: SOUTHFIELD, MI COLLEGE: IOWA ('11-'14) HIGH SCHOOL: LATHROP (MI) NBA EXPERIENCE: 2 YEARS **DRAFTED: UNDRAFTED** ACQUIRED: AFFILIATE

NBA CAREER AVERAGES

2.2 PTS	4.6 REB	.30 FG%
	A G LEAG	
14.0	E 0	20

14.2	5.2	.38
PTS	REB	FG%

Personal

• Full name is Roy Devyn Marble. • Son of Joi Thrash and Roy Marble. Father, Roy played collegiately at lowa and was a three-time All-Big Ten performer and still stands as the school's all-time leading scorer. They became the only father/ son duo to amass 1,000-ormore career points at the same college program.

 Married to Lyndzie and lives in Bingham Farms, MI in the offseason.

DEVYN MARBLE

	& FRONT OFFICE	BASKETBALL OPERATIONS

SEASON

SCW/KPA HISTORY



JEREMY PARGO

Guard | 6'3 | 225 lbs



HEIGHT: 6-3 WEIGHT: 225 BIRTHDATE: MARCH 17, 1986 BIRTHPLACE: CHICAGO, IL COLLEGE: GONZAGA ('06-'09) NBA EXPERIENCE: 2 YEARS HIGH SCHOOL: PAUL ROBESON (IL) DRAFTED: UNDRAFTED ACQUIRED: RETURNING RIGHTS

NBA CAREER AVERAGES

4.7 PTS	1.0 REB	1.8 AST				
	SANTA C					
17.5	2.6	11.1				

REB

AST

Personal

PTS

Native of Chicago, IL
Brother of Portland Trail
Blazers assistant coach and NBA veteran Jannero Pargo, who has appeared in 498 NBA regular season games over 12 seasons with the Los Angeles Lakers, Chicago Bulls, Toronto Raptors, New Orleans Hornets, Atlanta Hawks, Charlotte Bobcats, Washington Wizards and Charlotte Hornets.

																					<u> </u>		
NBA R	RECOF	RD																			AVE	ERAGE	s
Season	Team	GP	GS	MIN	FGM	FGA	FG%	3PM	3PA	3P%	FTM	FTA	FT%	OFF	DEF	TRB	AST	STL	BLK I	PTS	PPG	RPG	APG
2011-12	MEM	44	5	424	50	150	0.33	10	38	0.26	16	27	0.59	12	25	37	55	15	0	126	2.9	0.8	1.2
2012-13 *	CLE	25	11	447	75	187	0.4	18	57	0.32	28	41	0.68	7	25	32	64	12	2	196	7.8	1.3	2.6
2012-13*	PHL	14	0	208	24	63	0.38	7	17	0.41	14	21	0.67	1	16	17	28	1	0	69	4.9	1.2	2
CAREER		83	16	1079	149	400	0.37	35	112	0.31	58	89	0.65	20	66	86	147	28	2	391	4.7	1	1.8
NBA G	S LEAC	GUE I	REC	ORD																	AVER	RAGE	5
Season	Team	GP	GS	MIN	FGN	FGA	FG%	3PM	I 3PA	3P%	5 FTM	FTA	FT%	OFF	DEF	TRB	AST	STL	. BL	K PTS	PPG	RPG	APG
2017-18	SCW	11	11	416	77	171	0.45	23	59	0.39	16	23	0.7	2	27	29	123	10	3	193	17.5	2.6	11.2

NBA NOTES

#20

- Has 2 years of NBA experience, appearing in 83 games (16 starts) and averaging 4.7 points, 1.0 rebounds and 1.8 assists in 13.0 minutes per game, with shooting splits of .372/.312/.652 for the Memphis Grizzlies, Cleveland Cavaliers and Phladelphia 76ers.
- Spent the 2012-13 season with the Cleveland Cavaliers before being waived and signing with the Philadelphia 76ers. Averaged 6.7 points, 2.3 assists and 1.2 rebounds in 16.8 minutes over 38 total games (II starts).
- Traded to Cleveland on July 25, 2012, along with a 2014 second round pick, by the Memphis Grizzlies in exchange for D.J. Kennedy.
- Played for the Memphis Grizzlies in the 2011-12, averaging 2.9 points and 1.3 assists in 44 games (5 starts) over 9.6 minutes.
- Has NBA Summer League experience with Detroit (2009), Orlando (2009), Minnesota (2010), Charlotte (2010) and Memphis (2012).

- NBA G LEAGUE NOTES

- Started all 11 games he appeared in for the 2017-18 Santa Cruz Warriors, averaging 17.5 points, 11.1 assists, 2.6 rebounds and 37.8 minutes.
- Secured seven double-doubles in 11 games, including a season-high 15 assists on March 2, 2018 against Oklahoma City, eight going to center Damian Jones.
- Acquired by the Santa Cruz Warriors in the available player pool on February 26, 2018.

INTERNATIONAL NOTES

- Played the 2018-19 season for Maccabi FOX Tel Aviv, appearing in 34 games with averages of 7.3 points, 1.5 rebounds and 3.5 assists.
- Prior to joining Santa Cruz, played the three previous seasons in the Chinese Basketball Association. Appeared in 20 games for Jiangsu in 2017-18, averaging 22.8 points, 3.3 rebounds, 6.1 assists and 1.2 steals 32.1 minutes per game. Also played for Shenzhen in 2016-17 and Zhejiang Guangsha in 2015-16 in China.
- Has played overseas in Israel with Maccabi Tel Aviv and Russia with CSKA Moscow. Was named second team All-Euroleague in 2010-11 with Maccabi Tel Aviv.

COLLEGE NOTES

- Averaged 9.2 points. 3.4 rebounds, 4.4 assists, 1.27 steals and 28.7 minutes over 134 games (127 starts) for Gonzaga.
 - Averaged 10.2 points, 3.4 rebounds, 4.4 assists and 1.35 steals for in 34 games (33 starts) for the Bulldogs.
- Selected to the WCC All-Tournament Team in 2019, and named the Orlando Classic MVP.
- Played 33 games (all starts) in his junior season, averaging 12.0 points, 3.6 rebounds and team-highs of 6.0 assists and 1.42 steals for the 25-8 Bulldags.
- Earned his second First-Team All-WCC honor as wellas the 2008 WCC Player of the Year award.
- Started all 34 games in his 2006-07 sophomore seaon, averaging 12.0 pooints, 4.2 rebounds, 4.5 assists, and 1.41 steals in 33.6 minutes.
- Named to the 2006-07WCC All-Conference First Team.
- Secured averages of 2.7 points, 2.1 rebounds and 2.0 assists over 33 games (27 starts) in his 2005-06 freshman season.

SCW/KPA HISTORY

BASKETBALL OPERATIONS & FRONT OFFICE

2019-20 SCW ROSTER

2018-19 SEASON REVIEW



HEIGHT: 6-3 WEIGHT: 185 BIRTHDATE: DECEMBER 13, 1996 BIRTHPLACE: MIAMI, FL COLLEGE: CANISIUS (17-'19) HIGH SCHOOL: MIAMI CHRISTIAN (FL) **DRAFTED:** TRADE WITH AUSTIN SPURS ACQUIRED: 2019 G LEAGUE DRAFT

COLLEGE CAREER AVERAGES

11.9	4.5	3.9
PTS	REB	AST
2017	-18 AVER	AGES
16.9	4.7	2.21
PTS	AST	STL

Personal

- Son of Kenneth Reese and Reese and Frances Eberhardt.
- · Has two younger brothers,
- Isaac and Jeremiah.
- Majored in sports
- management at Canisius.

2019-20 SCW ROSTER

ISAIAH REESE

COLLEGE RECORD

#31

.

.

																					~**	.KAOI	-3
Season	School	GP	GS	MIN	FGM	FGA	FG%	3PM	3PA	3P%	FTM	FTA	FT%	OFF	DEF	TRB	AST	STL	BLK	PTS	PPG	RPG	APG
2016-17	Canisius	34	1	704	91	215	0.423	21	80	0.26	37	51	0.72	25	101	126	98	46	7	240	7.1	3.7	2.9
2017-18	Canisius	33	33	1102	200	432	0.463	83	231	0.36	74	84	0.88	18	172	190	154	73	5	557	16.9	5.8	4.7
2018-19	Canisius	20	19	641	89	232	0.384	35	115	0.30	23	34	0.67	15	102	117	88	33	8	236	11.8	5.8	4.4
CAREER	NCAA DI	87	53	2447	380	879	0.432	139	426	0.33	134	169	0.79	58	375	433	340	152	20	033	11.9	4.5	3.9

NBA G LEAGUE NOTES

Selected to the 2019 Opening Night roster after scoring 12 points in a single-half during the team's preseason game against the Stockton Kings. •

- . Traded by the Spurs on draft day, along with a 2020 second round draft selection, to the Santa Cruz Warriors in exchange for Kavion Pippen.
- . Drafted 6th overall by the Austin Spurs in the 2019 NBA G League Draft.
 - Arrives to the Santa Cruz Warriors most recently from the Houston Rockets Summer League team, where he logged two points, two assists and two steals over 14 minutes in three games in Las Vegas.

COLLEGE NOTES

- Averaged 11.8 points, 4.9 rebounds and 3.9 assists in 28.1 minutes for the Canisius Golden Griffins over 87 games (53 starts).
- The MAAC Preseason Player of the Year heading into his junior season, played 20 games (19 starts) and averaged 11.8 points, 5.9 rebounds and 4.4 . assists per game over 32.0 minutes, shooting 38.4 percent (89-of-232) from the field and 30.4 percent from three (35-of-115).
- Scored in double-figures 14 times, including a season-high 21 points on January 11, 2019 against Rider.
- In his 2017-18 sophomore season, scored 16.9 points (second on team) and led Canisius with 5.8 rebounds, 4.7 assists, 2.2 steals and 33.4 minutes over 33 games (all starts)
- . Named to the 2017-18 All-MAAC First Team, the first Canisius sophormore to be named to the team since 1994.
 - Recorded the first triple-double in program history on November 18, 2017 against Youngstown State, logging 23 points, 11 rebounds and 1 assists.
- . Scored in double figures 28 times, and logged 11 games with 20-or-more points.
- Averaged 7.1 points, 3.7 rebounds and 2.9 assists in 2016-17, playing in all 34 games for the Golden Griffins. .
- Scored a season-high 22 points against St. Bonaventure on December 22, 2016. .
- Posted double figure points in seven games for Canisius that season.

HIGH SCHOOL NOTES

- . Graduated from Miami Christian High School in 2015, and spent the 2015-16 season with DME Academy in Daytona Beach, Florida, where he averaged 10.0 points, 4.0 rebounds and 5.0 assists for the Lakers.
- Served as team captain and earned All-Dade County first-team honors as a senior.
- Named MVP of the 2014 Junior Orange Bowl Tournament.

SCW/KPA HISTORY





2019-20 SCW ROSTER



HEIGHT: 6-6 WEIGHT: 215 BIRTHDATE: APRIL 10, 1993 BIRTHPLACE: OAKLAND, CA COLLEGE: MARQUETTE (11-15) HIGH SCHOOL: CASTRO VALLEY (CA) DRAFTED: UNDRAFTED ACQUIRED: SIGNED AS A RETURN-ING RIGHTS PLAYER ON OCTOBER 27, 2019

NBA G LEAGUE CAREER AVERAGES

7.2 PTS	7.0 REB	.44 FG%
	LEGE CAI VERAGE	
3.8	3.3	.42

Personal

PTS

Son of Patricia Toscano.
Has three siblings Avery, Andrew

REB

FG%

and Ahriana.

Hometown is Oakland,

- California.
- Attended Castro Valley High School.
- Majored in criminology and law studies at Marquette.

#95 JUAN TOSCANO-ANDERSON Forward | 6'6 | 215 lbs

NBA G LEAGUE RECORD

																					7.	LINAO	
Season	Team	GP	GS	MIN	FGM	FGA	FG%	ЗРМ	3PA	3P%	FTM	FTA	FT%	OFF	DEF	TRB	AST	STL	BLK	PTS	PPG	RPG	APG
2018-19	SCW	43	16	1048	122	280	0.44	15	43	0.35	49	83	0.59	89	211	300	96	54	39	308	7.2	7.0	2.2

COLLEGE RECORD

COLL			·																		AV	ERAG	ES
Season	Team	GP	GS	MIN	FGM	FGA	FG%	3PM	3PA	3P%	FTM	FTA	FT%	OFF	DEF	TRB	AST	STL	BLK	PTS	PPG	RPG	APG
2011-12	Marquette	24	0	108	5	13	0.38	0	0	0	6	9	0.67	7	13	20	4	4	1	16	0.7	.8	0.2
2012-13	Marquette	35	31	456	32	97	0.33	12	42	0.29	17	30	0.57	26	74	100	30	22	12	93	2.7	2.9	0.9
2013-14	Marquette	31	19	417	37	98	0.38	5	26	0.19	19	26	0.73	38	64	102	32	31	6	98	3.2	3.3	1.0
2014-15	Marquette	31	27	883	97	198	0.49	16	46	0.35	47	85	0.55	68	110	178	54	35	12	257	8.3	5.7	1.7
CAREER	NCAA DI	121	77	1864	171	406	0.42	33	114	0.29	89	150	0.59	139	261	400	120	92	31	464	3.8	3.3	1.0

NBA NOTES

Appeared in seven games in the 2019 NBA Summer League with the Golden State Warriors, averaging 6.3 points and 3.7 rebounds in 17.5 minutes.

Appeared in five games, averaging 2.0 points and 2.2 rebounds in 10.7 minutes.

NBA G LEAGUE NOTES

- In 43 games (16 starts) for the Santa Cruz Warriors, averaged 7.2 points, 7.0 rebounds, 2.2 assists and 1.28 steals per game for the Pacific Division Champions.
- · Averaged 10.0 points, 7.0 rebounds, 1.0 assists and 1.00 steals per game in two NBA G League playoff games.
- Recorded five double-doubles.
- · Led the Warriors in rebounding a team-high 14 times.
- Earned a roster spot with the Santa Cruz Warriors as a tryout player on October 31, 2018, the only tryout player to do so since Dennis Clifford and Ferrakohn Hall in 2016.

INTERNATIONAL NOTES

- Spent four seasons with Fuerza Regia de Monterrey in the Mexican LNBP League, averaging 12.0 points, 5.4 rebounds, 3.6 assists and 1.32 steals in 113 games (105 starts).
- Following the 2018-19 NBA G League season, joined Fuerza Regia de Monterrey for the LNBP playoffs, appearing in eight games (two starts) and averaging 9.3 points, 4.6 rebounds and 2.5 assists en route to his second LNBP championship.
- A two-time All-Star for Fuerza Regia de Monterrey, won the 2017-18 LNBP MVP award by averaging 14.0 points, 6.0 rebounds, 4.2 assists and 1.46 steals and helping his team to the 2017-18 LNBP Championship.
- Played 11 games (2 starts) for Argentina's Obras Sanitarias in 2017-18, averaging 5.4 points, 2.4 rebounds, 1.5 assists and 1.00 steals in 18.8 minutes per game.
- Played four games (all starts) for Bucaneros de La Guaira in the Venezuelan LPB League, averaging 14.7 points on 46.3 percent from the field, to go along with 4.0 rebounds.
- Represented Mexico in the 2016 FIBA World Qualifying Tournament in Turin, Italy, averaging 5.3 points and 3.3 rebounds in three games to help his team reach the semifinals.
- Averaged 11.2 points, 6.3 rebounds, 3.3 assists and 1.43 steals per game in 53 contests (48 starts) for Soles de Mexicali in the LNBP during the 2015-16 season.

COLLEGE NOTES

- Appered in 121 games (77 starts) averaging 3.8 points and 3.31 rebounds 15.4 minutes.
- In his 2014-15 senior season, scored 8.3 points per game (career-high .490 FG%, .348 3P%) along with 5.7 rebounds, 1.7 assists and 1.13 steals in 28.5 minutes per game over 31 contests (27 starts) for the Golden Eagles.
 - Was Marquette's leading rebounder, totalling 400, and also recorded the second-most total blocks (12) and the third-most In his 2014-15 senior season total steals (35) on the team.

BASKETBALL OPERATIONS & FRONT OFFICE

SEASON

SCW/KPA HISTORY



7.2 5.3 5.3

365

130

279

1057

20

20

20

149

10.7

7.7 6.7 6.7

7.6 5.5 5.5

3.0 3.0 SCHEDUL SEASON

SCW/KPA HISTORY

BASKETBALL OPERATIONS

& FRONT OFFICE

2019-20 SCW ROSTER

2018-19 SEASON

FRANCHISE HISTORY

COMMUNITY

Forward | 6'8 | 200 lbs

2019-20 SCW ROSTER



HEIGHT: 6-8 **WEIGHT: 200** BIRTHDATE: JUNE 24, 1990 BIRTHPLACE: RIVERSIDE, CA COLLEGE: KANSAS (12-13), LOYOLA MARYMOUNT ('09-'10) HIGH SCHOOL: PERRIS (CA) NBA G LEAGUE EXPERIENCE: 3 YEARS DRAFTED: 17TH OVERALL IN 2015 NBA G LEAGUE DRAFT

NBA G LEAGUE CAREER AVERAGES

4.0 PTS	4.4 AST	.54 FG%
	LEGE CAR	
7.6	5.5	.48

AST

Personal

PTS

· Son of Alicia Morales and Kevin Young, Sr. Father played basketball at San Jancinto College.

 Mother is a native of Puerto Rico

• Has a brother and a sister.

#4(**KEVIN YOUNG**

112 292 0.38 17 78 0.22 42 77 0.54 96 126 222 15

277 0.53

867

1021

NBA G I FAGUE RECORD

NBA G	LEAC	SUE	REC	ORD																	AVER	AGES	5
Season	Team	GP	GS	MIN	FGM	FGA	FG%	3PM	3PA	3P%	FTM	FTA	FT%	OFF	DEF	TRB	AST	STL	BLK	PTS	PPG	RPG	APG
2015-16	MNE	14	0	70	7	19	0.37	0	3	0	4	6	0.67	10	15	25	6	3	1	18	1.3	1.8	1.8
2017-18	SCW	4	1	102	21	30	0.7	2	3	0.67	2	5	0.4	13	23	36	n	8	6	46	11.5	9.0	9
2018-19	SCW	41	3	645	69	131	0.53	0	6	0	33	55	0.6	89	110	199	53	42	19	171	4.2	4.8	4.8
CAREER		59	4	816	97	180	0.54	2	12	0.17	39	66	0.59	112	148	260	70	53	26	235	4.0	4.4	4.4
NBA G	EEAC	SUE	REC	ORD																	AVER	AGES	5
Season	Tean	ı	GP (SS MI	N FGM	FGA	FG%	3PM	3PA	3P%	FTM	FTA	FT%	OFF	DEF	TRB	AST	STL	BLK	PTS	PPG	RPG	AP

0.31 51

0 53 89 0.60 85 158 243 42 40

0.26 179

81

298 0.60

0.63 67

0.65

299 460 759 117

114

181

NBA G LEAGUE NOTES

33 822 113 201 0.56 0

2008-09 Lovola Mar

2011-12

2012-13

CAREER

.

2009-10 Lovola Marymount

NCAA D

- Has appeared in 59 games (four starts) in his NBA G League career, averaging 3.9 points, 4.4 rebounds and 1.1 assists in 13.8 minutes per game
- Played in 41 games (three starts) with the Santa Cruz Warriors during 2018-19 season, averaging 4.2 points, 4.9 rebounds, and 1.3 assists per game.
- In the 2017-18 regular season finale against Reno on March 24, secured an NBA G League career-high 16 points (7-of-9 FG, 2-of-3 3FG) to go along with 8 rebounds, 3 assists, 2 blocks and 2 steals.
- Signed with the Santa Cruz Warriors on March 15, 2018, tallying 11.5 points, 8.8 rebounds, 2.5 assists, 1.8 steals and 1.5 blocks in 25.5 minutes over three games (one start).
- Snagged then-career-highs of 13 rebounds (4 offensive) and 3 blocks on March 18, 2018 against the Northern Arizona Suns.
- Placed on waivers by the Red Claws on January 17, 2016 signed with Santa Cruz Warriors on March 15, 2018.
- . In 14 games with the Maine Red Claws, logged 1.3 points, 1.8 rebounds and 0.4 assists in 5.0 minutes. .
 - Acquired by the Maine Red Claws from the Bakersfield Jam in a trade on November 1, 2015.

22 71

0.48 42 164

. Selected by the Bakersfield Jam with the 17th overall selection in 2015 NBA G League Draft, with his rights being traded to Maine in a three team-deal with Askia Booker heading to the Jam.

INTERNATIONAL NOTES

- Spent four seasons, including the last three, in the Puerto Rican BSN League, averaging 7.4 points, 4.8 rebounds and 1.4 assists for Cariduros de Fajardo (2017-18, 42 games), Indios de Mayaguez (2015-17, 63 games) and Brujos de Guayama (2013-14, 14 games).
- Averaged international highs of 17.4 points, 8.8 rebounds, 3.1 assists, 2.05 steals and 1.54 blocks for the Halifax Hurricanes in the Canadaian NBL.
- Scored 8.2 points, 6.5 rebounds, 1.7 assists and 1.09 steals for the Halcones UV Xalapa in the Mexican LNBP.
- Represented Puerto Rico in the FIBA UI9 World Championships in 2009, finishing in sixth place with a 5-4 record. .
- Averaged 7.7 points, 5.0 rebounds and 0.9 assists in 23 minutes per game.

COLLEGE NOTES

- Top reserve on the University of Kansas 2012 NCAA runner-up team, starting 33 of the team's 36 games.
- Won two Big 12 regular season titles, one conference tournament with the Jayhawks.
- Ended his college career with 1,067 points (658 at Loyola Marymount, 209 at Kansas). •
- Was the second-leading rebounder on the Jayhawks with 6.8 rebounds per game, including 22 games with seven or more . rebounds.
- Played in 38 of 39 games as a redshirt junior, scoring 3.4 points, 3.0 rebounds and 0.6 assists per game in 11.4 minutes.
- Graduated from San Bernardino Community College after sitting out the 2010-11 NCAA season to transfer to Kansas.
- Averaged 10.0 points, 6.4 rebounds, 1.00 blocks and 1.41 steals in 61 games (58 starts) with Loyola Marymount University. As a sophomore at LMU, averaged 10.9 points, 5.5 rebounds, 1.16 steals and 0.90 blocks.
- As a freshman, averaged 9.1 points, 7.2 rebounds, 1.65 steals and 1.10 blocks in 32.0 minutes after starting all 31 games.
- Shattered the all-time freshman rebounding records with 224 rebounds in 2008-09. Also set the record for blocks by a freshman with 34 and steals with 51.
- Studied Liberal Studies at Loyola Marymount.

NBA G LEAGUE TEAMS

FG%

2018-19 SANTA CRUZ WARRIORS FINAL STATISTICS

				FI		ALS	3-	POINT	FG	FRE	ETHRO	WS	RI	BOUN	DS								
PLAYER	G	GS	MIN	FG	FGA	PCT	FG	FGA	РСТ	FT	FTA	PCT	OFF	DEF	тот	AST	PF	DQ	STL	то	BKL	PTS	AVG
Lee	24	24	756	168	355	.473	49	123	.398	101	122	.828	19	124	143	53	49	0	32	43	1	486	20.3
Nunn	49	1	1423	375	792	.473	84	252	.333	114	133	.857	45	140	185	138	94	0	72	107	16	948	19.3
Morris	34	25	999	192	475	.404	52	177	.294	79	116	.681	27	86	113	219	58	0	22	128	4	515	15.1
Derrickson	35	35	953	178	381	.467	67	159	.421	58	69	.841	51	145	196	66	100	1	23	63	17	481	13.7
Evans	21	16	548	94	216	.435	18	59	.305	31	40	.775	10	61	71	53	42	0	16	43	17	237	11.3
Cleveland	42	23	1115	178	388	.459	40	111	.360	73	103	.709	47	165	212	86	103	0	67	60	31	469	11.2
Davis	43	43	1007	199	337	.591	0	2	.000	20	24	.833	81	240	321	54	143	5	38	51	57	418	9.7
Smailagic	47	4	818	161	325	.495	19	78	.244	85	129	.659	100	88	188	46	109	3	41	64	44	426	9.1
Cherry	46	29	1287	166	437	.380	24	121	.198	59	82	.720	30	142	172	202	113	1	71	83	14	415	9.0
Palmer	2	1	52	6	18	.333	3	12	.250	2	2	1.000	5	7	12	2	3	0	2	2	2	17	8.5
Gbinije	46	29	1205	122	306	.399	63	179	.352	26	38	.684	26	114	140	78	78	1	51	35	10	333	7.2
Toscano-Anderson	43	16	1048	122	280	.436	15	43	.349	49	83	.590	89	211	300	96	114	2	54	64	39	308	7.2
Young	41	3	645	69	131	.527	0	6	.000	33	55	.600	89	110	199	53	70	0	42	47	19	171	4.2
J. Cousins	26	1	143	18	36	.500	2	2	1.000	14	22	.636	12	19	31	10	34	0	10	20	4	52	2.0
WARRIORS	50	-	12000	2048	4477	.457	436	1324	.329	744	1018	.731	631	1652	2283	1156	1110	13	541	849	275	5276	105.5
OPPONENTS	50	-	12000	1856	4121	.450	506	1550	.326	868	1206	.720	492	1639	2131	1134	1018	8	417	985	303	5086	101.7
SIN	IGLE	-GAN	NE HIGH	IS					AVE	RAGE	PER G/	ME					AV	ERAG	E PER	48 MIN	IUTES		
PLAYER	MIN	REB	AST ST	то	BL PTS	PL	AYER		MIN	REB	AST	STL TO	BLK	PTS	PLAY	/ER		REB	AST	PF S	TL TO	BLK	PTS
Lee	40	11	65	6	1 29	Lee	Э		31.5	6.0	2.2	.33 1.8	0.04	20.3	Lee			9.1	3.4	3.1 2.	03 2.7	0.06	30.9

AVERAGE PER GAME

PI PLAYER MIN REB AST ST TO BL PTS Lee 40 11 6 5 6 1 29 Le 2 32 Nunn 40 9 7 5 6 N Morris 41 10 13 2 8 1 26 Μ Derrickson 34 13 6 2 5 3 27 D Evans 39 8 6 2 4 4 24 E١ Cleveland 41 6 4 3 26 Cl 11 6 Davis 36 14 4 3 4 4 26 Do 25 Smailagic 34 12 3 4 5 4 Sr Cherry 39 9 5 3 24 CI 10 6 Po 40 2 2 2 17 Palmer 11 1 2 22 Gbinije 41 7 6 4 3 G Toscano-Anderson 39 14 9 4 6 3 16 To Young 34 15 5 4 4 3 14 Y J. Cousins 13 5 3 2 4 1 9 J. W WARRIORS 240 63 35 18 30 12 124 0 **OPPONENTS** 240 58 34 17 29 15 120

PLAYER	MIN	REB	AST	STL	то	BLK	PTS
ee	31.5	6.0	2.2	1.33	1.8	0.04	20.3
Nunn	29.0	3.8	2.8	1.47	2.2	0.33	19.3
Morris	29.4	3.3	6.4	0.65	3.8	0.12	15.1
Derrickson	27.2	5.6	1.9	0.66	1.8	0.49	13.7
vans	26.1	3.4	2.5	0.76	2.0	0.81	11.3
Cleveland	26.5	5.0	2.0	1.60	1.4	0.74	11.2
Davis	23.4	7.5	1.3	0.88	1.2	1.33	9.7
Smailagic	17.4	4.0	1.0	0.87	1.4	0.94	9.1
Cherry	28.0	3.7	4.4	1.54	1.8	0.30	9.0
Palmer	26.1	6.0	1.0	1.00	1.0	1.00	8.5
Gbinije	26.2	3.0	1.7	1.11	0.8	0.22	7.2
Toscano-Anderson	24.4	7.0	2.2	1.26	1.5	0.91	7.2
loung	15.7	4.9	1.3	1.02	1.1	0.46	4.2
I. Cousins	5.5	1.2	0.4	0.38	0.8	0.15	2.0
WARRIORS	240.0	45.7	23.1	10.82	17.0	5.50	105.5
OPPONENTS	240.0	42.6	22.7	8.34	19.7	6.06	101.7

AVERAGE	PER 48	MINUTES

PLAYER	REB	AST	PF	STL	то	BLK	PTS
Lee	9.1	3.4	3.1	2.03	2.7	0.06	30.9
Nunn	6.2	4.7	3.2	2.43	3.6	0.54	32.0
Morris	5.4	10.5	2.8	1.06	6.2	0.19	24.7
Derrickson	9.9	3.3	5.0	1.16	3.2	0.86	24.2
Evans	6.2	4.6	3.7	1.40	3.8	1.49	20.8
Cleveland	9.1	3.7	4.4	2.88	2.6	1.33	20.2
Davis	15.3	2.6	6.8	1.81	2.4	2.72	19.9
Smailagic	11.0	2.7	6.4	2.41	3.8	2.58	25.0
Cherry	6.4	7.5	4.2	2.65	3.1	0.52	15.5
Palmer	11.1	1.8	2.8	1.85	1.8	1.85	15.7
Gbinije	5.6	3.1	3.1	2.03	1.4	0.40	13.3
Toscano-Anderson	13.7	4.4	5.2	2.47	2.9	1.79	14.1
Young	14.8	3.9	5.2	3.13	3.5	1.41	12.7
J. Cousins	10.4	3.4	11.4	3.36	6.7	1.34	17.5
WARRIORS	45.7	23.1	22.2	10.82	17.0	5.50	105.5
OPPONENTS	42.6	22.7	20.4	8.34	19.7	6.06	101.7

2018-19 SEASON REVIEW

FRANCHISE HISTORY

2019-20 SCW ROSTER

WARRIORS STAT BREAKDOWN

																	·
	10+	20+	30+	10+	15+	10+	5+	5+	DBL	TRPL							BENCH
	PTS	PTS	PTS	REB	REB	AST	STL	BKL	DBL	DBL	PTS	REB	AST	BLK	STL	MIN	PTS
Player																	
Cherry	23	2		2		1	1		1		1	2	16	3	17	5	
Cleveland	25	4		3			2		2		3	5	5	9	8	5	1
Cousins														2	1		
Davis	17	5		8				1	6		5	12		21	3	4	
Derrickson	23	8		2					3		7	8	3	4	3	6	
Evans III	11	1									1	1	2	5	5	3	2
Gbinije	14	1											1	3	8	4	
Lee	23	13		2			1		2		11	5	1		5	10	
Morris	27	10		1		5			2	1	3	1	26	1	4	7	6
Nunn	45	21	4				1				19		3	4	13	4	37
Palmer	1			1					1				1	1	1		
Smailagić	23	2		3					3		3	8	1	12	6		8
Toscano	12			9					5			14	3	10	11	1	
Young	5			3	1		1		2		1	1		4	6		1

HOME ATT. WARRIORS LEADERS

MARGIN OF VICTORY/DEFEAT

GAMES	١	WON	LOST		WON	LOST	۱	WON LOST
24	1	2	3	14		1	27	
	2	2	1	15	1	2	28	
TOTAL	3	3		16			29	
71,185	4	3	1	17			30	
	5	2	2	18	1		31	
AVERAGE	6	3		19	2	1	32	1
2,966	7	2	1	20	1		33	
	8	2	1	21	1		34	1
HIGH	9	1		22			35	
14,237	10	4	1	23			36	
	n	2		24		1	37	
SELLOUTS	12			25			38	
23	13		1	26			39	
(77 Consecutive at								
KPA since 2016-17)								

COMMUNITY

NBA G LEAGUE TEAMS

STARTING LINEUPS (30)

PG	SG	с	SF	PF	G	REC.	PCT.
Cherry	Lee	Cherry	Davis	Cleveland	4	4-0	1.000
Cherry	Evans III	Cherry	Davis	Cleveland	2	2-0	1.000
Cherry	Morris	Cherry	Davis	Cleveland	1	1-0	1.000
Morris	Gbinije	Morris	Davis	Cleveland	6	5-1	.833
Morris	Gbinije	Morris	Davis	Cleveland	1	1-0	1.000
Morris	Gbinije	Morris	Davis	Toscano	1	1-0	1.000
Morris	Gbinije	Morris	Davis	Toscano	2	1-1	.500
Morris	Cherry	Morris	Davis	Gbinije	1	0-1	.000
Morris	Cherry	Morris	Davis	Palmer	1	1-0	1.000
Morris	Cherry	Morris	Davis	Lee	1	1-0	1.000
Cherry	Lee	Cherry	Davis	Cleveland	1	O-1	.000
Cherry	Lee	Cherry	Davis	Cleveland	1	0-1	.000
Cherry	Cleveland	Cherry	Davis	Gbinije	1	1-0	1.000
Cherry	Lee	Cherry	Davis	Gbinije	3	1-2	.333
Morris	Lee	Morris	Davis	Evans III	1	1-0	1.000
Morris	Lee	Morris	Davis	Cleveland	1	1-1	.500
Cherry	Lee	Cherry	Davis	Cleveland	2	2-0	1.000
Cherry	Lee	Cherry	Davis	Evans III	3	2-0	.667
Cherry	Gbinije	Cherry	Davis	Evans III	3	3-0	1.000
Cherry	Lee	Cherry	Davis	Evans III	1	0-1	.000
Cherry	Gbinije	Cherry	Davis	Lee	1	O-1	.000
Cherry	Gbinije	Cherry	Davis	Lee	1	1-0	1.000
Cherry	Lee	Cherry	Toscano	Evans III	1	1-0	1.000
Cherry	Gbinije	Cherry	Toscano	Evans III	1	0-1	.000
Morris	Gbinije	Morris	Davis	Evans III	1	1-1	.500
Morris	Gbinije	Morris	Toscano	Cleveland	2	0-2	.000
Morris	Gbinije	Morris	Toscano	Lee	2	1-0	1.000
Morris	Lee	Morris	Toscano	Evans III	1	1-0	1.000
Morris	Gbinije	Morris	Cousins	Nunn	1	1-0	1.000

MISCELLANEOUS

Category	Warriors	Opponent
Bench Total	2,260	1,625
Bench Average	45.2	32.5
Team Bench High	65, 12/5 vs. SXF	58, 11/7 vs. STO
Player Bench High	32, Nunn, 11/10 vs. IWA	29, Lucas, 11/7 vs. STO
Largest Lead	40, 1/16 vs. AUS	28, 2/8 at SLC
Largest Win	34, 1/16 vs. AUS	24, 2/8 at SLC
Largest Comeback	19, 3/22 vs. ACC	11, 3/15 vs. AUS
Most Lead Changes	23, 2/13 at RAP	
Wire-to-Wire Wins	1 (1/30 at MHU)	1 (3/3 at WCB)

WARRIORS TOP SINGLE **GAME PERFORMANCES**

Points	Player	Date	Opponent
32	Kendrick Nunn	November 10, 2018	vs. Iowa
30	Kendrick Nunn	March 23, 2019	vs. Agua Caliente
30	Kendrick Nunn	January 30, 2019	at Memphis
30	Kendrick Nunn	January 25, 2019	at Stockton
29	Damion Lee	February 1, 2019	at Oklahoma City
29	Damion Lee	December 8, 2018	vs. Rio Grande Valley
28	Damion Lee	March 20, 2019	vs. Capital City
28	Kendrick Nunn	December 14, 2018	vs. Sioux Falls
28	Damion Lee	December 5, 2018	vs. Sioux Falls
28	Kendrick Nunn	December 5, 2018	vs. Sioux Falls
28	Damion Lee	November 7, 2018	vs. Stockton
27	Kendrick Nunn	February 13, 2019	at Raptors
27	Marcus Derrickson	December 15, 2018	vs. Erie

	Rebound	ds Player	Date	Opponent
	15	Kevin Young	November 10, 2018	vs. Iowa
S	14 J	uan Toscano-Anderson	March 6, 2019	at Wisconsin
REBOUNDS	14	Deyonta Davis	February 6, 2019	vs. Stockton
5	13	Deyonta Davis	March 3, 2019	at Windy City
Q	13	Deyonta Davis	February 20, 2019	at Stockton
	13	Deyonta Davis	February 10, 2019	at Fort Wayne
2		,	•	,
	13	Marcus Derrickson	December 15, 2018	vs. Erie
	Assists	Player	Date	Opponent
	13	Darius Morris	March 6, 2019	at Wisconsin
Σ	13	Darius Morris	March 1, 2019	at Memphis
Λ	12	Darius Morris	November 30, 2018	vs. Texas
7	n	Darius Morris	November 16, 2018	vs. South Bay
ASSISIS	10	Darius Morris	February 24, 2019	vs. Oklahoma City
	10	Will Cherry	December 1, 2018	vs. Texas
	10	Darius Morris	November 10, 2018	vs. Iowa
	Steals	Player	Date	Opponent
	6	Antonius Cleveland	January 16, 2019	vs. Austin
_	5	Damion Lee	March 22, 2019	vs. Agua Caliente
2	5	Will Cherry	March 15, 2019	vs. Austin
SIEALS	5	Will Cherry	February 27, 2019	vs. Grand Rapids
ц	5	Antonius Cleveland	February 13, 2019	at Raptors
n	5	Kendrick Nunn	Feburary 1, 2019	at Oklahoma City
	5	Kendrick Nunn	November 26, 2018	at Agua Caliente
	5	Kendrick Nunn	November 13, 2018	at Northern Arizona
	Blocks	Player	Date	Opponent
2	4	Alen Smailagic	March 23, 2019	vs. Agua Caliente
BLOCKS	4	Alen Smailagic	March 20, 2019	vs. Capital City
ň	4	Jacob Evans III	February 24, 2019	vs. Oklahoma City
Ļ	4	Deyonta Davis	February 20, 2019	at Stockton
Ω	4	Deyonta Davis	February 1, 2019	at Oklahoma City
	FG	Player	Date	Opponent
٩.	15	Kendrick Nunn	November 10, 2018	vs. Iowa
FIELD GOALS	14	Kendrick Nunn	March 23, 2019	vs. Agua Caliente
Š.	12	Deyonta Davis	March 3, 2019	at Windy City
פ	12	Kendrick Nunn	February 13, 2019	at Raptors
	12	Deyonta Davis	February 10, 2019	at Fort Wayne
<u> </u>	12	Marcus Derrickson	December 15, 2018	vs. Erie
	3FG	Player	Date	Opponent
5	6	Damion Lee	February 24, 2019	vs. Oklahoma City
	5	Marcus Derrickson	March 20, 2019	vs. Capital City
	5	Antonius Cleveland	March 18, 2019	at South Bay
2	5	Kendrick Nunn	December 30, 2018	vs. Northern Arizona
.	FT	Player	Date	Opponent
<u>م</u>	10	Damion Lee	Date December 8, 2018	vs. Rio Grande Valley
2	9	Marcus Derrickson	March 15, 2019	vs. Kio Grande valley vs. Greensboro
5	9	Damion Lee	December 5, 2019	vs. Greensboro vs. Sioux Falls
Ŷ	8	Danion Lee Darius Morris	March 3, 2018	
Ľ	8			at Windy City
		Alen Smailagic	December 7, 2018	at South Bay
Н	7	Damion Lee	January 5, 2019	at Texas
FREE I HROWS	7	Damion Lee	December 28, 2018	at Iowa
÷.	/	Kendrick Nunn	December 5, 2018	vs. Sioux Falls
	MIN	Player	Date	Opponent
	41:09	Darius Morris	November 13, 2018	at Northern Arizona
~	40:54	Michael Gbinije	November 18, 2018	vs. Northern Arizona
MINULES	40:50	Antonius Cleveland	December 7, 2018	at South Bay
5	40:12	Damion Lee	December 7, 2018	at South Bay
ž	39:33	Kendrick Nunn	March 23, 2019	vs. Agua Caliente
5	39:32	Damion Lee	December 8, 2018	vs. Rio Grande Valley
	39:29	Travvon Palmer	December 1, 2018	vs. Texas

39:29

Trayvon Palmer

39:27 Juan Toscano-Anderson

2019-20 Media Guide

December 1, 2018

November 18, 2018

vs. Texas

vs. Northern Arizona

2018-19 TEAM HIGHS, LOWS AND LASTS

CATEGORY	WA	RRIORS	OPPO	NENT
	HIGH	LOW	HIGH	LOW
PTS	124 (2/24 vs. OKL)	78 (2/8 at SLC)	120 (2x, 3/3 at WCB)	77 (12/29 at IWA)
PTS, 1ST QTR	38 (3/20 vs. CCG)	13 (2/6 vs. STO)	39 (3/3 at WCB)	14 (12/28 at IWA)
PTS, 2ND QTR	43 (11/7 vs. STO)	17 (2x, 1/3 at RGV; 12/14 vs. SXF)	41 (1/22 at SXF)	13 (1/30 at MHU)
PTS, 1ST HALF	79 (11/7 vs. STO)	37 (1/3 at RGV)	65 (11/13 at NAS)	31 (2/6 vs. STO)
PTS, 3RD QTR	37 (2x, 2/27 vs. GRD)	13 (11/16 vs. SBL)*	45 (1/5 at TEX)	14 (1/3 at RGV)
PTS, 4TH QTR	35 (2/10 at FWN)	13 (1/12 at RGV)	37 (2x, 2/10 at FWN)	13 (12/28 at IWA)
PTS, 2ND HALF	66 (3/22 vs. ACC)	34 (1/10 at AUS)	64 (2/10 at FWN)	35 (12/28 at IWA)
PTS, OT	-	-	-	-
FGM	50 (3/1 vs. MHU)	32 (2x, 2/8 at SLC)	45 (2/1 at OKL)	28 (12/1 vs. TEX)
FGA	107 (12/15 vs. ERI)	73 (11/18 vs. NAS)	94 (2/10 at FWN)	65 (12/22 at CTN^)
FG%	57.0 (11/30 vs. NAS)	31.7 (11/26 at ACC)	56.4 (12/7 at SBL)	35.4 (2/6 vs. STO)
3FGM	17 (3/18 at SBL)	3 (2/6 vs. STO)	18 (11/13 vs. NAS)	2 (11/16 vs. SBL)
3FGA	47 (3/18 at SBL)	17 (1/10 at AUS)	43 (3/13 vs. GBO)	17 (1/16 vs. AUS)
3FG%	60.0 (11/18 vs. NAS)	13.0 (2/6 vs. STO)	51.7 (12/7 at SBL)	12.5 (11/16 vs. SBL)
FTM	29 (11/9 at ACC)	4 (11/10 vs. IWA)	29 (4x, 1/5 at TEX)	4 (11/23 vs. SLC)
FTA	38 (2x, 12/28 at IWA)	7 (11/10 vs. IWA)	40 (12/1 vs. TEX)	5 (11/23 vs. SLC)
FT%	100.0 (12/14 vs. SXF)	47.4 (1/27 vs. SBL)	94.1 (12/13 vs. SXF)	47.4 (12/28 at IWA)
REB	63 (12/15 vs. ERI)	32 (2/8 at SLC)	59 (12/8 vs. RGV)	25 (11/18 vs. NAS)
OREB	23 (12/15 vs. ERI)	4 (11/30 vs. TEX)	17 (11/16 vs. SBL)	1 (1/22 at SXF)
DREB	45 (12/28 at IWA)	25 (12/8 vs. RGV)	50 (12/8 vs. RGV)	15 (11/16 vs. SBL)
AST	36 (3/20 vs. CCG)	14 (11/26 at ACC)	33 (3/18 at SBL)	15 (12/22 at CTN^)
STL	18 (1/16 vs. AUS)	5 (11/10 vs. IWA)	17 (11/18 vs. NAS)	2 (1/27 vs. SBL)
то	31 (11/18 vs. NAS)*	11 (2x, 12/8 vs. RGV)	28 (2x, 12/8 vs. RGV)	7 (11/10 vs. IWA)
BLK	12 (11/16 vs. SBL)	1 (2x, 1/20 at OKL)	15 (1/12 at RGV)	2 (11/3 at NAS)
PTS IN PAINT	80 (3/1 vs. MHU)	26 (1/20 at OKL)	64 (2/1 at OKL)	28 (2/6 vs. STO)
2ND CHANCE PTS	26 (11/13 at NAS)	6 (2x, 1/12 at RGV)	23 (2/20 at STO)	2 (3x, 1/22 at SXF)
FAST BREAK PTS	31 (3/1 vs. MHU)	5 (2x, 1/20 at OKL)	37 (3/18 at SBL)	2 (11/7 vs. STO)
PTS OFF TO	43 (1/16 vs. AUS)	10 (1/10 at AUS)	37 (11/18 vs. NAS)	4 (11/4 at ACC)
* Franchise record				



2019-20 SCW ROSTER

2018-19 SEASON REVIEW

FRANCHISE HISTORY

COMMUNITY

THE WARRIORS WHEN...

Overall	34-16	More rebounds than opponent (tied)	25-4 (1-0)	Leading after first quarter (tied)	21-4 (3-0)	Ø
Home	20-5	Fewer rebounds than opponent	8-12	Trailing after first quarter	10-12	E E
Away	14-11	More assists than opponent (tied)	20-3 (3-2)	Leading at halftime (tied)	26-1	EBS
Overtime	0-0	Fewer assists than opponent	11-11	Trailing at halftime	8-15	SEASON
November	8-2	More FTA than opponent (tied)	11-5 (1-1)	Leading after third quarter (tied)	26-2 (1-1)	m
December	8-3	Fewer FTA than opponent	22-10	Trailing after third quarter	7-13	
January	8-3	More 3FG than opponent (tied)	14-4 (2-0)	Score 100-plus	27-8	
February	4-4	Fewer 3FG than opponent	18-12	Score 99 or below	7-8	SC
March	6-4	More steals than opponent (tied)	20-14 (5-0)	Opponents score 100-plus	17-14	1
April	0-0	Fewer steals than opponent	9-2	Opponents score 99 or below	17-2	×
vs. Western Conference	27-13	More blocks than opponent (tied)	15-5 (3-1)	Outshooting opponent (tied)	26-3	SCW/KPA HISTORY
vs. Pacific Division	11-5	Fewer blocks than opponent	16-10	Outshot by opponent	8-13	Ξ
vs. Midwest Division	9-3	More bench points than opponent (tied)	30-13	Shoot .500-plus	14-1	STO
vs. Southwest Division	7-5	Fewer bench points than opponent	4-3	Shoot below .500	20-15	DR)
vs. Eastern Conference	7-3	More points in the paint than opponent (tied)	21-6 (4-2)	Opponents shoot .500-plus	4-5	
vs. Atlantic Division	1-0	Fewer points in the paint than opponent	9-8	Opponents shoot below .500	30-11	
vs. Central Division	3-2	More 2nd-chance points than opponent (tied)	21-9	Shoot .450499	8-3	
vs. Southeast Division	3-1	Fewer 2nd-chance points than opponent	13-7	Shoot Below .450	12-12	
Decided by three points or less	7-4	More fastbreak points than opponent (tied)	18-9 (3-1)	Opponents shoot .450499	8-10	Å
Decided by 10-or-more points	14-7	Fewer fastbreak points than opponent	13-6	Opponents shoot below .450	22-1	~~~~~~~~~~~~~~~~~~~~~~~~~~~~~~~~~~~~~~
First game of back-to-back	4-2	In wire-to-wire games	1-1			귀문
Second game of back-to-back	5-1	In Charitable Jerseys	3-0			õ₽
						& FRONT
						OPERATIONS OFFICE
						FR
						ΗΞ
						Ň
						0

Days of the Week: Monday (0-2); Tuesday (1-1); Wednesday (9-2); Thursday (2-2); Friday (7-7); Saturday (8-1); Sunday (6-1)

THELAST TIME... WARRIORS

OPPONENT

Played an overtime game	2/11/2018 vs. 5	SBL (W, 131-127)
Played a double-overtime game		(W, 128-126 in 2 OT)
,		
Scored 120-plus points	3/20/19 vs. CCG (120)	3/20/19 vs. CCG (120)
Scored 80-or-fewer points	2/8/19 at SLC (78)	2/8/19 at SLC (78)
Scored 40-plus points in a quarter	12/1/18 vs. TEX (40, 2nd)	12/1/18 vs. TEX (40, 2nd)
Scored 10-or-fewer points in a quarter	1/17/15 vs. GRD (10, 1st)	1/17/15 vs. GRD (10, 1st)
Outrebounded opponent by 20-or-more	12/30/18 vs. NAS (47-27)	12/30/18 vs. NAS (47-27)
Had three players with 30-plus points	Never	Never
Had two players with 30-plus points	2/11/18 (Cook, T Jones)	2/11/18 (Cook, T Jones)
Had four players with 20-plus points	11/24/2017 vs. RGV (Hamilton, Jones, Lee, Southerland)	11/24/2017 vs. RGV (Hamilton, Jones, Lee, Southerland)
Had three players with 20-plus points	3/3/19 at WCB (Davis, Morris, Cleveland)	3/3/19 at WCB (Davis, Morris, Cleveland)
Had four players with 10-plus rebounds	Never	Never
Had three players with 10-plus rebounds	12/1/18 vs. TEX (Palmer, Derrickson, Davis)	12/1/18 vs. TEX (Palmer, Derrickson, Davis)
Had all five starters score double figures	2/13/19 at RAP (Gbinije, Derrickson, Davis, Morris, Cleveland)	2/13/19 at RAP (Gbinije, Derrickson, Davis, Morris, Cleveland)
Had seven players score double figures 3/20	0/19 vs. CCG (Lee, Derrickson, Gbinije, Morris, Smailagic, Cherry, Nunn)	3/20/19 vs. CCG (Lee, Derrickson, Gbinije, Morris, Smailagic, Cherry, Nunn)
Had a player score 50-59 points	Never	Never
Had a player score 40-49 points	3/18/18 vs. NAS (Jabari Brown, 40)	3/18/18 vs. NAS (Jabari Brown, 40)
Had a player score 30-39 points	3/23/19 vs. ACC (Kendrick Nunn, 30)	3/23/19 vs. ACC (Kendrick Nunn, 30)
Had a player with 20-plus rebounds	1/13/17 vs. SLC (Kevon Looney, 20)	1/13/17 vs. SLC (Kevon Looney, 20)
Had a player with 15-19 rebounds	3/6/18 vs. SXF (Chris Boucher, 15)	3/6/18 vs. SXF (Chris Boucher, 15)
Had a player with 15-plus assists	3/15/18 at RGV (Jeremy Pargo, 16)	3/15/18 at RGV (Jeremy Pargo, 16)
Had a player with a triple-double	11/10/18 vs. IWA (Darius Morris- 25 pts, 10 reb, 10 ast)	11/10/18 vs. IWA (Darius Morris- 25 pts, 10 reb, 10 ast)
Had a player with 20 points/20 rebounds	Never	Never
Had a four-point play	1/30/19 at MHU (Kendrick Nunn)	1/30/19 at MHU (Kendrick Nunn)

NBA G LEAGUE TEAMS



Date	Орр.	W/L	Score	Rec.	Att.	SCW Pts.	SCW Reb.	SCW Ast.	Opp. Pts.	Opp. Reb.	Opp. Ast.
11/3	at NAS	W	118-108	1-0	2,215	Lee 26	Toscano-Anderson	7Cleveland/Derrickson/	Morris 3King 22	Jok 10	Melton 5
11/7	vs. STO	W	123-104	2-0	2,476	Lee 28	Lee 8	Cherry/Morris 5	5 Lucas 29	Hearn 9	Williams 7
11/9	at ACC	W	103-97	3-0	1,208	Derrickson 23	Cherry 10	Cherry/Morris 4	Motley/Bennett 23	Motley 16	Boatright 5
11/10	vs. IWA	W	109-103	4-0	2,476	Nunn 32	K. Young 15	Morris 10Bat	es-Diop/Johnson-Oc	lom 20Bates-Die	op 10 Stark 8
11/13	at NAS	W	115-112	5-0	903	Nunn 26	Derrickson 9	Derrickson/Morris	s 4 Epps 24	Epps 13	Okobo 10
11/16	vs. SBL	W	97-89	6-0	2,476	Nunn 22 To	oscano-Anderson	10 Morris 11	Williams 18	Williams 11	Machado 9
11/18	vs. NAS	W	99-92	7-0	2,476	Morris 26	Young 10	Toscano/Morris	6 Jok 24	Cooke Jr. 8	Evans 6
11/23	vs. SLC	W	110-104	8-0	2,476	Morris 24 T	oscano-Anderson	11 Morris 9	Reed 23	Reed 14	Cousins 11
11/26	at ACC	L	84-103	8-1	574	Nunn 24	Davis 11	Morris 4	Motley 24	Delgado 19	Robinson 6
11/30	vs. TEX	L	102-104	8-2	2,476	Derrickson 22	Derrickson 11	Morris 12	Macon 22Spale	ding/Antetokoun	mpo 11 Macon 8
12/1	vs. TEX	W	121-89	9-2	2,476	Nunn 21	Derrickson 12	Cherry 10	Antetokounmpo 14	Johnson 7	Macon 6
12/5	vs. SXF	W	113-102	10-2	2,476	Nunn/Lee 28	Smailagic 12	Cherry 7	Maten 35	Maten 13	Purvis 7
12/7	at SBL	L	119-120	10-3	568	Nunn/Smailagic 2	25 Smailagic 12	Cherry 6	Wear 27	Jones 8	Machado 10
12/8	vs. RGV	L	95-96	10-4	2,476	Lee 29	Smailagic 9	Cleveland 6	Hartenstein 22	Hartenstein 23	Bond Jr. 8
12/14	vs. SXF	W	94-89	11-4	2,476	Nunn 28	Davis 8	Cherry 8	Robinson 25	Stokes 13	Liggins 6
12/15	vs. ERI	W	101-100	12-4	2,476	Derrickson 27	Derrickson 13	Derrickson 4	Gillon 32	Anderson 9	Gillon 8
12/20	vs. LAK^	L	92-105	12-5	N/A	Lee 22	Davis 6	Lee 5	York 22	Jefferson 15	York/Caupain 5
12/22	vs. CTN^	W	102-91	13-5	N/A	Derrickson 21	Davis/JTA 12	Morris 6	Williams 19	Terry 10	Three with 3
12/27	at IWA	W	107-105	14-5	2,112	Nunn 24 To	oscano-Anderson	10 Morris 9	Terrell 18	Lee 15	Stark 9
12/28	at IWA	W	97-77	15-5	2,318	Derrickson 25	Cleveland 10	Cherry 4	Johnson-Odom 21	Lee 11	Stark 6
12/30	vs. NAS	W	111-103	16-5	2,476	Nunn 25 T	oscano-Anderson	9 Cherry 8	Jok 25	Stuteville 7	Obasohan 5
1/3	at RGV	L	97-89	16-6	3,823	Lee 22	Cherry 10	Morris 8	Edwards 20	Hartenstein 14	Payton II 10
1/5	at TEX	W	121-116	17-6	5,972	Lee 23	Davis 9	Morris 7 De	entmon/Spalding 2	5 Spalding 11	Macon 7
1/10	at AUS	W	87-84	18-6	2,072	Davis 17 Tos	cano-Anderson/You	ung 11 Cherry 6	Metu 23	Metu 13	Johnson 5
1/12	at RGV	W	92-91	19-6	4,539	Davis 20	Evans 8	Cherry 8	Caboclo 20	Hartenstein 15	Payton II 9
1/16	vs. AUS	W	116-82	20-6	2,476	Lee 20	Lee 7	Cherry/Nunn 7	Walker IV	Metu II	, Metu/McCamey/Brimal
1/18	vs. SLC	W	106-97	21-6	2,476		Toscano-Anderson 8	,	Bluiett 24	Bluiett/Haas 6	
1/20	at OKL	W	113-103	22-6	2,476	Nunn 24	Lee 10	Gbinije 6	Burton/Solomon 18	SOlomon 11	Gaddy 6
1/22	at SXF	L	103-96	22-7	1,446	Nunn 21	Cleveland 9	Cleveland 6	Robinson 24	Terry 15	Palo 7
1/25	at STO	L	105-104	22-8	3,748	Nunn 30	Davis 9	Evans 5	Ochefu 23	, Ochefu 12	Vincent 6
1/27	vs. SBL	W	111-93	23-8	2,476		Toscano-Anderson 9	P Toscano-Anderson		Williams 12	Machado 9
1/30	at MHU	W	110-91	24-8	4,822	Nunn 30	Toscano-Anderson I		Watanabe 18	Casey 9	Phillip 6
2/1	at OKL	L	116-102	24-9	1,764	Lee 29		Foscano-Anderso		Solomon 11	Gaddy/Wells 7
2/6	vs. STO	w	95-88	25-9	2,476	Nunn 21	Davis 13	Cherry/Evans 5		Reynolds 10	Demps/Sullivan 4
2/8	at SLC	L	102-78	25-10	6,530	Smailagic/Young		Morris 8			w10 Mitrou-Long 5
2/10	at FWN	w	114-104	26-10	3,805	Davis 26	Davis 13	Cherry 5	Gray 23	Johnson 11	Reed 7
2/13	at RAP	W	114-111	27-10	1,396	Morris 20	Cleveland 8	Morris 6	Miller 24	Cooke Jr. 17	Adams 10
2/20	at STO	L	117-112	27-11	1,438	Morris 20	Davis 13	Morris 5	Demps 26	Swanigan 18	Demps 7
2/24	vs. OKL	W	124-114	28-11	14,237	Lee 26	3 tied for 6	Morris 8	Hopson 22	Hervey 8	Hopson 7
2/27	vs. GRD	L	109-99	28-12	2,476	Cleveland 26	Cleveland 10	Morris/Nunn 4	Thornton 28	,	Whitehead/Smith 5
3/1	vs. GRD	W	114-93	29-12	2,476	Davis/Derrickson 1		Morris 13	Carter 22	Phillip 10	Carter 6
3/3	at WCB	L	120-105	29-12	2,709	Davis/Demckson Davis 24	Davis 13	Cherry/Morris 6		Sampson 10	Lemon Jr. 14
3/6	atWIS	W	107-92	30-13	3,289		Toscano-Anderson 14		Wood 23	Wood 13	Munford 7
			107-92		3,289 1,385		Ioscano-Anderson 14 Ieveland/Toscanc		vvooa 23 annahs/Watanabe 17		Carter 8
3/8	at MHU	L		30-14				,			
3/13	vs. GBO	W	101-97	31-14	2,476	Nunn 24	3 tied with 9	Morris 6	Onuaku 21 Trico II 21	Onuaku 14 Huostia 0	Gillon 7
3/15	vs. AUS	L	111-107	31-15	2,476		Toscano-Anderson		Trice II 21	Huestis 9	Trice II 11
3/18	at SBL	L	113-108	31-16	562		Foscano-Anderson 1		Allen 18	Hawes 11	Machado 11
	vs. CCG	W	120-116	32-16	2,476		Toscano-Anderson			Lydon 13	Howard 6
3/20											
3/20 3/22 3/23	vs. ACC vs. ACC	W	113-109 112-110	33-16 34-16	2,476 2,476	Smailagic 21 Nunn 30	Smailagic 11 Morris 8	Morris 4 Morris/Cleveland	Motley 28	Delgado 17 Delgado 15	Delgado 5 Motley 5

SEASON



WARRIORS/OPPONENTS 2018-19 GAME-BY-GAME STATISTICS

																- POI	NTS							
			NITC							TO (D				DA					BREAK		2557	DENC		SC SE
		POI	NTS	R	EB	AS	S I	SI	L	10 (P	TS OFF)	В	KL	PA	INT	CHA	ND NCE	FASI	BREAK		ADS	BENC	H PTS	SEASON
Date	Opponent	scw	OPP	SCW	OPP	scw	OPP	SCW	OPP	SCW	OPP	scw	OPP	scw	OPP	SCW	OPP	SCW	OPP	scw	OPP	scw	OPP	ULE
11/3	at NAS (W)	118	108	34	42	20	18	15	5	15 (24)	22 (30)	2	2	54	40	19	21	5	4	18	9	53	29	
11/7	vs. STO (W)	123	104	48	37	22	20	8	6	15 (10)	16 (20)	6	3	40	44	11	10	14	0	37	-	56	58	S
11/9	at ACC (W)	103	97	48	45	15	20	6	6	12 (4)	16 (19)	7	3	36	58	17	10	8	10	6	11	48	41	C K
11/10	vs. IWA (W)	109	103	59	37	29	21	5	6	13 (18)	7 (12)	8	8	66	38	17	15	16	14	10	8	47	27	SCW/KPA HISTORY
11/13	at NAS (W)	115	112	47	38	29	30	16	7	15 (19)	23 (36)	6	5	68	42	26	2	6	8	9	18	46	27	PA
11/16	vs. SBL (W)	97	87	49	42	23	17	7	9	21 (20)		12	4	62	58	16	20	17	13	13	4	51	25	SIH
11/18	vs. NAS (W)	99	92	48	25	21	26	10	17	31 (37)	20 (25)	6	8	46	46	16	2	14	11	24	2	19	28	TO
11/23	vs. SLC (W)	110	104	44	43	23	29	12	7	17 (21)	22 (27)	2	7	56	56	19	12	17	17	7	12	46	30	RY
11/26	at ACC (L)	84	103	46	55	14	18	16	4	12 (8)	28 (21)	3	6	30	50	22	11	15	11	6	23	43	29	
11/30	vs. TEX (L)	102	104	41	49	33	25	8	7	12 (8)	11 (15)	5	7	52	32	7	15	19	12	6	11	43	33	
12/1	vs. TEX (W)	121	89	58	41	26	21	10	7	16 (16)	21 (32)	6	4	60	44	24	11	18	10	34	4	52	51	_
12/5	vs. SXF (W)	113	102	53	38	22	21	10	11	21 (24)	17 (26)	1	4	50	60	17	14	18	7	12	6	65	38	BAS
12/7	at SBL (L)	119	120	40	32	21	33	17	12	21 (22)		8	3	58	40	21	12	15	22	6	12	51	39	BASKETBALL OPERATIONS & FRONT OFFICE
12/8	vs. RGV (L)	95	96	39	59	19	23	12	7	11 (17)	28 (29)	6	13	44	44	13	12	13	9	6	11	24	22	FR
12/14	vs. SXF (W)	94	89	41	45	25	17	8	8	19 (28)		3	9	42	44	9	18	19	11	13	8	34	22	FRON
12/15	vs. ERI (W)	101	100	63	47	17	16	13	8	19 (22)	• •	5	7	54	38	21	14	9	15	8	11	53	25	
12/20	vs. LAK (L)	92	105	37	54	19	25	10	6	17 (22)	23 (20)	5	9	50	50	15	13	20	18	4	24	37	26	ŦŔ
12/22	at CTN (W)	102	91	50	45	16	15	7	7	18 (12)	22 (27)	2	9	58	48	18	6	20	25	22	6	44	29	E A
12/27	at IWA (W)	107	105	51	48	27	21	12	7	12 (13)	16 (12)	6	5	48	52	15	8	18	21	7	11	53	43	9
12/28	at IWA (W)	97	77	59	37	16	16	10	12	22 (20)		4	6	50	44	18	8	14	16	20	1	29	41	S
12/30	vs. NAS (W)	111	103	47	27	26	20	8	12	23 (25)		5	1	60	34	12	9	15	8	16	3	49	50	
1/3	at RGV (L)	89	97	39	50	22	30	11	10	19 (14)	23 (32)	4	12	38	56	6	12	16	16	5	17	36	13	
1/5	at TEX (W)	121	116	40	38	24	22	8	11	• •	20 (25)	4	9	54	50	17	19	20	33	13	15	51	36	
1/10	at AUS (W)	87	84	45	46	19	17	15	10	19 (11)	25 (30)	4	10	48	40	14	9	8	4	14	4	37	27	6
1/12	at RGV (W)	92	91	42	54	24	22	16	8	16 (20)		5	15	48	48	6	9	6	10	17	8	28	21	2019-20 SCW ROSTER
1/16	vs. AUS (W)	116	82	46	40	23	16	18	5	14 (13)	27 (43)	3	8	62	38	18	4	17	8	40	1	46	40) R(
1/18	vs. SLC (W)	106	97	42	34	26	17	10	14	24 (34)		4	5	48	46	10	17	14	23	30	2	51	27	-20 DST
1/20	at OKL (W)	113	103	48	36	28	18	7	14		13 (23)	1	5	26	44	9	19	5	12	23	0	51	37	Ę
1/22	at SXF (L)	96	103	45	41	26	23	10	13	18 (27)	18 (15)	6	6	30	52	17	2	21	32	1	21	53	37	
1/25	at STO (L)	104	105	41	40	23	23	11	8	17 (17)	24 (29)	5	2	54	38	10	12	14	8	10	7	59	34	
1/27	vs. SBL (W)	111	93	44	46	28	23	11	2	12 (9)	19 (21)	11	3	42	44	11	14	21	5	19	10	45	28	
1/30	at MHU (W)	110	91	50	34	19	20	9	9	20 (24)		5	6	46	52	17	11	19	19	26	0	48	33	
2/1	at OKL (L)	102	116	44	45	25	29	13	12	16 (15)	18 (22)	7	9	58	64	20	11	8	16	2	17	33	53	201
2/6	vs. STO (W)	95	88	54	47	165	17	11	10	19 (12)	23 (25)	4	10	60	28	21	12	6	5	16	11	43	20	요 일
2/8	at SLC (L)	78	102	32	45	17	22	6	3	12 (9)	17 (19)	6	11	50	38	15	9	8	7	2	28	38	40	2018-19 SEASON REVIEW
2/10	at FWN (W)	114	104	53	44	22	22	12	9	18 (20)		8	3	74	54	18	21	10	13	18	2	41	29	N EA
2/13	at RAP (W)	114	111	41	48	19	24	14	7	14 (11)	18 (15)	7	2	58	48	16	17	19	9	11	4	37	26	ğ
2/20	at STO (L)	112	117	39	48	22	22	8	6	16 (19)	21 (30)	11	6	42	62	18	23	12	12	9	16	52	22	2
2/24	vs. OKL (W)	124	114	37	39	22	25	11		15 (19)	21 (26)	8	2	50	50	20	13	18	10	14	1	63	36	
2/27	vs. GRD (L)	99	109	46	51	17	18	16	13	19 (25)		8	6	40	46	12	9	19	6	0	21	55	27	
3/1	vs. MHU (W)		93	45	42	32	19	12	8	16 (13)	24 (19)	8	6	80	40	16	13	31	9	10	26	49	31	
3/3	at WCB (L)	105	120	44	40	25	26	7	6	14 (19)	14 (17)	3	5	56	44	13	10	15	8	0	20	50	37	
3/6	at WIS (W)	107	92	57	47	33	21	9	3	14 (13)	18 (15)	5	6	46	52	11	9	21	16	29	3	48	13	ъĘ
3/8	at MHU (L)	94	109	41	49	19	16	7	8	17 (20)	16 (14)	3	9	38	50	12	19	7	10	4	24	37	36	IST
3/13	vs. GBO (W)	101	97	53	45	23	23	15	8	20 (17)	21 (19)	6	5	56	36	16	8	18	18	12	5	52	47	FRANCHISE
3/15	vs. AUS (L)	107	111	40	44	15	29	16	7	15 (6)	22 (30)	3	4	58	52	13	14	20	7	11	6	36	26	≺ SE
3/18	at SBL (L)	108	113	46	50	31	33	12	7		22 (24)	4	5	38	42	7	8	28	37	5	17	39	48	
3/20	vs. CCG (W)	120	116	37	48	36	21	9	7	17 (16)	19 (19)	9	3	44	54	7	22	8	12	18	5	47	26	
3/22	vs. ACC (W)	113	109	40	38	20	24	12	5	12 (13)	20 (29)	4	4	64	44	9	14	18	9	7	19	57	31	0
3/23	vs. ACC (W)	112	110	44	44	21	22	11	10	18 (18)	14 (21)	10	4	54	50	10	19	13	11	3	9	42	22	COMMUNIT
3/29(P)	vs. OKL (W)	117	102	42	48	29	22	11	12	14 (14)	22 (18)	3	8	48	52	10	7	13	12	27	2	62	47	<u>l</u>
4/2 (P)	at RGV (L)	125	144	41	56	25	22	16	17	25 (29)	26 (27)	6	6	70	52	17	30	12	11	8	28	65	49	Ę

NBA G LEAGUE TEAMS

COMMUNITY



SEASON

SCW/KPA HISTORY

BASKETBALL OPERATIONS & FRONT OFFICE

WARRIORS/OPPONENTS 2018-19 GAME-BY-GAME STATISTICS - POINTS PER QTR/HALF

			1st Q	TR		2nd G	XTR		3rd G	TR		4th Q	TR		1st HA	LF		1-3 QT	R		2nd I	HALF	
Date C	Opponent	W/L	scw	орр	+/-	scw	орр	+/-	scw	орр	+/-	scw	opp	+/-	scw	орр	+/-	scw	орр	+/-	scw	орр	+/-
11/3	at NAS	W	29	28	+]	25	27	-2	37	23	+14	27	30	-3	54	55	-1	91	78	+13	64	53	+]]
11/7	vs. STO	W	36	19	+17	43	26	+17	23	31	-8	21	28	-7	79	45	+34	102	76	+26	44	59	-15
11/9 11/10	at ACC vs. IWA	W	21 31	27 23	-6 +8	21 25	23 29	-2 -4	28 19	26 22	+2	33 34	21 29	+12 +5	42 56	50 52	-8 +4	70 75	76 74	-6 +1	61 53	47 51	+14 +2
11/13	at NAS	W	24	36	-12	33	29	+4	32	22	+10	26	25	+1	57	65	-8	89	87	+2	58	47	+11
11/16	vs. SBL	W	24	23	+]	28	18	+10		24	-11	32	24	+8	52	4]	+]]	65	65	0	45	48	+8
11/18 11/23	vs. NAS vs. SLC	W	31 26	21 27	+10 -1	30 21	20 19	+10 -2	18 31	28 26	-10 +5	20 34	23 30	-3 +4	61 45	41 48	+20	79 86	69 84	+10 +2	38 65	51 56	-13 +9
11/26	at ACC	L	21	29	-8	24	28	-4	15	18	-3	24	28	-4	45	57	-12	60	75	-15	39	46	-7
11/30	vs. TEX	L	27	28	-1	22	28	-6	30	27	+3	23	21	+2	49	56	-7	79	83	-4	53	48	+5
12/1 12/5	vs. TEX vs. SXF	W	26 31	24 30	+2 +]	40 31	20 24	+20+7	27	19 28	+8 -5	28 28	26 20	+2 +8	66 62	44 54	+22 +8	93 85	63 82	+30 +3	55 51	45 48	+10 +3
12/3	at SBL	L	32	37	-5	26	23	+3	29	31	-2	32	29	+3	58	60	-2	87	91	-4	61	60	+1
12/8	vs. RGV	L	23	19	+4	25	32	-7	21	26	-5	26	19	+7	48	51	-3	69	77	-8	47	45	+2
12/14 12/15	vs. SXF vs. ERI	W	26 19	26 29	0 -10	17 33	21 20	-4 +13	27 21	24 23	+3 -2	24 28	18 28	+6 0	43 52	47 49	-4 +3	70 73	71 72	-l +l	51 49	42 51	+9 -1
	vs. LAK^	L	24	29	-5	23	27	-4	18	25	-7	27	24	+3	47	56	-9	65	81	-16	45	49	-4
	at CTN^	W	21	25	-4	35	16	+19	24	26	-2	22	24	-2	56	41	+15	80	67	+13	46	50	-4
	at IWA at IWA	W	29 22	26 14	+3 +8	27 28	27 28	0 0	23 21	30 22	-7 -1	28 26	22 13	+6 +13	56 50	53 47	+3 +3	79 71	83 64	-4 +7	51 47	52 35	-1 +12
	vs. NAS	Ŵ	34	27	+7	29	30	-1	18	25	-7	30	21	+9	63	57	+6	81	82	-1	48	46	+2
1/3	at RGV	L	20	18	-2	17	36	-19	31	14	+17	21	29	-8	37	54	-17	68	68	0	51	43	+8
1/5 1/10	at TEX at AUS	W	37 22	34 18	+3 +4	28 31	20 25	+8 +6	24 17	45 21	-21 -4	32 17	17 20	+15 -3	65 53	54 43	+]] +]0	89 70	99 64	-10 +4	56 34	62 41	-6 -7
1/12	at RGV	Ŵ	27	27	0	25	19	+6	27	23	+4	13	22	-9	52	46	+6	79	69	+10	40	45	-5
1/16	vs. AUS	W	27	20	+7	26	16	+10	31	22	+9	32	24	+8	53	36	+17	84	58	+26	63	46	+17
1/18 1/20	vs. SLC at OKL	W	25 27	22 20	+3 +7	35 38	17 26	+18 +12	28 18	21 23	+7 -5	18 30	37 34	-19 -4	60 65	39 46	+21 +19	88 83	60 69	+28 +]4	46 48	58 57	-12 -9
1/20	at SXF	L	23	22	+]	23	41	-18	25	19	+6	25	21	+4	46	63	-17	71	82	-]]	50	40	+10
1/25	at STO	L	25	27	-2	27	26	+]	29	24	+5	23	28	-5	52	53	-1	81	77	+4	52	52	0
1/27 1/30	vs. SBL at MHU	W	23 29	27 23	-4 +6	33 25	19 13	+14 +12	27 25	28 26	-1 -1	28 31	19 29	+9 +2	56 54	46 36	+10 +18	83 79	74 62	+9 +17	55 56	47 55	+8 +]
2/1	at OKL	L	29	27	-5	32	33	-l	24	26	-2	24	30	-6	54	60	-6	78	86	-8	48	56	-8
2/6	vs. STO	W	13	17	-4	32	14	+18	22	30	-8	28	27	+]	45	31	+14	67	61	+6	50	57	-7
2/8	at SLC	L	18 30	28 19	-10	22 20	18	+4 -1	21 29	28 27	-7 +2	17 35	28	-11 -2	40 50	46 40	-6	61 79	74	-13 +12	38	56	-18 O
2/10 2/13	at FWN at RAP	W	26	26	+11 O	31	21 30	+]	36	28	+∠ +8	21	37 27	-2	57	56	+10 +]	79 93	67 84	+9	64 57	64 55	+2
2/20	at STO	Ľ	28	23	+5	28	35	-7	26	34	-8	30	25	+5	56	58	-2	82	92	-10	56	59	-3
2/24	vs. OKL	W	29	25	+4	35	27	+8	31	34	-3	29	28	+]	64	52 59	+12	95	86	+9 -4	60	62	-2
2/27 3/1	vs. GRD vs. MHU	L	15 22	30 29	-15 -7	26 29	29 24	-3 +5	37 34	23 17	+14 +17	21 29	27 23	-6 +6	41 51	59 53	-18 -2	78 85	82 70	-4 +15	58 63	50 40	+8 +23
3/3	at WCB	Ľ	22	39	-17	30	23	+7	20	26	-6	33	32	+1	52	62	-10	72	88	-16	53	58	-5
3/6	at WIS	W	31	18	+13	27	27	0	31	18	+13	18	29	-11	58	45	+13	89	63		49	47	+2
3/8 3/13	at MHU vs. GBO	L W	25 28	30 21	-5 +7	19 24	30 22	-11 +2	32 20	28 26	+4 -6	18 29	21 28	-3 +1	44 52	60 43	-16 +9	76 72	88 69	-12 +3	50 49	49 54	+1 -5
3/15	vs. AUS	L	25	31	-6	30	21	+9	32	27	-0 +5	20	32	-12	55	52	+3	87	79	+8	52	59	-7
3/18	at SBL	L	31	35	-4	24	22	+2	23	24	-1	30	32	-2	55	57	-2	78	81	-3	53	56	-3
3/20 3/22	vs. CCG vs. ACC	W	38 22	23 31	+15 -9	31 25	36 31	-5 -6	33 35	30 25	+3 +10	18 31	27 22	-9 +9	69 47	59 62	+10 -15	102 82	89 87	+13 -5	51 66	57 47	-6 +19
3/22	vs. ACC	W	28	32	-4	31	30	+1	27	27	0	26	21	+9	59	62	-3	86	89	-3	53	48	+19
3/29	vs OKL (P) W	34	23	+9	43	27	+16	22	34	-12	18	18	0	77	50	+27		84	+15	40	52	-12

WARRIORS/OPPONENTS 2018-19 GAME-BY-GAME STATISTICS

Opponent	SEASON RECORD W-L	HOME W-L	DATE (SCORE)	AWAY W-L	DATE (SCORE)	
AGUA CALIENTE	3-1	2-0	3/22 (113-109); 3/23 (112-110)	1-1	11/9 (103-97); 11/26 (84-103)	
AUSTIN	2-1	1-1	1/16 (116-82); 3/15 (107-111)	1-0	1/10 (87-84)	
CANTON	1-0			1-0	12/22 (102-91)	нŖ
CAPITOL CITY	1-0	1-0	3/20 (120-116)			FRANCHISI
ERIE	1-0	1-0				ORY
FORTWAYNE	1-0		12/15 (101-100)	1-0	2/10 (114-104)	m
GRAND RAPIDS	0-1	O-1	2/27 (99-109)			
GREENSBORO	1-0	1-0	3/13 (101-97)			0
IOWA	3-0	1-0	11/10 (109-103)	2-0	12/27 (107-105); 12/28 (97-77)	<u>No</u>
LAKELAND	0-1	O-1	12/20 (92-105)			OMMUNITY
MEMPHIS	1-2	1-0	3/1 (114-93)	1-1	1/30 (110-91); 3/8 (94-109)	T
NORTHERN ARIZONA	4-0	2-0	11/18 (99-92); 12/30 (111-103)	2-0	11/3 (118-108); 11/13 (115-112)	\prec
OKLAHOMA CITY	3-1	1-0	2/24 (124-114); 3/29 (117-102) - P	1-1	1/20 (113-103); 2/1 (102-116)	
RAPTORS	1-0			1-0	2/13 (114-111)	z
RIO GRANDE VALLEY	1-3	O-1		1-2	1/3 (89-97); 1/12 (92-91); 4/2 (125-144) - P	NBA J
SALT LAKE CITY	2-1	2-0	12/8 (95-96)	O-1	2/8 (78-102)	A G LEAGUE TEAMS
SIOUX FALLS	2-1	2-0	11/23 (110-104); 1/18 (106-97)	0-1	1/22 (96-103)	MS
SOUTH BAY	2-2	2-0	12/5 (113-103); 12/14 (94-89)	0-2	12/7 (119-120); 3/18 (108-113)	GUE
STOCKTON	2-2	2-0	11/16 (97-89); 1/27 (111-93)	0-2	1/25 (104-105); 2/20 (112-117)	
TEXAS	2-1	1-1	11/7 (123-104); 2/6 (95-88)	1-0	1/5 (121-116)	
WINDY CITY	0-1		11/30 (102-104); 12/1 (121-89)	0-1	3/3 (105-120)	
WISCONSIN	1-0			1-0	3/6 (107-92)	

WARRIORS/OPPONENTS 2018-19 GAME-BY-GAME STATISTICS

FersFersFersSersspaceVMSMSmSmSmSmSmSmSmSMSmSmSmSmSmSmSmSmSmSMSmSmSmSmSmSmSmSmSmSMSmSmSmSmSmSmSmSmSmSMSmSmSmSmSmSmSmSmSmSMSmSmSmSmSmSmSmSmSmSMSmSmSmSmSmSmSmSmSmSMSmSmSmSmSmSmSmSmSmSMSmSmSmSmSmSmSmSmSmSMSmSmSmSmSmSmSmSmSmSMSmSmSmSmSmSmSmSmSmSMSmSmSmSmSmSmSmSmSmSMSmSmSmSmSmSmSmSmSmSMSmSmSmSmSmSmSmSmSmSMSmSmSmSmSmSmSmSmSmSMSmSmSmSmSmSmSmSmSmSMSmSmSmSmSm
W 556 500 355 394 773 774 1 13 W 534 451 571 312 650 741 16 10 W 386 424 273 167 763 .618 6 4 W 473 531 250 439 750 727 6 18 W 474 A09 244 125 733 833 6 2 W 429 506 286 353 889 800 8 12 L 377 500 258 385 588 639 8 10 L 370 500 258 385 588 639 8 10 L 370 500 258 385 588 639 8 11 L 370 581 33 367 700 633 8 11
W5344515713126507411610W38642427316776361864W470409346364571760912W473531250439750727618W44040921412573383362W54846860022662555097L377500258385588639810L4774293124196676331013W474373306160769725114W48839320019483380647L530564310517733680915W40238413825010094189W402384138275647.852411L41946220022675089757W40844623118284285364W42943443532822273747456W5504418221001112W4053893541228677271011L419 <t< td=""></t<>
W 386 424 273 167 763 618 6 4 W 490 409 346 364 571 760 9 12 W 473 531 250 439 750 727 6 18 W 440 409 214 125 733 833 6 2 W 548 468 600 226 625 550 9 7 W 429 506 286 353 889 800 8 12 L 317 500 258 355 588 639 8 10 L 317 429 320 194 833 806 4 7 L 530 564 310 517 733 680 9 15 L 344 485 333 367 700 633 8 11 W 402 384 138 250 1000 944 85 7 W 402 384 138 222 750 87 7 7 W 405 388 232 250
W490409346364571760912W473531250439750727618W44040921412573383362W54846860022662555097W429506286353889800812L317500258385588639810L4774293124196676331013W44839320019483380647L530564310517733680915L344485333367700633811W44639038125010009189W40238413827564785777W40844623118284285364W4053882382227508757W40538823822273747456W4754593452828677271011W500474368632750914L3754593452828677271011W500375 <t< td=""></t<>
W 473 531 .250 439 .750 .727 6 18 W 440 409 .214 .125 .733 .833 6 .2 W .548 .468 .600 .226 .625 .550 9 .7 W .429 .506 .286 .353 .889 .800 .8 .12 L .317 .500 .258 .385 .588 .633 .10 .13 W .474 .373 .306 .160 .769 .725 .1 .4 W .488 .393 .200 .194 .833 .806 .4 .7 L .530 .564 .310 .517 .733 .680 .9 .15 L .344 .485 .333 .367 .700 .633 .8 .11 W .402 .384 .238 .222 .757 .875 .7 W .403 .446 .231 .82 .867
W4404.09.214.125.733.833.6.2W.548.468.600.226.625.550.9.7W.429.506.286.353.889.800.8.12L.317.500.258.385.588.639.8.10L.477.429.312.419.667.633.10.13W.474.373.306.160.769.725.11.4W.488.333.307.700.633.8.11L.530.564.310.517.733.680.9.15L.344.485.333.367.700.633.8.11W.402.384.138.275.647.852.4.11L.419.462.200.226.750.897.5.7W.408.446.231.182.842.853.6.4W.407.388.238.222.737.474.5.6W.500.405.444.68.822.507.9.14L.375.459.294.278.737.478.5.5W.411.436.179.286.692.591.5.10W.500.474.458.330.88.3.8.3W.415
W 548 .468 .600 .226 .550 9 7 W .429 .506 .286 .353 .889 .800 .8 .12 L .317 .500 .258 .385 .588 .639 .8 .10 L .477 .429 .312 .419 .667 .633 .10 .13 W .474 .373 .306 .160 .769 .725 .11 .4 W .488 .393 .200 .194 .833 .806 .4 .7 L .530 .564 .310 .517 .733 .680 .9 .15 L .344 .485 .333 .367 .000 .83 .1 .1 W .402 .384 .138 .225 .47 .852 .4 .1 L .419 .462 .200 .226 .750 .89 .4 .12 W .405 .388 .238 .222 .737 <
W 429 506 286 353 889 800 8 10 L 317 500 258 385 588 639 8 10 L 477 429 312 419 667 633 10 13 W 474 373 306 160 769 725 11 4 W 488 393 200 194 833 806 4 7 L 530 564 310 517 733 680 9 15 L 344 485 333 367 700 633 8 11 W 402 384 138 275 647 .852 4 11 L 419 462 200 222 737 474 5 6 W 405 345 282 867 727 10 11 W
L .317 .500 .258 .385 .588 .639 .8 10 L .477 .429 .312 .419 .667 .633 10 .13 W .488 .373 .306 .160 .769 .725 .1 .4 W .488 .393 .200 .194 .833 .806 .4 .7 L .530 .564 .310 .517 .733 .680 .9 .15 L .344 .485 .333 .367 .700 .633 .8 .11 W .402 .384 .138 .275 .647 .852 .4 .11 L .419 .462 .200 .226 .750 .897 .5 .7 W .408 .446 .231 .182 .842 .853 .6 .412 W .405 .459 .243 .367 .727 .10 .11 L .375 .459 .345 .282 .877
L.477.429.312.419.667.6331013W.474.373.306.160.769.725II.4W.488.393.200.194.833.806.4.7L.530.564.310.517.733.680.9.15L.344.485.333.367.700.633.8.11W.446.390.381.250.1000.941.8.9W.402.384.138.275.647.852.4.11L.419.462.200.226.750.897.5.7W.408.446.231.182.842.853.6.4W.407.388.238.222.737.474.5.6W.570.405.474.368.632.750.9.14L.375.459.345.282.867.727.10.11W.500.494.455.429.808.763.10.9W.413.436.179.286.692.591.5.10W.413.436.179.286.692.591.5.10W.413.436.179.286.692.591.5.10W.413.436.179.257.857.870.9.12 <tr< td=""></tr<>
W 474 373 306 160 769 725 11 4 W 488 393 200 194 833 806 4 7 L 530 564 310 517 733 680 9 15 L 344 485 333 367 700 633 8 11 W 446 390 381 250 1000 941 8 9 W 402 384 138 275 647 .852 4 11 L 419 462 200 226 750 897 5 7 W 408 446 231 182 842 853 6 4 W 405 388 238 222 737 474 5 6 W 405 389 345 282 867 727 10 11 W 500 494 455 429 808 763 10 9
W 488 .393 .200 .194 .833 .806 .4 .7 L .530 .564 .310 .517 .733 .680 .9 .15 L .344 .485 .333 .367 .700 .633 .8 .11 W .446 .390 .381 .250 1.000 .41 .8 .9 W .402 .384 .138 .275 .647 .852 .4 .11 L .419 .462 .200 .226 .750 .897 .5 .7 W .408 .446 .231 .182 .842 .853 .6 .4 W .405 .388 .238 .222 .737 .474 .5 .6 W .500 .494 .455 .429 .808 .763 .10 .9 W .411 .436 .179 .286 .692 .
W488.393.200.194.833.806.4.7L.530.564.310.517.733.680.9.15L.344.485.333.367.700.633.8.11W.446.390.381.2501.000.941.8.9W.402.384.138.275.647.852.4.11L.419.462.200.226.750.897.5.7W.408.446.231.182.842.853.6.4W.429.472.438.429.529.818.14.12W.405.388.238.222.737.474.5.6W.570.405.474.368.632.750.9.14L.375.459.345.282.867.727.10.11W.500.494.455.429.808.763.10.9W.415.459.294.278.377.478.5.5W.411.436.179.286.692.591.5.10W.502.398.571.333.722.733.16.11L.409.500.375.320.667.622.8.12L.472.468.381.371.800.833.13.8<
L 530 564 310 517 733 680 9 15 L 344 485 333 367 700 633 8 11 W 446 390 381 250 1000 941 8 9 W 402 384 138 275 647 .852 4 11 L 419 462 200 226 750 897 5 7 W 408 446 231 182 842 853 6 4 W 429 472 438 429 529 818 14 12 W 405 388 238 222 737 474 5 6 W 500 494 455 429 808 763 10 9 W 500 494 455 429 808 763 10 9 W 411 436 179 286 692 591 5 10
L34448533336770063381W4463903812501000941809W402384138275647.85241L419462200226750.897507W408446231182.842.85364W429472438429.529.8181412W405388.238.222.737.47456W.570405.474.368.632.750914L.375.459.345.282.867.7271011W.500.494.455.429.808.631109W.415.459.294.278.737.47855W.411.436.179.286.692.591510W.568.400.375.257.867.87099W.532.398.571.333.722.7331611L.409.500.375.320.667.622.812L.472.468.381.371.800.83313.8W.494.425.389.355.764.613W.444.391.288.826.706
W 446 390 381 250 1.000 941 8 9 W 402 384 138 275 647 .852 4 11 L 419 462 200 226 750 897 5 7 W 408 446 231 182 842 853 6 4 W 429 472 438 429 529 818 14 12 W 405 388 238 222 737 474 5 6 W 405 345 282 867 727 10 11 W 500 494 455 429 808 763 10 9 W 411 436 179 286 692 591 5 10 W 473 432 364 176 846 633 13 8 W
W 4.02 .384 .138 .275 .647 .852 .4 II L .419 .462 .200 .226 .750 .897 .5 .7 W .408 .446 .231 .182 .842 .853 .6 .4 W .429 .472 .438 .429 .529 .818 .14 .12 W .405 .388 .238 .222 .737 .474 .5 .6 W .500 .494 .455 .429 .808 .763 .10 .9 W .500 .494 .455 .429 .808 .763 .10 .9 W .411 .436 .179 .286 .692 .591 .5 .10 W .411 .436 .179 .286 .672 .8 .12 W .411 .436 .381 .371 .800 .833 <t< td=""></t<>
L .419 .462 .200 .226 .750 .897 .5 .7 W .408 .446 .231 .182 .842 .853 .6 .4 W .429 .472 .438 .429 .529 .818 .14 .12 W .405 .388 .238 .222 .737 .474 .5 .6 W .500 .405 .459 .282 .867 .727 .10 .11 W .500 .494 .455 .429 .808 .763 10 .9 W .415 .459 .294 .278 .737 .478 .5 .5 W .411 .366 .179 .286 .692 .591 .5 .10 W .473 .432 .364 .176 .846 .652 .8 .3 W .568 .400 .375 .320 .667 .622 .8 .12 L .409 .500 .375 .320
W .408 .446 .231 .182 .842 .853 .6 .4 W .405 .388 .238 .222 .737 .474 .5 .6 W .570 .405 .474 .368 .632 .750 .9 .14 L .375 .459 .345 .282 .867 .727 .10 .11 W .500 .494 .455 .429 .808 .763 .10 .9 W .415 .459 .294 .278 .737 .478 .5 .5 W .411 .436 .179 .286 .692 .591 .5 .10 W .473 .432 .364 .176 .846 .652 .8 .3 W .568 .410 .375 .257 .867 .870 .9 .9 W .532 .398 .571 .333 .722 .733 .16 .11 L .472 .468 .381 .371
W .429 .472 .438 .429 .529 .818 14 .12 W .405 .388 .238 .222 .737 .474 .5 .6 W .570 .405 .474 .368 .632 .750 .9 .14 L .375 .459 .345 .282 .867 .727 .10 .11 W .500 .494 .455 .429 .808 .763 .10 .9 W .415 .459 .294 .278 .737 .478 .5 .10 W .411 .436 .179 .286 .692 .591 .5 .10 W .473 .432 .364 .176 .846 .652 .8 .3 W .558 .410 .375 .257 .867 .870 .9 .9 W .532 .398 .571 .333 .722 .733 .16 .11 L .472 .468 .381 .371
W .405 .388 .238 .222 .737 .474 .5 .6 W .570 .405 .474 .368 .6.32 .750 .9 .14 L .375 .459 .345 .282 .867 .727 .10 .11 W .500 .494 .455 .429 .808 .763 .10 .9 W .415 .459 .294 .278 .737 .478 .5 .5 W .411 .436 .179 .286 .692 .591 .5 .10 W .473 .432 .364 .176 .846 .652 .8 .3 W .568 .410 .375 .257 .867 .870 .9 .9 W .532 .398 .571 .333 .722 .733 .16 .11 L .472 .468 .381 .371 .800 .833 .13 .8 W .494 .425 .389 .385
W .570 .405 .474 .368 .632 .750 9 14 L .375 .459 .345 .282 .867 .727 10 11 W .500 .494 .455 .429 .808 .763 10 9 W .415 .459 .294 .278 .737 .478 .5 .5 W .411 .436 .179 .286 .692 .591 .5 10 W .473 .432 .364 .176 .846 .652 .8 .3 W .568 .410 .375 .257 .867 .870 .9 .9 W .532 .398 .571 .333 .722 .733 .16 .11 L .409 .500 .375 .320 .667 .622 .8 .12 L .472 .468 .381 .371 .800 .833 .13 .8 W .494 .425 .389 .385
L.375.459.345.282.867.7271011W.500.494.455.429.808.763109W.415.459.294.278.737.478.5.5W.411.436.179.286.692.591.5.10W.473.432.364.176.846.652.8.3W.568.410.375.257.867.870.9.9W.532.398.571.333.722.733.16.11L.409.500.375.320.667.622.8.12L.472.468.381.371.800.833.13.8W.494.425.389.385.474.750.14.10W.482.444.391.288.826.706.9.7L.447.511.300.433.750.765.6.13W.409.354.130.351.645.607.3.13L.376.486.388.324.700.643.8.11L.402.469.308.281.708.706.12.9W.500.494.429.341.812.727.12.14L.402.469.308.269.765.76.76.75 <t< td=""></t<>
W .500 .494 .455 .429 .808 .763 10 9 W .415 .459 .294 .278 .737 .478 .5 .5 W .411 .436 .179 .286 .692 .591 .5 .10 W .473 .432 .364 .176 .846 .652 .8 .3 W .568 .410 .375 .257 .867 .870 .9 .9 W .532 .398 .571 .333 .722 .733 .16 .11 L .409 .500 .375 .320 .667 .622 .8 .12 L .472 .468 .381 .371 .800 .833 .13 .8 W .494 .425 .389 .385 .474 .750 .14 .10 W .482 .444 .391 .288 .826 .706 .9 .13 L .447 .511 .300 .351
W .415 .459 .294 .278 .737 .478 .5 .5 W .411 .436 .179 .286 .692 .591 .5 .10 W .473 .432 .364 .176 .846 .652 .8 .3 W .568 .410 .375 .257 .867 .870 .9 .9 W .532 .398 .571 .333 .722 .733 .16 .11 L .409 .500 .375 .320 .667 .622 .8 .12 L .472 .468 .381 .371 .800 .833 .13 .8 W .494 .425 .389 .85 .474 .750 .14 .100 W .482 .444 .391 .288 .826 .706 .9 .13 L .447 .511 .300 .351 .645
W .411 .436 .179 .286 .692 .591 5 .10 W .473 .432 .364 .176 .846 .652 .8 .3 W .568 .410 .375 .257 .867 .870 .9 .9 W .532 .398 .571 .333 .722 .733 .16 .11 L .409 .500 .375 .320 .667 .622 .8 .12 L .472 .468 .381 .371 .800 .833 .13 .8 W .494 .425 .389 .385 .474 .750 .14 .10 W .482 .444 .391 .288 .826 .706 .9 .7 L .447 .511 .300 .433 .750 .765 .6 .13 W .409 .354 .130 .351 .645 .607 .3 .13 L .376 .486 .38 .324
W .473 .432 .364 .176 .846 .652 .8 .3 W .568 .410 .375 .257 .867 .870 .9 .9 W .532 .398 .571 .333 .722 .733 .16 .11 L .409 .500 .375 .320 .667 .622 .8 .12 L .472 .468 .381 .371 .800 .833 .13 .8 W .494 .425 .389 .385 .474 .750 .14 .10 W .482 .444 .391 .288 .826 .766 .9 .7 L .447 .511 .300 .433 .750 .455 .4 .13 W .409 .354 .130 .515 .645 .607 .3 .13 L .376 .486 .38 .217 .72 <t< td=""></t<>
W .568 .410 .375 .257 .867 .870 9 9 W .532 .398 .571 .333 .722 .733 16 11 L .409 .500 .375 .320 .667 .622 8 12 L .472 .468 .381 .371 .800 .833 13 8 W .494 .425 .389 .385 .474 .750 14 10 W .482 .444 .391 .288 .826 .706 9 .7 L .447 .511 .300 .433 .750 .765 6 13 W .409 .354 .130 .351 .645 .607 3 13 L .376 .486 .138 .400 .714 .762 4 14 W .516 .404 .227 .250 .765 .704 5 9 W .505 .456 .348 .324 .700
L .409 .500 .375 .320 .667 .622 .8 .12 L .472 .468 .381 .371 .800 .833 .13 .8 W .494 .425 .389 .385 .474 .750 .14 .10 W .482 .444 .391 .288 .826 .706 .9 .7 L .447 .511 .300 .433 .750 .765 .6 .13 W .409 .354 .130 .351 .645 .607 .3 .13 L .376 .486 .138 .400 .744 .762 .4 .14 W .516 .404 .227 .250 .765 .704 .5 .9 W .505 .456 .348 .324 .700 .643 .8 .11 L .495 .483 .385 .375 .74 .759 .10 .9 W .500 .494 .429 .341
L .409 .500 .375 .320 .667 .622 .8 .12 L .472 .468 .381 .371 .800 .833 .13 .8 W .494 .425 .389 .385 .474 .750 .14 .10 W .482 .444 .391 .288 .826 .706 .9 .7 L .447 .511 .300 .433 .750 .765 .6 .13 W .409 .354 .130 .351 .645 .607 .3 .13 L .376 .486 .138 .400 .744 .762 .4 .14 W .516 .404 .227 .250 .765 .704 .5 .9 W .505 .456 .348 .324 .700 .643 .8 .11 L .495 .483 .385 .375 .74 .759 .10 .9 W .500 .494 .429 .341
L 4.72 4.68 .381 .371 .800 .833 13 8 W .494 .425 .389 .385 .474 .750 .14 .10 W .482 .444 .391 .288 .826 .706 .9 .7 L .447 .511 .300 .433 .750 .765 .6 .13 W .409 .354 .130 .351 .645 .607 .3 .13 L .376 .486 .138 .400 .74 .762 .4 .14 W .516 .404 .227 .250 .765 .704 .5 .9 W .505 .456 .348 .324 .700 .643 .8 .11 L .495 .483 .385 .375 .74 .759 .10 .9 W .500 .494 .429 .341 .812
W .482 .444 .391 .288 .826 .706 9 7 L .447 .511 .300 .433 .750 .765 .6 .13 W .409 .354 .130 .351 .645 .607 .3 .13 L .376 .486 .138 .400 .74 .762 .4 .14 W .516 .404 .227 .250 .765 .704 .5 .9 W .505 .456 .348 .324 .700 .643 .8 .11 L .495 .483 .385 .375 .74 .759 .10 .9 W .500 .494 .429 .341 .812 .727 .12 .14 L .402 .469 .308 .281 .768 .76 .9 W .549 .409 .368 .300 .538 .706
W .482 .444 .391 .288 .826 .706 9 7 L .447 .511 .300 .433 .750 .765 .6 .13 W .409 .354 .130 .351 .645 .607 .3 .13 L .376 .486 .138 .400 .74 .762 .4 .14 W .516 .404 .227 .250 .765 .704 .5 .9 W .505 .456 .348 .324 .700 .643 .8 .11 L .495 .483 .385 .375 .74 .759 .10 .9 W .500 .494 .429 .341 .812 .727 .12 .14 L .402 .469 .308 .281 .768 .76 .9 W .549 .409 .368 .300 .538 .706
W .409 .354 .130 .351 .645 .607 3 13 L .376 .486 .138 .400 .714 .762 .4 .14 W .516 .404 .227 .250 .765 .704 .5 .9 W .505 .456 .348 .324 .700 .643 .8 .11 L .495 .483 .385 .375 .714 .759 .10 .9 W .500 .494 .429 .341 .812 .727 .12 .14 L .402 .469 .308 .281 .708 .706 .12 .9 W .549 .409 .368 .300 .538 .706 .7 .9 L .415 .488 .226 .405 .609 .11 .8 L .430 .471 .321 .370 .846 .850 <t< td=""></t<>
L .376 .486 .138 .400 .714 .762 .4 .14 W .516 .404 .227 .250 .765 .704 .5 .9 W .505 .456 .348 .324 .700 .643 .8 .11 L .495 .483 .385 .375 .714 .759 .10 .9 W .500 .494 .429 .341 .812 .727 .12 .14 L .402 .469 .308 .281 .708 .706 .12 .9 W .549 .409 .368 .300 .538 .706 .7 .9 L .415 .488 .226 .405 .769 .758 .7 .15 W .423 .414 .440 .308 .609 .609 .11 .8 L .430 .471 .321 .370 .846 .850 .9 .10 W .456 .402 .286 .302
W .516 .404 .227 .250 .765 .704 .5 .9 W .505 .456 .348 .324 .700 .643 .8 .11 L .495 .483 .385 .375 .714 .759 .10 .9 W .500 .494 .429 .341 .812 .727 .12 .14 L .402 .469 .308 .281 .708 .706 .12 .9 W .549 .409 .368 .300 .538 .706 .7 .9 L .415 .488 .226 .405 .769 .758 .7 .15 W .423 .414 .440 .308 .609 .609 .11 .8 L .430 .471 .321 .370 .846 .850 .9 .10 W .456 .402 .286 .302 .524
W .505 .456 .348 .324 .700 .643 8 II L .495 .483 .385 .375 .714 .759 I0 9 W .500 .494 .429 .341 .812 .727 I2 I4 L .402 .469 .308 .281 .708 .706 I2 9 W .549 .409 .368 .300 .538 .706 .7 9 L .415 .488 .226 .405 .769 .758 .7 .15 W .423 .414 .440 .308 .609 .609 II .8 L .430 .471 .321 .370 .846 .850 .9 10 W .456 .402 .286 .302 .524 .7H .8 13 L .448 .500 .241 .429 .786 .750 .7 .15 L .409 .494 .362 .433 .
L .495 .483 .385 .375 .74 .759 10 9 W .500 .494 .429 .341 .812 .727 12 14 L .402 .469 .308 .281 .708 .706 12 .9 W .549 .409 .368 .300 .538 .706 .7 .9 L .415 .488 .226 .405 .769 .758 .7 .15 W .423 .414 .440 .308 .609 .609 .11 .8 L .430 .471 .321 .370 .846 .850 .9 .10 W .456 .402 .286 .302 .524 .744 .8 .13 L .448 .500 .241 .429 .786 .750 .7 .15 L .409 .494 .362 .433 .625 .727 .17 .13 W .517 .466 .444 .281
W .500 .494 .429 .341 .812 .727 12 14 L .402 .469 .308 .281 .708 .706 12 9 W .549 .409 .368 .300 .538 .706 .7 9 L .415 .488 .226 .405 .769 .758 .7 .15 W .423 .414 .440 .308 .609 .609 .11 .8 L .430 .471 .321 .370 .846 .850 .9 .10 W .456 .402 .286 .302 .524 .714 .8 .13 L .448 .500 .241 .429 .786 .750 .7 .15 L .409 .494 .362 .433 .625 .727 .17 .13 W .517 .466 .444 .281 .800 .862 .16 .9 W .506 .519 .292 .412
L .402 .469 .308 .281 .708 .706 .12 .9 W .549 .409 .368 .300 .538 .706 .7 .9 L .415 .488 .226 .405 .769 .758 .7 .15 W .423 .414 .440 .308 .609 .609 .11 .8 L .430 .471 .321 .370 .846 .850 .9 .10 W .456 .402 .286 .302 .524 .714 .8 .13 L .448 .500 .241 .429 .786 .750 .7 .15 L .409 .494 .362 .433 .625 .727 .17 .13 W .517 .466 .444 .281 .800 .862 .16 .9 W .506 .519 .292 .412 .800 .542 .7 .14
W .549 .409 .368 .300 .538 .706 .7 9 L .415 .488 .226 .405 .769 .758 .7 .15 W .423 .414 .440 .308 .609 .609 .11 .8 L .430 .471 .321 .370 .846 .850 .9 .10 W .456 .402 .286 .302 .524 .714 .8 .13 L .448 .500 .241 .429 .786 .750 .7 .15 L .409 .494 .362 .433 .625 .727 .17 .13 W .517 .466 .444 .281 .800 .862 16 .9 W .506 .519 .292 .412 .800 .542 .7 .14
L .415 .488 .226 .405 .769 .758 .7 .15 W .423 .414 .440 .308 .609 .609 .11 .8 L .430 .471 .321 .370 .846 .850 .9 .10 W .456 .402 .286 .302 .524 .714 .8 .13 L .448 .500 .241 .429 .786 .750 .7 .15 L .409 .494 .362 .433 .625 .727 .17 .13 W .517 .466 .444 .281 .800 .862 .16 .9 W .506 .519 .292 .412 .800 .542 .7 .14
W .423 .414 .440 .308 .609 .609 11 8 L .430 .471 .321 .370 .846 .850 9 10 W .456 .402 .286 .302 .524 .714 8 13 L .448 .500 .241 .429 .786 .750 .7 15 L .409 .494 .362 .433 .625 .727 17 13 W .517 .466 .444 .281 .800 .862 16 9 W .506 .519 .292 .412 .800 .542 .7 14
L .430 .471 .321 .370 .846 .850 9 10 W .456 .402 .286 .302 .524 .714 8 13 L .448 .500 .241 .429 .786 .750 .7 15 L .409 .494 .362 .433 .625 .727 17 13 W .517 .466 .444 .281 .800 .862 16 9 W .506 .519 .292 .412 .800 .542 .7 14
W .456 .402 .286 .302 .524 .714 .8 .13 L .448 .500 .241 .429 .786 .750 .7 .15 L .409 .494 .362 .433 .625 .727 .17 .13 W .517 .466 .444 .281 .800 .862 .16 .9 W .506 .519 .292 .412 .800 .542 .7 .14
L .448 .500 .241 .429 .786 .750 7 15 L .409 .494 .362 .433 .625 .727 17 13 W .517 .466 .444 .281 .800 .862 16 9 W .506 .519 .292 .412 .800 .542 7 14
L .409 .494 .362 .433 .625 .727 17 13 W .517 .466 .444 .281 .800 .862 16 9 W .506 .519 .292 .412 .800 .542 7 14
W .517 .466 .444 .281 .800 .862 16 9 W .506 .519 .292 .412 .800 .542 7 14
W .506 .519 .292 .412 .800 .542 7 14
W .522 .467 .375 .355 .643 .789 9 11
P) W .462 .444 .432 .289 .833 .810 16 11

SEASON

SCW/KPA HISTORY

2018-19 NBA G LEAGUE FINAL REGULAR SEASON STANDINGS

G LEAGUE EASTERN CONFERENCE

G League Atla	G League Atlantic Division									
Team	W	L	Pct	GB	Ho	ome	Ro	ad	Last 10	Streak
Long Island	34	16	.680		19	6	15	10	9-1	Won 3
Raptors 905	29	21	.580	5.0	13	12	16	9	5-5	Lost 2
Westchester	29	21	.580	5.0	16	9	13	12	6-4	Lost 1
Delaware	21	29	.420	13.0	13	12	8	17	4-6	Won 1
Maine	19	31	.380	15.0	11	14	8	17	2-8	Lost 4

G League Central Division

Team	w	L	Pct	GB	Ho	me	Ro	ad	Last 10	Streak
Grand Rapids	28	22	.560		14	11	14	11	8-2	Won 2
Windy City	27	23	.540	1.0	15	10	12	13	6-4	Lost 3
Fort Wayne	23	27	.460	5.0	14	11	9	16	4-6	Lost 1
Canton	22	28	.440	6.0	10	15	12	13	5-5	Won 1
Wisconsin	12	38	.240	16.0	8	17	4	21	2-8	Lost 4

G League Southeast Division

Team	w	L	Pct	GB	Ho	ome	Ro	ad	Last 10	Streak
Lakeland	32	18	.640		18	7	14	11	7-3	Won 4
Capital City	25	25	.500	7.0	14	11	11	14	4-6	Won 1
Erie	24	26	.480	8.0	17	8	7	18	5-5	Won 3
Greensboro	24	26	.480	8.0	10	15	14	11	4-6	Won 1

G LEAGUE WESTERN CONFERENCE

Team	w	L	Pct	GB	Но	me	Ro	ad	Last 10	Streak
Rio Grande Valley	34	16	.680		18	7	16	9	7-3	Won 2
Salt Lake City	27	23	.540	7.0	15	10	12	13	6-4	Won 1
Austin	20	30	.400	14.0	13	12	7	18	4-6	Lost 2
Texas	16	34	.320	18.0	14	11	2 2	23	2-8	Lost 2
G League Pacific D										
G League Pacific D Team	ivisic W	on L	Pct	GB	Но	me	Ro	ad	Last 10	Streak
•			Pct .680	GB	Ho 20		Ro 14	ad 11	Last 10 6-4	Streak Won 3
Team	W	L	.680							
Team Santa Cruz	W 34	L 16	.680	 4.0	20) 5	14 12	11	6-4	Won 3
Team Santa Cruz Stockton	W 34 30	L 16 20	.680 .600 .520	 4.0	2C 18) 5 7	14 12	11 13	6-4 5-5	Won 3 Lost 1

G League Midwest Division

Team	w	L	Pct	GB	Но	me	Ro	ad	Last 10	Streak
Oklahoma City	34	16	.680		17	8	17	8	9-1	Won 4
Memphis-GLG	28	22	.560	6.0	16	9	12	13	6-4	Lost 1
Sioux Falls	24	26	.480	10.0	13	12	11	14	1-9	Lost 1
lowa	20	30	.400	14.0	13	12	7	18	4-6	Lost 1

2019 NBA G LEAGUE POSTSEASON RESULTS

FIRST ROUND

(Single Elimination) **Tuesday, March 26** Raptors 905 defeat Grand Rapids Drive, 91-90 (OT) Oklahoma City Blue defeat Salt Lake City Stars, 118-113

Wednesday, March 27

Westchester Knicks defeat Windy City Bulls, 95-82 Memphis Hustle defeat Stockton Kings, 122-119

CONFERENCE SEMIFINALS

(Single Elimination) **Friday, March 29** Long Island Nets defeat Raptors 905, 112-99 Lakeland Magic defeat Westchester Knicks, 104-91 Rio Grande Valley Vipers defeat Memphis Hustle, 135-118 Santa Cruz Warriors defeat Oklahoma City Blue, 117-102

2018-19 NBA G LEAGUE AWARD WINNERS

Most Valuable Player: Chris Boucher (Raptors 905) Dennis Johnson Coach of the Year: Will Weaver (Long Island Nets) Defensive Player of the Year: Chris Boucher (Raptors 905) Rookie of the Year: Angel Delgado (Agua Caliente Clippers) Jason Collier Sportsmanship Award: Gabe York (Lakeland Magic) Most Improved Player: Michael Frazier (Rio Grande Valley Vipers) Basketball Executive of the Year: Trajan Langdon (Long Island Nets) Finals MVP: Isaiah Hartenstein (Rio Grande Valley Vipers)

FIRST TEAM

Chris Boucher – Raptors 905 Angel Delgado – Agua Caliente Jordan Loyd – Raptors 905 Jordan McRae – Capital City Alan Williams – Long Island

CONFERENCE FINALS

(Single Eliminatixon) **Tuesday, April 2** Long Island Nets defeat Lakeland Magic, 108-106 (OT) Rio Grande Valley Vipers defeat Santa Cruz Warriors, 144-125

FINALS

(Best of Three) **Sunday, April 7** Long Island Nets defeat Rio Grande Valley Vipers, 117-107

Tuesday, April 9

Rio Grande Valley Vipers defeat Long Island Nets, 127-116

Friday, April 12

Rio Grande Valley Vipers defeat Long Island Nets, 129-112

2018-19 ALL-NBA G LEAGUE ALL-ROOKIE TEAM

Chris Chiozza – Capital City Angel Delgado – Agua Caliente Yante Maten – Sioux Falls Theo Pinson – Long Island Duncan Robinson – Sioux Falls

THIRD TEAM

Amile Jefferson – Lakeland Amile Jefferson – Lakeland Kalin Lucas – Grand Rapids Duncan Robinson – Sioux Falls Christian Wood – Wisconsin

2018-19

ALL-NBA G LEAGUE

ALL-DEFENSIVE TEAM

Gary Payton II - Rio Grande Valley

Kadeem Allen - Westchester

Chris Boucher - Raptors 905

Amida Brimah – Austin

Norvel Pelle – Delaware

2018-19 ALL-NBA G LEAGUE TEAMS

Isaiah Hartenstein – Rio Grande Valley

Walter Lemon Jr. – Windy City Yante Maten – Sioux Falls

Theo Pinson - Long Island

Johnathan Motley - Agua Caliente

SECOND TEAM

BASKETBALL OPERATIONS & FRONT OFFICE

2019-20 SCW ROSTER

2018-19 SEASON REVIEW

SEASON



SEASON

SCW/KPA HISTORY

BASKETBALL OPERATIONS & FRONT OFFICE

2018-19 NBA G LEAGUE STATISTICAL LEADERS

Johnson-doom, Iowa 46 359 227 1033 22.5 Williams, LIN 41 135 394 529 12.9 Machado, SBL 45 362 8. Uncas, Stoc-GRD 38 03 131 829 21.8 Onusku, GBO 44 135 414 549 12.5 Choraz, CapReV-Cap. 73 355 7. Thornton, GRD 35 276 94 753 21.5 Cooke, NRSRap. 45 202 244 446 9.9 Smith, GRD 45 334 7. Dociar, MNE-WCB 43 372 116 898 20.9 Ochefu, Stoc 39 108 21 349 8.9 Trice, WIS-Aus. 36 251 7. Lemon, MNE-WCB 43 372 116 898 20.9 Ochefu, Stoc 39 108 241 349 8.9 Trice, WIS-Aus. 36 251 7. Lamon, MNE-WCB 43 372 116 898 20.9 Ochefu, Stoc 39 108 244 348 8.9 Trice, WIS-Aus. 36 251 7. Kulliams, LIN 36 243 134 702 19.5 Hamilton, GRD 49 186 249 415 8.8 Docier, MNE 46 300 6. Muca, Stor 44 280 192 780 19.0 Williams, SBL 36 120 191 311 8.6 N. Johnson, AusWIS 37 224 6. Stogagade, Aug. CTN 35 251 101 648 18.5 Solomon, Okl. 35 111 189 300 8.6 Loyd, Rap. 41 250 6. Sasfacd, GRO 47 329 88 834 17.7 Putney, SXF 40 45 286 331 8.3 Gillon, Erle-GBO 46 278 6. Saraya, TK. Wes. 47 333 106 693 121 7.7 Beimah, Aus. Terwanaugh, SLC 41 229 158 7.8 Construction, SLC 41 253 5. Saray, TK. Wes. 47 333 106 693 121 7.7 Putney, SXF 40 45 263 318 6.3 Gillon, Erle-GBO 46 278 6. Harney, TK. Wes. 47 333 106 693 121 7.7 Putney, SXF 40 45 236 331 8.3 Gillon, Erle-GBO 46 278 5. Trice, WIS-Aus. 47 333 106 693 121 7.7 Putney, SXF 40 45 123 318 6. Cousing, SLC 41 29 158 123 50. Saray, TK. Wes. 47 333 1.650 Hornsby, TKX. 83 171 485 Hannahs, MHU. 112 121 .926 5. Filey, WHU. 38 228 82 642 16.9 Wordbury, SCC -GRD 38 105 173 276 7.3 Chealey, GBO 43 232 5. Friee, MIS-Aus. 215 331 .650 Hornsby, TKX. 83 171 .465 Hannahs, MHU. 112 121 .926 20 5. Filey COAL PCT. FF FG FGA PCT 3-FT FILE GOAL PCT. 3FG 36A PCT FREETHROW PCT. FF FA PCT Eubanks, Aus. 215 331 .650 Hornsby, TKX. 83 171 .465 Hannahs, MHU. 112 121 .926 5. Salay, SCW 199 337 .551 Petrucelli, LAK 57 129 .442 5. Jeanking, ResCap. 84 92 .913 Hartenstein, RGV 203 324 .627 Dunham, Cap. 79 171 .462 Machado, SBL 167 .167 186 .898 Solomon, Okl. 188 321 .566 Caboclo, RGV 68 157 134 MUNTE FRE GAME 68 157 .343 Nun	SCORING AVERAGEG		FG	FT	PTS	AVG	REBOUNDS PER GAME	G	OFF	DEF	TOT	AVG	ASSISTS PER GAMEG		AST	AVG
Lucas, Stoc-GRD 38 303 311 82.9 21.8 Onusku, GBO 44 145 52 Chiozza, CapRGV-Cap.47 365 7. Doziar, MNE 46 379 139 970 21.1 Jones, SBL 47 161 200 451 9.6 Gaddy, Okl. 49 351 7. Lemon, MNE-WCE 43 372 168 89 20.9 451 9.6 Gaddy, Okl. 49 351 7. Killiams, LTN 41 307 161 812 9.8 More, FWN-Aus. 47 166 242 428 8.7 Allen, Wes. 39 260 6. Nunn, SCW 49 375 114 948 19.3 Bohanon, MNE 43 113 8.6 Nacon, TEX. 41 251 164 848 5. Solomon, Okl. 35 111 180 8.6 Macon, TEX. 41 251 16. 272 5. Solomon, Okl. 35 <	Loyd, Rap.	41	308	218	924	22.5	Delgado, ACC	44	176	472	648	14.7	Lemon, MNE-WCB	43	360	8.4
Thornton, GRD 35 276 94 753 21.5 Cooke, NASRap. 45 202 244 446 9.9 Smith, dRD 45 334 7. Dociar, MNE-WCB 43 372 116 898 20.9 Ochefu, Stoc 39 108 211 349 8.9 Trice, WTS-Aus. 45 251 7. Lemon, MNE-WCB 43 372 116 898 20.9 Ochefu, Stoc 39 108 241 349 8.9 Trice, WTS-Aus. 36 251 7. Lemon, MNE-WCB 43 372 116 898 20.9 Ochefu, Stoc 39 108 241 349 8.9 Trice, WTS-Aus. 36 251 7. Ausa, LIN 36 243 134 702 19.5 Hamilton, GRD 49 166 249 415 8.8 Docire, MNE 46 310 6. Musa, LIN 36 243 134 702 19.5 Hamilton, GRD 49 166 249 415 8.8 Docire, MNE 43 302 66 6. Macon, TEX. 41 260 192 760 19.0 Williams, SBL 36 120 191 311 8.6 N. Johnson, AusWTS 37 244 6. Bolgado, ACC 44 352 104 81 84.5 Solomon, Okl. 35 111 189 300 8.6 Loyd, Rap. 41 251 6. Blossongame, AusCTN 35 251 101 648 18.5 Solomon, Okl. 35 111 189 300 8.6 Loyd, Rap. 41 251 6. Barford, GRO 47 329 88 834 17.7 Putney, SXF 40 45 263 31 8.3 Gillon, Erie-GBO 46 278 5. Sammons, CTN. 35 228 104 599 17.1 Cavanaugh, SLC 41 65 253 318 7.8 Stockt, LIN 46 278 5. Trice, WTS-Aus. 47 337 102 816 17.4 Tery, TCNSXF 39 107 204 311 8.0 Cousins, SLC 39 230 5. Trice, WTS-Aus. 36 226 84 609 16.9 Davis, SCC 43 81 240 321 7.5 Caupain, LAK 49 266 5. Trice, WTS-Aus. 36 226 84 609 16.9 Davis, SCC 43 81 240 321 7.5 Caupain, LAK 49 266 5. Trice, WTS-Aus. 36 226 84 609 16.9 Davis, SCC 43 81 217 30 57 7.6 Lucas, SLC-GRD 38 209 5. Trice, WTS-Aus. 36 226 84 609 16.9 Davis, SCC 43 81 217 30 57 7.3 Chealey, GBO 43 232 5. Crice, WTS-Aus. 36 226 84 609 16.9 Davis, SCC 43 81 171 .465 Jennins, MEU. 112 127 926 Moore, MHU. 191 300 .637 Robinson, SXF 157 324 485 Jennins, MEU. 112 1228 .80 Solomon, CCC 352 572 .615 Randolph, CTN. 96 213 451 Simmons, CTN. 104 116 .897 Marrick, Iowa 187 305 .613 Bennett, ACC 53 118 .449 Gillon, Erie-GBO 201 228 .822 Solomon, OKL 188 321 .856 Hervey, MHU. 104 226 .441 Loyd, Rap. CCC 115 133 .857 STEALS PER GAMEG STL AVG BLOCKS PER GAMEG BLK AVG MINUES PER GAME G MIN A Solomon, CML 188 321 .586 Hervey, MHU. 104 236 .441 Loyd, Rap. 41 1459 35 Solomon, CML 188 321 .58	Johnson-Odom, Iowa	46	359	227	1033	22.5	Williams, LIN	41	135	394	529	12.9	Machado, SBL	45	362	8.0
Docier, MNE 46 379 139 970 21.1 Jones, SEL 47 161 200 451 9.6 Gaddy, Okl. 49 361 7. Killiame, LIN 41 307 116 898 20.9 Ochefu, Stoc 39 108 241 144 7 166 242 8.7 Atlen, Wes. 39 260 6. Auson, DW 49 375 114 948 19.3 Bohannon, MNE 43 13 262 375 8.7 Smith, CTN. 50 256 6. Aucon, TEX. 41 261 104 815 Schannon, MNE 43 113 8.6 Macon, TEX. 41 251 10.6 114 205 319 8.6 Macon, TEX. 41 251 10.6 814 17.7 Patise, NSF 40 45 264 311 8.0 Scillon, Frie-GBO 45 264 218 5.7 Statr, Iowa 39 225 <	Lucas, Stoc-GRD	38	303	131	829	21.8	Onuaku, GBO	44	135	414	549	12.5	Chiozza, CapRGV-Ca	ap.47	365	7.8
Lemon, NNE-RCB 43 372 116 898 20.9 Ochefu, Stoc 39 108 241 349 8.9 Trice, WIS-Aus. 36 251 7. Hilliams, LIN 41 307 181 821 39.8 Moore, FWN-Aus. 47 166 249 415 8.8 Dorier, MIS-Aus. 36 251 7. Munn, SCW 49 375 114 948 19.3 Bohannon, ANR 43 113 262 375 8.7 Allen, Wes. 39 260 6. Macon, TEX. 41 260 192 780 19.0 Williams, SBL 36 120 191 311 8.6 N. Johnson, AusWIS 37 234 6. Bolgado, ACC 44 352 104 846 18.5 Anderson, Del. 37 114 205 319 8.6 Macon, TEX. 41 251 6. Allene, AusCTN 35 251 101 648 18.5 Solomon, Okl. 35 111 89 300 8.6 Loyd, Rap. 41 251 6. Barford, GBO 47 329 88 834 17.7 Petney, SXF 40 45 266 331 8.3 Gillon, Frie-GBO 466 278 6. Barrond, GBO 47 329 88 834 17.7 Petney, SXF 40 45 266 331 8.3 Gillon, Frie-GBO 466 278 6. Barrond, GBO 47 329 18 872 17.7 Petney, SXF 40 45 263 318 7.8 Stark, Iowa 39 225 5. Asrney, TEXWes. 47 337 102 816 17.4 Terry, CTNSXF 39 107 204 311 8.0 Cousins, SLC 39 230 5. Samons, CTN. 35 228 104 699 16.7 L Cavanaugh, SLC 41 65 253 318 7.8 Stark, Iowa 39 225 5. Cray, TWN 46 246 152 766 17.1 Warney, TEXWes. 47 118 237 355 7.6 Lucas, Stoc-GRD 38 209 5. Trice, WIS-Aus. 36 622 684 609 16.9 Davis, SCW 43 81 240 321 7.5 Caupain, LAK 49 266 53. Harrey, MHU. 38 228 82 642 16.9 Woodbury, Stoc-GRD 38 105 173 278 7.3 Chealey, GBO 43 232 5. FIELD GOAL FCT. FG FGA PCT 3-PT FIELD GOAL PCT. 3FG 3GA PCT FREE THROW PCT. FF FTA PCT FOR More, MHU. 191 300 .637 Robinson, SXF 157 324 .485 Jankins, WesCap. 84 92 265 5. Teledado, ACC 352 572 .615 Randolph, CTN. 96 213 .451 Simmons, CTN. 104 116 .897 Marrick, IOWA 187 305 .613 Bennett, ACC 53 118 .449 Gillon, Erie-GBO 201 228 .82 Solomon, Okl. 188 321 596 Far.AMEC 517 .433 Nunn, SCW 113 133 .855 TefFLS PER GAMEG 571 AVG BLOCKS PER GAMEG ELK AVG MINUTES PER GAMEC 0 MIN ALL 141 33 .855 TefFLS FR GAMEG 571 AVG BLOCKS PER GAMEG ELK AVG MINUTES PER GAME 0 101 119 .865 Solomon, Okl. 188 321 .556 Gabolo, RW 104 236 .411 Loyd, Rap. 21 125 .31 135 .855 TefFLS PER GAMEG 571 AVG BLOCKS PER CAMEG ELK AVG MINUTES PER GAME 0 411	Thornton, GRD	35	276	94	753	21.5	Cooke, NASRap.	45	202	244	446	9.9	Smith, GRD	45	334	7.4
Williams, LIN 41 307 18 More FWN-Aus. 47 166 249 415 8.8 Dociser, MME 46 310 6. Nunn, SCW 49 375 114 948 19.3 Bohannon, MME 43 113 262 375 8.7 Smith, CTN. 50 326 6. Accon, TEX. 41 260 152 104 816 8.6 Macon, TEX. 41 251 6.7 Balossongame, AssCTN.35 251 101 648 8.1 Pelle, Del. 35 81 8.6 Log Napo, TEX. 41 250 6. Sunford, GBO 47 239 88 341 7.7 Primah, Aus. 47 47 230 37 8.0 Scott, LIN 46 273 5. Sunmory, CTN. 35 228 164 152 78 11 165 253 318 7.6 Stact, Lowa 39 225 5. Sunmory, CTN. 35 228 164 152 78 7.6 Lac	Dozier, MNE	46	379	139	970	21.1	Jones, SBL	47	161	290	451	9.6	Gaddy, Okl.	49	361	7.4
Musa, Lin 36 243 134 702 19.5 Hamilton, GRO 49 166 242 428 8.7 Allen, Wes. 39 260 6. Munn, SCM 49 375 114 206 131 162 275 8.7 Smith CTN 50 326 6. Macon, PEX. 41 251 06 164 18.5 Solomon, Okl. 35 111 189 300 8.6 Loyd, Rap. 41 251 6. Saford, GBO 7 229 88 341 7.7 Putney, SAF 40 45 260 316 8.3 Gillon, Erle-GBO 427 5. Garanaugh, SLC 41 239 186 7.4 Terry, TSKWes. 47 118 237 8.6 Solot, LIN 46 273 5. Simmons, CTN. 35 228 164 599 7.7 Cavanaugh, SLC 41 182 233 18 7.8 Stark, Iowa 39 225 5. Simmons, CTN. 38 228	Lemon, MNE-WCB						Ochefu, Stoc							36		7.0
Nunn, SCW 49 375 114 948 19.3 Bohannon, MNR 43 112 262 375 8.7 Smith, CTN. 50 326 6. balgado, ACC 44 352 104 816 18.5 Anderson, Del. 37 114 205 319 8.6 Macon, TEX. 41 251 6. balgsongame, AusCTN.35 251 101 648 81.5 Solomon, Okl. 35 114 205 310 8.4 Farrell, Del. 45 272 6.7 Barford, GBO 47 329 88 834 17.7 Putney, SKF 40 45 286 331 8.3 Gillon, Erie-GBO 46 273 5. Sammons, CTN. 35 228 104 159 17.1 Cavanaugh, SLC 41 65 251 318 7.8 Stark, Iowa 39 225 5. Simmons, CTN. 35 226 459 171 Warney, TEXWes. </td <td>Williams, LIN</td> <td></td> <td></td> <td></td> <td></td> <td></td> <td></td> <td></td> <td></td> <td></td> <td>-</td> <td></td> <td></td> <td></td> <td></td> <td>6.7</td>	Williams, LIN										-					6.7
Macon, TEX. 41 260 19. 0 Williams, SRL 36 20 19. 311 8.6 N. Johnson, AusWIS 37 224 6. Bolgado, ACC 44 352 10. 64 810 88. 7. 216 6. Macon, TEX. 41 2216 6. Bolgsongame, AusCTN.35 251 101 648 810 8.4 Pelle, Del. 36 88 213 301 8.4 Farrell, Del. 45 272 6. Barford, GEO 47 239 88 834 17.7 Brimah, Aus. 47 147 206 331 8.3 Gillon, Erie-GEO 46 278 6. Cavanaugh, SLC 41 239 186 17.4 Terry, CTNSXF 39 107 204 311 8.0 Cavanaugh, SLC 41 239 17.5 Sustan, SLC 39 220 5. Simmons, CTN 35 226 84 609 16.9 Davis, SCM 431 210 321 7.5 Cauapin, LAK 49	Musa, LIN															6.7
Delgado, ACC 44 352 104 816 Macor, TEX. 41 251 6. Blossongmane, AusCTN.35 251 10 648 16 801 64 164 <td>Nunn, SCW</td> <td></td> <td></td> <td></td> <td></td> <td></td> <td></td> <td>-</td> <td></td> <td></td> <td></td> <td></td> <td></td> <td></td> <td></td> <td>6.5</td>	Nunn, SCW							-								6.5
Bale somgame, AusCTN. 35 251 101 648 18.4 Pelle, Del. 35 111 189 300 8.6 Loyd, Rap. 41 250 6. Bunter, Erie-MNE 44 267 146 810 18.4 Perle, Del. 36 86 213 301 8.4 Farrell, Del. 45 272 6. Cavanaugh, SLC 41 239 158 727 17.7 Putney, SXF 40 45 286 31 8.4 Farrell, Del. 45 272 6. Sarney, FN 46 248 17 Putney, SXF 40 45 286 31 8.4 Earrell, Del. 45 272 5. Sarney, FN 46 248 17 Tarrell, PUT, Tarrell, PUT, 704 317 278 7.6 Lucas, Stoo-GRD 38 209 5. Stray, FN 40 246 169 Davia, SCW 38 105 173 278 7.3 Cheapain, LAK 49 265 5. Starve, MBU. 191 300<	,						,									6.3
Hunter, Frie-MNE 44 267 146 810 18.4 Pelle, Del. 36 88 213 301 8.4 Parcell, Del. 45 272 6. Barford, GBO 47 329 88 834 17.7 Putney, SXF 40 45 286 331 8.3 Gillon, Erie-GBO 46 278 6. Azvanaugh, SLC 41 250 777 8.0 S. Scott, LIN 46 273 5. Simmons, CTN. 35 228 104 599 17.1 Cavanaugh, SLC 41 65 253 318 7.8 Caupain, LAK 49 266 5. Simmons, CTN. 36 226 46 609 16.9 Davis, SCW 43 81 240 321 7.5 Caupain, LAK 49 266 5. Harvey, MHU. 38 228 82 642 16.9 Woodbury, Stoc-GRD 38 105 173 278 7.3 Chealey, GBO 43 232 5. FIELD GOAL PCT. FG FG <	- ·							-								
Barford, GBO 47 329 88 834 17.7 Putney, SXF 40 45 286 331 8.3 Gillon, Erie-GBO 46 278 6. Cavanaugh, SLC 41 239 158 727 17.7 Brimah, Aus. 47 147 230 377 8.0 S. Scott, LIN 46 273 5. Simmons, CTN. 35 228 162 71.1 Cavanaugh, SLC 41 65 253 318 7.8 Stark, Iowa 39 225 5. Sirny, FWN 46 248 642 16.9 Davis, SCW 43 81 240 321 7.5 Caupain, LAK 49 266 5. Sarvey, MHU. 38 228 82 642 16.9 Woodbury, Stoc-GRD 38 105 173 278 7.3 Chealey, GEO 42 229 5. Subanks, Aus. 215 331 .650 Hornsby, TEX. 83 171 485 Jennahs, MHU. 112 121 12 12 12 12 6.																
Cavanaugh, SLC 41 239 158 727 17.7 Briman, Aus. 47 147 230 377 8.0 S. Scott, LIN 46 273 5. Warney, TEXWes. 47 337 102 816 17.4 Terry, CTNSF 39 107 204 311 8.0 Cousins, SLC 39 230 5. Simmons, CTN. 35 228 104 159 17.1 Warney, TEXWes. 47 118 237 355 7.6 Lucas, Stoc-GRD 38 209 5. Strey, MHU. 38 228 82 642 16.9 Woodbury, Stoc-GRD 38 105 173 278 7.3 Chaley, GBO 43 232 5. FIELD GOAL PCT. FG FGA PCT 3-PT FIELD GOAL PCT. 376 36A PCT FTE FTA PCT Subanks, Aus. 215 331 .650 Hornsby, TEX. 83 171 .462 Manchado, SBL 112 121 .926 Subands, Aus. 215 331 .650 <t< td=""><td></td><td></td><td></td><td></td><td></td><td></td><td></td><td></td><td></td><td>-</td><td></td><td></td><td></td><td></td><td></td><td></td></t<>										-						
Warney, TEXWes. 47 337 102 816 17.4 Terry, CTNSXF 39 107 204 311 8.0 Cousins, SLC 39 230 5. Simmons, CTN. 35 228 104 599 17.1 Cavanaugh, SLC 41 65 253 318 7.8 Stark, Iowa 39 225 5. Trice, WIS-Aus. 36 226 84 609 16.9 Davis, SCW 43 81 240 321 7.5 Caupain, LAK 49 266 5. Harvey, MHU. 38 226 82 642 16.9 Woodbury, Stoc-GRD 38 171 465 Hanahs, MHU. 112 121 926 Starter, MHU. 191 300 .637 Robinson, SXF 157 324 .485 Jenkins, WesCap. 84 92 .913 Belgado, ACC 352 572 .615 Randolph, CTN. 96 213 .451 Simmons, CTN. 104 <td></td> <td>,</td> <td></td> <td></td> <td></td>													,			
Simmons, CTN. 35 228 104 599 17.1 Cavanaugh, SLC 41 65 253 318 7.8 Stark, Towa 39 225 5. Gray, FWN 46 284 152 786 17.1 Warney, TEXWes. 47 118 237 355 7.6 Lucas, Stoc-GRD 38 209 5. Gray, FWN 46 284 152 786 17.1 Warney, TEXWes. 47 118 237 355 7.6 Lucas, Stoc-GRD 38 209 5. Barvey, MHU. 38 228 82 642 16.9 Woodbury, Stoc-GRD 38 105 173 278 7.3 Chealey, GBO 43 232 5. FTELD GOAL PCT. FG FG PCT 3-PT FIELD GOAL PCT. ST 7.5 244 485 Jenkins, WesCap. 84 92 913 Bardenstein, RGV 203 324 .627 Dunham, Cap. 79 171 .462 Machado, SBL 167 186 .898 Delejado, ACC 355 164													,		-	
Gray, FWN 46 284 152 766 1.1 Warney, TEXWes. 47 118 237 355 7.6 Lucas, Stoc-GRD 38 209 5. Trice, WIS-Aus. 36 226 84 609 16.9 Davis, SCW 43 81 240 321 7.5 Caupain, LAK 49 266 5. Harvey, MU. 38 228 2642 16.9 Woodbury, Stoc-GRD 38 105 173 278 7.3 Chealey, GEO 43 232 5. FTELD GOAL PCT. FG FGA PCT 3-PT FFELD GOAL PCT. 3FG 3GA PREE THROW PCT. FT FTA PCT Rattenstein, RGV 203 324 657 Randolph, CTN. 96 213 .451 Simmons, CTN. 104 116 .897 Ochefu, Stoc 234 392 .571 Onson, LAK 76 172 .442 Mite, MNE 103 119 .866 Solomon, Ok1. 188 321 .585 Harvey, MHU. 104 236 .441 Loyd,							-									
Trice, WIS-Aus. 36 226 84 609 16.9 Davis, SCW 43 81 240 321 7.5 Caupain, LAK 49 266 5. Harvey, MHU. 38 228 82 642 16.9 Woodbury, Stoc-GRD 38 105 173 278 7.3 Chealey, GBO 43 232 5. FTELD GOAL PCT. FG FGA PCT 31 650 Hornsby, TEX. 83 111 485 Hannahs, MHU. 112 121 926 5. Subanks, Aus. 191 300 637 Robinson, SXF 157 324 482 92 913 Hartenstein, RGV 203 324 .627 Dunham, Cap. 79 171 .462 Machado, SBL 167 186 .898 Pelgado, ACC 352 577 .0615 Randolph, CTN. 96 213 .451 Simmons, CTN. 104 116 .897 .874 Solomon, Okl. 188 321 .566 Harvey, MHU. 104 263 .441 Loyd	,						2 ,									
Harvey, MHU. 38 228 82 642 16.9 Woodbury, Stoc-GRD 38 105 173 278 7.3 Chealey, GBO 43 232 5. FTELD GOAL PCT. FG FG PCT 3-PT FIELD GOAL PCT. 3FG 3GA PCT FREE THROW PCT. FT FT FT PCT Subanks, Aus. 215 331 .650 Hornsby, TEX. 83 171 .445 Hannahs, MHU. 112 121 .926 Moore, MHU. 191 300 .637 Robinson, SXF 157 324 .485 Jenkins, WesCap. 84 92 .913 Hartenstein, RGV 203 324 .627 Dunham, Cap. 79 171 .462 Machado, SBL 167 186 .898 Delgado, ACC 352 572 .615 Randolph, CTN. 96 213 .451 Simmons, CTN. 104 1.69 37 .877 .874 Davis, SCW 199 337 .591 Petrucelli, LAK 76 172 .442 White, MNE .825<													,			
FIELD GOAL PCT. FG FG PCT 3-PT FIELD GOAL PCT. 3FG 3GA PCT FREE THROW PCT. FT FT PT PT Exbanks, Aus. 215 331 650 Hornsby, TEX. 83 171 .485 Hannahs, MHU. 112 121 .926 Moore, MHU. 191 300 .637 Robinson, SXF 157 324 .485 Jenkins, WesCap. .84 92 .913 Hartenstein, RGV 203 324 .627 Dunham, Cap. .79 171 .462 Machado, SBL 167 186 .898 Delgado, ACC 352 572 .615 Randolph, CTN. 96 213 .451 Simmons, CTN. 104 16 .897 Warrick, Iowa 187 305 .613 Bennett, ACC 53 118 .449 Gillon, Erie-GBO 201 228 .882 Schwis, SCW 199 337 .591 Petrucelli, LAK 57 129 .442 B. Sampson, RGV-WCB 103 119 .865 Solomon, Okl. 188							,	-			-		• ·			
Eubanks, Aus. 215 331 .650 Hornsby, TEX. 83 171 .485 Hannahs, MHU. 112 121 .926 Moore, MHU. 191 300 .637 Robinson, SXF 157 324 .485 Jenkins, WesCap. 84 92 .913 Hartenstein, RGV 203 324 .627 Dunham, Cap. 79 171 .462 Machado, SBL .167 186 .893 Delgado, ACC 352 572 .615 Randolph, CTN. 96 213 .451 Simmons, CTN. .104 116 .897 Warrick, Iowa 187 305 .613 Bennett, ACC 53 118 .449 Gillon, Erie-GBO 201 228 .882 Davis, SCW 199 337 .591 Petrucelli, LAK 77 129 .442 B. Sampson, RGV-WCB 103 119 .866 Solomon, Okl. 188 321 .586 Harvey, MHU .104 236 .441 Loyd, Rap. .218 252 .865 Jefferson, LAK 253 434	harvey, Mho.	20	220	02	042	10.9	woodbury, stoe-gab	30	105	1/3	270	1.5	chealey, GBO	43	232	5.4
Moore, MHU. 191 300 .637 Robinson, SXF 157 324 .485 Jenkins, WesCap. 84 92 .913 Hartenstein, RGV 203 324 .627 Dunham, Cap. 79 171 .462 Machado, SBL 167 186 .898 Delgado, ACC 352 572 .615 Randolph, CTN. 96 213 .451 Simmons, CTN. 104 116 .897 Warrick, Iowa 187 305 .613 Bennett, ACC 53 118 .449 Gillon, Erie-GBO 201 228 .882 Ochefu, Stoc 234 392 .597 Johnson, LAK 76 172 .442 White, MNE 76 87 .874 Davis, SCW 199 337 .591 Petrucelli, LAK 57 129 .442 B. Sampson, RGV-WCB 103 119 .866 Solomon, Okl. 188 321 .586 Harvey, MHU. 104 236 .441 Loyd, Rap. 218 252 .865 Hamilton, GRD 220 389 .566 Caboclo, RGV 68 157 .433 Nunn, SCW 114 133 .857 STEALS PER GAMEG STL AVG BLOCKS PER GAMEG BLK AVG MINUTES PER GAME G MIN A Chiozza, CapRGV-Ca. 47 91 1.94 Brimah, Aus. 47 144 3.06 Loyd, Rap. 41 1459 35 Coyd, Rap. 41 76 1.85 Pelle, Del. 36 104 2.89 N. Johnson, AusWIS 37 1315	FIELD GOAL PCT.		FG	FGA	P	СТ	3-PT FIELD GOAL PCT.	3	FG 30	A I	PCT	FRI	EE THROW PCT.	FT FT	ľA.	PCT
Hartenstein, RGV 203 324 .627 Dunham, Cap. 79 171 .462 Machado, SBL 167 186 .898 Delgado, ACC 352 572 .615 Randolph, CTN. 96 213 .451 Simmons, CTN. 104 116 .897 Warrick, Iowa 187 305 .613 Bennett, ACC 53 118 .449 Gillon, Erie-GBO 201 228 .882 Ochefu, Stoc 234 392 .597 Johnson, LAK 76 172 .442 White, MNE 76 87 .874 Davis, SCW 199 337 .591 Petrucelli, LAK 57 129 .442 B. Sampson, RGV-WCB 103 119 .866 Solomon, Okl. 188 321 .586 Harvey, MHU. 104 236 .441 Loyd, Rap. 218 252 .865 Jefferson, LAK 253 434 .583 Jeter, MNE 68 157 .433 Nunn, SCW 114 133 .857 STEALS PER GAMEG STL AVG	Eubanks, Aus.		215	331	6	50	Hornsby, TEX.		83 17	1 .	485	Hai	nnahs, MHU. 1	.12 12	21.	926
Delgado, ACC 352 572 .615 Randolph, CTN. 96 213 .451 Simmons, CTN. 104 116 .897 Warrick, Iowa 187 305 .613 Bennett, ACC 53 118 .449 Gillon, Erie-GBO 201 228 .882 Ochefu, Stoc 234 392 .597 Johnson, LAK 76 172 .442 White, MNE 76 874 Davis, SCW 199 337 .591 Petrucelli, LAK 57 129 .442 B. Sampson, RGV-WCB 103 119 .866 Solomon, Okl. 188 321 .586 Harvey, MHU. 104 236 .441 Loyd, Rap. 218 252 .865 Jefferson, LAK 253 434 .583 Jeter, MNE 68 155 .439 Lecomte, ACC 115 133 .865 Hamilton, GRD 220 389 .566 Caboclo, RGV 68 157 .433 Nunn, SCW 114 133 .857 STEALS PER GAMEG STL AVG BLOCKS PER GAMEG	Moore, MHU.		191	300	.6	37	Robinson, SXF	1	57 32	24 .	485	Jei	nkins, WesCap.	84 9	92.	913
Warrick, Iowa 187 305 .613 Bennett, ACC 53 118 .449 Gillon, Erie-GBO 201 228 .882 Ochefu, Stoc 234 392 .597 Johnson, LAK 76 172 .442 White, MNE 76 87 .874 Davis, SCW 199 337 .591 Petrucelli, LAK 57 129 .442 B. Sampson, RGV-WCB 103 119 .866 Solomon, Okl. 188 321 .586 Harvey, MHU. 104 236 .441 Loyd, Rap. 218 .252 .865 Jefferson, LAK 253 434 .583 Jeter, MNE 68 155 .439 Lecomte, ACC 115 133 .865 Hamilton, GRD 220 389 .566 Caboclo, RGV 68 157 .433 Nunn, SCW 114 133 .857 STEALS PER GAMEG STL AVG BLOCKS PER GAMEG BLK AVG MINUTES PER GAME G MIN A Chiozza, CapRGV-Ca. 47 91 1.94 Brimah, Aus. </td <td>Hartenstein, RGV</td> <td></td> <td>203</td> <td>324</td> <td>.6</td> <td>27</td> <td>Dunham, Cap.</td> <td></td> <td>79 17</td> <td>1 .</td> <td>462</td> <td>Mao</td> <td>chado, SBL 1</td> <td>67 18</td> <td>36.</td> <td>898</td>	Hartenstein, RGV		203	324	.6	27	Dunham, Cap.		79 17	1 .	462	Mao	chado, SBL 1	67 18	36.	898
Ochefu, Stoc 234 392 .597 Johnson, LAK 76 172 .442 White, MNE 76 87 .874 Davis, SCW 199 337 .591 Petrucelli, LAK 57 129 .442 B. Sampson, RGV-WCB 103 119 .866 Solomon, Okl. 188 321 .586 Harvey, MHU. 104 236 .441 Loyd, Rap. 218 252 .865 Jefferson, LAK 253 434 .583 Jeter, MNE 68 155 .439 Lecomte, ACC 115 133 .865 Hamilton, GRD 220 389 .566 Caboclo, RGV 68 157 .433 Nunn, SCW 114 133 .857 STEALS PER GAMEG STL AVG BLOCKS PER GAMEG BLK AVG MINUTES PER GAME G MIN A Chiozza, CapRGV-Ca. 47 91 1.94 Brimah, Aus. 47 144 .06 Loyd, Rap. 41 1459	Delgado, ACC		352	572	.6	15	Randolph, CTN.		96 21	з.	451	Sir	mmons, CTN. 1	04 11	L6.	897
Davis, SCW 199 337 .591 Petrucelli, LAK 57 129 .442 B. Sampson, RGV-WCB 103 119 .866 Solomon, Okl. 188 321 .586 Harvey, MHU. 104 236 .441 Loyd, Rap. 218 252 .865 Jefferson, LAK 253 434 .583 Jeter, MNE 68 155 .439 Lecomte, ACC 115 133 .865 Hamilton, GRD 220 389 .566 Caboclo, RGV 68 157 .433 Nunn, SCW 114 133 .857 STEALS PER GAMEG STL AVG BLOCKS PER GAMEG BLK AVG MINUTES PER GAME G MIN AV Chiozza, CapRGV-Ca. 47 91 1.94 Brimah, Aus. 47 144 3.06 Loyd, Rap. 41 1459 35 Pointer, CTN. 41 76 1.85 Pelle, Del. 36 104 2.89 N. Johnson, AusWIS 37 1315 35 Loyd, Rap. 41 74 1.80 Hamilton, GRD	Warrick, Iowa		187	305	5.6	13	Bennett, ACC		53 11	.8 .	449	Gi	llon, Erie-GBO 2	201 22	28.	882
Davis, SCW 199 337 .591 Petrucelli, LAK 57 129 .442 B. Sampson, RGV-WCB 103 119 .866 Solomon, Okl. 188 321 .586 Harvey, MHU. 104 236 .441 Loyd, Rap. 218 252 .865 Jefferson, LAK 253 434 .583 Jeter, MNE 68 155 .439 Lecomte, ACC 115 133 .865 Hamilton, GRD 220 389 .566 Caboclo, RGV 68 157 .433 Nunn, SCW 114 133 .857 STEALS PER GAMEG STL AVG BLOCKS PER GAMEG BLK AVG MINUTES PER GAME G MIN A Chiozza, CapRGV-Ca. 47 91 1.94 Brimah, Aus. 47 144 3.06 Loyd, Rap. 41 1459 35 Loyd, Rap. 41 76 1.85 Pelle, Del. 36 104 2.89 N. Johnson, AusWIS 37 1315 35 Loyd, Rap. 41 74 1.80 Hamilton, GRD	Ochefu, Stoc		234	392	2.5	97	Johnson, LAK		76 17	2 .	442	Wh:	ite, MNE	76 8	37.	874
Solomon, Okl. 188 321 .586 Harvey, MHU. 104 236 .441 Loyd, Rap. 218 252 .865 Jefferson, LAK 253 434 .583 Jeter, MNE 68 155 .439 Lecomte, ACC 115 133 .865 Hamilton, GRD 220 389 .566 Caboclo, RGV 68 157 .433 Nunn, SCW 114 133 .857 STEALS PER GAMEG STL AVG BLOCKS PER GAMEG BLK AVG MINUTES PER GAME G MIN Chiozza, CapRGV-Ca. 47 91 1.94 Brimah, Aus. 47 144 3.06 Loyd, Rap. 41 1459 35 Pointer, CTN. 41 76 1.85 Pelle, Del. .36 104 2.89 N. Johnson, AusWIS 37 1315 35 Loyd, Rap. 41 74 1.80 Hamilton, GRD 49 122 2.49 Dozier, MNE 46 1622 35 Lemon, MNE-WCB 43 74 1.72 Putney, SXF 40 9	Davis, SCW		199	337	.5	91			57 12	. 9	442	В.	Sampson, RGV-WCB 1	.03 11	L9.	866
Jefferson, LAK 253 434 .583 Jetr, MNE 68 155 .439 Lecomte, ACC 115 133 .865 Hamilton, GRD 220 389 .566 Caboclo, RGV 68 157 .433 Nunn, SCW 114 133 .865 STEALS PER GAMEG STL AVG BLOCKS PER GAMEG BLK AVG MINUTES PER GAME G MIN 114 133 .857 STEALS PER GAMEG STL AVG BLOCKS PER GAMEG BLK AVG MINUTES PER GAME G MIN 114 133 .857 STEALS PER GAMEG STL AVG BLOCKS PER GAMEG BLK AVG MINUTES PER GAME G MIN .41 1459 35 Pointer, CTN. 41 76 1.85 Pelle, Del. .36 104 2.89 N. Johnson, AusWIS .47 115 35 Lemon, MNE-WCB 43 74 1.72 Putney, SXF 40 95 2.38 Johnson-Od									-							
Hamilton, GRD 220 389 .566 Caboclo, RGV 68 157 .433 Nunn, SCW 114 133 .857 STEALS PER GAMEG STL AVG BLOCKS PER GAMEG BLK AVG MINUTES PER GAME G MIN AV Chiozza, CapRGV-Ca. 47 91 1.94 Brimah, Aus. 47 144 3.06 Loyd, Rap. 41 1459 35 Pointer, CTN. 41 76 1.85 Pelle, Del. 36 104 2.89 N. Johnson, AusWIS 37 1315 35 Loyd, Rap. 41 74 1.80 Hamilton, GRD 49 122 2.49 Dozier, MNE 46 1597 34 Lemon, MNE-WCB 43 74 1.72 Putney, SXF 40 95 2.38 Johnson-Odom, Iowa 46 1597 34 Petrucelli, LAK 47 80 1.70 Moore, MHU. 50 87 1.74 Macon, TEX. 41 1413	,						• ·									
STEALS PER GAMEG STL AVG BLOCKS PER GAMEG BLK AVG MINUTES PER GAME G MIN AVG Chiozza, CapRGV-Ca. 47 91 1.94 Brimah, Aus. 47 144 3.06 Loyd, Rap. 41 1459 35 Pointer, CTN. 41 76 1.85 Pelle, Del. 36 104 2.89 N. Johnson, AusWIS 37 1315 35 Loyd, Rap. 41 74 1.80 Hamilton, GRD 49 122 2.49 Dozier, MNE 46 1597 34 Lemon, MNE-WCB 43 74 1.72 Putney, SXF 40 95 2.38 Johnson-Odom, Iowa 46 1597 34 Petrucelli, LAK 47 80 1.70 Moore, MHU. 50 87 1.74 Macon, TEX. 41 1413 34 Smith, CTN. 50 83 1.66 Onuaku, GEO 44 76 1.73 Jones, Stoc 49 1688 34 <td>,</td> <td></td> <td></td> <td>-</td> <td></td>	,			-												
Chiozza, CapRGV-Ca.47911.94Brimah, Aus.471443.06Loyd, Rap.41145935Pointer, CTN.41761.85Pelle, Del.361042.89N. Johnson, AusWIS37131535Loyd, Rap.41741.80Hamilton, GRD491222.49Dozier, MNE46162235Lowd, RAP.41741.80Hamilton, GRD491222.49Dozier, MNE46162235Lemon, MNE-WCB43741.72Putney, SXF40952.38Johnson-Odom, Iowa46159734Petrucelli, LAK47801.70Moore, MHU.50871.74Macon, TEX.41141334Smith, CTN.50831.66Onuaku, GBO44761.73Jones, Stoc49168834Phillip, MHU.47771.64Bohannon, MNE43681.58Lemon, MNE-WCB43145833McLaughlin, LIN39631.62Armwood, Cap.36561.56Trice, WIS-Aus.36121833Cleveland, SCW42671.60McDaniels, Okl.44671.52Caupain, LAK49165133	· · · · , ·						·····						,			
Pointer, CTN. 41 76 1.85 Pelle, Del. 36 104 2.89 N. Johnson, AusWIS 37 1315 35 Loyd, Rap. 41 74 1.80 Hamilton, GRD 49 122 2.49 Dozier, MNE 46 1622 35 Lemon, MNE-WCB 43 74 1.72 Putney, SXF 40 95 2.38 Johnson-Odom, Iowa 46 1597 34 Petrucelli, LAK 47 80 1.70 Moore, MHU. 50 87 1.74 Macon, TEX. 41 1413 34 Smith, CTN. 50 83 1.66 Onuaku, GBO 44 76 1.73 Jones, Stoc 49 1688 34 Phillip, MHU. 47 77 1.64 Bohannon, MNE 43 68 1.58 Lemon, MNE-WCB 43 1458 33 WcLaughlin, LIN 39 63 1.62 Armwood, Cap. 36 56 1.56 Trice, WIS-Aus. 36 1218 33 Cleveland, SCW 42 67 1.60 McDaniel	STEALS PER GAMEG			S	STL 2	AVG	BLOCKS PER GAMEG			BLK	AVG	M	INUTES PER GAME	G	MIN	AVC N
Loyd, Rap.41741.80Hamilton, GRD491222.49Dozier, MNE46162235Lemon, MNE-WCB43741.72Putney, SXF40952.38Johnson-Odom, Iowa46159734Petrucelli, LAK47801.70Moore, MHU.50871.74Macon, TEX.41141334Smith, CTN.50831.66Onuaku, GBO44761.73Jones, Stoc49168834Phillip, MHU.47771.64Bohannon, MNE43681.58Lemon, MNE-WCB43145833McLaughlin, LIN39631.62Armwood, Cap.36561.56Trice, WIS-Aus.36121833Cleveland, SCW42671.60McDaniels, Okl.44671.52Caupain, LAK49165133	Chiozza, CapRGV-Ca	ι.	4	7	91 1	. 94	Brimah, Aus.		47	144	3.06	L	oyd, Rap.	41	1459	35.6
Lemon, MNE-WCB43741.72Putney, SXF40952.38Johnson-Odom, Iowa46159734Petrucelli, LAK47801.70Moore, MHU.50871.74Macon, TEX.41141334Smith, CTN.50831.66Onuaku, GBO44761.73Jones, Stoc49168834Phillip, MHU.47771.64Bohannon, MNE43681.58Lemon, MNE-WCB43145833McLaughlin, LIN39631.62Armwood, Cap.36561.56Trice, WIS-Aus.36121833Cleveland, SCW42671.60McDaniels, Okl.44671.52Caupain, LAK49165133	Pointer, CTN.		4	1	76 1	.85	Pelle, Del.		36	104 3	2.89	N	. Johnson, AusWIS	37	1315	35.5
Petrucelli, LAK 47 80 1.70 Moore, MHU. 50 87 1.74 Macon, TEX. 41 1413 34 Smith, CTN. 50 83 1.66 Onuaku, GBO 44 76 1.73 Jones, Stoc 49 1688 34 Phillip, MHU. 47 77 1.64 Bohannon, MNE 43 68 1.58 Lemon, MNE-WCB 43 1458 33 McLaughlin, LIN 39 63 1.62 Armwood, Cap. 36 56 1.56 Trice, WIS-Aus. 36 1218 33 Cleveland, SCW 42 67 1.60 McDaniels, Okl. 44 67 1.52 Caupain, LAK 49 1651 33	Loyd, Rap.		4	1	74 1	.80	Hamilton, GRD		49	122 3	2.49	Do	ozier, MNE	46	1622	35.3
Smith, CTN. 50 83 1.66 Onuaku, GBO 44 76 1.73 Jones, Stoc 49 1688 34 Phillip, MHU. 47 77 1.64 Bohannon, MNE 43 68 1.58 Lemon, MNE-WCB 43 1458 33 McLaughlin, LIN 39 63 1.62 Armwood, Cap. 36 56 1.56 Trice, WIS-Aus. 36 1218 33 Cleveland, SCW 42 67 1.60 McDaniels, Okl. 44 67 1.52 Caupain, LAK 49 1651 33	Lemon, MNE-WCB		4	3	74 1	.72	Putney, SXF		40	95	2.38	Jo	ohnson-Odom, Iowa	46	1597	34.7
Smith, CTN. 50 83 1.66 Onuaku, GBO 44 76 1.73 Jones, Stoc 49 1688 34 Phillip, MHU. 47 77 1.64 Bohannon, MNE 43 68 1.58 Lemon, MNE-WCB 43 1458 33 McLaughlin, LIN 39 63 1.62 Armwood, Cap. 36 56 1.56 Trice, WIS-Aus. 36 1218 33 Cleveland, SCW 42 67 1.60 McDaniels, Okl. 44 67 1.52 Caupain, LAK 49 1651 33	Petrucelli, LAK		4	7	80 1	.70	Moore, MHU.		50	87	1.74	Ma	acon, TEX.	41	1413	34.5
Phillip, MHU. 47 77 1.64 Bohannon, MNE 43 68 1.58 Lemon, MNE-WCB 43 1458 33 McLaughlin, LIN 39 63 1.62 Armwood, Cap. 36 56 1.56 Trice, WIS-Aus. 36 1218 33 Cleveland, SCW 42 67 1.60 McDaniels, Okl. 44 67 1.52 Caupain, LAK 49 1651 33	Smith, CTN.		5	0	83 1	. 66	-		44	76	1.73			49	1688	34.4
McLaughlin, LIN 39 63 1.62 Armwood, Cap. 36 56 1.56 Trice, WIS-Aus. 36 1218 33 Cleveland, SCW 42 67 1.60 McDaniels, Okl. 44 67 1.52 Caupain, LAK 49 1651 33	Phillip, MHU.		4	7	77 1	. 64	,		43	68	1.58					
Cleveland, SCW 42 67 1.60 McDaniels, Okl. 44 67 1.52 Caupain, LAK 49 1651 33	• '						,		-					-		
	. .						• •						,			
	Hunter, Erie-MNE						Terry, CTNSXF		39				- /			

2019-20 SCW ROSTER

FRANCHISE HISTORY



SANTA CRUZ WARRIORS ALL-TIME ROSTER

Player	Season(s)	Games	Pos	Ht	Wt	College	
Blake Ahearn	2014-15	9	G	6-3	190	Missouri State	SEASON
Cliff Alexander	2015-16	á	F	6-9	245	Kansas	E S
Joe Alexander	2013-14, 2014-15	27	F	6-8	230	WestVirginia	ĔŶ
Hilton Armstrong	2012-13, 2013-14	61	Ċ	6-11	235	Connecticut	E C
Maurice Baker	2012-13, 2013-14, 2014-15, 2015-16	5 111	Ğ	6-1	195	Oklahoma State	
Kent Bazemore	2012-13, 2013-14	7	Ğ	6-5	201	Old Dominion	
Jordan Bell	2017-18	í	F	6-9	224	Oregon	S
Chris Boucher	2017-18	20	F	6-10	200	Oregon	SCW/KPA HISTORY
Ronnie Brewer	2015-16	41	F	6-7	235	Arkansas	X
MarShon Brooks	2013-14	2	G	6-5	200	Providence	PA
Carlon Brown	2012-13	2 6	Ğ	6-5	216	Colorado	Ξ
Jabari Brown	2016-17, 2017-18	21	Ğ	6-4	215	Missouri	STC
William Buford	2013-14	21 32	Ğ	6-5	215	Ohio State	R
Will Cherry	2018-19	46	G	6-1	180	Montana	
Quinton Chievous	2017-18	5	Ğ	6-6	225	Hampton	
Antonius Cleveland	2017-18, 2018-19	48	Ğ G	6-7	198	Southeast Missouri State	
Dennis Clifford	2016-17	38	č	7-i	260	Boston College	
Elgin Cook	2016-17	20	F	6-6	206	Oregon	BA
Quinn Cook	2017-18	29	C F G F	6-2	179	Duke	No.
Daniel Coursey	2015-16	24	F	6-10	220	Mercer	& FRONT OFF
Jaleel Cousins	2018-19	24 26	Ċ	6-11	260	South Florida	ROAL
Aaron Craft	2014-15, 2015-16	80	Ğ	6-2	195	Ohio State	Ξ.
	2013-14	38	Ğ G	6-2	185	Duke	OP
Seth Curry Chris Daniels	2012-13	30	ĉ	6-2 6-9	265	Texas A&M-CC	FER
Deyonta Davis	2012-13	43	C F C	0-9 6-11	205		BASKETBALL OPERATIONS & FRONT OFFICE
Devenue Dedmar	2013-19	43	C C	0-11 7-0	245	Michigan State USC	9
Dewayne Dedmon Marcus Derrickson	2013-14 2018-19	35		7-0 6-7	245 245		S
		69	F G	0-7 4 E	175	Georgetown	
Terrence Drisdom	2015-16, 2016-17	33	G	6-5	1/5	Cal Poly-Pomona	
Cleanthony Early	2016-17, 2017-18	33	F G	6-8	210	Wichita State	
Jacob Evans III	2018-19	21	G	6-6	210	Cincinnati	
Festus Ezeli	2014-15	2	Ç	6-11	265	Vanderbilt	S
Carrick Felix	2014-15	5	F	6-6	200	Arizona State	2019-20 SCW ROSTER
Kiwi Gardner	2013-14, 2014-15	64	G	5-7	155	Providence	019
Michael Gbinije	2017-18, 2018-19	74	Ğ	6-7	200	Syracuse	0.2
Mickell Gladness	2012-13	49	C	6-11	220	Alabama A&M	HO
Lance Goulbourne	2012-13, 2013-14	49	F	6-8	225	Vanderbilt	R
Taylor Griffin	2012-13, 2014-15	94	F	6-8	235	Oklahoma	
Ferrakohn Hall	2016-17	10	F	6-8	220	Memphis	
Kenny Hall	2014-15	6	F	6-9	230	Tennessee	
Alex Hamilton	2016-17, 2017-18	74 50	G	6-4	195	Louisiana Tech	
Stefhon Hannah	2012-13, 2013-14	50	Ğ	6-1	175	Missouri	2018-19 SEASON REVIEW
Xavier Henry	2015-16	9 37	Ğ	6-6	220	Kansas	7 ⁰
LaDontae Henton	2016-17	37	Ğ	6-6	215	Providence	3-19 SEA: REVIEW
Avry Holmes	2017-18	43	G	6-2	195	Clemson	EN EN
Darington Hobson	2012-13, 2014-15, 2015-16	105	Ğ	6-7	210	New Mexico	~ \S
Justin Holiday	2014-15	1		6-6	185	Washington	2 N
Chris Johnson	2012-13	14	C	6-11	209	LSU	
Justin Johnson	2012-13	21 3	G F	6-2	175	Concordia-Irvine	
Karron Johnson	2013-14	3	F	6-8	240	Shaw	
Cameron Jones	2012-13, 2013-14, 2016-17	133	G	6-4	185	Northern Arizona	
Damian Jones	2016-17, 2017-18	76	Ċ	7-0	245	Vanderbilt	
Terrence Jones	2017-18	16	F	6-9	255	Kentucky	- 7
Verdell Jones	2015-16	50	G	6-5	185	Indiana	IS R
Sean Kilpatrick	2014-15	22	G	6-4	212	Cincinnati	122
Mac Koshwal	2015-16	17	С	6-10	255	DePaul	FRANCHISE HISTORY
Kevin Kotzur	2013-14	37	С	6-9	260	St. Mary's (TX)	m
Ognjen Kuzmic	2013-14, 2014-15	57	Ċ	7-1	251	Unicaja Malaga (Spain)	
Damion Lee	2017-18, 2018-19	62	G	6-6	210	Louisville	
Raven Lee	2017-18	5	G	6-3	175	Eastern Michigan	0
Travis Leslie	2012-13	36	G	6-4	205	Georgia	M
Kevon Looney	2015-16, 2016-17	16	F	6-9	220	UCLA	ž
Scott Machado	2012-13, 2013-14	23	G	6-1	205	lona	COMMUNITY
James Michael McAdoo	2014-15	33	F	6-9	230	North Carolina	T
Patrick McCaw	2016-17, 2017-18	4	Ġ	6-7	185	UNLV	
Dominic McGuire	2013-14	4 22	F	6-9	235	Fresno State	
Milos Milisavljevic	2014-15	21	G	6-4	202	Serbia	~
Luis Montero	2015-16	4	F	6-7	185	Westchester CC	AB/
Darius Morris	2018-19	34	G	6-4	195	Michigan	ΞÔ
Georges Niang	2017-18	26	F	6-6	231	lowa State	À È
Nemanja Nedovic	2013-14	15	F G	6-3	192	Lietuvos Rytas (Lithuania)	AN SV
Kendrick Nunn	2013-14 2018-19	49	G	6-3	192	Oakland (MI)	NBA G LEAGUE TEAMS
Daniel Nwaelele	2012-13, 2013-14, 2015-16	92	G	6-5	205	Air Force	m
Chris Obekpa	2012-13, 2013-14, 2013-10 2016-17	31	F	6-9	203	UNLV	
Carl Ona-Embo	2016-17	6	G	6-2	187	France	
Daniel Orton	2015-16	20	F	6-10	255	Kentucky	
	2010-10	20	1	0-10	200	Nentucky	

FRANCHISE HISTORY



SEASON

SCW/KPA HISTORY

SANTA CRUZ WARRIORS ALL-TIME ROSTER

Player	Season(s)	Games	Pos	Ht	Wt	College
Orion Outerbridge	2013-14	11	F	6-9	220	Rhode Island
Trayvon Palmer	2018-19	2	G	6-6	185	Chicago State
Jeremy Pargo	2017-18	12	G	6-2	219	Gonzaga
Phil Pressey	2016-17	46	Ğ	5-11	175	Missouri
Jaleel Roberts	2016-17	6	С	7-0	235	UNC Asheville
Ronald Roberts	2014-15	2	F	6-8	219	St. Joseph's
Jarred Shaw	2015-16	17	С	6-10	235	Utah State
Winston Shepard	2017-18	19	F	6-8	209	San Diego State
Alen Smailagic	2018-19	47	F	6-9	240	KK Beko (Serbia)
James Southerland	2016-17, 2017-18	73	F	6-8	221	Syracuse
Juwan Staten	2015-16	13	G F	5-11	186	West Virginia
Keith Steffeck	2016-17	1	F	6-9	190	William Penn
Diamond Stone	2016-17	4	С	6-11	255	Maryland
Dominique Sutton	2014-15	41	F	6-5	212	North Carolina Central
Malcolm Thomas	2012-13	1	F	6-9	225	San Diego State
Mychel Thompson	2013-14, 2014-15, 2015-16, 2016-17	132	G C	6-6	211	Pepperdine
Trevor Thompson	2017-18	38	С	7-0	250	Ohio State
Juan Toscano-Anderson	2018-19	43	F	6-6	215	Marquette
Jeremy Tyler	2012-13	12	F	6-10	250	San Diego (HS)
Edwin Übiles	2012-13	14	G F	6-6	205	Siena
Chris Udofia	2015-16	45		6-6	200	Denver
Anthony Vereen	2014-15, 2015-16	74	F	6-6	245	Texas-Arlington
Andrew Warren	2014-15	15	G F	6-6	210	Bradley
Mitchell Watt	2014-15	9	F	6-10	225	Buffalo
C.J. Wilcox	2017-18	12	G	6-5	195	Washington
ElliotWilliams	2014-15, 2015-16	50	G	6-5	190	Memphis
Scott Wood	2016-17	50	F	6-6	175	North Carolina State
Kevin Young	2017-18, 2018-19	54	F	6-8	200	Kansas
Najeal Young	2017-18	28	F	6-6	215	Texas Wesleyan

SEASON-BY-SEASON LEADERS

Points Per Game Steals Per Game G STL AVG PTS AVG G 2012-13 S. Hannah 49 96 2.0 2012-13 T. Leslie 36 554 15.4 2013-14 S. Curry 38 747 19.7 2013-14 S. Curry 38 55 1.4 2014-15 E. Williams 21.3 2014-15 A. Craft 50 125 2.5* 29 619 2015-16 D. Hobson 44 775 17.6 2015-16 A. Craft 30 59 2.0 2016-17 P. Pressey 18.0 2016-17 P. Pressey 46 97 2.1 46 830 2.0 2017-18 Q. Cook 29 733 25.3 2017-18 A. Hamilton 31 63 2018-19 A. Cleveland 42 67 1.6 2018-19 K. Nunn 49 948 9.3

Assists Per Game

	-	
49	249	5.1
38	221	5.8
29	214	7.4
30	219	7.3
46	374	8.1
29	234	8.1
34	219	6.4
	49 38 29 30 46 29	G AST 49 249 38 221 29 214 30 219 46 374 29 234 34 219

Free Throw %

		FT	FTA	PCT
2012-13	C. Jones	108	136	.794
	S. Curry	110	129	.853
2014-15	S. Kilpatrick	81	92	.880
2015-16	A. Craft	65	79	.823
2016-17	S. Wood	99	105	.943
2017-18	Q. Cook	112	118	.949
2018-19	K. Nunn	114	133	.857

Field Goal %

	FG	FGA PCT
2012-13 H. Armstrong	140	223 .628*
2013-14 K. Kotzur	122	205 .595
2014-15 D. Sutton	219	361 .607
2015-16 C. Udofia	112	234 .479
2016-17 D. Clifford	171	290.590
2017-18 D. Jones	278	409 .680*
2018-19 D. Davis	199	337 .591

Blocks Per Game

	G BLK AVG
2012-13 M. Gladness	49 114 2.3
2013-14 H. Armstrong	32 62 1.8
2014-15 J.M. McAdoo	33 67 2.0
2015-16 D. Orton	20 53 2.7
2016-17 C. Obekpa	31 71 2.3
2017-18 D. Jones	45 97 2.2
2018-19 D. Davis	43 57 1.3

Minutes Per Game

		MIN	AV
2012-13	S. Hannah	1,464	29.
2013-14	Banks	1,750	35.
2014-15	Mitchell	1,800	36.
2015-16	A. Craft	1,599	32.
2016-17	P. Pressey	1,533	33.
2017-18	D. Jones	1,379	30.
2018-19 K. Nunn		999	29.

Rebounds Per Game

		G	REB	AVG	
2012-13	T. Leslie	36	247	6.9	
2013-14	Kuzmic	8	328	11.7	노원
2014-15	O. Kuzmic	29	348	12.0	ISTO
2015-16	D. Hobson	44	353	8.0	AN HE
2016-17	D. Clifford	38	310	8.2	
2017-18	D. Jones	45	366	8.1	
2018-19	D. Davis	43	321	7.5	6

3-Point Field Goal %

	3FG 3FGA PCT	
2012-13 S. Hannah	106 354 .299	
2013-14 D. Nwaelele	102 245 .416	7
2014-15 M. Thompson	86 233 .369	BA
2015-16 D. Hobson	95 251 .378 💡	
2016-17 S.Wood	166 386 .430	å Å
2017-18 Q.Cook	83 189 .439	Ë
2018-19 D. Derrickson	67 159 .421	

* Denotes NBA G League Leader / ^ Based on per-game average while meeting annual NBA G League leader minimums





Utah State Jarred Shaw '13, '14

11.12

Vanderbilt Festus Ezeli '08*, '09, '10, Lance Goulbourne '09,

SEASON

SCW/KPA HISTORY

BASKETBALL OPERATIONS

& FRONT OFFICE

SCW ROSTER

2019-20

2018-19 SEASON

REVIEW

10, 11, 12 Damian Jones '14, '15, '16

Virginia Tech Trevor Thompson '14

Washington Justin Holiday '08, '09, '10, '11 C.J. Wilcox '10*, '11, '12, 13, 14

West Virginia Joe Alexander '06, '07, '08

Juwan Staten '13, '14, '15

Westchester (CC) Luis Montero '14, '15

Wichita State Cleanthony Early 13, 14

William Penn Keith Steffeck 12, 13

* Redshirt **International Player**

History KK Beko (Serbia)

JL Bourgen-Bresse (France) Carl Ona-Embo

Alen Smailagic

Lietuvos Rytas (Lithuania) Nemanja Nedovic

Spartak Subotica (Serbia) Milos Milisavljevic

Unicaja Malaga (Spain) Ognjen Kuzmic

COMMUNITY

FRANCHISE HISTORY

37

Air Force Daniel Nwaelele '04, '05, '06, '07

Alabama A&M Mickell Gladness '06, '07, '08

Antelope Valley College (CC) Dewayne Dedmon '08^{*}, '09

Arizona State Carrick Felix '11, '12, '13

Arkansas Ronnie Brewer '04, '05, '06

Boston College Dennis Clifford 12, 13, 14*, 15, 16

Bradley Andrew Warren '07, '08, '09*, '10, '11

Buffalo Mitchell Watt '09, '10, '11, '12

Cal Poly - Pomona Terrence Drisdom '11, '12, '13, '14*, '15

California Dominic McGuire '04, '05

Chicago State Trayvon Palmer 15, 16, 17

Cincinnati Jacob Evans '16, '17, '18 Sean Kilpatrick '10*, '11, '12, '13, '14

Clemson Avry Holmes '16, '17 Colorado Carlon Brown '12

Connecticut Hilton Armstrong '03, '04, '05, '06

Dayton Juwan Staten 'll

Denver Chris Udofia '11, '12, '13, '14

DePaul Mac Koshwal, '08, '09, '10

Drexel Damion Lee '12, '13, '14, '15

Duke Quinn Cook 12, 13, 14, 15 Seth Curry '11, '12, '13 Michael Gbinije '12 Elliot Williams '09

Eastern Michigan Raven Lee '13*, '14, '15, '16, '17

Eastern Utah (CC) Darington Hobson '08, '09

Fresno State Dominic McGuire '07

Georgetown Marcus Derrickson '16, '17, '18

santacruzbaskteball.com

Georgia Travis Leslie '09, '10, '11

Gonzaga Jeremy Pargo '06, '07, '08, '09

Hampton Quinton Chievous '15, '16

Illinois Kendrick Nunn '14, '15, '16

Illinois-Chicago Najeal Young '16

Indiana Verdell Jones '09, '10, '11, '12

lona Scott Machado '09, '10, '11, '12

lowa State Georges Niang 13, 14, 15, 16

Kansas Cliff Alexander '15 Xavier Henry '10 Kevin Young 12, 13

Kansas State Dominique Sutton '08, '09, '10

Kentucky Terrence Jones '11, '12 Daniel Orton '10

Lawson State (CC) Mickell Gladness '05

Libertv Seth Curry '09

Lincoln College (CC) Najeal Young '14, '15

Louisiana State Chris Johnson '06, '07, '08, '09

Louisiana Tech Alex Hamilton 13, 14, 15, 16

Louisville Damion Lee '16

Loyola Marymount

Kevin Young '09, '10 Maryland Diamond Stone '16

Marquette Juan Toscano-Anderson 12, 13, '14, '15

Memphis Ferrakohn Hall 12, 13 Elliot Williams '10

Mercer Daniel Coursey '11, '12, '13, '14 Michigan Darius Morris '10, '11

Michigan State Deyonta Davis '16 Midland College (CC) Kiwi Gardner '13

Missouri Jabari Brown '13, '14 Stefhon Hannah '07, '08 Phil Pressey '11, '12, '13

Montana Will Cherry 10, 11, 12, 13

Missouri State Blake Ahearn '04, '05, '06, '07

Navarro CC Jaleel Cousins '13, '14

New Mexico Darington Hobson '10

North Carolina James Michael McAdoo '12, '13, '14

North Carolina Central Dominique Sutton 12

North Carolina State Scott Wood '10, '11, '12, '13

North Dakota State College of Science Trayvon Palmer '14

Northwest College (CC) Chris Boucher '14, '15

Northwest Florida State (CC) Elgin Cook '13

Northern Arizona Cameron Jones '08, '09, '10, '11

Novarro College Jaleel Cousins '13, '14

Oakland (MI) Kendrick Nunn '18

Ohio State William Buford '09, '10, '11, '12 Aaron Craft '11, '12, '13, '14 Trevor Thompson '16, '17

Oklahoma Taylor Griffin '06, '07, '08, '09

Oklahoma State Maurice Baker '99, '00, '01, '02 Oklahoma State '10, '11

Old Dominion Kent Bazemore '08*, '09, '10, '11, '12

Oregon Jordan Bell '15, '16, '17 Chris Boucher '16, '17 Jabari Brown '12 Elgin Cook '14, '15, '16 Pepperdine Malcolm Thomas '08 Mychel Thompson '08, '09, '10, '11

Providence MarShon Brooks '08, '09, '10, '11 Kiwi Gardner '12 LaDontae Henton '12, '13, '14, '15

Back to Index

San Diego State Winston Shepard '13, '14, '15, '16 Malcolm Thomas '10, '11

Orion Outerbridge '09, '10, '11, '12

San Francisco Avry Holmes '13, '14

Rhode Island

Seton Hall Ferrakohn Hall '10, '11

Shaw Karron Johnson '12, '13

Siena Edwin Ubiles '07, '08, '09, '10

South Florida Jaleel Cousins '15, '16

Southeast Missouri State Antonius Cleveland 14, 15, 16, 17

Southern Idaho (CC) Carrick Felix '10

St. John's Chris Obekpa '13, '14, '15

St. Joseph's Ronald Roberts '11, '12, '13, '14

St. Mary's (Texas) Kevin Kotzur '09*, '10, '11, '12, '13

Sullivan County (CC) Cleanthony Early 11, 12

Michael Gbinije '14, '15, '16

Kenny Hall '10, '11, '12, '13

Texas A&M (CC)

Texas Wesleyan

Najeal Young '17

Texas-Arlington

Kevon Looney 15

UNC Asheville

Justin Johnson '07', 08

Jaleel Roberts '12, '13, '14, '15

Patrick McCaw '15, '16

Dewayne Dedmon '12, '13

Carlon Brown '08, '09. '10

2019-20 Media Guide

Chris Obekpa '16*

UC Irvine

UCLA

UNLV

USC

Utah

Quinton Chievous '12*, '13, '14

Chris Daniels '05, '06, '07, '08

Anthony Vereen '06, '07, '08, '09

James Southerland 10, 11, 12, 13

Syracuse

Tennessee

FRANCHISE PLAYER HIGHS

		WARRIORS				OPPONENT	
	Points	#	Game		Points	#	Game
Elliot Williams	48	1/23/16	vs. RGV	Manny Harris	56	2/6/14	vs. LAD
	Rebounds	#	Game		ebounds	#	Game
Ognjen Kuzmic	24	2/23/14	at AUS	Isaiah Hartenstein Jack Cooley	22	12/8/18 3/7/15	vs. RGV vs. IDA
Of	f Rebounds	#	Game	Angel Delgado	19	11/26/18	at ACC
Ognjen Kuzmic	12	1/25/14	at TEX		Rebounds	#	Game
	Assists	#	Game	James Mays	12	2/23/13	vs. MNE
Phil Pressey	19	3/1/17	at SXF	Sumes mays			
		- , ,			Assists	#	Game
	Steals	#	Game	David Stockton	17	4/3/15	vs. RNO
Alex Hamilton	7	1/25/18	vs. OKL	Gary Talton Josh Magette	17 17	11/30/14 11/19/16	vs. RGV at LAD
Aaron Craft Aaron Craft	6 6	2/21/15 3/4/15	at RNO vs. TEX	Josh Magette	17	11/17/10	dt LAD
Travis Leslie	6	2/9/13	at IDA		Steals	#	Game
Travis Leslie	6	2/1/13	at TEX	Kevin Hardy	8	3/15/18 11/27/17	at RGV
Phil Pressey	6	12/1/16	at LIN	David Stockton	7	11/27/17	at RNO
Phil Pressey	6	1/27/17	at SLC	Vander Blue	7	11/20/15 2/18/15	vs. LAD
Phil Pressey	6	3/8/17	vs. RAP	Renaldo Balkmar		2/18/15	at TEX
,	-			Josh Magette	7	12/22/15	vs. LAD
	Blocks	#	Game		Blocks	#	C
Damian Jones Aaron Craft	7	12/10/17	at AUS	Edy Tavares	10	3/27/16	Game vs. AUS
JM McAdoo	7 7	1/22/16 11/30/14	vs. RGV vs. RGV	Edy lavares	10	3/2//10	VS. AU3
JMMCAdoo	/	11/30/14	VS. KOV		G Made	#	Game
	FG Made	#	Game	Manny Harris	20	2/8/14	vs. LAD
Ronald Roberts, J	lr. 18	1/23/15	vs. RNO	FC.	Attempted	#	Game
FG	Attempted	#	Game	Manny Harris	39	2/8/14	vs. LAD
Elliot Williams	32	1/23/16	vs. RGV	internity rearries	0,	2/0/11	V3. E/ (D
					FG Made	#	Game
	FG Made	#	Game	Terry Whisnant	9	12/20/16	at IWA
Scott Wood	10	1/28/17	vs. RGV	350	Attempted	#	Game
350	Attempted	#	Game	Terry Whisnant	2]	12/20/16	at IWA
Scott Wood	20	1/28/17	vs. RGV	Troy Daniels	21	1/9/14	vs. RGV
							-
	FT Made	#	Game	Ron Howard	FT Made	# 1/6/14	Game vs. FWN
JM McAdoo	18	12/13/14	vs. ERI	Kon Howard	10	1/0/14	VS. FVVIN
FT	Attempted	#	Game		Attempted	#	Game
JM McAdoo	20	12/13/14	vs. ERI	Ron Howard	19	1/6/14	vs. FWN
٦	urnovers	#	Game	Т	urnovers	#	Game
Seth Curry	9	11/30/13	vs. LAD	Joel Wright	12	12/27/14	vs. IDA
Selli Curry		3/16/13	at TEX				

FRANCHISE TEAM HIGHS, LOWS AND LASTS

CATEGORY	WAR	RIORS	OPP	ONENT	Ň
	HIGH	LOW	HIGH	LOW	
PTS	148 (1/9/17 at RGV)	72 (3/27/16 at AUS)	157 (1/31/15 at RNO)	64 (3/8/13 vs. SXF)	
PTS, 1ST QTR	41 (3x, 3/31/17 vs. LAD)	10 (1/17/15 vs. GRD)	45 (2x, 1/31/15 at RNO)	11 (2/24/17 at RNO)	
PTS, 2ND QTR	43 (11/7/18 vs. STO)	12 (2x, 11/25/16 vs. SXF)	48 (12/6/13 at RNO)	10 (12/7/12 at LAD)	
PTS, 1ST HALF	81 (1/23/15 vs. RNO)	31 (3/27/16 vs. AUS)	84 (1/31/15 at RNO)	31 (2x, 2/6/18 vs. STO)	
PTS, 3RD QTR	43 (3/10/17 vs. FWN)	13 (11/16/18 vs. SBL)	45 (1/5/19 at TEX)	10 (1/11/13 vs. TUL)	- 꾼
PTS, 4TH QTR	48 (1/9/17 at RGV)	9 (1/8/13 vs. AUS)	47 (12/17/13 vs. LÁD)	8 (3/15/13 at RGV)	FRANCHISE HISTORY
PTS, 2ND HALF	84 (1/9/17 at RGV)	25 (1/8/13 vs. AUS)	77 (1/9/17 at RGV)	25 (3/8/13 vs. SXF)	56
LARGEST WIN	35 (3x, 11/17/17 vs. LIN- 102	2-67)			<u> 경</u> 등
LARGEST LOSS	44 (12/12/17 at NAS- 138-94	4)			`₩
LARGEST LEAD	42 (11/10/17 vs. WIS)				
LARGEST DEFICIT	54 (12/12/17 at NAS)				
BIGGEST LEAD BLOWN	25 (2/24/17 at RNO)				0
BIGGEST COMEBACK	22 (1/23/16 vs. RGV)				Ö
FG%	62.0% (11/15/17 vs. SLC)	28.9% (3/27/16 vs. AUS)	61.9% (11/24/17 vs. RGV)	24.7% (3/8/13 vs. SXF)	INDWW
3F <u>G</u> %	63.2% (11/3/17 at ACC)	4.5% (2/20/14 vs. SPG)	64.3% (1/29/16 at BAK)	0.0% (3/8/13 vs. SXF- 0/24)	5
FT%	100% (2x, 11/11 vs. ACC)	44% (1/22/16 vs. RGV)	100% (2/24/17 at RNO)	33.3% (3/6/15 vs. IDA)	N.
PERSONAL FOULS	40 (12/21/16 at SXF)	12 (1/1/13 vs. SXF)	33 (2/20/13 vs. LAD)	9 (1/1/13 vs. SXF)	\neg
REB	66 (3/29/14 at LAD)	26 (11/24/17 at RGV)	64 (2x, 3/27/16 vs. AUS)	25 (11/18/18 vs. NAS)	
OREB	26 (3/29/14 at LAD)	2 (4/1/16 at IDA)	30 (3/8/14 vs. BAK)	4 (4x, 12/22/18 vs. CTN)	
AST	39 (2/21/15 at RNO)	9 (12/28/12 vs. SPG)	40 (1/9/17 at RGV)	8 (11/30/16 at WES)	~
STL	19 (12/27/14 vs. IDA)	2 (4x, 12/15/17 vs. MHU)	23 (2/20/13 vs. LAD)	2 (11/27/15 vs. AUS)	NBA
TO	31 (2x, 11/18/18 vs. NAS)	4 (11/27/15 vs. AUS)	33 (12/27/14 vs. IDA)	7(2/8/14 vs. LAD)	ΞÅ
BLK	18 (1/22/16 vs. RGV)	0 (3x, 3/10/15 at OKL)	16 (1/23/16 vs. RGV)	0 (4x, 1/6/18 at GBO)	ΣΫ́
					A G LEAG TEAMS
					ŰE

FRANCHISE PLAYER HIGHS

WARRIORS FRANCHISE RECORDS

	WARRIORS FR	ANCHISE RE	CORDS
Rank	Player	Points	Seasons Played
1	Cameron Jones Darington Hobson	1,995 1,418	2012-14, 2016-17 2012-13, 2014-16
3	Mychel Thompson	1,262	2013-17 2014-16
4	Elliot Williams Damion Lee	1,262 1,216 1,085	2014-16 2017-Present
6	Damian Jones	1,006	2016-18
2 3 4 5 6 7 8 9	Daniel Nwaelele Taylor Griffin	1,002 958	2012-14, 2015-16 2012-13, 2014-15
9	Kendrick Nunn	948	2018-Present
10	Aaron Craft	866	2014-16
Rank	Player Darington Hobson	Rebounds 738	Seasons Played 2012-13, 2014-16
2	Ognjen Kuzmic	676	2013-15
3	Damian Jones Taylor Griffin	582 572	2016-18
5	Cameron Jones	467	2012-13, 2014-15 2012-14, 2016-17
6	Hilton Armstrong	435 408	2012-14 2013-17
8	Mychel Thompson Deyonta Davis	322 317	2018-Present
1 2 3 4 5 6 7 8 9 10	Deyonta Davis Maurice Baker Dennis Clifford	317 310	2012-16 2016-17
Rank	Player Aaron Craft	Assists 530 505	Seasons Played 2014-16
2	Darington Hobson Cameron Jones	505 382	2012-13, 2014-16 2012-14, 2016-17
4	Phil Pressey	372	2016-17
5	Alex Hamiltón Elliot Williams	372 356 339	2016-2018 2014-16
7	Maurice Baker	261	2012-16
1 2 3 4 5 6 7 8 9 10	Stefhon Hannah Quiṇn Cook	255 234	2012-14 2017-18
10	Seth Curry	234 221	2017-18 2013-14
Rank	Player	Steals	Seasons Played
1 2 3 4 5 6 7 7 9	Aaron Craft Cameron Jones	184 164	2014-16 2012-14, 2016-17
3	Mychel Thompson	136	2013-17
4	Darington Hobson Alex Hamilton	120	2012-13, 2014-16
6	Stefhon Hannah	112 97	2016-2018 2012-14
7	Phil Pressey Taylor Griffin	96 92	2016-17 2012-13, 2014-15
9	Maurice Baker	89	2012-16
10	Damion Lee	81	2017-Present
Rank	Player Damian Jones	Blocks	Seasons Played
<mark>Rank</mark> 1 2	Damian Jones Hilton Armstrong	160	2016-18 ⁻ 2012-14
Rank 1 2 3 4	Damian Jones Hilton Armstrong Mickell Gladness	160 121 114	2016-18 ⁻ 2012-14
Rank 1 2 3 4 5	Damian Jones Hilton Armstrong Mickell Gladness Ognjen Kuzmic Chris Obekpa	160 121 114 102	2016-18 2012-14 2012-13 2013-15 2016-17
Rank 1 2 3 4 5 6 6	Damian Jones Hilton Armstrong Mickell Gladness Ognjen Kuzmic Chris Obekpa James Michael McAdoo	160 121 114 102	2016-18 2012-14 2012-13 2013-15 2016-17 2014-15
Rank 1 2 3 4 5 6 6 8	Damiań Jones Hilton Armstrong Mickell Gladness Ognjen Kuzmic Chris Obekpa James Michael McAdoo Mychel Thompson Deyonta Davis	160 121 114 102	2016-18 2012-14 2012-13 2013-15 2016-17 2014-15 2013-17 2018-Present
Rank 1 2 3 4 5 6 6 6 8 9 10	Damian Jones Hilton Armstrong Mickell Gladness Ognjen Kuzmic Chris Obekpa James Michael McAdoo Mychel Thompson Deyonta Davis Daniel Orton	160 121 114 102 69 67 67 67 57 53	2016-18 2012-14 2012-13 2013-15 2016-17 2014-15 2014-15 2013-17 2018-Present 2015-16
Rank 1 2 3 4 5 6 6 6 8 9 10 10	Damiań Jones Hilton Armstrong Mickell Gladness Ognjen Kuzmic Chris Obekpa James Michael McAdoo Mychel Thompson Deyonta Davis	160 121 114 102	2016-18 2012-14 2012-13 2013-15 2016-17 2014-15 2013-17 2018-Present
10 <mark>Rank</mark>	Damiań Jones Hilton Armstrong Mickell Gladness Ognjen Kuzmic Chris Obekpa James Michael McAdoo Mychel Thompson Deyonta Davis Daniel Orton Taylor Griffin Darington Hobson	160 121 114 102 69 67 67 57 53 50 50 50 FG% (min 100 gtt)	2016-18 2012-14 2012-13 2013-15 2016-17 2014-15 2013-17 2018-Present 2015-16 2012-13, 2014-15 2012-13, 2014-16 Seasons Played
10 <mark>Rank</mark> 1	Damian Jones Hilton Armstrong Mickell Gladness Ognjen Kuzmic Chris Obekpa James Michael McAdoo Mychel Thompson Deyonta Davis Daniel Orton Taylor Griffin Darington Hobson Player Damian Jones	160 121 114 102 69 67 67 57 53 50 50 50 FG% (min 100 gtt)	2016-18 2012-14 2012-13 2013-15 2016-17 2014-15 2013-17 2018-Present 2015-16 2012-13, 2014-15 2012-13, 2014-15 2012-13, 2014-16 Seasons Played 2016-18
10 <mark>Rank</mark> 1	Damiań Jones Hilton Armstrong Mickell Gladness Ognjen Kuzmic Chris Obekpa James Michael McAdoo Mychel Thompson Deyonta Davis Daniel Orton Taylor Griffin Darington Hobson Player Damian Jones Dominique Sutton Daniel Coursey	160 121 114 102 69 67 67 57 53 50 50 FG% (mi 100 att) .607 (219-361) .605 (69-114) 508 (69-114)	2016-18 2012-14 2012-13 2013-15 2016-17 2014-15 2013-17 2018-Present 2015-16 2012-13, 2014-15 2012-13, 2014-16 Seasons Played 2016-18 2014-15 2015-16
10 <mark>Rank</mark> 1	Damian Jones Hilton Armstrong Mickell Gladness Ognjen Kuzmic Chris Obekpa James Michael McAdoo Mychel Thompson Deyonta Davis Daniel Orton Taylor Griffin Darington Hobson Player Damian Jones Dominique Sutton Daniel Coursey Kevin Kotzur	160 121 114 102 69 67 67 57 53 50 50 FG% (mi 100 att) .607 (219-361) .605 (69-114) 508 (69-114)	2016-18 2012-14 2012-13 2013-15 2016-17 2014-15 2013-17 2018-Present 2015-16 2012-13, 2014-15 2012-13, 2014-15 2012-13, 2014-16 Seasons Played 2016-18
10 <mark>Rank</mark> 1	Damian Jones Hilton Armstrong Mickell Gladness Ognjen Kuzmic Chris Obekpa James Michael McAdoo Mychel Thompson Deyonta Davis Daniel Orton Taylor Griffin Darington Hobson Player Damian Jones Dominique Sutton Daniel Coursey Kevin Kotzur Hilton Armstrong Dennis Clifford	160 121 114 102 69 67 67 57 53 50 50 FG% (mi 100 att) .607 (219-361) .605 (69-114) 508 (69-114)	2016-18 2012-14 2012-13 2013-15 2016-17 2014-15 2013-17 2018-Present 2015-16 2012-13, 2014-15 2012-13, 2014-15 2012-13, 2014-16 Seasons Played 2016-18 2016-18 2015-16 2013-14 2012-14 2016-17
10 <mark>Rank</mark> 1	Damian Jones Hilton Armstrong Mickell Gladness Ognjen Kuzmic Chris Obekpa James Michael McAdoo Mychel Thompson Deyonta Davis Daniel Orton Taylor Griffn Darington Hobson Player Damian Jones Dominique Sutton Daniel Coursey Kevin Kotzur Hilton Armstrong	160 121 114 102 69 67 67 57 53 50 50 FG% (mi 100 att) .607 (219-361) .605 (69-114) 508 (69-114)	2016-18 2012-14 2012-13 2013-15 2016-17 2014-15 2013-17 2018-Present 2015-16 2012-13, 2014-15 2012-13, 2014-16 Seasons Played 2016-18 2014-15 2015-16 2013-14 2013-14 2013-14 2016-17 2018-Present 2014-15
10 <mark>Rank</mark> 1	Damian Jones Hilton Armstrong Mickell Gladness Ognjen Kuzmic Chris Obekpa James Michael McAdoo Mychel Thompson Deyonta Davis Daniel Orton Taylor Griffin Darington Hobson Player Damian Jones Domingue Sutton Daniel Coursey Kevin Kotzur Hilton Armstrong Dennis Clifford Deyonta Davis James Michael McAdoo Jarred Shaw	160 121 114 102 69 67 67 57 53 50 50 FG% (mi 100 att) .607 (219-361) .605 (69-114) 508 (69-114)	2016-18 2012-14 2012-13 2013-15 2016-17 2014-15 2013-17 2018-Present 2015-16 2012-13, 2014-15 2012-13, 2014-15 2012-13, 2014-16 Seasons Played 2016-18 2014-15 2013-14 2016-17 2018-Present 2014-15 2015-16
10 Rank 1 2 3 4 5 6 7 8 9 10	Damian Jones Hilton Armstrong Mickell Gladness Ognjen Kuzmic Chris Obekpa James Michael McAdoo Mychel Thompson Deyonta Davis Daniel Orton Taylor Griffn Darington Hobson Player Damian Jones Dominique Sutton Daniel Coursey Kevin Kotzur Hilton Armstrong Dennis Clifford Deyonta Davis James Michael McAdoo Jarred Shaw Kevin Young	160 121 114 102 69 67 57 53 50 FG% (mi 100 att) .640 (418-653) .607 (219-361) .605 (69-114) .598 (122-205) .592 (277-468) .599 (171-290) .589 (200-339) .575 (248-431) .568 (63-111) .560 (89-159)	2016-18 2012-14 2012-13 2013-15 2016-17 2014-15 2013-17 2018-Present 2015-16 2012-13, 2014-15 2012-13, 2014-16 Seasons Played 2016-18 2014-15 2015-16 2013-14 2013-14 2013-14 2018-Present 2014-15 2018-Present 2014-15 2018-Present
10 Rank 1 2 3 4 5 6 7 8 9 10 Rank 1	Damian Jones Hilton Armstrong Mickell Gladness Ognjen Kuzmic Chris Obekpa James Michael McAdoo Mychel Thompson Deyonta Davis Daniel Orton Taylor Griffin Darington Hobson Player Damian Jones Dominique Sutton Daniel Coursey Kevin Kotzur Hilton Armstrong Dennis Clifford Deyonta Davis James Michael McAdoo Jarred Shaw Kevin Young Player Quinn Cook	160 121 114 102 69 67 57 53 50 50 FG% (mi 100 att) .640 (418-653) .607 (219-361) .605 (69-114) .598 (22-205) .592 (277-468) .590 (171-290) .589 (200-339) .575 (248-431) .568 (63-1119) .560 (89-159) 3FG% (mi 100 att) .439 (83-189)	2016-18 2012-14 2012-13 2013-15 2016-17 2014-15 2013-17 2018-Present 2012-13, 2014-15 2012-13, 2014-16 Seasons Played 2016-18 2016-18 2015-16 2013-14 2016-17 2018-Present 2018-16 2018-16 2018-17 2018-Present 2018-16 2018-16 2018-18
10 Rank 1 2 3 4 5 6 7 8 9 10 Rank 1	Damian Jones Hilton Armstrong Mickell Gladness Ognjen Kuzmic Chris Obekpa James Michael McAdoo Mychel Thompson Deyonta Davis Daniel Orton Taylor Griffin Darington Hobson Player Damian Jones Dominique Sutton Daniel Coursey Kevin Kotzur Hilton Armstrong Dennis Clifford Deyonta Davis James Michael McAdoo Jarred Shaw Kevin Young Player Quinn Cook Scott Wood	160 121 114 102 69 67 57 53 50 50 FG% (min 100 att) .607 (219-361) .605 (69-114) .592 (122-205) .592 (277-468) .592 (171-290) .589 (200-339) .575 (248-431) .568 (63-111) .568 (63-111) .568 (89-159) 3FG% (min 100 att) .439 (83-189) .439 (83-86)	2016-18 2012-14 2012-13 2013-15 2016-17 2014-15 2013-17 2018-Present 2012-13, 2014-15 2012-13, 2014-16 Seasons Played 2016-18 2014-15 2015-16 2013-14 2016-17 2018-Present 2014-15 2018-Present 2014-15 2018-Present 2018-16 2018-Present 2018-16 2018-17 2018-Present 2018-16 2018-17 2018-16 2018-17 2018-16 2018-17
10 Rank 1 2 3 4 5 6 7 8 9 10 Rank 1	Damian Jones Hilton Armstrong Mickell Gladness Ognjen Kuzmic Chris Obekpa James Michael McAdoo Mychel Thompson Deyonta Davis Daniel Orton Taylor Griffin Darington Hobson Player Damian Jones Dominique Sutton Daniel Coursey Kevin Kotzur Hilton Armstrong Dennis Clifford Deyonta Davis James Michael McAdoo Jarred Shaw Kevin Young Player Quinn Cook Scott Wood Marcus Derrickson Georges Niang	160 121 114 102 69 67 57 53 50 50 FG% (min 100 att) .607 (219-361) .605 (69-114) .592 (122-205) .592 (277-468) .592 (171-290) .589 (200-339) .575 (248-431) .568 (63-111) .568 (63-111) .568 (89-159) 3FG% (min 100 att) .439 (83-189) .439 (83-86)	2016-18 2012-14 2012-13 2013-15 2016-17 2014-15 2013-17 2018-Present 2012-13, 2014-15 2012-13, 2014-16 Seasons Played 2016-18 2014-15 2015-16 2013-14 2016-17 2018-Present 2018-18 2018-18 2018-10 2018-Present 2018-17 2018-Present 2018-17 2018-18 2016-17 2018-18 2016-17 2018-18 2016-18 2016-18 2016-18 2015-16 2015-16 2015-16 2015-16 2015-16 2018-17 2018-18 2018-1
10 Rank 1 2 3 4 5 6 7 8 9 10 Rank 1	Damian Jones Hilton Armstrong Mickell Gladness Ognjen Kuzmic Chris Obekpa James Michael McAdoo Mychel Thompson Deyonta Davis Daniel Orton Taylor Griffin Darington Hobson Player Damian Jones Dominique Sutton Daniel Coursey Kevin Kotzur Hilton Armstrong Dennis Clifford Deyonta Davis James Michael McAdoo Jarred Shaw Kevin Young Player Quinn Cook Scott Wood Marcus Derrickson Georges Niang Daniel Ivyaelele	160 121 114 102 69 67 57 53 50 FG% (min 100 att) .640 (418-653) .607 (219-361) .605 (69-114) .598 (122-205) .592 (277-468) .590 (171-290) .598 (200-339) .575 (248-431) .568 (63-111) .568 (63-111) .568 (63-111) .568 (63-1139) .439 (83-189) .430 (166-386) .421 (67-159) .415 (51-123) .401 (178-4444) .383 (90-235)	2016-18 2012-14 2012-13 2013-15 2016-17 2014-15 2013-17 2018-Present 2015-16 2012-13, 2014-15 2012-13, 2014-16 Seasons Played 2016-18 2014-15 2015-16 2013-14 2016-17 2018-Present 2014-15 2018-Present 2014-15 2018-Present 2018-Present 2018-Present 2018-16 2018-Present 2018-17 2018-Present 2018-16 2018-Present 2018-16 2018-17 2018-Present 2017-18 2015-16 2018-17 2018-Present 2017-18 2015-16 2018-17 2018-17 2018-17 2018-16 2018-17 2018-16 2017-18 2015-16
10 Rank 1 2 3 4 5 6 7 8 9 10 Rank 1	Damian Jones Hilton Armstrong Mickell Gladness Ognjen Kuzmic Chris Obekpa James Michael McAdoo Mychel Thompson Deyonta Davis Daniel Orton Taylor Griffin Darington Hobson Player Damian Jones Dominique Sutton Daniel Coursey Kevin Kotzur Hilton Armstrong Dennis Clifford Deyonta Davis James Michael McAdoo Jarred Shaw Kevin Young Player Quinn Cook Scott Wood Marcus Derrickson Georges Niang Daniel Nwaelele LaDontae Henton	160 121 114 102 69 67 57 53 50 FG% (min 100 att) .640 (418-653) .607 (219-361) .605 (69-114) .598 (122-205) .592 (277-468) .590 (171-290) .598 (200-339) .575 (248-431) .568 (63-111) .568 (63-111) .568 (63-111) .568 (63-1139) .439 (83-189) .430 (166-386) .421 (67-159) .415 (51-123) .401 (178-4444) .383 (90-235)	2016-18 2012-14 2012-13 2013-15 2016-17 2014-15 2013-17 2018-Present 2015-16 2012-13, 2014-15 2012-13, 2014-16 Seasons Played 2016-18 2015-16 2013-14 2015-16 2013-14 2016-17 2018-Present 2014-15 2015-16 2018-Present 2014-15 2015-16 2018-Present 2016-17 2018-Present 2017-18 2016-17 2018-Present 2017-18 2012-14, 2015-16 2016-17 2016-17 2016-17
IO Rank 1 2 3 4 5 6 7 8 9 10 Rank 1 2 3 4 5 6 7 8 9 10 8 9 10 7 8 9 10 2 3 4 5 6 7 8 9 10 2 3 4 5 6 7 8 9 10 2 3 10 10 10 10 10 10 10 10 10 10	Damian Jones Hilton Armstrong Mickell Gladness Ognjen Kuzmic Chris Obekpa James Michael McAdoo Mychel Thompson Deyonta Davis Daniel Orton Taylor Griffin Darington Hobson Player Damian Jones Dominique Sutton Daniel Coursey Kevin Kotzur Hilton Armstrong Dennis Clifford Deyonta Davis James Michael McAdoo Jarred Shaw Kevin Young Player Quinn Cook Scott Wood Marcus Derrickson Georges Niang Daniel Nwaelele LaDontae Henton James Southerland Antonius Cleveland	160 121 114 102 69 67 57 53 50 FG% (min 100 att) .640 (418-653) .607 (219-361) .605 (69-114) .598 (122-205) .592 (277-468) .590 (171-290) .598 (200-339) .575 (248-431) .568 (63-111) .568 (63-111) .568 (63-111) .568 (63-1139) .439 (83-189) .430 (166-386) .421 (67-159) .415 (51-123) .401 (178-4444) .383 (90-235)	2016-18 2012-14 2012-13 2013-15 2016-17 2014-15 2013-17 2018-Present 2012-13, 2014-15 2012-13, 2014-15 2012-13, 2014-16 Seasons Played 2016-18 2014-15 2015-16 2013-14 2016-17 2018-Present 2014-15 2015-16 2015-16 2015-16 2015-17 2018-Present 2016-17 2018-Present 2017-18 2015-16 2015-16 2015-16 2015-16
10 Rank 1 2 3 4 5 6 7 8 9 10 Rank 1 2 3 4 5 6 7 8 9 10 8 9 10 8 9 10 8 9 10 8 9 10 10 10 10 10 10 10 10 10 10	Damian Jones Hilton Armstrong Mickell Gladness Ognjen Kuzmic Chris Obekpa James Michael McAdoo Mychel Thompson Deyonta Davis Daniel Orton Taylor Griffin Darington Hobson Player Damian Jones Dominique Sutton Daniel Coursey Kevin Kotzur Hilton Armstrong Dennis Clifford Deyonta Davis James Michael McAdoo Jarred Shaw Kevin Young Player Quinn Cook Scott Wood Marcus Derrickson Georges Niang Daniel Navaelele LaDontae Henton James Southerland Antonius Cleveland Seth Curry	160 121 114 102 69 67 57 53 50 50 FG% (mi 100 att) .640 (418-653) .607 (219-361) .605 (69-114) .598 (122-205) .592 (277-468) .590 (171-290) .575 (248-431) .589 (200-339) .575 (248-431) .568 (63-119) .575 (248-431) .560 (89-159) 3FG% (mi 100 att) .439 (83-189) .430 (166-386) .421 (67-159) .430 (166-386) .421 (67-159) .430 (178-444) .383 (90-235) .382 (148-387) .377 (46-122) .377 (46-122) .377 (46-122) .377 (46-122) .377 (46-122)	2016-18 2012-14 2012-13 2013-15 2016-17 2014-15 2013-17 2018-Present 2015-16 2012-13, 2014-15 2012-13, 2014-16 Seasons Played 2016-18 2016-18 2015-16 2013-14 2016-17 2018-Present 2018-Present 2017-18 2016-17 2018-Present 2017-18 2016-17 2018-Present 2017-18 2016-17 2018-Present 2017-18 2016-17 2018-Present 2017-18 2016-17 2018-Present 2017-18 2016-17 2018-Present 2017-18 2012-14, 2015-16 2016-17 2015-16
IO Rank 1 2 3 4 5 6 7 8 9 10 Rank 1 2 3 4 5 6 7 8 9 10 7 8 9 10 7 8 9 10 1 1 1 1 1 1 1 1 1 1 1 1 1 1 1 1 1	Damian Jones Hilton Armstrong Mickell Gladness Ognjen Kuzmic Chris Obekpa James Michael McAdoo Mychel Thompson Deyonta Davis Daniel Orton Taylor Griffin Darington Hobson Player Damian Jones Dominique Sutton Daniel Coursey Kevin Kotzur Hilton Armstrong Dennis Clifford Deyonta Davis James Michael McAdoo Jarred Shaw Kevin Young Player Quinn Cook Scott Wood Marcus Derrickson Georges Niang Daniel Nwaelele LaDontae Henton James Southerland Antonius Cleveland Antonius Cleveland Seth Curry Verdel Jones Darington Hobson	$\begin{array}{c} 160\\ 121\\ 114\\ 102\\ 69\\ 67\\ 57\\ 53\\ 50\\ 50\\ \hline \textbf{FG\% (min 100 att)}\\ .640 (418-653)\\ .607 (219-361)\\ .605 (69-114)\\ .598 (122-205)\\ .592 (277-468)\\ .599 (171-290)\\ .589 (200-3329)\\ .575 (248-431)\\ .568 (63-111)\\ .568 (63-111)\\ .568 (63-111)\\ .568 (63-113)\\ .568 (63-113)\\ .568 (63-113)\\ .569 (166-386)\\ .421 (67-159)\\ .439 (83-189)\\ .430 (166-386)\\ .421 (67-159)\\ .415 (51-123)\\ .401 (178-444)\\ .383 (90-235)\\ .382 (148-387)\\ .377 (46-122)\\ .372 (99-266)\\ .369 (75-203)\\ .367 (171-466)\\ \hline \textbf{Fg} = 0$	2016-18 2012-14 2012-13 2013-15 2016-17 2014-15 2013-17 2018-Present 2012-13, 2014-15 2012-13, 2014-15 2012-13, 2014-16 Seasons Played 2016-18 2014-15 2015-16 2013-14 2016-17 2018-Present 2014-15 2015-16 2018-Present 2014-15 2015-16 2018-Present 2016-17 2018-Present 2016-17 2018-Present 2016-17 2018-Present 2016-17 2018-Present 2017-18 2015-16 2015-16 2015-16 2013-14 2015-16 2015-16 2013-14 2015-16 2013-14 2015-16 2013-14 2015-16 2013-14 2015-16 2013-14 2015-16 2013-14 2015-16 2013-14 2015-16 2013-14 2015-16 2013-14 2015-16 2013-14 2015-16 2013-14 2015-16 2013-14 2015-16 2013-14 2015-16 2013-14 2015-16 2013-14 2015-16 2013-14 2015-16 2013-14 2015-16 2013-14 2015-16 2013-14 2015-16 2015-16 2015-16 2015-16 2016-17 2016-18 2017-18 2017-18 2017-18 2017-18 2017-18 2017-18 2017-18 2017-18 2017-18 2016-17 2016-17 2016-17 2016-17 2016-17 2016-17 2016-17 2016-17 2016-17 2016-17 2016-17 2016-17 2016-17 2016-16 2017-18
IO Rank 1 2 3 4 5 6 7 8 9 10 Rank 1 2 3 4 5 6 7 8 9 10 10 11 11 10 10 10 10 10 10	Damiań Jones Hilton Armstrong Mickell Gladness Ognjen Kuzmic Chris Obekpa James Michael McAdoo Mychel Thompson Deyonta Davis Daniel Orton Taylor Griffin Darington Hobson Player Damian Jones Dominique Sutton Daniel Coursey Kevin Kotzur Hilton Armstrong Dennis Clifford Deyonta Davis James Michael McAdoo Jarred Shaw Kevin Young Player Quinn Cook Scott Wood Marcus Derrickson Georges Niang Daniel Nwaelele LaDontae Henton James Southerland Antonius Cleveland Antonius Cleveland Seth Curry Verdell Jones Darington Hobson	160 121 114 102 69 67 57 53 50 FG% (min 100 att) .640 (418-653) .607 (219-361) .605 (69-114) .598 (122-205) .592 (277-468) .590 (171-290) .589 (200-3339) .575 (248-431) .568 (63-111) .568 (63-111) .568 (63-111) .568 (63-111) .568 (63-113) .568 (63-113) .568 (63-113) .568 (63-113) .568 (63-113) .375 (248-431) .568 (63-113) .568 (63-113) .381 (90-235) .382 (148-387) .377 (46-122) .372 (99-266) .369 (75-203) .367 (171-466) FT% (min 100 att) .949 (112-118)	2016-18 2012-14 2012-13 2013-15 2016-17 2014-15 2013-17 2018-Present 2012-13, 2014-15 2012-13, 2014-15 2012-13, 2014-16 Seasons Played 2016-18 2015-16 2013-14 2016-17 2018-Present 2014-15 2015-16 2015-16 2015-16 2018-Present 2015-16 2018-Present 2015-16 2018-Present 2015-16 2018-Present 2015-16 2018-Present 2015-16 2018-Present 2015-16 2018-17 2018-Present 2015-16 2018-18 2015-16 201
IO Rank 1 2 3 4 5 6 7 8 9 10 Rank 1 2 3 4 5 6 7 8 9 10 10 11 11 10 10 10 10 10 10	Damian Jones Hilton Armstrong Mickell Gladness Ognjen Kuzmic Chris Obekpa James Michael McAdoo Mychel Thompson Deyonta Davis Daniel Orton Taylor Griffin Darington Hobson Player Damian Jones Dominique Sutton Daniel Coursey Kevin Kotzur Hilton Armstrong Dennis Clifford Deyonta Davis James Michael McAdoo Jarred Shaw Kevin Young Player Quinn Cook Scott Wood Narcus Derrickson Georges Niang Daniel Nwaelele LaDontae Henton James Southerland Antonius Cleveland Antonius Cleveland Scott Wood	160 121 114 102 69 67 57 53 50 FG% (min 100 att) .640 (418-653) .607 (219-361) .605 (69-114) .598 (122-205) .592 (277-468) .590 (171-290) .589 (200-3339) .575 (248-431) .568 (63-111) .568 (63-111) .568 (63-111) .568 (63-111) .568 (63-113) .568 (63-113) .568 (63-113) .568 (63-113) .568 (63-113) .375 (248-431) .568 (63-113) .568 (63-113) .381 (90-235) .382 (148-387) .377 (46-122) .372 (99-266) .369 (75-203) .367 (171-466) FT% (min 100 att) .949 (112-118)	2016-18 2012-14 2012-13 2013-15 2016-17 2014-15 2013-17 2018-Present 2015-16 2012-13, 2014-15 2012-13, 2014-16 Seasons Played 2016-18 2016-18 2016-18 2013-14 2016-17 2018-Present 2018-Present 2018-Present 2018-Present 2018-Present 2018-Present 2018-Present 2018-Present 2018-Present 2018-Present 2018-16 2018-Present 2018-16 2018-16 2018-17 2018-Present 2018-16 2018-16 2018-16 2016-17 2018-16 2018-16 2012-14, 2015-16 2012-14, 2015-16 2013-14 2015-16 2013-14 2015-16 2012-13, 2014-16 Seasons Played 2017-18 2016-17
IO Rank 1 2 3 4 5 6 7 8 9 10 Rank 1 2 3 4 5 6 7 8 9 10 10 11 11 10 10 10 10 10 10	Damian Jones Hilton Armstrong Mickell Gladness Ognjen Kuzmic Chris Obekpa James Michael McAdoo Mychel Thompson Deyonta Davis Daniel Orton Taylor Griffin Darington Hobson Player Damian Jones Dominique Sutton Dominique Sutton Daniel Coursey Kevin Kotzur Hilton Armstrong Dennis Clifford Deyonta Davis James Michael McAdoo Jarred Shaw Kevin Young Player Quinn Cook Scott Wood Marcus Derrickson Georges Niang Daniel Nwaelele LaDontae Henton James Southerland Antonius Cleveland Seth Curry Verdell Jones Darington Hobson Player Quinn Cook Scott Wood	160 121 114 102 69 67 57 53 50 FG% (min 100 att) .640 (418-653) .607 (219-361) .605 (69-14) .598 (122-205) .592 (277-468) .590 (171-290) .589 (200-3339) .575 (248-431) .568 (63-111) .568 (63-111) .568 (63-111) .568 (63-113) .568 (63-113) .568 (63-113) .568 (63-113) .569 (156-123) .415 (51-123) .401 (178-444) .383 (90-235) .382 (148-387) .377 (46-122) .377 (29-266) .369 (75-203) .367 (171-466) FT% (min 100 att) .943 (99-105) .870 (254-292) .857 (14-133)	2016-18 2012-14 2012-13 2013-15 2016-17 2018-15 2013-17 2018-Present 2012-13, 2014-15 2012-13, 2014-15 2012-13, 2014-16 Seasons Played 2016-18 2015-16 2013-14 2016-17 2018-Present 2014-15 2015-16 2018-Present 2015-16 2018-Present 2016-17 2018-Present 2015-16 2018-Present 2015-16 2018-Present 2015-16 2018-Present 2015-16 2018-17 2016-17 2016-17 2016-17 2012-14, 2015-16 2012-13, 2014-16 Seasons Played 2017-18 2015-16 2012-13, 2014-16 Seasons Played 2017-18 2015-16 2012-13, 2014-16
IO Rank 1 2 3 4 5 6 7 8 9 10 Rank 1 2 3 4 5 6 7 8 9 10 10 11 11 10 10 10 10 10 10	Damian Jones Hilton Armstrong Mickell Gladness Ognjen Kuzmic Chris Obekpa James Michael McAdoo Mychel Thompson Deyonta Davis Daniel Orton Taylor Griffin Darington Hobson Player Damian Jones Dominique Sutton Daniel Coursey Kevin Kotzur Hilton Armstrong Dennis Clifford Deyonta Davis James Michael McAdoo Jarred Shaw Kevin Young Player Quinn Cook Scott Wood Marcus Derrickson Georges Niang Daniel Nwaelele LaDontae Henton James Southerland Antonius Cleveland Antonius Cleveland Scott Wood Darington Hobson Player Quinn Cook Scott Wood Damion Lee Kendrick Nunn _ Seth Curry	160 121 114 102 69 67 57 53 50 FG% (min 100 att) .640 (418-653) .607 (219-361) .605 (69-14) .598 (122-205) .592 (277-468) .590 (171-290) .589 (200-3339) .575 (248-431) .568 (63-111) .568 (63-111) .568 (63-111) .568 (63-113) .568 (63-113) .568 (63-113) .568 (63-113) .569 (156-123) .415 (51-123) .401 (178-444) .383 (90-235) .382 (148-387) .377 (46-122) .377 (29-266) .369 (75-203) .367 (171-466) FT% (min 100 att) .943 (99-105) .870 (254-292) .857 (14-133)	2016-18 2012-14 2012-13 2013-15 2016-17 2014-15 2013-17 2018-Present 2015-16 2012-13, 2014-15 2012-13, 2014-16 Seasons Played 2016-18 2016-18 2016-17 2018-Present 2018-Present 2018-Present 2018-Present 2018-Present 2018-Present 2018-Present 2018-Present 2018-Present 2018-Present 2018-Present 2018-16 2018-Present 2018-16 2018-Present 2018-16 2018-16 2018-16 2018-16 2018-16 2018-16 2018-16 2018-16 2018-16 2018-16 2018-16 2018-16 2018-16 2018-16 2013-14 2013-14 2013-14 2013-14 2013-14 2013-14 2016-17 2013-14 2013-14 2016-17 2013-14 2013-14 2016-17 2013-14 2013-14 2016-17 2013-14
IO Rank 1 2 3 4 5 6 7 8 9 10 Rank 1 2 3 4 5 6 7 8 9 10 10 11 11 10 10 10 10 10 10	Damian Jones Hilton Armstrong Mickell Gladness Ognjen Kuzmic Chris Obekpa James Michael McAdoo Mychel Thompson Deyonta Davis Daniel Orton Taylor Griffin Darington Hobson Player Damian Jones Dominique Sutton Daniel Coursey Kevin Kotzur Hilton Armstrong Dennis Clifford Deyonta Davis James Michael McAdoo Jarred Shaw Kevin Young Player Quinn Cook Scott Wood Marcus Derrickson Georges Niang Daniel Nwaelele LaDontae Henton James Southerland Antonius Cleveland Seth Curry Verdell Jones Darington Hobson Player Quinn Cook Scott Wood Darington Hobson	$\begin{array}{c} 60\\ 12 \\ 114\\ 102\\ 69\\ 67\\ 67\\ 57\\ 53\\ 50\\ 50\\ \hline \\ \mathbf{FG\% (mi 100 att)}\\ .640 (418-653)\\ .607 (219-361)\\ .605 (69-14)\\ .598 (122-205)\\ .592 (277-468)\\ .599 (171-290)\\ .598 (122-205)\\ .592 (277-468)\\ .599 (171-290)\\ .598 (122-205)\\ .592 (277-468)\\ .590 (171-290)\\ .598 (122-205)\\ .592 (277-468)\\ .590 (171-290)\\ .558 (22-205)\\ .592 (277-468)\\ .590 (171-290)\\ .558 (22-205)\\ .590 (171-290)\\ .568 (63-110)\\ .568 (63-110)\\ .568 (63-110)\\ .568 (63-110)\\ .568 (63-110)\\ .568 (63-110)\\ .568 (63-120)\\ .381 (90-235)\\ .382 (148-387)\\ .377 (46-122)\\ .372 (99-266)\\ .369 (75-203)\\ .367 (171-466)\\ \hline \\ \mathbf{F\% (min 100 att)}\\ .943 (99-105)\\ .870 (254-292)\\ .857 (14-133)\\ .853 (110-129)\\ .826 (393-476)\\ .816 (142-174)\\ \end{array}$	2016-18 2012-14 2012-13 2013-15 2016-17 2014-15 2013-17 2018-Present 2015-16 2012-13, 2014-15 2012-13, 2014-16 Seasons Played 2016-18 2016-18 2016-17 2018-Present 2018-Present 2018-Present 2018-Present 2018-Present 2018-Present 2018-Present 2018-Present 2018-Present 2018-Present 2018-Present 2018-16 2018-Present 2018-16 2018-Present 2018-16 2018-16 2018-16 2018-16 2018-16 2018-16 2018-16 2018-16 2018-16 2018-16 2018-16 2018-16 2018-16 2018-16 2013-14 2013-14 2013-14 2013-14 2013-14 2013-14 2016-17 2013-14 2013-14 2016-17 2013-14 2013-14 2016-17 2013-14 2013-14 2016-17 2013-14
10 Rank 1 2 3 4 5 6 7 8 9 10 2 3 4 5 6 7 8 9 10 2 3 4 5 6 7 8 9 10 8 9 10 8 9 10 10 10 10 10 10 10 10 10 10	Damiań Jones Hilton Armstrong Mickell Gladness Ognjen Kuzmic Chris Obekpa James Michael McAdoo Mychel Thompson Deyonta Davis Daniel Orton Taylor Griffin Darington Hobson Player Damian Jones Dominique Sutton Daniel Coursey Kevin Kotzur Hilton Armstrong Dennis Clifford Deyonta Davis James Michael McAdoo Jarred Shaw Kevin Young Player Quinn Cook Scott Wood Marcus Derrickson Georges Niang Daniel Nwaelele LaDontae Henton James Southerland Antonius Cleveland Seth Curry Verdell Jones Darington Hobson Player Quinn Cook Scott Wood	160 121 114 102 69 67 57 53 50 FG% (min 100 att) .640 (418-653) .607 (219-361) .605 (69-14) .598 (122-205) .592 (277-468) .590 (171-290) .589 (200-3339) .575 (248-431) .568 (63-111) .568 (63-111) .568 (63-111) .568 (63-113) .568 (63-113) .568 (63-113) .568 (63-113) .569 (156-123) .415 (51-123) .401 (178-444) .383 (90-235) .382 (148-387) .377 (46-122) .377 (29-266) .369 (75-203) .367 (171-466) FT% (min 100 att) .943 (99-105) .870 (254-292) .857 (14-133)	2016-18 2012-14 2012-13 2013-15 2016-17 2018-15 2013-17 2018-Present 2012-13, 2014-15 2012-13, 2014-15 2012-13, 2014-16 Seasons Played 2016-18 2015-16 2013-14 2016-17 2018-Present 2014-15 2015-16 2018-Present 2015-16 2018-Present 2016-17 2018-Present 2015-16 2018-Present 2015-16 2018-Present 2015-16 2018-Present 2015-16 2018-17 2016-17 2016-17 2016-17 2012-14, 2015-16 2012-13, 2014-16 Seasons Played 2017-18 2015-16 2012-13, 2014-16 Seasons Played 2017-18 2015-16 2012-13, 2014-16

	WARRIORS A		
Number		Call-Up Date	Called Up To
1	Chris Johnson	Jan. 19, 2013	Minnesota Timberwolves
2	Travis Leslie	Mar. 10, 2013	Utah Jazz
3	Scott Machado	Apr. 7, 2013	Golden State Warriors
2 3 4 5 6	Dewayne Dedmon	Nov. 18, 2013	Golden State Warriors
5	Hilton Armstrong	Dec. 11, 2013	Golden State Warriors
6	Seth Curry	Dec. 24, 2013	Memphis Grizzlies
7 8	Dewayne Dedmon	Jan. 14, 2014	Philadelphia 76ers
	Hilton Armstrong	Feb. 22, 2014	Golden State Warriors
9	Dewayne Dedmon	Feb. 25, 2014	Orlando Magic
10	Seth Curry	Mar. 21, 2014	Cleveland Cavaliers
11	Hilton Armstrong	Mar. 30, 2014	Golden State Warriors
12	ElliotWilliams	Jan. 7, 2015	Utah Jazz
13	James Michael McAdoo	Jan. 19, 2015	Golden State Warriors
14	James Michael McAdoo	Feb. 2, 2015	Golden State Warriors
15	ElliotWilliams	Feb. 4, 2015	Charlotte Hornets
16	James Michael McAdoo	Feb. 19, 2015	Golden State Warriors
17	ElliotWilliams	Mar. 4, 2015	New Orleans Pelicans
18	ElliotWilliams	Jan. 8, 2016	Memphis Grizzlies
19	Antonius Cleveland	Nov. 17, 2017	Dallas Mavericks
20	Georges Niang	Jan. 14, 2018	Utah Jazz
21	Damion Lee	Mar. 13, 2018	Atlanta Hawks
22	Quinn Cook	Apr.10, 2018	Golden State Warriors
23	Deyonta Davis	Mar. 19, 2019	Atlanta Hawks

ALL-TIME FRANCHISE ASSIGNMENTS

Season	Player	Assignments	NBA Team
2012-13	Kent Bazemore	5	Golden State Warriors
2012-13	Jeremy Tyler	5	Golden State Warriors
2012-13	Malcolm Thomas	1	Golden State Warriors
2012-13	Scott Machado	1	Golden State Warriors
2013-14	Dewayne Dedmon	2	Golden State Warriors
2013-14	Ognjen Kuzmic Nemanja Nedovic	10	Golden State Warriors
2013-14	Nemanja Nedovic	9	Golden State Warriors
2013-14	Kent Bazemore	2	Golden State Warriors
2013-14	MarShon Brooks	2	Golden State Warriors
2014-15	Justin Holiday	1	Golden State Warriors
2014-15	Ognjen Kuzmic	8	Golden State Warriors
2014-15	Festus Ezeli	1	Golden State Warriors
2014-15	James Michael McAdoo	4	Golden State Warriors
2015-16	Kevon Looney	4	Golden State Warriors
2015-16	Mike Dunleavy, Jr.	1	Chicago Bulls
2015-16	Cliff Alexander	1	Portland Trail Blazers
2015-16	Luis Montero	1	Portland Trail Blazers
2016-17	Diamond Stone	1	Los Angeles Clippers Golden State Warriors
2016-17	Damian Jones	9	
2016-17	Kevon Looney	2	Golden State Warriors
2016-17	Patrick McCaw	2	Golden State Warriors
2016-17	Briante Weber	1	Golden State Warriors
2017-18	Damian Jones	8	Golden State Warriors
2017-18	C.J. Wilcox	1	Portland Trail Blazers
2017-18	Patrick McCaw	2	Golden State Warriors
2017-18	Jordan Bell	1	Golden State Warriors
2018-19	Jacob Evans III	9	Golden State Warriors
2018-19	DeMarcus Cousins	3	Golden State Warriors

2018-19 SEASON REVIEW

2019-20 SCW ROSTER

SCW/KPA HISTORY



ALL TIME PLAYER CALL UPS

2017-18 Season	2015-16 Season	2014-15 Season	2013-14 Season	2012-13 Season
Antonius Cleveland Dallas Mavericks	Elliott Williams Memphis Grizzlies	Elliott Williams Utah Jazz (2) Charlotte Hornets New Orleans Pelicans (2)	Hilton Armstrong Golden State Warriors (3) Seth Curry Memphis Grizzlies Cleveland Cavaliers	Chris Johnson Minnesota Timberwolves Travis Leslie Utah Jazz
		James Michael McAdoo Golden State Warriors (3)	Dewayne Dedmon Golden State Warriors Philadelphia 76ers Orlando Magic	Scott Machado Golden State Warriors

ALL TIME STAFF CALL UPS

2016-17 Season	2015-16 Season	2013-14 Season
Gina Antoniello	Devin Dismang	Matt de Nesnera
Brooklyn Nets	Golden State Warriors	Golden State Warriors
Jacob Rubin	Roger Sancho	Sammy Gelfand
Golden State Warriors	Golden State Warriors	Golden State Warriors
Christina Pedersen Golden State Warriors		Vitaly Potapenko Cleveland Cavaliers

SERIES HISTORIES

OPPONENT	OVERALL W-L	HOME W-L	AWAY/NEUTRAL W-L	STREAK
AGUA CALIENTE	6-2	4-0	2-2	W2
AUSTIN	13-10	7-5	6-5 (5-3 at AUS)	LI
CANTON	5-3	4-2	1-1 (Showcase)	W5
CAPITAL CITY	1-0	1-0	0-0	WI-
DELAWARE	4-1	2-0	2-1	W3
ERIE	5-1	4-0	1-1	WI
FORT WAYNE	2-4	1-0	1-4 (0-3 at FWN)	W2
GRAND RAPIDS	1-3	0-3	1-0 (Showcase)	LI
GREENSBORO	2-0	1-0	1-0	W2
IOWA	9-6	4-5	5-1	W3
LAKELAND	1-1	0-0	1-1 (0-1 Showcase)	LI
LONG ISLAND	1-1	1-0	O-1	WI
MAINE	5-3	3-0	2-3	WI
MEMPHIS	4-2	2-1	2-1	LI
NORTHERN ARIZONA	9-3	6-0	3-3	W6
OKLAHOMA CITY	13-11 (including Tulsa)	5-5	8-6 (5-5 at OKL)	WI
RAPTORS	2-1	1-0	1-1 (0-1 Showcase)	WI
RIO GRANDE VALLEY	13-10	8-4	5-6 (4-6 at RGV)	wi
SALT LAKE CITY	6-4	4-1	2-3	LI
SIOUX FALLS	9-6	7-2	2-4	LI
SOUTH BAY	21-16	11-6	10-10	LI
STOCKTON	2-2	2-0	0-2	L2
TEXAS	15-8	6-4	9-4 (7-4 at TEX)	W2
WESTCHESTER	3-1	2-0	1-1	w
WINDY CITY	1-1	1-0	0-1	LI
WISCONSIN	2-0	1-0	1-0	W2

SCW/KPA HISTORY

SEASON



SANTA CRUZ WARRIORS ASSIGNMENT HISTORY

Player	NBA Team	Season	Assignments	SEASON
Kent Bazemore	Golden State Warriors	2012-13 2013-14 Total	5 2 7	OULE
Jordan Bell	Golden State Warriors	2017-18	1	SCW/KPA HISTORY
MarShon Brooks	Golden State Warriors	2013-14	2	A HISTOI
DeMarcus Cousins	Golden State Warriors	2018-19	3	24
Dewayne Dedmon	Golden State Warriors	2013-14	2	BASK
Jacob Evans III	Golden State Warriors	2018-19	10	BASKETBALL OPERATIONS & FRONT OFFICE
Festus Ezeli	Golden State Warriors	2014-15	1	OPERATI F OFFICE
Justin Holiday	Golden State Warriors	2014-15	1	SNOI
Damian Jones	Golden State Warriors Golden State Warriors Golden State Warriors	2016-17 2017-18 Total	9 8 17	20 SCW
Ognjen Kuzmic	Golden State Warriors	2013-14 2014-15 Total	10 8 18	2019-20 SCW ROSTER
Kevon Looney	Golden State Warriors Golden State Warriors Golden State Warriors	2015-16 2016-17 Total	4 3 7	2018-19 SEASON REVIEW
Scott Machado	Golden State Warriors	2012-13	1	SON
James Michael McAdoo	Golden State Warriors	2014-15	4	
Patrick McCaw	Golden State Warriors Golden State Warriors Golden State Warriors	2016-17 2017-18 Total	2 2 4	FRANCHISE HISTORY
Nemanja Nedovic	Golden State Warriors	2013-14	9	CO
Diamond Stone	Los Angeles Clippers	2016-17	1	COMMUNITY
Malcolm Thomas	Golden State Warriors	2012-13	1	\sim
Jeremy Tyler	Golden State Warriors	2012-13	5	NBA G I TEA
Briante Weber	Golden State Warriors	2016-17	1	NBA G LEAGUE TEAMS
C.J. Wilcox	Portland Trail Blazers	2017-18	1	

2012-13 SANTA CRUZ WARRIORS FINAL STATISTICS



					FIELD (GOALS		3-POI	NT FG	F	REE TH	IROWS		REBO	UNDS								
#	PLAYER	G	GS	MIN	FG	FGA	PCT	FG	FGA	PCT	FT	FTA	PCT	OFF	DEF	тот	AST	PF	STL	то	BKL	PTS	AVG
21	Kent Bazemore	5	5	170	41	84	.488	11	27	.407	15	20	.750	7	31	14	14	16	22	18	5	108	21.6
33	Jeremy Tyler	12	5	330	89	162	.549	0	2	.000	31	51	.608	43	62	12	12	46	9	52	4	209	17.4
15	Travis Leslie	36	32	985	234	473	.495	28	77	.364	58	79	.734	94	153	76	76	79	62	86	19	554	15.4
13	Stefhon Hannah	49	47	1464	236	688	.343	106	354	.299	110	148	.743	38	145	249	249	130	96	165	3	688	14.0
34	Hilton Armstrong	29	24	767	140	223	.628	0	0	-	109	157	.694	65	13	24	24	111	29	73	65	389	13.4
9	Cameron Jones	50	33	1353	252	521	.484	19	52	.365	108	136	.794	26	117	113	113	84	63	68	3	631	12.6
34	Chris Johnson	14	5	360	60	113	.531	0	1	.000	33	49	.673	29	57	15	15	38	15	10	29	153	10.9
12	Taylor Griffin	48	44	1228	190	446	.426	25	72	.347	109	163	.669	111	199	91	91	139	59	82	26	514	10.7
18	Darington Hobson	36	10	929	126	322	.391	41	125	.328	38	67	.567	57	159	152	152	81	34	94	12	331	.2
22	Malcolm Thomas	1	1	39	4	8	.500	0	0	-	0	0	-	5	10	4	4	3	1	4	1	8	8.0
22	Edwin Ubiles	14	0	246	47	121	.388	4	26	.154	11	16	.688	9	27	18	18	3	4	16	5	109	7.8
14	Dan Nwaelele	30	0	548	73	175	.417	42	107	.3993	33	38	.868	12	64	37	37	61	15	34	4	221	7.4
34	Chris Daniels	3	1	66	8	18	.444	0	2	.000	5	9	.556	6	11	0	0	13	1	8	7	21	7.0
7	Scott Machado	10	0	151	17	53	.321	6	23	.261	25	29	.862	2	16	34	34	8	10	20	1	65	6.5
32	Mickell Gladness	49	19	1072	130	257	.506	0	0	-	48	88	.545	104	196	19	19	109	17	48	114	308	6.3
7	Justin Johnson	21	0	371	49	131	.374	1	8	.125	30	36	.833	7	53	31	31	29	11	28	1	129	6.1
23	Maurice Baker	47	23	1219	105	261	.402	24	72	.333	38	46	.826	21	151	146	146	105	45	82	4	272	5.8
24	Lance Goulbourne	35	1	626	68	158	.430	3	18	.167	59	75	.787	54	131	25	25	56	11	36	23	198	5.7
22	Carlon Brown	6	0	95	11	35	.314	4	13	.308	7	12	.583	4	15	9	9	3	2	10	0	33	5.5
	WARRIORS	50	50	12015	1880	4249	.442	314	979	.321	867	1219	.711	694	173	1069	1069	1114	506	326	326	4941	98.8
	OPPONENTS	50	50	12015	1748	4284	.408	378	1126	.336	967	1323	.731	681	1581	992	992	1040	548	278	278	4841	96.8

SIN	SINGLE-GAME HIGHS								AVE	RAGE	PER C	SAME			
PLAYER	MIN	REB	AST	ST	то	BL	PTS	PLAYER	MIN	REB	AST	STL	то	BLK	PTS
Kent Bazemore	38	11	5	5	6	3	27	Kent Bazemore	34.0	7.6	2.8	4.4	3.6	1.0	21.6
Jeremy Tyler	34	17	2	3	7	3	31	Jeremy Tyler	27.5	8.8	1.0	0.8	4.3	0.3	17.4
Travis Leslie	37	14	7	6	5	2	31	Travis Leslie	27.4	6.9	2.1	1.7	2.4	0.5	15.4
Stefhon Hannah	39	10	11	4	9	1	28	Stefhon Hannah	29.9	3.7	5.1	2.0	3.4	0.1	14.0
Hilton Armstrong	39	14	3	4	5	6	30	Hilton Armstrong	26.4	6.8	0.8	1.0	2.5	2.2	13.4
Cameron Jones	42	10	8	5	5	1	30	Cameron Jones	27.1	2.9	2.3	1.3	1.4	0.1	12.6
Chris Johnson	36	11	4	3	2	4	24	Chris Johnson	25.7	6.1	1.1	1.1	0.7	2.1	10.9
Taylor Griffin	41	17	6	4	5	4	23	Taylor Griffin	25.6	6.5	1.9	1.2	1.7	0.5	10.7
Darington Hobson	39	15	11	3	6	2	20	Darington Hobson	25.8	6.0	4.2	0.9	2.6	0.3	9.2
Malcolm Thomas	39	15	4	1	4	1	8	Malcolm Thomas	39.0	15.0	4.0	1.0	4.0	1.0	8.0
Edwin Ubiles	24	7	5	1	2	2	17	Edwin Ubiles	17.6	2.6	1.3	0.3	1.1	0.4	7.8
Dan Nwaelele	33	7	4	2	4	1	21	Dan Nwaelele	18.3	2.5	1.2	0.5	1.1	0.1	7.4
Chris Daniels	24	6	0	1	4	3	8	Chris Daniels	22.0	5.7	0.0	0.3	2.7	2.3	7.0
Scott Machado	26	4	6	3	3	1	22	Scott Machado	15.1	1.8	3.4	1.0	2.0	0.1	6.5
Mickell Gladness	38	14	3	2	3	5	16	Mickell Gladness	21.9	6.1	0.4	0.3	1.0	2.3	6.3
Justin Johnson	26	7	4	2	4	1	12	Justin Johnson	17.7	2.9	1.5	0.5	1.3	0.0	6.1
Maurice Baker	39	9	8	3	4	1	20	Maurice Baker	25.9	3.7	3.1	1.0	1.7	0.1	5.8
Lance Goulbourne	31	15	4	1	3	3	17	Lance Goulbourne	17.9	5.3	0.7	0.3	1.0	0.7	5.7
Carlon Brown	20	5	3	1	4	0	8	Carlon Brown	15.8	3.2	1.5	0.3	1.7	0.0	5.5
WARRIORS	255	64	33	16	31	14	130	WARRIORS	240.3	48.5	21.4	10.1	18.7	6.5	98.8
OPPONENTS	255	64	35	23	26	14	131	OPPONENTS	240.3	45.2	19.8	11.0	17.1	5.6	96.8

TEAM INFORMATION

Record	29-21					
Position	2nd Western Division					
	G League Finals					
Head Coach	Nate Bjorkgren					
Asst. Coach	Vitaly Potapenko					
General Manager	Kirk Lacob					
C	all-Ups					
Chris Johnson	Minnesota Timberwolves					
Travis Leslie	Utah Jazz					
Scott Machado	Golden State Warriors					
Д	wards					
Stephon Hannah	Defensive Player of the Year All-Defensive First Team					
Cameron Jones	Most Improved Player					
Travis Leslie	All-Star Game MVP All-G League Second Team					
Scott Macado	All-Rookie First Team					

FRANCHISE HISTORY

2013-14 SANTA CRUZ WARRIORS FINAL STATISTICS

					FIE	LD GOA	LS	3-	POINT	FG	FRE	E THRC	WS	RE	BOUNI	DS							
#	PLAYER	G	GS	MIN	FG	FGA	PCT	FG	FGA	РСТ	FT	FTA	PCT	OFF	DEF	тот	AST	PF	STL	то	BKL	PTS	AVG
13	Seth Curry	38	37	1318	269	616	.437	99	266	.372	110	129	.853	16	101	117	221	70	55	108	6	747	19.7
9	Cameron Jones	49	41	1750	343	746	.460	63	158	.399	204	240	.850	49	151	200	166	140	64	125	4	953	19.4
2	Kent Bazemore	2	32	65	10	34	.294	3	19	.158	15	17	.882	1	7	8	7	6	4	2	2	38	19.0
21	Dewayne	15	15	507	102	189	.540	0	1	.000	24	35	.686	66	137	203	19	69	23	31	35	228	15.2
14	Dedmon	15	11	429	78	195	.400	26	87	.299	42	49	.857	4	34	38	63	39	14	43	4	224	14.9
19	Nemanja Nedovic	14	6	352	84	161	.522	0	1	.000	24	30	.800	34	64	98	16	34	8	29	13	192	13.7
18	Joe Alexander	22	18	704	120	251	.478	10	29	.345	43	60	.717	46	164	210	68	50	16	46	17	293	13.3
22	Dominic McGuire	14	6	362	66	140	.471	0	11	.000	44	58	.759	35	78	113	22	24	9	24	3	176	12.6
7	Lance	46	43	1433	199	438	.454	102	245	.416	71	91	.780	54	146	200	93	110	40	84	10	571	12.4
34	Goulbourne	32	23	839	137	245	.559	1	3	.333	110	148	.743	85	152	237	62	115	22	89	56	385	12.0
33	Dan Nwaelele	2	2	48	10	23	.435	0	2	.000	4	5	.800	0	4	4	5	6	2	4	0	24	12.0
24	Hilton Armstrong	32	1	708	114	278	.410	24	72	.333	40	53	.755	23	83	106	45	68	21	38	3	292	9.1
12	MarShon Brooks	13	1	268	35	102	.343	7	30	.233	35	44	.795	11	27	38	41	18	7	22	3	112	8.6
33	William Buford	3	0	37	8	15	.533	1	3	.333	8	13	.615	3	7	10	2	14	0	3	0	25	8.3
42	Scott Machado	37	12	701	122	205	.595	0	1	.000	29	47	.617	84	124	208	28	50	9	28	13	273	7.4
12	Karron Johnson	1	0	26	3	14	.214	1	5	.200	0	0	-	0	2	2	6	4	1	2	0	7	7.0
17	Kevin Kotzur	35	0	480	92	204	.451	12	44	.273	43	58	.741	27	38	65	102	61	46	64	2	239	6.8
32	Stefhon Hannah	28	19	718	78	157	.497	0	0	-	33	55	.600	123	205	328	24	93	24	39	45	189	6.8
15	Kiwi Gardner	44	9	823	96	253	.379	41	112	.366	57	69	.826	36	94	130	55	79	42	46	19	290	6.6
22	Ognjen Kuzmic	11	0	132	20	35	.571	0	0	-	7	13	.538	13	21	34	6	14	2	6	5	47	4.3
23	Mychel Thompson	26	4	334	32	74	.432	2	12	.167	14	16	.875	16	39	55	52	39	17	20	2	80	3.1
	Orion	50		12030	2018	4375	.461	392	1101	.356	957	1230	.778	726	1678	2404	1103	1103	426	853	242	5385	107.7
	Outerbridge	50		12030	1939	4365	.444	497	1385	.359	962	1327	.725	672	1543	2215	1102	1042	456	788	248	5337	106.7

SINGLE-GAME HIGHS

PLAYER	MIN	REB	AST	ST	то	BL	PTS
Seth Curry	42	7	13	5	9	1	36
Cameron Jones	46	11	8	5	6	1	31
Kent Bazemore	33	5	4	3	2	1	25
Dewayne Dedmon	44	21	5	4	5	6	27
Nemanja Nedovic	42	5	8	3	6	1	31
Joe Alexander	38	12	4	3	6	3	24
Dominic McGuire	43	16	6	4	5	5	22
Lance Goulbourne	45	19	4	2	4	1	28
Dan Nwaelele	43	10	8	3	6	2	25
Hilton Armstrong	37	13	7	2	6	6	26
MarShon Brooks	26	3	3	1	3	0	18
William Buford	34	8	6	3	4	1	21
Scott Machado	34	10	7	2	3	1	18
Karron Johnson	20	6	2	0	2	0	15
Kevin Kotzur	40	15	3	2	3	2	24
Stefhon Hannah	26	2	6	1	2	0	7
Kiwi Gardner	32	8	9	5	6	1	23
Ognjen Kuzmic	35	24	3	4	3	5	16
Mychel Thompson	40	8	5	4	3	4	22
Orion Outerbridge	21	7	1	1	2	3	14
Maurice Baker	27	7	8	2	2	1	16
WARRIORS	255	66	34	15	30	12	129
OPPONENTS	255	62	34	17	26	11	140

AVERAGE PER GAME

PLAYER	MIN	REB	AST	STL	то	BLK	PTS
Seth Curry	34.7	3.1	5.8	1.4	2.8	0.2	19.7
Cameron Jones	35.7	4.1	3.4	1.3	2.6	0.1	19.4
Kent Bazemore	32.5	4.0	3.5	2.0	1.0	1.0	19.0
Dewayne Dedmon	33.8	13.5	1.3	1.5	2.1	2.3	15.2
Nemanja Nedovic	28.6	2.5	4.2	0.9	2.9	0.3	14.9
Joe Alexander	25.1	7.0	1.1	0.6	2.1	0.9	13.7
Dominic McGuire	32.0	9.5	3.1	0.7	2.1	0.8	13.3
Lance Goulbourne	25.9	8.1	1.6	0.6	1.7	0.2	12.6
Dan Nwaelele	31.2	4.3	2.0	0.9	1.8	0.2	12.4
Hilton Armstrong	26.2	7.4	1.9	0.7	2.8	1.8	12.0
MarShon Brooks	24.0	2.0	2.5	1.0	2.0	0.0	12.0
William Buford	22.1	3.3	1.4	0.7	1.2	0.1	9.1
Scott Machado	20.6	2.9	3.2	0.5	1.7	0.2	8.6
Karron Johnson	12.3	3.3	0.7	0.0	1.0	0.0	8.3
Kevin Kotzur	18.9	5.6	0.8	0.2	0.8	0.4	7.4
Stefhon Hannah	26.0	2.0	6.0	1.0	2.0	0.0	7.0
Kiwi Gardner	13.7	1.9	2.9	1.3	1.8	0.1	6.8
Ognjen Kuzmic	25.6	11.7	0.9	0.9	1.4	1.6	6.8
Mychel Thompson	18.7	3.0	1.3	1.3	1.0	0.4	6.6
Orion Outerbridge	12.0	3.1	0.5	0.5	0.5	0.5	4.3
Maurice Baker	12.8	2.1	2.0	2.0	0.8	0.1	3.1
WARRIORS	240.6	48.1	22.1	8.5	17.1	4.8	107.7
OPPONENTS	240.6	44.3	22.0	9.1	15.8	5.0	106.7

Team Information

G League Finals Head Coach Casey Hill Asst. Coach Vitaly Potapenko	Record	29-21
Head Coach Asst. Coach Ceneral Manager Call-Ups Dewayne Dedmon (GSW, PHI, ORL) Hilton Armstrong (GSW) Seth Curry (MEM, CLE) Hilton Armstrong All-G League Second Team All-Defensive Second Team All-Defensive Second Team All-Star Selection Seth Curry All-Rookie First Team All-G League Third Team All-Star Selection	Position	2nd Western Division
Asst. Coach Vitaly Potapenko General Manager Vitaly Potapenko General Manager Kirk Lacob Dewayne Dedmon (GSW, PHI, ORL) Hilton Armstrong (GSW) Seth Curry (MEM, CLE) Awards Hilton Armstrong All-G League Second Team All-Defensive Second Team All-Star Selection Seth Curry All-Rookie First Team All-G League Third Team All-Star Selection Dewayne Dedmon All-Star Selection		G League Finals
General Manager Kirk Lacob Call-Ups Dewayne Dedmon (GSW, PHI, ORL) Hilton Armstrong (GSW) Seth Curry (MEM, CLE) Marads Hilton Armstrong All-G League Second Team All-Defensive Second Team All-Defensive Second Team All-Star Selection Seth Curry All-Rookie First Team All-Star Selection Dewayne Dedmon All-Star Selection	Head Coach	Casey Hill
Call-Ups Dewayne Dedmon (GSW, PHI, ORL) Hilton Armstrong (GSW) Seth Curry (MEM, CLE) Marada Hilton Armstrong All-G League Second Team All-Defensive Second Team All-Defensive Second Team All-Star Selection Seth Curry All-Rookie First Team All-G League Third Team All-Star Selection Dewayne Dedmon All-Star Selection	Asst. Coach	Vitaly Potapenko
Dewayne Dedmon (GSW, PHI, ORL) Hilton Armstrong (GSW) Seth Curry (MEM, CLE) Awards Hilton Armstrong All-G League Second Team All-Defensive Second Team All-Defensive Second Team All-Star Selection Seth Curry All-Rookie First Team All-G League Third Team All-Star Selection Dewayne Dedmon All-Star Selection	General Manager	Kirk Lacob
ORL) Hilton Armstrong (GSW) Seth Curry (MEM, CLE) Awards Hilton Armstrong All-G League Second Team All-Defensive Second Team All-Defensive Second Team All-Star Selection Seth Curry All-Rookie First Team All-G League Third Team All-Star Selection Dewayne Dedmon All-Star Selection	(Call-Ups
Hilton Armstrong (GSW) Seth Curry (MEM, CLE) Awards Hilton Armstrong All-G League Second Team All-Defensive Second Team All-Defensive Second Team All-Star Selection Seth Curry All-Rookie First Team All-G League Third Team All-Star Selection Dewayne Dedmon All-Star Selection	Dewayne I	Dedmon (GSW, PHI,
Seth Curry (MEM, CLE) Awards Hilton Armstrong All-G League Second Team All-Defensive Second Team All-Star Selection Seth Curry All-Rookie First Team All-G League Third Team All-Star Selection Dewayne Dedmon All-Star Selection		ORL)
Awards Hilton Armstrong All-G League Second Team All-Defensive Second Team All-Star Selection Seth Curry All-Rookie First Team All-G League Third Team All-Star Selection Dewayne Dedmon All-Star Selection	Hilton A	rmstrong (GSW)
Hilton Armstrong All-G League Second Team All-Defensive Second Team All-Defensive Second Team All-Star Selection Seth Curry All-Rookie First Team All-G League Third Team All-Star Selection Dewayne Dedmon All-Star Selection	Seth C	urry (MEM, CLE)
All-G League Second Team All-Defensive Second Team All-Star Selection Seth Curry All-Rookie First Team All-G League Third Team All-Star Selection Dewayne Dedmon All-Star Selection		Awards
All-Defensive Second Team All-Star Selection Seth Curry All-Rookie First Team All-G League Third Team All-Star Selection Dewayne Dedmon All-Star Selection	Hilto	on Armstrong
All-Star Selection Seth Curry All-Rookie First Team All-G League Third Team All-Star Selection Dewayne Dedmon All-Star Selection	All-G Lea	gue Second Team
Seth Curry All-Rookie First Team All-G League Third Team All-Star Selection Dewayne Dedmon All-Star Selection	All-Defen	sive Second Team
All-Rookie First Team All-G League Third Team All-Star Selection Dewayne Dedmon All-Star Selection	All-S	Star Selection
All-G League Third Team All-Star Selection Dewayne Dedmon All-Star Selection	S	Seth Curry
All-Star Selection Dewayne Dedmon All-Star Selection	All-Ro	okie First Team
Dewayne Dedmon All-Star Selection	All-G Le	ague Third Team
All-Star Selection	All-S	Star Selection
	Dewo	ayne Dedmon
Cameron Jones	All-S	Star Selection
	Car	meron Jones
	Car	meron Jones

2019-20 Media Guide

2014-15 SANTA CRUZ WARRIORS FINAL STATISTICS

					FIE	LD GOA	ALS	3-	POINT	FG	FRE	E THRC	WS	R	BOUN	DS								4.5
#	PLAYER	G	GS	MIN	FG	FGA	PCT	FG	FGA	PCT	FT	FTA	PCT	OFF	DEF	тот	AST	PF	STL	то	BKL	PTS	AVG	
1 9	Ronald Roberts	2	0	59	25	32	.781	0	0	-	9	17	.529	9	18	27	5	9	0	5	4	59	29.5	CHEDULE
20	Justin Holiday	1	1	37	9	20	.450	5	11	.455	3	5	.600	1	5	6	4	0	1	1	2	26	26.0	JE X
19	Joe Alexander	13	13	416	119	215	.553	0	3	.000	44	51	.863	40	64	104	15	37	11	24	22	282	21.7	
7	ElliotWilliams	29	25	1045	230	485	.474	46	123	.374	113	155	.729	17	121	138	214	49	33	86	2	619	21.3	
24	James M. McAdoo	33	31	1082	248	431	.575	1	4	.250	148	216	.685	98	188	286	76	104	66	77	67	645	19.5	SC
15	Mychel Thompson	47	41	1412	248	541	.458	86	233	.369	86	133	.647	30	131	161	99	101	59	64	32	668	14.2	
22	Dominique Sutton	41	5	1017	219	361	.607	11	34	.324	82	162	.506	97	166	263	79	124	54	90	14	531	13.0	SCW/KPA
32	Ognjen Kuzmic	29	29	890	150	304	.493	0	2	.000	71	92	.772	122	226	348	48	88	14	50	57	371	12.8	
18	Darington Hobson	25	12	732	124	294	.422	35	91	.385	29	43	.674	42	128	170	136	65	21	75	10	312	12.5	HISTORY
9	Sean Kilpatrick	22	10	537	97	253	.383	31	113	.274	33	37	.892	4	69	73	42	29	17	31	1	258	11.7	RY
33	Festus Ezeli	2	0	42	9	19	.474	0	0	-	2	2	1.000	6	4	10	0	7	2	5	6	20	10.0	
12	Taylor Griffin	46	21	1087	168	378	.444	40	108	.370	68	83	.819	53	209	262	73	113	33	56	24	444	9.7	
20	Blake Ahearn	9	0	192	27	68	.397	15	40	.375	17	18	.944	2	15	17	24	20	6	14	0	86	9.6	
14	Aaron Craft	50	50	1800	165	380	.434	29	113	.257	103	131	.786	30	214	244	310	129	125	86	13	462	9.2	BAS
13	Carrick Felix	5	4	128	19	46	.413	3	17	.176	3	7	.429	2	26	28	14	9	2	6	3	44	8.8	2 P
34	Anthony Vereen	31	1	362	86	133	.647	0	5	.000	31	46	.674	20	70	90	19	65	5	24	0	203	6.5	& FRON
18	Milos Milisavljevic	21	1	272	34	86	.395	11	40	.275	23	25	.920	7	23	30	30	29	5	28	2	102	4.9	Ξ.
17	Kiwi Gardner	29	0	313	47	119	.395	13	35	.371	30	38	.789	9	30	39	60	32	23	30	3	137	4.7	TOFF
21	Mitchell Watt	9	0	130	17	45	.378	0	2	.000	8	17	.471	19	19	38	6	18	1	10	11	42	4.7	OFFICE
23	Maurice Baker	19	6	254	38	78	.487	3	9	.333	7	8	.875	9	31	40	35	23	13	14	0	86	4.5	- Q
33	Kenny Hall	6	0	59	11	21	.524	0	0	-	2	3	.667	7	14	21	2	5	3	3	1	24	4.0	5
18	Andrew Warren	15	0	172	13	48	.271	5	29	.172	3	5	.600	6	15	21	13	21	6	9	2	34	2.3	
	WARRIORS	50		12030	2103	4357	.483	334	1012	.330	915	1294	.707	630	1786	2416	1304	1077	500	788	276	5455	109.1	
	OPPONENTS	50		12030	1864	4412	.422	498	1478	.337	882	1219	.724	682	1586	2268	1047	1102	426	815	253	5108	102.2	

SINGLE-GAME HIGHS

PLAYER	MIN	REB	AST	ST	то	BL	PTS
Ronald Roberts	30	19	3	0	3	3	39
Justin Holiday	37	6	4	1	1	2	26
Joe Alexander	39	14	3	2	4	5	35
ElliotWilliams	45	14	12	5	7	1	33
James M. McAdoo	46	18	6	5	5	7	39
Mychel Thompson	43	8	6	4	5	3	30
Dominique Sutton	40	15	6	4	6	2	32
Ognjen Kuzmic	43	19	5	2	5	6	30
Darington Hobson	46	13	11	4	7	2	28
Sean Kilpatrick	40	8	5	3	6	1	19
Festus Ezeli	24	6	0	2	3	3	12
Taylor Griffin	38	11	5	2	4	3	24
Blake Ahearn	34	4	6	3	3	0	22
Aaron Craft	45	11	15	6	6	2	25
Carrick Felix	34	12	6	1	4	2	17
Anthony Vereen	27	9	3	1	4	0	19
Milos Milisavljevic	18	4	4	1	5	1	15
Kiwi Gardner	32	5	10	3	4	1	21
Mitchell Watt	20	7	2	1	3	3	8
Maurice Baker	35	9	6	3	5	0	21
Kenny Hall	21	9	2	2	2	1	16
Andrew Warren	22	4	3	2	2	1	6
WARRIORS	270	62	39	19	24	13	138
OPPONENTS	270	59	34	14	33	11	157

AVERAGE PER GAME

PLAYER	MIN	REB	AST	STL	то	BLK	PTS
Ronald Roberts	29.5	13.5	2.5	0.0	2.5	2.0	29.5
Justin Holiday	37.0	6.0	4.0	1.0	1.0	2.0	26.0
Joe Alexander	32.0	8.0	1.2	0.8	1.8	1.7	21.7
ElliotWilliams	36.0	4.8	7.4	1.1	3.0	0.1	21.3
James M. McAdoo	32.8	8.7	2.3	2.0	2.3	2.0	19.5
Mychel Thompson	30.0	3.4	2.1	1.3	1.4	0.7	14.2
Dominique Sutton	24.8	6.4	1.9	1.3	2.2	0.3	13.0
Ognjen Kuzmic	30.7	12.0	1.7	0.5	1.7	2.0	12.8
Darington Hobson	29.3	6.8	5.4	0.8	3.0	0.4	12.5
Sean Kilpatrick	24.4	3.3	1.9	0.8	1.4	0.0	11.7
Festus Ezeli	21.0	5.0	0.0	1.0	2.5	3.0	10.0
Taylor Griffin	23.6	5.7	1.6	0.7	1.2	0.5	9.7
Blake Ahearn	21.3	1.9	2.7	0.7	1.6	0.0	9.6
Aaron Craft	36.0	4.9	6.2	2.5	1.7	0.3	9.2
Carrick Felix	25.6	5.6	2.8	0.4	1.2	0.6	8.8
Anthony Vereen	11.7	2.9	0.6	0.2	0.8	0.0	6.5
Milos Milisavljevic	13.0	1.4	1.4	0.2	1.3	0.1	4.9
Kiwi Gardner	10.8	1.3	2.1	0.8	1.0	0.1	4.7
Mitchell Watt	14.4	4.2	0.7	0.1	1.1	1.2	4.7
Maurice Baker	134	2.1	1.8	0.7	0.7	0.0	4.5
Kenny Hall	9.8	3.5	0.3	0.5	0.5	0.2	4.0
Andrew Warren	11.5	1.4	0.9	0.4	0.6	0.1	2.3
WARRIORS	240.6	48.3	26.1	10.0	15.8	5.5	109.1
OPPONENTS	240.6	45.4	20.9	8.5	16.3	5.1	102.2

Team Information

Record	35-15
Position	1st Western Conference
	G League Champions
Head Coach	Casey Hill
Asst. Coaches	James Andrisevic, Raman
Assoc. General	Sposato
Managers	
	Call-Ups
James N	1ichael McAdoo (GSW)
Hilto	n Armstrong (GSW)
ElliotWi	lliams (UTA, CHA, NOP)
	Awards
	Aaron Craft
Defens	sive Player of the Year
All-D	efensive First Team
	Elliot Williams
Playoff	Most Valuable Player
All-G L	.eague Second Team
A	II-Star Selection
Jam	es Michael McAdoo
All-G L	.eague Second Team
All-	Rookie First Team
A	II-Star Selection

2015-16 SANTA CRUZ WARRIORS FINAL STATISTICS

					FIE	LD GOA	LS	3-	POINT	FG	FRE	E THRC	WS	R	BOUNI	DS 🛛							
#	PLAYER	G	GS	MIN	FG	FGA	PCT	FG	FGA	РСТ	FT	FTA	PCT	OFF	DEF	тот	AST	PF	STL	то	BKL	PTS	AVG
4	Elliot Williams	21	21	861	210	428	.491	35	102	.343	142	180	.789	19	123	142	125	47	24	62	4	597	28.4
13	Darington Hobson	44	35	1532	289	678	.426	95	251	.378	102	142	.718	58	295	353	217	131	64	120	29	775	17.6
21	Luis Montero	4	4	113	21	51	.412	5	13	.385	18	23	.783	6	18	24	15	12	6	12	7	65	16.3
17	Verdell Jones	50	31	1551	295	642	.460	75	203	.369	139	194	.716	33	127	160	190	108	65	100	13	804	16.1
8	Xavier Henry	9	0	170	39	87	.448	7	20	.350	55	67	.821	5	21	26	6	19	7	18	3	140	15.6
19	Cliff Alexander	4	4	108	25	48	.521	0	0	-	10	14	.714	7	22	29	2	15	2	9	8	60	15.0
14	Aaron Craft	30	30	1056	157	337	.466	25	90	.278	65	79	.823	16	123	139	219	92	59	70	26	404	13.5
12	Dan Nwaelele	16	10	471	69	173	.399	34	92	.370	38	45	.844	7	59	66	38	36	11	33	7	210	13.1
33	Daniel Orton	20	20	473	97	178	.545	1	1	1.000	68	98	.694	20	80	100	31	92	19	65	53	263	13.2
15	Mychel Thompson	14	3	407	60	151	.397	27	84	.321	29	39	.744	2	44	46	25	28	16	19	6	176	12.6
36	Kevon Looney	12	0	231	44	111	.396	9	29	.310	20	28	.714	36	53	89	9	33	8	11	11	117	9.8
15	Jarred Shaw	17	3	331	63	111	.568	0	1	.000	26	33	.788	18	58	76	15	41	9	28	13	152	8.9
3	Juwan Staten	13	9	377	47	104	.452	3	9	.333	19	29	.655	3	21	24	48	21	14	25	0	116	8.9
18	Ronnie Brewer	41	31	1028	132	305	.433	19	74	.257	16	30	.533	33	156	189	80	50	54	39	21	299	7.3
55	Mac Koshwal	17	14	471	55	116	.474	0	0	-	14	40	.350	60	85	145	23	48	28	27	9	124	7.3
9	Terrence Drisdom	26	0	461	74	162	.457	9	32	.281	24	34	.706	18	64	82	32	46	24	23	15	181	7.0
41	Daniel Coursey	24	8	393	69	114	.605	0	0	-	13	15	.867	24	64	88	12	61	9	16	21	151	6.3
24	Chris Udofia	45	24	1151	112	234	.479	0	1	.000	43	88	.489	99	149	248	67	145	44	58	43	267	5.9
34	Anthony Vereen	43	1	629	90	189	.476	0	4	.000	52	79	.658	39	75	114	36	105	10	38	13	232	5.4
23	Maurice Baker	19	2	332	30	74	.405	0	12	.000	5	7	.714	13	37	50	29	33	14	10	1	65	3.4
	WARRIORS	50		12135	1978	4293	.461	344	1018	.338	898	1264	.710	516	1674	2190	1219	1163	478	783	303	5198	104.0
	OPPONENTS	50		12135	1948	4292	.454	514	1493	.344	948	1285	.738	563	1738	2301	1200	1095	427	814	320	5358	107.2

PLAYER	MIN	REB	AST	ST	то	BL	PTS
ElliotWilliams	46	15	11	3	6	1	48
Darington Hobson	45	18	10	5	6	3	27
Luis Montero	33	7	7	3	6	5	20
Verdell Jones	44	7	10	4	6	2	40
Xavier Henry	22	6	2	5	6	2	25
Cliff Alexander	31	8	1	1	4	3	21
Aaron Craft	44	11	13	5	7	7	30
Dan Nwaelele	40	9	5	2	5	3	25
Daniel Orton	36	9	5	4	6	6	23
Mychel Thompson	69	6	4	3	4	2	28
Kevon Looney	23	12	3	2	3	2	18
Jarred Shaw	30	11	3	2	4	3	19
Juwan Staten	36	4	7	3	4	0	18
Ronnie Brewer	42	12	8	5	4	3	18
Mac Koshwal	39	18	6	4	5	3	17
Terrence Drisdom	37	8	6	3	4	3	23
Daniel Coursey	29	9	2	2	3	3	24
Chris Udofia	39	13	5	3	4	5	18
Anthony Vereen	27	7	6	2	3	3	17
Maurice Baker	32	8	5	3	2	1	10
WARRIORS	270	62	38	17	26	18	132
OPPONENTS	270	64	36	16	26	16	133

AVERAGE PER GAME

PLAYER Elliot Williams	MIN	REB	AST	STL	то	BLK	DTC
				311	10	DLK	PTS
	41.0	6.8	6.0	1.1	3.0	0.2	28.4
Darington Hobson	34.8	8.0	4.9	1.5	2.7	0.7	17.6
Luis Montero	28.3	6.0	3.8	1.5	3.0	1.8	16.3
Verdell Jones	31.0	3.2	3.8	1.3	2.0	0.3	16.1
Xavier Henry	18.9	2.9	0.7	0.8	2.0	0.3	15.6
Cliff Alexander	27.0	7.3	0.5	0.5	2.3	2.0	15.0
Aaron Craft	35.2	4.6	7.3	2.0	2.3	0.9	13.5
Dan Nwaelele	29.4	4.1	2.4	0.7	2.1	0.4	13.1
Daniel Orton	23.7	5.0	1.6	1.0	3.3	2.7	13.2
Mychel Thompson	29.1	3.3	1.8	1.1	1.4	0.4	12.6
Kevon Looney	19.3	7.4	0.8	0.7	0.9	0.9	9.8
Jarred Shaw	19.5	4.5	0.9	0.5	1.6	0.8	8.9
Juwan Staten	29.0	1.8	3.7	1.1	1.9	0.0	8.9
Ronnie Brewer	25.1	4.6	2.0	1.3	1.0	0.5	7.3
Mac Koshwal	27.7	8.5	1.4	1.6	1.6	0.5	7.3
Terrence Drisdom	17.7	3.2	1.2	0.9	0.9	0.6	7.0
Daniel Coursey	16.4	3.7	0.5	0.4	0.7	0.9	6.3
Chris Udofia	25.6	5.5	1.5	1.0	1.3	1.0	5.9
Anthony Vereen	14.6	2.7	0.8	0.2	0.9	0.3	5.4
Maurice Baker	17.5	2.6	1.5	0.7	0.5	0.1	3.4
WARRIORS	242.7	43.8	24.4	9.7	15.7	6.1	104.0
OPPONENTS	242.7	46.0	24.0	8.5	16.3	6.4	107.2

Team Information

Position	4th Pacific Division
Head Coach	Casey Hill
Assoc. Head Coach	James Andrisevic
Asst. Coach	Raman Sposato
Assoc. General	Pat Sund, Jonnie West
Managers	
Ca	ll-Ups
Elliot Wil	liams (MEM)
Aw	vards
Aaro	on Craft
	on Craft ive First Team
All-Defens	
All-Defens Elliot	ive First Team
All-Defens Elliot Player of the N	ive First Team Williams

FRANCHISE HISTORY

2019-20 SCW ROSTER

2018-19 SEASON REVIEW

2016-17 SANTA CRUZ WARRIORS FINAL STATISTICS

					FIEL	D GOAL	.s	3-P	OINT F	G	FREE	THROV	VS	REE	BOUND	S								SC
#	PLAYER	G	GS	MIN	FG	FGA	РСТ	FG	FGA	PCT	FT	FTA	PCT	OFF	DEF	тот	AST	PF	STL	то	BKL	PTS	AVG	CHEDULI
2	Jabari Brown	9	0	243	62	117	.530	28	51	.549	51	58	.879	5	29	34	27	16	3	22	2	203	22.6	Č S
26	Phil Pressey	46	45	1533	285	722	.395	106	321	.330	154	200	.770	33	210	243	374	94	97	157	8	830	18.0	m
23	Elgin Cook	22	1	468	115	208	.553	8	24	.333	84	108	.778	41	65	106	19	63	21	31	10	322	14.6	
1	Diamond Stone	4	2	69	22	49	.449	3	10	.300	11	13	.846	6	12	18	2	9	1	13	4	58	14.5	S
10	Scott Wood	50	49	1511	217	486	.447	166	386	.430	99	105	.943	12	197	209	60	100	37	52	8	699	14.0	N N
7	James Southerland	35	28	943	175	375	.467	93	237	.392	38	53	.717	37	181	218	32	89	38	27	43	481	13.7	/KP
13	LaDontae Henton	37	18	1068	181	450	.402	90	236	.381	50	68	.735	40	155	195	62	72	29	47	20	502	13.6	CW/KPA HISTORY
36	Kevon Looney	4	1	79	23	41	.561	0	3	.000	5	12	.417	20	25	45	2	11	4	1	4	51	12.8	IST
0	Patrick McCaw	2	2	71	9	26	.346	2	10	.200	5	6	.833	0	8	8	9	4	2	5	2	25	12.5	OR
9	Cameron Jones	34	15	901	156	350	.446	18	66	.273	81	100	.810	30	94	124	103	77	38	71	5	411	12.1	
42	Dennis Clifford	38	34	990	171	290	.590	0	0	-	111	172	.645	80	230	310	77	120	23	101	39	453	11.9	
3	Alex Hamilton	43	5	1007	166	364	.456	12	53	.226	148	211	.701	33	113	146	194	67	49	97	7	492	11.4	
5	Damian Jones	31	21	819	148	254	.583	0	0	-	55	110	.500	79	143	222	33	95	13	43	65	351	11.3	BAS
11	Cleanthony Early	14	0	250	52	105	.495	13	30	.433	23	36	.639	15	45	60	10	31	8	15	14	140	10.0	© KE
1	Keith Steffeck	1	0	15	2	5	.400	2	4	.500	0	0	-	1	0	1	2	4	2	2	0	6	6.0	KETBALL & FRON
8	Terrence Drisdom	43	17	772	84	183	.459	13	44	.295	37	47	.787	36	120	156	59	56	31	26	24	218	5.1	
21	Chris Obekpa	31	0	469	67	126	.532	0	1	.000	23	43	.535	63	104	167	23	89	17	27	71	157	5.1	0 4
15	Mychel Thompson	27	4	559	42	145	.290	28	85	.329	16	23	.696	10	60	70	39	57	20	15	9	128	4.7	PERATIO
17	Ferrakohn Hall	10	8	153	14	44	.318	5	16	.313	8	11	.727	6	24	30	9	20	3	12	2	41	4.1	H H
32	Jaleel Roberts	6	0	44	6	12	.500	0	0	-	5	6	.833	1	6	7	3	10	0	3	4	17	2.8	SNG
8	Carl Ona-Embo	6	0	54	4	12	.333	3	7	.429	2	3	.667	0	6	6	7	6	0	3	0	13	2.2	
	WARRIORS	50		12011	2001	4362	.459	590	1584	.372	1006	1385	.726	548	1827	2375	1146	1090	436	770	341	5598	112.0	
	OPPONENTS	50		12015	1985	4582	.433	506	1455	.348	945	1298	.728	647	1763	2410	1113	1143	458	723	269	5421	108.4	

SIN	GLE-	GAN	IE HI	GHS	5				AVE	RAGE	PER G	SAME			
PLAYER	MIN	REB	AST	ST	то	BL	PTS	PLAYER	MIN	REB	AST	STL	то	BLK	P
Jabari Brown	33	7	5	1	4	1	36	Jabari Brown	27.0	3.8	3.0	0.3	2.4	0.2	22
Phil Pressey	41	17	19	6	8	2	32	Phil Pressey	33.3	5.3	8.1	2.1	3.4	0.2	18.
Elgin Cook	33	11	4	4	5	3	33	Elgin Cook	21.3	4.8	0.9	1.0	1.4	0.5	14
Diamond Stone	25	9	1	1	5	2	31	Diamond Stone	17.3	4.5	0.5	0.3	3.3	1.0	14
Scott Wood	42	10	3	3	3	2	32	Scott Wood	30.2	4.2	1.2	0.7	1.0	0.2	14.
James Southerland	40	13	3	5	3	3	31	James Southerland	26.9	6.2	0.9	1.1	0.8	1.2	13
LaDontae Henton	40	11	5	3	3	3	32	LaDontae Henton	28.9	5.3	1.7	0.8	1.3	0.5	13.
Kevon Looney	24	20	1	2	1	2	18	Kevon Looney	19.8	11.3	0.5	1.0	0.3	1.0	12
Patrick McCaw	39	6	5	1	3	1	15	Patrick McCaw	35.5	4.0	4.5	1.0	2.5	1.0	12
Cameron Jones	41	10	9	4	7	3	23	Cameron Jones	26.5	3.6	3.0	1.1	2.1	0.1	12
Dennis Clifford	38	17	6	2	7	3	26	Dennis Clifford	26.1	8.2	2.0	0.6	2.7	1.0	11.
Alex Hamilton	38	8	11	4	7	1	35	Alex Hamilton	23.4	3.4	4.5	1.1	2.3	0.2	11.
Damian Jones	37	14	5	2	4	6	25	Damian Jones	26.4	7.2	1.1	0.4	1.4	2.1	11.
Cleanthony Early	31	8	2	3	3	3	25	Cleanthony Early	17.9	4.3	0.7	0.6	1.1	1.0	10
Keith Steffeck	15	1	2	2	2	0	6	Keith Steffeck	15.0	1.0	2.0	2.0	2.0	0.0	6.
Terrence Drisdom	35	8	5	3	3	3	17	Terrence Drisdom	18.0	3.6	1.4	0.7	0.6	0.6	5.
Chris Obekpa	31	15	3	2	3	6	11	Chris Obekpa	15.1	5.4	0.7	0.5	0.9	2.3	5.
Mychel Thompson	34	6	5	3	3	2	15	Mychel Thompson	20.7	2.6	1.4	0.7	0.6	0.3	4.
Ferrakohn Hall	27	7	2	1	3	2	10	Ferrakohn Hall	15.3	3.0	0.9	0.3	1.2	0.2	4.
Jaleel Roberts	17	3	2	0	2	3	6	Jaleel Roberts	7.3	1.2	0.5	0.0	0.5	0.7	2.
Carl Ona-Embo	14	3	3	0	1	0	13	Carl Ona-Embo	9.0	1.0	1.2	0.0	0.5	0.0	2.
WARRIORS	255	65	35	15	22	14	148	WARRIORS	240.2	47.5	22.9	8.7	15.4	6.8	112
OPPONENTS	255	61	40	15	22	15	155	OPPONENTS	240.3	48.2	22.3	9.2	14.5	5.4	108

... r i.

leam	n Information
Record	31-19
Position	2nd Pacific Division
	G League Quarterfinals
Head Coach	Casey Hill
Asst. Coach	Ross McMains, Kelly Peters
General Mana	ger Kent Lacob
	Call-Ups
	None
	Awards
	Dennis Clifford
,	All-Star Selection
	Scott Wood
Three-P	oint Shootout Champion

2017-18 SANTA CRUZ WARRIORS FINAL STATISTICS

					FIE	LD GOA	LS	3-	POINT	FG	FRE	E THRO	ows	R	BOUN	os								SS
#	PLAYER	G	GS	MIN	FG	FGA	PCT	FG	FGA	PCT	FT	FTA	РСТ	OFF	DEF	тот	AST	PF	STL	то	BKL	PTS	AVG	CHEDULE
12	Quinn Cook	29	29	1042	269	510	.527	83	189	.439	112	118	.949	14	120	134	234	64	27	111	8	733	25.3	ЧЧЧ ЧЧЧ
6	Terrence Jones	16	9	477	115	216	.532	16	43	.372	62	118	.525	20	93	113	74	52	19	49	21	308	19.3	m
23	Georges Niang	26	26	860	193	352	.548	51	123	.415	41	49	.837	33	140	173	127	85	29	83	8	478	18.4	
4	Jeremy Pargo	12	11	416	77	173	.445	23	59	.390	16	23	.696	3	28	31	123	30	9	41	3	193	16.1	S
55	Jabari Brown	9	8	250	53	121	.438	23	66	.348	13	18	.722	1	16	17	22	24	8	24	0	142	15.8	ŝ
3	Damion Lee	38	13	1129	199	436	.456	50	164	.305	151	165	.915	34	156	190	99	84	53	89	5	599	15.8	CW/KPA
15	Damian Jones	45	45	1379	278	409	.680	2	4	.500	115	165	.697	107	259	366	90	142	29	90	97	673	15.0	Ă
4	Antonius Cleveland	6	0	154	31	52	.596	6	11	.545	17	19	.895	8	15	23	14	18	8	6	2	85	14.2	HISTORY
2	Jordan Bell	1	1	28	7	9	.778	0	0	-	0	0	-	1	5	6	5	2	1	2	1	14	14.0	OR
40/8	Patrick McCaw	2	2	58	11	30	.367	2	10	.200	4	4	1.000	0	9	9	7	2	3	4	0	28	14.0	
7	Cleanthony Early	19	19	612	105	207	.507	22	62	.355	32	40	.800	36	87	123	48	48	21	35	20	264	13.9	
25	Chris Boucher	20	8	444	91	194	.469	11	49	.224	42	68	.618	56	93	149	16	46	9	17	42	235	11.8	
40	Kevin Young	4	1	102	21	31	.677	2	3	.667	2	5	.400	13	23	36	11	12	8	8	6	46	11.5	BAS
0	Alex Hamilton	31	22	968	132	280	.471	18	52	.346	52	75	.693	29	103	132	164	60	63	76	13	334	10.8	© SKE
43	James Southerland	35	12	967	138	313	.441	56	152	.368	20	27	.741	28	165	193	52	89	19	32	24	352	10.1	& FRON
33	CJWilcox	12	6	231	41	91	.451	24	63	.381	8	9	.889	2	19	21	9	15	9	11	2	114	9.5	
1	Winston Shepard	19	6	449	69	150	.460	7	21	.333	35	61	.574	25	89	114	48	21	22	30	4	180	9.5	~ ~ ~
22	Michael Gbinije	28	20	767	93	219	.425	36	118	.305	25	36	.694	12	66	78	53	45	24	27	14	247	8.8	FFIC
0	Quinton Chievous	5	0	97	16	30	.533	4	12	.333	5	6	.833	4	8	12	5	7	5	10	0	41	8.2	ICE
9	Avry Holmes	43	10	843	102	234	.436	44	113	.389	18	29	.621	15	67	82	73	43	19	28	1	266	6.2	SNG
32	Trevor Thompson	38	2	445	67	128	.523	4	9	.444	51	68	.750	42	112	154	22	90	17	34	24	189	5.0	
1	Raven Lee	5	0	42	4	13	.308	2	6	.333	2	2	1.000	1	2	3	1	3	3	5	0	12	2.4	
21	Najeal Young	28	0	258	23	64	.359	2	11	.182	13	23	.565	12	40	52	12	33	8	19	2	61	2.2	
	WARRIORS	50		12020	2135	4262	.501	488	1340	.364	836	1128	.741	496	1715	2211	1309	1015	413	867	297	5594	111.9	10
	OPPONENTS	50		12020	2013	4454	.452	598	1603	.373	917	1196	.767	599	1549	2148	1245	970	460	775	242	5541	110.8	- 20

SINGLE-GAME HIGHS

PLAYER	MIN	REB	AST	ST	то	BL	PTS
Quinn Cook	41	10	13	4	7	1	41
Terrence Jones	39	16	11	3	5	6	31
Georges Niang	38	13	11	3	7	1	27
Jeremy Pargo	44	6	16	3	8	2	23
Jabari Brown	40	4	7	2	5	0	40
Damion Lee	44	11	7	4	6	1	30
Damian Jones	40	16	6	3	6	7	29
Antonius Cleveland	29	6	4	4	2	1	19
Jordan Bell	28	6	5	1	2	1	14
Patrick McCaw	33	9	6	2	2	0	22
Cleanthony Early	39	14	5	3	5	5	24
Chris Boucher	38	19	3	2	3	4	25
Kevin Young	30	13	4	3	4	3	16
Alex Hamilton	40	9	11	8	7	3	23
James Southerland	44	11	6	2	2	4	27
CJWilcox	27	4	3	2	3	1	17
Winston Shepard	37	12	8	5	4	1	17
Michael Gbinije	40	7	6	4	5	3	21
Quinton Chievous	32	6	2	2	3	0	18
Avry Holmes	39	7	6	3	3	1	20
Trevor Thompson	24	12	3	2	4	3	21
Raven Lee	26	3	1	2	3	0	6
Najeal Young	19	7	3	2	3	1	12
WARRIORS	250	65	38	14	27	11	141
OPPONENTS	250	60	38	16	26	11	139

AVERAGE PER GAME

PLAYER	MIN	REB	AST	STL	то	BLK	PTS
Quinn Cook	35.9	4.6	8.1	0.93	3.8	0.28	25.3
Terrence Jones	29.8	7.1	4.6	1.19	3.1	1.31	19.3
Georges Niang	33.1	6.7	4.9	1.12	3.2	0.31	18.4
Jeremy Pargo	34.7	2.6	10.3	0.75	3.4	0.25	16.1
Jabari Brown	27.8	1.9	2.4	0.89	2.7	0.00	15.8
Damion Lee	29.7	5.0	2.6	1.39	2.3	0.13	15.8
Damian Jones	30.6	8.1	2.0	0.64	2.0	2.16	15.0
Antonius Cleveland	25.7	3.8	2.3	1.33	1.0	0.33	14.2
Jordan Bell	28.2	6.0	5.0	1.00	2.0	1.00	14.0
Patrick McCaw	29.2	4.5	3.5	1.50	2.0	0.00	14.0
Cleanthony Early	32.2	6.5	2.5	1.11	1.8	1.05	13.9
Chris Boucher	22.2	7.5	0.8	0.45	0.9	2.10	11.8
Kevin Young	25.5	9.0	2.8	2.00	2.0	1.50	11.5
Alex Hamilton	31.2	4.3	5.3	2.03	2.5	.42	10.8
James Southerland	27.6	5.5	1.5	0.54	0.9	.69	10.1
CJWilcox	19.2	1.8	0.8	0.75	0.9	.117	9.5
Winston Shepard	23.6	6.0	2.5	1.16	1.6	0.21	9.5
Michael Gbinije	27.4	2.8	1.9	0.86	1.0	0.50	8.8
Quinton Chievous	19.4	2.4	1.0	1.00	2.0	0.00	8.2
Avry Holmes	19.6	1.9	1.7	0.44	0.7	0.02	6.2
Trevor Thompson	11.7	4.1	0.6	0.45	0.9	0.63	5.0
Raven Lee	8.3	0.6	0.2	0.60	1.0	0.00	2.4
Najeal Young	9.4	1.9	0.4	0.29	0.7	0.07	2.2
WARRIORS	240.4	44.2	26.2	8.26	17.3	5.94	111.9
OPPONENTS	240.4	43.0	24.9	9.20	15.5	4.84	110.8

Team Information 23-27 Record

Record	23-27
Position	3rd Pacific Division

Head Coach Aaron Miles Asst. Coaches Mike Lee, Kris Weems Kent Lacob **General Manager**

Call-Ups

Antonius Cleveland (DAL) Georges Niang (UTA) Damion Lee (ATL) Quinn Cook (GSW)

Awards

Quinn Cook All NBA G League First Team All-NBA G League Midseason Team 50/40/90 Season

Damian Jones All-NBA G League Midseason Team

Georges Niang All-NBA G League Midseason Team FRANCHISE HISTORY

2019-20 SCW ROSTER



WARRIORS INDIVIDUAL RECORDS

INDIVIDUAL		
PTS:	44	Seth Curry, 4/10/14 vs. LAD
FGM:	15	Seth Curry, 4/10/14 vs. LAD
FGA:	23	2x, last Kendrick Nunn, 4/2/19 at RGV
3PTM:	9	Seth Curry, 4/10/2014 vs. LAD
3PTA:	14	2x, Curry 4/26/14 at FWN; 4/10/14 vs. LAD
FTM:	12	2x, last Jabari Brown 4/5/17 vs OKL
FTA:	16	Jabari Brown, 4/5/17 vs. OKL
REB:	18	3x, last Ognjen Kuzmic, 4/17/14 vs. RGV
O-REB:	8	Ognjen Kuzmic, 4/17/15 at AUS
D-REB:	13	2x, last Lance Goulbourne 4/17/14 vs. RGV
AST:	9	Will Cherry, 3/29/19 vs. OKLL
STL:	6	Aaron Craft, 4/17/15 at AUS
BLK:	8	Chris Obekpa, 4/5/17 vs. OKL
TO:	8	Kiwi Gardner, 4/19/14 at RGV

WARRIORS TEAM HIGHS

PTS:	147	4/21/14 at RGV
PTS, QI	41	4/17/14 vs, RGV
PTS, Q2	43	3/29/19 vs. OKL
PTS, HI	77	3/29/19 vs. OKL
PTS, Q3	44	4/12/14 at LAD
PTS, Q4	42	4/10/14 vs. LAD
PTS, H2	81	4/10/14 vs. LAD
FGM:	51	2x, last 4/17/14 vs. RGV
FGA:	98	4/17/14 vs. RGV
FG%	57.9%	4/21/14 at RGV
3PTM:	16	3/29/19 vs. OKL
3PTA:	40	4/5/17 vs. OKL
3PT%	48.3%	4/23/15 at FWN
FTM:	29	4/19/13 vs. AUS
FTA:	43	4/19/13 vs. AUS
FT%	88.5%	4/17/14 vs. RGV
REB:	59	3x, last 4/17/14 vs. RGV
O-REB:	21	4/17/14 vs. RGV
D-REB:	46	4/12/14 at LAD
AST:	31	3x, last 4/21/14 vs. RGV
STL:	18	4/17/15 at AUS
BLK:	12	4/5/17 vs. OKL
TO:	25	4/2/19 at RGV
PF:	31	4/8/17 at OKL

	W	ARRIORS TEAM LOWS
PTS:	91	2x, 4/19/15 vs. AUS
PTS, QI	14	4/27/13 at RGV
PTS, Q2	18	4/20/15 vs. AUS
PTS, HI	41	4/27/13 at RGV
PTS, Q3	19	4/19/15 vs. AUS
PTS, Q4	15	4/10/17 at OKL
PTS, H2	44	2x, last 4/10/17 at OKL
FGM:	31	4/24/14 vs. FWN
FGA:	73	2x, last 4/19/15 vs. AUS
FG%	34.8%	4/24/14 vs. FWN
3PTM:	4	2x, last 4/19/15 vs. AUS
3PTA:	16	4/20/15 vs. AUS
3PT%	18.2%	4/24/14 vs. FWN
FTM:	11	4/10/17 at OKL
FTA:	16	4/10/17 at OKL
FT%	56.3%	4/8/15 at OKL
REB:	31	4/19/15 vs. AUS
O-REB:	8	2x, 4/8/17 at OKL
D-REB:	23	2x, last 4/19/15 vs. AUS
AST:	19	3x, last 4/8/15 at AUS
STL:	5	2x, 4/19/14 at RGV
BLK:	0	4/23/15 at FWN
TO:	9	4/17/15 at AUS
PF:	18	3/29/19 vs. OKL

OPPONENT INDIVIDUAL RECORDS

INDIVIDUAL		
PTS:	43	Isaiah Canaan, 4/19/14 at RGV
FGM:	15	Tony Mitchell, 4/10/13 at FWN
FGA:	31	Tony Mitchell, 4/10/13 at FWN
3PTM:	8	3x, last Ramon Harris, 4/23/15 at FWN
3PTA:	17	Isaiah Canaan, 4/19/14 at RGV
FTM:	12	Ron Howard, 4/10/13 at FWN
FTA:	13	Ron Howard, 4/10/13 at FWN
REB:	16	JaMychal Green, 4/17/13 at AUS
O-REB:	8	JaMychal Green, 4/17/13 at AUS
D-REB:	12	Robert Covington, 4/19/14 at RGV
AST:	11	Semaj Christon, 4/8/15 at OKL
STL:	10	Gary Payton II, 4/2/19 at RGV
BLK:	4	5x, last Will Frisby, 4/24/14 vs. FWN
TO:	8	Toure' Murry, 4/25/13 vs. RGV

OPPONENT TEAM HIGHS

PTS:	144	4/2/19 at RGV
PTS, QI	38	4/10/14 vs. LAD
PTS, Q2	43	4/2/19 at RGV
PTS, HI	75	4/2/19 at RGV
PTS, Q3	41	4/8/17 at OKL
PTS, Q4	38	2x, 4/10/17 at OKL
PTS, H2	73	2x, last 4/5/17 vs. OKL
FGM:	52	4/10/14 vs. LAD
FGA:	106	2x, last 4/10/14 vs. LAD
FG%	57.3%	4/8/17 at OKL
3PTM:	22	4/2/19 at RGV
3PTA:	52	2x, last 4/21/14 vs. RGV
3PT%	50.0%	2x, last 4/19/15 vs. AUS
FTM:	30	4/8/17 at OKL
FTA:	44	4/8/17 at OKL
FT%	85.7%	4/17/13 at AUS
REB:	60	4/24/14 vs. FWN
O-REB:	25	4/10/15 vs. OKL
D-REB:	43	4/24/14 vs. FWN
AST:	32	4/19/14 at RGV
STL:	17	4/2/19 at RGV
BLK:	11	4/19/14 at RGV
TO:	26	4/2/19 at RGV
PF:	31	4/19/13 vs. AUS

OPPONENT TEAM LOWS

PTS:	83	4/20/15 vs. AUS
PTS, QI	17	2x, last 4/19/15 vs. AUS
PTS, Q2	14	4/20/15 vs. AUS
PTS, HI	39	4/20/15 vs. AUS
PTS, Q3	15	4/24/14 vs. FWN
PTS, Q4	18	3/29/19 vs. OKL
PTS, H2	43	4/24/14 vs. FWN
FGM:	30	4/19/15 vs. AUS
FGA:	73	4/17/15 at AUS
FG%	37.0%	4/20/15 vs. AUS
3PTM:	5	2x, last 4/13/13 vs. FWN
3PTA:	15	4/10/13 at FWN
3PT%	19.4%	4/10/15 vs. OKL
FTM:	11	4/17/14 vs. RGV
FTA:	16	4/17/14 vs. RGV
FT%	58.3%	2x, 4/10/15 vs. OKL
REB:	34	4/8/15 at OKL
O-REB:	4	4/8/15 at OKL
D-REB:	20	4/21/14 at RGV
AST:	15	4/17/13 at AUS
STL:	3	4/17/15 at AUS
BLK:	1	4/26/14 at FWN
TO:	8	4/19/14 at RGV
PF:	13	4/10/17 at OKL

WARRIORS RECORD WHEN				
GAME RESULT	WARRIORS	OPPONENTS		
OVERALL	16-9			
HOME	9-3			
AWAY	7-5			
+/- 3 PTS	1-0			
SHOOT 50.0%+	7-0	1-2		
SHOOT 45-49.9%	6-4	4-3		
SHOOT 4 4.9% OR LESS	3-5	5-2		
SCORE 100+	15-6	9-9		
SCORE 90-99	1-3a	6-0		
SCORE 89 OR LESS		1-0		

MORE REBS.	12-3	4-6
MORE ASTS	14-4	2-5
MORE STEALS	9-1	7-8
MORE TOs	8-5	9-4
HIGHER FG%	14-3	3-6
leading qi	11-6	5-3
LEADING HALF	13-1	3-8
LEADING Q3	14-2	2-7
SCORE U/20 / Q1	1-1	3-1
SCORE 30+ / Q1	5-2	4-2
SCORE 50+ / HALF	14-6	9-9

WARRIORS PLAYOFF MILESTONES

Largest Margin of Victory	31(4/17/14 vs. RGV)
Largest Margin of Defeat	23 (4/19/14 at RGV)
Largest Lead	35 (4/17/14 vs. RGV)
Largest Deficit	31 (4/19/14 at RGV)
Biggest Blown Lead	31 (4/19/14 at RGV)
Larest Deficit Overcome	16 (4/10/17 at OKL)

OPPONENT LOWS BY QUARTER

L

01010

PTS:	12	4th, 11/2 vs. MIN
FGM:	3	lst, 10/21 at DEN
FGA:	16	twice, last 3rd, 1/11 vs. CHI
FG%	.130	lst, 10/21 at DEN
FTM:	0	several times
FTA:	0	several times
REB:	4	twice, last 4th, 1/11 vs. CHI
TO:	0	several times

WARRIORS/OPPONENT LOWS BY QUARTER

WARRIORS LOWS BY QUARTER			
PTS:	16	4th, 11/21 vs. OKC	
FGM:	5	4th, 11/21 vs. OKC	
FGA:	16	twice, last 4th, 12/12 vs. TOR	
FG%	.273	4th, 10/22 vs. PHX	
FTM:	0	several times	
FTA:	0	several times	
REB:	4	twice, last 1st, 11/29 at TOR	
TO:	0	several times	

WARRIORS PLAYOFF HISTORY

DATE	OPP	W/L	SCORE	RD	
4/2/19	at RGV	Ĺ	144-125	WCF	
3/29/19	vs. OKL	W	117-102	WSF	
4/10/17	at OKL	L	124-104	WSF	
4/8/17	at OKL	L	117-131	WSF	
4/5/17	vs. OKL	W	121-120	WSF	
4/26/15	vs. FWN	W	109-96	F	
4/23/15	at FWN	W	119-115	F	
4/20/15	vs. AUS	W	97-83	WCF	
4/19/15	vs. AUS	L	100-91	WCF	
4/17/15	at AUS	W	106-95	WCF	
4/10/15	vs. OKL	W	109-97	WSF	
4/8/15	at OKL	W	105-98	WSF	
4/26/14	at FWN	L	119-113	F	
4/24/14	vs. FWN	L	102-92	F	
4/21/14	at RGV	W	147-128	WCF	
4/19/14	at RGV	L	136-113	WCF	
4/17/14	vs. RGV	W	135-104	WCF	
4/12/14	at LAD	W	138-126	WSF	
4/10/14	vs. LAD	W	140-127	WSF	
4/27/13	at RGV	L	102-91	F	
4/25/13	vs. RGV	L	112-102	F	
4/19/13	vs. AUS	W	103-97	WCF	
4/17/13	at AUS	W	106-101	WCF	
4/13/13	vs. FWN	W	110-92	WSF	
4/10/13	at FWN	W	124-118	WSF	

FRANCHISE HISTORY

COMMUNITY

WARRIORS GET FIT

Length of Program: Four Years

Description: Get Fit is a year-round community platform focusing on fitness, wellness, and nutrition education to build a healthier community. Warriors players and coaches will host a variety of events hosted at schools, community gathering places, and at Kaiser Permanente Arena.

Outreach: Over 1,000 youth in Santa Cruz and Monterey Counties

Target: Elementary, Middle School, and High School Students all over the Central Coast

School Students all over the Central Coast

Sponsor: Kaiser Permanente

MATH WARRIORS

Length of Program: Five Years

Description: Math Warriors is a creative educational program that utilizes basketball to build excitement for math problems among students. Warriors players visit classrooms to present the "basketball math" curriculum in schools, coupling hoops and numbers in the classroom to give students a fresh and positive perspective on mathematics.

Outreach: 4,200 Santa Cruz County students

Target: Elementary and Middle School Students

Sponsor: Kaiser Permanente

READ TO ACHIEVE

Length of Program: Eight Years

Description: Read to Achieve is the most extensive educational outreach initiative in the history of professional sports, aiming to develop a life-long love of reading and literacy in local students. The Santa Cruz Warriors 12-week Read to Achieve program encourages local school children to challenge themselves to set and achieve ambitious reading goals.

Outreach: 4,600 students active in 2018-19 in Santa Cruz City Schools, Soquel Unified Elementary School District and Pacific Elementary School

Target: Elementary and Middle School Students

Sponsor: Kaiser Permanente

SEA DUB CLASSICS

Length of Program: : First year

Description: Even though your body evolves over time, those changes don't have to limit your independence, energy, or enthusiasm for life. The Sea Dub Classics program helps local citizens thrive through a variety of local events that promotes healthful living, new activities and community wellness.

Outreach: Santa Cruz Warriors fans ages 55 and over

Target: Events take place last Monday of every month

Sponsor: Kaiser Permanente




PFRMANFN

POWERED BY MAISER PERMANENTE



BASKETBALL OPERATIONS

& FRONT OFFICE



KAISER PERMANENTE

NBA G LEAGUE TEAMS



Agua Caliente Clippers of Ontario

NBA Affiliate: LA Clippers

Address: 1947 E. Convention Center Way, Ontario, CA 91764

Phone: 909-409-9090

acclippers.com



College Park Skyhawks

NBA Affiliate: Atlanta Hawks

Address: 2000 Convention Center Concourse, College Park, GA 30337

Grand Rapids Drive

Address: 40 Monroe Center NW, Ste. 11,

NBA Affiliate: Detroit Pistons

Grand Rapids, MI 49503

Phone: 844-473-7483

nbagrandrapids.com

Phone: 541-973-1994

sevens.com



Address: 13581 Pond Springs Rd. Ste. 108, Austin, TX 78729

NBA Affiliate: San Antonio Spurs

Austin Spurs

Phone: 512-236-8333



Delaware 87ers

NBA Affiliate: Philadelphia 76ers

Address: 300 Martin Luther King Blvd., Ste. 200, Wilmington, DE 19801



Greensboro Swarm

NBA Affiliate: Charlotte Hornets

Address: 2411 W. Gate City Blvd., Greensboro, NC 27403

Phone: 336-907-3600

qsoswarm.com

SWARM

Canton Charge

NBA Affiliate : Cleveland Cavaliers

Address: 1101 Market Ave. N., Canton, OH 44702

Phone: 866-444-1944

cantoncharge.com



Erie BayHawks

NBA Affiliate: Atlanta Hawks

Address: 110 E. 8th Street, Erie, PA 16501 Phone: 814-790-5600

eriebayhawks.com

Iowa Wolves

NBA Affiliate: Minnesota Timberwolves

Address: 730 Third St., Des Moines, IA 50309

Phone: 515-546-8550



iowawolves.com



Capital City Go-Go

NBA Affiliate : Washington Wizards

Address: 1100 Oak Drive SE, Washington, DC 20032

Phone: 202-292-1058

cantoncharge.com



2018-19 SEASON REVIEW

SCW/KPA HISTORY

Fort Wayne Mad Ants

NBA Affiliate : Indiana Pacers

Address: 1910 St. Joe Center Rd., Ste. 61, Fort Wayne, IN 46825

Phone: 260-469-4667

fortwaynehoops.com



COMMUNITY

NBA G LEAGUE TEAMS

Lakeland Magic

NBA Affiliate: Orlando Magic

Address: 701 West Lime Street, Lakeland, FL 33815

Phone: 863-825-3258



NBA G LEAGUE TEAMS

Northern Arizona Suns

NBA Affiliate: Phoenix Suns

Address: 3201 N. Main St., Prescott Valley, AZ 86314

Phone: 928-772-7867

nazsuns.com



NBA Affiliate: : Utah Jazz

Address: 301 West South Temple, Salt Lake City, UT 84101

Phone: 801-325-2500 slcstars.com

& FRONT OFFICE

Texas Legends

NBA Affiliate: Dallas Mavericks

Address: 2601 Avenue of the Stars, Ste. 300, Frisco, TX 75034

Phone: 214-469-0822

texlegends.com

NBA G League

Address: Olympic Tower 645 Fifth Avenue New York, NY 10022

Phone: 212-407-8000

gleague.nba.com



FRANCHISE HISTORY

COMMUNITY



Phone: 207-210-6655

Long Island Nets

Address: 168 39th St., 8th Floor, Brook-

Oklahoma City Blue

NBA Affiliate : Oklahoma City Thunder

Address: 208 Thunder Dr., Oklahoma

Sioux Falls Skyforce

Address: 2131 S. Minnesota Ave., Sioux

Westchester Knicks

Address: 198 Central Ave., White Plains,

NBA Affiliate: New York Knicks

Phone: 914-559-6888

westchesterknicks.com

SKYFORCE

NBA Affiliate: Brooklyn Nets

lyn, NY 11232

Phone: 718-215-2299

longislandnets.com

City, OK 73102

Phone: 405-208-4800

oklahomacityblue.com

NBA Affiliate: Miami Heat

Phone: 605-332-0605

skyforceonline.com

Falls, SD 57105

NY 10606



NBA Affiliate: Boston Celtics

Portland, ME 04101

NBA Affiliate: Toronto Raptors

Address: 4500 N. 10th St., Ste. 315, Address: 5600 Rose Cherry Pl., Missis-McAllen, TX 78504

Phone: 416-815-5600 raptors905.com



South Bay Lakers

NBA Affiliate: Los Angeles Lakers

Address: 555 N. Nash St., El Segundo, CA 90245

Phone: 310-426-6000 southbaylakers.com

Windy City Bulls

NBA Affiliate: Chicago Bulls

Hoffman Estates, IL 60192















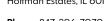


Phone: 847-396-7070



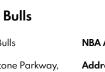
Address: 5333 Prairie Stone Parkway,











Wisconsin Herd NBA Affiliate: Milwaukee Bucks

> Address: 549 High Avenue, Oshkosh, WI 54901

Phone: 920-233-4374





Back to Index

2019-20 Media Guide





Phone: 956-972-1144





STARS





BASKETBALL OPERATIONS



TN 28103 Phone: 901-205-1234 memphishustle.com



NBA Affiliate: Sacramento Kings Address: 400 E. Main, Suite 760, Stockton, CA 95202

Memphis Hustle

NBA Affiliate: Memphis Grizzlies

Address: 191 Beale Street, Memphis,

Rio Grande Valley Vipers

NBA Affiliate : Houston Rockets

Phone: 888-465-7209







2019-20 SCW ROSTER

51





Maine Red Claws

Address: 550 Forest Ave. Suite 102,

