

2019-2020 MEDIA GUIDE



SUIS

BUILT BY

BASKETBALL

NOVE	MBER	2				2019	JANU	ARY					2020
SUN	MON	TUE	WED	THU	FRI	SAT	SUN	MON	TUE	WED	THU	FRI	SAT
					1	2				1 WA 12:00 PM	2	3 RGV 6:30 PM	4
3	4	5	6	1	8	9 ACC 5:00 PM	⁵ GBO 3:00 PM	6	7	8	9 AUS 6:30 PM	10	11 OKL 6:00 PM
10	11	12	13 TEX 6:30 PM	14	15	16	12	13 SLC 7:00 PM	14	15	16	17 SXF 7:00 PM	18 SXF 5:00 PM
17 RGV 3:00 PM	18	19	20	²¹ SCW 8:00 PM	22	²³ LAK 5:00 PM	19	20	²¹ RGV 11:00 AM		23 ACC 8:00 PM	24	25 ACC 1:30 PM
24	25	²⁶ IWA 6:30 PM	27	28	²⁹ SXF 6:00 PM	³⁰ SXF 6:00 PM	26	27	28	²⁹ AUS 6:30 PM	30	³¹ TEX 6:30 PM	

DECE	MBER	2				2019	FEBR	UARY					2020
SUN	MON	TUE	WED	THU	FRI	SAT	SUN	MON	TUE	WED	THU	FRI	SAT
1	2	³ MHU 6:30 PM	4	⁵ MHU 6:30 PM	6	7 SLC 7:00 PM							1
8	9	10 TEX 6:30 PM	11	12	13 SBL 8:00 PM	14	2	3	4	⁵ STO 6:30 PM	6	7 AUS 7:00 PM	8 ACC 5:00 PM
15 SCW 3:00 PM	16	17 SLC 6:30 PM	18	¹⁹ [3]	20	21	9	10	11	12	13	14	15
" <u>[</u>]	23	24	25	26	27	28 SBL 5:00 PM	16	17	18	19 CTN 5:00 PM	20	²¹ GRD 5:00 PM	²² WCB 4:00 PM
29	30	31					23	24	25	²⁶ OKL 6:30 PM	27	28	29 TEX 6:30 PM

THEME NIGHTS

NOV. 9 | OPENING NIGHT

Presented by Sparklight 1,000 Rally Towels

NOV. 23 | BREAST CANCER AWARENESS NIGHT
Presented by Yavapai Regional Medical Center Themed jersey and
postgame auction

DEC. 15 | BUCKETS' BIRTHDAY LUAU
Presented by Findlay Toyota Prescott 1,000 Buckets Bobbleheads

Presented by Findlay Toyota Prescott 1,000 Buck

JAN. 18 | WESTERN NIGHT

1,000 Belt Buckles

JAN. 21 KIDS DAY GAME

Game starts at 11 am, kids receive interactive workbooks

MARCH 14 | SALUTE TO HEROES GAME

Themed jersey and postgame auction

MARCH 22 | FAN APPRECIATION GAME

Join us for giveaways, prizes and much more

EVERY SUNDAY HOME GAME | SUNDAY FUN DAY

Bounce house, face painting, postgame shootarounds and autographs

MARG	CH					2020
SUN	MON	TUE	WED	THU	FRI	SAT
1	2	3	4 IWA 6:30 PM	5	6 AUS 6:30 PM	7 RGV 6:30 PM
8	9	10	11 SLC 6:30 PM	12	13	14 OKL 5:00 PM
15	¹⁶ SBL 7:00 PM	17	18 STO 7:00 PM	19	²⁰ STO 7:00 PM	21
²² SCW 3:00 PM	23	24	25	26	²⁷ MHU 5:00 PM	²⁸ MHU 5:00 PM
29	30	31				
НОН	ME I	ΔWΔΥ				

TABLE OF CONTENTS

SCHEDULE NAZ SUNS INFO 3-5 **NBA G LEAGUE INFO** 6 - 13PHOENIX SUNS 14 JERSEYS/LOGOS 15-16 **NAZ SUNS PERSONNEL** 17-26 **NAZ SUNS PLAYERS** 27-46 2018-19 YEAR IN REVIEW 47-63 CALL-UPS 64-67 **ASSIGNMENTS** 68-72 TWO-WAY PLAYERS 73-75 DRAFT HISTORY 76-77 HONOR ROLL 78-79 80-102 RECORDS HISTORY 103-113 OPPONENTS 114-141

2019-20 NAZ SUNS MEDIA GUIDE CREATED BY JAKE WITHEE EDITED BY JAKE WITHEE AND ASHLEY STOVALL PHOTOS COURTESY MATT HINSHAW, MATT SANTOS, GETTY IMAGES

Media Guidelines

The following media guidelines have been established to assist coverage of the NAZ Suns to provide a professional and comfortable working environment for all media members. Additional information (press releases, photos, etc.) is available upon request. Any questions can be directed to NAZ Suns Media Relations Coordinator Jake Withee (jwithee@nazsuns.com).

Media Access to Locker Rooms

Pregame: Locker rooms will be open to the media for a minimum of 30 minutes, ending 45 minutes before the game (i.e. for a 7 p.m. game the locker room will be open from at least 5:45-6:15 p.m.). Coaches' pregame media availability will be conducted outside the 30-minute open locker room time period. The home coach's availability occurs 105 minutes before the game, and the visiting coach's availability occurs 90 minutes before the game.

Postgame: No later than 15 minutes following the conclusion of the game, head coaches will be available to the media. All locker rooms will be open to the media within 15 minutes of the conclusion of the game, and each player will be available within 30 minutes of the locker room being opened (45 minutes after the game). All players will be available to the media for a minimum of 5-10 minutes during the postgame media access period.

Media Credentials

Credentials may be requested via phone or email 24 hours prior to the game. Credentials are issued to accredited members of the media who are on assignment to cover a specific game. Please confirm your credential request prior to arriving at the game. Media and NBA scouting requests should be submitted at least 24 hours prior to the desired game. All credential requests are directed to Jake Withee at jwithee@nazsuns.com.

Credential Pick-Up

Credentials can be picked up at the Findlay Toyota Center on gamedays, or if needed before a gameday, request to meet with Jake Withee (jwithee@nazsuns.com) beforehand.

Directions to Findlay Toyota Center

From I-17 South: Exit onto Highway 69 going west. Remain on Highway 69 until Prescott Valley, where you will turn right onto Lake Valley Road. Then turn left onto Florentine Road. You will arrive when you turn right onto Main Street.

From I-17 North: Exit onto Highway 169 going west. Merge onto Highway 69, still going west. Remain on Highway 69 until Prescott Valley, where you will turn right onto Lake Valley Road. Then turn left onto Florentine Road. You will arrive when you turn right onto Main Street.

From AZ-89 N: Stay on going east as it becomes Sheldon Street. Stay on as it turns left and becomes Gurley Street. Keep right to go east on Highway 69. Later, turn left onto Glassford Hill Road, then turn right onto Florentine Road. You will arrive when you turn left onto Main Street.

From AZ-89 S: Turn left onto AZ-89A N. Take exit 322 to go south on Glassford Hill Road. Later, turn left onto Florentine Road. You will arrive when you turn right onto Main Street.





Home games:

Practices:

Findlay Toyota Center 3201 N. Main St. Prescott Valley, AZ 86314 Seating Capacity: 4,457

Bradshaw Mountain HS

East Campus

6411 N. Robert Rd.

Prescott Valley, AZ 86314

Boys & Girls Club of

Central Arizona 8201 E. Loos Dr.

Prescott Valley, AZ 86314





Findlay Toyota Center



There are 11 different paths a player can take to get on an NBA G League team. There are Two-Way players, returning players, NBA affiliate players, local tryout players, NBA G League draft picks, NBA Draft rights players, NBA assignees, NBA Draft-eligible players, trades, the Expansion Draft and free agents.

Two-Way Players

Beginning in 2017-18, NBA rosters expanded from 15 to 17 players with the addition of two spots for players under "Two-Way" contracts. NBA teams may have up to two players under Two-Way contracts who will spend the bulk of the season in the NBA G League and not more than 45 days with their NBA team during the NBA G League season. Two-Way players are paid a corresponding daily amount based on the number of days they play in each league. Only players with four or fewer years of NBA service are able to sign Two-Way contracts, which can be for either one or two seasons.

Two-Way NAZ Suns in 2019-20: Jared Harper

Returning Players

Teams hold the rights to any player who has played for them within the last two seasons, as long as they have not released or traded that player.

Returning NAZ Suns in 2019-20: Aaron Epps, ShawnDre Jones, Daxter Miles Jr., Trayvon Palmer

Affiliate Players

When NBA teams trim their rosters during training camp and the preseason, their exclusive affiliates have first rights among NBA G League teams at acquiring those waived players. Organizations can designate up to four "affiliate players," though those players will remain NBA free agents. This allows NBA front offices to identify prospects that they like and keep them in their system.

Affiliate NAZ Suns in 2019-20: David Krämer, Norense Odiase, Tariq Owens

Local Tryout Players

NBA G League teams hold tryouts each offseason, inviting some athletes to participate for free while attracting locals who pay a fee to participate. Teams can invite up to five players to their training camps.

Local Tryout NAZ Suns in 2019-20: Stephen Ugochukwu

NBA G League Draft Picks

Each fall, more than 200 players are signed by the league and placed in the NBA G League Draft. About half are drafted among a field of NBA and NBA G League vets, international pros, undrafted rookies and NBA G League National Tryout players. Drafted NAZ Suns in 2019-20: Keljin Blevins, Anthony Lawrence II



NBA Draft Rights Players

NBA teams can draft and sign players to NBA G League contracts. Only that team can call up those players and retain their rights with the "Draft Rights Player" rule.

There are no NBA Draft rights players for the NAZ Suns in 2019-20

NBA Assignees

NBA teams can assign players with three years of service or less an unlimited number of times. The NBA teams have contracts with those players, so they retain the rights to exclusively call such players up.

NBA assignee NAZ Suns in 2019-20: Jalen Lecque

NBA Draft-Eligible Players

A player who has not yet entered the NBA Draft can instead enter the NBA G League and maintain his NBA Draft eligibility. If the player signs with the NBA G League before the season, he is eligible for the NBA G League Draft. If he signs midseason, he is available for NBA G League teams to claim in the league waiver pool. NBA Draft-eligible players are not eligible to be called up by NBA teams.

There are no NBA Draft-eligible NAZ Suns in 2019-20

Trades

NBA G League teams can trade players on their team who have signed an NBA G League contract, the rights to players the team still owns, and draft picks. Players who have signed with an NBA team cannot be traded.

There are no trade acquisitions by the NAZ Suns in 2019-20

Expansion Draft

When new franchises join the league, an expansion draft is held prior to the start of training camps. Each team can protect the rights of up to 12 players while the expansion teams can select up to 14 unprotected players, with no more than two picks coming from any one team. Teams hold the rights to those players for two seasons.

Free Agents

Players who didn't find a team from any other way mentioned are free agents, and teams can place claims on those players. Teams are granted the players based on a rotation-waiver system. If a player goes unclaimed by all teams, they can be added by any team from the Available Player Pool.



G League Expansion

The NBA G League will feature an all-time high 28 teams during the 2019-20 season, each singly affiliated with an NBA parent club. The league launched with eight teams in 2001-02 and had grown to 27 teams by the 2018-19 season. One additional team will begin play in 2019-20, the College Park Skyhawks. The 2018-19 Erie BayHawks affiliated with the Atlanta Hawks are the new College Park Skyhawks, while the 2019-20 BayHawks will begin its first year of affiliation with the New Orleans Pelicans. The 2019-20 BayHawks took part in the 2019 Expansion Draft. The Pelicans will move their affiliate from Erie to Birmingham, Alabama, debuting in 2022-23.

Playoff Format

The NBA G League playoff format will remain the same as the format debuted in 2017-18. Of the 28 teams, 12 will make the four-round postseason. The team with the best regular season record in each division automatically qualifies for the postseason as one of six division winners. The additional six playoff berths will be filled by the three wild card teams in each conference with the best regular season records, other than the division winners. The conferences will be seeded one through six, with the division winners owning the first, second and third seeds and the wild card teams occupying the fourth, fifth and sixth seeds based on regular season records. The top two seeds in each conference will earn a bye into the second round. The playoffs will begin with three single-elimination rounds before culminating with a best-of-three NBA G League Finals, which will be played in a one-one-one format.

Rule Changes

The NBA G League will debut an experimental rule change for the 2019-20 season regarding the number of free throws a player will attempt when he goes to the free throw line.

Under the new experimental rule, one free throw worth one, two or three points will be awarded in the event of any foul that would typically result in one, two or three free throws being shot under standard NBA rules. The experimental free throw rule will not apply during the last two minutes of the fourth quarter or the entirety of any overtime period.

The NBA G League will continue to play with experimental rules that were previously implemented, including the transition take foul, the 14-second shot clock reset on an advance, a two-minute overtime period, the away-from-the-play foul rule and the reset timeout. The reset allows teams to call a timeout to advance the ball and make substitutions but not huddle in the final two minutes of the fourth quarter and during entire overtime periods. Apart from experimental rules, NBA G League games are played under all other NBA rules.





NBA G LEAGUE TEAM

Agua Caliente Clippers **Austin Spurs** Canton Charge Capital City Go-Go College Park Skyhawks **Delaware Blue Coats** Erie BavHawks Fort Wayne Mad Ants Grand Rapids Drive Greensboro Swarm Iowa Wolves Lakeland Magic Long Island Nets Maine Red Claws Memphis Hustle Northern Arizona Suns Oklahoma City Blue Raptors 905 Rio Grande Valley Vipers Salt Lake City Stars Santa Cruz Warriors Sioux Falls Skyforce South Bay Lakers Stockton Kings Texas Legends Westchester Knicks Windy City Bulls Wisconsin Herd

NBA TEAM

Los Angeles Clippers San Antonio Spurs Cleveland Cavaliers Washington Wizards Atlanta Hawks Philadelphia 76ers New Orleans Pelicans Indiana Pacers **Detroit Pistons Charlotte Hornets** Minnesota Timberwolves Orlando Magic **Brooklyn Nets Boston Celtics** Memphis Grizzlies Phoenix Suns Oklahoma City Thunder **Toronto Raptors Houston Rockets** Utah Jazz Golden State Warriors Miami Heat Los Angeles Lakers Sacramento Kings Dallas Mavericks New York Knicks Chicago Bulls Milwaukee Bucks

LOCATION

Ontario, California Cedar Park, Texas Canton, Ohio Washington, D.C. College Park, Georgia Wilmington, Delaware Erie, Pennsylvania Fort Wayne, Indiana Grand Rapids, Michigan Greensboro, North Carolina Des Moines, Iowa Lakeland, Florida Uniondale, New York Portland, Maine Southaven, Mississippi Prescott Valley, Arizona Oklahoma City, Oklahoma Mississauga, Ontario, Canada Edinburg, Texas Salt Lake City, Utah Santa Cruz, California Sioux Falls, South Dakota El Segundo, California Stockton, California Frisco, Texas White Plains, New York Hoffman Estates, Illinois

Oshkosh, Wisconsin





BUILTBYBASKETBALL

Agua Caliente Clippers

NBA Affiliation: LA Clippers

Arena: Citizens Business Bank Arena

Address: 4000 Ontario Center Ontario, CA 91764

PR Contact: Kent Ha Email: kha@clippers.com Office Phone: (510) 415-7260

Austin Spurs

NBA Affiliation: San Antonio Spurs Arena: H-E-B Center at Cedar Park

Address: 2100 Ave of the Stars Cedar Park, TX 78613

PR Contact: Amanda Janczak Email: ajanczak@attcenter.com Office Phone: (512) 236-8333

Canton Charge

NBA Affiliation: Cleveland Cavaliers Arena: Canton Memorial Civic Center

Address: 1101 Market Ave N. Canton, OH 44702

PR Contact: Sean Wyatt

Email: swyatt@cantoncharge.com Office Phone: (330) 489-5946

Capital City Go-Go

NBA Affiliation: Washington Wizards Arena: Entertainment and Sports Arena

Address: 1100 Oak Dr. SE

Washington, DC 20032

PR Contact: Matt Quinn

Email: mquinn@monumentalsports.com

Office Phone: (202) 292-1058

College Park Skyhawks

NBA Affiliation: Atlanta Hawks Arena: Gateway Center Arena

Address: 2000 Convention Center Concourse Address: 1921 W. Gate City Blvd.

College Park, GA 30337

PR Contact: Alli Ehrhardt

Email: alli.ehrhardt@cpskyhawks.com

Office Phone: (404) 878-3377

Delaware Blue Coats

NBA Affiliation: Philadelphia 76ers

Arena: 76ers Fieldhouse Address: 401 Garasches Ln. Wilmington, DE 19801

PR Contact: Alex Yoh

Email: alexyoh@76ers.com Office Phone: (303) 251-5383

Erie BayHawks

NBA Affiliation: New Orleans Pelicans

Arena: Erie Insurance Arena Address: 809 French St. Erie, PA 16501 PR Contact: Michael Somrak

Email: michael.somrak@nbaerie.com

Office Phone: (814) 790-5600

Fort Wayne Mad Ants

NBA Affiliation: Indiana Pacers

Arena: Allen County War Memorial Coliseum

Address: 4000 Parnell Ave. Fort Wayne, IN 46805

PR Contact: Ryan Stevens

Email: rstevens@ftwaynemadants.com

Office Phone: (260) 222-7958

Grand Rapids Drive

NBA Affiliation: Detroit Pistons

Arena: DeltaPlex Arena

Address: 2500 Turner Ave. NW

Grand Rapids, MI 49544

PR Contact: Rob Johnson

Email: rjohnson@nbagrandrapids.com

Office Phone: (844) 473-7483

Greensboro Swarm

NBA Affiliation: Charlotte Hornets

Arena: The Fieldhouse

Address: 1921 W. Gate City Blvd. Greensboro, NC 27403

PR Contact: Justin Trujillo Email: jtrujillo@gsoswarm.com

Office Phone: (336) 907-3608





BUILT BY BASKETBALL

Iowa Wolves

NBA Affiliation: Minnesota Timberwolves

Arena: Wells Fargo Arena Address: 233 Center St.

Des Moines, IA 50309

PR: Seth Nutting

Email: seth.nutting@iawolves.com Office Phone: (515) 564-8555

Lakeland Magic

NBA Affiliation: Orlando Magic Arena: RP Funding Center

Address: 701 W. Lime St. Lakeland, FL 33815

PR Contact: Ashley Foss

Email: afoss@lakelandmagic.com Office Phone: (863) 825-3270

Long Island Nets

NBA Affiliation: Brooklyn Nets

Arena: Nassau Veterans Memorial Coliseum

Address: 1255 Hempstead Turnpike
Uniondale, NY 11553

PR Contact: Megan Walsh

Email: mwalsh@brooklynnets.com Office Phone: (718) 215-2285

Maine Red Claws

NBA Affiliation: Boston Celtics Arena: Portland Exposition Building

Address: 239 Park Ave.

Portland, ME 04102

PR Contact: Evans Boston

Email: eboston@maineredclaws.com Office Phone: (207) 210-6655 ext. 210

Memphis Hustle

NBA Affiliation: Memphis Grizzlies Arena: Landers Center

Address: 4560 Venture Dr.

Southaven, MS 38671

PR Contact: Geoff Langham Email: glangham@grizzlies.com

Office Phone: (901) 205-1553

Northern Arizona Suns

NBA Affiliation: Phoenix Suns Arena: Findlay Toyota Center Address: 3201 N. Main St.

Prescott Valley, AZ 86314

PR Contact: Jake Withee Email: jwithee@nazsuns.com Office Phone: (970) 319-2260

Oklahoma City Blue

NBA Affiliation: Oklahoma City Thunder

Arena: Cox Convention Center Address: 1 Myriad Gdns

Oklahoma City, OK 73102 PR Contact: Shelby Willingham Email: swillingham@okcthunder.com

Office Phone: (405) 618-1336

Raptors 905

NBA Affiliation: Toronto Raptors Arena: Paramount Fine Foods Centre

Address: 5500 Rose Cherry Pl

Mississauga, ON L4Z 4B6, Canada

PR Contact: Stefano Toniutti

Email: stoniutti@torontoraptors.com Office Phone: (416) 815-5400 ext. 3085

Rio Grande Valley Vipers

NBA Affiliation: Houston Rockets

Arena: Bert Ogden Arena Address: 4900 S, I-69C

Edinburg, TX 78539

PR Contact: Amairani Ramirez Email: mediarelations@rgvipers.com

Office Phone: (956) 562-7362

Salt Lake City Stars

NBA Affiliation: Utah Jazz

Arena: Lifetime Activities Center-Bruin Arena

Address: 4600 S. Redwood Rd.

Taylorsville, UT 84123 PR Contact: Matt de Nesnera

Email: matt.denesnera@utahjazz.com

Office Phone: (801) 325-2572





BUILTBYBASKETBALL

Santa Cruz Warriors

NBA Affiliation: Golden State Warriors Arena: Kaiser Permanente Arena

Address: 140 Front St.

Santa Cruz, CA 95060

PR Contact: Massimo Degaudenzi

Email: massimo@santacruzbasketball.com

Office Phone: (831) 713-4396

Sioux Falls Skyforce

NBA Affiliation: Miami Heat Arena: Sanford Pentagon

Address: 2210 W. Pentagon Pl Sioux Falls, SD 57107

PR Contact: Matt Dykstra

Email: mdykstra@skyforceonline.com

Office Phone: (605) 332-0605

South Bay Lakers

NBA Affiliation: Los Angeles Lakers Arena: UCLA Health Training Center

Address: 2275 E. Mariposa Ave. El Segundo, CA 90245

PR Contact: Noah Camarena Email: ncamarena@sb-lakers.com Office Phone: (310) 343-3102

Stockton Kings

NBA Affiliation: Sacramento Kings

Arena: Stockton Arena Address: 248 W. Fremont St.

Stockton, CA 95203

PR Contact: Sabrena Hernandez Email: shernandez@stocktonkings.com

Office Phone: (209) 360-2227

Texas Legends

NBA Affiliation: Dallas Mavericks

Arena: Dr Pepper Arena

Address: 2601 Avenue of the Stars

Frisco, TX 75034 PR Contact: Britney Wynn

Email: bwynn@texlegends.com

Office Phone: (214) 469-0822 ext. 307

Westchester Knicks

NBA Affiliation: New York Knicks Arena: Westchester County Center

Address: 198 Central Ave.

White Plains, NY 10606 PR Contact: Ajah Hawley-Alexander Email: ajah.hawley-alexander@msg.com

Office Phone: (212) 485-7116

Windy City Bulls

NBA Affiliation: Chicago Bulls Arena: Sears Centre Arena

Address: 5333 Prairie Stone Pkwy Hoffman Estates, IL 60192

PR Contact: Joe Kessenich Email: jkessenich@bulls.com Office Phone: (847) 396-9311

Wisconsin Herd

NBA Affiliation: Milwaukee Bucks

Arena: Oshkosh Arena Address: 1212 S. Main St. Oshkosh, WI 54902 PR Contact: Jordan Beasley

Email: jbeasley@wisconsinherd.com

Office Phone: (920) 744-0252



Sam Hoffman Coordinator - Communications NBA G League Email: shoffman@nba.com

Office Phone: (212) 407-8028





Key Dates

August 28: NBA G League Expansion Draft

September 8: NAZ Suns Local Tryout (Prescott Valley)
September 29: NAZ Suns Local Tryout (Phoenix)

October 21: Rosters set for NBA Opening Day (5 p.m. ET)
October 22: Start of the 2019-20 NBA Regular Season
October 26: 2019 NBA G League Draft (1 p.m. ET)
October 28: NBA G League training camps open

November 7: Rosters set for NBA G League Opening Day (5 p.m.

ET)

November 8: NBA G League regular season begins

December 19-22 MGM Resorts NBA G League Winter Showcase (Las

Vegas)

January 5: NBA 10-day contracts may now be signed

January 10: All standard NBA contracts are guaranteed for the

remainder of the season

January 15: Last day to sign NBA Two-Way contracts

January 20: NBA Two-Way contracts are guaranteed for the

remainder of the season

February 6: NBA Trade Deadline (3 p.m. ET)
February 14-16: NBA All-Star 2020 (Chicago)

February 27: NBA G League Trade Deadline (3 p.m. ET)

March 1: NBA Playoff Eligibility Waiver Deadline March 28: NBA G League regular season ends

March 31: Earliest start date for NBA G League Playoffs

April 15: NBA regular season ends

April 17: Rosters set for NBA Playoffs 2020 (3 p.m. ET)

NBA G League Finals latest possible date

April 18: NBA Playoffs 2020 begin

May 19: NBA Draft Lottery 2020 (Chicago)
May 21-24: NBA Draft Combine 2020 (Chicago)

June 25: NBA Draft 2020







On April 12, 2016, the Phoenix Suns purchased the Bakersfield Jam, who the Suns had been singly affiliated with in the NBA D-League. Phoenix relocated the franchise to Prescott Valley, Arizona, creating the Northern Arizona Suns.

Since the beginning of the NAZ Suns, many players and coaches have been called up to the Phoenix Suns. Overall, five NAZ Suns players have been called up to Phoenix; Elijah Millsap (2016-17), Isaiah Canaan (2017-18), Josh Gray (2017-18), Shaquille Harrison (2017-18) and Jawun Evans (2018-19). Four coaches have also been called up to Phoenix at one point; Ty Ellis (2017-18), Bret Burchard (2017-18), Brandon Rosenthal (2017-18) and Cody Toppert (2018-19).


2019-20 marks the 52nd year of existence for the Phoenix Suns. Dozens of the best players to ever play the game of basketball made their mark in the Valley of the Sun, including the late Connie Hawkins, Dick Van Arsdale, Alvan Adams, Paul Westphal, Walter Davis, Tom Chambers, Dan Majerle, Kevin Johnson, Charles Barkley and Steve Nash, all Suns Ring of Honor members.

HOME













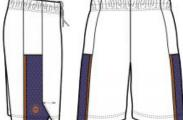













AWAY



PARTIAL LOGO















#000000 #63727A #101160 #E56020 6r25g/34b 99r113g/122b 229n96g/32b 29/17g/96b 98c/100m/43k 75m/100y/5k NORTHERN ARIZONA SUNS Official Colors 30c/100k 15c/65k



NORTHERN ARIZONA SUNS

Official Fonts







PMS Black PMS 431

PM8 275 PM8 159

Suns Orange Suns Black Suns Gray **Buns Purple**

NAZ SUNS PERSONNEL

Staff Directory

Managing PartnerRob	ert Sarver
---------------------	------------

BASKETBALL OPERATIONS PERSONNEL

General Manager	Jeff Feld
Director, Basketball Operations	Denny Glunt
Head Coach	Bret Burchard
Assistant Coach	Jhared Simpson
Assistant Coach	Thomas Jackson
Assistant Coach	Tanner Massey
Video Coordinator	Zach O'Brien
Video Coordinator	Matthew McClaughry
Head Athletic Trainer	Shanice Johnson
Head Strength and Conditioning Coach	Cliff Spiller
Assistant Athletic Trainer	Gabrielle Blaylock

FRONT OFFICE PERSONNEL

Vice President, Business Operations	Ashley Stovall
Media Relations Coordinator	Jake Withee
Account Executive, Arena Sports Group	Steven Frey
Account Executive, Arena Sports Group	Ben Sitzberger
Onerations Assistant	Karra Lahomharde





Robert Sarver Managing Partner

Robert Sarver is the managing partner of Arizona's original sports franchise. In addition, the Arizona native and Valley resident is a successful businessman and a committed philanthropist, husband and father with a lifelong passion for basketball, the Suns, the state of Arizona, and—above all—winning.

THE OWNER

As an 8-year-old boy, Robert Sarver attended his first Phoenix Suns basketball game after receiving tickets as a birthday gift from Donald Diamond, one of the franchise's original owners. Thirty-five years later in 2004, Sarver became the majority owner of one of the NBA's model franchises, assembling a group of investors that purchased the Suns, the WNBA's Phoenix Mercury, and the operating rights to US Airways Center, since renamed Talking Stick Resort Arena. In 2016, the Suns purchased their NBA G League affiliate and relocated the team to Prescott Valley to operate as the Northern Arizona Suns.

In 14 years under Sarver's leadership, the Suns have enjoyed great success on the court. His tenure includes three appearances in the Western Conference Finals and two of the three 60-win seasons in the franchise's 50-year history. Phoenix

earree

Sarver's passion for winning extends beyond the men's game. His commitment to the WNBA in Phoenix has resulted in the Mercury winning three league championships, in 2007, 2009 and 2014, with the team

owns the 12th-best record in the NBA since the start of the 2004-05 season (585-547, .517).

winning a WNBA-record 29 games in the 2014 regular season. Regular contenders for the title, the Mercury have made 10 appearances in the league semifinals in the past 12 seasons. Over the last 14 seasons through 2018, the Mercury's record of 259-217 ranks it fourth in the WNBA in wins.

Guided by his stated mission, the Suns and Mercury organizations are industry leaders in business innovation and community outreach and involvement. Sarver is a member of the NBA's Board of Governors, Advisory Finance Committee, and Audit and Compensation Committee.

In addition to his commitments in basketball, Sarver owns a controlling share of RCD Mallorca, a Spanish soccer club.

THE BUSINESSMAN

Sarver is the Executive Chairman of Western Alliance Bancorporation (NYSE: WAL), one of the country's top-performing banking companies and ranked No. 2 on the Forbes 2018 "Best Banks in America" list. He has been the Executive Chairman of Western Alliance Bank since April 1, 2018, prior to which Sarver served as Chairman and CEO beginning in December 2002. He also served as the President from December 2002 to April 2010.

Alliance Bank of Arizona, a division of Western Alliance Bank, is the largest locally-headquartered bank in Arizona and is ranked No. 4 in deposits in the state. The bank continues to be one of the most active business lenders in Arizona and, in 2017, Sarver was voted Banking CEO of the Year by International Banker magazine, a noted resource for analysis on global banking. Sarver is also the co-founder of Southwest Value Partners, a 27-year-old real estate investment fund.







On January 1, 2018, Sarver began his second one-year term representing the 12th District on the Federal Advisory Council, meeting multiple times a year with the Board of Governors of the Federal Reserve System in Washington, D.C., to discuss economic and banking matters. Members of the FAC customarily serve three one-year terms.

THE PHILANTHROPIST

Sarver's philanthropic efforts focus not simply on worthy causes but also giving back to Arizona and its local communities, both through Phoenix Suns Charities and his and his wife's own personal contributions. In 2016, Sarver was presented with the Greater Phoenix Economic Council Distinguished Service Award for his economic and philanthropic leadership and contributions to the Phoenix area.

Under Sarver's leadership, Phoenix Suns Charities has granted more than \$20 million to Arizona non-profits. Phoenix Suns Charities focuses on enhancing the lives of Arizona children and families in need, specifically in areas of education, healthcare

and sports. Most notably, Sarver has spearheaded a successful program called "SunsCentral," through which the team's 'adoption' of a Phoenix high school has dramatically increased the graduation rate from 68 to 83 percent. To celebrate the Suns' 50th season in 2017-18, Sarver and the Phoenix Suns Charities Board of Directors completed a \$1 million project to renovate 50 basketball courts throughout Arizona.

Among his proudest accomplishments, Sarver helped to build the Sarver Heart Center at the University of Arizona in memory of his late father, who was among the first to undergo heart bypass surgery. The center is composed of more than 150 physicians and scientists and aims to prevent and cure cardio-vascular diseases through the three pillars of research, education and patient care. Pioneering doctors at the center have spearheaded the development of the SynCardia temporary Total Artificial Heart, an award-winning project that became the world's first and only total artificial heart to win FDA approval as a bridge to human heart transplant in patients near death from heart failure.

Doctors and researchers at the center also developed a hands-only CPR method called Continuous Chest Compression CPR that more than doubles a person's chance of surviving cardiac arrest. This method was adopted by the American Heart Association and is now internationally recognized. In addition to a focus on resuscitation science, the center focuses on stroke research, heart disease in women, sudden cardiac death, minority-specific cardiovascular problems, and electrophysiology.

The Sarvers were also instrumental in helping to build the Children's Museum of Phoenix, located in downtown Phoenix. A \$1 million donation from the Penny and Robert Sarver Charitable Foundation aided in the completion of the 70,000-square-foot facility.

Sarver is on the board of directors for the Weil Foundation, established by Dr. Andrew Weil, an internationally recognized leader in integrative medicine.

THE PERSON

Sarver attended Sabino High School in Tucson and is a 1982 graduate of the University of Arizona. He earned a bachelor's degree in business administration and became a certified public accountant in 1983.

Sarver and wife, Penny, have three sons, Max, Jake and Zach. On their first date, Robert invited Penny to watch the NCAA Men's Basketball Tournament at his house. Sarver enjoys watching basketball and soccer at all levels alongside his family.







Ashley Stovall Vice President, Business Operations

Stovall begins her first year as the head of the NAZ Suns business operations department, her fourth year with the team. Stovall, 33, helped launch the team in Prescott Valley in 2016, serving as NAZ Suns Director of Business Operations through the team's first three seasons. Since 2016, she has overseen ticket sales, marketing partnerships, game operations, marketing, community relations and communications.

Stovall is VP of business operations for the Arizona Rattlers of the Indoor Football League as well. She has been with the Rattlers since 2014. Stovall has been in the Prescott Valley area since 2009. Before the Suns, she worked for the Arizona Sun-

dogs of the Central Hockey League for three years, the last of which she was Assistant GM.

She moved to Prescott Valley from the Big Island of Hawaii where she was raised. Stovall also serves on the board of directors for WiSE Arizona – Women in Sports Events. Before her sports career took off, Stovall spent 10 years in the hotel and hospitality industry.



Jeff Feld General Manager

Feld is the fourth General Manager in NAZ Suns history, his first year in the basketball operations lead role. Feld, 31, most recently spent two seasons (2016-18) as the Windy City Bulls Manager of Basketball Operations. Before that, he spent four years in the Cleveland Cavaliers front office and was a Basketball Operations Coordinator when they won the NBA Finals. That same year, he was also the Canton Charge Assistant General Manager when the team reached the NBA G League Eastern Conference Finals in 2015-16.

The Denver native returns to Arizona, where he worked with the University of Arizona men's basketball team for six years, including multiple

seasons under Hall of Fame coach Lute Olson and current coach Sean Miller. Feld was the Wildcats' Video Coordinator from 2006-10, while he earned his degree in journalism. He was U of A's Assistant Director of Basketball Operations for two years following his time as the Video Coordinator.







Denny GluntDirector, Basketball Operations

Glunt joins the NAZ Suns after spending four seasons with the Grand Rapids Drive. He began his tenure with the Drive in 2015 as a video coordinator, before serving as a coaching associate, and then Director of Basketball Operations for the last two seasons.

Glunt has been involved heavily at the collegiate level since 2007, including a season at Marist College as Director of Basketball Operations from 2013-14, and four years spent as Head Manager and Video Manager at Penn State University from 2007-11, while he earned his degree. In 2014-15, the Bellefonte, Pennsylvania, native was a graduate assistant for Jacksonville University as he

worked towards completing his master's degree in organizational leadership.



Bret Burchard Head Coach

Burchard will be the head coach of the NAZ Suns for the second straight season. He's been a part of the team three years of its four-season existence, as he was an assistant coach for the NAZ Suns' inaugural season in 2016-17. He was promoted to associate head coach entering the team's 2017-18 campaign shortly before getting called up to the Phoenix Suns, where he spent the year as a player development assistant.

Burchard, 33, has spent over nine years with the Phoenix Suns, Phoenix Mercury and NAZ Suns. He worked 2013-16 as the Phoenix Suns' video coordinator after spending 2010-13 in the basketball communications department for the

Mercury and Suns. Before joining the organization, Burchard was an assistant coach for two years at Taylor University in Upland, Indiana, where he also went to school and played basketball. A Columbia, Missouri, native, he earned his degree in sports management and public relations in 2008.







Jhared Simpson Assistant Coach

Simpson, 33, has spent the last three years as an assistant coach in the NBA G League, part of the Fort Wayne Mad Ants' staff from 2016-19. Simpson originally joined the Indiana Pacers' organization in 2008, where he started as a video coordinator intern. He elevated as high as assistant video coordinator for the Pacers (2012-16), while also serving as an assistant coach for the Pacers' Summer League teams. A former Wheeling Jesuit basketball player (2004-08), Simpson returned as a graduate assistant while earning his M.B.A. in 2010-12.



Thomas Jackson Assistant Coach

Jackson, 39, was an assistant coach for Maine last season. This will be his third year coaching in the NBA G League. In 2017-18 he helped lead Erie to the Eastern Conference Finals as an assistant coach. Jackson enjoyed a long playing career, including 12 years professionally in Europe. He is one of the best players in Butler University's history (1998-2002), a school Hall of Fame inductee. Jackson holds school records for career assists (540), career steals (207, tied), and single-game assists (15). He is still the only player in school history to record 1,000 points and 500 assists.



Tanner Massey Assistant Coach

Massey, 31, returns to NAZ, the Suns' video coordinator in 2017-18. He was an assistant coach for Capital City last season. This marks his sixth season in the NBA G League, as he spent three years (2014-17) with Erie. In between his BayHawks and previous Suns stint, the Conway, South Carolina, native went overseas to be the top assistant coach for the Hiroshima Dragonflies of the B.League. Massey has also been on the staff for Union College in Kentucky, the University of South Alabama, the University of South Carolina, and Coastal Carolina University.







Zach O'Brien Video Coordinator

O'Brien joins the Suns after spending this past summer with the Phoenix Mercury as the team's video coordinator. He played two years for Oxford Brookes University in England after a four-year stint collegiately at Saint Joseph's College of Maine. The Albany, New York, native scored more than 1,500 points in his collegiate career for the Monks, earning Great Northeast Athletic Conference All-First Team honors as a senior in 2011-12.



Matthew McClaughry Video Coordinator

McClaughry recently graduated from Michigan State University, where he was a student manager for the Spartans from 2015-19. The Clarkston, Michigan, native earned his degree in kinesiology and exercise science.







Shanice Johnson Head Athletic Trainer

Johnson comes to NAZ after three seasons as Long Island's head athletic trainer. This will be her sixth season in the NBA G League, having spent two years (2014-16) as the assistant athletic trainer for Westchester. While working with the Knicks, she was the assistant athletic trainer and head equipment manager for the WNBA's New York Liberty from 2014-16. During her third WNBA season, she assisted the USA Olympics Women's Team, winners of the gold medal. She earned her master's degree at Indiana State after finishing her undergrad at Ohio University.



Cliff Spiller Head Strength and Conditioning Coach

Spiller served the last two years as Delaware's head strength and conditioning coach. The former Philadelphia 76ers strength coach staff assistant played four years at Wagner College in New York. He's a Certified Strength and Conditioning Specialist through the NSCA, Fellow of Applied Functional Science from the Gray Institute and is currently pursuing a master's degree in exercise science from California University of Pennsylvania. He's interned at Monmouth University and Stockton University, as well as worked as a performance coach for Parisi Speed School.



Gabrielle Blaylock Assistant Athletic Trainer

Blaylock spent the past year as an athletic trainer for IMG Academy. She was a graduate assistant at the University of Florida from 2016-18, as she earned her master's degree in applied physiology and kinesiology – athletic training. For her undergrad, Blaylock received her degree in athletic training at Towson University.





BUILTBYBASKETBALL



Media Relations Coordinator Jake Withee



Account Executive, Arena Sports Group Steven Frey



Account Executive, Arena Sports Group Ben Sitzberger



Operations
Assistant
Karra Labombarde



NAZ Suns Play-By-Play Broadcaster Jordan Byrd



NAZ Suns Color Commentator Tom Kuyper



NAZ Suns Videographer Jaz Awaal



Public Address Announcer George Werner



NAZ Suns Photographer Matt Hinshaw



NAZ Suns Bus Driver John Baesemann



Game Operations Extraordinaire Shaun Shephard



NAZ Suns Mascot Buckets the Ball Hog





NAZ SUNS PLAYERS



OPENING NIGHT ROSTER

No.	Player	Pos.	Ht.	Wt.	DOB	College/Country	Туре
7	Keljin Blevins	G	6-6	200	11/24/95	Montana State/USA	Drafted
21	Aaron Epps	F	6-10	225	4/28/96	Louisiana State/USA	Returning
12	Jared Harper	G	5-11	175	9/14/97	Auburn/USA	Two-Way
10	ShawnDre Jones	G	6-0	170	11/18/94	Richmond/USA	Returning
44	David Krämer	G	6-3	185	1/14/97	Slovakia	Affiliate
5	Anthony Lawrence II	F	6-7	210	9/6/96	Miami (FL)/USA	Drafted
0	Jalen Lecque	G	6-4	185	6/13/00	Brewster Academy (NH)/USA	Assigned
8	Daxter Miles Jr.	G	6-3	200	1/5/95	West Virginia/USA	Returning
3	Norense Odiase	С	6-8	250	9/14/95	Texas Tech/USA	Affiliate
11	Tariq Owens	F	6-10	205	6/30/95	Texas Tech/USA	Affiliate
15	Trayvon Palmer	G/F	6-6	200	11/13/94	Chicago State/USA	Returning
55	Stephen Ugochukwu	F	6-7	220	3/22/96	McNeese State/USA	Local Tryout

HEAD COACH: Bret Burchard (Taylor)

ASSISTANT COACHES: Jhared Simpson (Wheeling Jesuit), Thomas Jackson (Butler), Tanner Massey (Coastal Carolina)
VIDEO COORDINATORS: Zach O'Brien (Saint Joseph's College of Maine), Matthew McClaughry (Michigan State)

HEAD ATHLETIC TRAINER: Shanice Johnson (Indiana State)
HEAD STRENGTH AND CONDITIONING COACH: Cliff Spiller (Wagner)
ASSISTANT ATHLETIC TRAINER: Gabrielle Blaylock (Florida)

NUMERICAL ROSTER

0	Jalen Lecque	11	Tariq Owens
3	Norense Odiase	12	Jared Harper
5	Anthony Lawrence II	15	Trayvon Palmer
7	Keljin Blevins	21	Aaron Epps
8	Daxter Miles Jr.	44	David Krämer
10	ShawnDre Jones	55	Stephen Ugochukwu

PRONUNCIATION GUIDE

Keljin Blevins	KELL-jin BLEH-vins
David Krämer	CRAY-mur
Jalen Lecque	luh-Q
Norense Odiase	NOR-ence oh-dee-ah-say
Tariq Owens	Tuh-reek
Stephen Ugochukwu	STEVE-en YLI-go-CHOO-koo





Keljin Blevins



KELL-iin BLEH-vins

Number: 7 Position: G Height: 6-6 Weight: 200 Born: 11/24/95

College/Country: Montana State/USA

Years in G League: R Type: Drafted Twitter: @KBlevs02 Instagram: @kelblev

NBA G League Highs

		,
	Career	College
Points		27
		3/14/19 vs. EWU
Rebounds		15
		11/11/18 vs. PRES
Assists		5*
		12/29/18 at SUU
Blocks		2*
		1/24/19 vs. WSU
Steals		3
		2/14/19 at ISU
FGM		12
		11/11/18 vs. PRES
FGA		21
		3/14/19 vs. EWU
3-PT FGM		6
		3/14/19 vs. EWU
3-PT FGA		15
		3/14/19 vs. EWU
FTM		12
		1/30/16 vs. UTSA
FTA		15
		1/30/16 vs. UTSA
MIN		38
		2/2/15 vs. FIU
*= Twice #=	3 times ^=	4 times \$=5+ times

Career

Blevins played for the Portland Trail Blazers in their 2019 preseason, getting playing time in four of their five games. He posted 17 points (4.3 PPG) on 7-of-10 shooting and three rebounds in 28 total minutes. He also played 2019 NBA Summer League for the Blazers, getting three games of action, totaling five points and three rebounds in 28 minutes. The Northern Arizona Suns selected Blevins with their second first round pick in the 2019 NBA G League Draft, the 15th overall pick. He is one of nine first round draft picks selected by the NAZ Suns in their four-year history; Michael Bryson (2016), Eric Stuteville (2017), Rahlir Hollis-Jefferson (2017), Jay Wright (2017), Aaron Epps (2018), Roddy Peters (2018), Anthony Lawrence II (2019), Jahmal McMurray (2019).

College

Blevins played his last two collegiate years at Montana State, averaging 11.8 points and 5.9 rebounds his senior year in 31 games (all starts). His 11.8 PPG average was the third best mark on the team in 2018-19, while his 5.9 RPG mark led the team. He had 15 10+ point games that season, including three double-doubles. He secured a career-best 15 rebounds, to go with 26 points, against the Presentation Saints on Nov. 11. In his final collegiate game, Blevins scored a career-high 27 points on 10-of-21 shooting (6-15 3PT), to go with six rebounds and four assists against Eastern Washington. In his junior year, Blevins averaged 9.7 points and 5.7 rebounds, as he started all 31 games. His 5.7 RPG average led the team that season. Blevins sat out 2016-17 as he transferred to Montana State from Southern Mississippi. He played his first two collegiate years at Southern Mississippi. As a sophomore in 2015-16, he averaged 5.8 points and 3.4 rebounds in 29 games (24 starts). As a freshman, he saw run in 25 games, making 13 starts. Altogether, Blevins played in 116 games in college.

Personal

A Hot Springs, Arkansas, native, Blevins went to Bishop O'Connell High School in Arlington, Virginia. As a senior, he earned 2014 Washington Catholic Athletic Conference All-Metro Elite Honorable Mention honors. That year he had five 20+ point games and 10 10+ rebounds performances. In 2012-13, he was named All-State, All-County and All-Conference, after being named All-County and All-Conference in 2011-12. His parents are Mary Burgess and the late James Blevins. He has one brother and one sister. Damian Lillard, an All-Star point guard for the Portland Trail Blazers, is his cousin.

NBA G League Regular Season Statistics

G GS MIN FGM-FGA PCT 3FGM-3FGA PCT FTM-FTA PCT





Aaron Epps

2018-19

Epps played his rookie year for the NAZ Suns. He had 11 double-doubles, the most on the team and the second most in a single-season in team history (behind Elijah Millsap's 13 in 2016-17). Epps had the third most rebounds (327) in one season in team history, trailing Millsap (399, 2016-17) and Derek Cooke Jr. (378, 2016-17). He scored six 20+ point games. On Nov. 13 vs. SCW, he had 24 points (9-11 FG, 6-7 3PT), 13 rebounds, three blocks and two steals. He was the only player in 2018-19 to have 20+ points, 80 FG%, 80 3PT%, 10+ rebounds and 3+ blocks in a game. He shot 50.2 FG%, second best on the team (min. 30 FGA). He was the only player in the league to shoot 50+ FG% and 86+ FT% (min. 15 GP). Epps' 28 points (12-15 FG. 2-2 3PT) on Feb. 12 were the most by a Suns player off the bench in 2018-19. He added 15 rebounds to record the fourth 25+ point, 15+ rebound game in team history (Alec Peters, Millsap, Johnny O'Bryant). On Dec. 11, Epps didn't score a point but had 12 rebounds, the first player with 0 points and 12+ rebounds in a game since E.J. Singler in 2015-16 for Idaho. Epps ended with a career-best threegame stretch, averaging 20.0 points on 25-of-37 (.676) shooting and 7.3 rebounds.

Career

Epps played his first professional season with the Northern Arizona Suns after they selected him with their first pick in the 2018 NBA G League Draft, the sixth overall pick in the first round. In the 2019 offseason, Epps was named to the NBA G League Elite Team that competed at the 2019 NBA G League International Challenge in Montevideo, Uruguay. He was also a participant in the 2019 NBA G League Elite Camp in Chicago.

College

Epps played four years at Louisiana State from 2014-18. His senior year, Epps averaged 9.5 points (52.3 FG%) and 5.5 rebounds in 32 games (28 starts). The big-man showcased his outside shooting ability his senior and junior years, making 35of-103 (.340) from beyond the arc as a senior and 14-of-32 (.438) as a junior. His 43.8 percent clip led the team in 2016-17 (min. 30 attempts). In his senior year, he averaged a career-best 23.9 minutes per game, while his scoring and rebounding marks were also career-highs. He had three double-doubles in 2017-18, six in his career. His best game came against Houston on Dec. 13, 2017, in which he tallied 26 points (8-12 FG, 8-9 FT) and 16 rebounds in 29 minutes. Over his LSU career, Epps averaged 5.9 points (50.8 FG%) and 3.7 rebounds (105 games). He majored in interdisciplinary studies with minors in business, health studies and leadership development. Epps received 24 scholarship offers, choosing LSU over Memphis, Oklahoma State, Mississippi State, and Louisiana Tech. The three-star recruit was the first commitment of the 2014 LSU class.

Personal

Born in Louisville, Kentucky, Epps was raised in Ball, Louisiana, where he went to high school (Tioga). As a senior, he averaged 22.3 points, 11.2 rebounds and 6.7 blocks after averaging a double-double (18 points, 12 rebounds) as a junior. He was a two-time All-Cenla boys basketball recipient and the 2014 All-Cenla MVP. He also participated in track, a district and regional champion in the high jump in 2012 and 2013, state runner-up in 2013. His parents are Toma Epps and Evander Epps Sr. His siblings are Evander Epps Jr., Jamar Green and Aniyah Haymore.



Number: 21 Position: F Height: 6-10 Weight: 225 Born: 4/28/96

College/Country: Louisiana State/USA

Years in G League: 1 Type: Returning Twitter: @AaronEpps21 Instagram: @aaronepps

NBA G League Highs Career 18-19 29 29

Points 3/10/19 vs. TEX 3/10/19 vs. TEX Rebounds 15* 15* 2/12/19 vs. RGV 2/12/19 vs. RGV Assists 4 Δ 3/19/19 vs. IWA 3/19/19 vs. IWA **Blocks** 6 6 2/23/19 at STO 2/23/19 at STO 3 Steals 3 3/10/19 vs. TEX 3/10/19 vs. TEX **FGM** 12* 12* 3/10/19 vs. TEX 3/10/19 vs. TEX FGA 19 19 3/10/19 vs. TEX 3/10/19 vs. TEX 3-PT FGM 6 6 11/13/18 vs. SCW 11/13/18 vs. SCW 10 10 3-PT FGA 3/10/19 vs. TEX 3/10/19 vs. TEX FTM 3 3 2/2/19 vs. DEL 2/2/19 vs. DEL

Δ

2/2/19 vs. DEL

39

3/23/19 vs. SBL

3/23/19 vs. SBL NBA G League Regular Season Statistics

Δ

2/2/19 vs. DFI

YEAR GS MIN FGM-FGA PCT 3FGM-3FGA PCT PPG FTM-FTA STL RPG 0.8 10.3 49 25 1168 203-404 .502 71-195 **TOTALS** .364 26-29



FTA

MIN



Jared Harper

SURS

JAIR-id HARP-err

Number: 12 Position: G Height: 5-11 Weight: 175 Born: 9/14/97

College/Country: Auburn/USA

Years in G League: R Type: Two-Way Twitter: @Therealvinoo Instagram: @therealvinoo

NBA G League Highs

	Career	College
Points		31
		12/15/18 at UAB
Rebounds		6\$
		3/15/19 vs. USC
Assists		14
		2/3/18 vs. VU
Blocks		2
		3/31/19 vs. UK
Steals		4^
		3/16/19 vs. UF
FGM		9
		11/19/18 vs. XU
FGA		19*
		12/15/18 at UAB
3-PT FGM		6*
		11/20/18 vs. DUKE
3-PT FGA		10#
		2/27/19 at UG
FTM		15
		12/15/18 at UAB
FTA		17
		1/7/17 vs. Ole Miss
MIN		43
		11/19/18 vs. XU

*= Twice #= 3 times ^= 4 times \$=5+ times

Career

Harper is a Two-Way player with the Phoenix Suns. He appeared in the Phoenix Suns season opener against the Sacramento Kings on Oct. 23, seeing two minutes of action in their 124-95 win. He played in three Suns preseason games, notching seven points in 13 combined minutes. He also played in the 2019 NBA Summer League with the Suns, averaging 10.5 points, a team-high 2.5 assists, 2.5 rebounds and 1.0 steals in 21.6 minutes in four games (one start). He scored 19 points in his start vs. New York on July 7 to lead the Suns to an overtime win.

College

Harper played three seasons at Auburn, running the point for the Tigers' first ever Final Four team in 2019, the SEC Tournament champions in 2019 and SEC regular season champions in 2017-18. He appeared in 106 career games at Auburn, starting 104 of them, averaging 13.5 points, 4.8 assists, 2.3 rebounds and 1.2 steals. He was a two-time All-SEC Second Team selection from 2017-19. He ranks fifth in Auburn history with 511 assists and sixth with 213 three-pointers. Harper was one of five players in SEC history with 1,400 points, 500 assists and 200 three-pointers and the only player in school history to reach those marks. In Auburn history, Harper is one of only three players to amass 1,000 points and 500 assists. In his third and final season in 2018-19, he averaged 15.3 points, 2.5 rebounds, 5.8 assists and 1.1 steals, starting in all 40 games. He was named 2019 Midwest Regional Most Outstanding Player after averaging 17.5 points and 6.5 assists during the Tigers run to the Final Four. Harper scored 26 points in the Midwest Regional Final win over Kentucky to send Auburn to its first Final Four. He had 11 points in Auburn's loss to Virginia at the Final Four in Minneapolis. He earned a spot on the SEC All-Tournament Team after averaging 15.3 points, 4.8 assists, 2.5 rebounds and 1.8 steals per game en route to the Tigers' SEC Championship run. In 2018-19, he scored in double figures in 30 games, including 11 with 20+ points. In the final five minutes of games, he was an 87.7 percent free throw shooter. As a sophomore in 2017-18, he helped Auburn return to the NCAA Tournament for the first time in 15 years by averaging 13.2 points, 5.4 assists, 2.4 rebounds and 1.2 steals. He started in all 34 games that year and was fifth in the SEC in shooting 82 percent from the charity stripe. He averaged 11.4 points, 3.0 assists and 1.2 steals as a freshman in 2016-17, starting 30 of his 32 games played.

Personal

Harper was a two-time first-team All-State selection at Pebblebrook High School in Mableton, Georgia. He averaged 27.0 points, 10.1 assists, 5.7 rebounds and 3.7 steals in leading Pebblebrook to a 23-10 record as a senior in 2015-16. He led Pebblebrook to the Class 6A State Championship Game in back-to-back seasons. As a junior, Harper made the go-ahead free throw with 7.8 seconds left of an eventual loss in the state championship. He averaged 21.0 points and 7.0 assists to lead the Falcons to a 27-6 record his junior season. He was a high school teammate of Cleveland Cavaliers guard Collin Sexton for one season at Pebblebrook. He was selected to the American Family Insurance High School Slam Dunk and 3-Point Championships in Pearland, Texas. Harper was born in Atlanta to Patrick and Erica Harper. He has a younger brother, Jalen. His father, Patrick, played basketball at Elizabeth City State University in North Carolina. He was named to the SEC Community Service Team in 2017-18. He graduated high school as an honor student with a 3.7 GPA.

NBA G League Regular Season Statistics

YEAR TEAM G GS MIN FGM-FGA PCT 3FGM-3FGA PCT FTM-FTA PCT OR DR REB AST STL BLK PTS RPG APG PPG





SUNS

SHAWN-Dray Jones

Number: 10 Position: G Height: 6-0 Weight: 170 Born: 11/18/94

College/Country: Richmond/USA

Years in G League: 1 Type: Returning Twitter: @Dre_Ctmd5 Instagram: @dre_ctmd5

NBA G League Highs Career 18-19 Points 13* 13*

	Career	18-19
Points	13*	13*
	3/23/19 vs. SBL	3/23/19 vs. SBL
Rebounds	3*	3*
	3/23/19 vs. SBL	3/23/19 vs. SBL
Assists	14	14
	3/23/19 vs. SBL	3/23/19 vs. SBL
Blocks	1	1
	3/23/19 vs. SBL	3/23/19 vs. SBL
Steals	2*	2*
	3/23/19 vs. SBL	3/23/19 vs. SBL
FGM	6*	6*
	3/19/19 vs. IWA	3/19/19 vs. IWA
FGA	14	14
	3/23/19 vs. SBL	3/23/19 vs. SBL
3-PT FGM	2^	2^
	3/15/19 vs. GBO	3/15/19 vs. GBC
3-PT FGA	6	6
	1/26/19 at OKL	1/26/19 at OKL
FTM	5	5
	2/8/19 at MHU	2/8/19 at MHU
FTA	6	6
	2/8/19 at MHU	2/8/19 at MHU
MIN	42	42

ShawnDre Jones

2018-19

Jones played his first year in the NBA G League with the NAZ Suns and Canton Charge. He was drafted by the Charge and was acquired by the NAZ Suns on Jan. 23 via the available player pool. Jones ended the season with a career-best game, achieving his first double-double, 13 points and 14 assists. His 14 assists fell just one dime short of the team's record for assists in a game. Jones finished the year with NAZ at 10.8 assists per 40 minutes, a mark that led the team (next closest was Elie Okobo at 8.3 assists per 40 minutes). Counting his three games with Canton earlier in the year, he had 10.0 assists per 40 minutes, the sixth highest mark in the league among players who logged 5+ games. He recorded five double-digit scoring outings in his last six games after not earning one in his first 12 games. Over his last six games, he averaged 10.3 points and 6.3 assists, posting a positive plus-minus mark in each. He ended his year with his best month (9.6 PPG and 5.6 APG), finishing with a career-long stretch of scoring in double figures (three games, March 15-23). Jones made his Suns debut on Jan. 25. He played his first three games in the NBA G League for Canton (3.7 PPG and 1.0 APG in 10.1 MPG).

Career

Jones was drafted by the Canton Charge in the 2018 NBA G League Draft with the seventh pick in the second round (34th overall). After three games with Canton, he was waived, and the Suns added him from the available player pool on Jan. 23. In his rookie year in the NBA G League, Jones averaged 6.6 points and 3.9 assists 18 games. In 2017-18, Jones played for Trikala Aries B.C. in Greece. He played 16 games, averaging 12.0 points (84.0 FT%) and 3.4 assists in 26.6 minutes per game.

College

Jones played four years at Richmond (2013-17). He played in 132 career games, averaging 12.2 points (43.6 FG%, 38.6 3FG%, 81.0 FT%) and 2.8 assists. He made the fifth most three-pointers in school history (227), had the eighth most assists (364), and scored the 10th most points (1,608). He was the only player in school history with 350+ assists and 225+ three-pointers. He had the fifth best free throw shooting percentage in school history and the seventh best three-point percentage. His best year came in 2016-17, his senior year, where he was named to the Atlantic 10 Third Team after averaging 16.3 points (46.3 FG%, 39.2 3FG%, 81.9 FT%) and 3.9 assists. That season he tallied a team-high 32 10+ point games, including 10 20+ point games and three 30+ point games. He scored 31 points in the season opener, earning the conference's first player of the week honor that season. In 2014-15, Jones was the Atlantic 10 Sixth Man of the Year after averaging 10.3 points off the bench. He also led the team that season with 90 assists and 64 three-point makes.

Personal

Jones is a Richmond, Virginia, native. His family moved to Richmond, Texas, where he went to Fort Bend Bush High School. He averaged 17.0 points and 5.0 assists as a senior, shooting 42 3PT%. He was named District MVP and Vype Magazine Houston Player of the Year as a senior. Jones was also named TABC All-State, All-District and MVP of the Houston All-Star Game. As a junior, he averaged 12.5 points, 7.0 assists, 4.3 rebounds and 3.1 steals per game. His father is Shawn Jones, his mother is Karen Scott. Shawn Jones played basketball collegiately at Virginia State. He has two brothers. Christian Wilson. Shawn Gee and a sister. Layeon Jones.

NBA G League Regular Season Statistics

3/23/19 vs. SBL 3/23/19 vs. SBL

YEAR TEAM G GS MIN FGM-FGA PCT 3FGM-3FGA PCT FTM-FTA PCT OR DR REB AST STL BLK PTS RPG APG PPG 18-19 CTN/NAZ 18 2 283 42-110 .382 13-45 .289 21-24 .875 6 15 21 71 8 1 118 1.2 3.9 6.6





David Krämer



DAY-vid CRAY-mur

Number: 44 Position: G Height: 6-3 Weight: 185 Born: 1/14/97

College/Country: Slovakia Years in G League: R Type: Affiliate Twitter: @K7davidK

Twitter: @K7davidK Instagram: @davisk7

NBA G League Highs					
	Care	er	18-19		
Points					
Rebound	s				
Assists					
Blocks					
Steals					
FGM					
FGA					
3-PT FGM	1				
3-PT FGA					
FTM					
FTA					
MIN					
*= Twice	#= 3 times	^= 4 times	\$=5+ times		

U.S. Career

Krämer signed with the Phoenix Suns before the 2019-20 season. He debuted with the Suns at the 2019 NBA Summer League in Las Vegas. There he played in three games, averaging 8.0 points and 2.3 rebounds, shooting 8-of-16 from the field and 3-of-8 from three-point range. He took part in Phoenix Suns training camp in 2019-20 but did not appear in a preseason game due to injury. He was waived on Oct. 15 and joined the NAZ Suns as an affiliate player

Overseas Career

Krämer played four seasons (2015-2019) for Ratiopharm Ulm of the Basketball Bundesliga in Germany. He appeared in 89 career BBL games playing for Ratiopharm Ulm. In 2018-19, he averaged 5.4 points (42.7 FG%, 32.6 3FG%, 73.6 FT%) and 1.4 rebounds in 12.9 minutes in 35 games. Krämer appeared in a combined 54 Bundesliga games for Ratiopharm Ulm from 2015-2018, but primarily played for Ratiophram's development team, OrangeAcademy. In 2017-18, he averaged 16.9 points and 4.7 rebounds while shooting 43.3 percent from the field in 27 games for OrangeAcademy. He averaged 15.4 points in 30 games for OrangeAcademy in 2016-17 and 14.0 points in 26 games for OrangeAcademy in 2015-16. Krämer started playing for OrangeAcademy in the 2014-15 season, averaging 8.9 points in 24 games. At 17 years old in 2013, he began his professional career with the Oberwart Gunners of the Austrian Basketball Bundesliga, appearing in 13 games. Krämer got to join Germany's National Team. He played a World Cup Qualifier with Germany's senior team in 2017 and represented Germany at the 2017 FIBA U20 European Championship. Krämer averaged 12.3 points, 4.3 rebounds and 1.3 assists at the competition, shooting 42.3 3FG% (11-26). He was Germany's second-leading scorer behind Washington Wizards center Moritz Wagner. He scored 19 points in a win over Turkey in the Round of 16. He also represented Germany at the 2015 U18 European Championship. Krämer represented Austria at the 2013 U16 European Championship - Division B, averaging a team-high 13.9 points and 6.2 rebounds.

Personal

Krämer was born in Myjava, Slovakia. He holds German and Austrian citizenship.

NBA G League Regular Season Statistics

YEAR TEAM G GS MIN FGM-FGA PCT 3FGM-3FGA PCT FTM-FTA PCT OR DR REB AST STL BLK PTS RPG APG PPG



Anthony Lawrence II



Number: 5 Position: F Height: 6-7 Weight: 210 Born: 9/6/96

College/Country: Miami (FL)/USA

Years in G League: R Type: Drafted Twitter: @ANTHONY03

Instagram: @iam.tres

NBA G League Highs					
	Care	er	College		
Points			27		
		3/5	5/19 vs. PITT		
Rebound	ds		13		
		2	/3/18 at VT		
Assists			9		
		2/:	23/19 vs. GT		
Blocks			3\$		
		11	/9/18 vs. LU		
Steals			5		
		1/1	5/18 vs. DUKE		
FGM			10		
		3/5	5/19 vs. PITT		
FGA			16*		
		3/5	5/19 vs. PITT		
3-PT FGI	vI		4\$		
		12/	19/18 vs. HBU		
3-PT FGA	۸		8\$		
		2/	9/19 at UNC		
FTM			6*		
		3/12	2/19 vs. WAKE		
FTA			8		
		3/12	2/19 vs. WAKE		
MIN			40		
		2/	20/17 at UV		
*= Twice	#= 3 times	^= 4 times	\$=5+ times		

Career

The Northern Arizona Suns drafted Anthony Lawrence II with the first overall pick in the 2019 NBA G League Draft. Lawrence was their second first overall selection in team history (Eric Stuteville, 2017). He's also one of nine first round draft picks selected by the NAZ Suns in their four-year history; Michael Bryson (2016), Stuteville, Rahlir Hollis-Jefferson (2017), Jay Wright (2017), Aaron Epps (2018), Roddy Peters (2018), Keljin Blevins (2019), Jahmal McMurray (2019). He played in the 2019 NBA Summer League with the Cleveland Cavaliers, where he logged eight games in Salt Lake City and Las Vegas. He averaged 5.2 points and 1.8 rebounds across those eight games. On Oct. 19, Lawrence signed with the Utah Jazz, but he was waived the same day.

College

Lawrence played four years collegiately at the University of Miami, Florida. As a senior, Lawrence averaged 12.6 points on 45.3 percent shooting, 6.7 rebounds and 3.1 assists in 32 games (all starts). He ranked 14th in the ACC in minutes played (33.2 per game) and 17th in rebounding. He finished the season with five double-doubles in his last seven games, including a 20-point, 10-rebound, 3-steal game over Wake Forest in an ACC Tournament win. In his entire senior year, he scored 20+ points twice and 10+ points 22 times. On Senior Night against Pittsburgh (March 5), he scored a career-high 27 points and pulled down 11 rebounds. He just missed out on a triple-double with 16 points, 10 rebounds and a career-high nine assists against Georgia Tech on Feb. 23. For his collegiate career, he logged 130 games played (81 starts), averaging 8.0 points on 45.6 percent shooting (37.8 percent from distance), 4.7 rebounds, 2.0 assists and 1.1 steals. His scoring average, rebounding average and assist average increased in every year. He finished his career ranked 34th in career scoring at Miami with 1,043 points. His 130 career games tied for the fifth most in program history. He finished ninth in career steals (141) and 10th in career minutes (3,300). He finished a career 37.8 percent three-point shooter (142-of-376), making 42.9 percent as a freshman and 43.2 percent as a junior. With Lawrence, Miami made it to the NCAA Tournament three times, going as far as the Sweet 16 his freshman year in 2015-16, where they lost to second-seeded Villanova 92-69. He chose Miami over other offers from USC, Clemson and Texas, among others.

Personal

Lawrence led Lakewood Senior High School to the Class 5A state championship game as a junior. He scored 18 points in that championship game and totaled 25 rebounds in two state tournament games. His junior year, he averaged 20 points and 13 rebounds. In his sophomore year, Lawrence averaged 21 points, eight rebounds and four steals. ESPN ranked him as a three-star recruit. At Lakewood Senior, he was also on the track team, where he participated in the high jump. Lawrence was born in St. Petersburg, Florida, to Zelia and Anthony Sr. He has one sister, Taylor. His father was a two-year letterman at Miami from 1991-93, and after college, played overseas in Portugal, Mexico and the Dominican Republic.

NBA G League Regular Season Statistics

G GS MIN FGM-FGA PCT 3FGM-3FGA PCT FTM-FTA PCT



Jalen Lecque



JAY-lin luh-Q

Number: 0 Position: G Height: 6-4 Weight: 185 Born: 6/13/00

College/Country: Brewster Academy (NH)/USA

Years in G League: R
Type: Assigned
Twitter: @jalenlecque10
Instagram: @jalenlecque

NBA G League Highs
Career 18-19

	Career	18-19
Points		
Rebounds		
Assists		
Blocks		
Steals		
FGM		
FGA		
3-PT FGM		
3-PT FGA		
FTM FTA		
MIN		
IVIIIN		

*= Twice #= 3 times ^= 4 times \$=5+ times

Career

Lecque made his pro debut at the 2019 NBA Summer League in Las Vegas, appearing in four games for the Phoenix Suns. He averaged 8.8 points, 2.5 rebounds, 2.0 assists and 1.3 steals in 18.5 minutes. Lecque scored 14 points in a win vs. San Antonio on July 10. He signed with the Suns on July 6, 2019. He played in three preseason games with the Phoenix Suns, totaling 11 points and one rebound in 15 total minutes. Lecque turned heads at the 2019 NBA Draft Combine with a max vertical leap of 43 inches, the highest at the event in either of the last two years, and a 6-9 wingspan.

High School

Lecque was a national top-50 recruit by ESPN and Rivals who had committed to North Carolina State before ultimately declaring for the NBA Draft. He had reclassified to become part of the 2019 recruiting class and spent the 2018-19 season at powerhouse prep school Brewster Academy in Wolfeboro, New Hampshire. He was named MVP of the 2018-19 National Prep Championship Tournament, helping Brewster win their sixth National Prep Championship. For the 2018-19 season, he averaged 12.7 points, 4.6 assists, 4.1 rebounds and 1.6 steals to help his team finish with a 34-7 record. Lecque was invited to play in the Jordan Brand Classic but skipped the event to focus on draft preparation. He was selected to USA Today's All-New Hampshire Second Team as well as the NEPSAC Class AAA First Team. In 2017-18, he attended Christ School in Arden, North Carolina, where he averaged 20.1 points, 9.1 rebounds and 9.3 assists. Lecque was named All-Western North Carolina Player of the Year and received NCISAA All-State honors. Prior to transferring to Christ School, he played at Monsignor Scanlan High School in The Bronx and averaged 11 points per game in 2016-17.

Personal

Lecque was born in New York, New York. His parents are Derrick and Michelle Lecque. He has two older sisters, Shakira Smith and Ebony Smith, an older brother, Stephon Lecque, and a younger brother, Dasean Lecque. Early in his life his father ran a barbershop in Harlem while his mom worked at Harlem Hospital. The family moved to Teaneck, New Jersey when Jalen was a toddler. He attended the same prep school (Brewster) as NBA players Donovan Mitchell, Will Barton and others. Brewster's coach, Jason Smith, says Lecque is the most athletic of them all.

NBA G League Regular Season Statistics

YEAR TEAM G GS MIN FGM-FGA PCT 3FGM-3FGA PCT FTM-FTA PCT OR DR REB AST STL BLK PTS RPG APG PPG





DAX-ter MY-ulls IUNIOR

Number: 8 Position: G Height: 6-3 Weight: 200 Born: 1/5/95

College/Country: West Virginia/USA

Years in G League: 1 Type: Returning Twitter: N/A

Instagram: @dax gocrazy

NRA	l G League	Highs
	Career	18-19
Points	23	23
	12/6/18 at AUS	12/6/18 at AUS
Rebounds	9	9
	3/15/19 vs. GBO	3/15/19 vs. GB
Assists	9	9
	1/26/19 at OKL	1/26/19 at OKI
Blocks	1\$	1\$
	1/22/19 vs. SLC	1/22/19 vs. SLO
Steals	4	4
	2/12/19 vs. RGV	2/12/19 vs. RG
FGM	9*	9*
	12/16/18 vs. MHU	12/16/18 vs. MH
FGA	22	22
	12/6/18 at AUS	12/6/18 at AUS
3-PT FGM	4#	4#
	12/4/18 vs. AUS	12/4/18 vs. AU
3-PT FGA	12	12
	11/23/18 at STO	11/23/18 at ST0
FTM	5*	5*
	1/26/19 at OKL	1/26/19 at OKI
FTA	8	8

Daxter Miles Jr.

2018-19

Miles played his rookie year for the NAZ Suns. Miles led the team in total steals (61). He finished third on the team in total points (505), assists (121) and minutes (1,263), missing just one game because of illness (Jan. 6). He earned 1+ steal in 37 games. He had 20+ points five times and 10+ points 24 times. His best threegame stretch was Dec. 1-6, where he had a career-long three-game streak scoring 20+ points. Over the span, he averaged 21.3 points, 3.7 rebounds, 3.3 assists, 1.7 steals. He was one of two Suns with 500+ points, 100+ rebounds and 100+ assists (George King). He's one of five Suns players to do it in a single-season all-time (Josh Gray twice, Askia Booker, Elijah Millsap). Miles was one of 13 players in the league with 500+ points, 100+ rebounds, 100+ assists and 60+ steals (the only Suns player with those numbers in 2018-19, one of three Suns players all-time).

Career

Miles was selected 11th overall in the 2018 NBA G League Draft by the Iowa Wolves. On the same day, Oct. 20, the NAZ Suns traded for him. Miles played for the Sacramento Kings 2018 Summer League team. He averaged 4.3 points (44.4 3PT%), 1.7 rebounds and 1.3 assists in 14.2 minutes in three contests (one start).

College

Miles played four years at West Virginia. He averaged 12.9 points (44.7 FG%), 3.1 assists, 2.8 rebounds and 1.3 steals in 36 games (33 starts) his senior season. Miles and the Mountaineers went to the Big 12 Conference Finals in 2018, where he had 25 points in a loss to Kansas. He had 22 points against Texas Tech in the semifinals, named to the Big 12 All-Tournament team for his efforts. In the NCAA Tournament, he had 16 points against eventual champion and first-seed Villanova. In 2016-17, his junior year, Miles averaged 8.8 points and 2.5 rebounds. He had a career-high 10 rebounds against Gonzaga in the NCAA Tournament. Altogether for the Mountaineers, Miles played 136 games, starting 124 of those, including all 35 games as a true freshman in 2014-15. He averaged 9.6 points, 2.4 rebounds, 1.8 assists and 1.3 steals in his collegiate career. He tallied 13 20+ point games and is one of 52 players in West Virginia history to score at least 1,000 points in his collegiate career. He made the 10th most three-pointers in Mountaineers' history (181), he had the seventh most three-point attempts (540), he had the ninth most steals (177), the eighth most games played (136), and the second most games started (124). He helped the Mountaineers get as far as the Sweet Sixteen twice, losing to Gonzaga in 2016-17 and Kentucky in 2014-15. He was on the All-Academic First Team in 2016 and the All-Academic Second Team in 2017, along with the All-Academic All-Rookie Team in 2015. He earned his degree in sports management.

Personal

Miles attended Notre Dame Prep in Fitchburg, Massachusetts his senior year (22 PPG, 6 RPG, 6 APG). Before that, he attended Dunbar High in Baltimore, his hometown. He hit the game-winning shot at the buzzer to beat Edmondson in the Baltimore City Division I championship game. He helped No. 1 Dunbar finish 26-2 and win the Class 1A state championship as he averaged 15 PPG, 6 RPG, 3.4 APG. He had a double-double with 15 points, 11 rebounds in the Poets' 54-52 win over No. 9 New Town in the state title game. He was named to the Baltimore Sun 2012-13 All-Metro First team that season. His parents are Daxter Miles Sr. and Renee Reid.

12/6/18 at AUS NBA G League Regular Season Statistics

1/26/19 at OKI 1/26/19 at OKI

12/6/18 at AUS

				- 0																	
YEAR	TEAM	G	GS	MIN	FGM-FGA	PCT	3FGM-3FGA	PCT	FTM-FTA	PCT	OR	DR	REB	AST	STL	BLK	PTS	RPG	APG	PPG	
18-19	NAZ	49	13	1263	190-463	.410	68-237	.287	57-85	.671	41	84	125	121	61	5	505	2.6	2.5	10.3	
TOTALS		49	13	1263	190-463	.410	68-237	.287	57-85	.671	41	84	125	121	61	5	505	2.6	2.5	10.3	



MIN



Norense Odiase



NOR-ence oh-dee-ah-sav

Number: 3 Position: C Height: 6-8 Weight: 250 Born: 9/14/95

College/Country: Texas Tech/USA

Years in G League: R Type: Affiliate Twitter: @kingno_ Instagram: @kingno

NRA G League Highs

INDA G League Highs										
	Care	er (College							
Points			16#							
		12/	2/15 vs. SHS							
Rebound	ds		13*							
		2/2	3/19 vs. KU							
Assists			4*							
		12/	29/17 vs. BU							
Blocks			3#							
		3/4	1/19 vs. TEX							
Steals			2^							
		4/6	/19 vs. MSU							
FGM			8							
		11/2	8/15 vs. HAW							
FGA			13							
		11/2	8/15 vs. HAW							
3-PT FGN	M									
3-PT FGA	4		1							
		11/1	3/15 vs. HPU							
FTM			6#							
		11/	9/18 vs. VAL							
FTA			10							
		12/	2/15 vs. SHS							
MIN			28							
*- Turing	4-2 times		1/18 vs. TEX							
= Iwice	#= 3 times	~= 4 times	5=5+ times							

Career

Odiase signed with the Phoenix Suns before the 2019-20 season. He played in the last two Suns preseason games, totaling four points, including a made three-pointer, in eight minutes. He was waived on Oct. 15 and joined the NAZ Suns as an affiliate player.

College

Odiase played five seasons at Texas Tech, seeing the Red Raiders evolve from a sub-.500 team to the national runner-up. Odiase is the winningest player in Texas Tech history by being a member of teams with 108 career victories. He held career averages of 5.4 points (52.7 FG%) and 4.6 rebounds in 128 games (113 starts). As a senior in 2018-19, he started 37 games and averaged 4.2 points on 58.9 FG% and 5.4 rebounds to help Texas Tech reach their first Final Four. In the second round of the 2019 NCAA tournament against Buffalo, Odiase posted a double-double with 14 points and 15 rebounds. He had five points and six rebounds in the national title game against Virginia following his nine-rebound performance against Michigan State in the Red Raiders Final Four win. In the six NCAA Tournament games, he averaged 4.8 points and 6.3 rebounds. Odiase had six games in his senior season with double-digit rebound performances. He finished the season with a career-best 35 blocked shots. He averaged 3.8 points and 4.5 rebounds in 37 games (29 starts) as a junior, helping Texas Tech reach the Elite Eight. That year he shot 52.0 percent, and he was third on the team with the 4.5 RPG average. Odiase only played three games in 2016-17 and earned a medical redshirt due to a foot injury. He averaged a career-high 8.5 points as a sophomore in 2015-16, to go along with 4.2 rebounds and 0.7 blocks per game, shooting 51.4 percent. He played in 31 games (30 starts) as a freshman in 2014-15, averaging 7.0 points and 4.7 rebounds. He earned a Big 12 Rookie of the Week honor in November 2014. He chose Texas Tech over TCU, Georgia, Old Dominion, Georgia Tech and Tulane. At Texas Tech, he majored in media strategies, and was named to the All-Big 12 Academic First Team twice.

Personal

Odiase averaged 17 points and 11 rebounds as a prep student at Elev8 Sports Institute in Delray Beach, Florida. He led the team to a 25-7 record his senior year. He played at North Crowley High School in Fort Worth his first three prep years. He averaged 7.8 points and 7.4 rebounds as a junior to help North Crowley to a 29-8 record in 2012-13. His team advanced to the Region I semifinals that season and finished as the No. 17 team in the state. Odiase was born in Fort Worth, Texas, to Nick and Osa. He has a twin brother, Nick.

NBA G League Regular Season Statistics

G GS MIN FGM-FGA PCT 3FGM-3FGA PCT FTM-FTA PCT





Taria Owens

Career Owens signed with the Phoenix Suns before the 2019-20 season. He was a member of the 2019 NBA Summer League Phoenix Suns team in Las Vegas but did not appear in a game due to injury. He played in two Suns preseason games, totaling two points, four rebounds and two blocks in 14 minutes. He was waived on Oct. 15 and joined the NAZ Suns as an affiliate player.

College

Owens played his final collegiate year at Texas Tech and was a key member of the Red Raiders' run to the national championship game. He was a graduate transfer after playing two seasons at St. John's and one season at Tennessee. He established a Texas Tech single-season record with 92 blocks and set the school's single-game record with eight blocks against Memphis. In that game, he also had 13 points and 11 rebounds. Owens ranked 13th nationally with 2.42 blocks per game and finished with the sixth most blocks in the nation. He also averaged 8.7 points (61.1 FG%) and 5.8 rebounds. Owens was named to the Big 12 Conference All-Defensive Team and was a Big 12 Conference Honorable Mention. He had a block in 37 of 38 games as a senior including 17 games with 3+ blocks. He had three blocks in both Texas Tech's regional final win over Gonzaga and national semifinal win over Michigan State. He had three points and five rebounds in the national title game against Virginia. In the NCAA Tournament, Owens averaged 8.0 points and 6.0 rebounds, also leading the team with 14 blocked shots in the six games. Owens scored a season-high 18 points (7-10 FG) against USC. He finished the year with five double-digit rebounding games, securing a career-high 14 rebounds in the regular-season finale at Iowa State that helped lead the Red Raiders to the program's first Big 12 Conference regular-season championship. He ranks fifth on St. John's all-time list with 163 blocks in two seasons. As a junior at St. John's, he averaged 8.4 points, 5.9 rebounds and led the Big East with 2.8 blocks (ranked 11th in nation). His 94 total blocks were good enough for a second place tie in St. John's history for a single season and eighth in the nation. He averaged 5.2 points, 5.2 rebounds and 2.2 blocks as a sophomore at St. John's in 2016-17. Owens sat out the 2015-16 season after transferring to St. John's. He played his freshman season at Tennessee in 2014-15, getting playing time in 28 games, starting five times.

Personal

Owens was a national top 100 recruit out of Mt. Zion Prep in Baltimore, Maryland. He was born in Odenton, Maryland. He's the son of Renard and the late Cassandra Owens. He has two sisters, Napheissa and Sadiyyah. He graduated with his sports management degree in May 2018 from St. John's.



Tuh-reek Oh-ing

Number: 11 Position: F Height: 6-10 Weight: 205 Born: 6/30/95

College/Country: Texas Tech/USA

Years in G League: R Type: Affiliate

Twitter: @Sneaky_Bounce Instagram: @socleanbean

NRA G League Highs

INE	NBA G League Highs									
	Care	er	College							
Points			19							
		12/	31/17 at SHU							
Rebound	ds		14*							
		3,	/9/19 at ISU							
Assists			3*							
		2/1	13/19 at OSU							
Blocks			8*							
		12/	1/18 vs. MEM							
Steals			3							
		12/	18/16 vs. PSU							
FGM			8#							
		1/	20/18 at GU							
FGA			14							
		1/	20/18 at GU							
3-PT FGN	√I		2\$							
		1/2	8/19 vs. TCU							
3-PT FGA	4		6							
		1/3/	18 at CREIGH							
FTM			8							
		3/1	4/19 vs. WVU							
FTA			8*							
		2/:	16/19 vs. BU							
MIN			42							
			28/18 vs. BU							
*= Twice	#= 3 times	^= 4 times	\$=5+ times							

NBA G League Regular Season Statistics

G GS MIN FGM-FGA PCT 3FGM-3FGA PCT FTM-FTA PCT





SUNS

TRAY-VON PAI M-err

Number: 15 Position: G/F Height: 6-6 Weight: 200 Born: 11/13/94

College/Country: Chicago State/USA

Years in G League: 1 Type: Returning Twitter: @AshTrayy_ Instagram: @triggatray_p

NBA G League Highs Career 18-1

	Career	18-19
Points	17	17
	12/1/18 vs. TEX	12/1/18 vs. TEX
Rebounds	13	13
	1/22/19 vs. SLC	1/22/19 vs. SLC
Assists	5	5
	1/29/19 vs. STO	1/29/19 vs. STO
Blocks	2#	2#
	3/5/19 at SBL	3/5/19 at SBL
Steals	3	3
	12/11/18 vs. CCG	12/11/18 vs. CCG
FGM	7	7
	3/16/19 vs. RGV	3/16/19 vs. RGV
FGA	16	16
	12/1/18 vs. TEX	12/1/18 vs. TEX
3-PT FGM	3*	3*
	2/5/19 at RGV	2/5/19 at RGV
3-PT FGA	10	10
	12/1/18 vs. TEX	12/1/18 vs. TEX
FTM	3^	3^
	3/5/19 at SBL	3/5/19 at SBL
FTA	5	5
	2/5/19 at RGV	2/5/19 at RGV
MIN	39	39

Trayvon Palmer

2018-19

Palmer played his rookie year for the NAZ Suns and Santa Cruz Warriors. He posted 7.8 rebounds per 40 minutes while with NAZ, the fifth best mark on the Suns. He had 10 10+ point games with the Suns and 11 on the year (one with Santa Cruz). His highest scoring output with NAZ was 15 points at Salt Lake City on Dec. 13. His career-high scoring game came with Santa Cruz vs. Texas on Dec. 1, when he had 17 points, 11 rebounds, two steals and two blocks. In the game, he had his lone start of the year, achieving his first double-double and posting a +30 in the Warriors' 32-point win. Palmer earned his first double-double with NAZ on Jan. 22 vs. Salt Lake City, when he recorded a career-high 13 rebounds to go with 12 points and four assists. He had a career-long stretch of scoring in double figures at four games from Jan. 19-26. Palmer made his Suns debut on Dec. 11.

Career

Palmer originally tried out for the Santa Cruz Warriors and was invited to training camp. Although he didn't make the opening night roster, he was added from the available player pool by Santa Cruz on Nov. 28. He was waived on Dec. 4 and was added by the Suns on Dec. 10 from the available player pool. In his first professional campaign in 2017-18, he played for the Worcester Wolves in the British Basketball League. There he started in all 36 games he played, averaging 14.7 points, 6.0 rebounds, 2.8 assists and 1.6 steals per contest.

College

Palmer played his last three collegiate years (2014-17) at Chicago State. There he played in 92 total games, getting the start 79 times. His best year came in his senior campaign, where he averaged 15.1 points and a team-high 9.4 rebounds per game, achieving 14 double-doubles. Palmer had a 10-game stretch of recording double-digit rebounding in every game, posting eight double-doubles in that span. His best game came against East-West University on Nov. 22, 2016, where he recorded 34 points on 16-of-20 shooting and 15 rebounds. He led Chicago State in rebounding each season, averaging 7.8 rebounds in 2015-16 and 4.8 boards in 2014-15. He earned All-Academic All-WAC and CSU Scholar-Athlete honors all three years he was at Chicago State, and was named to the National Association of Basketball Coaches (NABC) Honors Court his senior year. He was CSU's Student-Athlete of the Year in April 2017, graduating with a degree in management. In 2013-14, Palmer played his lone year at North Dakota State College of Science. There he averaged 13.3 points and 10.1 rebounds as a freshman, while helping NDSCS win the NJCAA Region 13 championship, also capturing second team All Mon-Dak Athletic Conference accolades.

Personal

The Milwaukee, Wisconsin, native went to Brown Deer High School. He averaged 16.6 points his senior year, getting an honorable mention for Wisconsin Basketball Coaches Association Division 3 all-state accolades. He was First Team All-Woodland Conference Blue Division as a junior and senior in basketball and football. His parents are Gary and Ophelia Palmer.

NBA G League Regular Season Statistics

35 1 726 89-223 .399 28-111

12/1/18 vs. TEX 12/1/18 vs. TEX
*= Twice #= 3 times ^= 4 times \$=5+ times

YEAR TEAM G GS MIN FGM-FGA PCT 3FGM-3FGA PCT FTM-FTA PCT OR DR REB AST STL BLK PTS RPG APG PPG 18-19 SCW/NAZ 35 1 726 89-223 .399 28-111 .252 23-32 .719 41 102 143 44 24 15 229 4.1 1.3 6.5

.719





.252 23-32

Stephen Ugochukwu



STEVE-en YU-go-CHOO-koo

Number: 55 Position: F Height: 6-7 Weight: 220 Born: 3/22/96

College/Country: McNeese State/USA

Years in G League: 1 Type: Local Tryout

Twitter: @Stephen31Prince Instagram: @stephen31prince

NBA G League Highs Career

	Carcer	10 15
Points		
Rebounds		
Assists		
Blocks	1 2/9/19 vs. MHU	1 2/9/19 vs. MHI
Steals		
FGM		
FGA		
3-PT FGM		
3-PT FGA		
FTM		
FTA		
MIN	3 2/9/19 vs. MHU	3 2/0/10 yr MHI

*= Twice #= 3 times ^= 4 times \$=5+ times

2018-19

Ugochukwu tried out for the Wisconsin Herd and made their training camp roster. He was waived, and was added from the available player pool on Feb. 6 by the Texas Legends. Ugochukwu played one game for Texas recording a block in three minutes on Feb. 9 vs. Memphis. He was waived the next day. He also played professionally internationally, suiting up for Soles in Mexicali, Mexico, part of the Mexican Liga Nacional de Baloncesto Profesional, the top basketball league in Mexico. He played in three games, averaging 2.7 points and 4.7 rebounds in 11.0 minutes per contest.

Career

Ugochukwu's first professional year came in 2018-19. He was a member of the NBA G League's Wisconsin Herd and Texas Legends. He also played for Soles in Mexicali, Mexico. In 2019, he tried out for the Northern Arizona Suns and made their training camp roster. He was one of four local tryout players to get a training camp invite (Brandon Alston, James Daniel III, Jaron Hopkins).

College

Ugochukwu played four years collegiately at McNeese State. His best season came his junior year (2016-17), in which he averaged 10.9 points on 45.4 percent shooting, 8.0 rebounds, 1.0 steals and 1.0 blocks in 28.0 minutes per game in 26 games (25 starts). His rebounding average led the team and ranked fourth in the conference. He was third on the team in scoring and ninth in the conference in blocks that year. He had six double-doubles, scoring 10+ points 14 times. Overall, Ugochukwu played in 107 career games, starting 51 of them. He finished with 563 career rebounds, ranking him 20th on the school's all-time career rebounding list.

Personal

Ugochukwu played three seasons at Carrollton Christian Academy in Carrollton, Texas, before finishing up his high school basketball career at Argyle Liberty Christian Academy. As a senior at Argyle Liberty, he earned first team TAPPS (Texas Association of Private and Parochial Schools) Class 5A-1 All-District honors, second team TAPPS 5A All-State accolades and was named to the Denton All-Area first team. In his junior and senior seasons combined, he averaged 20.3 points and 11.5 rebounds. He ranked as the No. 1 player in the state of Texas and second in the nation by the national scouting service, Scoutfocus, in its fall 2013 national and state showcase rankings. As a junior, he scored a career-high 52 points in one game to go along with 14 rebounds, five blocked shots and two steals. Ugochukwu earned first team all-district and all-state honors as a junior, and was named the league's MVP and earned academic all-state honors. He also received Academic All-State honors. His parents are Alphonsine and Sunny. He majored in college in psychology. His hometown is Lewisville, Texas.

NRA G League Regular Season Statistics

14DA G Ecabac Rebaill Scason Statistics																					
	YEAR	TEAM	G	GS	MIN	FGM-FGA	PCT	3FGM-3FGA	PCT	FTM-FTA	PCT	OR	DR	REB	AST	STL	BLK	PTS	RPG	APG	PPG
	18-19	TEX	1	0	3	0-0		0-0		0-0		0	0	0	0	0	1	0	0.0	0.0	0.0
	TOTALC			•									_		_	•		•	0.0		0.0





BUILTWBASKETBALL

TRAINING CAMP ROSTER

No.	Player Pos. Ht. Wt. DOB		DOB	College/Country	Туре		
33	Brandon Alston	G	6-5	200	5/10/95	Georgia Tech/USA	Local Tryout
7	Keljin Blevins	G	6-6	200	11/24/95	Montana State/USA	Drafted
22	James Daniel III	G	6-0	170	1/29/94	Tennessee/USA	Local Tryout
21	Aaron Epps	F	6-10	225	4/28/96	Louisiana State/USA	Returning
12	Jared Harper	G	5-11	175	9/14/97	Auburn/USA	Two-Way
9	Jaron Hopkins	G	6-6	210	11/14/94	Fresno State/USA	Local Tryout
10	ShawnDre Jones	G	6-0	170	11/18/94	Richmond/USA	Returning
44	David Krämer	G	6-3	185	1/14/97	Slovakia	Affiliate
17	Anthony Lawrence II	F	6-7	210	9/6/96	Miami (FL)/USA	Drafted
0	Jalen Lecque	G	6-4	185	6/13/00	Brewster Academy (NH)/USA	Assigned
8	Daxter Miles Jr.	G	6-3	200	1/5/95	West Virginia/USA	Returning
3	Norense Odiase	С	6-8	250	9/14/95	Texas Tech/USA	Affiliate
11	Tariq Owens	F	6-10	205	6/30/95	Texas Tech/USA	Affiliate
15	Trayvon Palmer	G/F	6-6	200	11/13/94	Chicago State/USA	Returning
1	Miles Reynolds	G	6-3	180	10/10/95	Oklahoma/USA	Trade
55	Stephen Ugochukwu	F	6-7	220	3/22/96	McNeese State/USA	Local Tryout
5	Troy Williams	F	6-7	215	12/30/94	Indiana/USA	Affiliate

HEAD COACH: Bret Burchard (Taylor)

ASSISTANT COACHES: Jhared Simpson (Wheeling Jesuit), Thomas Jackson (Butler), Tanner Massey (Coastal Carolina)
VIDEO COORDINATORS: Zach O'Brien (Saint Joseph's College of Maine), Matthew McClaughry (Michigan State)
HEAD ATHLETIC TRAINER: Shanice Johnson (Indiana State)

HEAD STRENGTH AND CONDITIONING COACH: Cliff Spiller (Wagner)
ASSISTANT ATHLETIC TRAINER: Gabrielle Blaylock (Florida)

NUMERICAL ROSTER

0	Jalen Lecque	12	Jared Harper
1	Miles Reynolds	15	Trayvon Palmer
3	Norense Odiase	17	Anthony Lawrence II
5	Troy Williams	21	Aaron Epps
7	Keljin Blevins	22	James Daniel III
8	Daxter Miles Jr.	33	Brandon Alston
9	Jaron Hopkins	44	David Krämer
10	ShawnDre Jones	55	Stephen Ugochukwu
11	Tariq Owens		

PRONUNCIATION GUIDE

Keljin Blevins	KELL-jin BLEH-vins
Jaron Hopkins	Juh-RON
David Krämer	CRAY-mur
Jalen Lecque	luh-Q
Norense Odiase	NOR-ence oh-dee-ah-say
Tariq Owens	Tuh-reek
Stephen Ugochukwu	STEVE-en YU-go-CHOO-koo





SURS

BRAN-din ALL-stin

Number: 33 Position: G Height: 6-5 Weight: 200 Born: 5/10/95

College/Country: Georgia Tech/USA

Years in G League: R Type: Local Tryout

Twitter: @BrandonAlston42 Instagram: @brandonalston

NE	BA G Lea	ague Hi	ighs
	Care	er (College
Points			20
		11/2	2/17 vs. UTRGV
Rebound	ls		8
		11/	27/16 at ASU
Assists			5*
		12/1	7/18 vs. UGW
Blocks			2
		2/8	/17 vs. BUCK
Steals			3
		12/	30/17 at ND
FGM			7*
		2/25	/17 vs. ARMY
FGA			14
		2/25	/17 vs. ARMY
3-PT FGN	√		4
		11,	/9/18 vs. LU
3-PT FGA	ا		8
		12/2	28/18 vs. KSU
FTM			8*
		11,	/13/18 at TU
FTA			10
		12/2	22/16 vs. CAB
MIN			42
		3,	/5/17 at BU
*= Twice	#= 3 times	^= 4 times	\$=5+ times

Brandon Alston

Career

Alston tried out for the Northern Arizona Suns in 2019 and was one of four local tryout athletes invited by the team to training camp (James Daniel III, Jaron Hopkins, Stephen Ugochukwu). He joined the Moncton Magic of the National Basketball League of Canada for training camp in September, 2019, before joining the Suns.

College

Alston played his last two collegiate years at Georgia Tech, where he averaged 6.1 points (41.4 FG%, 37.2 3PT%, 76.6 FT%) and 1.7 rebounds in 58 games (24 starts). Last year, his senior season, Alston averaged 7.0 points on 46.1 percent shooting, 38.9 percent from distance, 83.7 percent from the free throw line and 1.7 rebounds in 26 games. He split time as a starter and a reserve, scoring 10+ points in nine games. His three-point percentage and free throw percentage led the team in 2018-19. Overall at Georgia Tech, he scored 20+ points once and 10+ points 15 times. He played his first two collegiate seasons at Lehigh, his freshman year in 2014-15 and redshirt sophomore year in 2016-17. There he averaged 5.8 points (42.5 FG%, 35.5 3PT%, 73.0 FT%) and 1.8 rebounds in 62 games (11 starts). In 2016-17, he helped Lehigh get to the Patriot League Championship Game against Bucknell as he poured on 18 points (6-11 FG) against Boston University in the semifinals. He redshirted in 2015-16 because of injury following a freshman season in which he played in all 30 games. Altogether in his collegiate career, Alston played in 120 games between the two schools.

Personal

Alston graduated from Lehigh after just three years at the school, earning a bachelor's degree in economics. He transferred to Georgia Tech and earned his master's degree in economics in 2018. At Georgia Tech, he was named to the annual All-Atlantic Coast Conference Academic Men's Basketball team twice. He was named to the Patriot League Academic Honor Roll in 2016-17. A Tysons Corner, Virginia, native, Alston attended Herndon High School for his senior year in Herndon, Virginia. For his sophomore and junior years, he attended Middleburg Academy in Middleburg, Virginia. As a freshman, Alston played at Paul VI Catholic High School in Fairfax, Virginia.

NBA G League Regular Season Statistics

YEAR TEAM G GS MIN FGM-FGA PCT 3FGM-3FGA PCT FTM-FTA PCT OR DR REB AST STL BLK PTS RPG APG PPG



James Daniel III

JAMES DAN-yull

Number: 22 Position: G Height: 6-0 Weight: 170 Born: 1/29/94

College/Country: Tennessee/USA

Years in G League: R Type: Local Tryout Twitter: @jayd3 Instagram: @jayd3

NBA G League Highs

INDA	o reaga	C IIIgiis
	Career	College
Points		39
		11/28/15 vs. W&M
Rebounds		6*
		2/1/16 at UMDES
Assists		10*
		11/29/17 vs. MU
Blocks		2
		11/14/17 vs. HPU
Steals		4\$
		2/3/18 vs. Ole Miss
FGM		13
		12/12/15 vs. RU
FGA		36
		12/12/15 vs. RU
3-PT FGM		7
		12/7/15 at NCCU
3-PT FGA		13#
		1/4/17 vs. FA&MU
FTM		17
		2/13/16 at CSU
FTA		24
		2/8/14 at HU
MIN		49*

*= Twice #= 3 times ^= 4 times \$=5+ times

2018-19

Daniel played professionally overseas in 2018-19, getting nine games of action with Enosis Neon Paralimni in Paralimni, Cyprus, part of the Cyprus Basketball Division A league. That league is the top-tier men's professional basketball competition of the Cypriot basketball league system. Daniel averaged 8.9 points (84.2 FT%), 5.6 rebounds and 1.1 steals in 22.1 minutes per game of his nine contests. His best game came on Nov. 3, 2018, against APOEL Nicosia, as he had a double-double with 18 points and 10 assists, just missing out on a triple-double with eight rebounds in 34 minutes.

Career

Daniel's lone year as a professional came in 2018-19 with Enosis Neon Paralimni. He tried out for the Northern Arizona Suns in 2019 and was one of four local tryout athletes invited by the team to training camp (Brandon Alston, Jaron Hopkins and Stephen Ugochukwu).

College

Daniel played his final year collegiately at the University of Tennessee in 2017-18. He averaged 5.6 points and 2.8 assists in 19.7 minutes per game in 35 contests (three starts). Daniel helped lead Tennessee to the 2nd Round of the NCAA Tournament, throttling their First Round opponent Wright State 73-47, before falling to Loyola Chicago 63-62 on a made shot with five seconds left. He scored in double figures that year seven times, finishing second on the team in total assists (97). He also had 10+ assists in two games, the first Volunteer to do that in a single-season since 1993-94. He ended his collegiate career as Division I's 11th-leading active career scorer with 2,128 total points. Daniel played his first four years at Howard, medical redshirting his senior season in 2016-17. At Howard, he averaged 21.5 points (82.2 FT%), 2.4 assists, 2.3 rebounds and 1.7 steals in 90 games (87 starts). His best year came in 2015-16, where he averaged 27.1 points (84.6 FT%), 2.8 assists, 2.2 rebounds and 2.1 steals in 37.1 minutes per game (30 games, 29 starts). That 27.1 scoring average led all Division I players in the country. He also led all players in free throws attempted (331) and free throws made (280). He scored 30 points or more points nine times, including a career-high 39 in a win over William & Mary. He was named the Mid-Eastern Athletic Conference Player of the Year, and he also earned an All-American honorable mention. Daniel holds school alltime records for points in a season (812) and in a career (1,933). He fell just 342 points short of becoming the conference's all-time leading scorer because of an ankle injury that sidelined him for all of two games in 2016-17. His sophomore year (2014-15), he led the team in scoring (16.7 PPG), assists (81) and steals (55), earning All-MEAC Second Team honors. His 1.8 SPG mark led the conference. His freshman year (2013-14). Daniel led the team in scoring (21.0 PPG), was second in assists (44) and steals (37). His scoring also led the MEAC as a true freshman, garnering the MEAC Rookie of the Year award.

Personal

Daniel earned his degree in sociology from Howard. He was born in Hampton, Virginia. He went to Phoebus High School, where he was named the state's Tri-State Player of the Year as a senior in 2012-13. He's the son of James and Wendy Daniel and Gloria Daniel and Robert Thomas. He has three brothers and one sister.

NBA G League Regular Season Statistics

2/6/16 vs. NSU

G GS MIN FGM-FGA PCT 3FGM-3FGA PCT FTM-FTA PCT





Jaron Hopkins

2018-19

Hopkins played last year internationally, suiting up for Kobrat basketball in Lapua, Finland, part of the highest tier of Finnish basketball. He was the third leading scorer for the team, averaging 17.4 points on 50.1 percent shooting. He was the second leading rebounder with 6.6 rebounds per game, he was second in assists with 2.8 per game, and he tied the team-lead in steals with 1.8 per game. He earned the third most playing time with 29.9 minutes per game in 29 contests. In 2018, he tried out for the Canton Charge and made their training camp roster, but did not make their Opening Night roster.

Career

Hopkins enters his second year playing professionally. Last year, he played for Kobrat basketball in Lapua, Finland, part of the highest tier of Finnish basketball. He also tried out for the Canton Charge, but did not make their Opening Night roster. This year, Hopkins tried out for the Northern Arizona Suns and made their training camp roster, one of four local tryout players to do so (Brandon Alston, James Daniel III and Stephen Ugochukwu).

College

Hopkins played two years collegiately with Fresno State (2016-18) and two years collegiately at Colorado (2013-15). At Fresno State, he averaged 12.4 points on 49.0 percent shooting, 5.6 rebounds, 3.4 assists and 1.8 steals in 58 games (52 starts). His senior season was cut short because of a foot injury. His best year was his junior year, in which he averaged 13.2 points on 48.0 percent shooting, 5.5 rebounds, 3.6 assists and 2.2 steals. He was named to the All-Mountain West Third Team and Mountain West All-Defensive Team for his standout season. His 13.2 scoring mark was a team-high, as were his 3.6 APG and 2.2 SPG. He ranked 15th in the nation in steals. Overall at Fresno State, he had six 20+ point games and 38 double-digit scoring performances. At Colorado for his first two seasons, Hopkins averaged 5.3 points and 2.9 rebounds in 19.5 minutes per game in 67 games (26 starts). He helped the Buffaloes get as far as the Round of 64 in the NCAA Tournament his freshman year (2013-14), where they lost to Pittsburgh. The most points he scored in a game for the Buffaloes was 20 at Arizona State on Jan. 17, 2015. It was part of his best three-game stretch at CU.

Persona

Hopkins' hometown is local, as he grew up in Phoenix. In his senior year, Hopkins went to Dobson High School in Mesa, Arizona, where he was a standout player. There he averaged 22.2 points, 4.5 rebounds, 2.4 assists and 2.1 steals, helping the team go 19-12 and advance to the second round of the Division 1 state playoffs. For his efforts, he was named to the All-State Second Team. His junior year, Hopkins attended Basha High School, where he averaged 21.8 points, 7.0 rebounds, 6.0 assists and 0.8 blocks, shooting over 60 percent from the field. He scored 20 or more points 16 times and led Basha in points, steals and assists. His team went 22-7 and advanced to the second round of the AIA Division I playoffs. His parents are Brian and Veronika Hopkins. He has two siblings.



Number: 9 Position: G Height: 6-6 Weight: 210 Born: 11/14/94

College/Country: Fresno State/USA

Years in G League: R Type: Local Tryout Twitter: @Jaron Hopkins Instagram: @jaron hopkins

NBA G League Highs

			0
	Care	er (College
Points			29
		11/3	0/17 vs. WSU
Rebound	ls		11*
		1/2	7/18 vs. USU
Assists			8#
		1/7	7/17 at SJSU
Blocks			2*
		2/6	/18 vs. SDSU
Steals			7
		11/3	0/17 vs. WSU
FGM			11
		11/3	0/17 vs. WSU
FGA			18*
		2/2:	1/18 at UNLV
3-PT FGN	√		3#
		1/2	4/15 vs. WSU
3-PT FGA			5*
		2/1	.6/14 at USC
FTM			7
		11/3	0/17 vs. WSU
FTA			10*
		11/3	0/17 vs. WSU
MIN			40
		12/3	/16 at DRAKE
*= Twice	#= 3 times	^= 4 times	\$=5+ times

NBA G League Regular Season Statistics

G GS MIN FGM-FGA PCT 3FGM-3FGA PCT FTM-FTA PCT





Miles Reynolds

Career

Reynolds was drafted by the Long Island Nets with the 27th overall pick in the 2019 NBA G League Draft, a first round selection, on Oct. 26. Later in the day, he was traded to the NAZ Suns, along with the returning player rights to guard Jeremy Senglin, in exchange for the draft rights to Jahmal McMurray.

College

Reynolds played his last year collegiately at Oklahoma, where he averaged 6.7 points and 2.4 rebounds in 20.2 minutes per game in 34 games (eight starts). He was named the Big 12 Co-Newcomer of the Week for games played Dec. 17-25 after averaging 12.0 points, 4.5 rebounds and 3.0 assists in a pair of wins. He scored a season high 20 points (7-10 FG) against USC on Dec. 15. He had eight games scoring 10+ points. In 2017-18, Reynolds played at Pacific, where he averaged 13.3 points, 2.8 assists, 2.6 rebounds and 1.0 steals in 31.3 minutes per game in 32 games (20 starts). He was second in scoring and assists on the team. He made 158 free throws on the year, the most in the West Coast Conference. He ranked seventh in the conference in free throw percentage (.802). He scored 22 10+ point games, including eight 20+ point games. His first two collegiate years were spent at St. Louis. In 2015-16, he averaged 8.1 points, 2.5 assists, 2.2 rebounds and 1.0 steals in 20.4 minutes in 29 games (15 starts). His scoring mark was fourth on the team. He led the Bilikins in APG and SPG, along with 102 made free throws and 130 free throws attempted. His freshman year he averaged 4.0 points. His .736 free throw percentage tied for seventh on the SLU single-season list for freshmen. Overall, he scored 996 career points in college.

Personal

Reynolds played for Whitney Young Magnet High School in Chicago, one of the top prep teams in the state of Illinois. He helped lead the Dolphins to a 4A state title, scoring a team-high 19 points in the championship game. He earned honorable mention All-State honors from the Associated Press, collecting a special mention All-State nod from the Chicago Tribune. Reynolds was born in Chicago to Sandy and Jim Reynolds. He has two older brothers, Jr. and Kendall. He graduated from Pacific in 2018.



Number: 1 Position: G Height: 6-3 Weight: 180 Born: 10/10/95

College/Country: Oklahoma/USA

Years in G League: R Type: Trade

Twitter: @MilesReyRey2 Instagram: @milesreyrey

NBA G League Highs

145	A G LC	ague mgm
	Care	er College
Points		25
		2/10/18 vs. PORT
Rebound	ds	7
		3/24/19 vs. UV
Assists		8#
		1/18/18 vs. PU
Blocks		1\$
		1/12/19 vs. TCU
Steals		3\$
		2/2/19 at USC
FGM		9
		2/1/18 vs. USC
FGA		17
		2/10/18 vs. PORT
3-PT FGN	vI	3
		2/10/18 vs. PORT
3-PT FGA	ل	8
		2/10/18 vs. PORT
FTM		14
		11/25/14 vs. NCA&T
FTA		18
		11/25/14 vs. NCA&T
MIN		42
		3/3/18 vs. USF
*= Twice	#= 3 times	^= 4 times \$=5+ times

NBA G League Regular Season Statistics

G GS MIN FGM-FGA PCT 3FGM-3FGA PCT FTM-FTA PCT



SUNS 5

TROY WILL-ee-ums

Number: 5 Position: F Height: 6-7 Weight: 215 Born: 12/30/94

College/Country: Indiana/USA

Years in G League: 3
Type: Affiliate
Twitter: @troywilliams_
Instagram: @troywilliams

NBA G League Highs Career 18-1

	Career	18-19
Points	37	37
	3/23/19 vs. CCG	3/23/19 vs. CCG
Rebounds	16	16
	1/29/19 at NAZ	1/29/19 at NAZ
Assists	6*	6
	2/13/19 vs. SLC	2/13/19 vs. SLC
Blocks	3^	3#
	2/28/19 vs. SBL	2/28/19 vs. SBL
Steals	5*	5
	3/21/19 at SBL	3/21/19 at SBL
FGM	15	15
	3/23/19 vs. CCG	3/23/19 vs. CCG
FGA	31	31
	3/23/19 vs. CCG	3/23/19 vs. CCG
3-PT FGM	7*	6
	1/31/18 at MHU	3/21/19 at SBL
3-PT FGA	14	11*
	11/6/17 vs. WIS	3/23/19 vs. CCG
FTM	11	11
	1/5/19 at WCB	1/5/19 at WCB
FTA	14	14
	1/5/19 at WCB	1/5/19 at WCB

41

Troy Williams

2018-19

Williams was a member of the New Orleans Pelicans training camp before he was waived. He signed a Two-Way contract with the Sacramento Kings, set to split time with them and the Stockton Kings. He was a member of the Kings organization throughout 2018-19. With Sacramento, he averaged 5.3 points (44.9 FG%) and 2.8 rebounds in 21 games, getting 14.9 minutes per game. He scored 10+ points in four games, earning a season-high 12 points twice. For Stockton, he averaged 19.7 points (43.8 FG%), 6.6 rebounds, 1.8 assists and 1.6 steals in 34 games (13 starts), getting 29.1 minutes per contest. In Stockton's lone playoff game, he tallied 33 points on 10-of-19 shooting, including 6-of-12 from distance, 7-of-9 from the stripe, six rebounds, two blocks and a steal. He was Stockon's second leading scorer on the season (min. 20 GP), their third leading rebounder, and leader in steals. Among players in the league to log 20+ games played, Williams was the 24th leading scorer. He was one of 16 players in the league to average 19+ points and 6+ rebounds, and one of eight players in the league when adding a 1+ steal per game. He had a career-best game on March 23 vs. Capital City, dropping 37 points on 15-of-31 shooting, to go with four rebounds and four steals. Over the course of the season, he had three 30+ point games, 16 20+ point games, and 30 10+ point games. He also had six double-doubles.

Career

For his career, Williams has been a member of six NBA teams; Memphis Grizzlies, Houston Rockets, New York Knicks, New Orleans Pelicans, Sacramento Kings and Phoenix Suns. He signed with the Suns on Oct. 19 and was waived the same day, joining the NAZ Suns as an affiliate player. In his NBA regular season career, Williams has averaged 6.0 points on 44.9 percent shooting and 2.7 rebounds in 16.3 minutes per game in 72 games (17 starts). He's played the most games with the Grizzlies (24 games in 2016-17). He's also played in five NBA playoff games, totaling a point, seven rebounds and an assist in 19 minutes with the Rockets in the 2017 NBA Playoffs. In his NBA G League career, Williams has played for the Stockton Kings (2018-19), Rio Grande Valley Vipers (2016-18) and Iowa Energy (2016-17). In 86 combined regular season games (45 starts), he has averaged 17.9 points on 45.2 percent shooting, 5.6 rebounds and 1.4 steals. He's played in two NBA G League playoff games. He was the 2017 NBA G League Slam Dunk contest champion.

College

Williams played three years at Indiana from 2013-16. In his junior year, he averaged 13.3 points and 5.8 rebounds in 35 games (34 starts). He earned Third Team All-Big Ten honors for his efforts. Overall for the Hoosiers, Williams played in 99 games (94 starts), averaging 11.3 points on 52.2 percent shooting, 5.9 rebounds and 1.0 steals. With Williams, Indiana made it as far as the Sweet 16 in the NCAA Tournament, as in his junior year they beat 12-seeded Chattanooga and 4-seeded Kentucky, before losing to 1-seeded North Carolina.

Personal

Williams is from Hampton, Virginia. He was named Gatorade Player of the Year for the state of Virginia at Oak Hill Academy. He's the son of Patty Williams.

NBA G League Regular Season Statistics

2/13/19 vs. SLC 2/13/19 vs. SLC #= 3 times ^= 4 times \$=5+ times

		_		_																	
YEAR	TEAM	G	GS	MIN	FGM-FGA	PCT	3FGM-3FGA	PCT	FTM-FTA	PCT	OR	DR	REB	AST	STL	BLK	PTS	RPG	APG	PPG	
16-17	IWA-RGV	33	15	749	178-386	.461	52-157	.331	85-117	.726	33	114	147	51	30	5	493	4.5	1.5	14.9	
17-18	RGV	19	17	552	135-291	.464	48-145	.331	59-77	.766	24	88	112	43	34	6	377	5.9	2.3	19.8	
18-19	STO	34	13	990	235-536	.438	61-201	.303	139-179	.777	45	180	225	60	54	24	670	6.6	1.8	19.7	
TOTALS		86	45	2291	548-1213	.452	161-503	.320	283-373	.759	102	382	484	154	118	35	1540	5.6	1.8	17.9	



MIN



2018-19 YEAR IN REVIEW

Regular Season Standings

Eastern Conference

Atlantic Division

	Overall	Pct.	GB	Conf.	Home	Road
Long Island Nets	34-16	.680		27-14	19-6	15-10
Westchester Knicks	29-21	.580	5	27-14	16-9	13-12
Raptors 905	29-21	.580	5	24-17	13-12	16-9
Delaware Blue Coats	21-29	.420	13	18-22	13-12	8-17
Maine Red Claws	19-31	.380	15	16-25	11-14	8-17

Central Division

	Overall	Pct.	GB	Conf.	Home	Road
Grand Rapids Drive	28-22	.560		22-18	14-11	14-11
Windy City Bulls	27-23	.540	1	21-20	15-10	12-13
Fort Wayne Mad Ants	23-27	.460	5	18-22	14-11	9-16
Canton Charge	22-28	.440	6	19-21	10-15	12-13
Wisconsin Herd	12-38	.240	16	11-30	8-17	4-21

Southeast Division

	Overall	Pct.	GB	Conf.	Home	Road
Lakeland Magic	32-18	.640		26-15	18-7	14-11
Capital City Go-Go	25-25	.500	7	18-23	14-11	11-14
Greensboro Swarm	24-26	.480	8	20-21	10-15	14-11
Erie BayHawks	24-26	.480	8	18-23	17-8	7-18

Western Conference

Midwest Division

	Overall	Pct.	GB	Conf.	Home	Road
Oklahoma City Blue	34-16	.680		27-13	17-8	17-8
Memphis Hustle	28-22	.560	6	22-18	16-9	12-13
Sioux Falls Skyforce	24-26	.480	10	18-22	13-12	11-14
Iowa Wolves	20-30	.400	14	16-24	13-12	7-18

Pacific Division

	Overall	Pct.	GB	Conf.	Home	Road
Santa Cruz Warriors	34-16	.680		27-13	20-5	14-11
Stockton Kings	30-20	.600	4	25-15	18-7	12-13
Agua Caliente Clippers	26-24	.520	8	21-19	14-11	12-13
South Bay Lakers	21-29	.420	13	17-23	13-12	8-17
Northern Arizona Suns	12-38	.240	22	10-30	7-18	5-20

Southwest Division

	Overall	Pct.	GB	Conf.	Home	Road
Rio Grande Valley Vipers	34-16	.680		29-11	18-7	16-9
Salt Lake City Stars	27-23	.540	7	21-19	15-10	12-13
Austin Spurs	20-30	.400	14	14-26	13-12	7-18
Toyas Logonds	16 24	220	10	12 27	1/11	2 22

Postseason Results



Awards



MVP Chris Boucher (Raptors 905)



Finals MVP Isaiah Hartenstein (RGV Vipers)



Rookie of the Year Angel Delgado (Agua Caliente Clippers)



Defensive POY **Chris Boucher** (Raptors 905)



Michael Frazier (RGV Vipers)



Most Improved Player Sportsmanship Award Gabe York (Lakeland Magic)



Coach of the Year Will Weaver (Long Island Nets)



Executive of the Year Trajan Langdon (Long Island Nets)

First Team

F Chris Boucher (Raptors) F Alan Williams (Long Island) C Angel Delgado (Agua Caliente) G Jordan McRae (Capital City) G Jordan Loyd (Raptors)

Second Team

F Yante Maten (Sioux Falls) F Johnathan Motley (Agua Caliente)

C Isaiah Hartenstein (RGV Vipers)

G Theo Pinson (Long Island)

G Walt Lemon Jr. (Windy City)

Third Team

F Duncan Robinson (Sioux Falls) F Christian Wood (Wisconsin)

C Amile Jefferson (Lakeland)

G PJ Dozier (Maine)

G Kalin Lucas (Grand Rapids)

Rookie Team

F Duncan Robinson (Sioux Falls) F Yante Maten (Sioux Falls) C Angel Delgado (Agua Caliente) G Theo Pinson (Long Island) G Chris Chiozza (Capital City)

Defensive Team

F Chris Boucher (Raptors) F Norvel Pelle (Delaware) C Amida Brimah (Austin)

G Kadeem Allen (Westchester)

G Gary Payton II (RGV Vipers)





GATORADE Call-Ups

55 Call-Ups, 48 Players

Chronologically, First to Last

Johnathan Williams (South Bay to LA Lakers) Chasson Randle (Capital City to Washington) Ben Moore (Fort Wayne to Austin) Brandon Goodwin (Memphis to Denver) Danuel House (Rio Grande Valley to Houston) Jaron Blossomgame (Canton to Cleveland) Jawun Evans (Northern Arizona to Phoenix) Brandon Goodwin (Memphis to Denver) Chasson Randle (Capital City to Washington) Brandon Sampson (Rio Grande Valley to Chicago) Donte Grantham (Oklahoma City to Oklahoma City) Jarnell Stokes (Sioux Falls to Memphis) Haywood Highsmith (Delaware to Philadelphia) RJ Hunter (Erie to Boston) Kadeem Allen (Westchester to New York) Deng Adel (Raptors to Cleveland) Julian Washburn (Austin to Memphis) Bonzie Colson (Canton to Milwaukee) Kalin Lucas (Stockton to Detroit) Stephan Hicks (Fort Wayne to Indiana) Gary Payton II (Rio Grande Valley to Washington) Bruno Caboclo (Rio Grande Valley to Memphis) Mitchell Creek (Long Island to Brooklyn) Kobi Simmons (Canton to Cleveland) Emanuel Terry (Sioux Falls to Phoenix) John Jenkins (Westchester to Washington) Malcolm Miller (Raptors to Toronto)

Scotty Hopson (Oklahoma City to Oklahoma City) Richard Solomon (Oklahoma City to Oklahoma City) Emanuel Terry (Sioux Falls to Miami) Jordan Sibert (Erie to Atlanta) Chris Chiozza (Capital City to Houston) Terrence Jones (Erie to Houston) Tahjere McCall (Long Island to Brooklyn) Cameron Reynolds (Stockton to Minnesota) BJ Johnson (Lakeland to Atlanta) Andre Ingram (South Bay to LA Lakers) Justin Bibbs (Maine to LA Clippers) Charles Cooke (Sioux Falls to Miami) Deyonta Davis (Santa Cruz to Atlanta) Scott Machado (South Bay to LA Lakers) Cody Demps (Stockton to Sacramento) Chris Chiozza (Capital City to Houston) Walter Lemon Jr. (Windy City to Chicago) Dusty Hannahs (Memphis to Memphis) Mitchell Creek (Long Island to Minnesota) JaKarr Sampson (Windy City to Chicago) Jemerrio Jones (South Bay to LA Lakers) Isaac Humphries (Erie to Atlanta) BJ Johnson (Lakeland to Sacramento) Billy Garrett (Westchester to New York) Michael Frazier (Rio Grande Valley to Houston) Tarik Phillip (Memphis to Washington) Kendrick Nunn (Santa Cruz to Miami)

Player Call-Ups by Team

John Jenkins (Westchester to New York)

Rio Grande Valley (5) Santa Cruz (2) Capital City (4) Windy City (2) Erie (4) Austin (1) Memphis (4) Delaware (1) Sioux Falls (4) Maine (1) Northern Arizona (1) South Bay (4) Westchester (4) Agua Caliente (0) Canton (3) Grand Rapids (0) Long Island (3) Greensboro (0) Oklahoma City (3) Iowa (0) Stockton (3) Salt Lake City (0) Fort Wayne (2) Texas (0) Lakeland (2) Wisconsin (0) Raptors (2)

Unique Player Call-Ups by Team

Rio Grande Valley (5)
Erie (4)
South Bay (4)
Canton (3)
Memphis (3)
Oklahoma City (3)
Sioux Falls (3)
Stockton (3)
Westchester (3)
Capital City (2)
Fort Wayne (2)
Long Island (2)
Raptors (2)
Santa Cruz (2)

Windy City (2)
Austin (1)
Delaware (1)
Lakeland (1)
Maine (1)
Northern Arizona (1)
Agua Caliente (0)
Grand Rapids (0)
Greensboro (0)
Iowa (0)

Salt Lake City (0) Texas (0) Wisconsin (0)





Regular Season Team Statistics

		FIELD GOALS 3-PT. F.G.				5				REBOUNDS			- MISC	SCORING					
TEAM	G	MADE	ATT.	PCT.	MADE	ATT.	PCT.	MADE	ATT.	PCT.	OFF.	DEF.	TOT.	AST	PF	DQ STI	TO BLK	PTS	AVG.
LIN	50	2131	4721	.451	527	1641	.321	1094	1411	.775	699	1990	2689	1330	1052	11 378	891 212	5883	117.7
ERI	50	2135	4563	.468	617	1831	.337	958	1238	.774	484	1810	2294	1348	1119	10 482	839 287	5845	116.9
SXF	50	2066	4365	.473	626	1702	.368	1008	1348	.748	498	1670	2168	1266	1086	16 438	871 263	5766	115.3
RGV	50	2097	4622	.454	728	2131	.342	805	1148	.701	736	1740	2476	1326	1110	17 488	983 371	5727	114.5
MHU	50	2142	4503	.476	550	1465	.375	874	1125	.777	540	1694	2234	1162	1126	7 463	824 314	5708	114.2
OKL	50	2115	4428	.478	545	1631	.334	928	1275	.728	583	1715	2298	1266	1034	10 493	835 286	5703	114.1
DEL	50	2086	4571	.456	735	2036	.361	784	1052	.745	618	1762	2380	1256	1032	14 364	869 336	5691	113.8
CCG	50	2060	4448	.463	576	1547	.372	949	1221	.777	543	1655	2198	1127	1041	11 44	870 235	5645	112.9
IWA	50	2083	4513	.462	537	1508	.356	923	1208	.764	492	1646	2138	1094	999	8 375	674 213	5626	112.5
ACC	50	2108	4398	.479	566	1563	.362	819	1111	.737	562	1698	2260	1226	964	9 346	840 208	5601	112.0
RAP	50	2018	4545	.444	622	1796	.346	941	1222	.770	575	1732	2307	1163	1075	6 463	768 298	5599	112.0
STO	50	2047	4523	.453	613	1715	.357	888	1150	.772	585	1728	2313	1218	1154	16 404	848 247	5595	111.9
SLC	50	2025	4377	.463	603	1648	.366	871	1163	.749	568	1661	2229	1186	1050	5 402	827 286	5524	110.5
FWN	50	2047	4609	.444	557	1591	.350	868	1107	.784	707	1610	2317	1129	933	7 420	795 224	5519	110.4
LAK	50	2042	4372	.467	624	1650	.378	810	1030	.786	522	1647	2169	1203	1008	10 477	755 201	5518	110.4
SBL	50	2100	4642	.452	529	1591	.332	787	1089	.723	657	1659	2316	1298	1015	6 444	870 233	5516	110.3
TEX	50	2025	4494	.451	510	1471	.347	946	1322	.716	578	1588	2166	1076	1029	6 472	771 262	5506	110.1
WIS	50	2066	4626	.447	460	1548	.297	910	1257	.724	608	1711	2319	1073	907	5 417	802 251	5502	110.0
GRD	50	2030	4578	.443	596	1715	.348	840	1099	.764	614	1705	2319	1109	1048	2 453	801 270	5496	109.9
GBO	50	2041	4579	.446	545	1619	.337	830	1145	.725	538	1818	2356	1114	955	7 404	795 264	5457	109.1
WES	50	2081	4419	.471	422	1216	.347	841	1130	.744	526	1841	2367	1177	1047	5 398	778 280	5425	108.5
WCB	50	1982	4395	.451	598	1731	.345	793	1076	.737	406	1776	2182	1183	994	6 397	688 226	5355	107.1
MNE	50	2015	4438	.454	607	1789	.339	708	986	.718	493	1792	2285	1182	1023	12 335	765 288	5345	106.9
AUS	50	2003	4306	.465	448	1295	.346	889	1248	.712	637	1584	2221	1138	1111	9 374	917 393	5343	106.9
SCW	50	2048	4476	.458	436	1324	.329	744	1018	.731	630	1652	2282	1157	1110	13 541	849 275	5276	105.5
CTN	50	2005	4399	.456	479	1376	.348	786	1071	.734	498	1612	2110	1112	984	6 437	735 260	5275	105.5
NAZ	50	1901	4282	.444	550	1609	.342	771	1039	.742	510	1598	2108	1143	1122	10 43	878 192	5123	102.5

Regular Season Team Opponent Statistics

													_								
			D GOA			PT. F.G.			THRO			BOUND			- MISC					SCOF	
TEAM	G	MADE			MADE			MADE		PCT.	OFF.		TOT.	AST		-	STL	TO		PTS	AVG.
SCW	50	1856	4121	.450	506		.326		1206	.720	492	1639		1133	1018	8	417	985		5086	101.7
WES	50	1916	4503	.425		1675	.343		1150	.735		1704		1129	998	8	401	772		5252	105.0
WCB	50	1998	4447	.449		1623	.343		1087	.721	526	1891		1215	911	6	385	777		5336	106.7
LAK	50	1966	4252	.462		1596	.357		1125	.755	527	1649		1091			376	843	212	5350	107.0
SLC	50	1961	4284	.458	602	1691	.356	853	1152	.740	496	1604	2100	1177	1087	12	423	860	273	5377	107.5
RAP	50	2014	4456	.452	484	1499	.323		1193	.745	565	1771	2336	1150	1078	5	395	843	289	5401	108.0
GRD	50	1965	4416	.445	595	1647	.361	887	1156	.767	569	1719	2288	1168	1023	6	427	874	275	5412	108.2
CTN	50	2013	4338	.464	554	1636	.339	848	1084	.782	554	1770	2324	1183	978	8	390	832	242	5428	108.6
OKL	50	1995	4458	.448	627	1752	.358	825	1123	.735	583	1616	2199	1203	1074	8	402	896	252	5442	108.8
NAZ	50	1968	4291	.459	576	1606	.359	948	1283	.739	574	1729	2303	1163	1021	7	448	826	262	5460	109.2
MNE	50	2026	4511	.449	557	1647	.338	874	1178	.742	530	1777	2307	1136	922	7	403	687	208	5483	109.7
GBO	50	2051	4587	.447	634	1816	.349	766	1078	.711	567	1862	2429	1233	1018	16	412	848	273	5502	110.0
RGV	50	2053	4581	.448	523	1601	.327	897	1199	.748	632	1611	2243	1184	993	7	516	876	271	5526	110.5
MHU	50	2005	4447	.451	515	1531	.336	1006	1313	.766	616	1647	2263	1058	1074	11	422	855	261	5531	110.6
STO	50	2032	4510	.451	560	1638	.342	914	1228	.744	557	1673	2230	1069	1061	5	416	799	305	5538	110.8
ACC	50	2171	4622	.470	452	1351	.335	788	1050	.750	615	1573	2188	1177	1022	7	431	657	225	5582	111.6
AUS	50	2065	4403	.469	516	1396	.370	941	1233	.763	562	1505	2067	1163	1116	10	501	769	223	5587	111.7
FWN	50	2142	4511	.475	545	1580	.345	787	1025	.768	605	1639	2244	1232	1023	5	403	789	278	5616	112.3
SBL	50	2077	4445	.467	645	1835	.351	870	1168	.745	561	1710	2271	1311	1021	6	490	896	316	5669	113.4
LIN	50	2189	4851	.451	511	1539	.332	787	1035	.760	495	1690	2185	1071	1207	16	452	730	305	5676	113.5
CCG	50	2091	4468	.468	636	1702	.374	889	1177	.755	544	1682	2226	1305	1110	10	460	871	287	5707	114.1
IWA	50	2155	4494	.480	598	1627	.368	811	1118	.725	557	1805	2362	1208	1050	11	354	782	276	5719	114.4
DEL	50	2153	4694	.459	528	1488	.355	888	1168	.760	625	1697	2322	1208	941	6	474	706	265	5722	114.4
ERI	50	2086	4647	.449	572	1683	.340	1015	1358	.747	638	1832	2470	1228	1075	11	434	864	296	5759	115.2
SXF	50	2147	4605	.466	552	1603	.344	918	1234	.744	631	1694	2325	1214	1157	11	480	865	238	5764	115.3
TEX	50	2154	4504	.478	600	1736	.346	869	1174	.740	611	1747	2358	1343	1100	15	405	861	269	5777	115.5
WIS	50	2250	4746	.474	618	1691	.365	751	996	.754	619	1858	2477	1310	1075	12	426	776	222	5869	117.4





2018-19 SUNS YEAR IN REVIEW



Standing (left to right): Michael White, Ashley Stovall, Jake Withee, ShawnDre Jones, Daxter Miles Jr., Trayvon Palmer, George King, Hollis Thompson, Eric Stuteville, Aaron Epps, Khadeem Lattin, Peter Jok, Daniel Dixon, Retin Obasohan, Jawun Evans, Jake Roszman, Karra Labombarde, Steven Frey, Chris Presson

Sitting: Michelle Ruan, Dillon McGowan, Tryston Lawrence, James Andrisevic, Bret Burchard, Dylan DeBusk, Damany Hendrix, Perry Huang, Johnny Mak, Remi Marder

NAZ Suns Player Statistics

			-	FIFF	D GO	ALS -	- 3-P	DINI	FG	FREE	THRC	W5-	- KEI	BOUN	DS -									
PLAYER	G	GS	MIN	FG	FGA	PCT	FG	FGA	PCT	FT	FTA	PCT	OFF	DEF	TOT	AST	PF	DQ	STL	то	BLK	PTS	AVG.	
Melton	6	6	213	42	104	.404	12	45	.267	15	20	.750	9	32	41	39	19	0	10	28	4	111	18.5	
Okobo	9	9	322	56	144	.389	25	85	.294	26	35	.743	7	35	42	67	25	0	12	28	3	163	18.1	
Thompson	30	30	1021	190	439	.433	46	132	.348	73	91	.802	21	167	188	79	101	1	25	53	11	499	16.6	
King	41	39	1304	222	467	.475	90	210	.429	100	122	.820	23	196	219	102	100	3	36	109	24	634	15.5	
Evans	32	26	928	183	417	.439	25	77	.325	91	116	.784	12	110	122	187	86	0	52	104	12	482	15.1	
Jok	43	33	1309	211	495	.426	117	286	.409	77	93	.828	16	187	203	59	90	1	60	68	3	616	14.3	
Obasohan	33	14	872	135	304	.444	10	45	.222	120	175	.686	26	94	120	176	92	1	50	99	13	400	12.1	
Miles	49	13	1263	190	463	.410	68	237	.287	57	85	.671	41	84	125	121	127	0	61	65	5	505	10.3	
Epps	49	25	1168	203	404	.502	71	195	.364	26	29	.897	99	228	327	37	147	2	21	49	44	503	10.3	
Dixon	29	10	726	98	247	.397	37	120	.308	26	44	.591	11	92	103	65	54	0	20	51	6	259	8.9	
Cooke	20	4	452	59	132	.447	0	2	.000	17	31	.548	81	77	158	26	42	0	30	28	17	135	6.8	
Stuteville	50	37	1025	131	233	.562	0	1	.000	73	106	.689	83	113	196	46	106	2	15	53	23	335	6.7	
Jones (TOT)	18	2	283	42	110	.382	13	45	.289	21	24	.875	6	15	21	71	19	0	8	26	1	118	6.6	
Jones (NAZ)	15	2	253	37	97	.381	12	40	.300	21	24	.875	6	15	21	68	14	0	6	24	1	107	7.1	
Palmer (TOT)	35	1	726	89	223	.399	28	111	.252	23	32	.719	41	102	143	44	64	0	24	54	15	229	6.5	
Palmer (NAZ)	33	0	674	83	205	.405	25	99	.253	21	30	.700	36	95	131	42	61	0	22	52	13	212	6.4	
Ross	15	2	275	35	84	.417	9	27	.333	19	28	.679	18	38	56	16	28	0	8	14	9	98	6.5	
Lattin (TOT)	39	7	556	62	123	.504	2	10	.200	31	38	.816	84	113	197	23	90	0	27	32	36	157	4.0	
Lattin (NAZ)	15	0	132	18	28	.643	0	1	.000	8	9	.889	19	30	49	7	22	0	5	10	4	44	2.9	
Mosby	7	0	68	8	19	.421	3	7	.429	1	1	1.000	2	5	7	6	7	0	4	4	0	20	2.9	
Corbin	1	0	3	0	0		0	0		0	0		0	0	0	0	1	0	0	1	0	0	0.0	

SUNS 50 - 2402 1901 4282 .444 550 1609 .342 771 1039 .742 5101598 2108 11431122 10 437 878 1925123 102.5

OPPONENTS 50 - 2402 1968 4291 .459 576 1606 .359 948 1283 .739 5741729 2303 11631021 7 448 826 2625460 109.2





NAZ Suns Notes

NBA BOUND

- Jawun Evans was called up by the Phoenix Suns on Dec. 7. He signed a Two-Way contract, as he became the ninth call-up in team history (eighth player). He's now a Two-Way player with the Oklahoma City Thunder and Oklahoma City Blue.
- O Through their first three seasons, the NAZ Suns have had eight unique player call-ups. That's tied for the second most unique player call-ups any team has had in NBA G League history through its first three seasons of

existence (behind Delaware's nine from 2013-16, tied with Santa Cruz's eight from 2012-15).

DEVELOP, DEVELOP

- Development was king for the Northern Arizona Suns in 2018-19. Above all else, they wanted to develop players, coaches and staff.
 - O NAZ started 3-24 --> NAZ finished 9-14
 - December (96.0 PPG. .399 FG%. .329 3PT%. .692 FT%. 40.9 RPG. 44.9 APG) --> March (109.4 PPG. .458 FG%. 0
 - .345 3PT%, .773 FT%, 44.9 RPG, 26.8 APG)
 - n Retin Obasohan moved from 6.9 PPG in the first half of season --> 16.0 PPG in second half. He averaged 17.6 PPG (.491 FG%, .400 3PT%, .733 FT%), 4.7 RPG, 6.9 APG and 1.5 SPG when starting (his last 14 games). He averaged 8.1 PPG (.388 FG%, .080 3PT%, .614 FT%), 2.8 RPG, 4.2 APG and 1.5 SPG when coming off the bench (his first 19 games).
 - Aaron Epps went from 6.5 PPG and 4.6 RPG in November --> 13.3 PPG and 7.7 RPG in March O

RECORD PLAYER

o

O

- The NAZ Suns set the following records this season:
 - NAZ had a team assist percentage of 60.1%, surpassing their 54.5% mark in 2017-18.
 - n NAZ had a team assist ratio of 16.8, surpassing their 16.2 ratio in 2017-18.
 - O NAZ allowed 11.8 fast break points per game, besting their 14.2 fast break points allowed average in 2016-17.
 - De'Anthony Melton dished the most assists by a Suns player in one game with 15 at Iowa on Nov. 6 (prev. was
 - 14 by Josh Gray on Dec. 29, 2017, at Sioux Falls).
 - Jawun Evans had the most steals by a Suns player in one game with eight vs. Stockton on Dec. 8 (prev. was
 - o seven three times, last by Archie Goodwin vs. Sioux Falls on March 23, 2018).
 - Derek Cooke Jr. (Nov. 24 at Agua Caliente) and Aaron Epps (Feb. 12 vs. Rio Grande Valley) tied the most offensive boards (nine) by a NAZ player in one game (four times before, last by Alan Williams vs. Sioux Falls on
 - March 24, 2018).
 - Peter Jok had the most defensive rebounds by a Suns player in one game with 15 vs. South Bay on March 23
 - (prev. was 14 by Elijah Millsap on Feb. 9, 2017, at Maine).
 - Eric Stuteville had the best field goal percentage in a season by a Suns player at .562 (min. 100 FGA), surpassn ing Archie Goodwin's .559 mark in 2017-18.
 - George King had the best three-point percentage in a season by a Suns player at .429 (min. 50 3PA), surpassing n Danuel House's 417 mark in 2017-18

CLOWNIN' AROUND

The NAZ Suns changed their name, logo and jersey for one night on Jan. 19, becoming the Northern Arizona Rodeo Clowns in a tribute to the community. The Rodeo Clowns won 117-116 over Texas on a go-ahead and-1 layup by Retin Obasohan with 6.3 seconds left.

LEAGUE LEADERS (min. 25 GP on averages, min. 100 FGA on FG%, min. 100 3PA on 3PT%, min. 50 FTA on FT%)

- Aaron Epps...
 - n Was tied for 17th with 21 others in games played on the year in the league with 49 total (tied second on team) ი Was tied for 21st in rebounds in the league with 327 total rebounds (led team)
 - Peter Jok...
 - n Was 14th in three-point field goal makes in the league with 117 total makes (led team)
 - O Was 15th in average three-point field goal makes in the league with 2.7 makes per game (led team)
 - o Was 16th in three-point field goal attempts in the league with 286 total attempts (led team)
 - O Was 20th in average three-point field goal attempts in the league with 6.7 attempts per game (led team) George King...
 - 0 Was 13th in three-point percentage in the league, shooting 42.9 percent (led team)
 - Daxter Miles Ir....
 - Was tied for 17th with 21 others in games played on the year in the league with 49 total (tied second on team) 0 Was 25th in steals in the league with 61 total steals (led team) 0
 - Retin Obasohan...
 - Was tied for fourth with 14 others in triple-doubles on the year in the league with one total (led team) 0
 - O Was 13th in average free throw attempts in the league with 5.3 attempts per game (led team)
 - О Was 21st in average free throw makes in the league with 3.6 makes per game (led team)
 - ი Was 25th in average steals per game in the league with 1.5 per game (second on team) Eric Stuteville...
 - n Was tied for second most with 15 others in games played on the year in the league with 50 total (led team)
 - Hollis Thompson...
 - 0 Was 19th in playing time average in the league with 34.0 minutes per game (led team)





NAZ Suns Regular Season Records

	Overall Record	Home	Road	Overtime
Overall	12-38	7-18	5-20	0-1
Eastern	2-8	0-5	2-3	0-0
Western	10-30	7-13	3-17	0-1
Active	W1	W1	W1	L1
1st G, B2B	1-7	0-2	1-5	
2nd G, B2B	1-7	0-2	1-5	

		,		
	Overall Record	Home	Road	Overtime
November	2-10	1-4	1-6	0-0
December	1-10	0-5	1-5	0-0
January	4-7	2-2	2-5	0-1
February	2-5	2-2	0-3	0-0
March	3-6	2-5	1-1	0-0

NAZ Suns Regular Season Longest Streaks

	Overall	Home	Road	Overtime
Active	W1	W1	W1	L1
Winning	W3	W2	W2	
Winning	Jan. 12-19	Feb. 12-20	Jan. 12-15	
Losina	L14	L8	L8	L1
Losing	Dec. 4-Jan. 10	Nov. 20-Jan. 6	Dec. 6-Jan. 10	Jan. 22

NAZ Suns Regular Season Record When...

	Record		Record
Lead at end of the 1st quarter	7-17	Suns score less than 80 points	0-1
Trail at end of the 1st quarter	3-20	Suns score 80-89 points	0-8
Tied at end of the 1st quarter	2-1	Suns score 90-99 points	2-10
Lead at end of the 2nd quarter	8-11	Suns score 100-109 points	4-14
Trail at end of the 2nd quarter	3-26	Suns score 110-119 points	3-4
Tied at end of the 2nd quarter	1-1	Suns score 120+ points	3-1
Lead at end of the 3rd quarter	8-6	Opponent scores less than 80 points	
Trail at end of the 3rd quarter	3-30	Opponent scores 80-89 points	
Tied at end of the 3rd quarter	1-2	Opponent scores 90-99 points	5-7
Shoot higher FG% than opponent	11-10	Opponent scores 100-109 points	3-10
Shoot lower FG% than opponent	1-28	Opponent scores 110-119 points	3-15
Shoot 50% FG or higher	8-4	Opponent scores 120+ points	1-6
Commit more TO's than opponent	8-20	Suns outrebound opponent	7-9
Commit fewer TO's than opponent	3-14	Opponent outrebounds Suns	5-27





* Game was at the NBA G League Showcase in Las Vegas

NAZ Suns Game-By-Game Results

	in a came by came necession	
Opp. High Asts.		Goodwin- 11 Jones- 9
Opp. High Rebs.	Barry- 8 Matter- 10 Blossomgame- 11 Gleveland/Young- 9 Delgado/Motley- 16 Young 11 Mitrou-Long- 9 Gabriel- 11 Delgado- 20 Watanabe- 13 Putney- 8 Bates-Diop- 12 Moore- 14 Brimah- 11 Ochefu- 11 White- 13 Miller- 11 Miller- 13 Miller- 13 Degado- 20 Gorder- 10 Fair/Gates- 11 Humphries- 12 Jones- 13 Degado- 14 Liggins- 10 Comande- 8 Spalding- 17 Ewilliams- 16 Hampler- 10 Comande- 8 Spalding- 17 Ewilliams- 16 Fair/Gate- 10 Comande- 8 Spalding- 17 Solomon- 9 T. Williams- 16 Fefferson- 12 Conser- 13 Conser- 13 Spalding- 17 Solomon- 9 Solomon- 12 Grantham- 10 Lones- 12 Grantham- 12 Grantham- 12 Grantham- 12 Grantham- 14 Barge- 9 Daniels- 11 Walker- 19 Delgado- 20 Onuaku- 14 Walker- 8	Moore- 13 Jones- 8
Opp. High Pts.		Goodwin- 24 Harper- 20
Suns High Asts.	Melton- 15 Jok/Niles- 5 Jok/Niles- 6 Okobo- 8 Evans- 7 Evans- 7 Evans- 6 Evans- 6 Evans- 6 Evans- 6 Evans- 8 Obsoohan- 7 Obsoohan- 7 Obsoohan- 7 Obsoohan- 5 Obsoohan- 5 Obsoohan- 5 Obsoohan- 5 Evans- 8 Obsoohan- 7 Obsoohan- 7 Evans- 8 Obsoohan- 7 Obsoohan- 7 Obsoohan- 8 King- 8 Evans- 9 Miles- 9 Miles- 9 Miles- 9 Miles- 9 Miles- 9 Obsoohan- 8 King- 5 Obsoohan- 8 King- 7 Obsoohan- 8 Cvans- 9 Obsoohan- 9 Obsoohan- 9 Obsoohan- 9 Obsoohan- 10 Obsoohan- 9 Obsoohan- 10 Obsoohan- 10 Obsoohan- 10 Obsoohan- 10 Obsoohan- 10 Obsoohan- 12 Obsoo	Jones- 8 Jones- 14
Suns High Rebs.	Cooke/King-10 King-10 King-10 King-10 Cooke-14 Cooke-14 Cooke-14 Cooke-11 Cooke-10 C	Epps- 7 Jok- 15
p. W/L Rec. Suns High Pts.		A L 11-38 Epps- 22 L W 12-38 Epps- 23
Score Opp.	106-95 (0WM) 115-112 SCW 115-112 SCW 116-93 (0AS) 116-112 ACC 114-93 (0AS) 118-95 (0AS) 118-95 (0AS) 118-95 (0AS) 119-97 (0AS) 110-99 (0AS) 111-113 (0AS) 110-99 (0AS) 111-113 (0AS) 110-99 (0AS) 111-113 (0AS) 111-114 (0AS) 111-114 (0AS) 118-99 (0AS) 118-90 (0AS) 118	115-105 99-96
G Date	8 8 11/10	49 3/19 50 3/23



Margins of Victory/Defeat

OVERALL

Margins	1	2	3	4	5	6	7	8	9	10	11	12	13	14	15	16	17	18	19	20	21	22	23	24	25+
Won By	1	1	2	2	1		1							2											1
Lost By	1	1	2		1	3	3	5	1	5	3	3	1	1			2		1		2		1		2

HOME

Margins	1	2	3	4	5	6	7	8	9	10	11	12	13	14	15	16	17	18	19	20	21	22	23	24	25+
Won By	1		2	2	1																				1
Lost By		1	1			2	2	3	1	3	2		1	1											1

ROAD

Margins	1	2	3	4	5	6	7	8	9	10	11	12	13	14	15	16	17	18	19	20	21	22	23	24	25+
Won By		1					1				1			2											
Lost By	1		1		1	1	1	2		2	1	3					2		1		2		1		1

Largest Margin of Victory: 30 (3/10/19 vs. TEX) Largest Margin of Defeat: 40 (12/16/18 vs. MHU) Largest Comeback for Win: 19 (2/12/19 vs. RGV)

Largest Lead: 34 (3/10/19 vs. TEX)

Largest Deficit: 43 (12/16/18 vs. MHU)

Largest Blown Lead: 21 (11/20/18 vs. SLC)

Starting Lineups (24 Different Combinations)

Starting Five	Gms	Record	Starting Five	Gms	Record
Thompson, Epps, Stuteville, Jok, Jones	1	1-0	King, Epps, Stuteville, Jok, Obasohan	1	0-1
King, Thompson, Stuteville, Melton, Obasohan	1	1-0	King, Thompson, Stuteville, Jok, Jones	1	0-1
King, Thompson, Epps, Miles, Obasohan	2	1-1	Dixon, King, Stuteville, Miles, Okobo	1	0-1
King, Thompson, Epps, Okobo, Obasohan	2	1-1	King, Epps, Stuteville, Dixon, Okobo	1	0-1
King, Epps, Stuteville, Jok, Okobo	2	1-1	Dixon, Epps, Stuteville, Miles, Okobo	1	0-1
King, Ross, Cooke, Jok, Melton	2	1-1	Jok, Epps, Stuteville, Melton, Evans	1	0-1
King, Thompson, Stuteville, Jok, Obasohan	5	2-3	King, Thompson, Epps, Jok, Obasohan	2	0-2
King, Thompson, Stuteville, Jok, Evans	8	3-5	King, Thompson, Stuteville, Miles, Okobo	2	0-2
Jok, Epps, Stuteville, Dixon, Evans	5	1-4	Dixon, Epps, Stuteville, Miles, Evans	2	0-2
Jok, Thompson, Epps, Miles, Evans	1	0-1	King, Epps, Stuteville, Jok, Evans	2	0-2
King, Thompson, Epps, Miles, Evans	1	0-1	Jok, King, Cooke, Melton, Evans	2	0-2
King, Thompson, Epps, Evans, Obasohan	1	0-1	King, Thompson, Stuteville, Miles, Evans	3	0-3





NAZ Suns Offense

- Averaged 109.8 PPG over their last 15 contests compared to 99.3 PPG over the first 35 games
- Made tied 15th most three pointers per game (11.0)
- Over the last 15 games, averaged the fourth most free throw makes (19.7), the fifth most free throw attempts (25.6), the 10th most three-point makes (12.2)
- Had the seventh highest assist percentage (.601)
- Averaged the 16th most points off turnovers (18.4)
- December to March: 96.0 PPG to 109.4 PPG, .399 FG% to .458 FG%, .329
 3PT% to .345 3PT%, .692 FT% to .773 FT%, 40.9 RPG to 44.9 RPG, 20.5 APG to 26.8 APG

NAZ	CATEGORY	NAZ RANK
102.5	Points Per	27
38.0	FGM Per	27
85.6	FGA Per	27
.444	FG Pct	26
11.0	3PT FGM Per	15t
32.2	3PT FGA Per	15
.342	3PT FG Pct	18
15.4	FTM Per	25
20.8	FTA Per	24
.742	FT Pct	15
10.2	Off. Rebs Per	21
22.9	Assists Per	18
17.6	Turnovers Per	24

Year-Over-Year

	Teal-Over	-icai	
17-18	CATEGORY	18-19	± %
119.3	Points Per	102.5	-14.1
.466	FG Pct	.444	-2.2
.372	3PT FG Pct	.342	-3.0
.757	FT Pct	.742	-1.5
42.6	FGM Per	38.0	-10.8
91.5	FGA Per	85.6	-6.4
14.9	3PT FGM Per	11.0	-26.2
40.0	3PT FGA Per	32.2	-19.5
19.2	FTM Per	15.4	-19.8
25.3	FTA Per	20.8	-17.8
16.7	Turnovers Per	17.6	+5.4

29 100+ point games **11** 110+ point games **4** 120+ point games

2 130+ point games **0** 140+ point games **12** 50+ FG% games

58

NAZ Suns Defense

- Allowed the 10th fewest points per game (109.2)
- Allowed the sixth fewest field goal makes per game (39.4) and fourth fewest field goal attempts per game (85.8)
- Allowed tied ninth fewest assists per game (23.3)
- Earned tied 13th most steals per game (8.7)
- Had the 16th best defensive rating (108.2)
- Allowed the fourth fewest fast break points average (11.8), sixth fewest points in the paint average (47.7)

NAZ	CATEGORY	NAZ RANK
109.2	Points Per	10
39.4	FGM Per	6
85.8	FGA Per	4
.459	FG Pct	15
11.5	3PT FGM Per	18
32.1	3PT FGA Per	12
.359	3PT FG Pct	22
19.0	FTM Per	25
25.7	FTA Per	25
.739	FT Pct	7
46.1	Rebounds Per	16
23.3	Assists Per	9t
16.5	Forced TO's Per	16
8.7	Own Steals Per	13t
3.8	Own Blocks Per	27

Year-Over-Year

icai-over-icai					
16-17	CATEGORY	17-18	± %		
107.0	Points Per	118.3	+10.6		
.456	FG Pct	.487	+3.1		
.354	3PT FG Pct	.371	+1.7		
.745	FT Pct	.750	+0.5		
37.9	FGM Per	44.7	+17.9		
8.9	3PT FGM Per	11.7	+31.5		
22.2	FTM Per	17.2	-22.5		
44.8	Rebounds Per	47.6	+6.3		
18.2	Forced TO's	18.3	+0.5		
10.0	Own Steals Per	10.3	+3.0		
5.0	Own Blocks Per	4.1	-18.0		
			_		

38 100+ point games **25** 110+ point games **7** 120+ point games

0 130+ point games **0** 140+ point games **13** 50+ FG% games

NAZ Suns and Opponent Highs and Lows

SU	NS		OPPONENTS		
HIGH	LOW		HIGH	LOW	
135 vs. TEX on 3/10/19	79 vs. MHU on 12/16/18	Total Points	129 vs. RGV on 3/16/19	90, twice, last vs. STO on 1/29/19	
39 vs. SBL on 2/20/19	15 at OKL on 3/3/19	1Q Points	35, three times, last vs. ACC on 3/12/19	11 vs. SLC on 11/20/18	
37 vs. SBL on 3/23/19	13 at WCB on 12/19/18	2Q Points	38 vs. OKL on 3/1/19	19, three times, last at OKL on 3/3/19	
36 vs. ACC on 11/16/18	17 at AUS on 11/9/18	3Q Points	39 vs. RGV on 3/16/19	12 vs. SLC on 1/22/19	
45 vs. RGV on 2/12/19	10 vs. IWA on 3/19/19	4Q Points	37 at OKL on 3/3/19	16, twice, last at MHU on 2/8/19	
71 vs. SBL on 2/20/19	35 at WCB on 12/19/18	1H Points	71 vs. MHU on 12/16/18	37 vs. TEX on 3/10/19	
70 vs. TEX on 3/10/19	38, twice, last vs. IWA on 3/19/19	2H Points	70 at TEX on 1/25/19	36 vs. SLC on 1/22/19	
48, twice, last vs. RGV on 3/16/19	27 at MHU on 2/8/19	FGM	47, three times, last vs. IWA on 3/19/19	29 at CTN on 1/15/19	
99, twice, last at SBL on 12/29/18	72 at GRD on 1/10/19	FGA	105 at STO on 2/23/19	68 at AUS on 11/9/18	
54.8 vs. TEX on 1/19/19	34.4 at AUS on 11/9/18	FG%	57.0 at SCW on 12/30/18	32.6 at CTN on 1/15/19	
20 vs. SBL on 2/20/19	4 vs. ACC on 3/12/19	3-PT FGM	22 vs. DEL on 2/2/19	5, twice, last at STO on 2/23/19	
49 vs. ERI on 12/21/18	22 at IWA on 11/6/18	3-PT FGA	46 vs. DEL on 2/2/19	16 at SCW on 11/18/18	
50.0 at IWA on 11/6/18	14.8 vs. ACC on 3/12/19	3-PT FG%	59.3 at TEX on 1/25/19	19.2 at AUS on 12/6/18	
28 at MHU on 2/8/19	5 vs. IWA on 3/19/19	FTM	29, twice, last vs. OKL on 3/1/19	8 vs. GBO on 3/15/19	
38 vs. AUS on 12/4/18	8 vs. IWA on 3/19/19	FTA	39 vs. TEX on 1/19/19	13 at ACC on 1/2/19	
100.0 at TEX on 1/25/19	47.4 vs. LAK on 2/1/19	FT%	95.0 at RGV on 2/5/19	44.4 vs. GBO on 3/15/19	
55, twice, last vs. GBO on 3/15/19	24 at SCW on 11/18/18	Total Rebounds	62 vs. MHU on 12/16/18	32 at IWA on 11/6/18	
38 vs. TEX on 3/10/19	14 at ACC on 11/24/18	Assists	31, twice, last vs. RGV on 3/16/19	15 at WIS on 1/9/19	
19 at SBL on 12/29/18	3 vs. ACC on 11/16/18	Steals	16 vs. SCW on 11/13/18	3, twice, last vs. ACC on 3/12/19	
24 at CTN on 1/15/19	9 at ACC on 11/24/18	Turnovers	30 at SCW on 11/18/18	6 vs. ACC on 11/16/18	
11, twice, last at SBL on 3/5/19	0, three times, last vs. IWA on 3/19/19	Blocks	11 at AUS on 11/9/18	1, three times, last vs. ACC on 3/12/19	
68 vs. ACC on 3/12/19	26, three times, last vs. ERI on 12/21/18	Points in the Paint	68 vs. SCW on 11/13/18	26 vs. DEL on 2/2/19	
25 at SBL on 3/5/19	2, three times, last vs. SBL on 2/20/19	2nd Chance Points	29 vs. SBL on 2/20/19	3 vs. STO on 12/8/18	
36 vs. ACC on 11/16/18	2, twice, last at OKL on 3/3/19	Fast Break Points	35 at SXF on 11/7/18	4, five times, last vs. ACC on 3/12/19	
37 at SCW on 11/18/18	8 at SXF on 11/30/18	Points Off Turnovers	36 vs. SCW on 11/13/18	8 vs. IWA on 3/19/19	





NAZ Suns Individual Marks

Player	10+ pts	20+ pts	30+ pts	40+ pts	10+ rebs	10+ asts	Dbl-dbl	Trpl-dbl
Derek Cooke Jr.	7				8		6	
Daniel Dixon	14	1						
Aaron Epps	26	6			12		11	
Jawun Evans	23	8	3			1	1	
Peter Jok	33	10			2		2	
ShawnDre Jones	5					1	1	
George King	30	11			3		3	
Khadeem Lattin								
De'Anthony Melton	6	2				1	1	
Daxter Miles Jr.	24	5						
Retin Obasohan	19	5	1		2	3	4	1
Elie Okobo	9	4				2	2	
Trayvon Palmer	10				1		1	
LaQuinton Ross	4							
Eric Stuteville	14							
Hollis Thompson	27	10	1		2		2	

NAZ Suns Individual Game Leaders

PLAYER	PTS	REBS	ASTS	STLS	BLKS
Cooke		10		8	7
Dixon			2	5	3
Epps	6	18		2	17
Evans	8	1	17	9	4
Jok	8	4	1	11	2
Jones			3	1	1
King	14	7	3	6	10
Lattin					2
Melton	1	2	3	2	1
Miles	2	1	3	11	3
Mosby				1	
Obasohan	3	2	17	13	5
Okobo	3		6	4	2
Palmer		5	1	3	8
Ross				1	3
Stuteville		2		2	8
Thompson	8	7	3	1	4













NAZ Suns Individual Regular Season Bests

Points	33	3 times, last by Hollis Thompson vs. Rio Grande Valley on 3/16/19
Points (Quarter)	15	Daxter Miles Jr. (4th) vs. Rio Grande Valley on 2/12/19 and Peter Jok (3rd) at Iowa on 11/6/18
Points (Half)	22	Jawun Evans (1st) vs. South Bay on 2/20/19
Minutes	45	De'Anthony Melton vs. Santa Cruz on 11/3/18
FGM	13	Jawun Evans at Iowa on 12/1/18 and at Agua Caliente on 11/24/18
FGA	24	Jawun Evans at Agua Caliente on 11/24/18
3-PT FGM	6	Peter Jok at Santa Cruz on 12/30/18 and Aaron Epps vs. Santa Cruz on 11/13/18
3-PT FGA	14	Elie Okobo vs. Erie on 12/21/18
FTM	11	Jawun Evans vs. Memphis on 11/27/18
FTA	14	Retin Obasohan vs. Rio Grande Valley on 2/12/19
Off Rebounds	9	Aaron Epps vs. Rio Grande Valley on 2/12/19 and Derek Cooke Jr. at Agua Caliente on 11/24/18
Def Rebounds	15	Peter Jok vs. South Bay on 3/23/19
Total Rebounds	15	3 times, last by Peter Jok vs. South Bay on 3/23/19
Assists	15	De'Anthony Melton at Iowa on 11/6/18
Steals	8	Jawun Evans vs. Stockton on 12/8/18
Blocks	6	Aaron Epps at Stockton on 2/23/19

NAZ Suns Opponent Regular Season Bests

Points	47	Svi Mykhailiuk at South Bay on 12/29/18
Points (Quarter)	21	Scott Machado (4th) at South Bay on 3/5/19
Points (Half)	28	Scott Machado (2nd) at South Bay on 3/5/19
Minutes	45	Brandon Goodwin and Marquise Moore with Iowa at NAZ on 3/19/19
FGM	18	Angel Delgado with Agua Caliente at NAZ on 3/12/19
FGA	24	Cody Demps at Stockton on 2/23/19 and Brandon Goodwin with Memphis at NAZ on 11/27/18
3-PT FGM	8	Michael Frazier at Rio Grande Valley on 2/5/19
3-PT FGA	14	Michael Frazier at Rio Grande Valley on 2/5/19 and Jared Brownridge with Delaware at NAZ on 2/2/19
FTM	13	Ben Moore with Austin at NAZ on 12/4/18 and Yante Maten at Sioux Falls on 11/30/18
FTA	16	Wade Baldwin IV with Texas at NAZ on 1/19/19 and Michael Qualls at Wisconsin on 1/9/19
Off Rebounds	7	4 times, last by Daniel Ochefu and Caleb Swanigan at Stockton on 2/23/19
Def Rebounds	17	Angel Delgado at Agua Caliente on 11/24/18
Total Rebounds	20	Angel Delgado with Agua Caliente at NAZ on 3/12/19 and at Agua Caliente on 11/24/18
Assists	14	Gary Payton II at Rio Grande Valley on 2/5/19
Steals	7	Alex Caruso at South Bay on 12/29/18
Blocks	6	Amida Brimah with Austin at NAZ on 12/4/18







NAZ Suns Transactions

3/23- Phoenix Suns waive Jawun Evans...3/15- Phoenix Suns recall Elie Okobo from NAZ...3/14- Phoenix Suns assign Elie Okobo to NAZ...3/13- Phoenix Suns recall Elie Okobo from NAZ...3/8- Phoenix Suns assign Elie Okobo to NAZ...2/21- Phoenix Suns recall De'Anthony Melton from NAZ...2/20- Phoenix Suns assign De'Anthony Melton to NAZ...1/23- Acquire ShawnDre Jones from available player pool. Waive A.J. Mosby...1/15- Trade for Khadeem Lattin and the returning rights to Yanick Moreira from the Raptors 905 in exchange for Derek Cooke Jr....12/22-Phoenix Suns recall Elie Okobo from NAZ...12/18- Activate Hollis Thompson...12/17- Waive LaQuinton Ross. Trade for returning rights to Livio Jean-Charles and Hollis Thompson from the Austin Spurs in exchange for returning rights to Isaiah Canaan and Josh Gray...12/11- Phoenix Suns assign Elie Okobo to NAZ...12/10- Acquire Trayvon Palmer from available player pool...12/7- Phoenix Suns call up Jawun Evans, sign him to Two-Way contract...11/29- Phoenix Suns recall De'Anthony Melton from NAZ...11/27- Phoenix Suns assign De'Anthony Melton to NAZ...11/17- Phoenix Suns recall Elie Okobo from NAZ...11/13- Phoenix Suns assign Elie Okobo to NAZ...11/10- Phoenix Suns recall De'Anthony Melton from NAZ...11/5- Phoenix Suns assign De'Anthony Melton to NAZ...11/4- Phoenix Suns recall De'Anthony Melton. NAZ claims Jawun Evans, waives Tyrell Corbin...11/3-Phoenix Suns assign De'Anthony Melton to NAZ...11/1...Waive Tidjan Keita, Wayne McCullough and Shaquille Thomas to set 11-man Opening Night roster...10/29- Waive Anthony Lefeau and James Pegues...10/24- Daniel Dixon joins training camp roster...10/21- Announce 15-man training camp roster; Derek Cooke Jr., Tyrell Corbin, Aaron Epps, Peter Jok, Tidjan Keita, George King, Anthony Lefeau, Wayne McCullough, Daxter Miles Jr., A.J. Mosby, Retin Obasohan, James Pegues, LaQuinton Ross, Eric Stuteville and Shaquille Thomas...10/20- Made four selections in the 2018 NBA G League Draft; Aaron Epps (first round, sixth overall), Roddy Peters (first round, 16th overall), A.J. Mosby (second round, 36th overall) and LaQuinton Ross (second round, 51st overall). Trade for the draft rights to Daxter Miles Jr. and Iowa's original second round pick in the 2019 NBA G League Draft in exchange for the returning rights to Xavier Silas and the draft rights to Roddy Peters...10/19- Trade for the returning rights to Daniel Dixon from the Maine Red Claws in exchange for the returning rights to Archie Goodwin. Trade for the returning rights to Shaquille Thomas and Kuran Thomas, along with the sixth overall pick in the 2018 NBA G League Draft, from the Memphis Hustle in exchange for the returning rights to Shaquille Harrison and Rahlir Hollis-Jefferson

NAZ Suns Games Missed

Player	Injury/Illness/Reason	Dates Out	Games Missed/Record
Daniel Dixon	Left Foot Right Ankle	12/29/18-2/23/19 11/3/18	20/6-14 1/0-1
Retin Obasohan	Left Ankle Left Shoulder Right Lower Leg	3/16/19-3/23/19 1/22/19-1/26/19 11/3/18-11/27/18	3/1-2 3/0-3 11/2-9
Jawun Evans	Right Hip Two-Way	3/3/19-3/12/19 12/11/18-12/21/18, 1/26/19-2/12/19	4/2-2 12/2-10
George King	Two-Way Right Groin Right Leg	12/11/18, 3/19/19-3/23/19 11/27/18-12/4/18 11/23/18-11/24/18	3/1-2 4/1-3 2/0-2
Peter Jok	Left Foot Right Hand	3/5/19-3/12/19 12/6/18-12/13/18	3/2-1 4/0-4
Derek Cooke Jr.	Personal	12/29/18-1/12/19	7/1-6
ShawnDre Jones	Right Hand	3/16/19	1/0-1
Hollis Thompson	Illness	2/5/19	1/0-1
Daxter Miles Jr.	Illness	1/6/19	1/0-1
Aaron Epps	Right Ankle	11/3/18	1/0-1





CALL-UPS

2018-19 (1 Call-Up, 1 Player Call-Up)



Jawun Evans



Called up on: 12/7/18 NAZ Suns Season Stats Before Call-Up: 14 GP, 11 GS, 18.5 PPG (46.9 FG%), 5.0 APG, 4.1 RPG, 1.8 SPG



2017-18 (5 Call-Ups, 5 Player Call-Ups)



Xavier Silas



Called up on: 3/28/18
NAZ Suns Season Stats Before Call-Up:
43 GP, 42 GS, 18.4 PPG (43.8 FG%, 38.0
3FG%, 88.2 FT%), 4.1 RPG, 1.1 SPG





Shaquille Harrison



Called up on: 2/21/18
NAZ Suns Season Stats Before Call-Up:
36 GP, 7 GS, 11.0 PPG (46.4 FG%),
4.6 RPG, 3.6 APG, 1.9 SPG



2017-18 (5 Call-Ups, 5 Player Call-Ups)



Josh Gray



Called up on: 2/2/18

NAZ Suns Season Stats Before Call-Up: 45 GP, 28 GS, 19.4 PPG (45.4 FG%, 40.7 3FG%), 4.8 RPG, 6.6 APG, 2.4 SPG





Derrick Jones Jr.



Called up on: 12/31/17
NAZ Suns Season Stats Before Call-Up:
16 GP, 11 GS, 15.4 PPG (48.5 FG%),
7.2 RPG, 1.3 SPG, 1.9 BPG





Isaiah Canaan



Called up on: 12/13/17
NAZ Suns Season Stats Before Call-Up:
1 GP, 1 GS, 18.0 PPG (66.7 FG%, 75.0
3FG%), 3.0 RPG, 6.0 APG, 1.0 BPG





2016-17 (3 Call-Ups, 2 Player Call-Ups)



Elijah Millsap



Called up on: 4/9/17
NAZ Season Stats Before Call-Up:
50 GP, 50 GS, 19.8 PPG (42.8 FG%),
8.0 RPG, 4.0 APG, 2.1 SPG





Johnny O'Bryant



Called up on: 2/24/17 NAZ Season Stats Before Call-Up: 25 GP, 25 GS, 18.4 PPG (45.1 FG%, 37.8 3FG%, 78.1 FT%), 8.8 RPG, 1.0 SPG







Called up on: 1/26/17 NAZ Season Stats Before Call-Up: 24 GP, 24 GS, 18.5 PPG (45.6 FG%, 38.6 3FG%, 77.2 FT%), 8.8 RPG, 1.1 SPG





ASSIGNMENTS

2018-19 (8 Assignments, 2 Players)



Elie Okobo



Last assigned on: 3/14/19 4 Season Assignments NAZ Suns Season Stats: 9 GP, 9 GS, 18.1 PPG, 7.4 APG, 4.7 RPG, 1.3 SPG





De'Anthony Melton



Last assigned on: 2/20/19 4 Season Assignments NAZ Suns Season Stats: 6 GP, 6 GS, 18.5 PPG, 6.8 RPG, 6.5 APG, 1.7 SPG



2017-18 (14 Assignments, 4 Players)



Alan Williams



Last assigned on: 3/20/18
2 Season Assignments
NAZ Suns Season Stats:
3 GP, 3 GS, 16.0 PPG (46.8 FG%),
9.3 RPG, 1.0 SPG, 2.0 BPG



2017-18 (14 Assignments, 4 Players)



Chris McCullough



Last assigned on: 3/4/18 1 Season Assignment NAZ Suns Season Stats: 3 GP, 0 GS, 8.3 PPG (47.4 FG%, 50.0 3FG%), 4.0 RPG, 2.3 SPG, 1.0 BPG





Davon Reed



Last assigned on: 2/25/18 6 Season Assignments NAZ Suns Season Stats: 12 GP, 8 GS, 10.3 PPG (31.1 FG%, 79.1 FT%), 4.6 RPG, 3.0 APG





Derrick Jones Jr.



Last assigned on: 11/25/17 5 Season Assignments NAZ Suns Season Stats: 11 GP, 7 GS, 15.2 PPG (50.4 FG%), 7.2 RPG, 1.1 SPG, 1.8 BPG



2016-17 (9 Assignments, 4 Players)



Chris McCullough



Last assigned on: 3/3/17 1 Season Assignment NAZ Suns Season Stats: 12 GP, 6 GS, 10.9 PPG (44.9 FG%, 35.7 3FG%), 5.3 RPG





Derrick Jones Jr.



Last assigned on: 2/22/17 6 Season Assignments NAZ Suns Season Stats: 19 GP, 17 GS, 14.5 PPG (49.5 FG%), 5.6 RPG, 1.3 SPG, 1.6 BPG





Tyler Ulis



Last assigned on: 12/14/16 1 Season Assignment NAZ Suns Season Stats: 1 GP, 1 GS, 13.0 PPG (37.5 FG%), 3.0 RPG, 9.0 APG, 3.0 SPG





2016-17 (9 Assignments, 4 Players)



Alan Williams



Last assigned on: 12/14/16 1 Season Assignment NAZ Suns Season Stats: 1 GP, 1 GS, 20.0 PPG (50.0 FG%), 9.0 RPG, 1.0 SPG





TWO-WAY PLAYERS

2018-19 (1 Player)



George King



First Game on Two-Way: 11/3/18 Last Game on Two-Way: 3/16/19 NAZ Suns Two-Way Season Stats: 41 GP, 39 GS, 15.5 PPG (47.5 FG%, 42.9 3FG%, 82.0 FT%), 5.3 RPG



2017-18 (3 Players)



Alec Peters



First Game on Two-Way: 11/4/17 Last Game on Two-Way: 3/24/18 NAZ Suns Two-Way Season Stats: 35 GP, 35 GS, 17.6 PPG (46.6 FG%, 41.1 3FG%, 85.1 FT%), 7.2 RPG





Danuel House



First Game on Two-Way: 12/31/17 Last Game on Two-Way: 3/24/18 NAZ Suns Two-Way Season Stats: 20 GP, 12 GS, 18.2 PPG (46.9 FG%, 41.7 3FG%, 79.7 FT%), 5.0 RPG





2017-18 (3 Players)



Mike Young



First Game on Two-Way: 11/14/17 Last Game on Two-Way: 1/2/18 NAZ Suns Two-Way Season Stats: 19 GP, 14 GS, 11.6 PPG (46.1 FG%, 82.9 FT%), 6.1 RPG





DRAFT HISTORY



Anthony Lawrence II

2019

- Anthony Lawrence II, F, Miami, Florida (1st Round, 1st Overall)
- Keljin Blevins, G, Montana State (1st Round, 15th Overall)
- Jahmal McMurray, G, Southern Methodist (1st Round, 21st Overall)



2018

- Aaron Epps, F, Lousiana State (1st Round, 6th Overall)
- Roddy Peters, G, Nicholls State (1st Round, 16th Overall)
- Anthony "A.J." Mosby, G, Alcorn State (2nd Round, 36th Overall)
- LaQuinton Ross, F, Ohio State (2nd Round, 51st Overall)



2017

- Eric Stuteville, C, Sacramento State (1st Round, 1st Overall)
- Rahlir Hollis-Jefferson, F, Temple (1st Round, 6th Overall)
- Jay Wright, G, Louisiana-Lafayette (1st Round, 11th Overall)
- Northern Arizona passed on their pick (2nd Round, 35th Overall)



Michael Bryson

- 2016 Michael Bryson, G, UC Santa Barbara (1st Round, 8th Overall)
- Mikh McKinney, G, Sacramento State (2nd Round, 25th Overall)
- Greg Mays, F, Wisconsin-Green Bay (2nd Round, 30th Overall)
- Ralph Sampson III, C, Minnesota (5th Round, 86th Overall)





HONOR ROLL



Player of the Week

Josh Gray 1/1/18-1/7/18

Johnny O'Bryant 1/9/17-1/15/17





Player of the Month

Coach of the Month

Showcase Honors Mike Young 2018 Johnny O'Bryant 2017





All-Star Johnny O'Bryant 2017



Postseason





RECORDS

NAZ Suns Single-Game Records

NAZ Suns Individual Records

Most Points			
Game	42	Josh Gray at Texas	2/23/18
	41	Mike Young vs. Maine	2/2/18
	38	Josh Gray vs. South Bay	3/11/18
	38	Elijah Millsap at Reno	4/1/17
Half	26	Josh Gray (2nd) at Fort Wayne	11/26/17
	26	Xavier Silas (2nd) vs. Iowa	11/9/17
Quarter	19	Josh Gray (1st) at Texas	2/23/18
Most Field Goals	Made		
Game	16	Johnny O'Bryant at Los Angeles	12/30/16
	15	Mike Young at Santa Cruz	3/18/18
	15	Mike Young vs. Maine	2/2/18
Most Field Goals	Attemp	ted	
Game	30	Askia Booker at Los Angeles	11/23/16
	28	Elijah Millsap at Maine	2/9/17
	27	Askia Booker at Rio Grande Valley	11/14/17
Most Three-Poin	t Field G	oals Made	
Game	9	Alec Peters vs. Memphis	3/2/18
	9	Xavier Silas vs. Sioux Falls	3/12/17
	8	Alec Peters at Rio Grande Valley	11/14/17
Most Three-Poin	t Field G	oals Attempted	
Game	17	Alec Peters vs. Memphis	3/2/18
	15	Xavier Silas at South Bay	1/31/18
	15	Alec Peters at Memphis	12/31/17
	15	Askia Booker vs. South Bay	12/5/17
	15	Askia Booker at Rio Grande Valley	11/14/17
Most Free Throv	vs Made		
Game	14	Archie Goodwin vs. Santa Cruz	2/3/18
	14	Elijah Millsap vs. Texas	12/18/16
	13	Xavier Silas vs. Iowa	11/9/17
	13	Elijah Millsap vs. Sioux Falls	3/12/17





Most Free Throws Attempted

Most Free Inrov	vs Attern	pteu	
Game	19	Elijah Millsap vs. Texas	12/18/16
	18	Archie Goodwin vs. Santa Cruz	2/3/18
	14	Retin Obasohan vs. Rio Grande Valley	2/12/19
	14	Archie Goodwin vs. Reno	2/27/18
	14	Xavier Silas vs. Iowa	11/9/17
	14	Elijah Millsap vs. Sioux Falls	3/12/17
	14	Elijali Milisap vs. Sloux Falis	3/12/17
Most Total Rebo	unds		
Game	17	Elijah Millsap at Maine	2/9/17
	17	Johnny O'Bryant vs. Grand Rapids	1/14/17
	17	Johnny O'Bryant vs. Oklahoma City	1/10/17
Most Offensive	Rebound	s	
Game	9	Aaron Epps vs. Rio Grande Valley	2/12/19
	9	Derek Cooke Jr. at Agua Caliente	11/24/18
	9	Alan Williams vs. Sioux Falls	3/24/18
	9	Lavoy Allen at Memphis	2/21/18
	9	Derek Cooke Jr. vs. Santa Cruz	2/4/17
	9	Derek Cooke Jr. at Los Angeles	11/23/16
	3	Derek cooke ii. at 203 Aligeres	11/25/10
Most Defensive	Rebound	ls	
Game	15	Peter Jok vs. South Bay	3/23/19
	14	Elijah Millsap at Maine	2/9/17
	13	Johnny O'Bryant vs. Grand Rapids	1/14/17
	13	Elijah Millsap vs. Oklahoma City	12/23/16
Most Assists			
Game	15	De'Anthony Melton at Iowa	11/6/18
	14	ShawnDre Jones vs. South Bay	3/23/19
	14 14	ShawnDre Jones vs. South Bay	3/23/19 12/21/18
	14	Elie Okobo vs. Erie	12/21/18
Most Steals		•	
Most Steals	14 14	Elie Okobo vs. Erie Josh Gray at Sioux Falls	12/21/18 12/29/17
Most Steals Game	14 14	Elie Okobo vs. Erie Josh Gray at Sioux Falls Jawun Evans vs. Stockton	12/21/18 12/29/17 12/8/18
	14 14 8 7	Elie Okobo vs. Erie Josh Gray at Sioux Falls Jawun Evans vs. Stockton Archie Goodwin vs. Sioux Falls	12/21/18 12/29/17 12/8/18 3/23/18
	14 14 8 7 7	Elie Okobo vs. Erie Josh Gray at Sioux Falls Jawun Evans vs. Stockton Archie Goodwin vs. Sioux Falls Josh Gray at Reno	12/21/18 12/29/17 12/8/18 3/23/18 1/5/18
	14 14 8 7 7	Elie Okobo vs. Erie Josh Gray at Sioux Falls Jawun Evans vs. Stockton Archie Goodwin vs. Sioux Falls Josh Gray at Reno Shaquille Harrison at Oklahoma City	12/21/18 12/29/17 12/8/18 3/23/18 1/5/18 12/19/17
	14 14 8 7 7	Elie Okobo vs. Erie Josh Gray at Sioux Falls Jawun Evans vs. Stockton Archie Goodwin vs. Sioux Falls Josh Gray at Reno	12/21/18 12/29/17 12/8/18 3/23/18 1/5/18
	14 14 8 7 7	Elie Okobo vs. Erie Josh Gray at Sioux Falls Jawun Evans vs. Stockton Archie Goodwin vs. Sioux Falls Josh Gray at Reno Shaquille Harrison at Oklahoma City	12/21/18 12/29/17 12/8/18 3/23/18 1/5/18 12/19/17
Game	14 14 8 7 7	Elie Okobo vs. Erie Josh Gray at Sioux Falls Jawun Evans vs. Stockton Archie Goodwin vs. Sioux Falls Josh Gray at Reno Shaquille Harrison at Oklahoma City	12/21/18 12/29/17 12/8/18 3/23/18 1/5/18 12/19/17
Game Most Blocks	14 14 8 7 7 7	Elie Okobo vs. Erie Josh Gray at Sioux Falls Jawun Evans vs. Stockton Archie Goodwin vs. Sioux Falls Josh Gray at Reno Shaquille Harrison at Oklahoma City Josh Gray at Salt Lake City	12/21/18 12/29/17 12/8/18 3/23/18 1/5/18 12/19/17 11/18/16
Game Most Blocks	14 14 8 7 7 7	Elie Okobo vs. Erie Josh Gray at Sioux Falls Jawun Evans vs. Stockton Archie Goodwin vs. Sioux Falls Josh Gray at Reno Shaquille Harrison at Oklahoma City Josh Gray at Salt Lake City Alex Davis vs. Los Angeles	12/21/18 12/29/17 12/8/18 3/23/18 1/5/18 12/19/17 11/18/16
Game Most Blocks	14 14 8 7 7 7 7	Elie Okobo vs. Erie Josh Gray at Sioux Falls Jawun Evans vs. Stockton Archie Goodwin vs. Sioux Falls Josh Gray at Reno Shaquille Harrison at Oklahoma City Josh Gray at Salt Lake City Alex Davis vs. Los Angeles Aaron Epps at Stockton	12/21/18 12/29/17 12/8/18 3/23/18 1/5/18 12/19/17 11/18/16 3/3/17 2/23/19
Game Most Blocks	14 14 8 7 7 7 7 7	Elie Okobo vs. Erie Josh Gray at Sioux Falls Jawun Evans vs. Stockton Archie Goodwin vs. Sioux Falls Josh Gray at Reno Shaquille Harrison at Oklahoma City Josh Gray at Salt Lake City Alex Davis vs. Los Angeles Aaron Epps at Stockton Mike Young at Erie	12/21/18 12/29/17 12/8/18 3/23/18 1/5/18 12/19/17 11/18/16 3/3/17 2/23/19 1/10/18
Game Most Blocks Game	14 14 8 7 7 7 7 7 6 5 5 5	Elie Okobo vs. Erie Josh Gray at Sioux Falls Jawun Evans vs. Stockton Archie Goodwin vs. Sioux Falls Josh Gray at Reno Shaquille Harrison at Oklahoma City Josh Gray at Salt Lake City Alex Davis vs. Los Angeles Aaron Epps at Stockton Mike Young at Erie Derrick Jones Jr. vs. Windy City	12/21/18 12/29/17 12/8/18 3/23/18 1/5/18 12/19/17 11/18/16 3/3/17 2/23/19 1/10/18 2/22/17
Most Blocks Game Most Minutes P	14 14 8 7 7 7 7 6 5 5 5	Elie Okobo vs. Erie Josh Gray at Sioux Falls Jawun Evans vs. Stockton Archie Goodwin vs. Sioux Falls Josh Gray at Reno Shaquille Harrison at Oklahoma City Josh Gray at Salt Lake City Alex Davis vs. Los Angeles Aaron Epps at Stockton Mike Young at Erie Derrick Jones Jr. vs. Windy City Derrick Jones Jr. at Sioux Falls	12/21/18 12/29/17 12/8/18 3/23/18 1/5/18 12/19/17 11/18/16 3/3/17 2/23/19 1/10/18 2/22/17 12/25/16
Game Most Blocks Game	14 14 8 7 7 7 7 6 5 5 5 5	Elie Okobo vs. Erie Josh Gray at Sioux Falls Jawun Evans vs. Stockton Archie Goodwin vs. Sioux Falls Josh Gray at Reno Shaquille Harrison at Oklahoma City Josh Gray at Salt Lake City Alex Davis vs. Los Angeles Aaron Epps at Stockton Mike Young at Erie Derrick Jones Jr. vs. Windy City Derrick Jones Jr. at Sioux Falls Elijah Millsap at Los Angeles	12/21/18 12/29/17 12/8/18 3/23/18 1/5/18 12/19/17 11/18/16 3/3/17 2/23/19 1/10/18 2/22/17 12/25/16
Most Blocks Game Most Minutes P	14 14 8 7 7 7 7 6 5 5 5 5 8	Elie Okobo vs. Erie Josh Gray at Sioux Falls Jawun Evans vs. Stockton Archie Goodwin vs. Sioux Falls Josh Gray at Reno Shaquille Harrison at Oklahoma City Josh Gray at Salt Lake City Alex Davis vs. Los Angeles Aaron Epps at Stockton Mike Young at Erie Derrick Jones Jr. vs. Windy City Derrick Jones Jr. at Sioux Falls Elijah Millsap at Los Angeles Derrick Jones Jr. at Sioux Falls	12/21/18 12/29/17 12/8/18 3/23/18 1/5/18 12/19/17 11/18/16 3/3/17 2/23/19 1/10/18 2/22/17 12/25/16
Most Blocks Game Most Minutes P	14 14 8 7 7 7 7 6 5 5 5 5	Elie Okobo vs. Erie Josh Gray at Sioux Falls Jawun Evans vs. Stockton Archie Goodwin vs. Sioux Falls Josh Gray at Reno Shaquille Harrison at Oklahoma City Josh Gray at Salt Lake City Alex Davis vs. Los Angeles Aaron Epps at Stockton Mike Young at Erie Derrick Jones Jr. vs. Windy City Derrick Jones Jr. at Sioux Falls Elijah Millsap at Los Angeles	12/21/18 12/29/17 12/8/18 3/23/18 1/5/18 12/19/17 11/18/16 3/3/17 2/23/19 1/10/18 2/22/17 12/25/16







NAZ Suns Team Records - Highs

Most Points			
Game	144	vs. South Bay	12/5/17
	141	vs. Sioux Falls	3/24/18
	141	vs. Iowa	11/9/17
First Half	78	at Long Island	2/13/17
Second Half	83	vs. Reno	12/3/16
First Quarter	44	at Greensboro	11/30/17
Second Quarter	44	vs. Sioux Falls	3/24/18
Third Quarter	46	vs. Reno	12/3/16
Fourth Quarter	45	vs. Rio Grande Valley	2/12/19
Most Field Goals	Made		
Game	53	vs. Sioux Falls	3/23/18
	53	vs. South Bay	12/5/17
	52	vs. South Bay	3/11/18
	52	at Texas	2/23/18
	52	at Los Angeles	11/23/16
Most Field Goals	Attempt	ed	
Game	113	at Los Angeles	11/23/16
	110	at Sioux Falls	12/29/17
	109	vs. Sioux Falls	3/24/18
Most Three-Poin	t Field Go	oals Made	
Game	23	vs. Santa Cruz	12/12/17
	23	at Greensboro	11/30/17
	22	vs. Agua Caliente	1/26/18
	22	vs. Oklahoma City	1/23/18
	22	vs. South Bay	12/5/17
Most Three-Poin	t Field Go	oals Attempted	
Game	54	vs. Memphis	3/2/18
	54	vs. Oklahoma City	1/23/18
	53	at Memphis	12/31/17
	53	vs. South Bay	12/5/17
Most Free Throw	s Made		
Game	42	vs. Santa Cruz	2/3/18
	37	vs. Iowa	11/9/17
	35	at Iowa	3/25/17
Most Free Throw	s Attemp	oted	
Game	54	vs. Santa Cruz	2/3/18
	45	vs. Rio Grande Valley	2/6/18
	44	at Iowa	3/25/17





Most	Total	Reh	ounds
IVIUSE	IULa	neu	ounus

Game	60	vs. Sioux Falls	3/24/18
	59	at Delaware	11/28/17
Most Offensi	⁵⁹ ve Reboui	vs. Grand Rapids	1/14/17

22	vs. Sioux Falls	3/24/18
21	vs. Santa Cruz	2/4/17
20	at Texas	3/9/17
20	vs. Santa Cruz	12/14/16
	21 20	21 vs. Santa Cruz 20 at Texas

Most Defensive Rebounds

Game	48	vs. Grand Rapids	1/14/17
	45	at Canton	1/15/19
	45	vs. Canton	1/12/18

Most Assists

Game	38	vs. Texas	3/10/19
	35	vs. Sioux Falls	3/23/18
	34	at Sioux Falls	12/29/17

Most Steals

Game	21	at Oklahoma City	12/19/17
	20	vs. Sioux Falls	3/23/18
	19	at South Bay	12/29/18

Most Blocks

Game	12	vs. Los Angeles	3/3/17
	12	at Sioux Falls	12/25/16
	11	at South Bay	3/5/19
	11	at Stockton	2/23/19
	11	at Erie	1/10/18

Most Turnovers

Game	28	vs. Iowa	11/9/17
	24	at Canton	1/15/19
	24	at Oklahoma City	12/19/17

Highest Field Goal Percentage

Game	.581	at Agua Caliente	2/11/18
	.559	vs. South Bay	3/11/18
	.548	vs. Texas	1/19/19

Highest Three-Point Field Goal Percentage

Game	.548	at Greensboro	11/30/17
	.545	vs. Fort Wayne	3/15/17
	.542	vs. Maine	2/2/18

Highest Free Throw Percentage

Game	1.000	at Texas	1/25/19
	1.000	at Memphis	12/31/17
	.941	at Iowa	12/15/17





BUILT BY BASKETBALL

Most	Points	in t	he Pa	aint
------	--------	------	-------	------

Game 84 vs. Sioux Falls 3/23/18

Most 2nd Chance Points

Game 29 vs. South Bay 12/5/17

Most Fast Break Points

Game 36 vs. Agua Caliente 11/16/18

36 vs. Sioux Falls 3/23/18

Most Points Off Turnovers

Game 38 at Long Island 2/13/17

NAZ Suns Team Records - Lows

Fewest Points

Game	79 81	vs. Memphis at Austin	12/16/18 12/6/18
	84	vs. Stockton	12/8/18
First Half	35	at Windy City	12/19/18
Second Half	33	at Maine	2/9/17
First Quarter	15	at Oklahoma City	3/3/19
	15	at Austin	2/24/17
Second Quarter	13	at Windy City	12/19/18
Third Quarter	12	at Oklahoma City	12/19/17
Fourth Quarter	10	vs. Iowa	3/19/19

Fewest Field Goals Made

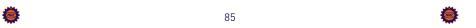
Game	27	at Memphis	2/8/19
	29	vs. Memphis	12/16/18
	30	vs. Stockton	12/8/18
	30	at Austin	12/6/18
	30	at Oklahoma City	12/19/17
	30	at Austin	1/26/17

Fewest Field Goals Attempted

Game	72	at Grand Rapids	1/10/19
	73	at Salt Lake City	11/18/17
	73	vs. Iowa	12/10/16

Fewest Three-Point Field Goals Made

i cwest iiii		cia doais iriaac	
Game	3	vs. Sioux Falls	11/27/16
	4	vs. Agua Caliente	3/12/19
	5	at Texas	1/25/19
	5	vs. Stockton	12/8/18
	5	at Agua Caliente	11/24/18
	5	at Agua Caliente	2/11/18
	5	vs. Reno	11/25/16
	5	at Salt Lake City	11/18/16



Fowest	Three-Point	Field	Goals	Attempted
rewesi	Tillee-Polli	. rieiu	Guais	Allembled

Game	12	at Salt Lake City	11/18/16
	14	vs. Sioux Falls	11/27/16
	16	at Westchester	2/11/17

Fewest Free Throws Made

Game	5	vs. Iowa	3/19/19
	5	at Sioux Falls	12/25/16
	6	vs. Salt Lake City	11/20/18

Fewest Free Throws Attempted

Game	7	at Memphis	12/31/17
	8	vs. Iowa	3/19/19
	11	vs. Salt Lake City	11/20/18
	11	vs. Santa Cruz	11/13/18

Fewest Total Rebounds

Game	24	at Santa Cruz	11/18/18
	26	at Santa Cruz	12/30/18
	26	vs. Memphis	12/16/18
	26	at Santa Cruz	2/28/18

Fewest Offensive Rebounds

Game	3	vs. South Bay	2/20/19
	5	vs. Stockton	1/29/19
	5	vs. Memphis	12/16/18
	5	at Santa Cruz	11/18/18
	5	vs. Raptors	3/16/18
	5	at Santa Cruz	2/28/18
	5	at Agua Caliente	2/11/18
	5	vs. Santa Cruz	2/3/18

Fewest Defensive Rebounds

Game	17	at Rio Grande Valley	3/19/17
	19	at Santa Cruz	12/30/18
	19	at Santa Cruz	11/18/18

Fewest Assists

Game	8	vs. Salt Lake City	2/1/17
	9	at Austin	1/26/17
	10	at Iowa	1/28/17

Fewest Steals

Game	3	vs. Agua Caliente	11/16/18
	3	vs. Memphis	3/2/18
	4	at Oklahoma City	3/3/19
	4	at Sioux Falls	11/30/18
	4	vs. Los Angeles	2/26/17





BUILTBYBASKETBALL

Eas	vest	D	امدا	
re\	vest	D	IOCI	(5

Game	0	vs. Iowa	3/19/19
	0	vs. Agua Caliente	3/12/19
	0	vs. Lakeland	2/1/19
	0	vs. Agua Caliente	11/4/17
	0	vs. Iowa	11/12/16

Fewest Turnovers

Game	6	vs. Memphis	3/2/18
	8	at Rio Grande Valley	3/17/17
	8	vs. Santa Cruz	2/4/17

Lowest Field Goal Percentage

Game	.344	at Austin	11/9/18
	.346	at Maine	2/9/17
	.349	vs. Memphis	12/16/18
	.349	at Oklahoma City	12/19/17

Lowest Three-Point Field Goal Percentage

Game	.148	vs. Agua Caliente	3/12/19
	.171	at Austin	11/9/18
	.185	at Agua Caliente	1/24/18

Lowest Free Throw Percentage

Game	.417	at Sioux Falls	12/25/16
	.474	vs. Lakeland	2/1/19
	.500	at Salt Lake City	12/13/18

Fewest Points in the Paint

Game	26	vs. Erie	12/21/18
	26	vs. Memphis	12/16/18
	26	vs. Austin	12/4/18

Fewest 2nd Chance Points

Game	2	vs. South Bay	2/20/19
	2	at Santa Cruz	11/18/18
	2	vs. Santa Cruz	11/13/18

Fewest Fast Break Points

C	0	at Calt Laba City	11/29/16
Game	()	at Salt Lake City	11/79/16

Fewest Points Off Turnovers

Game	_	vs. Los Angeles	2/26/17



NAZ Suns Opponent Single-Game Records

NAZ Suns Opponent Individual Records

Most Points			
Game	47 40 40	Svi Mykhailiuk at South Bay Angel Delgado (Agua Caliente) at NAZ Jabari Brown at Santa Cruz	12/29/18 3/12/19 3/18/18
Half	29	Walter Lemon Jr. (1st) at Fort Wayne	11/26/17
Quarter	22	Pe'Shon Howard (4th) at Reno	4/1/17
Most Field Goals	Made		
Game	18 16 16	Angel Delgado (Agua Caliente) at NAZ Svi Mykhailiuk at South Bay Walter Lemon Jr. at Fort Wayne	3/12/19 12/29/18 11/26/17
Most Field Goals	Attempt	ed	
Game	28 27 26	Darrun Hilliard (Austin) at NAZ RJ Hunter at Rio Grande Valley Manny Harris at Texas	11/21/17 1/2/18 3/9/17
Most Three-Poin	t Field G	oals Made	
Game	8 8 8 8	Michael Frazier at Rio Grande Valley Omari Johnson (Memphis) at NAZ Omari Johnson at Memphis Bryce Alford (Oklahoma City) at NAZ Milton Doyle (Long Island) at NAZ	2/5/19 3/2/18 2/21/18 1/23/18 11/16/17
Most Three-Poin	t Field G	oals Attempted	
Game	17 16 15 15	RJ Hunter at Rio Grande Valley Bryce Alford (Oklahoma City) at NAZ Jabari Brown at Santa Cruz Ike Nwamu	1/2/18 1/23/18 3/18/18 12/29/17
Most Free Throw	s Made		
Game	14 13 13 13	Melo Trimble (Iowa) at NAZ Ben Moore (Austin) at NAZ Yante Maten at Sioux Falls Vander Blue at Los Angeles	11/9/17 12/4/18 11/30/18 12/30/16





BUILTWBASKETBALL

Most Free T	hrows Att	empted
--------------------	-----------	--------

Widst Free Timov	o Acceni	J.C.u	
Game	18	Terrence Jones (Santa Cruz) at NAZ	2/3/18
	18	Vander Blue at Los Angeles	11/23/16
	16	Wade Baldwin IV (Texas) at NAZ	1/19/19
	16	Michael Qualls at Wisconsin	1/9/19
	16	Jalen Jones at Greensboro	11/30/17
	16	Vander Blue at Los Angeles	12/30/16
	10	variaci biae at 2007 iligeres	12,50,10
Most Total Rebo	unds		
Game	20	Angel Delgado (Agua Caliente) at NAZ	3/12/19
	20	Angel Delgado at Agua Caliente	11/24/18
	19	Chris Boucher at Santa Cruz	2/28/18
Most Offensive I	Rebound	5	
Game	9	Chris Boucher at Santa Cruz	2/28/18
Guine	8	Michael Holyfield at South Bay	2/9/18
	8	Jack Cooley at Reno	1/27/18
	O	Jack Cooley at Nello	1/2//18
Most Defensive	Rebound	s	
Game	17	Angel Delgado at Agua Caliente	11/24/18
	15	Angel Delgado (Agua Caliente) at NAZ	3/12/19
	15	Travis Wear at South Bay	1/31/18
		•	
Most Assists			
Game	17	Scott Machado at South Bay	2/9/18
	14	Gary Payton II at Rio Grande Valley	2/5/19
	13	Larry Drew II at Sioux Falls	3/26/17
Most Steals		•	
	7	Alex Course at Courth Dov	12/20/10
Game	7	Alex Caruso at South Bay	12/29/18
	6	Stephaun Branch at South Bay	1/31/18
	5	12 tied, last by Richard Solomon at South Bay	1/26/19
Most Blocks			
Game	6	Amida Brimah (Austin) at NAZ	12/4/18
	6	Isaiah Hicks (Westchester) at NAZ	12/10/17
	5	11 tied, last by CJ Fair at Windy City	12/19/18
Most Minutes Pl	ayed	, , , , , , , , , , , , , , , , , , , ,	
Game	51	Briante Weber at Sioux Falls	12/25/16
Gaille			
	48	Anthony Brown (Iowa) at NAZ	11/11/17
	47	Amile Jefferson (Iowa) at NAZ	11/9/17



NAZ Suns Opponent Team Records - Highs

Most Points				
Game	148	South Bay at NAZ	12/5/17	
	142	at Reno	1/27/18	
	142	at Los Angeles	11/23/16	
First Half	80	at Reno	1/27/18	
Second Half	75	at Texas	3/7/17	
First Quarter	43	at South Bay	1/31/18	
Second Quarter	40	at Reno	1/27/18	
Third Quarter	44	Los Angeles at NAZ	2/26/17	
Fourth Quarter	48	at Agua Caliente	12/8/17	
Most Field Goals				
Game	57	Sioux Falls at NAZ	3/24/18	
	56	at Santa Cruz	2/28/18	
	56	South Bay at NAZ	12/5/17	
Most Field Goals	•			
Game	111	Sioux Falls at NAZ	3/24/18	
	110	at South Bay	1/31/18	
	108	South Bay at NAZ	12/5/17	
	108	at Sioux Falls	12/25/16	
Most Three-Poin	t Field G	oals Made		
Game	22	Delaware at NAZ	2/2/19	
	19	Salt Lake City at NAZ	1/20/18	
	19	Oklahoma City at NAZ	12/22/17	
	19	South Bay at NAZ	12/5/17	
Most Three-Poin	t Field G	oals Attempted		
Game	51	Oklahoma City at NAZ	12/22/17	
	46	Delaware at NAZ	2/2/19	
	45	Rio Grande Valley at NAZ	3/16/19	
Most Free Throv	vs Made			
Game	38	at Los Angeles	11/23/16	
	38	Iowa at NAZ	11/12/16	
	33	Iowa at NAZ	11/9/17	
Most Free Throws Attempted				
Game	52	at Los Angeles	11/23/16	
	47	Rio Grande Valley at NAZ	12/9/16	
	46	Iowa at NAZ	11/12/16	
Most Total Rebo	unds			
Game	65	at Santa Cruz	2/28/18	
	62	Memphis at NAZ	12/16/18	
	60	at Stockton	2/23/19	





Most	Offensive	Rebounds
IVIOST	Umensive	Repounds

Game	25	at Long Island	2/13/17
	24	at Stockton	2/23/19
	24	at Erie	1/10/18

Most Defensive Rebounds

Game	49	at Santa Cruz	2/28/18
	48	Memphis at NAZ	12/16/18
	46	at Agua Caliente	11/24/18

Most Assists

Game	37	at South Bay	1/31/18
	35	South Bay at NAZ	12/5/17
	35	at Sioux Falls	3/26/17

Most Steals

Game	16	Santa Cruz at NAZ	11/13/18
	16	at Oklahoma City	12/19/17
	15	at Oklahoma City	1/26/19
	15	Memphis at NAZ	11/27/18
	15	Rio Grande Valley at NAZ	2/6/18
	15	Iowa at NAZ	11/9/17

Most Blocks

Game	14	at Sioux Falls	12/29/17
	12	at Salt Lake City	3/9/18
	11	at Austin	11/9/18
	11	at Santa Cruz	12/16/16

Most Turnovers

Game	30	at Santa Cruz	11/18/18
	29	at South Bay	12/29/18
	28	Sioux Falls at NAZ	3/23/18
	28	at Rio Grande Valley	11/14/17
	28	at Los Angeles	11/23/16

Highest Field Goal Percentage

Game	.607	at Austin	1/26/17
	.602	at Santa Cruz	2/28/18
	.588	Salt Lake City at NA7	1/20/18

Highest Three-Point Field Goal Percentage

Game	.609	at Austin	1/26/17
	.593	at Texas	1/25/19
	.579	Reno at NAZ	2/27/18

Highest Free Throw Percentage

Game	1.000	at South Bay	1/31/18
	1.000	at Iowa	12/15/17
	.950	at Rio Grande Valley	2/5/19





Most Points in the Paint

Game 84 Sioux Falls at NAZ 3/24/18

Most 2nd Chance Points

Game 33 at Reno 1/27/18

Most Fast Break Points

Game 37 at Rio Grande Valley 3/17/17

Most Points Off Turnovers

Game 40 at Texas 12/16/17

NAZ Suns Opponent Team Records - Lows

Fewest Points

Game	78	at Salt Lake City	11/29/16
	80	at Salt Lake City	11/18/16
	85	at Oklahoma City	3/5/17
	85	Reno at NAZ	11/25/16
First Half Second Half	37	Texas at NAZ	3/10/19
	37	at Salt Lake City	11/29/16
	37	Sioux Falls at NAZ	11/27/16
	33	at Salt Lake City	11/18/16
First Quarter	11	Salt Lake City at NAZ	11/20/18
Second Quarter	12	at Reno	1/7/17
Third Quarter	12	Salt Lake City at NAZ	1/22/19
Fourth Quarter	13	at Oklahoma City	3/5/17

Fewest Field Goals Made

Game	26	Sioux Falls at NAZ	11/27/16
	27	at Salt Lake City	11/29/16
	27	at Salt Lake City	11/18/16

Fewest Field Goals Attempted

Game	68	at Austin	11/9/18
	69	Stockton at NAZ	12/8/18
	70	at Oklahoma City	3/5/17

Fewest Three-Point Field Goals Made

Game	4	Windy City at NAZ	2/22/17
	5	at Stockton	2/23/19
	5	at Austin	12/6/18
	5	Fort Wayne at NAZ	3/15/17
	5	at Greensboro	2/14/17
	5	at Rio Grande Valley	1/7/17
	5	at Sioux Falls	12/25/16





Game	14	at Los Angeles	12/30/16
	15	Austin at NAZ	1/20/17
	16	at Santa Cruz	11/18/18

Fewest Free Throws Made

Game	3	Sioux Falls at NAZ	3/23/18
	6	Austin at NAZ	11/21/17
	7	at Erie	1/10/18
	7	at Austin	1/26/17

Fewest Free Throws Attempted

Game	4	Sioux Falls at NAZ	3/23/18
	8	at Iowa	12/15/17
	9	Austin at NAZ	11/21/17
	9	at Austin	1/26/17

Fewest Total Rebounds

Game	32	at Iowa	11/6/18
	32	at Delaware	2/7/17
	33	Iowa at NAZ	11/9/17

Fewest Offensive Rebounds

Game	3	at Oklahoma City	3/5/17
	4	at Austin	11/9/18
	5	Sioux Falls at NAZ	1/6/19
	5	Santa Cruz at NAZ	2/4/17
	5	Reno at NAZ	11/25/16

Fewest Defensive Rebounds

Game	22	Iowa at NAZ	11/9/17
	24	Iowa at NAZ	12/10/16
	25	Rio Grande Valley at NAZ	3/16/19
	25	at Iowa	11/6/18
	25	Fort Wayne at NAZ	3/15/17

Fewest Assists

Game	8	at Salt Lake City	11/18/16
	9	Oklahoma City at NAZ	12/23/16
	9	Reno at NAZ	12/3/16

Fewest Steals

Game	2	at Lakeland	12/2/17
	2	Iowa at NAZ	11/12/16
	3	Agua Caliente at NAZ	3/12/19
	3	Capital City at NAZ	12/11/18
	3	Memphis at NAZ	3/2/18
	3	Iowa at NAZ	12/10/16
	3	Reno at NAZ	12/3/16



Fewest	Bl	locks
---------------	----	-------

0	Salt Lake City at NAZ	1/20/18
1	Agua Caliente at NAZ	3/12/19
1	Texas at NAZ	3/10/19
1	Agua Caliente at NAZ	11/16/18
1	at Salt Lake City	11/18/17
1	Iowa at NAZ	11/9/17
	1	 Agua Caliente at NAZ Texas at NAZ Agua Caliente at NAZ at Salt Lake City

Fewest Turnovers

Game	6	Agua Caliente at NAZ	11/16/18
	8	Texas at NAZ	3/21/18
	10	at Rio Grande Valley	2/5/19
	10	at Salt Lake City	12/13/18
	10	at Iowa	12/1/18
	10	Los Angeles at NAZ	2/26/17

Lowest Field Goal Percentage

Game	.326	at Canton	1/15/19
	.333	Sioux Falls at NAZ	11/27/16
	.360	Canton at NAZ	1/12/18

Lowest Three-Point Field Goal Percentage

Game	.167	Windy City at NAZ	2/22/17
	.192	at Austin	12/6/18
	.200	Austin at NAZ	2/25/18
	.200	at Sioux Falls	12/25/16

Lowest Free Throw Percentage

Game	.444	Greensboro at NAZ	3/15/19
	.500	Raptors at NAZ	3/1/17
	.522	at Rio Grande Valley	1/2/18

Fewest Points in the Paint

Game	26	Delaware at NAZ	2/2/19
------	----	-----------------	--------

Fewest 2nd Chance Points

Game	3	Stockton at NAZ	12/8/18

Fewest Fast Break Points

Game	0	at Lakeland	12/2/17
	0	at Salt Lake City	11/18/16
	0	Iowa at NA7	11/12/16

Fewest Points Off Turnovers

Game	4	at Iowa	1:	2/15/	17
duilic	-	at love	1.	~/ ± J / .	_,





NAZ Suns

Regular Season Records

Individual - Total

5		0" . "	
Points		Offensive Rebounds	
988 by Elijah Millsap	2016-17	171 by Derek Cooke Jr.	2016-17
872 by Josh Gray	2017-18	99 by Aaron Epps	2018-19
793 by Xavier Silas	2017-18	88 by Rahlir Hollis-Jefferson	2017-18
Field Goal Makes		Defensive Rebounds	
330 by Elijah Millsap	2016-17	327 by Elijah Millsap	2016-17
324 by Josh Gray	2017-18	228 by Aaron Epps	2018-19
268 by Josh Gray	2016-17	207 by Derek Cooke Jr.	2016-17
Field Goal Attempts		Assists	
771 by Elijah Millsap	2016-17	297 by Josh Gray	2017-18
714 by Josh Gray	2017-18	226 by Askia Booker	2016-17
604 by Josh Gray	2016-17	225 by Josh Gray	2016-17
Three-Point Field Goal	Makes	Steals	
154 by Xavier Silas	2017-18	106 by Josh Gray	2017-18
130 by Alec Peters	2017-18	106 by Elijah Millsap	2016-17
121 by Xavier Silas	2016-17	78 by Josh Gray	2016-17
		, ,	
Three-Point Field Goal	Attempts	Blocks	
Three-Point Field Goal 405 by Xavier Silas	Attempts 2017-18	Blocks 51 by Rahlir Hollis-Jefferson	2017-18
405 by Xavier Silas 316 by Alec Peters	•	51 by Rahlir Hollis-Jefferson 44 by Aaron Epps	2018-19
405 by Xavier Silas	2017-18	51 by Rahlir Hollis-Jefferson	
405 by Xavier Silas 316 by Alec Peters	2017-18 2017-18	51 by Rahlir Hollis-Jefferson 44 by Aaron Epps	2018-19
405 by Xavier Silas 316 by Alec Peters 299 by Xavier Silas	2017-18 2017-18	51 by Rahlir Hollis-Jefferson 44 by Aaron Epps 43 by Alex Davis	2018-19
405 by Xavier Silas 316 by Alec Peters 299 by Xavier Silas Free Throw Makes 256 by Elijah Millsap 127 by Xavier Silas	2017-18 2017-18 2016-17	51 by Rahlir Hollis-Jefferson 44 by Aaron Epps 43 by Alex Davis Minutes Played 1,840 by Elijah Millsap 1,530 by Josh Gray	2018-19 2016-17
405 by Xavier Silas 316 by Alec Peters 299 by Xavier Silas Free Throw Makes 256 by Elijah Millsap	2017-18 2017-18 2016-17	51 by Rahlir Hollis-Jefferson 44 by Aaron Epps 43 by Alex Davis Minutes Played 1,840 by Elijah Millsap	2018-19 2016-17 2016-17
405 by Xavier Silas 316 by Alec Peters 299 by Xavier Silas Free Throw Makes 256 by Elijah Millsap 127 by Xavier Silas	2017-18 2017-18 2016-17 2016-17 2017-18	51 by Rahlir Hollis-Jefferson 44 by Aaron Epps 43 by Alex Davis Minutes Played 1,840 by Elijah Millsap 1,530 by Josh Gray	2018-19 2016-17 2016-17 2017-18
405 by Xavier Silas 316 by Alec Peters 299 by Xavier Silas Free Throw Makes 256 by Elijah Millsap 127 by Xavier Silas 125 by Archie Goodwin	2017-18 2017-18 2016-17 2016-17 2017-18	51 by Rahlir Hollis-Jefferson 44 by Aaron Epps 43 by Alex Davis Minutes Played 1,840 by Elijah Millsap 1,530 by Josh Gray 1,405 by Xavier Silas	2018-19 2016-17 2016-17 2017-18
405 by Xavier Silas 316 by Alec Peters 299 by Xavier Silas Free Throw Makes 256 by Elijah Millsap 127 by Xavier Silas 125 by Archie Goodwin Free Throw Attempts	2017-18 2017-18 2016-17 2016-17 2017-18 2017-18	51 by Rahlir Hollis-Jefferson 44 by Aaron Epps 43 by Alex Davis Minutes Played 1,840 by Elijah Millsap 1,530 by Josh Gray 1,405 by Xavier Silas Double-Doubles	2018-19 2016-17 2016-17 2017-18 2017-18
405 by Xavier Silas 316 by Alec Peters 299 by Xavier Silas Free Throw Makes 256 by Elijah Millsap 127 by Xavier Silas 125 by Archie Goodwin Free Throw Attempts 349 by Elijah Millsap	2017-18 2017-18 2016-17 2016-17 2017-18 2017-18	51 by Rahlir Hollis-Jefferson 44 by Aaron Epps 43 by Alex Davis Minutes Played 1,840 by Elijah Millsap 1,530 by Josh Gray 1,405 by Xavier Silas Double-Doubles 13 by Elijah Millsap	2018-19 2016-17 2016-17 2017-18 2017-18
405 by Xavier Silas 316 by Alec Peters 299 by Xavier Silas Free Throw Makes 256 by Elijah Millsap 127 by Xavier Silas 125 by Archie Goodwin Free Throw Attempts 349 by Elijah Millsap 182 by Archie Goodwin	2017-18 2017-18 2016-17 2016-17 2017-18 2017-18	51 by Rahlir Hollis-Jefferson 44 by Aaron Epps 43 by Alex Davis Minutes Played 1,840 by Elijah Millsap 1,530 by Josh Gray 1,405 by Xavier Silas Double-Doubles 13 by Elijah Millsap 11 by Aaron Epps	2018-19 2016-17 2016-17 2017-18 2017-18 2016-17 2018-19
405 by Xavier Silas 316 by Alec Peters 299 by Xavier Silas Free Throw Makes 256 by Elijah Millsap 127 by Xavier Silas 125 by Archie Goodwin Free Throw Attempts 349 by Elijah Millsap 182 by Archie Goodwin 175 by Retin Obasohan	2017-18 2017-18 2016-17 2016-17 2017-18 2017-18	51 by Rahlir Hollis-Jefferson 44 by Aaron Epps 43 by Alex Davis Minutes Played 1,840 by Elijah Millsap 1,530 by Josh Gray 1,405 by Xavier Silas Double-Doubles 13 by Elijah Millsap 11 by Aaron Epps 9 by Johnny O'Bryant	2018-19 2016-17 2016-17 2017-18 2017-18 2016-17 2018-19
405 by Xavier Silas 316 by Alec Peters 299 by Xavier Silas Free Throw Makes 256 by Elijah Millsap 127 by Xavier Silas 125 by Archie Goodwin Free Throw Attempts 349 by Elijah Millsap 182 by Archie Goodwin 175 by Retin Obasohan Total Rebounds	2017-18 2017-18 2016-17 2016-17 2017-18 2017-18 2016-17 2017-18 2018-19	51 by Rahlir Hollis-Jefferson 44 by Aaron Epps 43 by Alex Davis Minutes Played 1,840 by Elijah Millsap 1,530 by Josh Gray 1,405 by Xavier Silas Double-Doubles 13 by Elijah Millsap 11 by Aaron Epps 9 by Johnny O'Bryant Triple-Doubles	2018-19 2016-17 2016-17 2017-18 2017-18 2016-17 2018-19 2016-17





Individual - Average Per Game

Points (min. 25 GP)		Free Throw Percentage (min. 50 FTA)
19.8 by Elijah Millsap	2016-17	.882 by Xavier Silas	2017-18
19.4 by Archie Goodwin	2017-18	.882 by Xavier Silas	2016-17
19.4 by Josh Gray	2017-18	.851 by Alec Peters	2017-18
Field Goal Makes (min. 25	GP)	Total Rebounds (min. 25 GP)	
7.2 by Josh Gray	2017-18	8.8 by Johnny O'Bryant	2016-17
7.0 by Archie Goodwin	2017-18	8.0 by Elijah Millsap	2016-17
7.0 by Johnny O'Bryant	2016-17	7.6 by Derek Cooke Jr.	2016-17
Field Goal Attempts (min	. 25 GP)	Offensive Rebounds (min	. 25 GP)
15.9 by Josh Gray	2017-18	3.4 by Derek Cooke Jr.	2016-17
15.5 by Johnny O'Bryant	2016-17	2.5 by Johnny O'Bryant	2016-17
15.4 by Elijah Millsap	2016-17	2.0 by Aaron Epps	2018-19
Field Goal Percentage (m	in. 200 FGA)	Defensive Rebounds (min	ı. 25 GP)
.562 by Eric Stuteville	2018-19	6.5 by Elijah Millsap	2016-17
.559 by Archie Goodwin	2017-18	6.3 by Johnny O'Bryant	2016-17
.557 by Derek Cooke Jr.	2016-17	5.6 by Hollis Thompson	2018-19
Three-Point Field Goal N	/lakes (min. 25 GP)	Assists (min. 25 GP)	
Three-Point Field Goal N 3.7 by Alec Peters	Makes (min. 25 GP) 2017-18		2017-18
		Assists (min. 25 GP)	2017-18 2018-19
3.7 by Alec Peters	2017-18	Assists (min. 25 GP) 6.6 by Josh Gray	
3.7 by Alec Peters3.6 by Xavier Silas	2017-18 2017-18 2016-17	Assists (min. 25 GP) 6.6 by Josh Gray 5.8 by Jawun Evans	2018-19
3.7 by Alec Peters 3.6 by Xavier Silas 3.0 by Xavier Silas	2017-18 2017-18 2016-17	Assists (min. 25 GP) 6.6 by Josh Gray 5.8 by Jawun Evans 5.4 by Askia Booker	2018-19
3.7 by Alec Peters 3.6 by Xavier Silas 3.0 by Xavier Silas Three-Point Field Goal A	2017-18 2017-18 2016-17 Attempts (min. 25 GP)	Assists (min. 25 GP) 6.6 by Josh Gray 5.8 by Jawun Evans 5.4 by Askia Booker Steals (min. 25 GP)	2018-19 2016-17
3.7 by Alec Peters 3.6 by Xavier Silas 3.0 by Xavier Silas Three-Point Field Goal A 9.4 by Xavier Silas	2017-18 2017-18 2016-17 Attempts (min. 25 GP) 2017-18	Assists (min. 25 GP) 6.6 by Josh Gray 5.8 by Jawun Evans 5.4 by Askia Booker Steals (min. 25 GP) 2.4 by Josh Gray	2018-19 2016-17 2017-18
3.7 by Alec Peters 3.6 by Xavier Silas 3.0 by Xavier Silas Three-Point Field Goal A 9.4 by Xavier Silas 9.0 by Alec Peters	2017-18 2017-18 2016-17 Attempts (min. 25 GP) 2017-18 2017-18 2016-17	Assists (min. 25 GP) 6.6 by Josh Gray 5.8 by Jawun Evans 5.4 by Askia Booker Steals (min. 25 GP) 2.4 by Josh Gray 2.1 by Elijah Millsap	2018-19 2016-17 2017-18 2016-17
3.7 by Alec Peters 3.6 by Xavier Silas 3.0 by Xavier Silas Three-Point Field Goal A 9.4 by Xavier Silas 9.0 by Alec Peters 7.5 by Xavier Silas	2017-18 2017-18 2016-17 Attempts (min. 25 GP) 2017-18 2017-18 2016-17	Assists (min. 25 GP) 6.6 by Josh Gray 5.8 by Jawun Evans 5.4 by Askia Booker Steals (min. 25 GP) 2.4 by Josh Gray 2.1 by Elijah Millsap 1.9 by Shaquille Harrison	2018-19 2016-17 2017-18 2016-17
3.7 by Alec Peters 3.6 by Xavier Silas 3.0 by Xavier Silas Three-Point Field Goal A 9.4 by Xavier Silas 9.0 by Alec Peters 7.5 by Xavier Silas Three-Point Percentage	2017-18 2017-18 2016-17 Attempts (min. 25 GP) 2017-18 2017-18 2016-17 (min. 100 3FGA)	Assists (min. 25 GP) 6.6 by Josh Gray 5.8 by Jawun Evans 5.4 by Askia Booker Steals (min. 25 GP) 2.4 by Josh Gray 2.1 by Elijah Millsap 1.9 by Shaquille Harrison Blocks (min. 25 GP)	2018-19 2016-17 2017-18 2016-17 2017-18
3.7 by Alec Peters 3.6 by Xavier Silas 3.0 by Xavier Silas Three-Point Field Goal A 9.4 by Xavier Silas 9.0 by Alec Peters 7.5 by Xavier Silas Three-Point Percentage .429 by George King	2017-18 2017-18 2016-17 Attempts (min. 25 GP) 2017-18 2017-18 2016-17 (min. 100 3FGA) 2018-19	Assists (min. 25 GP) 6.6 by Josh Gray 5.8 by Jawun Evans 5.4 by Askia Booker Steals (min. 25 GP) 2.4 by Josh Gray 2.1 by Elijah Millsap 1.9 by Shaquille Harrison Blocks (min. 25 GP) 1.1 by Rahlir Hollis-Jefferson	2018-19 2016-17 2017-18 2016-17 2017-18
3.7 by Alec Peters 3.6 by Xavier Silas 3.0 by Xavier Silas Three-Point Field Goal A 9.4 by Xavier Silas 9.0 by Alec Peters 7.5 by Xavier Silas Three-Point Percentage .429 by George King .417 by Danuel House	2017-18 2017-18 2016-17 Attempts (min. 25 GP) 2017-18 2017-18 2016-17 (min. 100 3FGA) 2018-19 2017-18 2017-18	Assists (min. 25 GP) 6.6 by Josh Gray 5.8 by Jawun Evans 5.4 by Askia Booker Steals (min. 25 GP) 2.4 by Josh Gray 2.1 by Elijah Millsap 1.9 by Shaquille Harrison Blocks (min. 25 GP) 1.1 by Rahlir Hollis-Jefferson 0.9 by Aaron Epps	2018-19 2016-17 2017-18 2016-17 2017-18 2017-18 2018-19 2016-17
3.7 by Alec Peters 3.6 by Xavier Silas 3.0 by Xavier Silas Three-Point Field Goal A 9.4 by Xavier Silas 9.0 by Alec Peters 7.5 by Xavier Silas Three-Point Percentage .429 by George King .417 by Danuel House .411 by Alec Peters	2017-18 2017-18 2016-17 Attempts (min. 25 GP) 2017-18 2017-18 2016-17 (min. 100 3FGA) 2018-19 2017-18 2017-18	Assists (min. 25 GP) 6.6 by Josh Gray 5.8 by Jawun Evans 5.4 by Askia Booker Steals (min. 25 GP) 2.4 by Josh Gray 2.1 by Elijah Millsap 1.9 by Shaquille Harrison Blocks (min. 25 GP) 1.1 by Rahlir Hollis-Jefferson 0.9 by Aaron Epps 0.9 by Michael Bryson	2018-19 2016-17 2017-18 2016-17 2017-18 2017-18 2018-19 2016-17
3.7 by Alec Peters 3.6 by Xavier Silas 3.0 by Xavier Silas 3.0 by Xavier Silas Three-Point Field Goal A 9.4 by Xavier Silas 9.0 by Alec Peters 7.5 by Xavier Silas Three-Point Percentage .429 by George King .417 by Danuel House .411 by Alec Peters Free Throw Makes (min. 2) 5.1 by Elijah Millsap 4.6 by Archie Goodwin	2017-18 2017-18 2016-17 Attempts (min. 25 GP) 2017-18 2017-18 2016-17 (min. 100 3FGA) 2018-19 2017-18 2017-18	Assists (min. 25 GP) 6.6 by Josh Gray 5.8 by Jawun Evans 5.4 by Askia Booker Steals (min. 25 GP) 2.4 by Josh Gray 2.1 by Elijah Millsap 1.9 by Shaquille Harrison Blocks (min. 25 GP) 1.1 by Rahlir Hollis-Jefferson 0.9 by Aaron Epps 0.9 by Michael Bryson Minutes Played (min. 25 G 36.8 by Elijah Millsap 34.0 by Hollis Thompson	2018-19 2016-17 2017-18 2016-17 2017-18 2017-18 2018-19 2016-17
3.7 by Alec Peters 3.6 by Xavier Silas 3.0 by Xavier Silas Three-Point Field Goal A 9.4 by Xavier Silas 9.0 by Alec Peters 7.5 by Xavier Silas Three-Point Percentage .429 by George King .417 by Danuel House .411 by Alec Peters Free Throw Makes (min. 25)	2017-18 2017-18 2016-17 Attempts (min. 25 GP) 2017-18 2017-18 2016-17 (min. 100 3FGA) 2018-19 2017-18 2017-18 25 GP) 2016-17	Assists (min. 25 GP) 6.6 by Josh Gray 5.8 by Jawun Evans 5.4 by Askia Booker Steals (min. 25 GP) 2.4 by Josh Gray 2.1 by Elijah Millsap 1.9 by Shaquille Harrison Blocks (min. 25 GP) 1.1 by Rahlir Hollis-Jefferson 0.9 by Aaron Epps 0.9 by Michael Bryson Minutes Played (min. 25 G 36.8 by Elijah Millsap	2018-19 2016-17 2017-18 2016-17 2017-18 2017-18 2018-19 2016-17 P)



Free Throw Attempts (min. 25 GP)

2016-17

2017-18

2018-19

7.0 by Elijah Millsap

6.7 by Archie Goodwin

5.3 by Retin Obasohan





Team - Total

Wins		Total Rebounds	
23	2017 10		2046 47
23	2017-18 2016-17	2,266 2,210	2016-17 2017-18
12	2018-19	2,108	2017-18
12	2010-13	2,108	2018-19
Points Scored		Offensive Rebounds	
5,967	2017-18	654	2016-17
5,328	2016-17	574	2017-18
5,123	2018-19	510	2018-19
Field Goal Makes		Defensive Rebounds	
2,132	2017-18	1,636	2017-18
1,955	2016-17	1,612	2016-17
1,901	2018-19	1,598	2018-19
Field Goal Attempts		Assists	
4,575	2017-18	1,163	2017-18
4,425	2016-17	1,143	2018-19
4,282	2018-19	990	2016-17
Three-Point Field Goal I	V Iakes	Steals	
Three-Point Field Goal I	Vlakes 2017-18	Steals 513	2017-18
			2017-18 2016-17
744	2017-18	513	
744 550	2017-18 2018-19 2016-17	513 502	2016-17
744 550 466	2017-18 2018-19 2016-17	513 502 437	2016-17
744 550 466 Three-Point Field Goal	2017-18 2018-19 2016-17 Attempts	513 502 437 Blocks	2016-17 2018-19
744 550 466 Three-Point Field Goal A 2,000	2017-18 2018-19 2016-17 Attempts 2017-18	513 502 437 Blocks 252	2016-17 2018-19 2016-17
744 550 466 Three-Point Field Goal <i>A</i> 2,000 1,609	2017-18 2018-19 2016-17 Attempts 2017-18 2018-19	513 502 437 Blocks 252 207	2016-17 2018-19 2016-17 2017-18 2018-19
744 550 466 Three-Point Field Goal <i>A</i> 2,000 1,609 1,340	2017-18 2018-19 2016-17 Attempts 2017-18 2018-19	513 502 437 Blocks 252 207 192	2016-17 2018-19 2016-17 2017-18 2018-19
744 550 466 Three-Point Field Goal A 2,000 1,609 1,340 Free Throw Makes	2017-18 2018-19 2016-17 Attempts 2017-18 2018-19 2016-17	513 502 437 Blocks 252 207 192 Players to Log Game Act	2016-17 2018-19 2016-17 2017-18 2018-19 ion
744 550 466 Three-Point Field Goal A 2,000 1,609 1,340 Free Throw Makes 959	2017-18 2018-19 2016-17 Attempts 2017-18 2018-19 2016-17	513 502 437 Blocks 252 207 192 Players to Log Game Act 23	2016-17 2018-19 2016-17 2017-18 2018-19 ion 2017-18
744 550 466 Three-Point Field Goal A 2,000 1,609 1,340 Free Throw Makes 959 952	2017-18 2018-19 2016-17 Attempts 2017-18 2018-19 2016-17	513 502 437 Blocks 252 207 192 Players to Log Game Act 23 18	2016-17 2018-19 2016-17 2017-18 2018-19 ion 2017-18 2018-19
744 550 466 Three-Point Field Goal A 2,000 1,609 1,340 Free Throw Makes 959 952 771	2017-18 2018-19 2016-17 Attempts 2017-18 2018-19 2016-17	513 502 437 Blocks 252 207 192 Players to Log Game Act 23 18	2016-17 2018-19 2016-17 2017-18 2018-19 ion 2017-18 2018-19
744 550 466 Three-Point Field Goal A 2,000 1,609 1,340 Free Throw Makes 959 952 771 Free Throw Attempts	2017-18 2018-19 2016-17 Attempts 2017-18 2018-19 2016-17 2017-18 2016-17 2018-19	513 502 437 Blocks 252 207 192 Players to Log Game Act 23 18 18 Overtime Games	2016-17 2018-19 2016-17 2017-18 2018-19 ion 2017-18 2018-19 2016-17





Team - Average Per Game

Win Percentage		Free Throw Attem	ots
.460	2017-18	27.2	2016-17
.440	2016-17	25.3	2017-18
.240	2018-19	20.8	2018-19
Points Scored		Free Throw Percen	tage
119.3	2017-18	.757	2017-18
106.6	2016-17	.742	2018-19
102.5	2018-19	.700	2016-17
Field Goal Makes		Total Rebounds	
42.6	2017-18	45.3	2016-17
39.1	2016-17	44.2	2017-18
38.0	2018-19	42.2	2018-19
Field Goal Attempts		Offensive Rebound	ls
91.5	2017-18	13.1	2016-17
88.5	2016-17	11.5	2017-18
85.6	2018-19	10.2	2018-19
Field Goal Percentage	•	Defensive Rebound	ds
.466	2017-18	32.7	2017-18
.444	2018-19	32.2	2016-17
.442	2016-17	32.0	2018-19
Three-Point Field Goa	l Makes	Assists	
14.9	2017-18	23.3	2017-18
11.0	2018-19	22.9	2018-19
9.3	2016-17	19.8	2016-17
Three-Point Field Goa	l Attempts	Steals	
40.0	2017-18	10.3	2017-18
32.2	2018-19	10.0	2016-17
26.8	2016-17	8.7	2018-19
Three-Point Field Goa	l Percentage	Blocks	
.372	2017-18	5.0	2016-17
.348	2016-17	4.1	2017-18
.348 .342	2016-17 2018-19	4.1 3.8	2017-18 2018-19



19.2

19.0

17.4



2017-18

2016-17

2018-19

NAZ Suns Career Marks

Regular Season

Points		Three-Point Field Goal Pe	rcentage (min. 150 3PA)
1,544 by Josh Gray	2016-18	.429 by George King	2018-19
1,409 by Xavier Silas	2016-18	.411 by Alec Peters	2017-18
988 by Elijah Millsap	2016-17	.402 by Peter Jok	2017-19
965 by Askia Booker	2016-18	.393 by Josh Gray	2016-18
865 by Shaquille Harrison	2016-18	.391 by Xavier Silas	2016-18
Field Goals Made		Free Throws Made	
592 by Josh Gray	2016-18	256 by Elijah Millsap	2016-17
455 by Xavier Silas	2016-18	224 by Xavier Silas	2016-18
338 by Askia Booker	2016-18	201 by Josh Gray	2016-18
334 by Shaquille Harrison	2016-18	163 by Askia Booker	2016-18
330 by Elijah Millsap	2016-17	133 by Eric Stuteville	2017-19
Field Goals Attempted		Free Throws Attempted	
1,318 by Josh Gray	2016-18	349 by Elijah Millsap	2016-17
1,051 by Xavier Silas	2016-18	283 by Josh Gray	2016-18
863 by Askia Booker	2016-18	254 by Xavier Silas	2016-18
771 by Elijah Millsap	2016-17	223 by Askia Booker	2016-18
730 by Shaquille Harrison	2016-18	209 by Shaquille Harrison	2016-18
Field Goal Percentage	in. 300 FGA)	Free Throw Percentage	min. 100 FTA)
Field Goal Percentage (m	in. 300 FGA) 2017-18	Free Throw Percentage	min. 100 FTA) 2016-18
=		=	
.559 by Archie Goodwin	2017-18	.882 by Xavier Silas	2016-18
.559 by Archie Goodwin .545 by Eric Stuteville	2017-18 2017-19	.882 by Xavier Silas .822 by Peter Jok	2016-18 2017-19
.559 by Archie Goodwin .545 by Eric Stuteville .523 by Derek Cooke Jr.	2017-18 2017-19 2016-17, 18-19	.882 by Xavier Silas .822 by Peter Jok .820 by George King	2016-18 2017-19 2018-19
.559 by Archie Goodwin .545 by Eric Stuteville .523 by Derek Cooke Jr. .502 by Aaron Epps	2017-18 2017-19 2016-17, 18-19 2018-19 2016-18	.882 by Xavier Silas .822 by Peter Jok .820 by George King .784 by Jawun Evans	2016-18 2017-19 2018-19 2018-19
.559 by Archie Goodwin .545 by Eric Stuteville .523 by Derek Cooke Jr. .502 by Aaron Epps .490 by Derrick Jones Jr.	2017-18 2017-19 2016-17, 18-19 2018-19 2016-18	.882 by Xavier Silas .822 by Peter Jok .820 by George King .784 by Jawun Evans .781 by Johnny O'Bryant	2016-18 2017-19 2018-19 2018-19
.559 by Archie Goodwin .545 by Eric Stuteville .523 by Derek Cooke Jr. .502 by Aaron Epps .490 by Derrick Jones Jr. Three-Point Field Goals	2017-18 2017-19 2016-17, 18-19 2018-19 2016-18	.882 by Xavier Silas .822 by Peter Jok .820 by George King .784 by Jawun Evans .781 by Johnny O'Bryant Offensive Rebounds	2016-18 2017-19 2018-19 2018-19 2016-17
.559 by Archie Goodwin .545 by Eric Stuteville .523 by Derek Cooke Jr. .502 by Aaron Epps .490 by Derrick Jones Jr. Three-Point Field Goals 275 by Xavier Silas	2017-18 2017-19 2016-17, 18-19 2018-19 2016-18 • Made 2016-18	.882 by Xavier Silas .822 by Peter Jok .820 by George King .784 by Jawun Evans .781 by Johnny O'Bryant Offensive Rebounds 252 by Derek Cooke Jr.	2016-18 2017-19 2018-19 2018-19 2016-17
.559 by Archie Goodwin .545 by Eric Stuteville .523 by Derek Cooke Jr. .502 by Aaron Epps .490 by Derrick Jones Jr. Three-Point Field Goals 275 by Xavier Silas 159 by Josh Gray	2017-18 2017-19 2016-17, 18-19 2018-19 2016-18 5 Made 2016-18 2016-18	.882 by Xavier Silas .822 by Peter Jok .820 by George King .784 by Jawun Evans .781 by Johnny O'Bryant Offensive Rebounds 252 by Derek Cooke Jr. 137 by Eric Stuteville	2016-18 2017-19 2018-19 2018-19 2016-17 2016-17, 18-19 2017-19
.559 by Archie Goodwin .545 by Eric Stuteville .523 by Derek Cooke Jr. .502 by Aaron Epps .490 by Derrick Jones Jr. Three-Point Field Goals 275 by Xavier Silas 159 by Josh Gray 150 by Peter Jok	2017-18 2017-19 2016-17, 18-19 2018-19 2016-18 5 Made 2016-18 2016-18 2017-19	.882 by Xavier Silas .822 by Peter Jok .820 by George King .784 by Jawun Evans .781 by Johnny O'Bryant Offensive Rebounds 252 by Derek Cooke Jr. 137 by Eric Stuteville 104 by Josh Gray	2016-18 2017-19 2018-19 2018-19 2016-17 2016-17, 18-19 2017-19 2016-18
.559 by Archie Goodwin .545 by Eric Stuteville .523 by Derek Cooke Jr502 by Aaron Epps .490 by Derrick Jones Jr. Three-Point Field Goals 275 by Xavier Silas 159 by Josh Gray 150 by Peter Jok 130 by Alec Peters	2017-18 2017-19 2016-17, 18-19 2018-19 2016-18 Made 2016-18 2016-18 2017-19 2017-18 2016-18	.882 by Xavier Silas .822 by Peter Jok .820 by George King .784 by Jawun Evans .781 by Johnny O'Bryant Offensive Rebounds 252 by Derek Cooke Jr. 137 by Eric Stuteville 104 by Josh Gray 99 by Aaron Epps	2016-18 2017-19 2018-19 2018-19 2016-17 2016-17, 18-19 2017-19 2016-18 2018-19
.559 by Archie Goodwin .545 by Eric Stuteville .523 by Derek Cooke Jr. .502 by Aaron Epps .490 by Derrick Jones Jr. Three-Point Field Goals 275 by Xavier Silas 159 by Josh Gray 150 by Peter Jok 130 by Alec Peters 126 by Askia Booker	2017-18 2017-19 2016-17, 18-19 2018-19 2016-18 Made 2016-18 2016-18 2017-19 2017-18 2016-18	.882 by Xavier Silas .822 by Peter Jok .820 by George King .784 by Jawun Evans .781 by Johnny O'Bryant Offensive Rebounds 252 by Derek Cooke Jr. 137 by Eric Stuteville 104 by Josh Gray 99 by Aaron Epps 88 by Rahlir Hollis-Jefferson	2016-18 2017-19 2018-19 2018-19 2016-17 2016-17, 18-19 2017-19 2016-18 2018-19
.559 by Archie Goodwin .545 by Eric Stuteville .523 by Derek Cooke Jr502 by Aaron Epps .490 by Derrick Jones Jr. Three-Point Field Goals 275 by Xavier Silas 159 by Josh Gray 150 by Peter Jok 130 by Alec Peters 126 by Askia Booker Three-Point Field Goals	2017-18 2017-19 2016-17, 18-19 2018-19 2016-18 Made 2016-18 2016-18 2017-19 2017-18 2016-18	.882 by Xavier Silas .822 by Peter Jok .820 by George King .784 by Jawun Evans .781 by Johnny O'Bryant Offensive Rebounds 252 by Derek Cooke Jr. 137 by Eric Stuteville 104 by Josh Gray 99 by Aaron Epps 88 by Rahlir Hollis-Jefferson Defensive Rebounds	2016-18 2017-19 2018-19 2018-19 2016-17 2016-17, 18-19 2017-19 2016-18 2018-19 2017-18
.559 by Archie Goodwin .545 by Eric Stuteville .523 by Derek Cooke Jr502 by Aaron Epps .490 by Derrick Jones Jr. Three-Point Field Goals 275 by Xavier Silas 159 by Josh Gray 150 by Peter Jok 130 by Alec Peters 126 by Askia Booker Three-Point Field Goals 704 by Xavier Silas	2017-18 2017-19 2016-17, 18-19 2018-19 2016-18 3 Made 2016-18 2016-18 2017-19 2017-18 2016-18 3 Attempted 2016-18	.882 by Xavier Silas .822 by Peter Jok .820 by George King .784 by Jawun Evans .781 by Johnny O'Bryant Offensive Rebounds 252 by Derek Cooke Jr. 137 by Eric Stuteville 104 by Josh Gray 99 by Aaron Epps 88 by Rahlir Hollis-Jefferson Defensive Rebounds 327 by Elijah Millsap	2016-18 2017-19 2018-19 2018-19 2016-17 2016-17, 18-19 2017-19 2016-18 2018-19 2017-18
.559 by Archie Goodwin .545 by Eric Stuteville .523 by Derek Cooke Jr502 by Aaron Epps .490 by Derrick Jones Jr. Three-Point Field Goals 275 by Xavier Silas 159 by Josh Gray 150 by Peter Jok 130 by Alec Peters 126 by Askia Booker Three-Point Field Goals 704 by Xavier Silas	2017-18 2017-19 2016-17, 18-19 2018-19 2016-18 3 Made 2016-18 2016-18 2017-19 2017-18 2016-18 3 Attempted 2016-18 2016-18	.882 by Xavier Silas .822 by Peter Jok .820 by George King .784 by Jawun Evans .781 by Johnny O'Bryant Offensive Rebounds 252 by Derek Cooke Jr. 137 by Eric Stuteville 104 by Josh Gray 99 by Aaron Epps 88 by Rahlir Hollis-Jefferson Defensive Rebounds 327 by Elijah Millsap 290 by Josh Gray	2016-18 2017-19 2018-19 2018-19 2016-17 2016-17, 18-19 2017-19 2016-18 2018-19 2017-18



316 by Alec Peters



2016-18

242 by Xavier Silas

2017-18

Total Rebounds		Wins	
536 by Derek Cooke Jr.	2016-17, 18-19	41 by Josh Gray	2016-18
399 by Elijah Millsap	2016-17, 18-19	37 by Shaquille Harrison	2016-18
394 by Josh Gray	2016-17	34 by Xavier Silas	2016-18
363 by Shaquille Harrison	2016-18	33 by Eric Stuteville	2010-18
327 by Aaron Epps	2018-19	26 by Askia Booker	2017-13
327 by Aaron Lpps	2010-19	20 by Askia Booker	2010-18
Assists		Plus-Minus	
522 by Josh Gray	2016-18	+124 by Shaquille Harrison	2016-18
338 by Askia Booker	2016-18	+87 by Askia Booker	2016-18
216 by Shaquille Harrison	2016-18	+76 by Derrick Jones Jr.	2016-18
201 by Elijah Millsap	2016-17	+58 by Elijah Millsap	2016-17
187 by Jawun Evans	2018-19	+52 by Alec Peters	2017-18
Steals		Double-Doubles	
184 by Josh Gray	2016-18	13 by Derek Cooke Jr.	2016-17, 18-19
132 by Shaquille Harrison	2016-18	13 by Elijah Millsap	2016-17
106 by Elijah Millsap	2016-17	11 by Aaron Epps	2018-19
85 by Askia Booker	2016-18	10 by Josh Gray	2016-18
82 by Xavier Silas	2016-18	9 by Johnny O'Bryant	2016-17
Blocks		Triple-Doubles	
60 by Derrick Jones Jr.	2016-18	3 by Josh Gray	2016-18
52 by Shaquille Harrison	2016-18	1 by Retin Obasohan	2018-19
51 by Rahlir Hollis-Jefferson	2017-18	Canaan Caanina Arranaa	
44 by Derek Cooke Jr.	2016-17, 18-19	Career Scoring Average	nin. 30 GP)
44 by Aaron Epps	2018-19	19.8 by Elijah Millsap	2016-17
Minutes Blayed		17.6 by Alec Peters	2017-18
Minutes Played		17.0 by Xavier Silas	2016-18
2,790 by Josh Gray	2016-18	Career Rebounding Aver	200
2,654 by Xavier Silas	2016-18		
2,403 by Shaquille Harrison	2016-18	8.0 by Elijah Millsap	2016-17
1,910 by Askia Booker	2016-18	7.7 by Derek Cooke Jr.	2016-17, 18-19
1,840 by Elijah Millsap	2016-17	7.2 by Alec Peters	2017-18
Games Played		Career Assists Average (mi	n. 30 GP)
95 by Josh Gray	2016-18	5.8 by Jawun Evans	2018-19
93 by Eric Stuteville	2017-19	5.5 by Askia Booker	2016-18
84 by Shaquille Harrison	2016-18	5.5 by Josh Gray	2016-18
83 by Xavier Silas	2016-18		
70 by Derek Cooke Jr.	2016-17, 18-19	Career Steals Average (min.	30 GP)
70 by Peter Jok	2017-19	2.1 by Elijah Millsap	2016-17
Games Started		1.9 by Josh Gray	2016-18
	2046.40	1.6 by Jawun Evans	2018-19
74 by Xavier Silas	2016-18	1.6 by Shaquille Harrison	2016-18
58 by Askia Booker	2016-18	Career Blocks Average	
55 by Eric Stuteville	2017-19	Career Blocks Average (mir	
50 by Elijah Millsap	2016-17	1.7 by Derrick Jones Jr.	2016-18
39 by George King	2018-19	1.1 by Rahlir Hollis-Jefferson	2017-18
		0.9 by Aaron Epps	2018-19
		0.9 by Michael Bryson	2016-17





NAZ Suns Miscellaneous

Regular Season

Most Wins in a Season

23	2017-18 (23-27)
22	2016-17 (22-28)
12	2018-19 (12-38)

Most Home Wins in a Season

14	2016-17 (14-11)
13	2017-18 (13-12)
7	2018-19 (7-18)

Most Road Wins in a Season

10	2017-18 (10-15)
8	2016-17 (8-17)
5	2018-19 (5-20)

Most Western Conf. Wins in a Season

18 2017-18 (18-22)

Most Eastern Conf. Wins in a Season

5 2017-18 (5-5) 5 2016-17 (5-5)

Longest Winning Streak

7 games from 11/25/16-12/10/16

Longest Home Winning Streak

8 games from 11/12/16-12/10/16

Longest Road Winning Streak

3 games twice; from 1/2/18-1/10/18, 2/11/18-2/23/18

Largest Margin of Victory

44 vs. Santa Cruz 12/12/17

Largest Lead

54 vs. Santa Cruz 12/12/17

Largest Comeback for Win

19 vs. Rio Grande Valley 2/12/19 19 vs. Oklahoma City 1/23/18

Most Losses in a Season

38	2018-19 (12-38)
28	2016-17 (22-28)
27	2017-18 (23-27)

Most Home Losses in a Season

18	2018-19 (7-18)
12	2017-18 (13-12)
11	2016-17 (14-11)

Most Road Losses in a Season

20	2018-19 (5-20)
17	2016-17 (8-17)
15	2017-18 (10-15)

Most Western Conf. Losses in a Season

30 2018-19 (10-30)

Most Eastern Conf. Losses in a Season

8 2018-19 (2-8)

Longest Losing Streak

14 games from 12/4/18-1/10/19

Longest Home Losing Streak

8 games from 11/20/18-1/6/19

Longest Road Losing Streak

8 games twice; from 12/16/16-1/28/17, 12/6/18-1/10/19

Largest Margin of Defeat

40 vs. Memphis 12/16/18

Largest Deficit

43 vs. Memphis 12/16/18

Largest Blown Lead

21 vs. Salt Lake City 11/20/18





Most 40+ Point Games

1 by Josh Gray	2016-18
1 by Mike Young	2017-18

Most 30+ Point Games

8 by Josh Gray	2016-18
4 by Alec Peters	2017-18
4 by Xavier Silas	2016-18
4 by Elijah Millsap	2016-17

Most 20+ Point Games

29 by Josh Gray	2016-18
29 by Xavier Silas	2016-18
23 by Elijah Millsap	2016-17

Most 10+ Point Games

77 by Josh Gray	2016-18
69 by Xavier Silas	2016-18
47 by Askia Booker	2016-18
47 by Elijah Millsap	2016-17

Most 10+ Rebound Games

21 by Derek Cooke Jr.	2016-17, 18-19
14 by Elijah Millsap	2016-17
12 by Aaron Epps	2018-19

Most 10+ Assist Games

8 by Josh Gray	2016-18
6 by Askia Booker	2016-18
3 by Retin Obasohan	2018-19

Most 30-10 Games (30+ Points and 10+ Rebounds/Assists)

3 by Alec Peters	2017-18
2 by Elijah Millsap	2016-17
1 by Askia Booker	2016-18
1 by Josh Gray	2016-18
1 by Derrick Jones Jr.	2016-18

Most 20-10 Games (20+ Points and 10+ Rebounds/Assists)

9 by Elijah Millsap	2016-17
6 by Josh Gray	2016-18
5 by Johnny O'Bryant	2016-17

Most Points Off the Bench in a Game

41 by Mike Young	2/2/18 vs. MNE
30 by Josh Gray	11/26/17 at FWN
30 by Josh Gray	2/14/17 at GBO

Most Consecutive 40+ Point Games

1 by Josh Gray	2/23/18 at TEX
1 by Mike Young	2/2/18 vs. MNE

Most Consecutive 30+ Point Games

3 by Jawun Evans	11/27-12/1/18
2 by Askia Booker	11/9-11/11/17
2 by Elijah Millsap	11/19-11/23/16

Most Consecutive 20+ Point Games

2/9-2/27/18
11/23-12/1/18
3/11-3/23/18

Most Consecutive 10+ Point Games

23 by Xavier Silas	12/29/17-3/16/18
21 by Josh Gray	12/12/17-2/27/18
19 by Elijah Millsap	12/30/16-2/26/17

Most Consecutive 10+ Rebound Games

4 by Johnny O'Bryant	1/6-1/14/17
3 by Derek Cooke Jr.	12/1-12/6/18
3 by Derek Cooke Jr.	3/5-3/9/17
3 by Derek Cooke Jr.	1/28-2/4/17
3 by Elijah Millsap	12/18-12/25/16

Most Consecutive 10+ Assist Games

2 by Josh Gray	3/21-3/23/18
2 by Shaquille Harrison	2/9-2/11/18
1 20 times, last by ShawnDre Jones	3/23/19

Most Consecutive 30-10 Games

(30+ Points and 10+ Rebounds/Assists)

1 8 times, last by Josh Gray 3/21/18

Most Consecutive 20-10 Games

(20+ Points and 10+ Rebounds/Assists)

3 by Elijah Millsap	12/18-12/25/16
2 by Josh Gray	3/21-3/23/18
2 by Johnny O'Bryant	1/10-1/14/17

Most Consecutive Double-Doubles

4 by Johnny O'Bryant	1/6-1/14/17
3 by Elijah Millsap	12/18-12/25/16
2 14 times, last by Aaron Epps	3/5-3/10/19

Most Points Off the Bench, Career

764 by Josh Gray	2016-18
606 by Shaquille Harrison	2016-18
405 by Derek Cooke Jr.	2016-17, 18-19





HISTORY

2017-18 SEASON

Record: 23-27 Conference Finish: 10th



Back Row (left to right): Steven Frey, Jake Roszman, Jake Withee, Jervae Odom, Earl Barron, Danuel House, Lavoy Allen, Eric Stuteville, Mike Young, Rahlir Hollis-Jefferson, Prileu Davis, Tyler Gatlin, Zach Smith, Michael White, Chris Presson Middle Row: Michelle Ruan, Nick Friedman, Tanner Massey, Dylan DeBusk, Karra Labombarde, Ashley Stovall Front Row: Tyrell Corbin, Peter Jok, Archie Goodwin, Louis Lehman, Cody Toppert, Xavier Silas, Steven Green, Josh Gray

The NAZ Suns broke several league and team offensive records in just their second season in the NBA G League. Just before the start of the year, head coach Ty Ellis and assistant coaches Bret Burchard and Brandon Rosenthal, were called up by the Phoenix Suns. Northern Arizona hired an offensive minded assistant coach from the Rio Grande Valley Vipers, Cody Toppert, to lead the team in 2017-18. Under Toppert, the Suns had five players called up by an NBA team, the most by any team in the league. Xavier Silas was called up by the Boston Celtics on March 28, Shaquille Harrison was called up by the Phoenix Suns on Feb. 21, Josh Gray was called up by the Suns on Feb. 2, Derrick Jones Jr. was called up by the Miami Heat on Dec. 31, and Isaiah Canaan was called up by the Suns on Dec. 13. The Suns were one of the best offensive teams in the league, averaging the second most points (119.3 PPG), the most three-point makes (14.9 per), the fourth best three-point percentage (.372) and the third best offensive rating (110.7). NAZ set a franchise record for points scored with 144 vs. SBL in an OT game on Dec. 5, as they scored 140+ four times, the most such games by any team in the league. The Suns set a new team record for largest margin of victory with their 44-point win (138-94) over the Santa Cruz Warriors on Dec. 12. It tied the sixth largest margin of victory in NBA G League history.

Besides call-ups, several Suns had great individual achievements as well. Silas was one of 12 players to make USA Basketball's roster for the first round, second-window set of World Cup Qualifying. Silas helped Team USA improve to 4-0 in the first round with wins over Cuba and Puerto Rico. Silas accepted an invitation to USA Basketball's World Cup Qualifying Team training camp, and as part of it, he played for NBA G League USA against the Mexico National Team in the NBA G League International Challenge. Mike Young was named to the All-NBA G League Showcase Second Team after tallying two double-doubles in the Suns' 2-0 set in Mississauga, Ontario, Canada. Josh Gray was named the NBA G League Player of the Week on Jan. 8 after averaging 24.5 points, 8.5 rebounds, 6.5 assists and 6.0 steals per game in two contests, leading the Suns to a 2-0 week. He shot 56.3 percent from the field and 56.3 percent from beyond the arc. Three Suns were also in the top 15 for three-point makes on the season; Silas (154, 4th), Alec Peters (130, 9th), Gray (120, 11th).





NAZ Suns Player Statistics

- FIELD GOALS - - 3-POINT FG - -FREE THROWS- - REBOUNDS -

- FIELD GOALS S-POINT FGFREE THROWS REBOUNDS -																								
PLAYER	G	GS	MIN	FG	FGA	PCT	FG	FGA	PCT	FT	FTA	PCT	OFF	DEF	TOT	AST	PF	DQ	STL	то	BLK	PTS	AVG.	
Gray	45	28	1530	324	714	.454	120	295	.407	104	137	.759	50	166	216	297	83	1	106	131	6	872	19.4	
Goodwin (TOT)	34	28	1092	228	432	.528	23	72	.319	168	238	.706	41	160	201	104	87	0	54	99	8	647	19.0	
Goodwin (NAZ)	27	21	902	190	340	.559	19	60	.317	125	182	.687	37	135	172	87	71	0	44	75	7	524	19.4	
Silas	43	42	1405	256	585	.438	154	405	.380	127	144	.882	29	149	178	78	127	2	50	87	5	793	18.4	
Canaan	1	1	25	6	9	.667	3	4	.750	3	4	.750	0	3	3	6	1	0	0	5	1	18	18.0	
House (TOT)	35	23	1132	206	445	.463	98	253	.387	119	147	.810	31	164	195	96	71	0	37	79	17	629	18.0	
House (NAZ)	20	12	658	120	256	.469	60	144	.417	63	79	.797	13	87	100	58	40	0	22	44	8	363	18.2	
Peters	35	35	1188	214	459	.466	130	316	.411	57	67	.851	60	191	251	68	100	3	21	41	9	615	17.6	
Booker	19	18	580	107	273	.392	50	151	.331	50	64	.781	14	74	88	112	47	1	34	60	2	314	16.5	
Williams	3	3	70	22	47	.468	0	0		4	7	.571	14	14	28	4	12	0	3	7	6	48	16.0	
Jones	16	11	463	96	198	.485	20	63	.317	35	58	.603	30	85	115	29	48	0	20	31	30	247	15.4	
Young (TOT)	49	19	1183	225	484	.465	41	147	.279	105	136	.772	66	191	257	91	65	0	21	79	22	596	12.2	
Young (NAZ)	45	18	1058	200	423	.473	39	132	.295	91	117	.778	63	177	240	84	59	0	19	74	20	530	11.8	
Bennett	14	13	291	58	105	.552	19	43	.442	31	41	.756	30	48	78	26	28	0	8	30	8	166	11.9	
Harrison	36	7	1076	154	332	.464	34	106	.321	55	84	.655	41	126	167	130	94	3	69	65	18	397	11.0	
Reed	12	8	303	37	119	.311	16	56	.286	34	43	.791	6	49	55	36	33	0	8	24	9	124	10.3	
Hollis-Jefferson	48	6	1210	169	351	.481	44	125	.352	91	123	.740	88	173	261	70	109	0	73	63	51	473	9.9	
Allen	10	9	213	39	67	.582	0	0		12	15	.800	34	29	63	24	25	0	7	12	11	90	9.0	
McCullough	3	0	52	9	19	.474	2	4	.500	5	7	.714	2	10	12	6	10	0	7	5	3	25	8.3	
Stuteville	43	18	554	80	154	.519	0	0		60	78	.769	54	49	103	21	76	0	8	35	11	220	5.1	
Jok	27	0	349	44	104	.423	33	87	.379	11	14	.786	7	52	59	19	25	0	11	9	0	132	4.9	
Green	6	0	29	3	7	.429	1	3	.333	0	0		1	3	4	1	1	0	1	0	0	7	1.2	
Andrews	3	0	21	1		.500	0	1	.000	0	1	.000	0	6	6	0	5	0	1	2	0	2	0.7	
Corbin	9	0	39	3	9	.333	0	5	.000	0	0		0	4	4	5	3	0	1	0	0	6	0.7	
Dime	7	0	30	0	1	.000	0	0		1	2	.500	1	5	6	1	6	0	0	4	2	1	0.1	
Dodd	1	0	7	0	1	.000	0	0		0	0		0	1	1	1	1	0	0	1	0	0	0.0	
CLING			12050	2122	4575	466	74.	2000	272	050	1267	757	F7.	1626	2210	1162		10	F12	022	207	-06-	110.3	
OPPONENTS	50	-				.466		2000															119.3	
OPPONENTS	50	-	12050	2230	4289	.46/	286	1581	.371	059	1145	./50	035.	1/45	2380	TIOU.	TOOT	±U	441	210	204	/ בככ	118.3	

NAZ Suns Transactions

3/28- Boston Celtics call up Xavier Silas...3/25- Phoenix Suns recall Alan Williams...3/20- Phoenix Suns assign Alan Williams...3/16- Phoenix Suns recall Alan Williams...3/15- Phoenix Suns assign Alan Williams...3/14- Washington Wizards recall Chris McCullough...3/4- Washington Wizards assign Chris McCullough...3/3- Phoenix Suns recall Dayon Reed...2/25- Phoenix Suns assign Dayon Reed...2/24- Phoenix Suns recall Davon Reed...2/23- Phoenix Suns assign Davon Reed...2/21- Phoenix Suns call up Shaquille Harrison. Josh Gray returns to NAZ...2/6- Claim Lavoy Allen, acquire Tyrell Corbin from the Available Player Pool, waive Zach Andrews, place Tidjan Keita on injury list... 2/2- Phoenix Suns call up Josh Gray. NAZ acquires Zach Andrews and Steven Green from the Available Player Pool...1/27- Phoenix Suns recall Davon Reed...1/22-Phoenix Suns assign Davon Reed...1/21- Phoenix Suns recall Davon Reed...1/20- Phoenix Suns assign Davon Reed...1/14- Phoenix Suns recall Dayon Reed...1/8- Phoenix Suns assign Dayon Reed...1/7- Trade their first round pick in the 2018 NBA G League Draft, originally owned by Delaware, and their second round pick in the same draft, a pick originally owned by Windy City, to Greensboro for Archie Goodwin. Greensboro sent a first round pick in the 2018 NBA G League Draft, originally owned by Wisconsin, to Erie in the three-team trade for Roscoe Smith...1/6- Phoenix Suns recall Davon Reed...1/5- Acquire Mike Young as a returning player...1/3- Washington Wizards waive Mike Young while with NAZ on a Two-Way contract...12/31- Miami Heat call up Derrick Jones Jr....12/28- Phoenix Suns assign Davon Reed. NAZ trades Askia Booker and its fourth round pick in the 2018 NBA G League Draft to Delaware for the returning rights to Jerrell Benimon and the 87ers' first round pick in the 2018 NBA G League Draft. Trade Anthony Bennett and their third round pick in the 2018 NBA G League Draft to Maine for the returning rights to Wesley Saunders and the Red Claws' second round pick in the 2018 NBA G League Draft, a pick originally owned by Windy City...12/14- Acquire Tidjan Keita from the Available Player Pool...12/13- Phoenix Suns call up Isaiah Canaan...12/12- Trade their first round pick in the 2018 NBA G League Draft for Isaiah Canaan from Agua Caliente. Acquire Derrick Jones Jr. as a returning player...12/7-Phoenix Suns waive Derrick Jones Jr. while on assignment with NAZ...11/29- Anthony Bennett returns, waive Damonte Dodd...11/25- Phoenix Suns assign Derrick Jones Jr....11/22- Phoenix Suns recall Derrick Jones Jr....11/20- Phoenix Suns assign Derrick Jones Jr....11/19- Place Anthony Bennett on International Duty list, acquire Damonte Dodd from the Available Player Pool. Phoenix Suns recall Derrick Jones Jr....11/13- Washington Wizards transfer Two-Way player Mike Young to NAZ...11/12- Waive Zach Andrews, acquire Malik Dime from the Available Player Pool...11/11- Phoenix Suns assign Derrick Jones Jr....11/10- Phoenix Suns recall Derrick Jones Jr....11/9- Phoenix Suns assign Derrick Jones Jr....11/8- Phoenix Suns recall Derrick Jones Jr....11/7- Phoenix Suns assign Derrick Jones Jr....11/2- Waive Steven Green, Chris Washburn, Asaad Woods and Jerran Young to set its 11-man opening night roster... 10/21- Made three selections in the 2017 NBA G League Draft, choosing Eric Stuteville (first overall), Rahlir Hollis-Jefferson (sixth overall) and Jay Wright (11th overall), Trade the rights to Jay Wright to the Lakeland Magic for their first round pick in the 2018 NBA G League Draft...10/20- Trade the returning player rights to Michael Bryson and Elijah Millsap, along with the eighth overall pick in the 2017 NBA G League Draft to the Iowa Wolves for the first overall pick in the 2017 NBA G League Draft and the returning player rights to Zach Andrews. Trade the returning player rights to Deonte Burton to the Fort Wayne Mad Ants for a second round pick in the 2018 NBA G League Draft. Trade the 59th and 60th overall picks in the 2017 NBA G League Draft to the Westchester Knicks for the returning player rights to Sean Marshall.





NAZ Suns Game-By-Game Results

				.		
Opp. High Asts.	Wallace-6 Trimble-10 Trimble-5 Weber-9 McCall-5 Griffin/Mitrou-Long-4	Lemon- 6 Pullen- 6 Jones- 5 Purvis- 5 Purvis- 10	Rathan-Mayes-9 Niang-6 Niang-6 Baldwin/Fonville-3 Dozier-6 Marition-11	witchelr / Teague 10 Morris-10 Williams- 9 Whagette - 8 Perantes-6 Ledbetter- 9 Mirrou-Long- 6	Daniels-4 Hagins-8 Marhado-10 Davis/Peak-6 Cook-6 Morris-9 Morris-9 Marhado-17 O'Brien-10 Simmons/Teague-7 Mondy-10	Williams-7 Pargo-8 Tergue-10 Williams-9 Cousins/Mitrou-Long-6 Brown-9 Fargo-12 Mondy-7 Walton-10
Opp. High Rebs.	3 tied-11 Jefferson-12 Jefferson-16 Hartenstein-12 Murphy-7 Nelson-Ododa-9 Blossomgame-13	Uthoff- 10 Wood- 10 Jones- 11 Birch- 8 Wear/Zimmerman- 9	Johnson- 11 Hicks- 10 Jones- 11 Jefferson- 14 Warney- 15 Hamilton- 10 Hamilton- 12	wittchel-1.5 Comanchel-1.5 Lydon-8 Papagiannis-11 Putney-16 Swanigan-14 Blossomgame-12 Bradley-11 Dozler-12	Johnson-15 Cooley-16 Wear-17 Williams-10 Boucher-11 Wear-14 Roberson-10 Henry/Nichols-8 Avila-10	Demps- 8 Bouther-19 Bouther-19 Lohnson-16 Cooley-13 Braun/Stone-12 Holland-12 Meeks-15 Young-13 Avila-10 Jack-10
Opp. High Pts.	Johnson- 25 Trimble- 37 Brown- 33 Weber- 25 Doyle- 34 Mitrou-Long- 19 Hilliard - 38	Lemon- 37 Wood- 21 Jones- 29 Caupain- 28 Machado- 39	Dawkins- 24 Burke- 30 Lee- 20 Jefferson- 21 Dentmon- 33 Brown- 20 Alford- 24	Nwaffluc 29 Hannahs-33 Morris-27 Harrison-18 Hollowell-19 Olekaibe-23 Hilliard-27 Mitrou-Long-21 Johnson-28	O'Brien-27 Stockton-28 Zubac-26 Bennett-24 Cook/Jones-28 Williams-28 Wear-23 O'Brien-31 Johnson-30 Mottey-22	Williams- 32 Lee- 30 Johnson- 30 Cooley- 31 Cousins- 24 Ingram- 28 Brown- 26 Brown- 26 Mondy- 29 Jack- 25
Suns High Asts.	Gray- 7 3 tied- 3 Gray- 8 Booker- 6 Booker- 7 Gray- 9 Booker- 10	Booker- 6 Booker- 4 Young- 9 Booker- 7 Gray- 13	Gray- / Booker- 8 Canaan- 6 Booker- 8 Gray- 4 Booker- 8	ulay- 14 Gray- 7 Gray- 6 Gray- 6 Goodwin/Harrison- 6 Gray- 5 Gray- 5 Gray- 6 Gray- 8	Gray, 8 Gray, 6 Gray, 6 Harrison- 9 Harrison- 8 Harrison- 1 Harrison- 1 Harrison- 1 Goodwin- 9 Gray, 8	Gray- 8 Peters- 6 Peters- 6 Gray- 12 Gray- 6 Gray- 11 Gray- 8 Gray- 11 Gray- 8 Gray- 13 House- 9
Suns High Rebs.	Bennett- 7 Peters-11 Jones-13 Bennett-13 Jones-18 Peters-15 Jones/Peters-11	Stuteville-9 Hollis-Jefferson- 13 Young-9 Bennett- 12 Young- 16	Young-12 Jones-10 Jones-10 Jones-10 Better-15 Bennett/Peters-8	s ueu- 9 Peters- 9 Gray/Young- 7 Gray- 10 Young- 11 Young- 10 Gray- 9 Slas- 8	Goodwin- 8 Goodwin-Holls-Lefferson- Goodwin-9 Goodwin-9 Woung- 13 House-7 Holls-Lefferson-9 Allen- 12 Allen- 12 Goodwin-9 Goodwin-10	Peters-8 Silas-4 Gray-11 Young-9 Gray-10 Goodwin/House-7 Young-9 Silas-9 Gray-13
W/L Rec. Suns High Pts.	0-1 Gray-30 1-1 Booker-36 2-1 Booker-34 2-2 Peters-34 2-3 Harrison-27 3-3 Harrison-27 3-3 Sias-25 3-4 Silas-25	3-5 Gray-30 3-6 Jones-32 4-6 Bennett-23 5-6 Booker/Gray-22 5-7 Peters-33 5-9 Dataset 23	5-9 Peter(s)/allas-23 5-9 Silas/Young-20 6-9 Silas-23 7-10 Gray-19 7-11 Bennett, 21 7-12 Peters-31	7-12 Peufs 26 8-14 Silas-25 9-14 Gray/Silas-26 10-14 Gray- 24 11-15 Goodwin-23 11-15 Goodwin/Gray-25 11-16 House-27 12-16 Silas-30	13-16 Gray 32 13-17 Silas- 24 13-18 Gray- 25 14-18 Young- 41 15-18 Goodwin- 31 16-19 Harrison- 25 17-19 Goodwin- 27 18-19 House- 28 19-19 Gray- 42 20-19 Goodwin- 22	20-20 Gray- 29 20-21 Peters 28 20-22 Peters 34 20-23 Goodwin- 29 20-24 House- 24 21-24 Gray- 38 21-25 Peters- 23 21-25 Peters- 23 21-27 Goodwin- 23 22-27 Goodwin- 23
Opp. W	ACC LINNA WINNA WINNA WINNA WINNA WINNA WINN LINN LINN LINN LINN LINN LINN LINN	@FWN L @DEL L @GBO W @LAK W SBL L	WES L WES L SCW W WINNA W WINNA W WOTEX L OOKC L	@MEM L @MEM L @RNO W @ERI* W CTN* W @AUS L SLC L	ACC W @RNO L @SBL L MNNE W SCW W RGV W @SBL L MONE W AUS W AUS W	RNO L MEM L RNO L SBL N SBL N SBL N TRAP L TEX N SSF N SSF N
o					98 8 8 8 8 8 8 8 8 8 8 8 8 8 8 8 8 8 8	
Score	15	118-116 103-96 140-115 128-105 148-144 (OT)	125-113 123-103 138-94 131-108 119-107 103-87	120-118 120-108 113-108 125-104 102-96 119-94 113-112 118-114	131-110 142-121 123-108 123-112 122-113 123-117 113-109 113-109 135-116	132-125 141-117 128-116 122-112 113-112 137-120 118-114 138-126 139-137 125-114
Date	11/4 11/9 11/11 11/14 11/16 11/18	11/26 11/28 11/30 12/2 12/5	12/8 12/10 12/12 12/15 12/16 12/22	12/23 12/31 1/2 1/10 1/12 1/18 1/20	1/26 1/27 1/31 2/2 2/3 2/6 2/9 2/11 2/23	2/27 2/28 3/2 3/4 3/11 3/16 3/18 3/23 3/23
g	1284397	8 9 11 12 12	114 117 118 118 118	22 22 23 24 25 27 28	29 33 33 33 33 33 33 33 33 33 33 33 33 33	444 444 445 446 50

2016-17 SEASON

Record: 22-28 Conference Finish: 8th



Standing (left to right): Tom Patterson, Jake Withee, Karra Labombarde, Dylan DeBusk, Johnny Mak, Tyler Gatlin, Billy Knight, Joe Jackson, Alex Davis, Gracin Bakumanya, Derek Cooke Jr., Asaad Woods, Staron Walker, Brandon Rosenthal, Bret Burchard, Michelle Ruan, Bobby Howland, Ashley Stovall, Chris Presson

Sitting: Askia Booker, Shaquille Harrison, Xavier Silas, Louis Lehman, Ty Ellis, Elijah Millsap, Michael Bryson, Josh Gray

The Northern Arizona Suns began their inaugural season in style, winning their first three games and 10 of their first 11, including their first eight home games. The Suns tied the D-League record for the best start through the first 11 games of a season. The Rio Grande Valley Vipers (2013-14), the lowa Energy (2009-10) and the Columbus Riverdragons (2004-05) were the only other teams in NBA D-League history to begin a season 10-1. No one has ever started the season 11-0.

Johnny O'Bryant earned the first GATORADE Call-Up in team history on Jan. 26, signing with the Denver Nuggets. He was averaging 18.4 points (46.0 FG%) and 8.6 rebounds at the time, recording 10 double-doulbes in 24 games. He was named the NBA D-League Performer of the Week for games played Jan. 9-15, averaging 24.0 points and 17.0 rebounds. Just before being called up, O'Bryant earned an NBA D-League Showcase Honorable Mention. He returned to the Suns when his second 10-day contract expired, and it turned out well, because while in Denver he was named an NBA D-League All-Star, the first such honor for a player in team history. He was one of 12 original players named to the NBA D-League Western Conference All-Star team. He was later called up by the Charlotte Hornets. Elijah Millsap also earned a call-up during the year, signing with the Phoenix Suns shortly after the D-League season concluded.

At the All-Star break, O'Bryant wasn't alone. Derek Cooke Jr. competed in the D-League Dunk Contest. Although Cooke did not make it to the final round of the contest, his second dunk in the preliminaries got the crowd at the Mercedes Benz-Superdome in New Orleans to its feet. Derrick Jones Jr. compted in the NBA Slam Dunk Contest, going against Indiana's Glenn Robinson III, Orlando's Aaron Gordon and the LA Clippers' DeAndre Jordan. With a composite score of 95 points. Jones advanced to the finals and took home second place.

The Suns finished the season at 22-28, but were competitive in every game. The best highlight from the latter part of the year came on March 9 at Texas, when Askia Booker made the first game-winning buzzer beating shot in team history.





NAZ Suns Player Statistics

				- FIEL	D GO	ALS -	- 3-P	OINT	FG -	-FREE	THRO	WS-	- REE	BOUN	DS -								
PLAYER	G	GS	MIN	FG	FGA	PCT	FG	FGA	PCT	FT	FTA	PCT	OFF	DEF	TOT	AST	PF	DQ	STL	то	BLK	PTS	AVG.
Williams	1	1	28	7	14	.500	0	0		6	8	.750	3	6	9	1	4	0	1	2	0	20	20.0
Millsap	50	50	1840	330	771	.428	72	235	.306	256	349	.734	72	327	399	201	192	6	106	164	25	988	19.8
O'Bryant	25	25	809	175	388	.451	28	74	.378	82	105	.781	62	158	220	43	97	3	26	53	16	460	18.4
Booker	42	40	1330	231	590	.392	76	223	.341	113	159	.711	38	132	170	226	109	0	51	105	5	651	15.5
Silas	40	32	1249	199	466	.427	121	299	.405	97	110	.882	23	93	116	33	110	4	33	51	3	616	15.4
Jones	19	17	603	103	208	.495	12	47	.255	58	95	.611	36	71	107	18	69	2	24	28	30	276	14.5
Gray	50	9	1260	268	604	.444	39	110	.355	97	146	.664	54	124	178	225	100	1	78	108	4	672	13.4
Ulis	1	1	36	6	16	.375	1	4	.250	0	0		0	3	3	9	4	0	3	4	0	13	13.0
McCullough (TOT)	43	35	1267	257	576	.446	48	137	.350	131	195	.672	88	215	303	69	136	1	49	93	35	693	16.1
McCullough (NAZ)	12	6	285	48	107	.449	15	42	.357	20	28	.714	18	46	64	11	31	0	8	15	11	131	10.9
Harrison	48	17	1327	180	398	.452	33	113	.292	75	125	.600	44	152	196	86	113	2	63	56	34	468	9.8
Jackson	4	1	65	13	24	.542	1	2	.500	9	10	.900	1	8	9	12	13	0	2	9	0	36	9.0
Cooke	50	10	1068	165	296	.557	0	2	.000	44	96	.458	171	207	378	41	123	1	45	56	27	374	7.5
Davis (TOT)	51	39	1256	142	312	.455	15	38	.395	100	146	.685	95	153	248	47	174	4	34	74	77	399	7.8
Davis (NAZ)	23	21	560	61	136	.449	4	13	.308	46	64	.719	49	64	113	23	81	1	19	33	43	172	7.5
Bryson	46	2	824	82	213	.385	50	132	.379	20	27	.741	19	92	111	36	85	1	19	20	40	234	7.5
Alexander	15	4	192	22	57	.386	9	27	.333	3	4	.750	6	35	41	10	33	2	8	10	3	56	3.7
Mays	5	0	20	5	9	.556	0	0		4	4	1.000	4	1	5	0	1	0	1	1	0	14	2.8
Bakumanya	40	13	417	48	99	.485	0	0		13	18	.722	51	77	128	12	71	1	12	20	10	109	2.7
Woods	23	1	175	12	29	.414	5	17	.294	9	12	.750	3	16	19	3	35	1	3	7	1	38	1.7
SUNS	50	-	12090			.442		1340			1360	.700				990							106.6
OPPONENTS	50	-	12090	1897	4159	.456	445	1257	.354	1111	1492	.745	526	1713	2239	895	1174		386	909	271	5350	107.0

NAZ Suns Transactions

4/9- Phoenix Suns call up Elijah Millsap from NAZ...4/2- Washington Wizards recall Chris McCullough from NAZ... 3/3- Washington Wizards assign Chris McCullough to NAZ...3/2- Trade 2017 4th round pick to the Santa Cruz Warriors for the returning rights to Kevin Jones...3/1- Acquire Joe Jackson...2/24- Charlotte Hornets call up Johnny O'Bryant from NAZ...2/23- Phoenix Suns recall Derrick Jones Jr. from NAZ...2/22-Phoenix Suns re-assign Derrick Jones Jr. to NAZ...2/17- Johnny O'Bryant re-joins NAZ...2/5- Waive Daniel Alexander...1/31- Trade their 2017 2nd round pick to the Erie BayHawks for Alex Davis...1/26- Denver Nuggets call up Johnny O'Bryant from NAZ...1/21- Phoenix Suns recall Derrick Jones Jr. from NAZ...1/9- Phoenix Suns re-assign Derrick Jones Jr. to NAZ...1/7- Phoenix Suns recall Derrick Jones Jr. from NAZ...1/4- Phoenix Suns re-assign Derrick Jones Jr. to NAZ...12/31- Phoenix Suns recall Derrick Jones Jr. from NAZ...12/23- Phoenix Suns re-assign Derrick Jones Jr. to NAZ...12/15- Phoenix Suns recall Derrick Jones Jr., Tyler Ulis and Alan Williams from NAZ...12/14- Phoenix Suns assign Tyler Ulis and Alan Williams to NAZ...12/2- Activate Xavier Silas. Trade Greg Mays to the Delaware 87ers for their 2017 6th round pick...11/25- Phoenix Suns reassign Derrick Jones Jr. to NAZ...11/19- Phoenix Suns recall Derrick Jones Jr. from NAZ...11/11- Claim Johnny O'Bryant from the Available Player Pool...11/10- Waive Bo Barnes, Mikh McKinney, Langston Morris-Walker and Waly Niang...11/3- Phoenix Suns assign Derrick Jones Jr. to NAZ...11/2- Waive Ralph Sampson III and claim Waly Niang from Available Player Pool...10/30- Made four selections in the 2016 NBA Development League Draft, choosing Michael Bryson (8th overall), Mikh McKinney (2nd round, 25th overall), Greg Mays (2nd round, 30th overall) and Ralph Sampson III (5th round, 86th overall)...10/29- Trade the returning player rights of Cory Jefferson to the Austin Spurs for their 2017 1st round pick. Trade Alec Brown to the Windy City Bulls for the returning player rights of Jamal Jones and the Bulls' 2017 2nd round pick. Trade returning player rights of Xavier Munford to the Greensboro Swarm for its 2017 1st round pick. Trade returning player rights of Renaldo Major to the Reno Bighorns for their 2017 3rd round pick





NAZ Suns Game-By-Game Results

																			ter- 4													•	ney- 4										
Opp. High Asts.	Lucas- 5 Sims- 3 O'Brien- 5	Magette- 7 Patterson- 10	Montero-3	O'Brien- 3	3 tied- 3	Tokoto-4	Selden- 5	Hamilton- 5	Hamilton- 9 Jackson- 6		Weber- 10	McCaw- 4	Jacobs-9	Patterson- 5	Hamilton- 6	-		Arcidiacono- 4	McCamey/Ledbett	Whisnant- 3	Gaines/Wallace- 5	8 Pressey- 6	Smith-4	Jackson/Nader- 5	Capers- 4 Rurrell- 6	Barber/Wilkins- 5	Eddie/Walkup- 3	Forbes- 4	Blue- 6	Jordan-4	Magette- 9	Caruso- 10	Collinsworth/Warr	Williams-5	Toomin 0	Morris- 7	Taylor- 7	lackson- 8	Baldwin- 5	Drew- 13	Garcia- 4	Cousins- 7	
Opp. High Rebs.	Chievous/Sampson- 9 Sims- 11 Williams- 9	Zubac- 12 Cousins- 9	Benson-8	O'Brien/Sims-8	Morris-11	Tokoto- 11	Chievous- 11	Hamilton/Obekpa-7	Jones- 9 Collinsworth/Williams- 10	Caruso/Tarczewski- 9	Weber- 16	Clifford- 13	Harper/Zubac- 10	Tablesiand 12	Williams- 11	McCallum/Murphy-9	Tarczewski- 9	Jefferson- 9	Jefferson- 10	Williams- 10	Bolomboy- 16 Gaines/Wa	Drisdom/Southerlan-	Long- 11	Jones- 15	Plumiee/ wright- 9 Burrell- 12	Goodwin-11	McKinnie- 13	Jefferson- 10	3 tied- 7	Moreira- 10	Wear- 1/	Hamilton- 12	Warney- 12	Lasme- 11	Benson- 10	Onijakii- 11	Onuaku- 14	Warney- 15	Davis- 12	Benson- 12	Arcidiacono- 10	Montero-11	
Opp. High Pts.	Lucas- 23 Taylor- 20 Sims- 25	Blue- 26 lack- 16	Posley- 22	Gaines-15	Morris- 29	Morris-22	Selden- 25	Wood- 22	Henton- 18 Jackson- 35	Caruso/Hamilton- 20	Benson- 25	Clifford- 26	Blue- 31	Patterson- 31	Johnson-21	Crawford- 29	Christon- 22	Jefferson- 23	Garcia- 23	Martin-32	Gaines/Wallace- 22	Jones-17	Long/Smith- 25	Kelly- 32	Jenkins- 22 Hinter- 25	Barber- 38	Eddie- 22	Forbes- 24	Nwaba- 23	Sheehey- 18	Blue- 25	Hamilton- 26	Gordon- 24	Harris- 31	Walker- 25	Williams- 25	Morris-28	Warney- 23	Baldwin/Sampson- 18	Whittington- 23	Garcia- 21	Howard- 33	
Suns High Asts.	Millsap- 7 Booker/Gray- 4 Grav- 6	Booker- 10 Booker- 6	Gray- 11	Gray- 8	Rooker/Grav- 4	Millsap- 7	Gray- 4	Olis- 9	Gray- 7	O'Bryant- 4	Millsap- 6	Gray- 10	Millsap-8	Rooker- 10	Booker- 6	Booker- 9	4 tied-3	Booker- 6	Millsap- 4	Booker/Millsap-3	Booker- 3	Booker- 8	Booker-8	Booker/ Gray- 4	Booker- 10	Grav- 8	Booker- 6	Booker- 7	Booker/Gray- 6	Booker-8	Booker- 8	Booker/ Gray- 5	Millsap-9	Booker/ Gray- 5	BOOKET- IO	Grav- 7	Grav- 7	Booker/Millsan- 7	Booker/Harrison- 5	Booker- 7	Gray- 5	Jackson- 8	
Suns High Rebs.	O'Bryant- 11 Millsap- 13 Millsap- 12	Cooke- 15 Millsap- 10	Gray-13	Harrison-10	Jones/O Bryant- o Millsap- 9	Jones- 9	3 tied-7	Millsap/Williams-9	Cooke/O'Bryant- 10 Millsan- 11	Millsap-13	O'Bryant- 13	Cooke/O'Bryant- 10	Bryson- 9	O'Bryant- 10	O'Bryant- 17	O'Bryant- 17	Millsap/O'Bryant- 9	Cooke- 8	Cooke- 9	Cooke- 11	Cooke- 12	Cooke- 14	Booker- 10	Millsap-1/	Booker/Davis- 8 Harrison- 13	Cooke- 11	3 tied-8	Millsap- 10	Millsap- 9	Cooke/Davis-8	Booker- 9	Millsap-13	Millsap-12	Cooke- II	MIIISAD-9	McCullough- 11	Cooke- 7	Cooke- 10	Davis- 8	Booker/Millsap- 6	Cooke/Millsap- 7	Millsap- 11	
Rec. Suns High Pts.	1-0 Harrison/Jones- 19 2-0 Booker- 24 3-0 Millsap- 31	3-1 Booker/Millsap- 35	-	6-1 Millsap/O'Bryant- 17	7-1 JOHES/MIIISAP- 21 8-1 Millsap- 21				10-3 Gray- 28 10-4 Millsap- 24	10-5 Millsap- 20	10-6 Millsap- 24	10-7 O'Bryant- 25	10-8 O'Bryant- 37	10-10 Millsan- 22	11-10 Millsap- 23	12-10 O'Bryant- 26	12-11 O'Bryant- 27	12-12 Jones- 23	12-13 Booker- 25	12-14 Millsap- 29	12-15 Millsap- 15	13-15 Silas- 22	14-15 Harrison- 24	14-16 Millsap- 27	14-1 / Silas- 1b 15-17 Silas- 23	16-17 Grav- 30	17-17 Millsap- 26	17-18 Silas- 26	18-18 Booker- 22	18-19 Silas- 26	18-20 Millsap- 19	19-20 Silas- 19	19-21 Millsap- 23	20-21 Booker/Millsap- 29	21-21 Silds- 37	21-22 3llds= 29 21-23 Grav- 27	21-23 Glay- 27 21-24 Millsan- 26	21-25 Silas- 18	22-25 Millsap- 32	22-26 Millsap- 24	22-27 Gray- 24	22-28 Millsap- 38	
W/L	333	≼ د	: ≥	≥ ₹	} ≥	≥	>			_	_	_		_	, ≥	≥	_	_	_	_	_	≥	≥ -		- ≥	: ≥	≥	_	≥		<u> </u>	≥ .	_ }	3	≥ -		ـ ـ	_	, ≥	_	_	_	
Орр.	WA @SLC SLC	@LAD RNO	SXF	@SLC	RGV S	RGV	ΜĀ	SCW	@SCW	OKL	@SXF	@SCW	@LAD	@RNO	OKL OKL	GRD	@OKL*	AUS*	@ANS	@IWA	SLC	SCW	@ DEL	@MINE	@wes	@GBO	WCB	@AUS	IAD	RAP	LAD Solvi	(@CKL	@TEX	(W EX	JA/AI	@RGV	@RGV	×	@IWA	@SXF	AUS	@RNO	
Score	121-104 91-80 101-86	142-135 (20T) 95-85							113-89																114-103					102-97				120-118 (01)							114-101		
Date	11/12 11/18 11/19	٠.		11/29				12/14	12/16	12/23	12/25	12/29	12/30	1/1	1/10	1/14	1/18	1/20	1/26	1/28	2/1	2/4	2/7	2/9	2/11	2/14	2/22	2/24	2/26	3/1	3/3	3/5	3/7	3/9	3/12 3/1E	3/17	3/19	3/23	3/25	3/26	3/29	4/1	
g	3 2 1	4 ਪ	9	7	0 0	10	11	12	13	15	16	17	18	3 5	21	22	23	24	25	56	27	78	53	30	37	33	34	32	36	37	o c	95.	40	14.	7 4 0	54	£ 4	46	47	48	49	20	

ALL-TIME PLAYER HISTORY

Alphabetical, Last Name

				-	FIEL	D GO	ALS -	- 3-PC	TNIC	FG -	-FREE	THRO	ows-	- REE	BOUN	DS -				
PLAYER	SEASON	G	GS	MIN	FG	FGA	PCT	FG	FGA	PCT	FT	FTA	PCT	OFF	DEF	тот	AST S	STL	BLK	PTS
Alexander, Daniel	2016-17	15	4	192	22	57	.386	9	27	.333	3	4	.750	6	35	41	10	8	3	56
Allen, Lavoy	2017-18	10	9	213	39	67	.582	0	0		12	15	.800	34	29	63	24	7	11	90
Andrews, Zach	2017-18	3	0	21	1	2	.500	0	1	.000	0	1	.000	0	6	6	0	1	0	2
Bakumanya, Gracin	2016-17	40	13	417	48	99	.485	0	0		13	18	.722	51	77	128	12	12	10	109
Bennett, Anthony	2017-18	14	13	291	58	105	.552	19	43	.442	31	41	.756	30	48	78	26	8	8	166
Booker, Askia	2016-17	42	40	1330	231	590	.392	76	223	.341	113	159	.711	38	132	170	226	51	5	651
	2017-18	19	18	580	107	273	.392	50	151	.331	50	64	.781	14	74	88	112	34	2	314
Bryson, Michael	2016-17	46	2	824	82	213	.385	50	132	.379	20	27	.741	19	92	111	36	19	40	234
Canaan, Isaiah	2017-18	1	1	25	6	9	.667	3	4	.750	3	4	.750	0	3	3	6	0	1	18
Cooke Jr., Derek	2016-17	50	10	1068	165	296	.557	0	2	.000	44	96	.458	171	207	378	41	45	27	374
<u> </u>	2018-19	20	4	452	59	132	.447	0	2	.000	17	31	.548	81	77	158	26	30	17	135
Corbin, Tyrell	2017-18	9	0	39	3	9	.333	0	5	.000	0	0		0	4	4	5	1	0	6
	2018-19	1	0	3	0	0		0	0		0	0		0	0	0	0	0	0	0
Davis, Alex	2016-17	23	21	560	61	136	.449	4	13	.308	46	64	.719	49	64	113	23	19	43	172
Dime, Malik	2017-18	7	0	30	0	1	.000	0	0		1	2	.500	1	5	6	1	0	2	1
Dixon, Daniel	2018-19	29	10	726	98	247	.397	37	120	.308	26	44	.591	11	92	103	65	20	6	259
Dodd, Damonte	2017-18	1	0	7	0	1	.000	0	0		0	0		0	1	1	1	0	0	0
Epps, Aaron	2018-19	49	25	1168	203	404	.502	71	195	.364	26	29	.897	99	228	327	37	21	44	503
Evans, Jawun	2018-19	32	26	928	183	417	.439	25	77	.325	91	116	.784	12	110	122	187	52	12	482
Goodwin, Archie	2017-18	27	21	902	190	340	.559	19	60	.317	125	182	.687	37	135	172	87	44	7	524
Gray, Josh	2016-17	50	9	1260	268	604	.444	39	110	.355	97	146	.664		124	178	225			672
	2017-18	45	28	1530	324	714	.454	120	295	.407	104	137	.759	50	166	216	297	106	6	872
Green, Steven	2017-18	6	0	29	3	7	.429	1	3	.333	0	0		1	3	4	1	1	0	7
Harrison, Shaquille	2016-17	48	17	1327	180	398	.452	33	113	.292	75	125	.600	44	152	196	86	63	34	468
	2017-18	36	7	1076	154	332	.464	34	106	.321	55	84	.655	41	126	167	130	69	18	397
Hollis-Jefferson, Rahlir	2017-18	48	6	1210	169	351	.481	44	125	.352	91	123	.740	88	173	261	70	73	51	473
House, Danuel	2017-18	20	12	658	120	256	.469	60	144	.417	63	79	.797	13	87	100	58	22	8	363





				-	FIEL	D GO	ALS -	- 3-P	DINT	FG -	-FREE	THR	ows-	- REE	OUN	DS -				
PLAYER	SEASON	G	GS	MIN	FG	FGA	PCT	FG	FGA	PCT	FT	FTA	PCT	OFF			AST			
Jackson, Joe	2016-17	4	1	65	13	24	.542	1	2	.500	9	10	.900	1	8	9	12	2	0	36
Jok, Peter	2017-18	27	0	349	44	104	.423	33	87	.379	11	14	.786	7	52	59	19	11	0	132
	2018-19	43	33	1309	211	495	.426	117	286	.409	77	93	.828	16	187	203	59	60	3	616
Jones, ShawnDre	2018-19	15	2	253	37	97	.381	12	40	.300	21	24	.875	6	15	21	68	6	1	107
Jones Jr., Derrick	2016-17	19	17	603	103	208	.495	12	47	.255	58	95	.611	36	71	107	18	24	30	276
	2017-18	16	11	463	96	198	.485	20	63	.317	35	58	.603	30	85	115	29	20	30	247
King, George	2018-19	41	39	1304	222	467	.475	90	210	.429	100	122	.820	23	196	219	102	36	24	634
Lattin, Khadeem	2018-19	15	0	132	18	28	.643	0	1	.000	8	9	.889	19	30	49	7	5	4	44
Mays, Greg	2016-17	5	0	20	5	9	.556	0	0		4	4	1.000	4	1	5	0	1	0	14
McCullough, Chris	2016-17	12	6	285	48	107	.449	15	42	.357	20	28	.714	18	46	64	11	8	11	131
	2017-18	3	0	52	9	19	.474	2	4	.500	5	7	.714	2	10	12	6	7	3	25
Melton, De'Anthony	2018-19	6	6	213	42	104	.404	12	45	.267	15	20	.750	9	32	41	39	10	4	111
Miles Jr., Daxter	2018-19	49	13	1263	190	463	.410	68	237	.287	57	85	.671	41	84	125	121	61	5	505
Millsap, Elijah	2016-17	50	50	1840	330	771	.428	72	235	.306	256	349	.734	72	327	399	201	106	25	988
Mosby, A.J.	2018-19	7	0	68	8	19	.421	3	7	.429	1	1	1.000	2	5	7	6	4	0	20
Obasohan, Retin	2018-19	33	14	872	135	304	.444	10	45	.222	120	175	.686	26	94	120	176	50	13	400
O'Bryant, Johnny	2016-17	25	25	809	175	388	.451	28	74	.378	82	105	.781	62	158	220	43	26	16	460
Okobo, Elie	2018-19	9	9	322	56	144	.389	25	85	.294	26	35	.743	7	35	42	67	12	3	163
Palmer, Trayvon	2018-19	33	0	674	83	205	.405	25	99	.253	21	30	.700	36	95	131	42	22	13	212
Peters, Alec	2017-18	35	35	1188	214	459	.466	130	316	.411	57	67	.851	60	191	251	68	21	9	615
Reed, Davon	2017-18	12	8	303	37	119	.311	16	56	.286	34	43	.791	6	49	55	36	8	9	124
Ross, LaQuinton	2018-19	15	2	275	35	84	.417	9	27	.333	19	28	.679	18	38	56	16	8	9	98
Silas, Xavier	2016-17	40	32	1249	199	466	.427	121	299	.405	97	110	.882	23	93	116	33		3	
	2017-18	43	42	1405	256	585	.438	154	405	.380	127	144	.882	29	149	178	78	50	5	793
Stuteville, Eric	2017-18	43	18	554	80	154	.519	0	0		60	78	.769	54	49	103	21		11	220
	2018-19	50	37	1025	131	233	.562	0	1	.000	73	106	.689	83	113	196	46	15	23	335
Thompson, Hollis	2018-19	30	30	1021	190	439	.433	46	132	.348	73	91	.802	21	167	188	79	25	11	499
Ulis, Tyler	2016-17	1	1	36	6	16	.375	1	4	.250	0	0		0	3	3	9	3	0	13
Williams, Alan	2016-17	1	1	28	7	14	.500	0	0		6	8	.750	3	6	9	1	1	0	20
_	2017-18	3	3	70	22	47	.468	0	0		4	7	.571	14	14	28	4	3	6	48
Woods, Asaad	2016-17	23	1	175	12	29	.414	5	17	.294	9	12	.750	3	16	19	3	3	1	38
Young, Mike	2017-18	45	18	1058	200	423	.473	39	132	.295	91	117	.778	63	177	240	84	19	20	530





ALL-TIME GENERAL MANAGER HISTORY



2018-19

Dylan DeBusk

Record: 12-38



2017-18

Louis Lehman

Record: 23-27



2016-17

Bubba Burrage

Record: 22-28





ALL-TIME HEAD COACH HISTORY



2018-19

Bret Burchard

Record: 12-38



2017-18

Cody Toppert

Record: 23-27



2016-17

Ty Ellis

Record: 22-28



OPPONENTS

Agua Caliente Clippers



Head Coach: Brian Adams

2018-19 Record: 26-24

Playoffs: None

7th in Western Conference

3rd in Pacific Division

2019-20 Suns/Clippers

11/9/19 vs. Clippers 1/23/20 at Clippers 1/25/20 at Clippers 2/8/20 vs. Clippers Suns against Clippers 2018-19: 1-3 Suns against Clippers all-time: 3-5

Suns against Clippers at home all-time: 2-2 Suns against Clippers on road all-time: 1-3

Suns against Clippers neutral all-time: 0-0

Regular Season Series History

Suns highest point total: 131 (1/26/18 at NAZ) Suns lowest point total: 93 (1/2/19 at ACC)

Suns largest margin of victory: 21 (131-110, 1/26/18 at NAZ) Suns longest winning streak: 3 games (1/26/18 through 11/16/18) Most points in a game, Suns player: 32 (Josh Gray, 1/26/18 at NAZ)

Most rebounds in a game, Suns player: 14 (twice, last by Derek Cooke Jr., 11/24/18 at ACC)

Most assists in a game, Suns player: 11 (Shaquille Harrison, 2/11/18 at ACC)

Clippers highest point total: 126 (11/4/17 at NAZ) Clippers lowest point total: 108 (11/24/18 at ACC)

Clippers largest margin of victory: 17 (110-93, 1/2/19 at ACC) Clippers longest winning streak: 3 games (11/24/18 through active)

Most points in a game, Clippers player: 40 (Angel Delgado, 3/12/19 at NAZ)

Most rebounds in a game, Clippers player: 20 (twice, last by Angel Delgado, 3/12/19 at NAZ)

Most assists in a game, Clippers player: 10 (J.J. O'Brien, 2/11/18 at ACC)

Date	Site	Final	W/L	Date	Site	Final	W/L
11/4/17	NAZ	126-118	L	11/16/18 11/24/18	NAZ	120-117	W
12/8/17	ACC	125-113	L	11/24/18	ACC	108-96	L
1/26/18	NAZ	131-110	W	1/2/19	ACC	110-93	L
2/11/18	ACC	113-109	W	3/12/19	NAZ	120-107	L





Austin Spurs



Head Coach: Blake Ahearn

2018-19 Record: 20-30

Playoffs: None

10th in Western Conference 3rd in Southwest Division

2019-20 Suns/Spurs 1/9/20 at Spurs 1/29/20 vs. Spurs 2/7/20 vs. Spurs

3/6/20 at Spurs

Suns against Spurs 2018-19: 0-3

Suns against Spurs all-time: 1-9

Suns against Spurs at home all-time: 1-3 Suns against Spurs on road all-time: 0-5

Suns against Spurs neutral all-time: 0-1

Regular Season Series History

Suns highest point total: 117 (2/25/18 at NAZ) Suns lowest point total: 81 (12/6/18 at AUS)

Suns largest margin of victory: 12 (117-105, 2/25/18 at NAZ)

Suns longest winning streak: 1 game (2/25/18)

Most points in a game, Suns player: 26 (Xavier Silas, 2/24/17 at AUS)

Most rebounds in a game, Suns player: 11 (3 times, last by Derek Cooke Jr., 12/6/18 at AUS)

Most assists in a game, Suns player: 10 (Askia Booker, 11/21/17 at NAZ)

Spurs highest point total: 123 (1/26/17 at AUS) Spurs lowest point total: 91 (12/6/18 at AUS)

Spurs largest margin of victory: 27 (123-96, 1/26/17 at AUS)
Spurs longest winning streak: 6 games (1/20/17 through 1/18/18)

Most points in a game, Spurs player: 38 (Darrun Hilliard, 11/21/17 at NAZ) Most rebounds in a game, Spurs player: 14 (Ben Moore, 12/4/18 at NAZ) Most assists in a game, Spurs player: 9 (Jeff Ledbetter, 1/18/18 at AUS)

Date	Site	Final	W/L	Date 11/21/17 1/18/18 2/25/18 11/9/18	Site	Final	W/L	Date	Site	Final	W/L
1/20/17	Canada	106-101	L	11/21/17	NAZ	101-98	L	12/4/18	NAZ	113-105	L
1/26/17	AUS	123-96	L	1/18/18	AUS	113-105	L	12/6/18	AUS	91-81	L
2/24/17	AUS	110-103	L	2/25/18	NAZ	117-105	W				
3/29/17	NAZ	114-101	L	11/9/18	AUS	99-88	L				





Canton Charge



Head Coach: Nate Reinking

2018-19 Record: 22-28

Playoffs: None

11th in Eastern Conference

3rd in Central Division

2019-20 Suns/Charge 2/19/20 at Charge

Suns against Charge 2018-19: 1-0 Suns against Charge all-time: 2-1

Suns against Charge at home all-time: 0-1

Suns against Charge on road all-time: 1-0

Suns against Charge neutral all-time: 1-0

Regular Season Series History

Suns highest point total: 119 (1/12/18 at NAZ -- in Canada)

Suns lowest point total: 98 (1/6/17 at NAZ)

Suns largest margin of victory: 25 (119-94, 1/12/18 at NAZ -- in Canada)

Suns longest winning streak: 2 games (1/12/18 through active)

Most points in a game, Suns player: 25 (Elijah Millsap, 1/6/17 at NAZ)

Most rebounds in a game, Suns player: 13 (Johnny O'Bryant, 1/6/17 at NAZ)

Most assists in a game, Suns player: 8 (twice, Jawun Evans and George King, 1/15/19 at CTN)

Charge highest point total: 111 (1/6/17 at NAZ) Charge lowest point total: 92 (1/15/19 at CTN)

Charge largest margin of victory: 13 (111-98, 1/6/17 at NAZ)

Charge longest winning streak: 1 game (1/6/17)

Most points in a game, Charge player: 34 (Quinn Cook, 1/6/17 at NAZ)

Most rebounds in a game, Charge player: 14 (Caleb Swanigan, 1/12/18 at NAZ -- in Canada)

Most assists in a game, Charge player: 8 (Quinn Cook, 1/6/17 at NAZ)

Date	Site	Final	W/L
1/6/17	NAZ	111-98	L
1/12/18	Canada	119-94	W
1/15/19	CTN	106-92	W



Capital City Go-Go



Head Coach: Ryan Richman

2018-19 Record: 25-25

Playoffs: None

7th in Eastern Conference 2nd in Southeast Division

2019-20 Suns/Go-Go No Matchups Suns against Go-Go 2018-19: 0-1 Suns against Go-Go all-time: 0-1

Suns against Go-Go at home all-time: 0-1 Suns against Go-Go on road all-time: 0-0

Suns against Go-Go neutral all-time: 0-0

Regular Season Series History

Suns highest point total: 102 (12/11/18 at NAZ) Suns lowest point total: 102 (12/11/18 at NAZ)

Suns largest margin of victory: N/A Suns longest winning streak: N/A

Most points in a game, Suns player: 24 (Elie Okobo, 12/11/18 at NAZ) Most rebounds in a game, Suns player: 12 (Aaron Epps, 12/11/18 at NAZ) Most assists in a game, Suns player: 8 (Elie Okobo, 12/11/18 at NAZ)

Go-Go highest point total: 108 (12/11/18 at NAZ) Go-Go lowest point total: 108 (12/11/18 at NAZ)

Go-Go largest margin of victory: 6 (108-102, 12/11/18 at NAZ) Go-Go longest winning streak: 1 game (12/11/18 through active)

Most points in a game, Go-Go player: 31 (Okaro White, 12/11/18 at NAZ) Most rebounds in a game, Go-Go player: 13 (Okaro White, 12/11/18 at NAZ)

Most assists in a game, Go-Go player: 5 (3 times, Lavoy Allen/Chris Chiozza/Chasson Randle, 12/11/18 at NAZ)

 Date
 Site
 Final
 W/L

 12/11/18
 NAZ
 108-102
 L





College Park Skyhawks



Head Coach: Noel Gillespie

2018-19 Record: N/A

Playoffs: N/A

2019-20 Suns/Skyhawks No Matchups

Suns against Skyhawks 2018-19: 0-0 Suns against Skyhawks all-time: 0-0 Suns against Skyhawks at home all-time: 0-0 Suns against Skyhawks on road all-time: 0-0 Suns against Skyhawks neutral all-time: 0-0

Regular Season Series History

Suns highest point total: N/A Suns lowest point total: N/A Suns largest margin of victory: N/A Suns longest winning streak: N/A Most points in a game, Suns player: N/A

Most rebounds in a game, Suns player: N/A Most assists in a game, Suns player: N/A

Skyhawks highest point total: N/A Skyhawks lowest point total: N/A Skyhawks largest margin of victory: N/A Skyhawks longest winning streak: N/A Most points in a game, Skyhawks player: N/A Most rebounds in a game, Skyhawks player: N/A Most assists in a game, Skyhawks player: N/A





Delaware Blue Coats



Head Coach: Connor Johnson

2018-19 Record: 21-29

Playoffs: None

12th in Eastern Conference

4th in Atlantic Division

2019-20 Suns/Blue CoatsNo Matchups

Suns against Blue Coats 2018-19: 0-1
Suns against Blue Coats all-time: 1-2
Suns against Blue Coats at home all-time: 0-1
Suns against Blue Coats on road all-time: 1-1
Suns against Blue Coats neutral all-time: 0-0

Regular Season Series History

Suns highest point total: 126 (2/7/17 at DEL) Suns lowest point total: 96 (11/28/17 at DEL)

Suns largest margin of victory: 21 (126-105, 2/7/17 at DEL)

Suns longest winning streak: 1 game (2/7/17)

Most points in a game, Suns player: 32 (Derrick Jones Jr., 11/28/17 at DEL)

Most rebounds in a game, Suns player: 13 (Rahlir Hollis-Jefferson, 11/28/17 at DEL) Most assists in a game, Suns player: 8 (twice, last by Retin Obasohan, 2/2/19 at NAZ)

Blue Coats highest point total: 117 (2/2/19 at NAZ) Blue Coats lowest point total: 103 (11/28/17 at DEL)

Blue Coats largest margin of victory: 10 (117-107, 2/2/19 at NAZ)
Blue Coats longest winning streak: 2 games (11/28/17 through active)

Most points in a game, Blue Coats player: 26 (Rashad Vaughn, 2/2/19 at NAZ) Most rebounds in a game, Blue Coats player: 13 (Norvel Pelle, 2/2/19 at NAZ) Most assists in a game, Blue Coats player: 10 (Matt Farrell, 2/2/19 at NAZ)

Date	Site	Final	W/L
2/7/17	DEL	126-105	W
11/28/17	DEL	103-96	L
2/2/19	NAZ	117-107	L





Erie BayHawks



Head Coach: Ryan Pannone

2018-19 Record: 24-26

Playoffs: None

9th in Eastern Conference 4th in Southeast Division

2019-20 Suns/BayHawksNo Matchups

Suns against BayHawks 2018-19: 0-1
Suns against BayHawks all-time: 1-1
Suns against BayHawks at home all-time: 0-0
Suns against BayHawks on road all-time: 0-0

Suns against BayHawks neutral all-time: 1-1

Regular Season Series History

Suns highest point total: 102 (1/10/18 at ERI -- in Canada) Suns lowest point total: 95 (12/21/18 at NAZ -- in Vegas)

Suns largest margin of victory: 6 (102-96, 1/10/18 at ERI -- in Canada)

Suns longest winning streak: 1 game (1/10/18)

Most points in a game, Suns player: 24 (Josh Gray, 1/10/18 at ERI -- in Canada)
Most rebounds in a game, Suns player: 11 (Mike Young, 1/10/18 at ERI -- in Canada)
Most assists in a game, Suns player: 14 (Elie Okobo, 12/21/18 at NAZ -- in Vegas)

BayHawks highest point total: 106 (12/21/18 at NAZ -- in Vegas) BayHawks lowest point total: 96 (1/10/18 at ERI -- in Canada)

BayHawks largest margin of victory: 11 (106-95, 12/21/18 at NAZ -- in Vegas)
BayHawks longest winning streak: 1 game (12/21/18 at NAZ -- in Vegas -- active)
Most points in a game, BayHawks player: 34 (Jordan Sibert, 12/21/18 at NAZ -- in Vegas)
Most rebounds in a game, BayHawks player: 16 (Raphiael Putney, 1/10/18 at ERI -- in Canada)
Most assists in a game, BayHawks player: 8 (twice, last by John Gillon, 12/21/18 at NAZ -- in Vegas)

Date	Site	Final	W/L
1/10/18	Canada	102-96	W
12/21/18	Vegas	106-95	L





Fort Wayne Mad Ants



Head Coach: Steve Gansey

2018-19 Record: 23-27

Playoffs: None

10th in Eastern Conference

3rd in Central Division

2019-20 Suns/Mad AntsNo Matchups

Suns against Mad Ants 2018-19: 0-0
Suns against Mad Ants all-time: 0-2
Suns against Mad Ants at home all-time: 0-1
Suns against Mad Ants on road all-time: 0-1
Suns against Mad Ants neutral all-time: 0-0

Regular Season Series History

Suns highest point total: 122 (3/15/17 at NAZ) Suns lowest point total: 116 (11/26/17 at FWN)

Suns largest margin of victory: N/A Suns longest winning streak: N/A

Most points in a game, Suns player: 30 (Josh Gray, 11/26/17 at FWN) Most rebounds in a game, Suns player: 9 (Eric Stuteville, 11/26/17 at FWN)

Most assists in a game, Suns player: 7 (Josh Gray, 3/15/17 at NAZ)

Mad Ants highest point total: 123 (3/15/17 at NAZ) Mad Ants lowest point total: 118 (11/26/17 at FWN)

Mad Ants largest margin of victory: 2 (118-116, 11/26/17 at FWN) Mad Ants longest winning streak: 2 games (3/15/17 through active)

Most points in a game, Mad Ants player: 37 (Walter Lemon Jr., 11/26/17 at FWN) Most rebounds in a game, Mad Ants player: 12 (Tyler Hansbrough, 3/15/17 at NAZ) Most assists in a game, Mad Ants player: 9 (Marquis Teague, 3/15/17 at NAZ)

Date	Site	Final	W/L
3/15/17	NAZ	123-122	L
11/26/17	FW/N	118-116	- 1





Grand Rapids Drive



Head Coach: Donnie Tyndall

2018-19 Record: 28-22 Playoffs: Lost in First Round 5th in Eastern Conference 1st in Central Division

2019-20 Suns/Drive 2/21/20 at Drive

Suns against Drive 2018-19: 0-1
Suns against Drive all-time: 1-1

Suns against Drive at home all-time: 1-0
Suns against Drive on road all-time: 0-1
Suns against Drive neutral all-time: 0-0

Regular Season Series History

Suns highest point total: 121 (1/14/17 at NAZ) Suns lowest point total: 101 (1/10/19 at GRD)

Suns largest margin of victory: 31 (121-90, 1/14/17 at NAZ)

Suns longest winning streak: 1 game (1/14/17)

Most points in a game, Suns player: 26 (Johnny O'Bryant, 1/14/17 at NAZ) Most rebounds in a game, Suns player: 17 (Johnny O'Bryant, 1/14/17 at NAZ) Most assists in a game, Suns player: 9 (Askia Booker, 1/14/17 at NAZ)

Drive highest point total: 107 (1/10/19 at GRD) Drive lowest point total: 90 (1/14/17 at NAZ)

Drive largest margin of victory: 6 (107-101, 1/10/19 at GRD) Drive longest winning streak: 1 game (1/10/19 -- active)

Most points in a game, Drive player: 33 (Marcus Thornton, 1/10/19 at GRD)
Most rebounds in a game, Drive player: 10 (Johnny Hamilton, 1/10/19 at GRD)
Most assists in a game, Drive player: 11 (Kenneth Smith, 1/10/19 at GRD)

Date	Site	Final	W/L
1/14/17	NAZ	121-90	W
1/10/19	GRD	107-101	- 1



Greensboro Swarm



Head Coach: Joe Wolf

2018-19 Record: 24-26

Playoffs: None

8th in Eastern Conference 3rd in Southeast Division

2019-20 Suns/Swarm 1/5/20 vs. Swarm

Suns against Swarm 2018-19: 0-1 Suns against Swarm all-time: 2-1

Suns against Swarm at home all-time: 0-1 Suns against Swarm on road all-time: 2-0

Suns against Swarm neutral all-time: 0-0

Regular Season Series History

Suns highest point total: 140 (11/30/17 at GBO) Suns lowest point total: 92 (3/15/19 at NAZ)

Suns largest margin of victory: 25 (140-115, 11/30/17 at GBO)
Suns longest winning streak: 2 games (2/14/17 through 11/30/17)
Most points in a game, Suns player: 30 (Josh Gray, 2/14/17 at GBO)

Most rebounds in a game, Suns player: 11 (Derek Cooke Jr., 2/14/17 at GBO) Most assists in a game, Suns player: 9 (Mike Young, 11/30/17 at GBO)

Swarm highest point total: 120 (2/14/17 at GBO) Swarm lowest point total: 100 (3/15/19 at NAZ)

Swarm largest margin of victory: 8 (100-92, 3/15/19 at NAZ) Swarm longest winning streak: 1 game (3/15/19 -- active)

Most points in a game, Swarm player: 38 (Cat Barber, 2/14/17 at GBO)

Most rebounds in a game, Swarm player: 14 (Chinanu Onuaku, 3/15/19 at NAZ) Most assists in a game, Swarm player: 5 (4 times, last by John Gillon, 3/15/19 at NAZ)

Date	Site	Final	W/L
2/14/17	GBO	125-120	W
11/30/17	GBO	140-115	W
3/15/19	NAZ	100-92	L





Iowa Wolves



Head Coach: Sam Newman-Beck

2018-19 Record: 20-30

Playoffs: None

11th in Western Conference

4th in Midwest Division

2019-20 Suns/Wolves 11/26/19 vs. Wolves 1/1/20 at Wolves 3/4/20 vs. Wolves

Suns against Wolves 2018-19: 2-1 Suns against Wolves all-time: 8-2

Suns against Wolves at home all-time: 4-1 Suns against Wolves on road all-time: 4-1

Suns against Wolves neutral all-time: 0-0

Regular Season Series History

Suns highest point total: 141 (11/9/17 at NAZ) Suns lowest point total: 103 (1/28/17 at IWA)

Suns largest margin of victory: 23 (131-108, 12/15/17 at IWA)
Suns longest winning streak: 6 games (3/25/17 through 12/1/18)
Most points in a game, Suns player: 36 (Askia Booker, 11/9/17 at NAZ)

Most rebounds in a game, Suns player: 13 (Derrick Jones Jr., 11/11/17 at NAZ) Most assists in a game, Suns player: 15 (De'Anthony Melton, 11/6/18 at IWA)

Wolves highest point total: 140 (11/9/17 at NAZ) Wolves lowest point total: 95 (11/6/18 at IWA)

Wolves largest margin of victory: 10 (115-105, 3/19/19 at NAZ)
Wolves longest winning streak: 1 game (twice, last 3/19/19 -- active)
Most points in a game, Wolves player: 37 (Melo Trimble, 11/9/17 at NAZ)
Most rebounds in a game, Wolves player: 16 (Amile Jefferson, 11/11/17 at NAZ)
Most assists in a game, Wolves player: 11 (Brandon Goodwin, 3/19/19 at NAZ)

Date 11/12/16 12/10/16 1/28/17	Site	Final	W/L	Date	Site	Final	W/L	Date	Site	Final	W/L
11/12/16	NAZ	121-104	W	11/9/17	NAZ	141-140	W	12/1/18	IWA	109-107	W
12/10/16	NAZ	113-107	W	11/11/17	NAZ	124-119*	W	3/19/19	NAZ	115-105	L
1/28/17	IWA	108-103	L	12/15/17	IWA	131-108	W				
3/25/17	IWA	109-96	w	11/6/18	IWA	106-95	W				





Lakeland Magic



Head Coach: Stan Heath

2018-19 Record: 32-18

Playoffs: Lost in Conference Finals

2nd in Eastern Conference 1st in Southeast Division

2019-20 Suns/Magic 11/23/19 vs. Magic

Suns against Magic 2018-19: 0-1 Suns against Magic all-time: 1-1

Suns against Magic at home all-time: 0-1 Suns against Magic on road all-time: 1-0

Suns against Magic neutral all-time: 0-0

Regular Season Series History

Suns highest point total: 128 (12/2/17 at LAK) Suns lowest point total: 99 (2/1/19 at NAZ)

Suns largest margin of victory: 23 (128-105, 12/2/17 at LAK)

Suns longest winning streak: 1 game (12/2/17)

Most points in a game, Suns player: 22 (twice, Askia Booker and Josh Gray, 12/2/17 at LAK)

Most rebounds in a game, Suns player: 12 (Anthony Bennett, 12/2/17 at LAK) Most assists in a game, Suns player: 10 (Retin Obasohan, 2/1/19 at NAZ)

Magic highest point total: 108 (2/1/19 at NAZ) Magic lowest point total: 105 (12/2/17 at LAK)

Magic largest margin of victory: 9 (108-99, 2/1/19 at NAZ) Magic longest winning streak: 1 game (2/1/19 -- active)

Most points in a game, Magic player: 28 (Troy Caupain, 12/2/17 at LAK) Most rebounds in a game, Magic player: 12 (Amile Jefferson, 2/1/19 at NAZ) Most assists in a game, Magic player: 6 (Braian Angola-Rodas, 2/1/19 at NAZ)

Date	Site	Final	W/L
12/2/17	LAK	128-105	W
2/1/19	NAZ	108-99	L





Long Island Nets



Head Coach: Shaun Fein

2018-19 Record: 34-16
Playoffs: Lost in Finals
1st in Eastern Conference
1st in Atlantic Division

2019-20 Suns/Nets No Matchups Suns against Nets 2018-19: 0-0
Suns against Nets all-time: 1-1
Suns against Nets at home all-time: 0-1

Suns against Nets on road all-time: 1-0 Suns against Nets neutral all-time: 0-0

Regular Season Series History

Suns highest point total: 119 (2/13/17 at LIN)
Suns lowest point total: 115 (11/16/17 at NAZ)

Suns largest margin of victory: 11 (119-108, 2/13/17 at LIN)

Suns longest winning streak: 1 game (2/13/17)

Most points in a game, Suns player: 27 (Shaquille Harrison, 11/16/17 at NAZ) Most rebounds in a game, Suns player: 13 (Shaquille Harrison, 2/13/17 at LIN) Most assists in a game, Suns player: 7 (Askia Booker, 11/16/17 at NAZ)

Nets highest point total: 117 (11/16/17 at NAZ) Nets lowest point total: 108 (2/13/17 at LIN)

Nets largest margin of victory: 2 (117-115, 11/16/17 at NAZ) Nets longest winning streak: 1 game (11/16/17 -- active)

Most points in a game, Nets player: 34 (Milton Doyle, 11/16/17 at NAZ) Most rebounds in a game, Nets player: 12 (Trahson Burrell, 2/13/17 at LIN) Most assists in a game, Nets player: 6 (Trahson Burrell, 2/13/17 at LIN)

Date	Site	Final	W/I
2/13/17	LIN	119-108	W
11/16/17	ΝΔ7	117-115	- 1





Maine Red Claws



Head Coach: Darren Frman

2018-19 Record: 19-31

Playoffs: None

13th in Eastern Conference

5th in Atlantic Division

2019-20 Suns/Red Claws No Matchups

Suns against Red Claws 2018-19: 1-0 Suns against Red Claws all-time: 2-1

Suns against Red Claws at home all-time: 1-0 Suns against Red Claws on road all-time: 1-1

Suns against Red Claws neutral all-time: 0-0

Regular Season Series History

Suns highest point total: 123 (2/2/18 at NAZ) Suns lowest point total: 91 (2/9/17 at MNE)

Suns largest margin of victory: 11 (123-112, 2/2/18 at NAZ) Suns longest winning streak: 2 games (2/2/18 through active) Most points in a game, Suns player: 41 (Mike Young, 2/2/18 at NAZ) Most rebounds in a game, Suns player: 17 (Elijah Millsap, 2/9/17 at MNE) Most assists in a game, Suns player: 9 (Shaquille Harrison, 2/2/18 at NAZ)

Red Claws highest point total: 112 (2/2/18 at NAZ) Red Claws lowest point total: 97 (2/9/17 at MNE)

Red Claws largest margin of victory: 6 (97-91, 2/9/17 at MNE)

Red Claws longest winning streak: 1 game (2/9/17)

Most points in a game, Red Claws player: 32 (Ryan Kelly, 2/9/17 at MNE) Most rebounds in a game, Red Claws player: 15 (Jalen Jones, 2/9/17 at MNE) Most assists in a game, Red Claws player: 9 (PJ Dozier, 1/12/19 at MNE)

Date	Site	Final	W/L
2/9/17	MNE	97-91	L
2/2/18	NAZ	123-112	W
1/12/19	MNE	106-99	W





Memphis Hustle



Head Coach: Jason March

2018-19 Record: 28-22

Playoffs: Lost in Conference Semifinals

5th in Western Conference 2nd in Midwest Division

2019-20 Suns/Hustle

12/3/19 vs. Hustle 12/5/19 vs. Hustle 3/27/20 at Hustle 3/28/20 at Hustle Suns against Hustle 2018-19: 0-3

Suns against Hustle all-time: 1-5
Suns against Hustle at home all-time: 0-3

Suns against Hustle on road all-time: 1-2 Suns against Hustle neutral all-time: 0-0

Regular Season Series History

Suns highest point total: 120 (2/21/18 at MHU) Suns lowest point total: 79 (12/16/18 at NAZ)

Suns largest margin of victory: 1 (120-119, 2/21/18 at MHU)

Suns longest winning streak: 1 game (2/21/18)

Most points in a game, Suns player: 34 (Alec Peters, 3/2/18 at NAZ) Most rebounds in a game, Suns player: 12 (Lavoy Allen, 2/21/18 at MHU) Most assists in a game, Suns player: 12 (Josh Gray, 3/2/18 at NAZ)

Hustle highest point total: 128 (3/2/18 at NAZ) Hustle lowest point total: 111 (11/27/18 at NAZ)

Hustle largest margin of victory: 40 (119-79, 12/16/18 at NAZ) Hustle longest winning streak: 4 games (3/2/18 through active)

Most points in a game, Hustle player: 36 (Brandon Goodwin, 11/27/18 at NAZ) Most rebounds in a game, Hustle player: 16 (Omari Johnson, 3/2/18 at NAZ)

Most assists in a game, Hustle player: 10 (twice, last by Marquis Teague, 3/2/18 at NAZ)

Date 12/31/17 2/21/18	Site	Final	W/L	Date	Site	Final	W/L
12/31/17	MHU	120-108	L	12/16/18	NAZ	119-79	L
2/21/18	MHU	120-119	W	2/8/19	MHU	118-89	L
3/2/18	NAZ	128-116	L				
11/27/18	NA7	111-104	- 1	l			



Oklahoma City Blue



Head Coach: Grant Gibbs

2018-19 Record: 34-16

Playoffs: Lost in Conference Semifinals

3rd in Western Conference 1st in Midwest Division

2019-20 Suns/Blue

1/11/20 at Blue 2/26/20 vs. Blue 3/14/20 vs. Blue

Suns against Blue 2018-19: 0-3

Suns against Blue all-time: 3-7

Suns against Blue at home all-time: 2-3 Suns against Blue on road all-time: 1-3

Suns against Blue neutral all-time: 0-1

Regular Season Series History

Suns highest point total: 118 (1/23/18 at NAZ)

Suns lowest point total: 87 (12/19/17 at OKL -- in Canada)

Suns largest margin of victory: 6 (twice, last 91-85, 3/5/17 at OKL)
Suns longest winning streak: 1 game (three times, last on 1/23/18)
Most points in a game, Suns player: 31 (Alec Peters, 12/22/17 at NAZ)
Most rebounds in a game, Suns player: 17 (Johnny O'Bryant, 1/10/17 at NAZ)
Most assists in a game, Suns player: 13 (Askia Booker, 12/22/17 at NAZ)

Blue highest point total: 127 (3/1/19 at NAZ) Blue lowest point total: 85 (3/5/17 at OKL)

Blue largest margin of victory: 23 (116-93, 3/3/19 at OKL)
Blue longest winning streak: 3 games (1/26/19 through active)

Most points in a game, Blue player: 28 (Dakari Johnson, 1/23/18 at NAZ)

Most rebounds in a game, Blue player: 12 (4 times, last by Richard Solomon, 3/1/19 at NAZ)

Most assists in a game, Blue player: 11 (Daniel Hamilton, 12/22/17 at NAZ)

Date	Site	Final	W/L	12/19/17 12/22/17 1/23/18 1/26/19	Site	Final	W/L	Date	Site	Final	W/L
12/23/16	NAZ	101-97	L	12/19/17	OKL	103-87	L	3/1/19	NAZ	127-113	L
1/10/17	NAZ	94-88	W	12/22/17	NAZ	120-114	L	3/3/19	OKL	116-93	L
1/18/17	Canada	103-98	L	1/23/18	NAZ	118-114	W				
3/5/17	OKL	91-85	W	1/26/19	OKL	96-88	L				





Raptors 905



Head Coach: Jama Mahlalela

2018-19 Record: 29-21

Playoffs: Lost in Conference Semifinals

4th in Eastern Conference 3rd in Atlantic Division

2019-20 Suns/905No Matchups

Suns against 905 2018-19: 0-0

Suns against 905 all-time: 0-2

Suns against 905 at home all-time: 0-2 Suns against 905 on road all-time: 0-0

Suns against 905 neutral all-time: 0-0

Regular Season Series History

Suns highest point total: 114 (3/16/18 at NAZ) Suns lowest point total: 97 (3/1/17 at NAZ) Suns largest margin of victory: N/A

Suns largest margin of victory: N/A Suns longest winning streak: N/A

Most points in a game, Suns player: 26 (Xavier Silas, 3/1/17 at NAZ)

Most rebounds in a game, Suns player: 8 (twice, Alex Davis and Derek Cooke Jr., 3/1/17 at NAZ)

Most assists in a game, Suns player: 11 (Josh Gray, 3/16/18 at NAZ)

905 highest point total: 118 (3/16/18 at NAZ) 905 lowest point total: 102 (3/1/17 at NAZ)

905 largest margin of victory: 5 (102-97, 3/1/17 at NAZ) 905 longest winning streak: 2 games (3/1/17 through active)

Most points in a game, 905 player: 26 (Lorenzo Brown, 3/16/18 at NAZ) Most rebounds in a game, 905 player: 15 (Kennedy Meeks, 3/16/18 at NAZ) Most assists in a game, 905 player: 9 (Lorenzo Brown, 3/16/18 at NAZ)

Date	Site	Final	W/L
3/1/17	NAZ	102-97	L
3/16/18	NAZ	118-114	L





Rio Grande Valley Vipers



Head Coach: Mahmoud Abdelfattah

2018-19 Record: 34-16
Playoffs: Won in Finals
1st in Western Conference
1st in Southwest Division

2019-20 Suns/Vipers 3/17/19 vs. Vipers 1/3/20 at Vipers 1/21/20 vs. Vipers 3/7/20 at Vipers

Suns against Vipers 2018-19: 1-2
Suns against Vipers all-time: 5-5
Suns against Vipers at home all-time: 4-1
Suns against Vipers on road all-time: 1-4
Suns against Vipers neutral all-time: 0-0

Regular Season Series History

Suns highest point total: 127 (twice, last on 3/16/19 at NAZ)

Suns lowest point total: 106 (2/5/19 at RGV)

Suns largest margin of victory: 9 (110-101, 12/7/16 at NAZ)

Suns longest winning streak: 2 games (twice, last 1/2/18 through 2/6/18) Most points in a game, Suns player: 34 (Alec Peters, 11/14/17 at RGV) Most rebounds in a game, Suns player: 15 (Aaron Epps, 2/12/19 at NAZ)

Most assists in a game, Suns player: 9 (twice, last by Jawun Evans, 3/16/19 at NAZ)

Vipers highest point total: 138 (3/19/17 at RGV) Vipers lowest point total: 101 (12/7/16 at NAZ)

Vipers largest margin of victory: 22 (138-116, 3/19/17 at RGV)
Vipers longest winning streak: 3 games (3/17/17 through 11/14/17)
Most points in a game, Vipers player: 34 (Michael Frazier, 2/5/19 at RGV)
Most rebounds in a game, Vipers player: 14 (Chinanu Onuaku, 3/19/17 at RGV)
Most assists in a game, Vipers player: 14 (Gary Payton II, 2/5/19 at RGV)

Date 12/7/16 12/9/16 3/17/17 3/19/17	Site	Final	W/L	Date	Site	Final	W/L	Date	Site	Final	W/L
12/7/16	NAZ	110-101	W	11/14/17	RGV	128-127	L	2/12/19	NAZ	117-112	W
12/9/16	NAZ	111-106	W	1/2/18	RGV	113-108	W	3/16/19	NAZ	129-127	L
3/17/17	RGV	124-116	L	2/6/18	NAZ	123-117	W				
3/19/17	RGV	138-116	1	2/5/19	RGV	123-106	- 1				





Salt Lake City Stars



Head Coach: Martin Schiller

2018-19 Record: 27-23 Playoffs: Lost in First Round 6th in Western Conference 2nd in Southwest Division

2019-20 Suns/Stars 12/7/19 at Stars 12/17/19 vs. Stars 1/13/20 at Stars 3/11/20 vs. Stars

Suns against Stars 2018-19: 0-3
Suns against Stars all-time: 4-6
Suns against Stars at home all-time: 1-4
Suns against Stars on road all-time: 3-2
Suns against Stars neutral all-time: 0-0

Regular Season Series History

Suns highest point total: 114 (11/18/17 at SLC) Suns lowest point total: 88 (1/22/19 at NAZ)

Suns largest margin of victory: 25 (103-78, 11/29/16 at SLC)
Suns longest winning streak: 3 games (11/18/16 through 11/29/16)
Most points in a game, Suns player: 31 (Elijah Millsap, 11/19/16 at NAZ)
Most rebounds in a game, Suns player: 15 (Alec Peters, 11/18/17 at SLC)
Most assists in a game, Suns player: 9 (Josh Gray, 11/18/17 at SLC)

Stars highest point total: 130 (1/20/18 at NAZ) Stars lowest point total: 78 (11/29/16 at SLC)

Stars largest margin of victory: 23 (115-92, 2/1/17 at NAZ)
Stars longest winning streak: 5 games (1/20/18 through active)

Most points in a game, Stars player: 30 (Naz Mitrou-Long, 11/20/18 at NAZ) Most rebounds in a game, Stars player: 16 (Joel Bolomboy, 2/1/17 at NAZ) Most assists in a game, Stars player: 10 (Isaiah Cousins, 12/13/18 at SLC)

Date 11/18/16 11/19/16 11/29/16 2/1/17	Site	Final	W/L	Date	Site	Final	W/L	Date	Site	Final	W/L
11/18/16	SLC	91-80	W	11/18/17	SLC	114-105	W	12/13/18	SLC	109-97	L
11/19/16	NAZ	101-86	W	1/20/18	NAZ	130-112	L	1/22/19	NAZ	95-88*	L
11/29/16	SLC	103-78	W	3/9/18	SLC	113-112	L				
2/1/17	NAZ	115-92	L	11/20/18	NAZ	100-89	L				





Santa Cruz Warriors



Head Coach: Kris Weems

2018-19 Record: 34-16

Playoffs: Lost in Conference Finals

2nd in Western Conference

1st in Pacific Division

2019-20 Suns/Warriors 11/21/19 at Warriors 12/15/19 vs. Warriors 3/22/20 vs. Warriors

Suns against Warriors 2018-19: 0-4
Suns against Warriors all-time: 3-9
Suns against Warriors at home all-time: 3-3
Suns against Warriors on road all-time: 0-6
Suns against Warriors neutral all-time: 0-0

Regular Season Series History

Suns highest point total: 138 (12/12/17 at NAZ) Suns lowest point total: 89 (12/16/16 at SCW)

Suns largest margin of victory: 44 (138-94, 12/12/17 at NAZ)
Suns longest winning streak: 3 games (2/4/17 through 2/3/18)

Most points in a game, Suns player: 37 (Mike Young, 3/18/18 at SCW) Most rebounds in a game, Suns player: 14 (Derek Cooke Jr., 2/4/17 at NAZ)

Most assists in a game, Suns player: 10 (twice, last by Elie Okobo, 11/13/18 at NAZ)

Warriors highest point total: 141 (2/28/18 at SCW) Warriors lowest point total: 93 (2/4/17 at NAZ)

Warriors largest margin of victory: 24 (twice, last 141-117, 2/28/18 at SCW)

Warriors longest winning streak: 6 games (2/28/18 through active)

Most points in a game, Warriors player: 40 (Jabari Brown, 3/18/18 at SCW) Most rebounds in a game, Warriors player: 19 (Chris Boucher, 2/28/18 at SCW) Most assists in a game, Warriors player: 12 (Jeremy Pargo, 3/18/18 at SCW)

Date 12/14/16 12/16/16 12/29/16 2/4/17	Site	Final	W/L	Date	Site	Final	W/L	Date	Site	Final	W/L
12/14/16	NAZ	107-93	L	12/12/17	NAZ	138-94	W	11/3/18	NAZ	118-108	L
12/16/16	SCW	113-89	L	2/3/18	NAZ	122-113	W	11/13/18	NAZ	115-112	L
12/29/16	SCW	115-108	L	2/28/18	SCW	141-117	L	11/18/18	SCW	99-92	L
2/4/17	NAZ	108-93	W	3/18/18	SCW	138-126	L	12/30/18	SCW	111-103	L





Sioux Falls Skyforce



Head Coach: Eric Glass

2018-19 Record: 24-26

Playoffs: None

8th in Western Conference

3rd in Midwest Division

2019-20 Suns/Skyforce

11/29/19 at Skyforce 11/30/19 at Skyforce

1/17/20 vs. Skyforce

1/18/20 vs. Skyforce

Suns against Skyforce 2018-19: 0-3

Suns against Skyforce all-time: 4-6

Suns against Skyforce at home all-time: 4-1 Suns against Skyforce on road all-time: 0-5

Suns against Skyforce neutral all-time: 0-0

Regular Season Series History

Suns highest point total: 141 (3/24/18 at NAZ) Suns lowest point total: 94 (12/25/16 at SXF)

Suns largest margin of victory: 11 (125-114, 3/23/18 at NAZ)
Suns longest winning streak: 2 games (3/23/18 through 3/24/18)
Most points in a game, Suns player: 37 (Xavier Silas, 3/12/17 at NAZ)

Most rebounds in a game, Suns player: 13 (3 times, last by Josh Gray, 3/23/18 at NAZ)

Most assists in a game, Suns player: 14 (Josh Gray, 12/29/17 at SXF)

Skyforce highest point total: 137 (3/24/18 at NAZ) Skyforce lowest point total: 89 (11/27/16 at NAZ)

Skyforce largest margin of victory: 21 (127-106, 11/30/18 at SXF) Skyforce longest winning streak: 3 games (11/7/18 through active)

Most points in a game, Skyforce player: 32 (twice, last by Yante Maten, 11/7/18 at SXF)

Most rebounds in a game, Skyforce player: 16 (Briante Weber, 12/25/16 at SXF) Most assists in a game, Skyforce player: 13 (Larry Drew II, 3/26/17 at SXF)

Date 11/27/16 12/25/16 3/12/17 3/26/17	Site	Final	W/L	Date	Site	Final	W/L	Date	Site	Final	W/L
11/27/16	NAZ	98-89	W	12/29/17	SXF	120-118**	L	11/30/18	SXF	127-106	L
12/25/16	SXF	96-94**	L	3/23/18	NAZ	125-114	W	1/6/19	NAZ	113-105	L
3/12/17	NAZ	127-123	W	3/24/18	NAZ	141-137*	W				
3/26/17	SXF	129-120	L	11/7/18	SXF	109-99	L				

*Overtime **Double Overtime





South Bay Lakers



Head Coach: Coby Karl

2018-19 Record: 21-29

Playoffs: None

9th in Western Conference

4th in Pacific Division

2019-20 Suns/Lakers 12/13/19 at Lakers 12/28/19 vs. Lakers 3/16/20 at Lakers Suns against Lakers 2018-19: 3-1

Suns against Lakers all-time: 5-7

Suns against Lakers at home all-time: 4-2 Suns against Lakers on road all-time: 1-5

Suns against Lakers neutral all-time: 0-0

Regular Season Series History

Suns highest point total: 144 (12/5/17 at NAZ)
Suns lowest point total: 94 (3/3/17 at NAZ)

Suns largest margin of victory: 17 (137-120, 3/11/18 at NAZ)
Suns longest winning streak: 3 games (2/20/19 through active)
Most points in a game, Suns player: 38 (Josh Gray, 3/11/18 at NAZ)
Most rebounds in a game, Suns player: 16 (Mike Young, 12/5/17 at NAZ)
Most assists in a game, Suns player: 14 (ShawnDre Jones, 3/23/19 at NAZ)

Lakers highest point total: 148 (12/5/17 at NAZ) Lakers lowest point total: 96 (3/23/19 at NAZ)

Lakers largest margin of victory: 25 (133-108, 1/31/18 at SBL) Lakers longest winning streak: 4 games (3/3/17 through 2/9/18)

Most points in a game, Lakers player: 47 (Svi Mykhailiuk, 12/29/18 at SBL)

Most rebounds in a game, Lakers player: 17 (twice, last by Travis Wear, 1/31/18 at SBL)

Most assists in a game, Lakers player: 17 (Scott Machado, 2/9/18 at SBL)

Date	Site	Final	W/L	Date	Site	Final	W/L	Date	Site	Final	W/L
11/23/16	LAD	142-135** 115-105 117-113 107-94	L	12/5/17	NAZ	148-144*	L	12/29/18	SBL	119-114	L
12/30/16	LAD	115-105	L	1/31/18	SBL	133-108	L	2/20/19	NAZ	130-126	W
2/26/17	NAZ	117-113	W	2/9/18	SBL	123-118	L	3/5/19	SBL	114-100	W
3/3/17	NAZ	107-94	L	3/11/18	NAZ	137-120	W	3/23/19	NAZ	99-96	W

*Overtime **Double Overtime





Stockton Kings



Head Coach: Ty Ellis

2018-19 Record: 30-20 Playoffs: Lost in First Round 4th in Western Conference 2nd in Pacific Division

2019-20 Suns/Kings 2/5/20 vs. Kings 3/18/20 at Kings 3/20/20 at Kings

Suns against Kings 2018-19: 1-3

Suns against Kings all-time: 4-8 Suns against Kings at home all-time: 3-3

Suns against Kings on road all-time: 1-5
Suns against Kings neutral all-time: 0-0

Regular Season Series History

Suns highest point total: 130 (12/3/16 at NAZ) Suns lowest point total: 84 (12/8/18 at NAZ)

Suns largest margin of victory: 24 (130-106, 12/3/16 at NAZ) Suns longest winning streak: 2 games (11/25/16 through 12/3/16) Most points in a game, Suns player: 38 (Elijah Millsap, 4/1/17 at STO)

Most rebounds in a game, Suns player: 11 (twice, last by Derek Cooke Jr., 11/23/18 at STO)

Most assists in a game, Suns player: 10 (Askia Booker, 1/7/17 at STO)

Kings highest point total: 142 (1/27/18 at STO) Kings lowest point total: 85 (11/25/16 at NAZ)

Kings largest margin of victory: 21 (twice, last 114-93, 11/23/18 at STO) Kings longest winning streak: 5 games (1/27/18 through 12/8/18) Most points in a game, Kings player: 33 (Pe'Shon Howard, 4/1/17 at STO) Most rebounds in a game, Kings player: 17 (Daniel Ochefu, 2/23/19 at STO) Most assists in a game, Kings player: 11 (Marcus Williams, 1/29/19 at NAZ)

Date		Final	W/L	Date	Site	Final	W/L	Date	Site	Final	W/L
11/25/16 12/3/16 1/7/17	NAZ	95-85	W	1/5/18	RNO	125-104	W	11/23/18	STO	114-93	L
12/3/16	NAZ	130-106	W	1/27/18	RNO	142-121	L	12/8/18	NAZ	90-84	L
1/7/17	RNO	91-89*	L	2/27/18	NAZ	132-125	L	1/29/19	NAZ	94-90	W
4/1/17	RNO	124-116	L	3/4/18	NAZ	122-112	L	2/23/19	STO	114-113	L

Ouartima





Texas Legends



Head Coach: George Galanopoulos

2018-19 Record: 16-34

Playoffs: None

12th in Western Conference 4th in Southwest Division

2019-20 Suns/Legends

11/13/19 vs. Legends 12/10/19 vs. Legends 1/31/20 at Legends 2/29/20 at Legends Suns against Legends 2018-19: 2-1

Suns against Legends all-time: 4-6

Suns against Legends at home all-time: 2-3 Suns against Legends on road all-time: 2-3

Suns against Legends neutral all-time: 0-0

Regular Season Series History

Suns highest point total: 137 (3/21/18 at NAZ) Suns lowest point total: 99 (12/18/16 at NAZ)

Suns largest margin of victory: 30 (135-105, 3/10/19 at NAZ)

Suns longest winning streak: 1 game (4 times, last 3/10/19 -- active) Most points in a game, Suns player: 42 (Josh Gray, 2/23/18 at TEX)

Most rebounds in a game, Suns player: 15 (Alec Peters, 12/16/17 at TEX) Most assists in a game, Suns player: 12 (Retin Obasohan, 3/10/19 at NAZ)

Legends highest point total: 139 (3/21/18 at NAZ) Legends lowest point total: 105 (3/10/19 at NAZ)

Legends largest margin of victory: 19 (126-107, 1/25/19 at TEX)

Legends longest winning streak: 2 games (twice, last 3/23/17 through 12/16/17) Most points in a game, Legends player: 35 (Pierre Jackson, 12/18/16 at NAZ) Most rebounds in a game, Legends player: 17 (Ray Spalding, 1/19/19 at NAZ) Most assists in a game, Legends player: 11 (Xavier Rathan-Mayes, 1/25/19 at TEX)

Date	Site	Final	W/L	l Date	Site	Final	W/L	Date	Site	Final	W/L
Date 12/18/16 3/7/17 3/9/17 3/23/17	NAZ	115-99	L	12/16/17	TEX	119-107	L	1/25/19	TEX	126-107	L
3/7/17	TEX	127-118	L	2/23/18	TEX	135-116	W	3/10/19	NAZ	135-105	W
3/9/17	TEX	120-118*	W	3/21/18	NAZ	139-137	L				
3/23/17	NAZ	107-101	L	1/19/19	NAZ	117-116	W				





Westchester Knicks



Head Coach: Derrick Alston

2018-19 Record: 29-21

Playoffs: Lost in Conference Semifinals

3rd in Eastern Conference 2nd in Atlantic Division

2019-20 Suns/Knicks No Matchups

Suns against Knicks 2018-19: 0-0

Suns against Knicks all-time: 0-2

Suns against Knicks at home all-time: 0-1 Suns against Knicks on road all-time: 0-1

Suns against Knicks neutral all-time: 0-0

Regular Season Series History

Suns highest point total: 103 (twice, last 12/10/17 at NAZ) Suns lowest point total: 103 (twice, last 12/10/17 at NAZ)

Suns largest margin of victory: N/A Suns longest winning streak: N/A

Most points in a game, Suns player: 20 (twice, Xavier Silas and Mike Young, 12/10/17 at NAZ)

Most rebounds in a game, Suns player: 12 (Mike Young, 12/10/17 at NAZ) Most assists in a game, Suns player: 10 (Askia Booker, 2/11/17 at WES)

Knicks highest point total: 123 (12/10/17 at NAZ) Knicks lowest point total: 114 (2/11/17 at WES)

Knicks largest margin of victory: 20 (123-103, 12/10/17 at NAZ)
Knicks longest winning streak: 2 games (2/11/17 through active)
Most points in a game, Knicks player: 30 (Trey Burke, 12/10/17 at NAZ)
Most rebounds in a game, Knicks player: 10 (Isaiah Hicks, 12/10/17 at NAZ)
Most assists in a game, Knicks player: 9 (Xavier Rathan-Mayes, 12/10/17 at NAZ)

Date	Site	Final	W/L
2/11/17	WES	114-103	L
12/10/17	ΝΔ7	123-103	- 1





Windy City Bulls



Head Coach: Damian Cotter

2018-19 Record: 27-23 Playoffs: Lost in First Round 6th in Eastern Conference 2nd in Central Division

2019-20 Suns/Bulls 1/22/20 at Bulls

Suns against Bulls 2018-19: 0-1
Suns against Bulls all-time: 0-0
Suns against Bulls at home all-time: 1-0
Suns against Bulls on road all-time: 0-0
Suns against Bulls neutral all-time: 0-1

Regular Season Series History

Suns highest point total: 103 (2/22/17 at NAZ)

Suns lowest point total: 87 (12/19/18 at WCB -- in Vegas)
Suns largest margin of victory: 11 (103-92, 2/22/17 at NAZ)

Suns longest winning streak: 1 game (2/22/17)

Most points in a game, Suns player: 26 (Elijah Millsap, 2/22/17 at NAZ)

Most rebounds in a game, Suns player: 15 (Aaron Epps, 12/19/18 at WCB -- in Vegas)

Most assists in a game, Suns player: 6 (Askia Booker, 2/22/17 at NAZ)

Bulls highest point total: 99 (12/19/18 at WCB -- in Vegas)

Bulls lowest point total: 92 (2/22/17 at NAZ)

Bulls largest margin of victory: 12 (99-87, 12/19/18 at WCB -- in Vegas)

Bulls longest winning streak: 1 game (12/19/18 -- active)

Most points in a game, Bulls player: 22 (Jarell Eddie, 2/22/17 at NAZ)

Most rebounds in a game, Bulls player: 13 (Alfonzo McKinnie, 2/22/17 at NAZ)

Most assists in a game, Bulls player: 12 (Walter Lemon Jr., 12/19/18 at WCB -- in Vegas)

Date	Site	Final	W/L
2/22/17	NAZ	103-92	W
12/19/18	Vegas	99-87	L





Wisconsin Herd



Head Coach: Chase Buford

2018-19 Record: 12-38

Playoffs: None

14th in Eastern Conference

5th in Central Division

2019-20 Suns/Herd No Matchups

Suns against Herd 2018-19: 0-1 Suns against Herd all-time: 0-1

Suns against Herd at home all-time: 0-0
Suns against Herd on road all-time: 0-1
Suns against Herd neutral all-time: 0-0

Regular Season Series History

Suns highest point total: 103 (1/9/19 at WIS) Suns lowest point total: 103 (1/9/19 at WIS)

Suns largest margin of victory: N/A Suns longest winning streak: N/A

Most points in a game, Suns player: 24 (Hollis Thompson, 1/9/19 at WIS) Most rebounds in a game, Suns player: 9 (Aaron Epps, 1/9/19 at WIS)

Most assists in a game, Suns player: 7 (twice, Jawun Evans and Retin Obasohan, 1/9/19 at WIS)

Herd highest point total: 106 (1/9/19 at WIS) Herd lowest point total: 106 (1/9/19 at WIS)

Herd largest margin of victory: 3 (106-103, 1/9/19 at WIS) Herd longest winning streak: 1 game (1/9/19 -- active)

Most points in a game, Herd player: 21 (twice, Shevon Thompson and Travis Trice II, 1/9/19 at WIS)

Most rebounds in a game, Herd player: 16 (Michael Qualls, 1/9/19 at WIS) Most assists in a game, Herd player: 5 (Jaylen Morris, 1/9/19 at WIS)

 Date
 Site
 Final
 W/L

 1/9/19
 WIS
 106-103
 L







SIIIS

SUIS

BUILT BY

BASKETBALL