

SAN ANTONIO



MEDIA GUIDE

# SAN ANTONIO



# COMMISSIONER JERRY B. KURZ

Jerry B. Kurz returns for his 27th season of Arena Football and fourth season as the AFL's Commissioner. Out-tenured only by the creator of Arena Football, Jim Foster, Kurz has dedicated his life to furthering the sport with a strong business ethic and core values meant to bring the highest quality product to the ever-growing fan base of Arena Football

fans

In his time as the president of the af2, the League saw extensive growth in small-to-midsized markets, building an extremely dedicated fan base across the country. That foundation helped to fuel the return of the Arena Football League in 2010 after a year on hiatus due to financial instability. Kurz and a group of enthusiastic investors arranged the acquisition of the AFL's assets in bankruptcy court in late 2009 and revived the League in early 2010, fulfilling the promise that Arena Football would be played in 2010.

Kurz has also served as the AFL's Vice President of International Development, where he was in charge of the League's international exposure. During his tenure, he was responsible for administering the H3 Visa program, allowing international players to play for AFL teams stateside. He also arranged and executed all internationally played games for the Arena Football League.

Arena Football isn't Kurz's only claim to fame. He is also a founding member of Gridiron Enterprises, Inc., a sports consulting firm based out of Chicago. Gridiron Enterprises, consisting of Kurz, Foster and attorney William Niro, is the original founder of the AFL. Kurz has been a player, coach, general manager and owner during his lifelong involvement with the game of football. He is also a member of four football Halls of Fame, including membership in the first class of the Arena Football Hall of Fame as well as membership in the arenafootball2 Hall of Fame.

Kurz attended the University of Oklahoma as an undergraduate and later earned his Juris Doctor Degree at Northern Illinois. Kurz is a licensed attorney in Illinois and operated a law firm with his wife, Kathryn Hall, for 20 years. Jerry and his wife, Kathryn, have one son named Matthew, who currently serves as the Director of Player Personnel for the AFL.

### **FANS' BILL OF RIGHTS**

In furtherance of our Mission Statement, we, the players, coaches, officials, staff and owners of the AFL are thankful to the Fans that we serve, appreciate their support and dedicate ourselves collectively to protecting their rights as the greatest sports and entertainment Fans in the world.

We believe that every Fan is entitled to a wholesome environment for guests and family members, free of violence, profane gestures and language or rude and invasive behavior that could in any way interfere with a first-class entertainment experience.

We believe that every Fan demands that we maintain absolute respect for the game of Arena Football and maintain the integrity of the finest of fair competition at all times.

We believe that every Fan deserves our very best effort on a consistent basis, on every play on the field, every action in the stands, every call to our office, and every involvement in our community.

We believe that every Fan is entitled to a total entertainment experience at an affordable cost for all members of the family from the time they arrive at the arena to the time they depart.

We believe that every Fan should receive the very best in competitive football, entertainment, merchandise, food and beverage for their purchasing power.

We believe that every Fan is entitled to interact with and have access to players and coaches for autographs and conversation in recognition of their support at every game.

We believe that Fans are entitled to fast, accurate, and complete information about our players, coaches, league, games, and performance.

We believe that Fans expect the Arena Football League to be comprised of gentlemen and ladies who are examples and role models for youth, free of physical violence, drugs, alcohol, and gambling abuse.

We believe that Fans expect us to honor our country and to be involved in our communities to make contributions for a better, safer, and more positive place to live.

We believe that Fans should know that we are committed to serve and not to be served, to give and not to just take, and to inspire and encourage people to higher levels of personal and professional achievement, growth, maturity, and respect for each other.

### **MISSION STATEMENT**

"To serve our community with pride and passion as a quality example of individual and team excellence on the field, in the office, at the arena and within the community by consistently exceeding our customers' expectations by demonstrating the highest character, appreciation and respect for our game, customers, teammates and partners as a cost-effective and visionary organization providing a total entertainment experience."



#### **AFL 2013 WEEK-BY-WEEK SCHEDULE**

All times Eastern. All games subject to change.

#### Week '

#### Saturday, March 23, 2013

Utah Blaze @ Pittsburgh Power, 6:00 pm Jacksonville Sharks @ Tampa Bay Storm, 7:30 pm Iowa Barnstormers @ Chicago Rush, 8:00 pm Philadelphia Soul @ Arizona Rattlers, 8:00 pm San Jose SaberCats @ San Antonio Talons, 8:30 pm

#### Sunday, March 24, 2013

Spokane Shock @ Cleveland Gladiators, 1:00 pm Orlando Predators @ New Orleans VooDoo, 4:00 pm

#### Week 2

#### Friday, March 29, 2013

Jacksonville Sharks @ Pittsburgh Power, 7:00 pm Arizona Rattlers @ Utah Blaze, 9:30 pm Orlando Predators @ San Jose SaberCats, 10:30 pm

#### Saturday, March 30, 2013

lowa Barnstormers @ New Orleans VooDoo, 7:00 pm Cleveland Gladiators @ Tampa Bay Storm, 7:30 pm

#### Sunday, March 31, 2013

Spokane Shock @ Chicago Rush, 4:00 pm

#### Week 3

#### Friday, April 5, 2013

Spokane Shock @ Iowa Barnstormers, 8:05 pm Chicago Rush @ San Antonio Talons, 8:30 pm

#### Saturday, April 6, 2013

Jacksonville Sharks @ Cleveland Gladiators, 7:00 pm Philadelphia Soul @ Orlando Predators, 7:30 pm San Jose SaberCats @ Arizona Rattlers, 8:30 pm Tampa Bay Storm @ Utah Blaze, 10:00 pm

#### Week 4

#### Friday, April 12, 2013

New Orleans VooDoo @ Jacksonville Sharks, 8:00 pm San Antonio Talons @ Tampa Bay Storm, 8:00 pm Arizona Rattlers @ Spokane Shock, 10:00 pm

#### Saturday, April 13, 2013

Philadelphia Soul @ Iowa Barnstormers, 7:00 pm

#### Sunday, April 14, 2013

Pittsburgh Power @ Chicago Rush, 4:00 pm

#### Week 5

#### Friday, April 19, 2013

Tampa Bay Storm @ Orlando Predators, 7:30 pm lowa Barnstormers @ Jacksonville Sharks, 8:00 pm Pittsburgh Power @ New Orleans VooDoo, 8:30 pm Spokane Shock @ San Jose SaberCats, 10:30 pm

#### Saturday, April 20, 2013

Cleveland Gladiators @ Philadelphia Soul, 7:05 pm San Antonio Talons @ Arizona Rattlers, 9:00 pm Chicago Rush @ Utah Blaze, 10:00 pm

#### Week 6

### Friday, April 26, 2013

Chicago Rush @ Iowa Barnstormers, 8:05 pm

#### Saturday, April 27, 2013

Utah Blaze @ Cleveland Gladiators, 7:00 pm Jacksonville Sharks @ Philadelphia Soul, 7:05 pm San Jose SaberCats @ New Orleans VooDoo, 8:00 pm Tampa Bay Storm @ Spokane Shock, 10:00 pm

#### Sunday, April 28, 2013

San Antonio Talons @ Pittsburgh Power, 2:00 pm Orlando Predators @ Arizona Rattlers. 6:00 pm

#### Week 7

#### Friday, May 3, 2013

Iowa Barnstormers @ San Antonio Talons, 8:30 pm

#### Saturday, May 4, 2013

Arizona Rattlers @ Jacksonville Sharks, 7:00 pm Orlando Predators @ Pittsburgh Power, 7:00 pm New Orleans VooDoo @ Tampa Bay Storm, 7:30 pm Philadelphia Soul @ Chicago Rush, 9:00 pm Spokane Shock @ Utah Blaze, 9:00 pm Cleveland Gladiators @ San Jose SaberCats, 10:30 pm

#### Week 8

#### Saturday, May 11, 2013

Chicago Rush @ Cleveland Gladiators, 7:00 pm
Pittsburgh Power @ Philadelphia Soul, 7:05 pm
New Orleans VooDoo @ Iowa Barnstormers, 8:05 pm
Utah Blaze @ Arizona Rattlers, 9:00 pm
Jacksonville Sharks @ San Antonio Talons, 9:30 pm
Orlando Predators @ Spokane Shock, 10:00 pm
Tampa Bay Storm @ San Jose SaberCats, 10:30 pm

#### Week 9

#### Friday, May 17, 2013

New Orleans VooDoo @ Spokane Shock, 10:00 pm

#### Saturday, May 18, 2013

San Antonio Talons @ Cleveland Gladiators, 7:00 pm San Jose SaberCats @ Jacksonville Sharks, 7:00 pm Tampa Bay Storm @ Pittsburgh Power, 7:00 pm Orlando Predators @ Philadelphia Soul, 7:00 pm Iowa Barnstormers @ Utah Blaze, 9:00 pm

### Sunday, May 19, 2013

Arizona Rattlers @ Chicago Rush, 4:00 pm

#### Week 10

### Friday, May 24, 2013

Spokane Shock @ San Antonio Talons, 8:30 pm

#### Saturday, May 25, 2013

Cleveland Gladiators @ Pittsburgh Power, 7:00 pm Jacksonville Sharks @ Orlando Predators, 7:30 pm Philadelphia Soul @ Tampa Bay Storm, 7:30 pm Iowa Barnstormers @ Arizona Rattlers, 9:00 pm Chicago Rush @ New Orleans VooDoo, 9:00 pm Utah Blaze @ San Jose SaberCats, 10:30 pm

#### Week 11

### Saturday, June 1, 2013

Pittsburgh Power @ Jacksonville Sharks, 7:00 pm Arizona Rattlers @ Philadelphia Soul, 7:05 pm Chicago Rush @ Orlando Predators, 7:30 pm Cleveland Gladiators @ New Orleans VooDoo, 8:00 pm Tampa Bay Storm @ Iowa Barnstormers, 8:05 pm San Jose SaberCats @ Spokane Shock, 10:00 pm

#### Monday, June 3, 2013

Utah Blaze @ San Antonio Talons, 8:30 pm

#### Week 12

### Friday, June 7, 2013

lowa Barnstormers @ Cleveland Gladiators, 7:30 pm Utah Blaze @ Chicago Rush, 8:30 pm

#### Saturday, June 8, 2013

New Orleans VooDoo @ Philadelphia Soul, 7:05 pm Orlando Predators @ Tampa Bay Storm, 7:30 pm Arizona Rattlers @ San Antonio Talons, 8:30 pm Jacksonville Sharks @ Spokane Shock, 10:00 pm Pittsburgh Power @ San Jose SaberCats, 10:30 pm

#### Week 13

#### Friday, June 14, 2013

San Antonio Talons @ Chicago Rush, 8:30 pm

#### Saturday, June 15, 2013

Philadelphia Soul @ Pittsburgh Power, 7:00 pm Cleveland Gladiators @ Orlando Predators, 7:30 pm Tampa Bay Storm @ New Orleans VooDoo, 8:00 pm San Jose SaberCats @ Iowa Barnstormers, 8:05 pm Spokane Shock @ Arizona Rattlers, 9:00 pm Jacksonville Sharks @ Utah Blaze, 9:00 pm

#### Week 14

#### Friday, June 21, 2013

Utah Blaze @ Spokane Shock, 10:00 pm

#### Saturday, June 22, 2013

Cleveland Gladiators @ Jacksonville Sharks, 7:00 pm lowa Barnstormers @ Philadelphia Soul, 7:05 pm Pittsburgh Power @ Orlando Predators, 7:30 pm Chicago Rush @ Tampa Bay Storm, 7:30 pm San Antonio Talons @ New Orleans VooDoo, 8:00 pm Arizona Rattlers @ San Jose SaberCats, 10:30 pm

#### Week 15

#### Saturday, June 29, 2013

Philadelphia Soul @ Cleveland Gladiators, 7:00 pm New Orleans VooDoo @ Pittsburgh Power, 7:00 pm Orlando Predators @ Jacksonville Sharks, 7:00 pm San Antonio Talons @ Iowa Barnstormers, 8:05 pm San Jose SaberCats @ Utah Blaze, 9:00 pm

#### Week 16

### Saturday, July 6, 2013

Pittsburgh Power @ Cleveland Gladiators, 7:00 pm Chicago Rush @ Philadelphia Soul, 7:05 pm Spokane Shock @ Tampa Bay Storm\_, 7:30 pm Arizona Rattlers @ Orlando Predators, 7:30 pm New Orleans VooDoo @ Utah Blaze, 9:00 pm San Antonio Talons @ San Jose SaberCats, 10:30 pm

#### Week 17

#### Friday, July 12, 2013

Utah Blaze @ Philadelphia Soul, 7:35 pm

#### Saturday, July 13, 2013

Spokane Shock @ Jacksonville Sharks, 7:00 pm San Jose SaberCats @ Pittsburgh Power, 7:00 pm Iowa Barnstormers @ Orlando Predators, 7:30 pm Cleveland Gladiators @ Chicago Rush, 8:00 pm Tampa Bay Storm @ San Antonio Talons, 8:30 pm New Orleans VooDoo @ Arizona Rattlers, 9:00 pm

### Week 18

### Friday, July 19, 2013

San Antonio Talons @ Spokane Shock, 10:00 pm

#### Saturday, July 20, 2013

Orlando Predators @ Cleveland Gladiators, 7:00 pm Pittsburgh Power @ Tampa Bay Storm, 7:30 pm Jacksonville Sharks @ New Orleans VooDoo, 8:00 pm Utah Blaze @ Iowa Barnstormers, 8:05 pm Chicago Rush @ Arizona Rattlers, 9:00 pm Philadelphia Soul @ San Jose SaberCats, 10:30 pm

#### Week 19

#### Friday, July 26, 2013

Pittsburgh Power @ Spokane Shock, 10:00 pm

#### Saturday, July 27, 2013

Tampa Bay Storm @ Jacksonville Sharks, 7:00 pm New Orleans VooDoo @ Orlando Predators, 7:30 pm San Jose SaberCats @ Chicago Rush, 8:00 pm Arizona Rattlers @ Iowa Barnstormers, 8:05 pm



Philadelphia Soul @ San Antonio Talons, 9:00 pm Cleveland Gladiators @ Utah Blaze, 9:00 pm



# CBS Sports Network NET10 Wireless Arena Football Saturday 2013 Broadcast Schedule

WEEK	DATE	VISITING TEAM	HOME TEAM
1	March 23	Philadelphia	Arizona
2	March 30	lowa	New Orleans
3	April 6	San Jose	Arizona
4	April 13	Philadelphia	lowa
5	April 20	Chicago	Utah
6	April 27	Tampa Bay	Spokane
7	May 4	Philadelphia	Chicago
8	May 11	Jacksonville	San Antonio
9	May 18	Orlando	Philadelphia
10	May 25	Chicago	New Orleans
11	June 1	San Jose	Spokane
12	June 8	Orlando	Tampa Bay
13	June 15	Jacksonville	Utah
14	June 22	Arizona	San Jose
15	June 29	Orlando	Jacksonville
16	July 6	Arizona	Orlando
17	July 13	San Jose	Pittsburgh
18	July 20	Orlando	Cleveland
19	July 27	Philadelphia	San Antonio

<sup>\*</sup>Schedule subject to change

### PLAYOFFS ON CBS SPORTS NETWORK

First Round August 2-3

\_\_\_\_\_ at \_\_\_\_\_

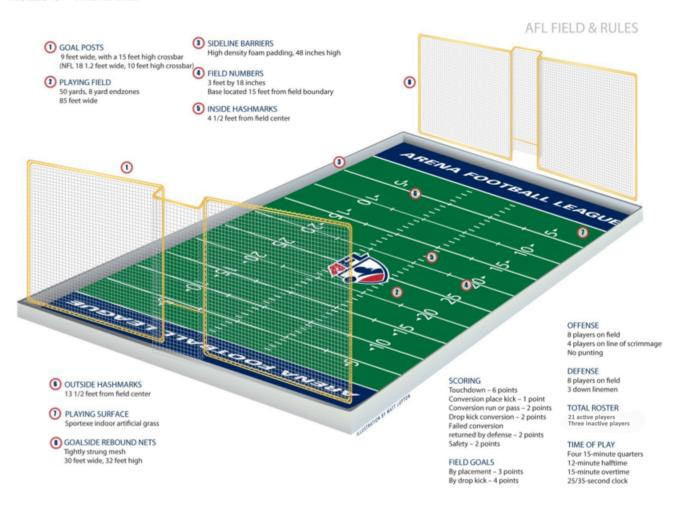
Conference Championship Round
August 9-10
\_\_\_\_ at \_\_\_\_

ArenaBowl XXVI on CBS August 17

\_\_ VS. \_\_\_\_



#### **RULES OF THE GAME**



#### FIELD

- An indoor padded surface 85 feet wide and 50 yards long with eight-yard end zones.
- Goal posts are nine (9) feet wide with a crossbar height of 15 feet (NFL goal posts are 18-1/2 feet wide with the crossbar at 10 feet).
- The goal-side rebound nets are 30 feet wide by 32 feet high. The bottoms of the nets are eight (8) feet above the ground.
- Sideline barriers are 48 inches high and made of high-density foam rubber.

#### **EQUIPMENT**

 The official football is the same size and weight as the National Football League ball. Each ball is manufactured by Spalding, a division of Russell Corporation.

### PLAYERS AND FORMATIONS

- Eight players on the field; 21-man active roster; three-man inactive roster.
- Players may play both offense and defense.
- Substitution: Coaches are permitted to substitute players at will.
- Four (4) offensive players must line up on the line of scrimmage.
- Three (3) defensive players must be down linemen (in a three- or four-point stance). One linebacker may blitz on either side of the center. Alignment is two-or-more yards off the line of scrimmage. No stunting or twisting.
- Offensive motion: One receiver may go in forward motion before the snap.

#### **TIMING**

- Four [4] 15-minute quarters with a 15-minute halftime.
- The clock stops for out-of-bounds plays or incomplete passes only in the last minute of each half and when the referee deems it necessary for penalties, injuries or timeouts.
- Each team is allowed three (3) timeouts per half.

5

#### 2013 Media Guide



#### MOVEMENT OF THE BALL AND SCORING

- Four [4] downs are allowed to advance the ball ten [10] yards for a first down, or to score.
- Six (6) points for a touchdown.
- One (1) point for a conversion by place kick after a touchdown, two (2) points for a conversion by drop kick and two (2) points for a successful run or pass after a touchdown.
- Three (3) points for a field goal by placement or four (4) points for a field goal by drop kick.
- Two (2) points for a safety.

#### KICKING

- Kickoffs are from the goal line. Kickers may use a one-inch tee.
- Punting is illegal. On fourth down, a team may go for a first down, touchdown or field goal.
- The receiving team may field any kickoff or missed field goal that rebounds off the net.
- Any untouched kickoff, which is out of bounds, will be placed at the 20-yard line or the place where it went out-of-bounds, whichever is more advantageous to the receiving team.

#### **PASSING**

• Receivers must have one foot inbounds for a catch. A forward pass that rebounds off the rebound net or sideline barrier is a live ball and is in play until it touches the playing surface.

#### **OVERTIME RULES**

- Overtime periods are 15 minutes for both the regular season and the playoffs.
- Each team gets one (1) possession to score. If, after each team has had one possession, one team is ahead, that team wins. If the teams are tied after each has had a possession, the next team to score wins.

#### **GLOSSARY OF TERMS**

BALL IN THE STANDS - When a ball is thrown or bounces into the seats surrounding the playing field, the "lucky" fan that catches the ball keeps it.

**DROP KICK** – A drop-kicked FG is worth 4 points. A drop-kicked extra point is worth 2 points. Spokane Shock kicker Taylor Rowan was the last man to connect on a two-point dropkick [7/22/2011 vs. Jacksonville].

IRONMAN - Signifies participants playing both offense and defense.

FANS - More than 26 million fans have experienced an AFL game in the League's 24-year history. Last year, in 2011, the AFL drew 1,338,544 fans in the regular season.

"MAC" AND "JACK" LINEBACKERS - "Mac" may rush the QB straight on without stunting, twisting or drop-back coverage. "Jack" must stay within an imaginary box behind the line of scrimmage. Either LB may cover the fullback or tight end.

OFFENSIVE MOTION - Unlike stadium-played football, one offensive back may go into forward motion prior to the snap of the ball.

**OVERTIME** – Arena Football has a unique overtime rule: If a contest is tied after regulation, teams will play a 15-minute overtime. Each team will have one opportunity to score. If, after each team has had one chance to score, the game is tied, the first team to score is crowned the winner.

**REBOUND NETS** – Goal-side rebound nets extend outward from each upright. The nets are 30-feet wide, 32-feet high and extend to 40 feet above the playing surface. The bottom bars of the frames are positioned eight [8] feet above the surface. The "scoring area" is nine-feet wide and 15-feet high. Nets are stretched taut so that a missed kick attempt will rebound off the net and back into the field of play. Once the ball caroms off the net, it's live.

**SIDELINE BARRIERS** – Similar to the sideboards that surround a hockey rink, the sideline barrier encircles the playing surface. The barrier is made of a high-density foam pad, measuring four [4] inches thick.

**STUNTING OR TWISTING** - When a defensive lineman is rushing the passer, there's no "stunting" or "twisting." In other words, linemen are required to power past offensive linemen.

**TIGHT END** – One offensive lineman must declare himself a tight end prior to the snap by simply raising his arm and "declaring" himself a tight end. The Mac (rush-eligible) linebacker must line-up on the opposite side of the center from the tight end.

TWO-WAY PLAYERS - One of the most "throwback" features of the Arena Football League is the fact that the game features eight-on-eight football, where at times, some players will play both offense and defense.



#### MISCELLANEOUS INFORMATION

#### **ROSTER LIMITS**

From the first day the League allows the signing of free-agent players until the first league-sanctioned cut-down date, teams are prohibited from having more than 35 players on their roster. Players listed on the active list or free-agent signees are considered eligible to be counted for the 35-man roster.

Teams will be required to reduce their active lists to 28 players by 5 p.m. CST 14 days before the first regular season game and to 24 players by 5 p.m. CST seven days before the first regular season game.

Each team may maintain a maximum 20-player roster and 4-player practice squad during the season. In a documented emergency, a team may add an emergency kicker to their roster, no later than one hour before kickoff.

#### **TRADES**

The trading period began on November 5, 2012 and will end at 5 p.m. CST on Monday, June 10, 2013. Upon reporting to his new team, each traded player must pass the physical given by his new team. Failure to pass the physical and/or failure to report will nullify the trade.

#### RESERVE LISTS

The reserve list of each team consists of the following categories; retired, refused to report, inactive reserve, injured reserve, suspended, other league exempt and physically unable to perform.

#### **INJURED RESERVE**

A player who is placed on injured reserve list must remain on injured reserve for a minimum of four weeks. Training camp weeks will not count against that total. Teams activating players from their injured reserve list must do so no less than 24 hours prior to that team's game.

#### **KEY 2013 CALENDAR DATES**

Players may report for physicals only
1 <sup>st</sup> day of camp. No pads.
1 <sup>±</sup> day of full pad practice
28-man rosters due at 5 p.m. CT
Training camp end (24-man roster due at 5 p.m. CT)
Regular Season begins
Trade deadline
Future considerations must be completed
End of season reassignment begins
Regular season ends
PLAYOFFS - First Round
PLAYOFFS - Conference Championships
ArenaBowl XXVI

#### PLAYOFF QUALIFICATION, SELECTION OF TEAMS

Eight teams qualify for the playoffs, four from each conference– American and National. The four qualifying teams in each conference consist of the two division champions and two Wildcards, determined by best overall record. Seeding in each conference is based on overall record, with the top two seeds in each conference reserved for the division champions, regardless of record. In the **First Round, August 2-3**, the first two seeds in each conference are the two division winners. The next two teams are seeded by next best two overall records. Teams ranked 1 and 2 earn home playoff games with 1 hosting 4 and 2 hosting 3. In the **Conference Championship Round, August 9-10** the winner of the 1-4 game plays the winner of the 2-3 game. The home team is decided by the team with the higher seed. The winners of the Second Round will face off in **ArenaBowl XXVI on August 17th**.

#### **Tiebreaking Procedures**

If, at the end of the regular season, two or more clubs are tied with identical won-lost percentages, the following steps will be taken to determine

#### **Division Champions**

If two teams are tied for Division Champions...

- 1. Record in head-to-head games
- 2. Record within the Division
- 3. Record against common opponents
- 4. Point differential in head-to-head games
- 5. Point differential in games against common opponents
- 6. Coin toss

#### Wildcard

If two teams are tied for the Wildcard...

- 1. Record in head-to-head games
- 2. Record within the Conference
- 3. Record against common opponents
- 4. Point differential in head-to-head games
- 5. Point differential in games against common opponents
- 6. Coin toss



#### ARENA FOOTBALL LEAGUE OFFICIALS

#### **COORDINATOR OF OFFICIALS**

Carl T. Paganelli

#### **ASSISTANT SUPERVISORS OF OFFICIALS**

David Chesney Buddy Ward

#### **2013 AFL OFFICIALS**

Mike Aaronian Mark Bailey Grantis Bell Mark Bennett Reginald Berry Marc Bovas **Chad Bowers** Scott Brown **Brad Brunet** Neil Brunner Scott Campbell Tony Cannella Jeff Carr James Cole Robert Colosimo Jim Corpora Steve Coullias David Cutaia **RG** Detillier Matt Dornan John Drayton Thomas Eaton Paul Engelberts Jason Fagon Ed Feaster Glen Fucik Al Granado Craig Griffith Shawn Hochuli Jeff Johnson Riley Johnson Jake Kemp

Ken Leffle John Love Tom McCabe Tim McGowan Tony Meyer Harold Mitchell Judson Mitchell Kevin Mitchell Mike Moore Michael Packard Joe Pester Scott Petersen Rick Podraza Ken Ray Clay Reynard Matt Richards Mearl Robinson **Brad Rogers** Kelly Saalfeld Gerald Savoie Larry Smith Reggie Smith Chris Snead Roger Stewart Terri Valenti Lo Van Pham Scott Vaughn Wade Wagner Andy Warner Homer Williams Thomas Work

Matt Kukar



#### **AFL MEDIA CONTACTS**

#### **AFL COMMUNICATIONS**

640 North LaSalle Street, Suite 557 TEL: (312) 465-2200 – FAX: (312) 496-3055 www.arenafootball.com

Anthony Herron – V.P. of Broadcast, Communications & Branding: [312] 465-2212; aherron@arenafootball.com
BJ Pickard – Director of Communications: [312] 465-2204; bjpickard@arenafootball.com
Mallory Treleaven – Manager of Team and Media Services: [312] 465-2206; mtreleaven@arenafootball.com

#### **AFL TEAM PR CONTACTS**

#### **ARIZONA RATTLERS**

Nykki Schele (360) 704-6418 nschele@azrattlers.com

#### **CHICAGO RUSH**

Mike McLaughlin (855) 787-4946 mmclaughlin@arenarush.com

#### **CLEVELAND GLADIATORS**

Sarah Jamieson (216) 420-2672 sjamieson@clevelandgladiators.com

#### **IOWA BARNSTORMERS**

Greg Boyd (515) 633-2255 gboyd@theiowabarnstormers.com

#### **JACKSONVILLE SHARKS**

Zander Kean (904) 900-2060 zander@jaxsharks.com

#### **NEW ORLEANS VOODOO**

Hayley Asaro (504) 875-3900 hayley@aflvoodoo.com

#### **ORLANDO PREDATORS**

Johanna Kimberley (407) 648-4444 jkimberley@orlandopredators.com

#### PHILADELPHIA SOUL

Tom Goodhines (215) 253-4900 x144 tgoodhines@philadelphiasoul.com

#### PITTSBURGH POWER

Rob Goodman (412) 697-7846 x210 rgoodman@pittsburghpowerfootball.com

#### **SAN ANTONIO TALONS**

Tacee Walters
[210] 693-0154
twalters@sanantoniotalons.com

#### **SAN JOSE SABERCATS**

Jordan Stepp (408) 673-3400 x31206 j.stepp@thesanjosesabercats.com

#### **SPOKANE SHOCK**

Ryan Eucker (509) 242-7462 reucker@spokaneshock.com

#### **TAMPA BAY STORM**

Jim Robinson (813) 276-7300 jim@tampabaystorm.com

#### **UTAH BLAZE**

Mike Dijulio (425) 894-8625 miked@utblaze.com



# Arena Football League 2012 Standings

American Conference - East Division													
	OV	ERAL	.L		POINTS		D	IVISIC	N				
Team	W	L	Т	FOR	OPP	PCT	W	L	T	PCT	HOME	AWAY	STREAK
Philadelphia Soul- X,Y,X	15	3	0	1228	919	0.833	4	2	0	0.667	7 - 2	8 - 1	Won 8
Cleveland Gladiators	8	10	0	879	873	0.444	4	2	0	0.667	5 - 4	3 - 6	Won 1
Milwaukee Mustangs	5	13	0	921	1012	0.278	3	3	0	0.5	2 - 6	3 – 7	Lost 5
Pittsburgh Power	5	13	0	824	963	0.278	1	5	0	0.167	1 - 8	4 - 5	Lost 1

American Conference -	Sout	th Di	visi	on									
	OV	ERAL	L		POINTS		D	IVISIC	N				
Team	W	L	Т	FOR	OPP	PCT	W	L	T	PCT	HOME	AWAY	STREAK
Jacksonville Sharks- X,Y	10	8	0	930	884	0.556	4	4	0	0.5	6 - 4	4 - 4	Won 3
Georgia Force- x	9	9	0	812	923	0.5	5	3	0	0.625	5 - 4	4 - 5	Won 1
New Orleans VooDoo- X	8	10	0	979	995	0.444	5	3	0	0.625	4 - 5	4 - 5	Lost 3
Tampa Bay Storm	8	10	0	1021	1108	0.444	4	4	0	0.5	7 - 2	1 – 8	Lost 1
Orlando Predators	4	14	0	721	863	0.222	2	6	0	0.25	4 - 5	0 - 9	Won 1

National Conference - Central Division													
	OV	ERAL	L		POINTS		DI	IVISIC	N				
Team	W	L	Т	FOR	OPP	PCT	W	L	T	PCT	HOME	AWAY	STREAK
San Antonio Talons- X,Y,Z	14	4	0	1042	949	0.778	5	1	0	0.833	8 - 1	6 - 3	Lost 1
Chicago Rush	10	8	0	1047	1044	0.556	4	2	0	0.667	7 - 2	3 - 6	Lost 1
Iowa Barnstormers	7	11	0	948	1032	0.389	3	3	0	0.5	4 - 5	3 - 6	Won 1
Kansas City Command	3	15	0	705	938	0.167	0	6	0	0	2 - 7	1 – 8	Lost 5

National Conference - West Division													
	OV	'ERAL	L		POINTS		D	IVISIC	N				
Team	W	L	Т	FOR	OPP	PCT	W	L	Т	PCT	HOME	AWAY	STREAK
Arizona Rattlers- X,Y	13	5	0	1118	880	0.722	3	3	0	0.5	7 - 2	6 - 3	Won 1
San Jose SaberCats- X	12	6	0	1143	1027	0.667	4	2	0	0.661	8 – 1	4 - 5	Won 3
Utah Blaze-X	12	6	0	1127	1057	0.667	4	2	0	0.667	6 - 3	6 - 3	Lost 1
Spokane Shock	10	8	0	1063	1048	0.556	1	5	0	0.167	5 - 4	5 - 4	Won 2

X = Clinched Playoff Birth
Y = Clinched Division
Z = Clinched Home Field



# **NUMERICAL ROSTER**

#	POS	NAME	HT	WT	EXP	DOB	COLLEGE
1	WR	ELEY, Dwayne Jr.	5/10	180	2	12/19/87	Stony Brook
2	DB	BROWN, Carlton	5/10	200	4	06/15/85	Jackson State
3	MLB	TURNER, Pierre	6/2	250	2	10/17/87	Richmond
5	DB	JONES, Andre	5/11	200	2	05/25/85	Akron
6	DB	SHAW, Fred	6/2	220	ന	11/30/83	Central Oklahoma
7	WR	STEPHENS, D.J.	5/11	180	1	09/09/90	Arkansas-Monticello
8	DL	MCGILL, Tim	6/3	300	7	06/24/74	Illinois
11	DL	SYKES, Joe	6/5	280	2	10/20/82	Southern
13	K	DEMOS, Stefan	5/9	205	1	12/18/87	Northwestern
14	QB	DAVEY, Rohan	6/3	250	2	04/14/79	LSU
15	WR	WILSON, Jomo	6/0	205	3	09/25/83	Eastern Oregon
17	QB	DUTTON, John	6/4	230	12	09/20/75	Nevada
27	DB	HANNAH, Justin	5/10	190	Ŋ	03/09/88	Tuskegee
28	FB	COOK, Chad	6/0	265	ന	07/24/85	Murray State
33	DL	WEIVODA, Mark	6/2	295	ന	11/29/80	Idaho State
42	MLB	DEGRATE, Victor	6/4	260	Ŋ	02/08/85	Oklahoma State
44	JLB	RANSOM, Jamar	6/0	230	ന	07/01/84	Oklahoma State
57	FB/LB	KING, Micah	5/11	240	3	09/05/84	Southern Illinois
62	OL	WILLIAMS, Eddie	6/1	325	R	12/25/88	UCLA
64	OL	HISATAKE, Ray	6/4	330	1	09/18/86	Hawaii
77	OL	AKAH, Emmanuel	6/3	335	З	02/08/79	Winston-Salem State
81	WR/LB	TOLER, Burl	6/2	200	2	04/07/83	California
82	WR/LB	QUIROGA, Robert	6/2	210	6	02/07/82	Baylor
96	OL	RUFFINS, Moqut	6/5	320	3	04/06/84	Louisiana Tech

# 2013 Media Guide



# **ALPHABETICAL ROSTER**

#	POS	NAME	HT	WT	EXP	DOB	COLLEGE
77	OL	AKAH, Emmanuel	6/3	335	3	02/08/79	Winston-Salem State
2	DB	BROWN, Carlton	5/10	200	4	06/15/85	Jackson State
28	FB	COOK, Chad	6/0	265	3	07/24/85	Murray State
14	QB	DAVEY, Rohan	6/3	250	Ω	04/14/79	LSU
42	MLB	DEGRATE, Victor	6/4	260	2	02/08/85	Oklahoma State
13	K	DEMOS, Stefan	5/9	205	1	12/18/87	Northwestern
17	QB	DUTTON, John	6/4	230	12	09/20/75	Nevada
1	WR	ELEY, Dwayne Jr.	5/10	180	Ω	12/19/87	Stony Brook
27	DB	HANNAH, Justin	5/10	190	Ω	03/09/88	Tuskegee
64	OL	HISATAKE, Ray	6/4	330	1	09/18/86	Hawaii
5	DB	JONES, Andre	5/11	200	2	05/25/85	Akron
57	FB/LB	KING, Micah	5/11	240	З	09/05/84	Southern Illinois
8	DL	MCGILL, Tim	6/3	300	7	06/24/74	Illinois
82	WR/LB	QUIROGA, Robert	6/2	210	6	02/07/82	Baylor
44	JLB	RANSOM, Jamar	6/0	230	ന	07/01/84	Oklahoma State
96	OL	RUFFINS, Moqut	6/5	320	3	04/06/84	Louisiana Tech
6	DB	SHAW, Fred	6/2	220	3	11/30/83	Central Oklahoma
7	WR	STEPHENS, D.J.	5/11	180	1	09/09/90	Arkansas-Monticello
11	DL	SYKES, Joe	6/5	280	2	10/20/82	Southern
81	WR/LB	TOLER, Burl	6/2	200	2	04/07/83	California
3	MLB	TURNER, Pierre	6/2	250	2	10/17/87	Richmond
33	DL	WEIVODA, Mark	6/2	295	3	11/29/80	Idaho State
62	OL	WILLIAMS, Eddie	6/1	325	R	12/25/88	UCLA
15	WR	WILSON, Jomo	6/0	205	3	09/25/83	Eastern Oregon



# Talons Defense

S	5 BROWN	2 JONES
FC	6 SHAW	44 RANSOM
BC	27 HANNAH	15 WILSON
JLB	44 RANSOM	82 QUIROGA
MLB	3 TURNER	57 KING
Е	42 DEGRATE	3 TURNER
Ν	8 MCGILL	33 WEIVODA
Е	11 SYKES	

# **Talons Offense**

W	15 WILSON	81 TOLER
Т	96 RUFFINS	
С	64 HISATAKE	62 WILLIAMS
G	77 AKAH	
Н	1 ELEY	7 STEPHENS
QB	17 DUTTON	14 DAVEY
FB	57 KING	64 HISATAKE
S	82 QUIROGA	81 TOLER
K	DEMOS	

# 2013 Media Guide



# 2012 SEASON INDIVIDUAL GAME HIGHS

Rushes	9	COOK, Chad	at Utah Blaze	05/26/12
Yards Rushing	38	COOK, Chad	vs. San Jose SaberCats	05/19/12
TD Rushes	3	COOK, Chad	at Utah Blaze	05/26/12
Long Rush	26	COOK, Chad	vs. San Jose SaberCats	05/19/12
Pass Attempts	48	GARCIA, Aaron	vs. Spokane Shock	03/17/12
Pass Completions	29	GARCIA, Aaron	vs. Spokane Shock	03/17/12
Yards Passing	361	GARCIA, Aaron	at Iowa Barnstormers	07/21/12
TD Passes	9	GARCIA, Aaron	vs. New Orleans Voodoo	04/13/12
Long Pass	49	GARCIA, Aaron	vs. Kansas City Command	06/30/12
Receptions	12	WILLIS, Jason	vs. Arizona Rattlers	07/13/12
Yards Receiving	183	WILLIS, Jason	vs. Arizona Rattlers	07/13/12
TD Receptions	5	QUIROGA, Robert	vs. New Orleans Voodoo	04/13/12
Long Reception	49	WILSON, Jomo	vs. Kansas City Command	06/30/12
Field Goals	2	DEMOS, Stefan	vs. Pittsburgh Power	05/12/12
Long Field Goal	41	DEMOS, Stefan	vs. Pittsburgh Power	05/12/12
Long MFG Return	16	HOLMS, Brent	at Kansas City Command	05/05/12
	0.56	WILSON, Jomo	at Tampa Bay Storm	06/23/12
		WILSON, Jomo	vs. Kansas City Command	06/30/12
Tackles	16	SHAW, Fred	vs. Pittsburgh Power	05/12/12
Sacks	2.0	TURNER, Pierre	at Kansas City Command	05/05/12
		BROWN, Jerry	vs. Pittsburgh Power	05/12/12
		MAUIA, Wes	vs. Pittsburgh Power	05/12/12
		DEGRATE, Victor	at Utah Blaze	05/26/12
		WILLIAMS, Jon	vs. Iowa Barnstormers	06/16/12
Tackles for Loss	0.0	DEGRATE, Victor	at Chicago Rush	07/08/12
Tackles for Loss	2.0	RANSOM, Jamar	vs. Spokane Shock	03/17/12
		TURNER, Pierre BROWN, Jerry	at Kansas City Command vs. Pittsburgh Power	05/05/12 05/12/12
		MAUIA, Wes	vs. Pittsburgh Power	05/12/12
		DEGRATE, Victor	at Utah Blaze	05/12/12
		WILLIAMS, Jon	vs. Iowa Barnstormers	06/16/12
		DEGRATE, Victor	at Chicago Rush	07/08/12
Interceptions	2.0	SHAW, Fred	vs. Spokane Shock	03/17/12
		SHAW, Fred	at Utah Blaze	05/26/12



# Executive Vice President/Chief Operating Officer - Keith Recine

Keith Recine enters his sixth season in the Arena Football League as Executive Vice President and Chief Operating Officer of the San Antonio Talons. He has spent the past five years with the Orlando Predators as Director of Game Day Operations and Corporate Sponsorship Coordinator, and also spent time in the Orlando ticket office. He joined the Predators in 2008 after almost twenty years in the Orlando service industry. He also spent extensive time in public relations and public affairs. He joins the San Antonio Talons this season and is charged with overseeing the team's business operations as well as helping to build the football program.

Recine has been actively involved in local politics in the past and devotes a great deal of time to local public policy issues. He and his wife Sawsan have been married for 17 years and have a 16-year-old son. Mazin.



### Head Coach - Lee Johnson



Coach Johnson is in his second season as the San Antonio Talons head coach. Johnson began his coaching career with the Winnipeg Blue Bombers of the Canadian Football League, serving as defensive line coach in 1997 before being promoted to defensive coordinator the following season. He gained NFL coaching experience with an internship for the Denver Broncos in 2002 under then-defensive coordinator Ray Rhodes and defensive line coach Jacob Burney. He served as the defensive line coach for the Berlin Thunder of NFL Europe in 2001-02, helping guide the team to two World Bowl titles.

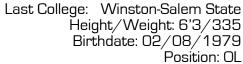
Johnson started his Arena Football League coaching career in 2000 as the defensive coordinator for the Carolina Cobras in their inaugural season. From 2003-06, Johnson was on the coaching staff of the Colorado Crush. He was originally named defensive coordinator and spent his final three seasons with the Crush as special teams/line coach. He spent the 2007 season as defensive coordinator of the Austin Wranglers. Johnson was the line coach with the Cleveland Gladiators in 2008. Under his guidance, the offensive line paved the way for fullback Marlion Jackson to rush a league-leading 356 yards and tied for the league lead with 23 rushing touchdowns. Last season, he was the line coach under current Chicago Rush Head Coach Mike Hohensee with the AF2's Peoria Pirates.

Prior to his coaching career, Johnson had a playing career spread across the NFL, World League, CFL, and AFL. Johnson was member of the Washington Redskins when they won the Super Bowl in 1991. Most of his success as a player came in the AFL. Johnson played three seasons split between the Tampa Bay Storm and Charlotte Rage.



# **2013 SEASON BIOGRAPHIES**

# **Emmanuel Akah #77**



Experience: 3



2012: Earned Second Team All-Arena honors as an offensive lineman for the San Jose SaberCats... 2011: Played in 13 games along the offensive line for the Tampa Bay Storm... 2010:Played in 10 games along the offensive line as a rookie for the Tampa Bay Storm... College Experience: Named First Team All-CIAA as a senior at Winston-Salem State.

	W II IV									
	Defense	Solo	Asst.	Total	Sacks	TFL	FF	FR	PBU	Int/Yds
2010	Tampa Bay	2	2	3.0	0.0	0.0	0	0	0	0/0
2011	Tampa Bay	2	0	2.0	0.0	0.0	0	0	0	0/0
2012	San Jose	1	0	1.0	0.0	0.0	0	0	0	0/0
TOTAL		5	2	6.0	0.0	0.0	0	0	0	0/0



# Carlton Brown #2



Last College: Jackson State Height/Weight: 5'10/200 Birthdate: 06/15/1985 Position: DB

Position: DB Experience: 4

**Personal:** Prepped at Grenada High School where he was involved in football, baseball, track, and powerlift...Enjoys making music, working out, playing video games, and spending time with his daughter...Lists *The Boondocks* as his favorite television show...Has one daughter, Kirsten (3).

**2012**: Recorded 38 tackles and a career-high five interceptions with the Utah Blaze...**2011**: Registered 40.5 tackles and 663 kick return yards in 14 games with the Kansas City Command...**2010**: Notched a career-high 56.5 tackles with the Milwaukee Iron...**2008**: Recorded 12.5 tackles and a fumble recovery as a rookie with the Utah Blaze...**College Experience**: Earned First-Team All-Southwestern Athletic Conference honors in 2006 after recording 27 tackles and four interceptions in 11 games for Jackson State... Transferred from Holmes Community College in 2005.

	Defense	Solo	Asst.	Total	Sacks	TFL	FF	FR	PBU	Int/Yds	
2008	Utah	10	5	12.5	0.0.	0.0	0	1	1	0/0	
2010	Milwaukee	48	17	56.5	0.0	0.0	1	3	8	1 / 7	
2011	Kansas City	36	9	40.5	0.0	0.0	0	0	4	0/0	
2012	Utah	33	10	38.0	0.0	2.0	1	0	8	5 / 41	
TOTAL		127	41	147.5	0.0	2.0	2	4	21	6 / 48	
	Kick Return			No	Yards	Y	ds/R	et		Long TD	
2008	Utah		2	22		11.0			-	0	
2010	Milwaukee		36	587		16.3			-	1	
2011	Kansas City		35	663		18.9			56	1	
2012	Utah		3	48		16.0			19	0	
TOTAL			76	1320	ס	17.4			56	2	
	FG Return			No	Yards	Y	ds/R	et		Long TD	
2008	Utah		0	0		0.0			-	0	
2010	Milwaukee		0	0		0.0			_	0	
2011	Kansas City		1	8		8.0			8	0	
2012	Utah		1	0		0.0			0	0	
TOTAL			2	8		4.0			8	0	



### Chad Cook #28

Last College: Murray State Height/Weight: 6'1/265 Birthdate: 07/24/1985 Position: FB Experience: 3

**Personal:** Prepped at West Monroe High School where he was involved in football...Enjoys cooking and working out and spending time with his daughter Carina.

2012: Rushed 51 times for 146 yards and a single-season franchise record 14 rushing touchdowns with the San Antonio Talons... Caught 14 passes for 124 yards and four touchdowns...2011: Set single-season franchise records with 294 rushing yards and 30 rushing touchdowns with the San Jose SaberCats...2010: Rushed 46 times for 140 yards and eight touchdowns with the Oklahoma City Yard Dawgz after beginning the year with the Tampa Bay Storm...College Experience: Rushed for 1,956 yards and 19 touchdowns in three seasons at Murray State.

	Rushing	Att	Yards	Yds/Att	Long	TD
2010	Oklahoma City	45	140	3.1	-	8
2011	San Jose	99	294	3.0	20	30
2012	San Antonio	51	146	2.9	26	14
TOTAL		195	580	2.9	26	52
	Receiving	Rec	Yards	Yds/Red	Lon	g TD
2010	Oklahoma City	14	105	7.5	-	1
2011	San Jose	34	368	10.8	34	3
2012	San Antonio	14	124	8.9	21	4
TOTAL		62	597	9.6	34	8
	Defense	Solo	Asst. Total	Sacks TFL F	F FR PBU	Int/Yds
2010	Tampa Bay/Oklahoma City	8 1	8.5	0.0 0.0 0	) 0 0 (	0/0

# 2013 Media Guide



0/0
0/0
*
0/0
Long TD
0
0
0
0



# Rohan Davey #14



Last College: LSU Height/Weight: 6'3/250 Birthdate: 04/14/1979

Position: QB Experience: 2

**Personal:** Enjoys chilling with the kids, shooting pool, reading...Lists *Law and Order SVU* and *The Chappelle Show* as his favorite television shows.

**2008**: Completed 68-of-117 passes for 858 yards and 15 touchdowns splitting time between the New York Dragons and Cleveland Gladiators...**2007**: Completed 216-of-364 passes for 2,612 yards and 45 touchdowns as a rookie with the New York Dragons...**College Experience**: Passed for 4,415 yards and 29 touchdowns over his four-

year career at LSU... Led the Tigers to their first Top 10 finish since 1987 as a senior in 2001... Became first quarterback in LSU history to pass for more than 3,000 yards in a season after totaling 3,347 yards as a senior... Named Sugar Bowl MVP after passing for 444 yards and three touchdowns against Illinois in his final collegiate game... Enshrined in LSU Hall of Fame.

	Passing		Comp	Att		Pct	Yds		Long	QB	R	TD	Int
2007	New York		216	364	59.	3	2612	46	3	92.9	4	5	17
2008	New York/Cleveland		68	117	58.	1	858	43	3	95.3	1	5	5
TOTAL			284	481	59.	0	3470	46	3	93.5	6	0	22
	Rushing				A	\tt	Yards	5	Yds/	'Att	Long		TD
2007	New York				12		56	4.	7		30	2	
2008	New York/Cl	eveland			7		45	6.	4		14	0	
TOTAL					19		101	5.	.3		30	2	
	Defense		Solo		Asst.	Total	Sacks	TFL	FF	FR	PBU	Int	t/Yds
2007	New York	1			0	1.0	0.0	0.0	0	0	0	0/	0
2008	New York/Cleveland	0			0	0.0	0.0	0.0	0	0	0	0/	0
TOTAL		1			0	1.0	0.0	0.0	0	0	0	0/	0



# Victor Degrate #42

Last College: Oklahoma State Height/Weight: 6'4/260 Birthdate: 02/08/1985

Position: MLB Experience: 2



**Personal:** Prepped at DeSoto High School where he was involved football, track, and soccer...Enjoys working out and training youth...He and his wife, Preshus, have one daughter, Kalyn.

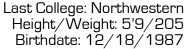
**2012**: Earned First-Team All-Arena honors as a defensive lineman after recording 9.5 sacks and a League-high six forced fumbles...**2011**: Tallied 32 tackles, including eight tackles for loss, and three sacks as a rookie with the Tulsa Talons...**College Experience**: Named All-Big 12 honorable mention in 2004 after recording 53 tackles, a team-leading

11 tackles for loss, and five sacks for the Cowboys.

	Defense	Solo	Asst.	Total	Sacks	TFL	FF	FR	PBU	Int/Yds
2011	Tulsa	24	16	32.0	3.0	8.0	1	4	3	1 / 1
2012	San Antonio	15	11	20.5	9.5	9.5	6	2	5	0/0
TOTAL		39	27	52.5	12.5	17.5	7	6	8	1/1
	Receiving			Rec Y	'ards	Yds/R	ec		Long	TD
2011	Tulsa		1	3	3.0				3	1
2012	San Antoni	D	0	0	0.0				-	0
TOTAL			1	3	3.0				3	1



# Stefan Demos #13



Position: K Experience: 1



**Personal:** Prepped at Horizon High School where he was involved in soccer and football...Enjoys playing golf...Lists *How I Met Your Mother* as his favorite television show.

2012: Connected on 121-of-139 extra points and 5-of-8 field goals as a rookie with the San Antonio Talons... College Experience: Served as a punter for three years and handled the place-kicking duties for two seasons, converting on 34-of-48 field goals with a career long of 49 during his time with the Wildcats... Played in a school-record of 51 games.

	Kicking	FG-Made	FG-Att	,	FG%	Long			P	ΔT
2012	San Antonio	5	8	62.5%	6	41	12	1 - 13	89 (87.1%	)
TOTAL		5	8	62.5%	6	41	12	1 - 13	3 <mark>9 (87.1</mark> %	<b>6</b> )
	Defense	Solo	Asst.	Total	Sacks	TFL	FF	FR	PBU	Int/Yds
2012	San Antonio	15	2	16.0 C	0.0	0.0	1 (	כ	0	0/0
TOTAL		15	2	16.0 C	0.0	0.0	1 (	כ	0	0/0



### John Dutton #17





Personal: Enjoys hanging out with family, golfing, camping, fishing, and watching Westerns.

**2012**: Completed 364-of-579 passes for 4,044 yards and 78 touchdowns with the Cleveland Gladiators... Selected as the AFL's Al Lucas AFL Pulse Hero Award winner... **2011**: Completed 20-of-30 passes for 257 yards and six touchdowns in one game with the Cleveland Gladiators prior to injury in the team's first game of the season... **2010**: Passed for a career-high and franchise record 5,104 yards and 100 touchdowns with the Cleveland Gladiators... **2008**: Completed 450-of-681 passes for 4,547 yards and 94

touchdowns with the Colorado Crush... Became the first quarterback in AFL history to pass for more than 4,100 yards in five consecutive seasons... Led the AFL with 681 pass attempts...2007: Passed for 4,312 yards and 84 touchdowns with the Colorado Crush... Named winner of the Al Lucas Hero Award... Led the AFL with 645 pass attempts...2006: Passed for 4,421 yards and 95 touchdowns with the Colorado Crush... 2005: Passed for 4,143 yards and 89 touchdowns with the Colorado Crush... Led the Crush to an ArenaBowl XIX victory over the Georgia Force...2004: Passed for 4,195 yards and 76 touchdowns with the Colorado Crush... Eclipsed the 4,000-yard mark for the first time in his career...2003: Completed 308-of-536 passes for 3,995 yards and 77 touchdowns in his first full season as a starter with the Colorado Crush... 2002: Led the San Jose SaberCats to an ArenaBowl XVI victory after filling in for an injured Mark Grieb... Completed 34-of-58 passes for 391 yards and eight touchdowns during the regular season... Completed 69-of-100 passes for 889 yards and 15 touchdowns during the team's postseason run... Named MVP of ÅrenaBowl XVI after passing for 236 yards and five touchdowns in the 52-14 win over the Arizona Rattlers... **2001**: Passed for 1,810 yards and 31 touchdowns in eight starts for the San Jose SaberCats... 2000: Passed for 369 yards and nine touchdowns with no interceptions in three games as a rookie with the San Jose SaberCats... College Experience: Began collegiate career at the University of Texas before transferring to Nevada... Finished college career with 6,276 passing yards... Maintained streaks of 127 and 142 pass attempts without an interception... Led the Wolf Pack to the program's first bowl victory with an 18-15 win over Ball State in the 1996 Las Vegas Bowl... Named Big West Conference Offensive Player of the Year twice.

	Passing	Comp	Att	Pct	Yds	Long	QBR	TD	In
2000	San Jose	28	46	60.9	369	40	125.8	9	0
2001	San Jose	127	212	59.9	1810	47	110.4	31	7
2002	San Jose	34	58	58.6	391	33	104.2	8	2
2003	Colorado	308	536	62.2	3995	47	110.5	77	19
2004	Colorado	342	536	63.8	4195	45	117.1	76	8
2005	Colorado	367	586	62.6	4143	45	111.7	89	14
2006	Colorado	390	614	63.5	4421	48	112.8	95	16
2007	Colorado	396	645	61.4	4312	45	102.7	84	17
2008	Colorado	450	681	66.1	4547	42	109.1	94	17
2010	Cleveland	446	696	64.1	5104	_	114.3	100	19
2011	Cleveland	20	30	66.7	257	45	132.9	6	0
2012	Cleveland	364	579	62.9	4044	36	101.4	78	22
TOTAL		3272	5178	63.2	37588	48	136.2	747	141
	Rushing		Att	Yards		Yds/Att	Lo	ong	TD
2000	San Jose	2		-8	-4 N		.3	Π	

# 2013 Media Guide



	Rushing		Att	Yaı	rds	Yds/ <i>F</i>	\t.t.		Long	TD
2001	San Jose		7	-16	-2.3	1 0.5/ 1		8	_55	0
2002	San Jose		2	3	1.5			3		1
2003	Colorado		12	-2	-0.2			5		2
2004	Colorado		22	28	1.3			22	2	1
2005	Colorado		7	3	0.4			2		1
2006	Colorado		15	2	0.1			3		5
2007	Colorado		8	43	5.4			22	2	1
2008	Colorado		12	19	1.6			_		5
2010	Cleveland		10	-13	-1.3			5		1
2011	Cleveland		1	1	1.0			1		1
2012	Cleveland		17	-2	-0.1			3		4
TOTAL	C.G. G.G.		115	58	0.5			22	2	22
	Receiving		Rec		rds	Yds/F	ec		Long	TD
2000	San Jose		0	0	0.0			-		0
2001	San Jose		2	-3	-1.5			_		0
2002	San Jose		0	0	0.0			_		0
2003	Colorado		0	0	0.0			-		0
2004	Colorado		1	5	5.0			5		1
2005	Colorado		0	0	0.0			_		0
2006	Colorado		1	-3	-3.0			-3		0
2007	Colorado		0	0	0.0			_		0
2008	Colorado		1	10	10.0			_		0
2010	Cleveland		0	0	0.0			_		0
2011	Cleveland		0	0	0.0			_		0
2012	Cleveland		0	0	0.0			_		0
TOTAL			5	9	1.8			10	כ	1
	Defense	Sol			Sacks	TFL	FF		PBU	Int/Yds
2000	San Jose	0	0	0.0	0.0	0.0	0	0	0	0/0
2001	San Jose	0	1	0.5	0.0	0.0	0	0	0	0/0
2002	San Jose	0	0	0.0	0.0	0.0	0	0	0	0/0
2003	Colorado	0	0	0.0	0.0	0.0	0	0	0	0/0
2004	Colorado	2	0	2.0	0.0	0.0	0	1	0	0/0
2005	Colorado	0	0	0.0	0.0	0.0	0	2	0	0/0
2006	Colorado	2	0	2.0	0.0	0.0	0	3	0	0/0
2007	Colorado	1	0	1.0	0.0	0.0	0	4	0	0/0
		_	4	2.5	0.0	0.0	0	0	0	0/0
	Colorado	2	1					_	O	
2010	Colorado Cleveland	2 1	0	1.0	0.0	0.0	0	0	0	0/0
2010 2011				1.0 0.0		0.0 0.0				0/0 0/0
2008 2010 2011 2012	Cleveland	1	0	1.0	0.0	0.0	0	0	0	0/0



# Dwayne Eley, Jr. #1

Last College: Stony Brook Height/Weight: 5'10/180 Birthdate: 12/19/1987 Position: WR

Position: WH Experience: 2

i k

**Personal:** Prepped at Gonzaga High School where he was involved in football, track, and basketball...Enjoys outdoor activities, reading, fishing, listening to music, and playing games...Lists *SportsCenter* and *PTI* as his favorite television shows and *NBA TV* as his favorite channel to watch.

2012: Caught 50 passes for 629 yards and 12 touchdowns in 10 games with the Orlando Predators before being traded back to the Milwaukee Mustangs... Played in three games with the Mustangs, tallying 20 catches for 254 yards and two scores...2011: Caught 75 passes for 1,025 yards and 20 touchdowns in 12 games as a rookie with the Milwaukee Mustangs...College Experience: Ranks second all-time in Stony Brook history with 157 career receptions and third with 2,062 career receiving yards... Earned team Offensive MVP honors with 48 catches and 697 yards as a senior in 2008.

	Receiving			Rec	Yards	;	Yds/Re	С	Long	TD
2011	Milwaukee		75		1025	13.7		47	,	20
2012	Orlando/Milwaukee		70		883	12.6		38	}	14
TOTAL			14!	5	1908	13.2		47	1	34
	Rushing			Att	Yards	;	Yds/At	t	Long	TD
2011	Milwaukee		7		25	3.6		9		1
2012	Orlando/Milwaukee		4		14	3.5		8		1
TOTAL			11		39	3.5		9		2
	Passing		Com	р	Att Pct	Yds	Long	QB	R TI	) Int
2011	Milwaukee		0	1	0.0	0	-	39.6	0	0
2012	Orlando/Milwaukee		0	0	0.0	0	-	0.0	0	0
TOTAL			0	1	0.0	0	-	39.6	0	0
	Defense	Solo	Asst.	To	tal Sac	ks TFI	. FF I	FR PBU	Int,	/Yds
2011	Milwaukee	2	2	3.0	0.0	0.0	0 0	0	1 / 1′	1
2012	Orlando/Milwaukee	4	0	4.0	0.0	0.0	0 0	0	0/0	
TOTAL		6	2	7.0	0.0	0.0	0 0	0	1/1	1
	Kick Return			No	Yard	S	Yds/R	et	Long	TD
2011	Milwaukee		•	17	254	14.9	9	2	8	0
2012	Orlando/Milwaukee		-	71	1282	18.′	l	4	8	0
TOTAL				88	1536	17.	5	4	8	0



# Justin Hannah #27



Last College: Tuskegee Height/Weight: 5'10/190 Birthdate: 03/09/1988

Position: DB Experience: 2

**Personal:** Prepped at West End High School where he was involved in basketball, track, and baseball...Enjoys eating, sports and working...Lists *Martin* as his favorite television show.

**2012**: Played five games with the Milwaukee Mustangs before being traded to the Orlando Predators... Finished the year with 55.5 tackles and two interceptions... **2011**: Collected 29.5 tackles and three interceptions in nine games as a rookie with the Chicago Rush...**College Experience**: Earned All-American honors in 2009 after posting

16 career interceptions for the Golden Tigers.

	Defense		Solo	Asst.	Total	Sacks	TFL	FF I	R PBU	Int/Yds
2011	Chicago		24	11	29.5	0.0	0.0	0 1	6	3 / 19
2012	Milwaukee/Orlando		47	17	55.5	0.0	1.0	1 0	11	2/41
TOTAL			71	28	85.0	0.0	1.0	1 1	17	5 / 60
	Kick R	eturn			No Y	ards	Yds/	Ret	Long	TD
2011	Cł	nicago		0	0	0.0			_	0
2012	M	ilwaukee/Orlando		27	404	4 15.0	)		29	0
TOTAL				27	404	4 15.0	כ		29	0
	FG Return	N	<b>V</b> o	Yards		Yds/I	Ret		Long	TD
2011	Chicago	0	0		0.0			-	-	0
2012	Orlando	1	24		24.0	)		á	24	0
TOTAL		1	24		24.0	)		1	24	0



# Ray Hisatake #64

Last College: Hawaii Height/Weight: 6'4/330 Birthdate: 09/18/1986

Position: OL Experience: 2

**Personal:** Enjoys watching cartoons with his two daughters...Lists *The Walking Dead, Sons of Anarchy, Family Guy* and *Spongebob* as his favorite television shows.

**2012**: Saw action in 17 games with the San Antonio Talons...**2011**: Recorded five tackles in ten games as a rookie with the San Jose SaberCats...**College Experience**: Began

collegiate career at College of San Mateo before transferring to Hawaii.

	Defense	Solo	Asst.	Total	Sacks	TFL	FF	FR	PBU	Int/Yds
2011	San Jose	4	2	5.0	0.0	0.0	0	0	0	0/0
2012	San Antonio	0	1	0.5	0.0	0.0	0	0	0	0/0
TOTAL		4	3	5.5	0.0	0.0	0	0	0	0/0



### Andre Jones #5

Last College: Akron Height/Weight: 5'11/200 Birthdate: 05/25/1985

Position: DB Experience: 2

**Professional:** Had a minicamp tryout with the Kansas City Chiefs and spent a month with the team as a defensive back.

2012: Recorded 77 tackles and five interceptions with the San Jose SaberCats... 2011: Earned Second-Team All-Arena honors after recording 60.5 tackles and 10 interceptions as a rookie with the Milwaukee Mustangs...College Experience: Started all 24 games at free safety as a freshman and sophomore at Akron before moving over to receiver as junior in 2008... Led the team with 553 receiving yards and five touchdowns as a senior in 2009.

	Defense	Solo	Asst.	To	otal	Sacks	TFL	FF	FR	PBU	Int/\	Yds
2011	Milwaukee	56	9	60.5		0.0	0.0	2	3	16	10 / 198	
2012	San Jose	65	24	77.0		0.0	1.0	0	1	13	5/94	
TOTAL		121	33	137.5	j	0.0	1.0	2	4	29	15 / 292	
	Kick Return			No		Yards		Yds	/Ret		Long	TD
2011	Milwaukee			1	20		20.0				20	0
2012	San Jose			2	7		3.5				7	1
TOTAL				3	27		9.0				20	1
	FG Return			No		Yards		Yds,	/Ret		Long	TD
2011	Milwaukee			1	32		32.0				32	0
2012	San Jose			0	0		0.0				-	0
TOTAL				1	32		32.0				32	0



# Micah King #57



Last College: Southern Illinois Height/Weight: 5'11/240 Birthdate: 09/05/1984 Position: FB/LB Experience: 3

**Personal:** Prepped at East St. Louis Sr. High School where he was involved in football and track...Enjoys working out, writing, boxing, cooking and spending time with family...Lists Criminal Minds as his favorite television show.

**2012**: Recorded 14 tackles and 1.5 sacks to go along with a forced fumble, fumble recovery and interception with the Spokane Shock... Rushed for two touchdowns on the year... **2011**: Collected 40 tackles and 2.5 sacks with the Spokane Shock... **2010**:

Recorded a career-high 41.5 tackles and 4.5 sacks as a rookie with the lowa Barnstormers... **College Experience**: Played linebacker at Joliet Junior College before transferring to Southern Illinois in 2004.

	Defense	Solo	Asst.	Total	Sacks	TFL	FF FR	PBU	Int/Yds
2010	Iowa	25	33	41.5	4.5	4.5	0 1	0	0/0
2011	Spokane	32	16	40.0	2.5	5.0	0 2	3	0/0
2012	Spokane	10	8	14.0	1.5	1.5	1 1	3	1/0
TOTAL		67	57	95.5	8.5	11.0	1 4	6	1/0
	Rushing		ı	4tt Tenne	Yards	Yds/Att		Long	TD
2010	lowa		0	0	0.0		-		0
2011	Spokane		3	11	3.7		6		0
2012	Spokane		9	-7	-0.8		2		2
TOTAL			12	4	0.3		6		2
	Receiving		Re	ec	Yards	Yds	/Rec		Long TD
2010	lowa		0	0		0.0		-	0
2011	Spokane		0	0		0.0		-	0
2012	Spokane		1	7		7.0		7	0
TOTAL			1	7		7.0		7	0
	Kicking	F	G-Made	FG-At	t. FG%	6 Long		P.	AT
2010	Iowa	0		0	0.0%	-	0 - 0 (0	.0%)	
2011	Spokane	0		0	0.0%	-	1 - 1 [1	00.0%)	
2012	Spokane	0		0	0.0%	-	0 - 0 (0	.0%)	
TOTAL		0		0	0.0%	-	1 - 1 (1	00.0%)	



### Tim McGill #8

Last College: Illinois Height/Weight: 6'3/300 Birthdate: 06/24/1974 Position: DL

Position: DL Experience: 7



**Personal:** Prepped at Lake View High School where he was involved in football...Enjoys working out, reading, watching *YouTube*, playing video games and reading... Has one son, Jaxon [3].


**2012**: Recorded 15 tackles and six sacks with the San Jose SaberCats... **2011**: Earned First-Team All-Arena honors after recorded 17.5 tackles and 10 sacks with the Tampa Bay Storm... **2010**: Named First-Team All-Arena after collecting 9.5 tackles and four sacks with the Tampa Bay Storm... **2008**: Garnered Second-Team All-Arena honors after recording 14.5 tackles and four sacks with the Tampa Bay Storm... **2007**: Began the season with the

Nashville Kats before being traded to the Tampa Bay Storm... Finished the year with 18 tackles and five sacks with three forced fumbles... **2004**: Notched 14.5 tackles and one sack with the New York Dragons... **2003**: Collected 13.5 tackles and two sacks as a rookie with the Carolina Cobras.

	Defense	Solo	Asst.	Total	Sacks	TFL	FF	FR	PBU	Int/Yds
2003	Carolina	13	1	13.5	2.0	2.0	0	0	0	0/0
2004	New York	12	5	14.5	1.0	1.5	1	0	2	0/0
2007	Tampa Bay	16	4	18.0	5.0	7.0	3	1	3	0/0
2008	Tampa Bay	12	5	14.5	4.0	6.5	3	0	0	0/0
2010	Tampa Bay	9	1	9.5	4.0	4.0	0	0	0	0/0
2011	Tampa Bay	14	7	17.5	10.0	11.0	2	0	1	0/0
2012	San Jose	10	10	15.0	6.0	8.5	0	0	1	0/0
TOTAL		86	33	102.5	32.0	40.5	9	1	7	0/0
	Rushing			Att Ya	ards	Yds/A	tt		Long	TD
2003	Carolina		2	-3	-1.5				-	0
2004	New York		0	0	0.0				-	0
2007	Tampa Ba	у	0	0	0.0				-	0
2008	Tampa Ba	у	0	0	0.0				-	0
2010	Tampa Ba	у	0	0	0.0				-	0
2011	Tampa Ba	у	1	-2	-2.0				-2	0
2012	San Jose		0	0	0.0				-	0
TOTAL			3	-5	-1.7				-2	0



# Robert Quiroga #82



Last College: Baylor Height/Weight: 6'2/210 Birthdate: 02/07/1982 Position: WR/LB Experience: 6

**Personal:** Prepped at Holmes High School where he was involved in football and track...Enjoys watching HGTV, traveling, fishing, hunting and dancing ...1999 5A state champ in the 4x400 meter relay.

**2012**: Caught 32 passes for 457 yards and 11 touchdowns in six games with the San Antonio Talons...**2011**: Tallied 126 catches for 1,553 yards and 26 touchdowns in 18

games with the Orlando Predators...**2010**: Caught 59 passes for 635 yards and 13 touchdowns to go along with 16 tackles and a fumble recovery as a member of the Orlando Predators...**2008**: Totaled 11 tackles with the Los Angeles Avengers...**2007**: Collected 52.5 tackles on defense to go along with 21 receptions for 235 yards and 11 touchdowns in ten games as a receiver with the Los Angeles Avengers...**2006**: Recorded one tackle and one forced fumble in limited action with the Los Angeles Avengers...**College Experience**: Caught 131 passes for 1,478 yards and nine touchdowns in 46 games with the Bears.

	Receiving			Rec	Υ	'ards	Y	ds/Re	C	L	ong	TD
2006	Los Angeles		0		0		0.0				0	
2007	Los Angeles		21		235		11.2			27	11	
2008	Los Angeles		0		0		0.0			-	0	
2010	Orlando		59		635		10.8			46	13	
2011	Orlando		126		1553		12.3			40	26	
2012	San Antonio		32		457		14.3			47	11	
TOTAL			238		2880		12.1			47	61	
	Rushing			Att	١	′ards	Υ	'ds/A	tt		Long	TD
2006	Los Angeles		(	כ	0		0.0			-	0	
2007	Los Angeles		4	4	4		1.0			3	0	
2008	Los Angeles		(	כ	0		0.0				0	
2010	Orlando		•	1	7		7.0			7	0	
2011	Orlando		(	כ	0		0.0			-	0	
2012	San Antonio		ć	2	2		2.0			1	2	
TOTAL				7	13		1.7			7	2	
	Defense	Solo	Asst.	T	otal	Sacks	TFL	FF	FR	PBU	Int/Yo	ds
2006	Los Angeles	0	2	1.0		0.0	0.0	1	0	0	0/0	
2007	Los Angeles	40	19	49.5		0.0	0.0	0	1	4	0/0	
2008	Los Angeles	9	4	11.0		0.0.	0.0	0	0	0	0/0	
2010	Orlando	14	4	18.0		0.0	0.0	0	1	0	0/0	
2011	Orlando	23	8	27.0		0.0	1.0	1	0	1	0/0	

# 2013 Media Guide



	Defense	Solo	Asst.	Tot	al Sacks	5 TFL	FF	FR	PBU	Int <sub>/</sub>	/Yds
2012	San Antonio	3	1	3.5	0.0	0.0	0	0	0	0/0	
TOTAL		89	38	108.0	0.0	1.0	2	2	5	0/0	
	Kick Return			No	Yards	`	/ds/Re	et		Long	TD
2006	Los Angeles		0	C	)	0.0			-		0
2007	Los Angeles		3	4	11	13.7			18		0
2008	Los Angeles		0	C	)	0.0			-		0
2010	Orlando		2	5	5	2.5			5		0
2011	Orlando		1	3 7	<b>'</b> 0	5.4			23		0
2012	San Antonio		7	,	00	14.3			30		0
TOTAL			2	5 2	216	8.6			30		0
	FG Return			No	Yards	`	/ds/R	et		Long	TD
2006	Los Angeles		0	C	)	0.0			-		0
2007	Los Angeles		1	/		1.0			1		0
2008	Los Angeles		0	C	)	0.0			_		0
2010	Orlando		0	C	)	0.0			_		0
2011	Orlando		0	C	)	0.0			_		0
2012	San Antonio		0	C	)	0.0			_		0
TOTAL			1	•		1.0			1		0



### Jamar Ransom #44





**Personal:** Prepped at Andress High School where he was involved in football. Enjoys working out and watching movies...Lists *NFL Network's AFC Playbook* as his favorite show...Has one daughter, Jayla... Second-team All-Big 12 LB honors.

2012: Collected 108 tackles and two interceptions with the San Antonio Talons...2011:

Recorded 82 tackles and seven rushing touchdowns as a fullback and linebacker with the Tulsa Talons...**2010**: Earned Second-Team All-Arena honors after recording 75 tackles and six interceptions as a rookie with the Tulsa Talons...**College Experience**: Played strong safety for the Cowboys.

	Defense	Solo	Asst.	Total	Sacks	TFL	FF	FR	PBU	Int/`	Yds
2010	Tulsa	58	34	75.0	0.0	0.0	1	3	9	6 / 57	
2011	Tulsa	69	26	82.0	0.0	2.5	0	5	7	2 / 15	
2012	San Antonio	80	56	108.0	3.0	4.5	0	3	6	2/-2	
TOTAL		207	116	265.0	3.0	7.0	1	11	22	10 / 70	
	Rushing			Att	Yards	Yds,	/Att		Long	TL	)
2010	Tulsa		5	5	1.0				3	2	
2011	Tulsa		14	15	1.1				5	7	
2012	San Anto	nio	6	3	0.5				1	2	
TOTAL			25	23	0.9				5	11	
	Receiving			Rec	Yards		Yds/	/Rec		Long	TD
2010	Tulsa		2	4		2.0			2		2
2011	Tulsa		0	0		0.0			_		0
2012	San Antonio		0	0		0.0			_		0
TOTAL			2	4		2.0			2		2



# Moqut Ruffins #96



Last College: Louisiana Tech Height/Weight: 6'5/320 Birthdate: 04/06/1984

Position: OL Experience: 3

**Personal:** Prepped at Middletown High School South where he was involved in football and basketball...Enjoys watching movies, playing video games, and basketball...Lists *Martin* as his favorite television show.

**2012**: Caught five passes for 41 yards and two touchdowns as a member of the Pittsburgh Power...**2011**: Caught four passes for 39 yards and two scores with the New

Orleans VooDoo...**2010**: Tallied seven receptions for 54 yards and two touchdowns as a rookie with the Bossier-Shreveport Battle Wings...**College Experience**: Recorded 79 tackles and three sacks during his career at Louisiana Tech... Earned All-WAC honors in 2005.

	Receiving			Rec	Yards		Yds/Red	C	Long	TD
2010	Bossier-Shreveport			7	54	7.7		-		2
2011	New Orleans			4	39	9.8		2	4	2
2012	Pittsburgh			5	41	8.2		1	4	2
TOTAL				16	134	8.4		2	4	6
	Rushing			Att	Yards		Yds/At	t	Long	TD
2010	Bossier-Shreveport			1	30	30.0		30	כ	0
2011	New Orleans			0	0	0.0		-		0
2012	Pittsburgh			1	4	4.0		4		0
TOTAL				2	34	17.0		30	כ	0
	Defense	Solo	Asst	. Tot	al Sacks	TFL	. FF F	R PBU	Int	/Yds
2010	Bossier-Shreveport	12	4	14.0	0.0	0.0	1 0	0	0/0	
2011	New Orleans	5	0	5.0	0.0	0.0	0 0	0	0/0	
2012	Pittsburgh	4	1	4.5	0.0	0.0	0 0	0	0/0	
TOTAL		21	5	23.5	0.0	0.0	1 0	0	0/0	
	Kick Return			No	Yards		Yds/Ret	;	Long	TD
2010	Bossier-Shreveport			0	0	0.0		_		0
2011	New Orleans			1	2	2.0		2		0
2012	Pittsburgh			0	0	0.0		-		0
TOTAL				1	2	2.0		2		0



# Fred Shaw #6



Last College: Central Oklahoma Height/Weight: 6'2/220 Birthdate: 11/30/1983

Position: DB Experience: 3

**Personal:** Prepped at Andress Highs School where he was involved in football...Enjoys working out and watching movies...Lists *NFL Network's AFC Playbook* as his favorite show...Has one daughter, Jayla.

**2012**: Tallied a single-season franchise-record 120 tackles to go along with a team-high eight interceptions for the San Antonio Talons...**2011**: Notched 69 tackles and six

interceptions with the Tulsa Talons...**2010**: Collected 74.5 tackles and two interceptions with one touchdown as a rookie with the Oklahoma City Yard Dawgz...**College Experience**: Selected First-Team All-Conference as a junior at Central Oklahoma.

	Defense	Solo	Asst.	To	tal	Sacks	TFL	FF	FR	PBU	Int	t/Yds
2010	Oklahoma City	60	29	74.5		0.0	0.0	1	1	2	2 / 59	
2011	Tulsa	60	18	69.0		0.0	1.0	1	1	20	6/78	
2012	San Antonio	106	29	120.5		0.0	0.0	2	0	7	8 / 138	3
TOTAL		226	76	264.0		0.0	1.0	4	2	29	16 / 27	75
	Receiving			Rec	Ya	ırds	Yds/I	Rec		Long		TD
2010	Oklahoma C	ty	0		0	0.0				-	0	
2011	Tulsa		4		40	10.0	)			14	0	
2012	San Antonio		0		0	0.0				_	0	
TOTAL			4		40	10.0	)			14	0	
	Kick Return			No		Yards		Yds	/Ret		Long	TD
2011	Oklahoma City			2	4		2.0					0
2011	Tulsa			3	14		4.7				8	1
2012	San Antonio			1	4		4.0				4	1
TOTAL				6	22		3.7				8	2
	FG Return			No		Yards		Yds	/Ret		Long	TD
2010	Oklahoma City			0	0		0.0				-	0
2011	Tulsa			1	4		4.0				4	0
2012	Pittsburgh			0	0		0.0				0	0
TOTAL				1	4		4.0				4	0



# D.J. Stephens #7



Last College: Arkansas-Monticello Height/Weight: 5'11/180 Birthdate: 09/09/1990 Position: WR Experience: 1

**Personal:** Prepped at John F. Kennedy High School where he was involved in football, basketball, and track...Enjoys playing video games, outside activities, and watching movies.

**2012**: Played in one game as a rookie with the <u>San Antonio Talons</u>... **College Experience**: Caught 62 passes for 689 yards and nine touchdowns while at Arkansas-Monticello in 2011.

	Defense	Solo	Asst.	Total	Sacks	TFL	FF	FR	PBU	Int/Yds
2012	San Antonio	0	1	0.5	0.0	0.0	0	0	0	0/0
TOTAL		0	1	0.5	0.0	0.0	0	0	0	0/0



# Joe Sykes #11

Last College: Southern Height/Weight: 6'5/280 Birthdate: 10/20/1982

Position: DL Experience: 2

P w sl

**Personal:** Prepped at Grenada High School where he was involved in basketball...Enjoys watching TV and movies with his fiancé...Lists *Game of Thrones* as his favorite television show.

**2012**: Named Riddell Defensive Player of the Year, Game Tape Exchange Defensive Lineman of the Year and earned First-Team All-Arena honors after leading the League

with 18 tackles for loss and recording an AFL record 16 sacks with the San Jose SaberCats...**2010**: Appeared in three regular season games as a rookie with the Milwaukee Iron, recording five tackles and returning a fumble for a touchdown...**College Experience**: Began collegiate career at Holmes Junior College, earning All-State honors as a freshman and Preseason All-America recognition as a sophomore... Transferred to West Virginia in 2003, where he tallied four tackles and one sack in 2004... Finished his collegiate career at Southern University in 2005, where he led the team with 53 tackles and 9.5 sacks.

	Defense	Solo	Asst.	Total	Sacks	TFL	FF	FR	PBU	Int/Yds
2010	Milwaukee	4	2	5.0	0.0	0.0	0	1	0	0/0
2012	San Jose	27	12	33.0	16.0	18.0	5	2	5	1 / 43
TOTAL		31	14	38.0	16.0	18.0	5	3	5	1 / 43



### **Burl Toler #81**

Last College: California: Height/Weight: 6'2/200 Birthdate: 04/07/1983

Position: WR Experience: 2

**Personal:** Prepped at Bishop O'Dowd High School where he was involved in football and track...Enjoys doing art...Lists *Martin* as his favorite television show.

2012: Caught 50 passes for 641 yards and 17 touchdowns with the San Antonio Talons...2011: Caught 46 passes for 516 yards and four touchdowns in nine games as a rookie with the San Jose SaberCats...College Experience: Began his college career as a walk-on with the Bears and ended as the team's leading receiver, posting 61 receptions for 795 yards and three touchdowns as a senior.

	Receiving		Re	c Y	ards	Yd	s/Re	eC .	L	ong TD
2011	San Jose		46	516		11.2			47	4
2012	San Antonio		50	641		12.8			45	17
TOTAL			96	1157		12.1			47	21
	Defense	Solo	Asst.	Total	Sacks	TFL	FF	FR	PBU	Int/Yds
2011	San Jose	7	6	10.0	0.0	0.0	0	0	0	0/0
2012	San Antonio	6	5	8.5	0.0	0.0	1	1	0	0/0
TOTAL		13	11	18.5	0.0	0.0	1	1	0	0/0



## Pierre Turner #3



Last College: Richmond Height/Weight: 6'2/250 Birthdate: 10/17/1987

Position: MLB Experience: 2

**Personal:** Prepped at Collins Hill High School where he was involved in football, wrestling and track...Enjoys weightlifting and playing video games with his teammates...Lists *The Walking Dead* and *Spartacus* as his favorite television shows.

2012: Collected 30.5 tackles and five sacks as a member of the San Antonio Talons...

**2011**: Notched nine tackles and one sack in nine games as a rookie with the Cleveland Gladiators... **College Experience**: Collected 76 tackles and eight sacks during his four-year career with the Spiders.

	Defense	Solo	Asst.	Total	Sacks	TFL	FF	FR	PBU	Int/\	/ds
2011	Cleveland	5	8	9.0	1.0	1.5	1	0	0	0/0	
2012	San Antonio	26	9	30.5	5.0	5.0	1	0	1	0/0	
TOTAL		31	17	39.5	6.0	6.5	2	0	1	0/0	
	Rushing			Att Y	ards	Yds/	Att		Long	TC	)
2011	Cleveland		0	0	0.0				-	0	
2012	San Anton	io	4	8	2.0				4	2	
TOTAL			4	8	2.0				4	2	
	Kick Return			No \	⁄ards	Yo	ls/R	et		Long	TD
2011	Cleveland		0	0	0	0.0			-	C	)
2012	San Antonio		1	6	6	6.0			6	,	1
TOTAL			1	6	6	6.0			6	,	1



# Mark Weivoda #33



Last College: Idaho State Height/Weight: 6'2/295 Birthdate: 11/29/1980

Position: DL Experience: 3

**Personal:** Prepped Caldwell High School where he was involved in football...Enjoys working out...Lists *Dexter* as his favorite television show...Has one son, Billy (5).

**2012**: Collected 7.5 tackles and 5.5 sacks at nose guard for the San Antonio Talons...**2011**: Tallied a career-high 22.5 tackles and 8.5 sacks with the Chicago

Rush...2010: Recorded seven tackles and 1.5 sacks as a rookie with the Chicago Rush...College Experience: Named First-Team All-Big Sky twice... Tied an NCAA Division I-AA record with six blocked kicks in 2001... Ranks second in NCAA I-AA history with eight career blocked field goals.

	Defense	Solo	Asst.	Total	Sacks	TFL	FF	FR	PBU	Int/Yds
2010	Chicago	5	4	7.0	1.5	1.5	0	1	0	0/0
2011	Chicago	18	9	22.5	8.5	9.5	3	0	1	0/0
2012	San Antonio	5	5	7.5	5.5	5.5	0	0	0	0/0
TOTAL		28	18	37.0	15.5	16.5	3	1	1	0/0



# Eddie Williams #62



all 12 games in 2010.

Height/Weight: 6'1/325 Birthdate: 12/25/1988 Position: OL Experience: R

Last college: UCLA

**Personal:** Enjoys sleeping, eating, working out, basketball and rugby. Lists *Man vs. Food* as his favorite television show

**College Experience**: Played at Mt. San Antonio Junior College before transferring to UCLA in 2009... Started first six games of 2009 at right guard for the Bruins... Started



### Jomo Wilson #15



Last College: Eastern Oregon Height/Weight: 6'2/205 Birthdate: 09/25/1983 Height/Weight

Height/ Weight Position: WR Experience: 3

**Personal:** Enjoys watching cartoons with my daughters...Lists *The Walking Dead, Sons of Anarchy, Family Guy* and *SpongeBob* as his favorite television shows. Has two daughters.

**2012**: Caught 83 passes for 1,284 yards and 36 touchdowns with the <u>San Antonio</u> <u>Talons</u>...**2011**: Had a career-year with the <u>Jacksonville Sharks</u>, hauling in 131 passes for

1,737 yards and 44 touchdowns...**2010**: Caught 81 passes for 964 yards and 19 touchdowns as a rookie with the <u>Jacksonville Sharks</u>...**College Experience**: Began his college career at Toledo before transferring to Eastern Oregon... Caught 60 passes for 869 yards and eight touchdowns in 19 games for the Mountaineers.

	Receiving		Re	ec	Yards	Υ	ds/F	lec	L	.ong TE	D
2010	Jacksonville		81	964	1	11.9			43	19	
2011	Jacksonville		131	173	37	13.3			48	44	
2012	San Antonio		83	128	34	15.5			49	36	
TOTAL			295	398	35	13.5			49	99	
	Rushing		At	tt	Yards	Y	ds/ <i>l</i>	Att	L	.ong TC	D
2010	Jacksonville		9	3		0.3			3	4	
2011	Jacksonville		11	8		0.7			5	3	
2012	San Antonio		4	-3		-0.8			2	1	
TOTAL			24	8		0.3			5	8	
	Defense	Solo	Asst.	Total	Sacks	TFL	FF	FR	PBU	Int/Yds	
2010	Jacksonville	4	6	7.0	0.0	0.0	0	0	0	1 / 10	
2011	Jacksonville	4	1	4.5	0.0	0.0	0	0	2	0/0	
2012	San Antonio	3	0	3.0	0.0	0.0	0	0	0	0/0	
TOTAL		11	7	14.5	0.0	0.0	0	0	2	1 / 10	

# 2013 Media Guide



	Kick Return	No	Yards	Yds/Ret	Long	TD
2010	Jacksonville	60	862	14.4	57	3
2011	Jacksonville	19	322	16.9	41	0
2012	San Antonio	26	537	20.7	56	3
TOTAL		105	1721	16.4	57	6



03/10/2012

TEAM	1st	2nd	3rd	4th	FINAL
UTAH	15	14	7	13	48
SAN ANTONIO	14	14	12	14	54

SAN ANTONIO- The San Antonio Talons (1-0) narrowly beat the Utah Blaze (0-1), 54-48, in front of 6,886 fans at the Alamodome.

Reigning ArenaBowl champion quarterback Aaron Garcia led the way for Talons, completing 23-of-37 throws for 341 yards and eight touchdowns and one interception. He found receivers Jomo Wilson and Carl Moore for three scores a piece while also hooking up with Jason Willis on two more touchdown completions.

Defensive back Josh Jones led Utah with 8.0 tackles and picked off a first quarter pass attempt by Garcia that led to a Blaze score. Nose guard Keenan Mace also notched the team's only sack in the first quarter. He forced Garcia to fumble on the play, and defensive end Mike Lewis was able to recover the loose ball. Utah again converted the turnover into points.

The teams traded scores throughout much of the game, leading to a 48-48 tie in the fourth quarter. With 5:27 remaining, Utah drove the ball to the Talons 18-yard line before the offense stalled. Tommy Grady faced fourth-and-long when Ken Fontenette intercepted him in the end zone. Two plays later, Garcia lofted a 34-yard touchdown pass to Jomo Wilson to seal the game.

QB Garcia's 34-yard pass to Jomo Wilson with 54 seconds left in the game gave the San Antonio Talons their final lead in an exciting thriller, winning their inaugural game.

SCORING SUMM	ARY	UTA -SAT
1st 12:03 SAT	WILLIS, Jason 4 yd pass from GARCIA, Aaron (DEMOS, Stefan kick)	
	4 plays, 49 yards, TOP 2:57	0 - 7
04:46 UTA	LESUE, Aaron 4 yd pass from GRADY, Tommy (BROTZMAN, Kyle kick)	
	3 plays, 11 yards, TOP 2:48	7 - 7
03:18 UTA	LESUE, Aaron 31 yd pass from GRADY, Tommy (BROTZMAN, Kyle kick)	
	2 plays, 30 yards, TOP 1:06	14 - 7
00:00 SAT	MOORE, Carl 5 yd pass from GARCIA, Aaron (DEMOS, Stefan kick)	
	5 plays, 44 yards, TOP 3:18	14 - 14



2nd 10:45 UTA	PIERCE, Ernest 20 y	d pass from (	GRADY, Tommy	(BROTZMAN,	Kyle kick)
	•	, ,	, ,	,	, ,

2nd	10:45 UTA	PIERCE, Ernest 20 yd pass from GRADY, Tommy (BROTZMAN, Kyle kick)	
		5 plays, 49 yards, TOP 0:00	21 - 14
	04:29 SAT	WILLIS, Jason 19 yd pass from GARCIA, Aaron (DEMOS, Stefan kick)	
		8 plays, 45 yards, TOP 6:16	21 - 21
	00:14 UTA	LESUE, Aaron 17 yd pass from GRADY, Tommy (BROTZMAN, Kyle kick)	
		6 plays, 46 yards, TOP 4:15	28 - 21
	00:00 SAT	MOORE, Carl 6 yd pass from GARCIA, Aaron (DEMOS, Stefan kick)	
		3 plays, 26 yards, TOP 0:14	28 - 28
3rd	09:54 UTA	LESUE, Aaron 4 yd pass from GRADY, Tommy (BROTZMAN, Kyle kick)	
		7 plays, 45 yards, TOP 5:06	35 - 28
	07:34 SAT	MOORE, Carl 13 yd pass from GARCIA, Aaron (DEMOS, Stefan kick failed)	
		3 plays, 45 yards, TOP 2:20	35 - 34
	03:17 SAT	WILSON, Jomo 14 yd pass from GARCIA, Aaron (DEMOS, Stefan kick failed)	
		2 plays, 21 yards, TOP 1:34	35 - 40
4th	13:10 UTA	STALLINGS, Ben 3 yd run (BROTZMAN, Kyle kick)	
		7 plays, 45 yards, TOP 5:07	42 - 40
	06:27 UTA	POOTS, Tysson 16 yd pass from GRADY, Tommy (BROTZMAN, Kyle kick failed)	
		2 plays, 33 yards, TOP 1:21	48 - 40
	05:27 SAT	WILSON, Jomo 45 yd pass from GARCIA, Aaron (MAUIA, Wesley rush)	
		1 play, 45 yards, TOP 1:00	48 - 48
	00:53 SAT	WILSON, Jomo 34 yd pass from GARCIA, Aaron (DEMOS, Stefan kick blocked)	
		2 plays, 49 yards, TOP 0:46	48 - 54

Kickoff time: 3:06 • End of Game: 5:39 • Total elapsed time: 2:36

Referee: Chris Snead • Umpire: Oscar Shorten • Linesman: Glen Fucik • Line judge: Brad Rogers • Back judge: Der. Rhone-

Dunn • Side judge: Wade Wagner • Scorer: John Torstrick •



03/17/2012

TEAM	1st	2nd	3rd	4th	FINAL
SPOKANE	21	14	14	14	63
SAN ANTONIO	20	21	6	13	60

SCORING SUMM	IARY	SPO-SAT
1st 13:33 SAT	WILLIS, Jason 22 yd pass from GARCIA, Aaron (DEMOS, Stefan kick)	
	2 plays, 45 yards, TOP 1:27	0-7
13:02 SAT	SHAW, Fred 14 yd interception return (DEMOS, Stefan kick)	
		0 - 14
11:26 SPO	TENNELL, Adron 18 yd pass from FROMAN, Adam (SPENCER, Kenny kick)	
	3 plays, 30 yards, TOP 1:36	7 - 14
08:19 SPO	ORE, Justin 7 yd pass from FROMAN, Adam (SPENCER, Kenny kick)	
	3 plays, 8 yards, TOP 1:50	14 - 14
05:00 SPO	TENNELL, Adron 5 yd pass from FROMAN, Adam (SPENCER, Kenny kick)	
	2 plays, 5 yards, TOP 1:14	21 - 14
00:58 SAT	WILSON, Jomo 9 yd pass from GARCIA, Aaron (WILLIS, Jason pass failed)	
	6 plays, 46 yards, TOP 4:02	21 - 20
2nd 12:18 SAT	MOORE, Carl 24 yd pass from GARCIA, Aaron (DEMOS, Stefan kick)	
	4 plays, 47 yards, TOP 2:36	21 - 27
09:04 SPO	FROMAN, Adam 4 yd run (SPENCER, Kenny kick)	
	4 plays, 20 yards, TOP 3:14	28 - 27
02:24 SAT	TURNER, Leslie 1 yd run (DEMOS, Stefan kick)	
	9 plays, 45 yards, TOP 6:40	28 - 34
00:05 SAT	WILLIS, Jason 3 yd pass from GARCIA, Aaron (DEMOS, Stefan kick)	
	7 plays, 49 yards, TOP 0:48	28 - 41
00:00 SPO	STEPHENS, Paul 37 yd kickoff return (SPENCER, Kenny kick)	
		35 - 41
3rd 13:21 SPO	THOMPKINS, Bran 36 yd pass from FROMAN, Adam (SPENCER, Kenny kick)	

### 2013 Media Guide



				2 plays, 45 yards, TOP 1:39	42 - 41
	02:27	SAT	TURNER, Leslie 1 yd run (DEMOS, Stefan kick fa	iled)	
				6 plays, 15 yards, TOP 3:59	42 - 47
	00:00	SPO	THOMPKINS, Bran 14 yd pass from FROMAN, A	Adam (SPENCER, Kenny kick)	
				4 plays, 37 yards, TOP 2:27	49 - 47
4th	13:08	SAT	WILSON, Jomo 30 yd pass from GARCIA, Aaror	n (DEMOS, Stefan kick)	
				2 plays, 30 yards, TOP 0:00	49 - 54
	08:01	SPO	BLACK, Steven 7 yd pass from FROMAN, Adam	(SPENCER, Kenny kick)	
				8 plays, 34 yards, TOP 5:07	56 - 54
	02:28	SPO	FROMAN, Adam 36 yd run (SPENCER, Kenny ki	ck]	
				4 plays, 45 yards, TOP 2:50	63 - 54
	00:50	SAT	WILSON, Jomo 4 yd pass from GARCIA, Aaron	(GARCIA, Aaron pass failed)	
				4 plays, 45 yards, TOP 1:38	63 - 60

Kickoff time: 7:05 • End of Game: 9:53 • Total elapsed time: 2:48

Referee: Steve Strimling • Umpire: Roger Stewart • Linesman: Matthew Dornan • Line judge: John

Love • Back judge: Kenneth Ray • Side judge: Paul Wadlow • Scorer: John Torstrick •



# 03/29/2012

TEAM	1st	2nd	3rd	4th	FINAL
SAN					
ANTONIO	13	14	7	13	47
ORLANDO	14	20	0	0	34

	SAT-
SCORING SUMMARY	ORL
1st 14:11 SAT WILLIS, Jason 40 yd. pass from GARCIA, A	Aaron (DEMOS, Stefan kick)
	1 play, 40 yards, TOP 0:49 7 - 0
10:47 ORL ELEY JR., Dwayne 15 yd. pass from DRAF	TS, Collin (LEWIS, Mark kick)
	5 plays, 44 yards, TOP 2:43 7 - 7
08:57 SAT MOORE, Carl 24 yd. pass from GARCIA, Aa	aron (DEMOS, Stefan kick failed)
	2 plays, 31 yards, TOP 1:05 13 - 7
01:33 ORL TOLIVER, T.T. 14 yd. pass from DRAFTS, C	Collin (LEWIS, Mark kick)
	<i>9 plays, 37 yards, TOP 6:54</i> 13 - 14
2nd 12:49 SAT MOORE, Carl 22 yd. pass from GARCIA, Aa	aron (DEMOS, Stefan kick)
	<i>5 plays, 45 yards, TOP 2:58</i> 20 - 14
11:04 ORL COLEMAN, Travis 47 yd. interception retu	rn (LEWIS, Mark kick failed)
	20 - 20
06:45 ORL FORSE, Nate 10 yd. pass from DRAFTS, Co	ollin (LEWIS, Mark kick)
	1 play, 10 yards, TOP 0:15 20 - 27
02:36 SAT GARCIA, Aaron 6 yd. fumble recovery (DEN	MOS, Stefan kick)
	5 plays, 45 yards, TOP 3:32 27 - 27
00:02 ORL ELEY JR., Dwayne 1 yd. pass from DRAFTS	S, Collin (LEWIS, Mark kick)
	5 plays, 30 yards, TOP 2:34 27 - 34
3rd 02:10 SAT MOORE, Carl 35 yd. pass from GARCIA, Aa	aron (DEMOS, Stefan kick)
	3 plays, 38 yards, TOP 1:50 34 - 34
4th 07:12 SAT MOORE, Carl 9 yd. pass from GARCIA, Aar	ron (DEMOS, Stefan kick failed)

### 2013 Media Guide



7 plays, 45 yards, TOP 4:13 40 - 34

00:49 SAT WILLIS, Jason 21 yd. pass from GARCIA, Aaron (DEMOS, Stefan kick)

3 plays, 25 yards, TOP 0:58 47 - 34

Kickoff time: 7:35 • End of Game: 10:00 • Total elapsed time: 2:25

Referee: Johnson, Riley • Umpire: Williams, Homer • Linesman: Mitchell, Harold • Line judge: Drayton, John • Back judge: Kindred, Folaye • Side judge: Mitchell, Kevin • Scorer: Robert Trost •



# 04/09/2012

TEAM	1st	2nd	3rd	4th	FINAL
SAN ANTONIO	21	6	20	6	53
SAN JOSE	21	21	14	20	76

SCORING SUMMARY SAT -SJ
1st 12:41 SAT QUIROGA, Robert 10 yd. pass from GARCIA, Aaron (DEMOS, Stefan kick)
4 plays, 37 yards, TOP 2:19 7 - 0
11:00 SJS TAGGART, Tommy 29 yd. run (PERTUIT, Nick kick)
2 plays, 38 yards, TOP 1:07 7 - 7
09:38 SAT QUIROGA, Robert 47 yd. pass from GARCIA, Aaron (DEMOS, Stefan kick)
1 play, 47 yards, TOP 1:22 14 - 7
08:25 SJS NELSON, Ben 30 yd. pass from GRIEB, Mark (PERTUIT, Nick kick)
1 play, 30 yards, TOP 0:35 14 - 14
06:04 SAT MOORE, Carl 25 yd. pass from GARCIA, Aaron (DEMOS, Stefan kick)
<i>2 plays, 37 yards, TOP 1:38</i> 21 - 14
03:49 SJS WHITTAKER, Huey 28 yd. pass from GRIEB, Mark (PERTUIT, Nick kick)
<i>3 plays, 47 yards, TOP 1:41</i> 21 - 21
2nd 13:45 SAT WILLIS, Jason 4 yd. pass from GARCIA, Aaron (DEMOS, Stefan kick failed)
5 plays, 45 yards, TOP 2:23 27 - 21
08:09 SJS NELSON, Ben 2 yd. pass from GRIEB, Mark (PERTUIT, Nick kick)
8 plays, 30 yards, TOP 5:06 27 - 28
00:20 SJS NELSON, Ben 15 yd. pass from GRIEB, Mark (PERTUIT, Nick kick)
8 plays, 45 yards, TOP 3:48 27 - 35
00:04 SJS WHITTAKER, Huey 3 yd. pass from GRIEB, Mark (PERTUIT, Nick kick)
1 play, 3 yards, TOP 0:04 27 - 42
3rd 15:00 SJS JONES, Andre 7 yd. kickoff return (PERTUIT, Nick kick)
27 - 49
12:01 SAT WILLIS, Jason 4 yd. pass from GARCIA, Aaron (DEMOS, Stefan kick)



3 plays, 10 yards, TOP 2:15 34 - 49

08:09 SAT COOK, Chad 3 yd. run (DEMOS, Stefan kick)

2 plays, 9 yards, TOP 0:36 41 - 49

05:13 SJS GRIEB, Mark 9 yd. run (PERTUIT, Nick kick)

5 plays, 41 yards, TOP 2:26 41 - 56

02:40 SAT WILLIS, Jason 31 yd. pass from GARCIA, Aaron (DEMOS, Stefan kick failed)

3 plays, 40 yards, TOP 2:33 47 - 56

4th 14:03 SJS TAGGART, Tommy 1 yd. run (PERTUIT, Nick kick)

4 plays, 46 yards, TOP 3:02 47 - 63

06:14 SJS WHITTAKER, Huey 6 yd. pass from GRIEB, Mark (PERTUIT, Nick kick)

6 plays, 21 yards, TOP 3:27 47 - 70

04:14 SAT QUIROGA, Robert 31 yd. pass from GARCIA, Aaron (COOK, Chad rush failed)

2 plays, 41 yards, TOP 1:20 53 - 70

00:49 SJS LEWIS, Mark 6 yd. run (PERTUIT, Nick kick failed)

5 plays, 30 yards, TOP 2:51 53 - 76

Kickoff time: 7:37 • End of Game: 10:01 • Total elapsed time: 2:24

Referee: Shawn Hochuli • Umpire: Scott Campbell • Linesman: Matt Richards • Line judge: James Wharrie • Back judge:

Brent Baumann • Side judge: Clay Reynard • Scorer: David Harwood •

Offensive Player of the Game: Mark Grieb (SJS)

Defensive Player of the Game: Joe Sykes (SJS)

Ironman of the Game: Ruschard Dodd-Masters (SJS)



### 04/13/2012

TEAM	1st	2nd	3rd	4th	FINAL
New Orleans VooDoo	14	14	14	6	48
San Antonio Talons	13	6	21	22	62

#### Talons Slay Voodoo 62-48

SAN ANTONIO – The San Antonio Talons (3–2) defeated the New Orleans Voodoo (2-2) Friday night at the Alamodome in San Antonio by a score of 62-48 in front of 10,034 fans. The first half was a defensive showcase as both teams managed critical stops, but the Talons managed to pull away in the second half.

"This was a big win for us," San Antonio Talons Head Coach Lee Johnson Said, "With four turnovers in the first half, we bounced back in the second half and did what we were supposed to do."

San Antonio's Robert Quiroga led the offense with 140 yards and five touchdown receptions. The best catch of the game was made by Talon's wide receiver Jason Willis who caught a 19-yard touchdown in the first quarter of the game. Willis had 106 yards and two touchdown receptions, but was knocked out of the game by a VooDoo defender.

Aaron Garcia threw for 287 yards and nine touchdowns, and completed 26-of-38 passes. The VooDoo's quarterback, Kurt Rocco, finished the game with 278 yards with 5 touchdowns and one interception.

The recipient of that interception was Fred Shaw, the Riddell Defensive Player of the Game. His interception ended the VooDoo's momentum, giving the ball back to the Talons with less than a minute left on the clock.

The San Antonio Talons head to Arizona to face the Arizona Rattlers next week, Sunday, April 22. The Talons' next home game is Saturday, April 28 in the Alamodome.

# Postgame Awards

National Guard MVP of the Game: SA Wide Receiver Robert Quiroga

Russell Athletic Offensive Player of the Game: SA Wide Receiver Robert Quiroga

Riddell Defensive Player of the Game: SA Defensive Back Fred Shaw

JLS Ironman of the Game: NO Wide Receiver Josh Bush
AEL Playmaken of the Game: SA Defensive Back Eric Creeke

AFL Playmaker of the Game: SA Defensive Back Eric Crocker

Cutters Catch of the Game: SA Wide Recover Jason Willis touchdown catch for 19 yards in the first quarter

Spalding Highlight of the Game: SA Fullback Chad Cook



SCO	RING S	MMU	ARY	NOV -SAT
1st	12:06	NOV	CASTILE, L.J. 9 yd pass from ROCCO, Kurt (DENNY, Matt kick)	
			4 plays, 43 yards, TOP 2:54	7 - 0
	06:47	SAT	QUIROGA, Robert 6 yd pass from GARCIA, Aaron (DEMOS, Stefan kick failed)	
			3 plays, 10 yards, TOP 2:21	7 - 6
	02:06	NOV	ELLINGSON, Greg O yd fumble recovery (DENNY, Matt kick)	
			1 play, 5 yards, TOP 1:08	14 - 6
	00:00	SAT	WILLIS, Jason 19 yd pass from GARCIA, Aaron (DEMOS, Stefan kick)	
			3 plays, 45 yards, TOP 2:06	14 - 13
2nd	12:26	NOV	BUSH, Josh 31 yd pass from ROCCO, Kurt (DENNY, Matt kick)	
			3 plays, 31 yards, TOP 2:34	21 - 13
	07:33	NOV	CALVIN, Jorrick 47 yd interception return (DENNY, Matt kick)	
				28 - 13
	01:50	SAT	QUIROGA, Robert 5 yd pass from GARCIA, Aaron (DEMOS, Stefan rush fumbled)	
			1 play, 5 yards, TOP 0:55	28 - 19
3rd	09:57	SAT	QUIROGA, Robert 23 yd pass from GARCIA, Aaron (DEMOS, Stefan kick)	
			7 plays, 45 yards, TOP 5:03	28 - 26
	08:15	SAT	KEY, Sale 5 yd pass from GARCIA, Aaron (DEMOS, Stefan kick)	
			1 play, 5 yards, TOP 0:56	28 - 33
	06:06	NOV	CASTILE, L.J. 19 yd pass from ROCCO, Kurt (DENNY, Matt kick)	
			3 plays, 30 yards, TOP 2:09	35 - 33
	03:47	SAT	WILLIS, Jason 4 yd pass from GARCIA, Aaron (DEMOS, Stefan kick)	
			3 plays, 39 yards, TOP 2:19	35 - 40
	00:44	NOV	CASTILE, L.J. 21 yd pass from ROCCO, Kurt (DENNY, Matt kick)	
			5 plays, 41 yards, TOP 3:03	42 - 40
4th	11:15	SAT	COOK, Chad 20 yd pass from GARCIA, Aaron (DEMOS, Stefan kick)	40 47
	0.4.55	0.4.7	5 plays, 45 yards, TOP 4:29	42 - 47
	04:55	SAT	QUIROGA, Robert 16 yd pass from GARCIA, Aaron (DEMOS, Stefan kick)	40 54
	00.15	NIC:	1 play, 31 yards, TOP 0:47	42 - 54
	U3:13	NOV	CASTILE, L.J. 4 yd pass from ROCCO, Kurt (DENNY, Matt kick failed)	

### 2013 Media Guide



3 plays, 36 yards, TOP 1:42 48 - 54

01:39 SAT QUIROGA, Robert 6 yd pass from GARCIA, Aaron (COOK, Chad rush)

1 play, 6 yards, TOP 1:34 48 - 62

Kickoff time: 7:06 • End of Game: 10:00 • Total elapsed time: 2:54

Referee: Chris Snead • Umpire: Oscar Shorten • Linesman: Glen Fucik • Line judge: Brad Rogers • Back judge: D.

Rhone-Dunn • Side judge: Wade Wagner •



### 04/22/2012

TEAM	1st	2nd	3rd	4th	FINAL
San Antonio Talons	0	7	7	20	34
Arizona Rattlers	13	13	14	28	68

#### Talons Fall to Rattlers, 68-34

PHOENIX, AZ – The San Antonio Talons struggled on both sides of the ball on Sunday, falling to the Arizona Rattlers, 68-34 inside Arizona's US Airways Center.

San Antonio had difficulties scoring in the first of half of the game, with the first touchdown pass called back due to a tripping penalty, and the Rattlers' defense forcing important stops on several fourth down opportunities.

Coming out of the half, the Talons looked to make a comeback when Aaron Garcia threw for a touchdown to the Talons' newest receiver, Derrick Lee, bringing the score to 26-14. However, the Rattlers had too much venom producing a sack and fumble recovery on the Talons' next drive.

San Antonio's defense put up a fight with an interception by Fred Shaw and blocked extra point by Jerry Brown. However, the Rattlers prevailed with six touchdown passes and two rushing touchdowns. Arizona's defense helped in the game totaling one interception, three fumbles and three sacks.

This loss brings the San Antonio Talons record to 3-3 on the season, while pushing the Rattlers back above .500 at 4-2. Next up, the Talons will take on the Chicago Rush this Saturday, April 28 in the Alamodome. Kick-off is at 2:30 p.m.

SCORING SUMM	IARY	SAT-ARI			
1st 11:10 ARI	RI PURIFY, Maurice 34 yd pass from DAVILA, Nick (GOULD, Chris kick)				
	6 plays, 46 yards, TOP 3:50	0-7			
02:12 ARI	REED, Kerry 11 yd pass from DAVILA, Nick (GOULD, Chris kick failed)				
	7 plays, 47 yards, TOP 4:47	0 - 13			
2nd 10:25 ARI	REED, Kerry 19 yd pass from DAVILA, Nick (MURRIETTA, Jason pass failed)				
	3 plays, 36 yards, TOP 1:27	0 - 19			
08:21 SAT	TOLER, Burl 12 yd pass from GARCIA, Aaron (DEMOS, Stefan kick)				



MVP - Maurice Purify (AZ)

	2 plays, 38 yards, TOP 1:13	7 - 19
03:26 ARI	PURIFY, Maurice 28 yd pass from DAVILA, Nick (GOULD, Chris kick)	
	7 plays, 48 yards, TOP 4:26	7 - 26
3rd 13:16 SAT	LEE, Derek 18 yd pass from GARCIA, Aaron (DEMOS, Stefan kick)	
	3 plays, 42 yards, TOP 0:00	14 - 26
09:06 ARI	ARMSTRONG, Odie 1 yd run (GOULD, Chris kick)	
	5 plays, 38 yards, TOP 3:40	14 - 33
03:51 ARI	PITTMAN, Marcus 11 yd fumble recovery (GOULD, Chris kick)	
		14 - 40
4th 13:36 ARI	ARMSTRONG, Odie 12 yd run (GOULD, Chris kick)	
	2 plays, 21 yards, TOP 2:17	14 - 47
11:56 ARI	REED, Kerry 6 yd pass from MURRIETTA, Jason (GOULD, Chris kick)	
	2 plays, 6 yards, TOP 0:47	14 - 54
08:42 SAT	QUIROGA, Robert 33 yd pass from GARCIA, Aaron (DEMOS, Stefan kick)	
	4 plays, 46 yards, TOP 2:21	21 - 54
05:32 ARI	PURIFY, Maurice 5 yd pass from MURRIETTA, Jason (GOULD, Chris kick)	
	4 plays, 11 yards, TOP 2:28	21 - 61
03:38 SAT	QUIROGA, Robert 8 yd pass from GARCIA, Aaron (DEMOS, Stefan kick)	
	2 plays, 30 yards, TOP 1:04	28 - 61
03:00 ARI	PURIFY, Maurice 9 yd kickoff return (GOULD, Chris kick)	
		28 - 68
00:00 SAT	TOLER, Burl 2 yd pass from GARCIA, Aaron	
	6 plays, 45 yards, TOP 1:55	34 - 68
Kickoff time: 3:04 • End o	of Game: 5:23 • Total elapsed time: 2:19	
	n • Umpire: CAMPBELL, Scott • Linesman: RICHARDS, Matt • Line judge: WHARRIE, James • judge: REYNARD, Clay • Scorer: HECK, Steve •	Back judge:
Ironman - Arkeith Brown		
Offensive Player - Nick Da	vila (AZ)	
Defensive Player - Tyre Gl	lasper (AZ)	



### 04/28/2012

TEAM	1st	2nd	3rd	4th	FINAL
Chicago Rush	14	21	14	6	55
San Antonio Talons	14	14	14	14	56

### Talons Topple Rush 56-55

SAN ANTONIO – In an intense offensive matchup, the San Antonio Talons (4-3) defeated the Chicago Rush (5-1) Saturday night at the Alamodome in San Antonio by a score of 56-55.

The two teams traded touchdowns the entire game, with San Antonio trailing by one touchdown. Aaron Garcia, who threw for 219 yards and six touchdowns, kept the Talons in the game by completing touchdowns to tie the score six different times throughout the game.

Derek Lee, who led all receivers with eight receptions, 82 yards and four touchdown receptions, paced San Antonio's offense.

The critical game changer for the Talons came when defensive lineman, Jerry Brown, swatted down a field goal attempt by the Rush to hold them at a six point lead. The Talons proceeded to score with a 13-yard pass to Burl Toler to take the lead 56-55.

On the last possession of the game, the Talons defense held the Rush for 1:22 and ran the clock out to end the game 56-55.

The San Antonio Talons head to Missouri to face the Kansas City Command next, Saturday, May 5. The Talons' next home game is Saturday, May 12 in the Alamodome. Kickoff is at 7 p.m.

SCORING SUMMARY	CHI-SAT
1st 12:17 CHI PAYNE, J.J. 11 yd run (SALERNO, Mike kick)	
4 plays, 38 yards, TOP 2:43	7 - 0
09:54 SAT LEE, Derek 10 yd pass from GARCIA, Aaron (DEMOS, Stefan kick)	
3 plays, 31 yards, TOP 2:23	7 - 7



06:52 CHI HAMILTON, Marqu 4 yd pass from MICHNA, Russ (SALERNO, Mike kick)	J
4 plays, 45 yards, TOP 3:02	14 - 7
02:41 SAT LEE, Derek 10 yd pass from GARCIA, Aaron (DEMOS, Stefan kick)	
5 plays, 41 yards, TOP 4:11	14 - 14
2nd 09:15 CHI GRAY, Reggie 3 yd pass from MICHNA, Russ (SALERNO, Mike kick)	
2 plays, 11 yards, TOP 2:39	21 - 14
07:20 CHI DRONE, Luke 1 yd run (SALERNO, Mike kick)	
1 play, 1 yard, TOP 1:00	28 - 14
05:17 SAT QUIROGA, Robert 1 yd run (DEMOS, Stefan kick)	
3 plays, 6 yards, TOP 2:03	28 - 21
00:54 CHI DRONE, Luke 1 yd run (SALERNO, Mike kick)	
6 plays, 40 yards, TOP 4:23	35 - 21
00:10 SAT LEE, Derek 5 yd pass from GARCIA, Aaron (DEMOS, Stefan kick)	
2 plays, 14 yards, TOP 0:44	35 - 28
3rd 11:26 SAT QUIROGA, Robert 24 yd pass from GARCIA, Aaron (DEMOS, Stefan kick)	
5 plays, 42 yards, TOP 3:34	35 - 35
07:19 CHI WATKINS, T.J. 7 yd pass from MICHNA, Russ (SALERNO, Mike kick)	
4 plays, 46 yards, TOP 4:07	42 - 35
02:54 SAT COOK, Chad 1 yd run (DEMOS, Stefan kick)	
6 plays, 27 yards, TOP 4:25	42 - 42
00:03 CHI GRAY, Reggie 7 yd pass from MICHNA, Russ (SALERNO, Mike kick)	
3 plays, 38 yards, TOP 2:51	49 - 42
4th 11:01 SAT LEE, Derek 14 yd pass from GARCIA, Aaron (DEMOS, Stefan kick)	
6 plays, 42 yards, TOP 4:02	49 - 49
06:03 CHI MORRIS, Kelvin 9 yd interception return (SALERNO, Mike kick blocked)	
	55 - 49
01:22 SAT TOLER, Burl 13 yd pass from GARCIA, Aaron (DEMOS, Stefan kick)	
5 plays, 39 yards, TOP 4:41	55 - 56
Kickoff time: 2:30 • End of Game: 5:09 • Total elapsed time: 2:39	

www.SanAntonioTalons.com

Referee: Thomas McCabe • Umpire: Jeff Carr • Linesman: Neil Brunner • Line judge: Mark Bennett • Back judge: Reginald



### 05/05/2012

TEAM	1st	2nd	3rd	4th	FINAL
San Antonio Talons	14	7	6	14	41
Kansas City Command	3	14	14	0	31

#### Talons Defeat Command 41-31

SAN ANTONIO – In an Week 9 AFL match-up the San Antonio Talons (5-3) capitalized on defensive stops and turnovers to create an early lead and were able to defeat the Kansas City Command (0-7) Saturday night for an important road win to improve their record to 0.625 on the season.

The Talons 41-31 victory is the first win streak for the team this season.

The Talons led the game 21-3, until a Kansas City touchdown followed by a San Antonio quarterback sack and fumble recovery brought the score to 21-17 going into halftime.

The Command continued the momentum and had a 31-27 lead at the beginning of the fourth quarter. However, the Talons offense turned the four-point deficit into a 10-point lead with two touchdowns just over a minute apart late in the game.

San Antonio's offensive team leader, Aaron Garcia threw for 231 yards and five touchdowns. Jomo Wilson, who made his first debut back after recovering from a knee injury early in the season, led the receiving attack. Wilson was awarded Russell Athletic Offensive Player of the Game after catching 10 passes for 126 yards and three touchdowns.

"We're very happy to have Jomo back again," said Coach Lee Johnson. "He is a huge asset to this team and we're glad he's back as the rest of the season is starting to get more serious."

The San Antonio Talons take on the Pittsburgh Power next, Saturday, May 12 in the Alamodome at 7 p.m.

SCORING SUMMARY SAT -KCY

1st O6:58 SAT TOLER, Burl 8 yd pass from GARCIA, Aaron (DEMOS, Stefan kick)

4 plays, 25 yards, TOP 2:21 7 - 0

03:50 KCY WILHOIT, James 29 yd field goal



		4 plays, 4 yards, TOP 2:33	7 - 3
	01:58 SA	WILSON, Jomo 16 yd pass from GARCIA, Aaron (DEMOS, Stefan kick)	
		2 plays, 38 yards, TOP 1:52	14 - 3
2nd	11:30 SA	WILSON, Jomo 12 yd pass from GARCIA, Aaron (DEMOS, Stefan kick)	
		6 plays, 34 yards, TOP 3:23	21 - 3
	05:56 KC	Y GUTIERREZ, Matt 1 yd run (WILHOIT, James kick)	
		7 plays, 30 yards, TOP 5:03	21 - 10
	02:53 KC	Y HARRIS, Erick 8 yd pass from GUTIERREZ, Matt (WILHOIT, James kick)	
		1 play, 8 yards, TOP 0:45	21 - 17
3rd	11:02 KC	Y HODGE, Shay 10 yd pass from GUTIERREZ, Matt (WILHOIT, James kick)	
		6 plays, 45 yards, TOP 3:58	21 - 24
	09:55 SA	WILSON, Jomo 16 yd pass from GARCIA, Aaron (DEMOS, Stefan kick failed)	
		1 play, 16 yards, TOP 0:31	27 - 24
	05:28 KC	Y ROBINSON, Arman O yd fumble recovery (WILHOIT, James kick)	
		5 plays, 48 yards, TOP 3:35	27 - 31
4th	03:57 SA	Γ COOK, Chad 1 yd run (DEMOS, Stefan kick)	
		7 plays, 38 yards, TOP 5:47	34 - 31
	02:29 SA	TOLER, Burl 8 yd pass from GARCIA, Aaron (DEMOS, Stefan kick)	
		1 play, 8 yards, TOP 0:24	41 - 31
	705 5	(O 000 T. I.I. III 0104	

Kickoff time: 7:05 • End of Game: 9:29 • Total elapsed time: 2L24

Referee: Tom McCabe • Umpire: Jeff Carr • Linesman: Neil Brunner • Line judge: Marc Bennett • Back judge: Reginald

Berry • Side judge: Jake Kemp • Scorer: Ed Boswell • O-Player: Jomo Wilson, SA; D-Player: Sergio Gilliam, KC; Playmaker: Sergio Gilliam, KC; National Guard MVP: Matt

Gutierrez, KC; Ironman: Shay Hodge, KC



# 05/12/2012

TEAM	1st	2nd	3rd	4th	FINAL
Pittsburgh Power	6	20	12	14	52
San Antonio Talons	9	17	21	21	68

### Lights Out for Power 68-52

SAN ANTONIO – The San Antonio Talons (6-3) made game changing plays to defeat the Pittsburgh Power (2-6) 68-52 on Saturday night. This game marks the Talons' third consecutive victory and highest scoring game of the season.

The Talons' special teams had an impressive night by recovering three onside kicks. Fred Shaw and Pierre Turner both ran kick-returns in for touchdowns. Turner was awarded Cutters Catch of the Game for his catch and run for a touchdown after the ball bounced off the hip of the Power receiver.

The Talons defensive strength showed its teeth in the second half forcing and recovering three fumbles, all of which resulted in touchdowns.

"Just when we needed them, our defense stepped it up with three fumble recoveries," said Lee Johnson, head coach.

Wes Mauia, Riddell Defensive Player of the Game, had an impressive night with two sacks in the third and fourth quarters. Eric Crocker started the Talons fourth quarter in the right direction by causing a Pittsburgh fumble. San Antonio kept the momentum going with a rushing touchdown by Chad Cook. Fred Shaw then caught the third onside kick recovery for the night and ran it in for another Talons touchdown. The Talons ended the Power's night 68-52.

The San Antonio Talons next home game is Saturday, May 19 in the Alamodome against the San Jose SaberCats. Kick off is at 7 p.m.

#### Postgame Awards

National Guard MVP of the Game: SA Wes Mauia

Russell Athletic Offensive Player of the Game: SA Aaron Garcia

Riddell Defensive Player of the Game: SA Wes Mauia

JLS Ironman of the Game: Pittsburgh PJ Berry
AFL Playmaker of the Game: SA Pierre Turner

Cutters Catch of the Game: SA Burl Toler with a one-handed catch in the End Zone for a touchdown.

**Spalding Highlight of the Game:** SA Pierre Turner for his onside kick recovery for a touchdown.



SCORING SUMM	1ARY	PIT - SAT
1st 09:20 SAT	DEMOS, Stefan 41 yd field goal	
	7 plays, 4 yards, TOP 5:40	0-3
04:49 PIT	LUCIAN, Mike 2 yd run (BURKHOLDER, Set kick failed)	
	7 plays, 36 yards, TOP 4:31	6 - 3
00:54 SAT	COOK, Chad 10 yd pass from GARCIA, Aaron (DEMOS, Stefan kick failed)	
	4 plays, 40 yards, TOP 3:55	6 - 9
2nd 12:59 PIT	WASHINGTON, Mik 31 yd pass from RANDALL, Bryan (BURKHOLDER, Set kick blocked)	
	3 plays, 46 yards, TOP 2:55	12-9
11:07 SAT	HOLMES, Brent 15 yd pass from GARCIA, Aaron (DEMOS, Stefan kick)	
	2 plays, 42 yards, TOP 1:52	12 - 16
07:13 PIT	TURNER, Oderick 20 yd pass from RANDALL, Bryan (BURKHOLDER, Set kick failed)	
	6 plays, 43 yards, TOP 3:54	18 - 16
06:17 SAT	TURNER, Leslie 6 yd kickoff return (DEMOS, Stefan kick)	
		18 - 23
00:11 PIT	BERRY, P.J. 20 yd pass from RANDALL, Bryan (TURNER, Oderick pass from RANDALL, Bryan)	
	3 plays, 35 yards, TOP 0:20	26 - 23
00:00 SAT	DEMOS, Stefan 41 yd field goal	
	2 plays, 14 yards, TOP 0:11	26 - 26
3rd 13:44 PIT	BERRY, P.J. 41 yd pass from RANDALL, Bryan (RANDALL, Bryan pass failed)	
	2 plays, 46 yards, TOP 1:16	32 - 26
10:19 SAT	TOLER, Burl 19 yd pass from GARCIA, Aaron (DEMOS, Stefan kick)	
	3 plays, 46 yards, TOP 3:25	32 - 33
06:54 SAT	WILLIS, Jason 22 yd pass from GARCIA, Aaron (DEMOS, Stefan kick)	
	1 play, 22 yards, TOP 0:48	32 - 40

#### 2013 Media Guide



05:00 PIT WASHINGTON, Mik 27 yd pass from RANDALL, Bryan (RANDALL, Bryan pass failed)

3 plays, 37 yards, TOP 1:54 38 - 40

00:00 SAT WILSON, Jomo 41 yd pass from GARCIA, Aaron (DEMOS, Stefan kick)

1 play, 41 yards, TOP 0:22 38 - 47

4th 11:05 SAT COOK, Chad 7 yd run (DEMOS, Stefan kick)

3 plays, 26 yards, TOP 2:15 38 - 54

05:39 PIT TURNER, Oderick 6 yd pass from RANDALL, Bryan (RANDALL, Bryan pass failed)

8 plays, 46 yards, TOP 5:26 44 - 54

05:02 SAT SHAW, Fred 4 yd kickoff return (DEMOS, Stefan kick)

44 - 61

O1:00 PIT WASHINGTON, Mik 8 yd pass from RANDALL, Bryan (BERRY, P.J. pass from RANDALL, Bryan)

6 plays, 31 yards, TOP 4:02 52 - 61

00:44 SAT WILSON, Jomo 3 yd pass from GARCIA, Aaron (DEMOS, Stefan kick)

2 plays, 17 yards, TOP 0:16 52 - 68

Kickoff time: 7:05 • End of Game: 9:47 • Total elapsed time: 2:42



### 05/19/2012

TEAM	1st	2nd	3rd	4th	FINAL
San Jose SaberCats	7	14	7	19	47
San Antonio Talons	20	17	21	14	72

#### Talons Slay SaberCats 72-47

SAN ANTONIO – With an impressive display of offensive skills, the San Antonio Talons (7-3) ended the No. 1 San Jose SaberCats (7-3) winning streak by a score of 72-47.

What could best be described as an opportunistic night for San Antonio, the Talons converted every turnover into a touchdown and scored after every onside kick recovery. San Antonio forced four turnovers, two interceptions and two fumbles, and recovered five onside kicks throughout the night.

"We jumped up on them," said Lee Johnson, head coach. "San Jose doesn't get in to many onside kick situations, but we put them in a situation where they pretty much had to, and we capitalized on all of them."

San Antonio's offense led by Arena Bowl XXIV Champion quarterback, Aaron Garcia, developed an early lead in the first quarter, scoring three touchdowns on three possessions and putting up 20 points in just the first 10 minutes of the game. The offense scored on every drive of the game allowing the Talons to maintain the lead throughout the entire game. Garcia, the National Guard MVP of the Game, threw for 141 yards and six touchdowns.

The Talons broke their season high in points for the second consecutive week. Chad Cook had two rushing and one receiving touchdown, while Jomo Wilson, Offensive Player of the Game, and Burl Toler, JLS Ironman of the Game, each scored two touchdowns.

The Talons defense held the SaberCats, who have averaged over 70 points per game this season, to their record low, scoring only 47 points. At the beginning of the second half, San Jose's quarterback, Mark Grieb, had only completed one touchdown pass. Grieb threw for a total of 303 yards and three touchdowns.

San Antonio's defense had a spectacular third quarter allowing only one touchdown and back-to-back interceptions by Fred Shaw and Eric Crocker. Shaw was awarded Spalding Highlight of the Game for his interception, which he ran back 56 yards for a touchdown.

The Talons' win against the SaberCats also set another record allowing them to take over the title of longest winning streak of the season with four consecutive wins.

"The winning streak is awesome, but ideally we're looking ahead to the Arena Bowl," said Johnson. The closer our wins get to the Championship, the better I'll feel, but I'll take it."

The San Antonio Talons play the Utah Blaze next Saturday, May 26 in Utah. The Talons next home game is Saturday, June 16th in the Alamodome against the lowa Barnstormers. Kick off is at 7 p.m.

#### Postgame Awards

National Guard MVP of the Game: SA Aaron Garcia

Russell Athletic Offensive Player of the Game: SA Jomo Wilson

Riddell Defensive Player of the Game: SA Kenny Fontenette

JLS Ironman of the Game: SA Burl Toler

AFL Playmaker of the Game: SJ Hank Edwards

Cutters Catch of the Game: SA Eric Crocker's 3rd quarter catch on the wall



Spalding Highlight of the Game: Fred Shaw's 3rd quarter interception for a touchdown

SCORING SUMM	IARY	SJS -SAT
1st 09:30 SAT	WILSON, Jomo 5 yd pass from GARCIA, Aaron (DEMOS, Stefan kick)	
	8 plays, 38 yards, TOP 5:30	0-7
06:15 SAT	TOLER, Burl 30 yd pass from GARCIA, Aaron (DEMOS, Stefan kick)	
	1 play, 30 yards, TOP 1:16	0 - 14
04:43 SAT	COOK, Chad 14 yd pass from GARCIA, Aaron (DEMOS, Stefan kick failed)	
	1 play, 31 yards, TOP 1:11	0-20
01:35 SJS	EDWARDS, Hank 2 yd run (PERTUIT, Nick kick)	
	5 plays, 30 yards, TOP 3:08	7 - 20
2nd 13:02 SAT	WILSON, Jomo 34 yd pass from GARCIA, Aaron (DEMOS, Stefan kick)	
	5 plays, 46 yards, TOP 3:33	7 - 27
05:05 SJS	KIRTON, Johnie 4 yd run (PERTUIT, Nick kick)	
	1 play, 7 yards, TOP 1:03	14 - 27
04:09 SAT	WILSON, Jomo 2 yd run (DEMOS, Stefan kick)	
	1 play, 2 yards, TOP 0:56	14 - 34
01:00 SJS	ROE, James 8 yd pass from GRIEB, Mark (PERTUIT, Nick kick)	
	5 plays, 45 yards, TOP 3:09	21 - 34
00:41 SAT	DEMOS, Stefan 26 yd field goal	
	4 plays, -1 yard, TOP 0:19	21 - 37
3rd 09:55 SAT	SHAW, Fred 56 yd interception return (DEMOS, Stefan kick)	
		21 - 44
08:36 SAT	COOK, Chad 26 yd run (DEMOS, Stefan kick)	
	1 play, 26 yards, TOP 0:42	21 - 51
05:21 SJS	ROE, James 4 yd pass from GRIEB, Mark (PERTUIT, Nick kick)	
	6 plays, 49 yards, TOP 3:15	28 - 51
02:44 SAT	COOK, Chad 7 yd run (DEMOS, Stefan kick)	
	3 plays, 15 yards, TOP 2:37	28 - 58
4th 13:03 SJS	ROE, James 5 yd pass from GRIEB, Mark (PERTUIT, Nick kick)	
	8 plays, 44 yards, TOP 4:41	35 - 58

#### 2013 Media Guide



11:58 SAT TOLER, Burl 9 yd pass from GARCIA, Aaron (DEMOS, Stefan kick)

1 play, 9 yards, TOP 1:05 35 - 65

08:17 SJS KIRTON, Johnie 1 yd run (GRIEB, Mark pass failed)

6 plays, 41 yards, TOP 3:41 41 - 65

03:13 SAT HOLMES, Brent 8 yd pass from GARCIA, Aaron (DEMOS, Stefan kick)

5 plays, 14 yards, TOP 5:04 41 - 72

00:38 SJS SOUTHWICK, Dann 9 yd run (SOUTHWICK, Dann pass failed)

5 plays, 34 yards, TOP 2:35 47 - 72

Kickoff time: 7:06 • End of Game: 9:50 • Total elapsed time: 2:44

Referee: Chris Snead • Umpire: Oscar Shorten • Linesman: Glen Fucik • Line judge: Brad Rogers • Side judge: Wade Wagner •



05/19/2012

TEAM	1st	2nd	3rd	4th	FINAL	
San Antonio Talons	14	14	14	22	64	
Utah Blaze	14	13	27	7	61	
Talons Extinguish Blaze 64- 61						

SALT LAKE CITY – The San Antonio Talons gained their fifth consecutive win (8-3) against the Utah Blaze (6-5) in a high intensity game by a score of 64-61.

The two teams traded touchdowns for the first half of the game entering halftime with the Talons leading 28-27.

The second half began with back-to-back touchdowns by Utah after they recovered the ball on kickoff. Utah's kickoff to San Antonio bounced off the bar, was recovered, and run in for a touchdown by Tysson Poots.

San Antonio's offense led by Arena Bowl XXIV Champion quarterback, Aaron Garcia, fired back with a touchdown on each possession leading into the fourth quarter. The two teams continued to battle when San Antonio fumbled the ball near the end zone. The Talons defense came to the rescue with an interception by Fred Shaw. Shaw had two interceptions for 24 yards.

With little more than one minute left on the clock, San Antonio had possession of the ball and drove down the field, milking the clock down to 22 seconds before Chad Cook rushed in for their final touchdown.

In the final Utah possession, San Antonio defensive lineman Victor Degrate forced his sixth fumble of the season and Wes Mauia recovered.

San Antonio's offense was systematically diverse and spread out with touchdowns by Mauia, Jomo Wilson, Burl Toler and Chad Cook. Garcia threw for 290 yards, five touchdowns and no interceptions.

The San Antonio Talons head into a bye week. Their next game is against the New Orleans VooDoo on Saturday, June 9 in New Orleans. The Talons' next home game is Saturday, June 16th in the Alamodome against the Iowa Barnstormers. Kickoff is at 7 p.m.

SCORING SUMMARY SAT -UTA

1st 09:25 UTA POOTS, Tysson 9 yd pass from GRADY, Tommy (BROTZMAN, Kyle kick)
3 plays, 47 yards, TOP 1:20 0 - 7

08:15 SAT TOLER, Burl 35 yd pass from GARCIA, Aaron (DEMOS, Stefan kick)

# SAN ANTONIO

		1 play, 35 yards, TOP 0:24	7 - 7
	05:12 UTA	LESUE, Aaron 15 yd pass from GRADY, Tommy (BROTZMAN, Kyle kick)	
		3 plays, 20 yards, TOP 3:04	7 - 14
	00:31 SAT	WILSON, Jomo 11 yd pass from GARCIA, Aaron (DEMOS, Stefan kick)	
		4 plays, 43 yards, TOP 2:37	14 - 14
2nd	12:34 UTA	KAULEINAMOKU, S 36 yd pass from GRADY, Tommy (BROTZMAN, Kyle kick failed)	
		4 plays, 48 yards, TOP 2:15	14 - 20
	07:30 SAT	COOK, Chad 1 yd run (DEMOS, Stefan kick)	
		7 plays, 46 yards, TOP 4:39	21 - 20
	03:44 SAT	COOK, Chad 4 yd run (DEMOS, Stefan kick)	
		3 plays, 19 yards, TOP 1:30	28 - 20
	02:04 UTA	STALLINGS, Ben 1 yd run (BROTZMAN, Kyle kick)	
<b>.</b>	4054 1174	2 plays, 30 yards, TOP 1:06	28 - 27
3rd	12:51 UIA	LESUE, Aaron 11 yd pass from GRADY, Tommy (BROTZMAN, Kyle kick)	00 04
	40.00 LITA	4 plays, 45 yards, TOP 2:58	28 - 34
	12:02 UIA	POOTS, Tysson 8 yd net recovery (BROTZMAN, Kyle kick failed)	28 - 40
	10·40 CAT	WILSON, Jomo 38 yd pass from GARCIA, Aaron (DEMOS, Stefan kick)	20-40
	10.42 JA1	1 play, 38 yards, TOP 0:27	35 - 40
	∩7:∩4 LITΔ	LESUE, Aaron 1 yd pass from GRADY, Tommy (BROTZMAN, Kyle kick)	00-40
	07.04 01A	5 plays, 12 yards, TOP 2:42	35 - 47
	05·15 SAT	WILSON, Jomo 9 yd pass from GARCIA, Aaron (DEMOS, Stefan kick)	00 17
	33.13 3,11	2 plays, 15 yards, TOP 0:59	42 - 47
	02:43 UTA	KAULEINAMOKU, S 19 yd pass from GRADY, Tommy (BROTZMAN, Kyle kick)	
		3 plays, 29 yards, TOP 1:41	42 - 54
4th	06:28 SAT	MAUIA, Wesley 1 yd run (DEMOS, Stefan kick)	
		7 plays, 42 yards, TOP 4:25	49 - 54
	03:40 SAT	TOLER, Burl 4 yd pass from GARCIA, Aaron (RANSOM, Jamar rush)	
		1 play, 4 yards, TOP 0:24	57 - 54
	01:31 UTA	LESUE, Aaron 28 yd pass from GRADY, Tommy (BROTZMAN, Kyle kick)	
		2 plays, 38 yards, TOP 0:46	57 - 61
	00:23 SAT	COOK, Chad 1 yd run (DEMOS, Stefan kick)	
		5 plays, 15 yards, TOP 0:37	64 - 61

Kickoff time: 7:06 • End of Game: 9:47 • Total elapsed time: 2:41
Referee: Scott Vaughn • Umpire: Scott Brown • Linesman: Adam Savoie • Line judge: RG Detillier • Back judge: Al Moore • Side judge: Folayan Kindred •



### 06/09/2012

TEAM	1st	2nd	3rd	4th	FINAL
San Antonio Talons	14	10	14	15	53
New Orleans VooDoo	14	9	14	9	46

### Talons Extend Winning Streak, Beat VooDoo 53-46

NEW ORLEANS – The Talons (9-3) extended their winning streak to six in a row on Saturday night in New Orleans against the VooDoo (5-7). The Talons' 53-46 victory came as a present for Coach Lee Johnson, who celebrated his birthday the same night.

New Orleans' efforts to tie the game in a 55 second drive fell short against San Antonio's defense. VooDoo quarterback, Kurt Rocco, attempted to score after a 7-yard gain by receiver Quorey Payne. However, Payne was tackled against the wall by Talons defensive back Kenny Fontenette with no time left on the clock.

The Talons showcased a strong offense early in the game as Arena Bowl XXIV Champion quarterback, Aaron Garcia completed a 10-yard touchdown pass to Jomo Wilson to tie the game at 7-7. The first quarter continued to be neck and neck as the half ended with the VooDoo and Talons tied at 14-14.

After matching the first two touchdowns, the Talons created a lead in the second quarter by stopping the VooDoo offense from scoring and kicking a field goal.

In the second half of the game, Garcia completed a 38-yard touchdown pass to Wilson giving the Talons an eightpoint lead over the VooDoo. Rocco and receiver, Josh Bush made two touchdown connections putting the VooDoo up by one point at the end of the third quarter.

In the final quarter of the game, Garcia connected with Jomo Wilson and completed a two-point conversion pass to Brent Holmes to take back the lead by 7 points. Garcia finished the game completing five touchdowns for 266 yards. Chad Cook had two rushing touchdowns, Wilson led the receivers with three touchdowns and Burl Toler had two touchdowns.

New Orleans took several shots down the field towards the end zone to tie the game, but San Antonio's defense successfully stopped their final drive just short, ending the game on the 1-yard line.

The San Antonio Talons head home to San Antonio to take on the Iowa Barnstormers on Saturday, June 16 in the Alamodome. Kickoff is at 7 p.m.



SCORING SUMM	IARY	SAT - NOV
1st 12:43 NOV	PAYNE, Quorey 21 yd pass from ROCCO, Kurt (MARFUGGI, Phil kick)	
	3 plays, 20 yards, TOP 2:17	0 - 7
09:17 SAT	WILSON, Jomo 10 yd pass from GARCIA, Aaron (DEMOS, Stefan kick)	
	5 plays, 32 yards, TOP 2:57	7 - 7
07:25 NOV	CASTILE, L.J. 37 yd pass from ROCCO, Kurt (MARFUGGI, Phil kick)	
	1 play, 32 yards, TOP 0:51	7 - 14
05:02 SAT	TOLER, Burl 9 yd pass from GARCIA, Aaron (DEMOS, Stefan kick)	
0   00 E4 NOV	3 plays, 38 yards, TOP 1:36	14 - 14
2nd 09:51 NOV	MARFUGGI, Phil 23 yd field goal	44 47
	13 plays, 38 yards, TOP 9:25	14 - 17
UD:38 5A1	COOK, Chad 9 yd run (DEMOS, Stefan kick)	21 - 17
U3:37 NIU//	5 plays, 39 yards, TOP 3:03 BUSH, Josh 9 yd pass from ROCCO, Kurt (MARFUGGI, Phil kick failed)	21-17
00.07 1101	3 plays, 45 yards, TOP 2:16	21 - 23
00:00 SAT	DEMOS, Stefan 19 yd field goal	C1-C0
00.00 UAT	2 plays, 15 yards, TOP 0:09	24 - 23
3rd 12:42 SAT	WILSON, Jomo 38 yd pass from GARCIA, Aaron (DEMOS, Stefan kick)	L 1 L0
	3 plays, 47 yards, TOP 2:07	31 - 23
10:30 NOV	BUSH, Josh 16 yd pass from ROCCO, Kurt (MARFUGGI, Phil kick)	
	3 plays, 46 yards, TOP 1:47	31 - 30
06:25 SAT	COOK, Chad 2 yd run (DEMOS, Stefan kick)	
	5 plays, 39 yards, TOP 3:15	38 - 30
04:22 NOV	BUSH, Josh 30 yd pass from ROCCO, Kurt (MARFUGGI, Phil kick)	
	2 plays, 34 yards, TOP 1:18	38 - 37
4th 13:47 NOV	BUSH, Josh 20 yd pass from ROCCO, Kurt (MARFUGGI, Phil kick failed)	
	1 play, 20 yards, TOP 0:28	38 - 43
10:03 SAT	TOLER, Burl 21 yd pass from GARCIA, Aaron (DEMOS, Stefan kick)	
	5 plays, 39 yards, TOP 2:59	45 - 43
UU:57 NOV	MARFUGGI, Phil 25 yd field goal	45 40
	11 plays, 37 yards, TOP 8:21	45 - 46
00:49 SAT	WILSON, Jomo 17 yd pass from GARCIA, Aaron (HOLMES, Brent pass from GARCIA, Aaron)	
	1 play, 17 yards, TOP 0:06	53 - 46
Kickoff time: 7:Ω5	• End of Game: 9:49 • Total elapsed time: 2:44	55 ,5

Kickoff time: 7:05 • End of Game: 9:49 • Total elapsed time: 2:44

Referee: Joe Pester • Umpire: Chad Bowers • Linesman: Marc Bovos • Line judge: Brad Rogers • Back judge: Derrick Rhone • Side judge: Mark Bailey • Scorer: Richie Weaver •



# 06/16/2012

TEAM	1st	2nd	3rd	4th	FINAL
Iowa Barnstormers	7	14	7	7	35
San Antonio Talons	23	14	14	6	57

#### Talons Continue Dominance, Extend Winning Streak to Seven 57 - 35

SAN ANTONIO – The Talons (10-3) showed no mercy to the visiting lowa Barnstormers (5-8) defeating them 57-35 and extending their league-best winning streak to seven in a row on Saturday night in the Alamodome.

The Talons drew first blood with a 2-yard rushing touchdown by Chad Cook. Their early lead was assisted by the defense when a sack by Jon Williams, Riddell Defensive Player of the Game, resulted in a fumble and safety for the Talons, bringing the score to 16-7.

San Antonio's impressive offense led by Arena Bowl XXIV Champion quarterback and Russell Offensive Player of the Game, Aaron Garcia, managed to lead by at least one touchdown throughout the entire game. Garcia threw for seven touchdowns, 252 yards and no interceptions. Garcia, "Loco Ocho," and Wilson's most impressive "Ocho to Jomo" connection of the night came when Garcia threw a touchdown pass to Wilson with two seconds left on the clock bringing the score to 37-21 going into the second half.

lowa attempted to make a comeback in the second half by scoring on their first drive. However, the Talons answered with touchdown after touchdown and continued their seemingly unstoppable momentum through the end.

The Talons defense stopped the Barnstormers on their next two drives and their offense continued to rack up points. The Talons defense had two interceptions. Jamar Ransom and Eric Crocker, who was awarded the Cutters Catch of the Game, both helped seal the fate of the Barnstormers with notable interceptions.

Touchdowns were spread throughout San Antonio's striking offense. Brent Holmes, JLS Ironman of the Game, and Burl Toler both scored two touchdowns each. Jomo Wilson, National Guard MVP of the Game and AFL Playmaker of the Game, scored three touchdowns.

The Talons ended the game by bringing in back-up quarterback, Steven Sheffield, who was just shy of completing a final touchdown before the clock ran out.

The Talons leave the Alamo City and head to Tampa to face the Tampa Storm on Saturday, June 23. The Talons' next home game is Saturday, June 30 in the Alamodome against the Kansas City Command. Kickoff is at 7 p.m.



### Postgame Awards

National Guard MVP of the Game: SA Jomo Wilson

Russell Athletic Offensive Player of the Game: SA Aaron Garcia

Riddell Defensive Player of the Game: SA Jon Williams

JLS Ironman of the Game: SA Brent Holmes AFL Playmaker of the Game: SA Jomo Wilson

Cutters Catch of the Game: SA Jomo Wilson's touchdown reception on the last play before halftime

Spalding Highlight of the Game: SA Eric Crocker's diving interception in the fourth quarter

<b>SCORING SUMM</b>	IARY	IOW -SAT
1st 09:31 SAT	COOK, Chad 2 yd run (DEMOS, Stefan kick)	
	8 plays, 45 yards, TOP 5:29	0 - 7
07:16 IOW	TAYLOR, Collin 32 yd pass from RATERINK, J.J. (CAMAY, Craig kick)	
	3 plays, 42 yards, TOP 2:15	7 - 7
04:45 SAT	, , , , , , , , , , , , , , , , , , , ,	
	3 plays, 25 yards, TOP 2:31	7 - 14
03:25 SAT	WILLIAMS, Jon safety	7 40
00.00.047		7 - 16
00:00 SAT	WILSON, Jomo 20 yd pass from GARCIA, Aaron (DEMOS, Stefan kick)	7 00
0 1 00 00 10/1/	4 plays, 45 yards, TOP 3:25	7 - 23
2na 09:22 10VV	MANUEL, Xavier 1 yd run (CAMAY, Craig kick)	14 - 23
UD:OU CAT	8 plays, 42 yards, TOP 5:38	14-23
US.SE SAT	HOLMES, Brent 3 yd pass from GARCIA, Aaron (DEMOS, Stefan kick)  8 plays, 45 yards, TOP 5:43	14 - 30
nn·55 in\//	RATERINK, J.J. 5 yd run (CAMAY, Craig kick)	14-00
00.00 1044	5 plays, 47 yards, TOP 2:44	21 - 30
00:00 SAT	WILSON, Jomo 8 yd pass from GARCIA, Aaron (DEMOS, Stefan kick)	2. 33
33.33 3	6 plays, 44 yards, TOP 0:55	21 - 37
3rd 07:47 IOW	THOMAS, Marco 3 yd pass from RATERINK, J.J. (CAMAY, Craig kick)	
	10 plays, 45 yards, TOP 7:13	28 - 37
05:12 SAT	WILSON, Jomo 13 yd pass from GARCIA, Aaron (DEMOS, Stefan kick)	
	3 plays, 47 yards, TOP 2:35	28 - 44
00:04 SAT	HOLMES, Brent 3 yd pass from GARCIA, Aaron (DEMOS, Stefan kick)	
	3 plays, 12 yards, TOP 2:43	28 - 51
4th 11:24 SAT	TOLER, Burl 19 yd pass from GARCIA, Aaron (DEMOS, Stefan kick failed)	
	1 play, 19 yards, TOP 0:34	28 - 57
05:13 IOW	SCHMIDT, Jesse 7 yd pass from RATERINK, J.J. (CAMAY, Craig kick)	
	7 plays, 48 yards, TOP 6:11	35 - 57

Kickoff time: 7:05 • End of Game: 9:30 • Total elapsed time: 2:25

Referee: Larry Smith • Umpire: Brad O'Hara • Linesman: Kell Saalfeld • Line judge: Paul Engelberts • Side judge: Jason

Fagan •

Military Appreciation Night.



## 06/23/2012

TEAM	1st	2nd	3rd	4th	FINAL
San Antonio Talons	13	30	14	20	77
Tampa Bay Storm	14	7	14	2	56

### Talons On a Roll, Beat Storm for Eighth Straight Win 77-56

TAMPA, FLA. – The Talons (11-3) built a 21-point halftime lead and continued the momentum through the rest of the game, to defeat the Tampa Bay Storm (6-8) by a 77-56 score in the Tampa Bay Times Forum on Saturday night.

San Antonio's victory marks their eighth consecutive win. The Talons also became the first team to defeat the Storm in their arena and put an end to Tampa's undefeated home record.

San Antonio's offense, led by Aaron Garcia, broke its season record for the most points scored in a game. Garcia, who threw for eight touchdowns and 259 yards, continued to use his group of talented receivers by spreading touchdown passes around. Jomo Wilson ended the night with four touchdowns, Jason Willis had three touchdowns, Burl Toler, Derek Lee and Jamar Ransom each had one touchdown.

The Talons created an early lead with an interception and a recovered fumble by Dwight Mclean. Both defensive turnovers were directly followed by Talons' touchdowns to create a 50-21 lead going into halftime.

Tampa attempted a comeback at the beginning of the third quarter by scoring two touchdowns to bring the score to 50-35. Nick Hill finished the game with five touchdowns and 353 yards. However, the Talons answered each time to close the game with a final touchdown run on kickoff return by Wilson. The Talons passed on the field goal attempt and let the clock expire to end the game.

The San Antonio Talons head home to take on the Kansas City Command on Saturday, June 30 in the Alamodome. Kickoff is at 8 p.m.

SCORING SUMM	IARY	SAT-TBY
1st 09:38 TBY	JACKSON, Amari 2 yd pass from HILL, Nick (BONGARRA, Juan kick)	
	7 plays, 40 yards, TOP 5:22	0 - 7
07:32 SAT	TOLER, Burl 43 yd pass from GARCIA, Aaron (DEMOS, Stefan kick failed)	
	2 plays, 48 yards, TOP 1:31	6 - 7
03:30 TBY	FAGG, DeCody 26 yd pass from HILL, Nick (BONGARRA, Juan kick)	



			5 plays, 45 yards, TOP 3:29	6 - 14
	00:55	SAT	WILSON, Jomo 17 yd pass from GARCIA, Aaron (DEMOS, Stefan kick)	
			4 plays, 44 yards, TOP 2:20	13 - 14
2nd	07:21	SAT	WILLIS, Jason 3 yd pass from GARCIA, Aaron (DEMOS, Stefan kick)	
			8 plays, 45 yards, TOP 5:06	20 - 14
	05:30	SAT	WEIVODA, Mark safety	
				22 - 14
	02:33	SAT	WILSON, Jomo 18 yd pass from GARCIA, Aaron (DEMOS, Stefan kick)	
			5 plays, 45 yards, TOP 3:09	29 - 14
	01:24	SAT	WILSON, Jomo 8 yd pass from GARCIA, Aaron (DEMOS, Stefan kick)	
			2 plays, 8 yards, TOP 0:57	36 - 14
	00:41	TBY	JACKSON, Amari 3 yd pass from HILL, Nick (BONGARRA, Juan kick)	
	00.00	0.4.	3 plays, 9 yards, TOP 0:27	36 - 21
	00:30	SAT	WILLIS, Jason 3 yd pass from GARCIA, Aaron (DEMOS, Stefan kick)	40.04
OI	40.00	CAT	2 plays, 6 yards, TOP 0:11	43 - 21
3ra	10:33	SAT	WILLIS, Jason 7 yd pass from GARCIA, Aaron (DEMOS, Stefan kick)	50 - 21
	05:17	TDV	6 plays, 45 yards, TOP 4:27 RODRIGUEZ, Prechae 8 yd pass from HILL, Nick (BONGARRA, Juan kick)	30-21
	05.17	тот	7 plays, 38 yards, TOP 5:04	50 - 28
	<b>Π1</b> -53	TRY	JACKSON, Amari 27 yd pass from HILL, Nick (BONGARRA, Juan kick)	30-20
	01.50	וטו	1 play, 27 yards, TOP 0:22	50 - 35
	nn·43	SAT	WILSON, Jomo 10 yd pass from GARCIA, Aaron (DEMOS, Stefan kick)	00 00
	00.10	<b>Ο</b> , τ.	1 play, 10 yards, TOP 1:15	57 - 35
4th	14:31	SAT	RANSOM, Jamar 1 yd run (DEMOS, Stefan kick)	
			1 play, 2 yards, TOP 0:29	64 - 35
	08:37	TBY	KALEITA, Tom 1 yd run (BONGARRA, Juan kick)	
			8 plays, 48 yards, TOP 5:17	64 - 42
	07:27	SAT	LEE, Derek 15 yd fumble recovery (DEMOS, Stefan kick)	
			2 plays, 48 yards, TOP 1:03	71 - 42
	05:08	TBY	HILL, Nick 14 yd run (BONGARRA, Juan kick)	
			2 plays, 17 yards, TOP 1:29	71 - 49
	00:07	TBY	HILL, Nick 13 yd run (BONGARRA, Juan kick)	
			6 plays, 45 yards, TOP 1:15	71 - 56
	00:00	SAT	WILSON, Jomo 56 yd kickoff return	
				77 - 56

Kickoff time: 7:35 • End of Game: 10:40 • Total elapsed time: 3:05
Referee: Dave Cutaia • Umpire: Al Granado • Linesman: Ken Leffle • Line judge: Terri Valenti • Back judge: John Jenkins • Side judge: Mike Arronian • Scorer: Shannon Harris •



## 06/30/2012

TEAM	1st	2nd	3rd	4th	FINAL
Kansas City Command	7	13	14	14	48
San Antonio Talons	20	10	14	14	58

### Talons Secure Playoff Position with Victory 58 - 48

SAN ANTONIO – The San Antonio Talons (12-3) successfully secured their position in the Arena Football League playoffs with a 58-48 victory against the Kansas City Command on Saturday, June 30.

The Talons started their momentum early in the game by scoring a touchdown on the opening kickoff. Jomo Wilson returned the kickoff bring the score to 7-0 after the first play. Wilson, the National Guard MVP of the Game, ended with two touchdown receptions for 75 yards.

Aaron Garcia, Russell Athletic Offensive Player of the Game, showcased his versatile receiving selection by spreading touchdowns around throughout the night. In addition to Wilson's two, Jason Willis had one touchdown for 74 yards, Burl Toler had two touchdowns for 75 yards, and Derek Lee had two touchdowns for 28 yards. Lee's most remarkable touchdown of the night, gaining him the Cutters Catch of the Game, came late in the second quarter with a remarkable catch over the wall to increase the Talons' lead 27-13.

Garcia threw for seven touchdowns, 253 yards and no interceptions. Kansas City's quarterback, Zach Eskridge threw for three touchdowns, 261 yards and no interceptions.

However, the Commands' efforts weren't enough to beat the Talons hungry defense. San Antonio's defense impressed with notable tackles by Jamar Ransom and Victor Degrate, Riddell Defensive Player of the Game.

The Talons' victory secures a playoff berth on either Friday, July 27 or Saturday, July 28. If the Talons' continue to advance their now nine-game winning streak, they will potentially host their first round playoff game in San Antonio in the Alamodome.

The Talons take on the Chicago Rush in Chicago on Sunday, July 1. The Talons' final home game is Friday, July 13 in the Alamodome against the Arizona Rattlers. Kickoff is at 7 p.m.

### Postgame Awards

National Guard MVP of the Game: SA Jomo Wilson

Russell Athletic Offensive Player of the Game: SA Aaron Garcia

Riddell Defensive Player of the Game: SA Victor Degrate

JLS Ironman of the Game: SA Burl Toler

AFL Playmaker of the Game: SA Stephan Demos

Cutters Catch of the Game: SA Derek Lee catch over the wall in the 3<sup>rd</sup> quarter

Spalding Highlight of the Game: SA 1st Kick return of the game run in for a touchdown by Jomo Wilson



<b>SCORING SUMN</b>		KCY -SAT
1st 14:11 SAT	WILSON, Jomo 56 yd kickoff return (DEMOS, Stefan kick)	
		0 - 7
11:23 KCY	PARKER, Samie 8 yd run (WILHOIT, James kick)	
	3 plays, 32 yards, TOP 2:48	7 - 7
10:10 SAT	TOLER, Burl 45 yd pass from GARCIA, Aaron (DEMOS, Stefan kick failed)	
00.40.04	1 play, 45 yards, TOP 1:13	7 - 13
UU:42 SAT	WILLIS, Jason 8 yd pass from GARCIA, Aaron (DEMOS, Stefan kick)	7 00
0-4 00-E4 I/CV	7 plays, 40 yards, TOP 4:53	7 - 20
2Na 08:31 KGY	CHAMBERS, Jacki 2 yd run (WILHOIT, James kick failed) 9 plays, 45 yards, TOP 6:51	13 - 20
UN:NE EVI	LEE, Derek 3 yd pass from GARCIA, Aaron (DEMOS, Stefan kick)	13-20
04.40 JAT	5 plays, 44 yards, TOP 4:05	13 - 27
nn∙21 KCY	SMITH, Bret 5 yd pass from ESKRIDGE, Zach (WILHOIT, James kick)	10 L7
00.E1 101	8 plays, 45 yards, TOP 4:25	20 - 27
00:00 SAT	DEMOS, Stefan 33 yd field goal	
	5 plays, 12 yards, TOP 0:21	20 - 30
3rd 12:17 KCY	SMITH, Bret 8 yd pass from ESKRIDGE, Zach (WILHOIT, James kick)	
	3 plays, 7 yards, TOP 2:43	27 - 30
06:27 SAT	LEE, Derek 7 yd pass from GARCIA, Aaron (DEMOS, Stefan kick)	
	6 plays, 45 yards, TOP 5:50	27 - 37
03:54 KCY	CHAMBERS, Jacki 2 yd run (WILHOIT, James kick)	
	3 plays, 45 yards, TOP 2:33	34 - 37
01:00 SAT	TOLER, Burl 23 yd pass from GARCIA, Aaron (DEMOS, Stefan kick)	
	4 plays, 46 yards, TOP 2:54	34 - 44
4th 13:38 KCY	PARKER, Samie 9 yd pass from ESKRIDGE, Zach (WILHOIT, James kick)	
4440.04	2 plays, 19 yards, TOP 2:22	41 - 44
11:13 SAT	WILSON, Jomo 22 yd pass from GARCIA, Aaron (DEMOS, Stefan kick)	44 54
0450 1/0	3 plays, 45 yards, TOP 2:25	41 - 51
U4:58 KUY	MANN, Victor 7 yd run (WILHOIT, James kick)	48 - 51
U3·31 CVT	9 plays, 28 yards, TOP 6:15 WILSON, Jomo 49 yd pass from GARCIA, Aaron (DEMOS, Stefan kick)	40 - U I
טט.בו טאו	1 play, 48 yards, TOP 1:37	48 - 58
koff time: 7:06 • En	d of Game: 9:43 • Total elapsed time: 2:38	<del>-1</del> 0 - 30
	• Umpire: Al Granado • Linesman: Ken Leffle • Line judge: Terri Valenti • S	Side iudae:

Kickoff time: 7:06 • End of Game: 9:43 • Total elapsed time: 2:38
Referee: Dave Cutaia • Umpire: Al Granado • Linesman: Ken Leffle • Line judge: Terri Valenti • Side judge: Mike Aaronian •



# 07/8/2012

TEAM	1st	2nd	3rd	4th	FINAL
San Antonio Talons	7	20	14	20	61
Chicago Rush	13	14	20	7	54

SCORING SUMMARY SAT-0	CHI
1st 14:47 CHI GRAY, Reggie 56 yd. kickoff return (HOUSTON, Joe kick)	
0 - 7	7
11:53 SAT WILSON, Jomo 25 yd. pass from GARCIA, Aaron (DEMOS, Stefan kick)	
4 plays, 45 yards, TOP 2:17 7 - 7	7
02:57 CHI DRONE, Luke 2 yd. run (HOUSTON, Joe kick failed)	
7 plays, 45 yards, TOP 4:17 7 - 1	3
2nd 12:04 SAT WILSON, Jomo 7 yd. pass from GARCIA, Aaron (DEMOS, Stefan kick)	
9 plays, 28 yards, TOP 5:18 14 - 1	13
08:15 CHI PERRY, Jared 39 yd. pass from MICHNA, Russ (HOUSTON, Joe kick)	
5 plays, 45 yards, TOP 3:19 14 - 2	20
02:19 SAT WILSON, Jomo 24 yd. pass from GARCIA, Aaron (DEMOS, Stefan kick failed)	
6 plays, 47 yards, TOP 5:19 20 - 2	20
01:28 CHI PERRY, Jared 28 yd. pass from MICHNA, Russ (HOUSTON, Joe kick)	
1 play, 28 yards, TOP 0:35 20 - 2	27
00:57 SAT LEE, Derek 10 yd. kickoff return (DEMOS, Stefan kick)	
27 - 8	27
3rd 09:45 SAT LEE, Derek 8 yd. pass from GARCIA, Aaron (DEMOS, Stefan kick)	
8 plays, 47 yards, TOP 5:15 34 - 2	27
06:42 CHI PERRY, Jared 31 yd. pass from MICHNA, Russ (HOUSTON, Joe kick)	
4 plays, 42 yards, TOP 3:05 34 - 3	34
05:37 CHI GRAY, Reggie 34 yd. pass from MICHNA, Russ (HOUSTON, Joe kick)	
1 play, 34 yards, TOP 0:27 34 - 4	41



04:01 SAT WILLIS, Jason 32 yd. pass from GARCIA, Aaron (DEMOS, Stefan kick)

2 plays, 45 yards, TOP 1:07 41 - 41

02:06 CHI HAMILTON, Marqu 29 yd. pass from MICHNA, Russ (HOUSTON, Joe kick failed)

2 plays, 37 yards, TOP 1:18 41 - 47

4th 13:06 SAT WILSON, Jomo 15 yd. pass from GARCIA, Aaron (DEMOS, Stefan kick failed)

5 plays, 45 yards, TOP 3:22 47 - 47

11:18 CHI PAYNE, J.J. 25 yd. pass from MICHNA, Russ (HOUSTON, Joe kick)

2 plays, 45 yards, TOP 1:14 47 - 54

08:45 SAT WILLIS, Jason 5 yd. pass from GARCIA, Aaron (DEMOS, Stefan kick)

3 plays, 14 yards, TOP 1:56 54 - 54

01:15 SAT COOK, Chad 3 yd. run (DEMOS, Stefan kick)

2 plays, 15 yards, TOP 2:02 61 - 54

Kickoff time: 3:00 • End of Game: 5:37 • Total elapsed time: 2:37

Referee: Dave Cutaia • Umpire: Al Granado • Linesman: Ken Leffle • Line judge: Terri Valenti • Back

judge: John Jenkins • Side judge: Jim Corpora • Scorer: Marc Grossman •



## 07/13/2012

TEAM	1st	2nd	3rd	4th	FINAL
Arizona Rattlers	17	31	0	13	61
San Antonio Talons	21	14	13	14	62

Talons Beat Rattlers 62 - 61

SAN ANTONIO - The Talons (14-3) proclaimed their dominance in the league and beat the Rattlers (12-5) 62-61 to extend their winning streak to 11 consecutive victories on Saturday night in the Alamodome.

The two teams first matchup this season resulted in a 68-34 Talons' loss on April 22 in Arizona.

This win not only reconciles the Talons' former defeat, but secures their No. 1 position in the rankings, and a home field advantage for the first and second round of the playoffs.

"It means a lot to the city and the franchise to be able to host two playoff games here," Jamar Ransom, linebacker said.

The game opened with the two teams trading touchdowns and penalties. Throughout the first half of the game, tempers flared causing multiple fights, unsportsmanlike conduct and unnecessary roughness penalties.

Arizona totaled 17 penalties for the night costing the Rattlers 126 yards, while San Antonio received 13 penalties totaling 77 yards. The teams battled back and forth until the last minute of the second quarter when San Antonio fumbled on a kickoff return, and Arizona returned the ball for a touchdown to bring the score to 35-45. The Talons then missed a field goal attempt leaving no time left on the clock, but a penalty during that play gave Arizona the ball back for one additional down. The Rattlers' kicker, Chris Gould, kicked a 19-yard field goal to bring the score to 35-48 going into halftime.

The Talons answered in the third quarter with back-to-back touchdowns. San Antonio's defense held Arizona from scoring a single point for the entire quarter. Wes Mauia tallied another sack for the season against quarterback Nick Davila, who threw for five touchdowns, 313 yards, and two interceptions.

San Antonio's defense was essential in the last quarter of the game with interceptions by Dwight Mclean and another by Kenny Fontenette, Riddell Defensive Player of the Game.

The game's nail-biter ending came as San Antonio missed their second field goal attempt of the night. Arizona received the ball and quickly marched downfield for a touchdown to bring the score to 62-61. The Rattlers' attempted a two-point conversion to tie the game, but was stopped by the Talons defense. San Antonio received the ball and ran one final play up the middle of the field to let the clock expire and lock up the win.

"In this game of arena football and in as many years as I've been a part of it, I've been in a lot of battles similar to this," Aaron Garcia said, "But with the significance of playing for home field advantage here in San Antonio in our first year here, that made this win tonight extra special."

Garcia, National Guard MVP of the game, threw for seven touchdowns, 307 yards and one interception. Garcia judiciously spread plays to his receivers. Jason Willis, Russell Athletic Offensive Player of the Game, had three touchdowns; Derek Lee had one touchdown, Jomo Wilson, AFL Playmaker of the Game, had two touchdowns and Tank Cook had one touchdown.

The Talons' final regular season game is in Iowa, Saturday, July 21 against the Iowa Barnstormers. The Talons' next home game is the first playoff game on Friday, July 27<sup>th</sup> in the Alamodome. Kickoff is at 7 p.m.



SCO	RING SUMM	1ARY	ARI -SAT
1st	12:43 SAT	WILLIS, Jason 17 yd pass from GARCIA, Aaron (DEMOS, Stefan kick)	
		3 plays, 45 yards, TOP 2:17	0 - 7
	10:59 ARI	ROGERS, Sir Vin 30 yd pass from DAVILA, Nick (GOULD, Chris kick)	
		2 plays, 30 yards, TOP 1:44	7 - 7
	07:59 ARI	BROWN, Arkeith 33 yd interception return (GOULD, Chris kick)	
			14 - 7
	05:38 SAT	WILLIS, Jason 8 yd pass from GARCIA, Aaron (DEMOS, Stefan kick)	
		3 plays, 43 yards, TOP 2:21	14 - 14
	00:37 ARI	GOULD, Chris 27 yd field goal	
		8 plays, 17 yards, TOP 5:01	17 - 14
	00:00 SAT	WILSON, Jomo 55 yd kickoff return (DEMOS, Stefan kick)	
			17 - 21
2nd	12:05 ARI	GEATHERS, Jason 12 yd pass from DAVILA, Nick (GOULD, Chris kick)	
		4 plays, 25 yards, TOP 2:55	24 - 21
	09:42 SAT	WILLIS, Jason 34 yd pass from GARCIA, Aaron (DEMOS, Stefan kick)	
		3 plays, 34 yards, TOP 2:23	24 - 28
	05:57 SAT	COOK, Chad 21 yd pass from GARCIA, Aaron (DEMOS, Stefan kick)	
		4 plays, 43 yards, TOP 3:03	24 - 35
	02:47 ARI	DAVILA, Nick 1 yd run (GOULD, Chris kick)	04 05
	00.07 ADI	4 plays, 47 yards, TOP 3:10	31 - 35
	00:27 ARI	,	00 05
	00.00 ADI	3 plays, 6 yards, TOP 0:28	38 - 35
	00:20 ARI		4E 0E
		1 play, 9 yards, TOP 0:07	45 - 35
	00:00 ARI	GOULD, Chris 19 yd field goal  1 play, 0 yards, TOP 0:01	48 - 35
Grd	na:na ext	RANSOM, Jamar 1 yd run (DEMOS, Stefan kick)	40-33
oi u	03.03 3A1	5 plays, 13 yards, TOP 3:34	48 - 42
	Π1·5/I SΛΤ	WILSON, Jomo 9 yd pass from GARCIA, Aaron (DEMOS, Stefan kick failed)	40 - 46
	01.54 5A1	1 play, 9 yards, TOP 0:18	48 - 48
4th	1∩·31 S∆T	WILSON, Jomo 4 yd pass from GARCIA, Aaron (DEMOS, Stefan kick)	40 40
1011	10.01 0.1	5 plays, 48 yards, TOP 3:49	48 - 55
	Ω7:3Ω SΔT	LEE, Derek 24 yd pass from GARCIA, Aaron (DEMOS, Stefan kick)	10 00
	C7.00 C7.11	2 plays, 44 yards, TOP 1:13	48 - 62
	01:46 ARI	PURIFY, Maurice 2 yd pass from DAVILA, Nick (GOULD, Chris kick)	
	/ 1111	9 plays, 43 yards, TOP 5:44	55 - 62
	00:13 ARI	PURIFY, Maurice 10 yd pass from DAVILA, Nick (DAVILA, Nick pass failed)	- <b>-</b>
		5 plays, 44 vards, TOP 0:31	61 - 62



Kickoff time: 7:35 • End of Game: 10:33 • Total elapsed time: 2:58

Referee: Steve Strimling • Umpire: Scott Brown • Linesman: Glen Fucik • Line judge: Brad Rogers • Back judge: Jim

Corpora • Side judge: Wade Wagner •

## 2012 Game Recaps

## 07/13/2012

TEAM	1st	2nd	3rd	4th	FINAL
San Antonio Talons	21	14	14	14	63
Iowa Barnstormers	21	28	14	3	68

DES MOINES, lowa- The Talons (14-4) ended their 11-game win streak in the final regular season game after a last-second loss against the lowa Barnstormers (7-11) on Saturday, July 21 in lowa.

The game was a quarterback duel. Aaron Garcia completed 23 passes for 361 yards and eight touchdowns. Garcia's counterpart, JJ Raterink completed 27 passes for 350 yards and eight touchdowns. Raterink's final touchdown pass of the night broke the team record for most touchdown passes in a season at 93, a record previously held by Garcia.

San Antonio's offense scored on every drive of the night. Wide receiver, Jason Willis caught four touchdown passes for 162 yards. Jomo Wilson caught two touchdown passes for 119 yards, and Derek Lee had two touchdown receptions for 56 yards.

After allowing 49 points in the first half of the game, the Talon's defense pulled together to stop the Barnstormers in the second half allowing the offense room to score and tie the game 63-63 with 1:04 left on the clock.

The Talons attempted to regain control of the ball with an onside kick in the fourth quarter, but it was ruled lowa's ball after a penalty against the Talons for touching the ball on the 9-yard line. The Barnstormers took their time with the next two plays to let the clock run down to one second.

As the clock expired, the Barnstormers kicked an 18-yard field goal to end the game.

<b>SCORING SUMM</b>	IARY	ARI -SAT
1st 12:43 SAT	WILLIS, Jason 17 yd pass from GARCIA, Aaron (DEMOS, Stefan kick)	
	3 plays, 45 yards, TOP 2:17	0 - 7
10:59 ARI	ROGERS, Sir Vin 30 yd pass from DAVILA, Nick (GOULD, Chris kick)	
	2 plays, 30 yards, TOP 1:44	7 - 7
07:59 ARI	BROWN, Arkeith 33 yd interception return (GOULD, Chris kick)	



				14 - 7
	05:38	SAT	WILLIS, Jason 8 yd pass from GARCIA, Aaron (DEMOS, Stefan kick)	
			3 plays, 43 yards, TOP 2:21 1	4 - 14
	00:37	ARI	GOULD, Chris 27 yd field goal	
			8 plays, 17 yards, TOP 5:01 1	7 - 14
	00:00	SAT	WILSON, Jomo 55 yd kickoff return (DEMOS, Stefan kick)	
			1	7 - 21
2nd	12:05	ARI	GEATHERS, Jason 12 yd pass from DAVILA, Nick (GOULD, Chris kick)	
			4 plays, 25 yards, TOP 2:55 2	24 - 21
	09:42	SAT	WILLIS, Jason 34 yd pass from GARCIA, Aaron (DEMOS, Stefan kick)	
			, , , , , ,	24 - 28
	05:57	SAT	COOK, Chad 21 yd pass from GARCIA, Aaron (DEMOS, Stefan kick)	
				24 - 35
	02:47	ARI	DAVILA, Nick 1 yd run (GOULD, Chris kick)	
				31 - 35
	00:27	AHI	ARMSTRONG, Odie 1 yd run (GOULD, Chris kick)	
	00.00	A D.		38 - 35
	00:20	AHI	REED, Kerry 9 yd pass from DAVILA, Nick (GOULD, Chris kick)	
	00.00	Λ DI		15 - 35
	00:00	AHI	GOULD, Chris 19 yd field goal	10 05
Ond	00:00	CVI		18 - 35
Siu	ບອ.ບອ	JAI	RANSOM, Jamar 1 yd run (DEMOS, Stefan kick)  5 plays, 13 yards, TOP 3:34 4	18 - 42
	<b>Ω1.5</b> /	CVI	WILSON, Jomo 9 yd pass from GARCIA, Aaron (DEMOS, Stefan kick failed)	10 - 42
	01.54	JAI		18 - 48
/lth	10.31	SAT	WILSON, Jomo 4 yd pass from GARCIA, Aaron (DEMOS, Stefan kick)	+U - <del>4</del> U
701	10.01	UAI		18 - 55
	n7:30	SAT	LEE, Derek 24 yd pass from GARCIA, Aaron (DEMOS, Stefan kick)	-0 00
	07.00	O, (1		18 - 62
	01:46	ARI	PURIFY, Maurice 2 yd pass from DAVILA, Nick (GOULD, Chris kick)	
				55 - 62
	00:13	ARI	PURIFY, Maurice 10 yd pass from DAVILA, Nick (DAVILA, Nick pass failed)	
				31 - 62
Kickoff time: 7:35 • End of Game: 10:33 • Total elapsed time: 2:58				
Referee: Steve Strimling • Umpire: Scott Brown • Linesman: Glen Fucik • Line judge: Brad Rogers • Back				
judge: Jim Corpora • Side judge: Wade Wagner •				

