

Jacksonville Sharks 2013 Preseason Media Guide

Russeu

STATIS





TABLE OF CONTENTS

2013 SCHEDULE

THE SHARKS

Ownership Front Office Staff Coaching Staff Medical Staff Alphabetical Roster Player Biographies

2012 RECAP

Results Individual Statistics Team Statistics Participation Chart Postseason Statistics All-Arena Selections Game Capsules

SHARKS HISTORY

Sharks All-Time Records (Individual) Sharks All-Time Records (Team) Situational Records Sharks vs. Opposition All-Time Roster

THE LEAGUE

AFL Coverage Map Commissioner Jerry Kurz League Directory AFL Mission Statement Fans' Bill of Rights Rules of the Game Glossary of Terms AFL Team Information AFL Season Schedule National Broadcast Schedule Officiating Crews

ADDITIONAL INFORMATION

Sharks in the Community Jacksonville Veterans Memorial Arena AFL Media Contacts Media Information



TEAM INCODMATION

		N
	Years in the AFL:	Fourth
	Team Colors:	Blood Red, Midnight Black, Silver
3	Alignment: A	merican Conference; South Division
-	Home Field:	Sea Best Field
	at the J	acksonville Veterans Memorial Arena
1	Capacity:	13,011
4 8	Head Coach:	Les Moss
10	Moss's Career Record:	40-18 (4-2 Playoffs)
12	Moss's Record with Shar	<s: (4-2="" 40-18="" p="" playoffs)<=""></s:>
14	2012 Regular Season Re	cord: 10-8
16	2012 South Division Rec	ord: 4-4
10	2012 Playoff Record:	1-1
	All-Time Record:	40-18 (4-2 Playoffs)
54		
54	Jacksonville Sharks	

acksonville Sharks 55

50	Address:	1000 W. Bay St
		Jacksonville, FL 32204
60	Phone:	904.621.0700 (tickets)
		904,900,2060 (office)
63 65	Fax:	904.819.5626

CONNECT WITH THE SHARKS

86	Website:	jaxsharks.com
86 87	Facebook:	facebook.com/jaxsharks
Q1	Twitter:	@jaxsharks
	YouTube:	youtube.com/jaxsharks
95	League Site:	arenafootball.com

The 2013 Jacksonville Sharks Media Guide was produced by the Jacksonville Sharks. Information within is intended 97 for the use of accredited members of the news media only. 97 Those desiring to use information from the Media Guide for 98 commercial purposes must have prior expressed written 98 consent by the Jacksonville Sharks Media Relations 98 Department. The Media Guide is based on information 99 available through March 14, 2013.

100

102 Statistical information provided by the Arena Football League

110 and the Jacksonville Sharks. 112

112 **THE CREW**

	Editor:	Zander Kean
	Layout and Graphics:	Zander Kean
115	Photography by:	Joshua Phillips
110	On the Cover: All-Arena First Team Mac	Linebacker Aaron
119	Robbins gets ready for the snap in a game a	against the Orlando

120 Predators. Photo by Joshua Phillips.

PATENT AND TRADEMARK NOTICE:

AFL, Arena Football Get It All, The 50-Yard Indoor War, Football With a Bite, In Your Face Football, War on the Floor, Don't Blink, The Fastest Game on Turf, High Scorin! Heart Stoppin! Helmet Poppin!, Brawl Inside the Wall, Wall 2 Wall Brawl, Real Fun. Real Close. Real Football., and all names, symbols, emblems, logos and colors of the AFL and the AFL Member Teams are trademarks owned by AFL, Chicago, Illinois. IRONMAN is a trademark of World Triathlon Corporation, Tarpon Springs, Florida and is used under license. The Arena Football Game Systems and Method of Play are protected under U.S. Patent No. 4911433; Canadian Patent No. 1314062, Japanese Patent No. 2654822 and Mexican Patent No. 168556.

2013 Schedule

All times Eastern Home games in RED Broadcast schedule subject to change

5

Date	Day	Opponent	Time	TV	Radio	Web
Mar. 23	Saturday	@ Tampa Bay	7:30 PM			AFLUYE
Mar. 29	Friday	@ Pittsburgh	7:00 PM		AM600 WBOB	AFLANC
Apr. 6	Saturday	@ Cleveland	7:00 PM			AFLANTE
Apr. 12	Friday	NEW ORLEANS	8:00 PM			AFLINE
Apr. 19	Friday	IOWA	8:00 PM			AFLUYE
Apr. 27	Saturday	@ Philadelphia	7:05 PM			AFLINE
May 4	Saturday	ARIZONA	7:00 PM			AFLANE
May 11	Saturday	@ San Antonio	8:30 PM	©CBSSPORTS NETWORK		AFLANT
May 18	Saturday	SAN JOSE	7:00 PM		AM600	AFLANE
May 25	Saturday	@ Orlando	7:30 PM			AFLANE
Jun. 1	Saturday	PITTSBURGH	7:00 PM			AFLANE
Jun. 8	Saturday	@ Spokane	10:00 PM			AFLANE
Jun. 15	Saturday	@ Utah	9:00 PM	©CBSSPORTS NETWORK	AM600 WBOB	AFLANE
Jun. 22	Saturday	CLEVELAND	7:00 PM			AFLINE
Jun. 29	Saturday	ORLANDO	7:00 PM	©CBSSPORTS NETWORK		AFLUTE
Jul. 13	Saturday	SPOKANE	7:00 PM			AFLANE
Jul. 20	Saturday	@ New Orleans	8:00 PM		AM600	AFLANE
Jul. 27	Saturday	TAMPA BAY	7:00 PM			AFLINE



= WJXT-TV: Broadcast talent TBD

AM 600 WBOB: Steve Berrey/Zander Kean (play-by-play), Analyst TBD

CBS Sports Network: Various Talent

AFL All-Access webcast: (Same audio as radio broadcast)



SHARKS OWNERSHIP/ FRONT OFFICE STAFF

Jeff Bouchy Nanaging Partner

YEARS IN THE AFL: 8 (Jacksonville Sharks, 2010-12; Orlando Predators 1998-2002) CAREER RECORD IN AFL: 100-49 REGULAR SEASON RECORD: 86-44 POSTSEASON RECORD: 14-5 (3-1 in ArenaBowl contests) NOTES: Younger brother, Brett, owns the Orlando Predators

Jeff Bouchy continues his duties as the managing partner of the Jacksonville Sharks for the 2013 season, his ninth in the Arena Football League. Bouchy has overseen a budding franchise that in its inaugural 2010 season won a South Division title while setting an AFL record for wins in an expansion season (12). The Sharks followed that successful campaign by winning an AFL-record 13 consecutive regular-season games in 2011, capturing its second South Division title in as many years and continuing on to a dramatic victory in ArenaBowl XXIV. In 2012, the Sharks again finished atop the South Division, becoming the first team in AFL history to win a division title in each of their first three years as a franchise.

Bouchy is no stranger to success in the AFL. As a minority owner of the Orlando Predators, Bouchy served as General Manager and Vice President of Football Operations from 1998 to 2002. During that time, the Predators competed in post-season play all five seasons. With a record of 72-36 (10-4 during post-season play), the Predators appeared in three ArenaBowls winning two.

With the Sharks, Bouchy continued a tradition of excellence. Bouchy managed teams have consistently been at the top of league ranks in season ticket sales and corporate partnerships. His teams have won awards and received national acclaim for innovative and exciting marketing campaigns - including the famous "Fake Left, Fake Right" billboard campaign in 2000.

Bouchy has also managed the Peoria Pirates of the arenafootball2 (af2) league, a member of the Arena Football Family from 1999-2009. From 1992-1998, Bouchy was the Chief Financial Officer of Gum Tech International, a publicly held chewing gum manufacturer located in Phoenix, AZ. Prior to that, Bouchy was an event coordinator at the Charlotte Coliseum, then home of the Charlotte Hornets in North Carolina.

Bouchy also owns three companies, all serving the sports and entertainment markets, Destroyer Promotional Products (DPP), Destroyer Graphics (DG) and Destroyer Merchandising Company (DMC). DPP imports promotional and retail items for sports teams. Formed in 2002, DPP provides giveaway products for all professional sports teams across the country. DPP imports from China, India, Taiwan and Vietnam. DPP sells bobbleheads, headwear, bagwear, sporting goods and many different novelty products.

DG was founded in 2006. DG is a 5,000 sq. ft. screen printing and embroidery facility located in Middleburg, FL. DG produces over 500,000 promotional tees and rally towels per year for various sports teams and their retail shops.

DMC operates retail outlets for sports teams in their arenas. Currently DMC operates the arena team shops for the Grand Rapids Griffins and the Rochester Americans of the American Hockey League, the Rochester Nighthawks of the National Lacrosse League, and the Orlando Predators of the Arena Football League.

Bouchy has a Master's of Science in Sports Management from West Virginia University and the Bachelor's of Science in Accounting from Arizona State University. He currently resides in St. Augustine, Florida with his wife Laura, and four children Jeff, Jr., Lola, Sophie and Ryne. The family has three dogs, Abbie, Gunner and Tinkerbell.



Steve Curran enters his fourth season as both a Partner and the Vice President of Ticketing of the **Jacksonville Sharks**.

Curran is currently President and Managing Owner of Destroyer Graphics (DG). Founded in 2006, Destroyer Graphics is a screen printing and embroidery operation with a 6000 sq foot facility in Middleburg, FL. DG produces over 500K promotional and retail tees, rally towels and embroidered garments for various sports teams and retail shops. Curran overseas all aspects of the company's day to day operations in the production facility as well as the corporate office.

From 1998 through 2003, Curran worked for Sunset Trading, a division of CellMark Inc. Sunset Trading is a paper brokerage company that buys and sells various grades of paper to international and domestic markets. With forty-two offices in twenty-two countries around the globe, CellMark is the world's largest marketing company specializing in pulp and paper. Curran started as a recycling salesman and rapidly advanced to the position of West Coast Operations Manager. In addition to his domestic sales, Curran was responsible for the management of a high seven figure inventory, the day to day movement of over 3100 tons of inventory a month, inventory valuations and purchase recommendations. His financial responsibilities included the management of accounts payable and receivable as well as month end reporting.

From 1983 to 1998, Curran gained valuable experience with ABCO foods. With eighty-seven stores throughout Arizona and sales just under a billion dollars a year, ABCO foods was one of largest grocery chains in the southwest. Among Curran's accomplishments were receiving the Golden Apple, the companies award for excellence in customer service and being recognized for having the highest gross profit increase in his district for three consecutive years. Management duties included the hiring, training, scheduling and promoting of store associates. During his tenure Curran implemented daily, weekly and monthly marketing programs while working with each sales department and various outside vendors to meet the company's sales, profit and service goals.

Curran currently resides in Jacksonville, Florida.





Larry Payne starts his fourth year as a partner of the **Jacksonville Sharks**. A presence with the franchise since its inception, Payne got his first taste of the Arena Football League in 2010.

In 1994, Payne co-founded, which at the time, was a part-time start-up aviation company, Airborne Tactical Advantage Company ("ATAC"). ATAC forged the path to offering tactical adversary support and training as an out source for the US military. Payne oversaw all company operations as well as holding a primary responsibility of all financial operations oversight.

In 2001, Payne helped to raise capital through a private offering to expand the business, which allowed the reward of a government contract valued at nearly \$49 million. In 2007, Payne again raised capital through debt and equity totaling \$50 million and subsequently was awarded a US Navy contract valued at more than \$120 million. Payne sold his equity stake and retired from his position as Vice President of the company in 2009 to pursue other interests. ATAC had grown to nearly \$20 million in annual operating revenue.

Payne began his civilian career in 1996 as Production Manager for Milgard Manufacturing. His role involved responsibility of manufacturing operations of over \$30 million in annual production. Payne then became the Plant Manager at Coolidge Glass Company where he oversaw all plant manufacturing and business operations.

Payne graduated from the United States Air Force Academy in 1988 with a Bachelors of Science degree in Engineering and Management. Payne completed pilot training school and further became a distinguished graduate of pilot instructor training and served in the armed forces in that capacity. He currently resides in St. Johns County, Florida.

FRONT OFFICE STAFF

Managing Partner Partner/VP of Ticketing Partner Assistant General Manager Director of Media Relations Group & Suite Sales Manager Group & Suite Sales Manager Assistant Sales Manager - Ticketing Account Executive Account Executive Account Executive Account Executive Director of Excitement Jeff Bouchy Steve Curran Larry Payne Tim Johnson Zander Kean Travis Gortman Jason Taylor Mike Adams Kevin Lee Mike Ziolko Shane Oehler Stephanie Elmer Chum

SPORTS MEDICINE STAFF

Director of Sports Medicine Head Team Physician Head Certified Athletic Trainer Assistant Athletic Trainer Medical Assistant Strength and Conditioning Coaches Sports Nutritionist/Dietician Doug Kleiner, PhD, ATC, CSS Dr. Kevin Kaplan Joshua Gregoire Melinda Palmer Crystal Kleiner James Coleman, Lonnie Marts, Jr. Jonathan Vredenburg, RD, CSSD

FOOTBALL OPERATIONS

Head Coach Defensive Coordinator Assistant Coach Equipment Manager Les Moss Jake Grande Brian Ferguson Tom Dillard



COACHING AND MEDICAL STAFF



CUACH

YEARS AS AFL HEAD COACH: 3 (Jacksonville Sharks, 2010-12) CAREER RECORD AS AFL HEAD COACH: 40-18 REGULAR SEASON RECORD: 36-16 POSTSEASON RECORD: 4-2 AWARDS: 2010 AFL Head Coach of the Year

Les Moss enters his fourth season as head coach of the ArenaBowl XXIV Champion Jacksonville Sharks. Moss has led the Sharks to a South Division title in each of his first three seasons with the team and was named AFL Coach of the Year in 2010, taking the Sharks to the playoffs in the team's inaugural season.

A coach with a longtime track record of success, Moss has brought his various teams to the postseason 23 times and has reached the playoffs every year since 1992, a string of 21 consecutive postseason births. 18 of those 23 teams have reached the "final four," with 11 making it to their respective league's championship game. Moss has won four Arena championships, earning the title in 1990, 1998, 2000 and 2011.

Moss began his Arena Football League career with the Chicago Bruisers in 1988. Two years later, he served on the staff that led the Detroit Drive to the title in 1990. He then spent 12 years with the Orlando Predators beginning in their inaugural 1991 season. Before joining the Sharks, Moss worked with the Wilkes-Barre/Scranton Pioneers, earning AF2 Coach of the Year honors in 2004.

In addition to his extensive experience coaching in the AFL and AF2, Moss also served as the Tight Ends Coach and Training Camp Coordinator of the XFL's Orlando Rage. Moss helped the Rage capture the XFL Eastern Division Championship in 2000.

Moss played high school football in Poca, West Virginia and went on to attend the University of Central Florida. He currently lives in Central Florida with his wife Cindy and their son Jacob.

FOR THE RECORD

REGULAR SEASON

2012 Season Record:	10-8
2012 vs. South Division:	4-4
2012 vs. Am. Conf.:	8-6
2012 vs. Na. Conf.:	2-2
2012 Home Record:	6-4
2012 Road Record:	4-4

POST-SEASON

2011 Season Record:	3-0
2011 vs. South Division:	2-0
2011 vs. Am. Conf.:	2-0
2011 vs. Na. Conf.:	1-0
2011 Home Record:	2-0
2011 Road Record:	1-0

ALL TIME REGULAR SEASON

Season Record:	36-16
South Div. Record:	16-6
Am. Conf. Record:	28-8
Na. Conf. Record:	8-8
Home Record:	21-6
Road Record:	15-10

ALL TIME POST-SEASON

3-1
2-1
2-1
1-0
2-1
1-0

YEARS AS AFL ASSISTANT: 3 (Jacksonville Sharks, 2010-12) CAREER RECORD AS AFL ASSISTANT: 40-18 REGULAR SEASON RECORD: 36-16 POSTSEASON RECORD: 4-2 NOTES: Defensive Coordinator for 2010's best scoring defense.

Defensive Coordinator Jake Grande returns to the Jacksonville Sharks for a fourth season. Under Grande's watch, defensive back Micheaux Robinson earned All-Arena honors in both 2010 and 2011, while rookie defensive lineman Derrick Summers was selected to the All-Arena Second Team in 2011. In 2012, Grande coached a defense that produced a pair of all-arena performers, as Aaron Robbins was selected as First Team Mac Linebacker and defensive lineman Scooter Berry earned a Second Team nod. In 2010, Grande's defense finished the season with the best scoring defense, fewest yards given up, best pass defense, third most sacks and the best rush defense in the American Conference.

Grande comes from a winning tradition in Arena Football. As a coach in arenafootball2 (af2) with the Wilkes-Barre/Scranton Pioneers, Grande helped guide the squad to a 62-15 over his four years. In his first season with the Pioneers, Grande helped lead the team to their first ever ArenaCup appearance. In his last season before coming to Jacksonville, Grande's defense helped the Pioneers reach the championship game once again.

Grande played college football at Wilkes University and resides in Somers Point, New Jersey during the offseason.



YEARS AS AFL ASSISTANT: 2 (Jacksonville Sharks, 2011-12) CAREER RECORD IN AFL: 28-13 REGULAR SEASON RECORD: 24-12 POSTSEASON RECORD: 4-1 NOTE:

Brian Ferguson enters his third season as an assistant coach with the Jacksonville Sharks. Ferguson spent each of the previous two seasons coaching the Sharks' defensive line, and will continue in that role this season while also handling the team's offensive line. Ferguson also assists in coordinating matters related to team travel. Before joining the Sharks, Ferguson most recently served as the Offensive Coordinator/Head Strength Coach at Tiffin University. He also brings NFL coaching experience to the table, having worked as Assistant Strength Coach with the Jacksonville Jaguars an as a part time Assistant Strength Coach with the Tampa Bay Buccaneers. Ferguson also spent time in NFL Europe with the Rhein Fire.

A graduate of Northern Colorado University, Ferguson also holds a Master's in Human Performance Physical Education from Adams State University. He resides in Jacksonville with his wife, Mary Beth, and three children.

Director of Sports Medicine

YEARS IN THE AFL: 3 (Jacksonville Sharks, 2010-12) CAREER RECORD IN AFL: 40-18 REGULAR SEASON RECORD: 36-16 POSTSEASON RECORD: 4-2

NOTE: In June of 2011, was selected as one of the National Athletic Trainers' Association's Most Distinguished Trainers.

Dr. Kleiner is the founding Director of Sports Medicine for the Jacksonville Sharks, where he oversees all medical services for the team. He is a Licensed and Certified Athletic Trainer, a Nationally Registered and Licensed Emergency Medical Technician, a Certified Strength and Conditioning Specialist, a Registered Orthopedic Technologist, a Fellow of the National Athletic Trainer's Association, and a fellow of the American College of Sports Medicine. Doug is a nationally-recognized lecturer, and has published 200 scientific papers, including Official Position Statements on Emergency Planning in Athletics, and Exertional Heat Illness. He is the foremost expert on the emergency management of the catastrophically-injured football player, and wrote the national guidelines that are used today. His football experience has been at all levels, and includes 4 years with the Auburn University Tigers football team, and 5 years with the Miami Dolphins. He is affiliated with North Florida Sports Medicine.



Dr. Kaplan begins his third year as the Head Team Physician for the **Jacksonville Sharks**. He is a board-certified orthopedic surgeon with the Jacksonville Orthopedic Institute. He attended medical school and orthopedic surgery residency in New York, and was then sports medicine fellowship trained at the nationally renowned Kerlan-Jobe Clinic in Los Angeles. During that time, he served as an assistant team physician for nearly every professional sports team in Los Angeles (Lakers, Dodgers, Kings, Ducks, etc), as well as the USC Athletic Department. In Jacksonville he serves as a Team Physician for several high schools, Jacksonville University, and the Jacksonville Jaguars.





2013 ROSTER



Active Roster (As of March 14, 2013)

Name	Pos.	Ht./Wt.	AFL EXP	College
Archer, R.J.	QB	6-2/220	3	William & Mary
Avery, Maurice	WR	6-1/215	R	Memphis
Bear, Dusty	DL/MLB	6-2/250	3	Western Kentucky
Belton, Tracy	DB	6-1/180	3	Massachusetts
Capozzoli, Marco	К	6-1/200	3	Montclair State
Chapple, Lee	QB	6-1/215	R	North Alabama
Claiborne, Thomas	OL	6-3/340	1	Boston College
Clouser, Brant	OL	6-3/315	1	Villanova
Crawford, London	WR	6-3/205	R	Arkansas
Duncan, Rashaad	DL	6-2/315	R	Pittsburgh
Fudge, Jamaal	DB	5-10/190	1	Clemson
Gilbert, Charles	WR	6-0/188	R	Concordia (Minn.)
Hartsell, Julian	DL	6-3/290	1	Catawba
Harvey, Jeron	WR	6-4/220	3	Houston
Hayes, J.J.	WR	6-3/215	R	Lamar
Hunt, Charlie	JLB/WR	6-4/225	2	Florida State
Jackson, LaRoche	DB	5-11/195	2	Clark Atlanta
Johnson, Delvin	DL	6-2/315	R	Marshall
Lewis, Cornelius	OL	6-5/335	2	Tennessee State
Marcorelle, Matt	DL	6-3/250	1	Delaware
Morales, Isaac	OL	6-6/325	3	Wyoming
Morris, Bernard	QB	6-4/215	3	Marshall
Parrish, Justin	DL	6-2/255	3	Kent State
Stubbs, Cortez	DB	5-9/185	R	Concordia (Ala.)
Taylor, Rendrick	FB	6-2/260	1	Clemson
Torresso, Nick	OL/DL	6-2/305	1	Bowling Green
Turner, Jerry	DL	6-3/265	6	Tennessee Tech
Varner, Tanner	DB	6-0/200	3	Northern Iowa

Physically Unable to Perform

Name	Pos.	Ht./Wt.	AFL EXP	College
Hughley, Jeff	WR/KR	5-8/175	3	Averett
Lewis, Cornelius	OL	6-5/335	2	Tennessee State
Robbins, Aaron	MLB	6-4/185	3	Wyoming
Robinson, Micheaux	DB	5-9/185	4	Otterbein
Smith, Terrance	WR/DB	6-2/198	2	South Carolina State

Coaching Staff

Head Coach - Les Moss Defensive Coordinator - Jake Grande Assistant Coach - Brian Ferguson

Support Staff

Equipment Manager - Tom Dillard Head Certified Athletic Trainer - Joshua Gregoire Director of Sports Medicine - Doug Kleiner

PRONUNCIATION GUIDE

Marco CAPOZZOLI	
Brant CLOUSER	
LAROCHE Jackson	luh•RAW•chee
Matt MARCORELLE	mark∙uh∙RELL
MICHEAUX Robinson	me•SHY





RETURNING PLAYERS





B Micheaux	Robinson	1
------------	----------	---

 5-9
 185
 April 3, 1983
 3
 Otterbein (OH)

 GAMES PLAYED/STARTED:
 2012 (15/15), 2011 (18/16), 2010 (13/13), 2007 (12/12)

DOB

AFL TOTALS: 57 games, 55 starts

Wt.

Ht.

POSTSEASON TOTALS: 4 games, 4 starts

AFL EXPERIENCE: Jacksonville Sharks (2010-12), Philadelphia Soul (2012), Orlando Predators (2011)

AFL NOTES

Assigned to the Jacksonville roster on a two-year contract, February 28, 2013... Is a fouryear Arena Football League veteran (Philadelpia, 2012 - Jacksonville, 2010-11, 2012 -Orlando 2007).

AFL EXPERIENCE

2012 Robinson joined the Sharks mid-way through his fourth season in the Arena Football League. Acquired during the offseason by the Philadelphia Soul to be on the 2012 roster, November 28, 2011. In eight games before being traded to Jacksonville, Robinson ranked third on the Soul with 37 tackles. Also had one interception for 35 yards. 2011 Assigned to the Jacksonville Sharks' 2011 roster for his second season with the club... Started 18 games registering 114.5 tackles, 11 interceptions and a league-best 46 pass breakups, earning him All-Arena First Team honors... Had his best day as a defender, Week 2 vs. Georgia (3/18), where registered seven tackles, four pass breakups and two interceptions for 34 yards. 2010 Earned All-AFL Second Team honors as a member of the expansion Jacksonville Sharks. Led the Sharks in pass breakups (23) and interceptions (8). Also had 82 tackles (64 solo). 2007 Made his AFL debut as a member of the Orlando Predators.

OTHER PRO EXPERIENCE

2009 Signed with the Montreal Alouettes' practice squad of the Canadian Football League. Began the year as a member of the Wilkes-Barre/Scranton Pioneers of the AF2. Was named Defensive Player of the Year and First Team All-AF2 American Conference. 2008 Signed with the Pioneers for his first season with the team.

COLLEGE

Played at Otterbein University... A four-year starter, Robinson finished his Otterbein career tied for the most interception in school history with 13... D3football.com All American honorable mention in 2003 and was named All-OAC in 2003 and 2004.

PERSONAL

Born April 3, 1983... Attended Fostoria (OH.) High School where he played football, basketball and baseball... Received scholarship offers from UCLA, Alabama, and Mississippi for basketball... The son of Russell, Sr. and DeLois Robinson... Graduated from Otterbein with a bachelor's degree in Art.

2012 SEASON

AFL Exp

College

Franchise's all-time leader in interceptions and pass breakups joined team in Week 10 trade with Philadelphia Soul... Trade was executed the day before Jacksonville was to play the Soul in Philadelphia... Totaled 27.5 total tackles (26 solo)... Led team with five interceptions and six pass breakups despite playing in just six regular-season games... Made Shark season debut in Week 11 against lowa, turning in a dominant performance with two interceptions and six pass break ups... After Week 12 win against Orlando, Robinson spent two weeks in training camp with the Canadian Football League's Montreal Alouettes... Rejoined team in Week 15 after being released by Montreal... Grabbed two interceptions in Week 16 against Cleveland... Returned an interception for a touchdown in Week 18 win against Milwaukee.

AFL STATISTICS

Defense	TACKLES	FOR LOSS	FUMBLES	INTERCEPTIONS	SCORING
<u>Year Team</u>	Tot UA A	TFL YDS Sc	ck YDS FF FR YDS	INT YDS PBU BLK	Safe TDs
2007 Orlando	39.0 36 6	N/A N/A 0.0	.0 0 1 1 0	0 0 2 0	0 0
2010 Jacksonville	71.0 63 16	N/A N/A 0.0	.0 0 0 3 0	7 39 23 0	0 0
2011 Jacksonville	114.5 107* 15	0.5 2 0.0	.0 0 1 1 0	11* 95 46* 0	0 0
2012 Philadelphia	37.0 33 8	0 0 0.0	.0 0 1 3 0	1 35 3 0	0 0
2012 Jacksonville	27.5 26 3	0 0 0.0	.0 0 0 1 0	5 51 15* 0	0 1
Career Total	289.0 265 48	0.5 2 0.0	.0 0 3 9 0	23 220 89 0	0 1

* Team Leader

Shared Team Lead

† Sharks Career Leader



		Bill Alford	2
Ht.	Wt.	DOB AFL Exp	College
5-9	190	Oct. 30, 1981 3	Vanderbilt

GAMES PLAYED/STARTED: 2012 (18/18) 2011 (11/9), 2010 (16/16) AFL TOTALS: 44 games, 37 starts POSTSEASON TOTALS: 5 games, 5 starts AFL EXPERIENCE: Jacksonville Sharks (2010-12)

TRANSACTION NOTES

Assigned to the Jacksonville Sharks on a two-year contract, October 24, 2012... Is a three-year Arena Football League veteran (Jacksonville, 2010-12).

AFL EXPERIENCE

2012 Started all 18 games, one of four players on the team to accomplish the feat... Played Jack linebacker for the first four games of the season while Charlie Hunt was on injured reserve... Started the final 14 games at defensive back... Ranked second on the team with 58 total tackles... Returned an interception for a touchdown in the season opener against Kansas City... Also recorded a safety in that game, becoming the first player in team history with multiple defensive scores in the same game... Returned an other interception for a touchdown in Week 15 against Philadelphia. **2011** In his second AFL season, Alford recorded 40 total tackles (33 solo) and a career-high 2.5 tackles for loss... Made key interception in the final minute of the American Conference Champion-ship Game against Georgia. **2010** Alford racked up 51 tackles, eight pass breakups, a forced fumble and two fumble recoveries in his rookie season.

OTHER PRO EXPERIENCE

2007 played with the Frankfurt Galaxy of NFL Europe... Had two interceptions for 33 yards while playing with the Galaxy. Also spent time with the NFL Denver Broncos. **2006** spent time with both the Galaxy and the Atlanta Falcons. **2005** signed as an undrafted free agent with the Baltimore Ravens.

COLLEGE

Alford attended Vanderbilt from 2003-04... Transferred from Middle Georgia Junior College making him the first junior college player to transfer to Vanderbilt in almost a decade... Majored in computer science while attending Vanderbilt.

PERSONAL

Born October 30, 1981... Attended Brunswick (Ga.) High School where he was rated by the coaches association as South Georgia's top cornerback in 2000... Heavily recruited out of high school before fracturing his ankle as a senior... Son of Dorothy and Joel Alford... Youngest of three children.

2012 SEASON

Started all 18 games, one of four players on the team to accomplish the feat... Played Jack linebacker for the first four games of the season while Charlie Hunt was on injured reserve... Started the final 14 games at defensive back... Ranked second on the team with 58 total tackles and 53 solo tackles... Returned an interception for a touchdown in season opener against Kansas City... Also recorded a safety in that game, becoming the only Shark with multiple defensive scores in the same game... Recorded a season-high seven tackles (all solo) in Week 7 against Cleveland... Grabbed second interception of season in Week 10 at Philadelphia... Recorded a 47-yard interception return for a touchdown in Week 15 against Philadelphia... Was the only Shark with multiple "pick-sixes" in the 2012 regular season... Nabbed a tackle for loss in Week 9 against New Orleans.

AFL STATISTICS

Receiving					Avg/	Avg/
<u>Year Team</u>	Rec	Yds	TD	Lng	Catch	Game
2010 Jacksonville	1	16	0	16	16.0	16.0
2011 Jacksonville	0	0	0	0	0	0
Career Total	1	16	0	16	16.0	1.0

Defense	TAC	KLES		FOR	LOSS				FUN	IBLES					scol	RING
<u>Year Team</u>	Tot	UA	Α	TFL	YDS	Sck	YDS	PBU	FF	FR	YDS	INT	YDS	BLK	Safe	TDs
2010 Jacksonville	51	43	16	1.0	1	0.0	0	8	1	2	20	0	0	0	0	1
2011 Jacksonville	40	33	14	2.5	3	0.0	0	5	0	0	0	2	37	0	0	0
2012_Jacksonville	58	53	10	1.0	2	0.0	0	10	1	1	0	3	72	0	1	2
Career Total	149	129	40	4.5	6	0.0	0	23	2	3	20	5	109	0	1	3



W		leron H	arvey	
Ht.	Wt.	DOB	AFL Exp	College
6-4	220	June 25, 1984	3	Houston

GAMES PLAYED/STARTED: 2012 (12/12), 2011 (11/9), 2010 (16/16) AFL TOTALS: 39 games, 37 starts POSTSEASON TOTALS: 6 games, 5 starts AFL EXPERIENCE: Jacksonville Sharks (2010-12)

TRANSACTION NOTES

Assigned to the Jacksonville roster on a two-year contract, November 9, 2012... Enters his fourth season in the Arena Football League (Jacksonville, 2010-12)

AFL EXPERIENCE

2012 Appeared in 12 regular-season games for the Sharks in 2012, starting all 12... Led team with 101 receptions and finished second with 970 receiving yards and 25 touch-downs... Established a new franchise record for career receptions (218), passing Jomo Wilson's mark of 212... Become second player in team history with more than 100 receptions in a single season... After returning from a midseason hamstring injury, caught at least six passes and scored a touchdown in each of the team's last five games. **2011** Played in 11 games for the Sharks in 2011 (9 starts)... Finished season with 90 catches for a career-high 1,077 yards and 31 TDs... Also had a pair of rushing touchdowns, including the game-winning touchdown grab as time expired in ArenaBowl XXIV. **2010** In his rookie season in the AFL, Harvey finished with 27 catches for 364 yards and 13 touchdowns.

OTHER PRO EXPERIENCE

2009 Signed with the Toronto Argonauts of the Canadian Football League, March 9... Was later released, April 15. **2008** Signed as an undrafted free agent and went to training camp with his hometown, NFL Jacksonville Jaguars, April 27.

COLLEGE

Played at the University of Houston from 2005-07... Harvey played in 35 games during his Cougar career, totaling 110 catches for 1,602 yards and eight TDs... Selected to the Honorable Mention All-Conference USA squad by head coaches as a junior... Transferred to Houston in 2005 after a one-year stint at Dodge City Community College... Listed as #59 on the Superprep Juco 100 list... Listed by CollegeFootballNews.com as one of the Top 25 Juco wide receivers... Named First-Team, All-Jayhawk Conference in 2004... Finished the season with 52 receptions for 956 yards and 14 TDs... Majored in sociology while attending Houston.

PERSONAL

Born June 25, 1984... Attended Jackson (Jacksonville, Fla.) High School where he had 20 receptions for 400 yards and six TDs as a senior... Named First-Team, All-Gateway Conference after leading his team to an 11-1 record in 2001... Son of Jerry and Cassandra Harvey.

CAREER HIGHS

Receptions: 12, vs. Cleveland (04/23/11); Receiving yards: 173, vs New Orleans (03/26/11); Receiving TDs: 4, done three times (most recently vs Orlando, 06/11/11)

2012 SEASON

Appeared in 12 games, starting all 12... Led the team with 101 receptions, and finished second with 970 receiving yards and 25 touchdown receptions... Established a new franchise record for career receptions (215), passing Jomo Wilson's mark of 212... Became second player in team history with more than 100 receptions in a single season (Jomo Wilson, 2011)... Spent six weeks on injured reserve with a hamstring injury... Was team leader in receptions at time of injury, which occurred late in the Sharks' Week 7 win against Cleveland ... Recorded a pair of receiving touchdowns in each of the team's first two games... Caught 12 passes for a season-high 129 yards against Tampa Bay in Week 4... Racked up four receiving touchdowns in Week 6 against Utah... Returned from IR in Week 14 against Georgia, scoring a touchdown in that game ... Caught at least six passes and scored at least one touchdown in each of the last five games of the season, including eight TDs over the last three games... Caught a season-high 13 passes in the regular season finale against Pittsburgh, matching a career best with four receiving touchdowns in that game ... Notched a rushing touchdown in Week 19 against Orlando.

AFL STATISTICS

RECEIVING					Avg/	Avg/
<u>Year Team</u>	Rec	Yds	TD	Lng	Catch	Game
2010 Jacksonville	27	364	13	48	13.5	45.5
2011 Jacksonville	90	1077	31	43	12.0	97.9*
2012 Jacksonville	_101*	970	25	35	9.6	74.6*
Career Total	218†	2411	69	48	11.1	61.8

RETURNS	Kicko	offs		Missed FG					
<u>Year Team</u>	No	Yds	TDs	Avg	No	Yds	TDs	Avg	
2010 Jacksonville	2	30	1	15.0	0	0	0	0	
2011 Jacksonville	0	0	0	00.0	0	0	0	0	
Career Total	2	30	1	15.0	0	0	0	0	

DEFENSE

<u>Year Team</u>	Tot	UA	А	TFL	YDS	Sck	YDS	FF	FR	YDS	INT	YDS	PBU	BLK	Safe	TDs
2010 Jacksonville	6.5	4	5	0	0	0.0	0	0	0	0	0	0	0	0	0	0
2011 Jacksonville	1	1	0	0	0	0.0	0	0	0	0	0	0	0	0	0	0
2012 Jacksonville	_2	2	0	0	0	0.0	0	0	0	0	0	0	0	0	0	0
Career Total	9.5	7	5	0	0	0.0	0	0	0	0	0	0	0	0	0	0

* Team Leader

Shared Team Lead

† Sharks Career Leader







GAMES PLAYED/STARTED: 2012 (16), 2011 (15), 2010 (18)

AFL TOTALS: 49 games

POSTSEASON TOTALS: 7 games

AFL EXPERIENCE: Philadelphia Soul (2012), **Jacksonville Sharks** (2011), Tulsa Talons (2010)

AFL NOTES

Assigned to the Jacksonville roster on a three-year contract, November 6, 2012... Enters his fourth season in the Arena Football League (Tulsa, 2010 - Jacksonville, 2011 - Philadelphia, 2012).

AFL EXPERIENCE

2012 Hughley spent the 2012 season as a member of the Philadelphia Soul, helping his team reach ArenaBowl XXV... Selected as the J. Lewis Small Ironman of the Year for his work at receiver and on special teams... Also was a member of the AFL's All-Ironman team... During the 2012 regular season, caught 77 passes for 1,001 yards and 19 touch-downs, returning 92 kickoffs for 1,865 yards and five scores... Ranked seventh in the league with an average of 160.3 all-purpose yards per game. **2011** Was a member of the Sharks' ArenaBowl XXIV-winning squad in 2011... Was team's third-leading receiver, catching 89 passes for 1,171 yards and 22 scores... Also served as the Sharks' primary kick returner, averaging 21.3 yards per kick return... Returned the opening kickoff of the game for a touchdown in both the regular season finale against Spokane and the playoff opener against Orlando. **2010** Hughley moved up to the AFL from af2 with the Tulsa Tal-ons... snagged a career-high 28 receiving touchdowns and racked up better than 1,600 kick return yards.

OTHER PRO EXPERIENCE

<u>2007-2009</u> Hughley broke into arena football with the Tulsa Talons, playing three seasons for the team while Tulsa was a member of af2, the AFL's former developmental league... Named the af2 Ironman of the Year in 2007.

COLLEGE

Played at Averett University (Va.), where he became the school's most prolific receiver during his four seasons... Holds school records for receiving yards in both a career and a season... His 221 career receptions and 31 career receiving touchdowns are also program records... Led the team in receptions all four seasons as a Cougar and he finished his career with nine 100-yard receiving games. Hughley was also a solid return specialist, who holds the all-time Averett mark for all-purpose yards.

PERSONAL

Hughley was born in Chesapeake, Virginia

CAREER HIGHS

Receptions: 12, vs. Cleveland (04/23/11); Receiving yards: 173, vs New Orleans (03/26/11); Receiving TDs: 4, done three times (most recently vs Orlando, 06/11/11)



AFL STATISTICS

RECEIVING					Avg/	Avg/
<u>Year Team</u>	Rec	Yds	TD	Lng	Catch	Game
2010 Tulsa	113	1258	28	40	11.1	78.6
2011 Jacksonville	89	1171	22	45	13.2	78.1
2012 Philadelphia	_77	1001	19	36	13.0	55.6
Career Total	279	3430	69	45	12.3	70.0

RETURNS	Kickoffs						Missed FG					
<u>Year Team</u>	No	Yds	TDs	Avg	No	Yds	TDs	Avg				
2010 Tulsa	90	1551	2	17.2	0	0	0	0				
2011 Jacksonville	67	1429	1	21.3	2	47	0	23.5				
2012 Philadelphia	92	1865	5	20.3	1	17	0	17				
Career Total	249	4845	8	19.5	3	64	0	21.3				

RUSHING

<u>Year Team</u>	Att	Gain	Loss	Net	TD	Lng	Avg/Game
2010 Tulsa	9	-	-	-2	4	2	-0.2
2011 Jacksonville	1	3	0	3	0	3	0.2
2012 Philadelphia	2	3	1	2	0	3	0.1
Career Total	12	-	-	3	4	3	0.1

DEFENSE

<u>Year Team</u>	Tot	UA	Α	TFL	YDS	Sck	YDS	FF	FR	YDS	INT	YDS	PBU	BLK	Safe	TDs
2010 Tulsa	6	6	0	0	0	0.0	0	0	0	0	0	0	0	0	0	0
2011 Jacksonville	7	7	0	0	0	0.0	0	0	0	0	0	0	0	0	0	0
2012 Philadelphia	0	0	0	0	0	0.0	0	0	0	0	0	0	0	0	0	0
Career Total	13	13	0	0	0	0.0	0	0	0	0	0	0	0	0	0	0





	6	Roche.	Jacks	ion 🕝
Ht.	Wt.	DOB	AFL Exp	College
5-11	195	June 21,198	34 2	Clark Atlanta

GAMES PLAYED/STARTED: 2012 (18/14) 2011 (17/15) AFL TOTALS: 35 games, 29 starts POSTSEASON TOTALS: 2 games, 2 starts AFL EXPERIENCE: Jacksonville Sharks (2011-12)

TRANSACTION NOTES

Assigned to the Jacksonville Sharks on a two-year contract, October 17, 2012... Is a two-year Arena Football League veteran (Jacksonville 2011-12)

AFL EXPERIENCE

2012 Played in all 18 games, making 14 starts at defensive back... Led the team in tackles for a second consecutive season totaling 97.0 stops (84 solo)... Finished second among all Sharks in interceptions (4) and pass breakups (14)... Earned AFL Defensive Player of the Week honors in Week 16 against Cleveland, as he racked up 10.5 total tackles and two interceptions against the Cleveland Gladiators. **2011** Played in 17 games as a rookie, starting in 15 of the contests... Set a Sharks single-season record with 119 total tackles... His 99 solo tackles also stand as the most in team history... Grabbed six interceptions and recovered a pair of fumbles. Registered 10 tackles (9 solo) and an interception in Week 9 against Philadelphia.

OTHER PRO EXPERIENCE

2010 Signed with the Hamilton Tiger Cats of the Canadian Football League. **2009** Jackson was nominated for the Indoor Football League's Most Valuable Player award as a member of the Bloomington Extreme... Recorded 41.5 tackles, eight interceptions and two kickoff returns for TDs. **2008** Jackson made his indoor football debut in the American Indoor Football Association (AIFA), as a member of the Carolina Speed.

COLLEGE

Played at Clark Atlanta University... Jackson became a starter at defensive back in the second game of his freshman season and held on to that spot the rest of the year... Ended the season with four interceptions while only giving up two TDs.

PERSONAL

Born June 21, 1984... Attended Wilkinson County (Irwinton, Ga.) High School. During the offseason, Jackson returns to his home town to help coach football, train and substitute teach.

DEFENSE TACKLES FOR LOSS FUMBLES INTERCEPTIONS SCORING Year Team YDS Sck YDS YDS YDS PBU BLK Tot UA TFL FF FR INT Safe TDs 2011 Jacksonville 119* 99 40 2.5 6 0.0 0 0 2 0 6 74 10 0 0 1 2012 Jacksonville 87* 84* 26 1.5 8 0.0 0 0 4 104 0 0 14 2 Career Total 206 183 4.0 14 0 3 0 10 0 66 0.0 1 178 24 0

RUSHING

<u>Year Team</u>	Att	Gain	Loss	Net	TD	Lng	Avg/Game
2011 Jacksonville Sharks	1	3	2	3	0	3	0.2
Career Total	1	3	2	3	0	3	0.2

* Team Leader

Shared Team Lead

† Sharks Career Leader

2012 SEASO

Played in all 18 games, making 14 starts at defensive back... Led team in tackles (97.0) for a second consecutive season, racking up a teamleading total of 84 solo tackles... Finished tied for second on the team with three interceptions... Recovered a fumble in the season opener against Kansas City... Notched eight solo tackles against Georgia in Week 3... Forced a fumble in Week 9 against New Orleans... Made eight total tackles (seven solo) in week 14 against Georgia... In that game, returned an interception 52 yards for a touchdown, the Sharks' longest INT return of the season... Earned Defensive Player of the Week honors for Week 16, when he accumulated 10.5 total tackles (nine solo) in Week 18 against Milwaukee.



\square		rco	Capo	220	
	Ht.	Wt.	DOB	AFL Exp	College
	6-1	210	Feb 10, 1988	3	Montclair St.

GAMES PLAYED: 2012 (17), 2011 (18), 2010 (16) AFL TOTALS: 51 games POSTSEASON TOTALS: 4 games AFL EXPERIENCE: Jacksonville Sharks (2011-12), Tulsa Talons (2010)

TRANSACTION NOTES

Assigned to the Jacksonville roster on a one-year contract, February 28, 2013... Is a three-year Arena Football League veteran (Jacksonville 2012 - 11, Tulsa 2010)

AFL EXPERIENCE

2012 Capozzoli joined the Sharks for his third season in the Arena Football League.(see right for 2012 season recap). 2011 Assigned to the Sharks to be on the 2011 roster, October 21, 2010... Played in 18 games with the Sharks... Finished season connecting on seven of 11 field goals (63.6%) and 121 of 155 extra points (78.0%)... Had his best game of the season, Week 1 at Arizona (3/12) where he made a season-high two field goals, including a season-long 28-yarder... Started and scored in every game for the Arena Bowl XXIV Champion Sharks. 2010 Played in six games for the Tulsa Talons... Connected on all three of his field goal attempts, while pushing 44 of his 53 extra point attempts through the uprights... Went a perfect nine-for-nine on extra points in his Talons debut, July 17.

COLLEGE

Played at Montclair State University from 2006-09... Capozzoli was a four-year player. He was chosen as the Division-III Outstanding Male Athlete of the Year by the Collegiate Athletic Administration of New Jersey (CANNJ) for his senior season... Recipient of the NJAC Special Teams Player of the Year... Led NJAC in point after attempt percentage (.972) connecting on a league-best 35-36 PATs... Third on the all-time field goal list at Montclair State... First Montclair State place kicker to connect on three 40-yard attempts in one game. Capozzoli was also a decorated scholar athlete. He was named Male Scholar Athlete Award Winner at Montclair State in 2010.

PERSONAL

Born February 10, 1988... Attended Saint Joseph (Bloomfield, N.J.) High School where he did not begin playing football until his senior year. While attending Montclair State, Capozzoli was a six-time Dean's list recipient and graduated Magna Cum Laude with a Political Science degree. He organized Red Hawk football team Breast Cancer Awareness event as well as several other community related events.

AFL STATISTICS

Kicking								
<u>Year Team</u>	FGM	FGA	FG%	EXP	EXA	EX%	4Pt FGM	2Pt FGM
2010 Tulsa	3	3	1.00	44	53	83.0	0	0
2011 Jacksonville	7*	11^{*}	63.6	121*	155*	78.0	0	0
2012 Jacksonville	10*	12*	83.3	97*	118*	82.2	0	0
Career Total	20	26	76.9	262	321	81.6	0	0

Defense	TAC	(LES		FOR	LOSS			FUM	BLES		INTE	RCEP	TION	s	SCO	RING
<u>Year Team</u>	Tot	UA	А	TFL	YDS	Sck	YDS	FF	FR	YDS	INT	YDS	PBU	BLK	Safe	TDs
2010 Tulsa	2.5	2	1	0.0	0	0.0	0	0	0	0	0	0	0	0	0	0
2011 Jacksonville	10	8	4	0.5	2	0.0	0	1	0	0	0	0	0	0	0	0
2012 Jacksonville	3	3	0	0.0	0	0.0	0	0	0	0	0	0	0	0	0	0
Career Total	15.5	13	5	0.5	2	0.0	0	1	0	0	0	0	0	0	0	0

2012 SEASON

Served as team's kicker in 17 of 18 games... Was placed on Emergency Hold just before the team's Week 15 game against Philadelphia with a minor knee injury... Connected on his first eight field goal attempts of the season... Set multiple team records in Week 12 against Orlando, as he became the first player in team history to both attempt and make three field goals in one game... Also set a new mark for the longest field goal (37 yards) in team history in that game... Broke his own franchise record with 10 field goals made, a total that ranked him third in the league... Connected on 10 of 12 field goal attempts overall, going a perfect 7-for-7 on field goal attempts inside 30 yards.

* Team Leader

Shared Team Lead



ML		Aaron		ins 🔒
Ht.	Wt.	DOB	AFL Exp	College
6-3	285	July 16, 1983	3	Wyoming

GAMES PLAYED: 2012 (18) 2011 (8), 2010 (13) AFL TOTALS: 39 games POSTSEASON TOTALS: 4 games AFL EXPERIENCE: Jacksonville Sharks (2011-12), Spokane Shock (2010)

TRANSACTION NOTES

Assigned to the Jacksonville roster on a two-year contract, October 29, 2012... Enters his fourth Arena Football League season (Spokane (2010), Jacksonville (2011-12)).

AFL EXPERIENCE

2012 Started all 18 games at Mac linebacker... Named First Team All-Arena, a designation that ranks him as the league's top Mac... Finished second on the team with a career-high 8.5 sacks... Also finished second on the team with 10.5 tackles for loss and two forced fumbles... Tied for the team lead with three fumble recoveries... Recorded a total of 24.5 tackles (18 solo)... Recorded a season-high two sacks against Orlando in Week 12... Closed the year with a sack in each of the Sharks' final two games. **2011** Joined the Sharks partway through the 2011 season, recording 15 tackles (nine solo), 1.5 sacks and 2.0 tackles for loss in seven regular-season games. **2010** Was a member of the ArenaBowl XXIII-winning Spokane Shock as an AFL rookie.

OTHER PRO EXPERIENCE

 $\underline{2007}$ signed as an undrafted free agent with the NFL Pittsburgh Steelers. Went to mini camp with the team.

COLLEGE

Robbins attended the University of Wyoming from 2002-06 (05 medical redshirt)... Robbins was an All-Mountain West Conference player in the 2006 season. Robbins led Wyoming in sacks in 2006 with four. He ranked seventh in the MWC in sacks in 2006. In 2003, Robbins earned All-MWC honors as a tight-end prior to moving to the defensive side of the ball... Majored in business administration while attending UW.

PERSONAL

Born July 16, 1983... Attended Smoky Hill (Aurora, Colo.) High School where he played both fullback and linebacker. He was an All-Conference and Honorable Mention All-State selection his senior year. Coached by Dan Gallas, Robbins was a two-year starter...Son of Robin Sydnor and Robert Robbins.

AFL STATISTICS

DEFENSE	TACK	KLES		FOR	LOSS			FUN	IBLES		ΙΝΤΙ	ERCEP	TION	s	sco	RING
Year Team	Tot	UA	Α	TFL	YDS	Sck	YDS	FF	FR	YDS	INT	YDS	PBU	BLK	Safe	TDs
<u>2</u> 010 Spokane	29.5	23	13			4		2	5	2	0	0	0	0	0	0
2011 Jacksonville	15	9	12	2	8	1.5	7	0	0	2	0	0	0	0	0	0
2012 Jacksonville	24.5	18	13	10.5	52	8.5	50	2	3	0	0	0	2	0	0	0
Career Total	69.0	50	38	12.5	60	14.0	57	4	8	4	0	0	2	0	0	0

RUSHING

Year Team	Att	Gain	Loss	Net	TD	Lng	Avg
2011 Jacksonville	2	1	2	-1	0	1	0.5
Career Total	2	1	2	-1	0	1	0.5

2012 SEASON

Started all 18 games at Mac Linebacker... Finished second on the team with a career-high 8.5 sacks... Also finished second on the team with 10.5 tackles for loss and two forced fumbles... Tied for the team lead with three fumble recoveries... Recorded a total of 24.5 tackles (18 solo)... Notched first sack of season in Week 4 against Tampa Bay... Grabbed 2.5 sacks in a two-game span from Weeks 8-9... Recorded a season-high two sacks against Orlando in Week 12... Had 6.5 sacks with two games remaining before recording one in each of the last two contests.





		ustin	arris	sh 🥑
Ht.	Wt.	DOB	AFL Exp	College
6-2	255	May 10, 1984	3	Kent State

GAMES PLAYED/STARTED: 2012 (16), 2011 (17), 2010 (13) AFL TOTALS: 46 games POSTSEASON TOTALS: 4 games AFL EXPERIENCE: Pittsburgh Power (2012), Jacksonville Sharks (2010-11)

TRANSACTION NOTES

Assigned to the Jacksonville roster on a one-year contract, December 10, 2012... Enters his fourth season in the Arena Football League (Jacksonville, 2010-11 - Pittsburgh, 2012).

AFL EXPERIENCE

2012 Appeared in 16 games for the Pittsburgh Power in 2012, emerging as one of the team's top pass rushers... Ranked second on his team with 7.0 tackles for loss and third with 4.0 sacks... Also notched three quarterback hurries, forced a fumble and recovered two fumbles... Returned a fumble 40 yards for a touchdown. 2011 Was a key member of the Sharks' ArenaBowl XXIV-winning team in 2011... Played in 17 regular season games, making nine starts along the defensive line and six starts at Mac linebacker... Totaled 23.5 tackles (13 solo), 5.5 tackles for loss and 4.0 sacks... Led all Shark defenders with 2.0 tackles for loss during the 2011 postseason. 2010 Made his AFL debut for the Sharks in 2010... Logged three sacks, three forced fumbles and three fumble recoveries that season.

OTHER PRO EXPERIENCI

2007-09 Parrish spent three years in arenafootball2, playing for the Laredo Lobos in 2007 and the Wilkes-Barre/Scranton Pioneers in both 2008 and 2009. 2006 Undrafted out of college, Parrish attended minicamp with the New York Jets prior to the 2006 NFL season.

COLLEGE

Parrish starred at Kent State University where he emerged as one of the top linebackers in school history... Selected to the All-Mid American Conference First Team as a senior in 2005 after racking up 96 total tackles, a single-season school-record 20.5 tackles for loss, and 8.5 sacks... Also notched five quarterback hurries and led the team with three forced fumbles that season... Selected Second Team-All MAC after totaling 56 tackles, 17.5 tackles for loss and a career-high 14.0 sacks... Recorded two pass breakups, four quarterback hurries and two forced fumbles as well... Recorded 46 total tackles, 5.0 tackles for loss, one sack and two fumble recoveries as a sophomore in 2003... Played in every one of Kent State's games as a freshman in 2002, logging 34 tackles, 5.0 tackles for loss and 1.5 sacks.

PERSONAL

Attended Fairmont Heights High School in Capital Heights, Maryland... Racked up 118 tackles and 21 sacks as a high school senior.

						AFL	ST	ATI	STI(CS .						
DEFENSE	TAC	KLES		FOR	LOSS			FUN	IBLES		INTE	RCEP	TION	s	scol	RING
<u>Year Team</u>	Tot	UA	Α	TFL	YDS	Sck	YDS	FF	FR	YDS	INT	YDS	PBU	BLK	Safe	TDs
2010 Jacksonville	26.5	21	11	3.0	-	3.0	-	3	3	0	0	0	3	0	0	2
2011 Jacksonville	23.5	13	21	5.5	13	4.0	12	0	2	0	0	0	1	0	0	0
2012 Pittsburgh	27.5	20	15	7.0	38	4.0	17	1	2	40	0	0	0	0	0	1
Career Total	77.5	54	47	15.5	-	11.0	-	4	7	40	0	0	4	0	0	3





W	NDB	errar		5mith 10
Ht.	Wt.	DOB	AFL Ex	p College
6-2	198	Feb 9, 1987	2	South Carolina St.

GAMES PLAYED/STARTED: 2012 (18/18) 2011 (18/13)
AFL TOTALS: 36 games, 31 starts
POSTSEASON TOTALS: 5 games, 5 starts
AFLEVEEDIENOE La character (2011 12)

AFL EXPERIENCE: Jacksonville Sharks (2011-12)

TRANSACTION NOTES

Assigned to the Jacksonville Sharks on a two-year contract, October 17, 2012... Is a two-year Arena Football League veteran (Jacksonville 2011-12)

AFL EXPERIENCE

2012 Smith established new franchise records in all-purpose yards (2,984), kick return yards (1,707) and kick return touchdowns (3)... Scored 34 touchdowns (29 receiving, 2 rushing, 3 kick return)... Moved to defensive back midway through the team's Week 18 matchup against Milwaukee due to an injury to Micheaux Robinson... Including playoffs, Smith recorded an interception in each of the Sharks' final five games... **2011** Played in 17 games as a rookie... Had his best day in the secondary, Week 9 at Philadelphia (5/6), where he had two interceptions for 57 yards, including a 41-yard interception return for a touchdown... Tied for second on the team with six interceptions in 2011.

OTHER PRO EXPERIENCE

2010 Went to training camp with and was a member of the NFL Green Bay Packers practice squad.

COLLEGE

Played at South Carolina State University from 2006-09... Smith was a four-year starter for the Bulldogs, gaining experience on both sides of the ball. Smith spent three seasons as a wide receiver where he caught 108 passes for 1,516 yards and 13 TDs... As a junior, Smith converted to defensive back... In his 13 games, Smith had 26 tackles (15 solo), four interceptions and two fumble recoveries... One fumble recovery was returned 41 yards for the winning score against Florida A&M.

PERSONAL

Born February 9, 1987... Attended Aiken (S.C.) High School.

2012 SEASON

Started all 18 games (16 at receiver, two at defensive back), one of four players on the team to accomplish the feat... Led team with 1,158 receiving yards and 29 touchdowns on 99 catches... That reception total ranked him second on the team... Also served as team's primary kick returner, racking up 1,707 yards and three touchdowns on 84 returns... Set new franchise records in kick return touchdowns (3), kick return yards (1,707), missed field goal return yards (77) and allpurpose yards (2,984) ... Ranked fouth in the league in all-purpose yards... Racked up 125+ all-purpose yards in each of the first 10 games of the season... Scored two or more touchdowns in 9 of team's first 11 games... Notched a season-high 11 catches against Georgia in Week 4... Racked up a season-high 309 all-purpose yards in Week 4 against Tampa Bay, returning back-to-back kickoffs for touchdowns in that span... Recorded individual team season highs in receiving yards (154) and receiving touchdowns (5) against Utah in Week 6... Caught 10 passes for 125 yards and three scores against Spokane in Week 8... Hauled in three touchdown catches against Orlando in Week 12... Matched a season-high with 11 catches totaling 122 yards and three scores against Cleveland in Week 16... When Micheaux Robinson suffered a season-ending injury in Week 18 against Milwaukee, Smith switched to defensive back for the remainder of the regular season... Recorded an interception in each of the team's last two regular-season games... Totaled 21.5 total tackles (19 solo) and two pass breakups as a defender.



AFL STATISTICS

RECEIVING Year Team 2012 Jacksonville Career Total	<u>Rec</u> 99 99	<u>Yds</u> 1158 1158		TD 29* 29	<u>Lng</u> 42 42	Avg/ Catcl 11.7 11.7	<u>1</u>	Avg/ Gam 64.3 64.3	<u>e</u>							
RUSHING																
<u>Year Team</u>	Att	Gain	Loss	Net	TD	Lng	Avq									
2012 Jacksonville	4	8	1	7	2	6	0.4									
Career Total	4	8	1	7	2	6	0.4									
DEFENSE	TACKLES FOR LOSS						FUM	BLES		INTE	RCEP	TION	5	SCO	RING	
Year Team	Tot	UA	А	TFL	YDS	Sck	YDS	FF	FR	YDS	INT	YDS	PBU	BLK	Safe	TDs
2011 Jacksonville	65.5	51	29	1.0	1	0.0	0	1	3#	10	6	84	5	0	0	3
2012 Jacksonville	21.5	19	5	0	0	0.0	0	0	0	0	2	35	2	0	0	0
Career Total	87.0	70	34	1.0	1	0.0	0	1	3	10	8	119	7	0	0	3

RETURNS	Kicko	offs		Missed FG					
<u>Year Team</u>	No	Yds	TDs	Avg	No	Yds	TDs	Avg	
2011 Jacksonville	1	12	0	12.0	1	0	0	0	
2012 Jacksonville	84*	1707*	3	20.3	4	77	0	19.2	
Career Total	85	1719	3	20.2	4	77	0	19.2	

* Team Leader

Shared Team Lead

† Sharks Career Leader





WR/JIB	Charlie	Hun	
Ht. Wt.	DOB AF	L Ехр	College

	•
6-4 225 March 12, 1983 2 Florida S	tate

GAMES PLAYED/STARTED: 2012 (14/14), 2011 (13/12) AFL TOTALS: 27 games, 26 starts **POSTSEASON TOTALS:** 5 games AFL EXPERIENCE: Jacksonville Sharks (2011-12)

TRANSACTION NOTES

Assigned to the Jacksonville Sharks on a two-year contract, October 24, 2012... Jacksonville native is a two-year Arena Football League veteran (Jacksonville, 2011-12).

AFL EXPERIENCE

2012 Started the team's final 14 games at Jack linebacker after missing first four weeks with a knee injury suffered during the preseason... Despite the missed time, finished third on the team with 51 total tackles (37 solo)... Tied for fourth on the team with eight pass breakups... Snagged two interceptions. 2011 Assigned to the Jacksonville Sharks 2011 roster for his rookie season, October 19, 2010... Played in 13 games as a rookie... Had his best game of his rookie campaign, Week 10 vs Iowa (5/13), where he was in on four tackles while also picking off a single-game franchise-record three Barnstormer passes for 25 yards.

OTHER PRO EXPERIENCE

2010 Played linebacker for the Wyoming Calvary of the American Indoor Football Association (AIFA). 2009 Hunt got his first taste of professional football as a member of the Utah Saints, also of the AIFA.

(COLLEGE

Played at Florida State University from 2006-09... Played linebacker for the Seminoles.

PERSONAL

Born March 12, 1983... Attended Episcopal (Jacksonville, Fla.) High School where his father, Charles Hunt Sr., once coached the football team... Followed in the footsteps of his father when he went to FSU... Hunt Sr. played linebacker for the Seminoles from 1970-72, and was drafted in the 10th round (#253 overall) by the NFL San Francisco 49ers in the 1973 NFL Draft. Hunt Sr. Also spent time with the Tampa Bay Buccaneers.

2.0

3

55

106.579

Started team's final 14 games at Jack linebacker after missing first four weeks with a knee injury suffered in team's preseason scrimmage against New Orleans... Despite the missed time, finished third on the team with 51 total tackles (37 solo)... tied for fourth on the team with eight pass breakups ... Notched three total tackles (two solo) in season debut against Cleveland in Week 7... Forced a fumble in Week 9 against New Orleans... Snagged first interception of season in Week 10 against Philadelphia... Also grabbed a pick in Week 18 against Milwaukee... Made a season-high seven total tackles (six solo) in Week 13 against Tampa Bay ... Notched three pass breakups in Week 16 against Cleveland.

1

0

1

0

95

13 0

CS STATIST TACKLES FOR LOSS FUMBLES INTERCEPTIONS SCORING YDS PBU BLK YDS Sck FF FR YDS INT Safe TDs Year Team Tot UA TFI YDS Α 2011 Jacksonville 55.5 42 27 2.0 3 0.0 0 1 1 0 4 51 5 0 0 2012 Jacksonville 51.0 37 28* 0 0 0.0 0 0 0 2 44 8 0

2

1

n

6

0.0 0

* Team Leader

Career Total

Defense

Shared Team Lead

† Sharks Career Leader





		Be	rnard	Morr	S 14
	Ht.	Wt.	DOB	AFL Exp	College
-	6-3	215	May 29, 198	5 3	Marshall

GAMES PLAYED/STARTED: 2012 (16/11), 2011 (11/9), 2010 (16/4) AFL TOTALS: 43 games, 24 starts POSTSEASON TOTALS: 2 games, 2 starts

USISEASUN IUTALS: 2 Yames, 2 Starts

AFL EXPERIENCE: Jacksonville Sharks (2010, 2012) Pittsburgh Power (2011)

TRANSACTION NOTES

Assigned to the Jacksonville Sharks on a two-year contract, October 24, 2012... Is a three-year Arena Football League veteran (Jacksonville (2010, 2012), (Pittsburgh 2011).

AFL EXPERIENCE

2012 Morris joined the Sharks prior to Week 3 for his third season in the Arena Football League and his second stint with the team... Started final 11 games after Omar Jacobs suffered season-ending injury... Led team to 7-4 record as a starter... Completed 217 of 349 passes (62.2%) for 59 touchdowns against 14 interceptions... Set a new franchise record and finished second in the league with 291 rushing yards. 2011 Assigned to the expansion Pittsburgh Power, September 27, 2010... Played in 11 games... Finished season throwing 55 touchdowns against just nine interceptions... Morris also led the Power in rushing with 312 yards on just 46 carries. **2010** Completed 51 of 83 passes for 567 yards and eight scores as Jacksonville's backup quarterback during the 2010 season. The versatile Morris saw action at multiple positions for the Sharks... Morris was the team's second-leading rusher, carrying the ball 32 times for 97 yards and six touchdowns. Morris also started three games at Jack linebacker, recording twelve total tackles and a pass breakup.

OTHER PRO EXPERIENCE

2009 Morris began his professional career with the Arkansas Twisters of the Indoor Football League.

COLLEGE

Played at the Marshall University from 2004-07... Morris, an invited walk-on, finished his Thundering Herd career completing 483 of 803 passes for 5,616 yards and 31 touchdowns... Morris also rushed the ball 292 times during his four-year career with the Herd, tallying 1,086 yards and 10 rushing scores... Majored in sports marketing and management while attending Marshall.

PERSONAL

Born May 29, 1985... Attended Jones (Orlando, Fla.) High School where he lettered in football, basketball and baseball... Coached by Birto Benjamin, Morris was named the team's best offensive back and best offensive player... Threw for 1,179 yards as a senior with 14 touchdowns... Also averaged nine points and 10 rebounds per game for the basketball team, helping them to a 29-6 record and a class 3A state runner-up finish... Son of Marcia Morris.

2012 SEASON

Joined team in Week 3 after serving as team's backup quarterback in 2010 and beginning 2011 season as Pittsburgh's starter... Started final 11 games after Omar Jacobs suffered season-ending injury... Led team to 7-4 record as a starter... Completed 217 of 349 passes (62.2%) for 59 touchdowns against 14 interceptions... Set a new franchise record and finished second in the league with 291 rushing yards... Led all AFL players in averaging 4.4 yards per carry... Came off the bench in the second half of team's Week 4 game against Tampa Bay, nearly leading a dramatic comeback ... Entered in the second half of the team's Week 9 game against New Orleans, helping the Sharks erase a 23-point deficit en route to a 41-37 win on national television... Made first start of the season in Week 10 at Philadelphia... Picked up first win as a starter this season in Week 11 against Iowa... Fired six touchdown passes in Week 12 win against Orlando, matching that total the following week against Tampa Bay ... Set a singlegame franchise record with 68 rushing yards against Georgia in Week 14... After throwing three interceptions in Week 15 loss to Philadelphia, bounced back with seven touchdown passes and no interceptions against Cleveland in Week 16... Finished the regular season by firing 17 touchdown passes against just one interception in team's final three games ... Tossed eight touchdown passes - setting a new career high - in Week 20 against Pittsburgh despite only playing the first three quarters of the game ... Matched a franchise record with nine total touchdowns in that game.

AFL STATISTICS

PASSING						
<u>Year Team</u>	Cmp Att	Cmp%	Yds	TD	Int	Avg/Game
2010 Jacksonville	51 83	61.4*	567	8	0	35.4
2011 Pittsburgh	216* 345*	62.6*	2428*	55*	9*	220.7
2012 Jacksonville	217* 349*	62.2	2402*	59*	14*	171.6
Career Total	484 777	62.3	5397	122	23	125.5
RUSHING						

<u>Year Team</u>	Att	Gain	Loss	Net	TD	Lng	Avg/Game
2010 Jacksonville	32	97	0	97	6	24	6.1
2011 Pittsburgh	46	317*	5	312*	4	43*	28.4
2012 Jacksonville	68	314*	23*	291*	11*	39*	20.8*
Career Total	146	728	28	700	21	43	16.3
A MARKET CARD THE SAME AND A MARKET AND AND AND A MARKET AN						No. of Concession, Name	



	Re	ndrick	Taylor	20
Ht.	Wt.	DOB	AFL Exp	College
6-2	260	April 3, 1987	7 1	Clemson

GAMES PLAYED/STARTED: 2012 (13/12) AFL TOTALS: 13 games, 12 starts POSTSEASON TOTALS: 2 games, 2 starts AFL EXPERIENCE: Jacksonville Sharks (2012)

TRANSACTION NOTES

Assigned to the Jacksonville Sharks on a one-year contract, November 6, 2012... Is a second-year Arena Football League veteran (Jacksonville, 2012).

AFL EXPERIENCE

_2012 Taylor played in 13 games (12 starts) with the Sharks during his rookie season... Ranked second on the team and third in the league with 225 rushing yards and an average of 4.1 yards per carry... Scored five rushing touchdowns, including two scores in Week 4 against Tampa Bay... Returned from a leg injury in week 11 against lowa, setting a franchise record with 50 rushing yards in that game (Record was later broken by QB Bernard Morris)... Earned the AFL's Spalding Highlight of the Week award for a 31-yard touchdown burst against the Barnstormers.

OTHER PRO EXPERIENCE

2010 finished the season as part of the NFL Tampa bay Buccaneers' practice squad... Had been with the team in training camp and was waived, September 4, only to return to the Bucs in December. Tampa then waived Taylor, August 29. Taylor also played for the United Football League's Omaha Nighthawks in the league's inaugural 2010 season.

COLLEGE

Played at Clemson University from 2005-09... Taylor played his first three seasons with the Tigers as a receiver, totaling 46 receptions for 480 yards and one TD from 2005 to 2007. After redshirting the 2008 season due to injury, Taylor moved to fullback in 2009 and carried the ball 13 times for 37 yards and caught eight passes for 43 yards. As a blocker, Taylor helped Clemson average 170.4 rushing yards per game and 4.8 yards per carry during his senior season... Majored in special education while attending Clemson.

PERSONAL

Born April 3, 1987... Attended Marlboro County (Clio, S.C.) High School where he was a four-year letterman in football and track, while also lettering twice in basketball... Earned a 2004 Shrine Bowl selection after a standout high school career. Coached by Dean Boyd, Taylor was a SuperPrep Mid-Atlantic team member as the second ranked prospect in South Carolina... Had 24 catches for 550 yards and four TDs, while also rushing for 1,001 yards during his senior season... Mr. Football finalist in South Carolina... 16th ranked athlete in the nation and fifth ranked prospect in South Carolina by Rivals.com.

2012 SEASON

Rookie fullback appeared in 13 games, making 12 starts... Ended the season second on the team with 225 rushing yards and five touchdowns on 55 carries... finished third in the AFL with an average of 4.1 yards per carry... Started team's season opener in Kansas City... Scored first two career touchdowns in Week 4 against Tampa Bay... Notched two more touchdown runs in Week 9 against New Orleans... Spent four weeks on injured reserve with a leg injury, returning in Week 11... In return to action, established a new franchise record with 50 rushing yards against lowa, though the record was subsequently broken by quarterback Bernard Morris... earned "Spalding Highlight of the Week" for his 31-yard touchdown run in that game... Racked up 27 yards on six carries in Week 19 against Orlando... Set a new career high with 59 rushing yards on seven carries against Pittsburgh in the regular-season finale.

AFL STATISTICS

Att	Gain	Loss	Net	TD	Lng	Avg/Game
55	239	12	227	5	31	17.5
55	239	12	227	5	31	17.5
				Avg/		Avg/
Rec	Yds	TD	Lng	Catch	า	Game
2	16	0	14	8.0		1.2
	55	55 239 55 239 Rec Yds	55 239 12 55 239 12 Rec Yds TD	55 239 12 227 55 239 12 227 Rec Yds TD Lng	55 239 12 227 5 55 239 12 227 5 Avg/ Rec Yds TD Lng Catch	55 239 12 227 5 31 55 239 12 227 5 31 Avg/ Rec Yds TD Lng Catch

* Team Leader

Shared Team Lead

† Sharks Career Leader





		ulian		rtse		\Im	
Ht.	Wt.	DC	DB	AFL Exp		College	L
6-3	290	Mar.	8, 1988	1	Ca	tawba (NC	;)

GAMES PLAYED/STARTED: 2012 (3/0) AFL TOTALS: 3 games, 0 starts POSTSEASON TOTALS: -none-AFL EXPERIENCE: Jacksonville Sharks (2012)

TRANSACTION NOTES

Assigned to the Jacksonville roster on a two-year contract, January 17, 2013... Is entering his second season in the Arena Football League (Jacksonville, 2012).

AFL EXPERIENCE

2012 First joined the Sharks on June 28, 2012 as an AFL rookie... Appeared in each of the Sharks' final three regular-season games, totaling 4.5 tackles (four solo)... Made two solo tackles in AFL debut against Milwaukee in Week 18.

OTHER PRO EXPERIENCE

 $\underline{2011}$ Signed with the Tennessee Titans as an undrafted free agent on July 28, 2011... released by the team on September 2, 2011.

COLLEGE

Played at Catawba College (Salisbury, N.C.) from 2006-10 (2006 redshirt)... In his collegiate career, totaled 96 tackles, 30 tackles for loss, nine sacks, one fumble recovery, two forced fumbles and one interception...Earned All-SAC honors as a senior in 2010...That year, he recorded 29 tackles, eight tackles for loss and five sacks...Notched his only career interception as a junior in 2009...Compiled a career-high of 11 tackles for loss as a sophomore in 2008...Saw action in all 13 of Catawba's games as a redshirt freshman in 2007.

PERSONAL

Born on March 8, 1988 in Fort Bragg, N.C. Attended Ridgeview High School in Columbia, S.C...Majored in Sports Management at Catawba.

							AFL	.ST	ATE	ST (<u>}S</u>						
Defense	TAC	KLES		FOR LOSS				FUMBLES			INTERCEPTIONS				SCORING		
Year Team	Tot	UA	А	TFL	YDS	Sck	YDS	FF	FR	YDS	INT	YDS	PBU	BLK	Safe	TDs	
2012 Jacksonville	4.5	4	1	0	0	0.0	0	0	0	0	0	0	0	0	0	0	
Career Total	4.5	4	1	0	0	0.0	0	0	0	0	0	0	0	0	0	0	

2012 SEASON

Appeared in final three games after joining team prior to Week 17... Was inactive against New Orleans in Week 17... Made career debut in Week 18 against Milwaukee, notching two solo tackles in that game... Recorded 1.5 total tackles (one solo) in Week 19 against Orlando... Notched a solo tackle in Week 20 at Pittsburgh.





DL Rashaad Duncan 45

6-2	315	Dec 10,1985	R	Pittsburgh

GAMES PLAYED/STARTED: -none-AFL TOTALS: -none-POSTSEASON TOTALS: -none-AFL EXPERIENCE: -none-

AFL NOTES

Assigned to the Jacksonville roster on a two-year contract, February 28, 2013... Is looking for his first AFL game experience after missing all of 2012 due to injury.

AFL EXPERIENCE

2012 Duncan was assigned to the Jacksonville roster prior ot the 2012, must missed the entire season with injury. 2011 Assigned to the Sharks prior to the 2011 season but was then signed by the NFL Washington Redskins before playing a game in Jacksonville.

OTHER PRO EXPERIENCE

2010 Spent time on the Buffalo Bills' practice squad. 2009 Signed with the Tampa Bay Buccaneers as an undrafted free agent, May 1... Joined the team's practice squad, September 7, before being released, October 13... Later signed to the Carolina Panthers' practice squad, October 20 only to be released a week later.

COLLEGE

Played for the University of Pittsburgh from 2005-08... Duncan played in 48 consecutive games during his four-year Panther career... Finished with 145 tackles and 5.5 sacks.

PERSONAL

Born December 10, 1985... Attended Glades Central (Belle Glade, Fla.) High School where he was an All-Florida Class 3A second-team honoree who led the perennial power to undefeated regular seasons each of his last two years... Coached by Larry Coffey, Duncan was an All-Palm Beach County selection... All-Western Conference... Selected to play in the Outback Steakhouse All-Star Game... SuperPrep All-Dixie Team... Rated one of Florida's top 85 players by SuperPrep... Also participated in baseball and track and field... Son of Lawrence Duncan and Joyce Johnson-Edward... Graduated from Pitt with a bachelor's degree in administration of justice.

2012 SEASON

Missed entire season after suffering Achilles injury during training camp.





		ant Clo	duser	
Ht.	Wt.	DOB	AFL Exp	College
6-3	315	Sept. 22, 1988	1	Villanova

GAMES PLAYED/STARTED: 2012 (13/13) AFL TOTALS: 13 games, 13 starts POSTSEASON TOTALS: 2 games, 2 starts AFL EXPERIENCE: Jacksonville Sharks (2012)

TRANSACTION NOTES

Assigned to the Jacksonville roster on a two-year contract, October 26, 2012... Is a second-year Arena Football League veteran (Jacksonville, 2012).

AFL EXPERIENCE

2012 Joined the Sharks prior to the team's Week 8 matchup with Spokane for what was his rookie season in the AFL... Started each of the team's final 13 regular-season games... Sharks went 8-5 in games in which he played... Also started both of Jacksonville's playoff contests... Assisted on a tackle in Week 9 against New Orleans.

OTHER PRO EXPERIENCE

2011 Signed with the National Football League New York Giants as an undrafted free agent... Spent training camp with the club but was released prior to the start of the regular season.

COLLEGE

Played at Villanova University from 2007-10... Started at guard as a freshman and became an anchor to the Wildcats' offensive line. Started all 53 games during his career with the Wildcats... Received first-team All-America and Colonial Athletic Conference first-team honors in his senior season... Double majored in Criminal Justice and Sociology while attending Villanova.

PERSONAL

Born June 20, 1989... Attended Altoona (Pa.) High School where he was a three-year letterman in football, wrestling and track and field... Was a first-team All-State selection as a senior in 2006... Also was the Altoona Mirror Athlete of the Year and names the school MVP... Older brother, Bron Clouser, played football at Slipper Rock University and his father Ty Clouser played football at Lock Haven University... Double majored in Criminal Justice and Sociology while attending Villanova.

2012 SEASON

Midseason acquisition joined team prior to Week 8 matchup with Spokane... Started team's final 13 games at center... Sharks went 8-5 in games in which he played... Assisted on a tackle in Week 9 against New Orleans.





		366	Mor	ales	
Ht.	Wt.	DC	B A	AFL Exp	College
6-6	330	Dec. 29	, 1983	3	Wyoming

GAMES PLAYED/STARTED: 2012 (6/6) 2011 (18/18), 2010 (16/16) AFL TOTALS: 40 games, 40 starts POSTSEASON TOTALS: 4 games AFL EXPERIENCE: Jacksonville Sharks (2010-12)

TRANSACTION NOTES

Assigned to the Jacksonville Sharks on a two-year contract, October 17, 2012... Is a three-year Arena Football League veteran (Jacksonville 2010-12).

AFL EXPERIENCE

2012 Returned from a shoulder injury to make six regular-season starts. 2011 A member of the Arena Bowl XXIV Champion Jacksonville Sharks. Helped to anchor an offensive line that allowed just 12 sacks the entire season. 2010 Began his AFL career as a member of the expansion Sharks, starting all 16 of the team's regular season games.

COLLEGE

Played at the University of Wyoming from 2001-2004... Morales was a four-year letterman... Played offensive guard... Was nominated as an All-Mid Western Conference Honorable Mention in 2004... Majored in Art while attending Wyoming

PERSONAL

Born December 29, 1983... Attended Canyon (TX.) High School where he was a threeyear letterman in football as well as a two-year letterman in basketball... Was an All-District, All-Cinte-Tex and All-Panhandle selection... Son of Veronica Morales.

2012 SEASON

Joined team prior to Week 10 matchup with Philadelphia... Made season debut in Week 12 against Orlando... Started six of the team's final nine games, helping the Sharks to a 3-3 record in the games in which he played... Rolled out of the backfield for an 11-yard reception against Cleveland in Week 16.

AFL STATISTICS

DEFENSE	TAC	KLES		FOR	LOSS				FUN	IBLES					SCO	RING
<u>Year Team</u>	Tot	UA	Α	TFL	YDS	Sck	YDS	PBU	FF	FR	YDS	INT	YDS	BLK	Safe	TDs
2010 Jacksonville	2	0	0	0	0	0	0	0	0	0	0	0	0	0	0	0
2011 Jacksonville	1	0	0	0	0	0	0	0	0	0	0	0	0	0	0	0
2012 Jacksonville	1	0	0	0	0	0	0	0	0	0	0	0	0	0	0	0
Career Total	4	0	0	0	0	0	0	0	0	0	0	0	0	0	0	0

RECEIVING Year Team	Rec	Yds	TD	Lng	Avg/ Catch	Avg/ Game
2010 Jacksonville	1	6	1	6	6.0	0.4
2011 Jacksonville	1	9	1	9	9.0	0.7
2012 Jacksonville	1	11	0	11	11.0	1.8
Career Total	3	26	2	11	8.7	0.7

* Team Leader

Shared Team Lead

† Sharks Career Leader





NEW PLAYERS





		R.J. A	rchei	P
Ht.	Wt.	DOB	AFL Exp	College
6-2	220	Aug 7, 1987	2	William & Mary

GAMES PLAYED/STARTED: 2012 (11/11), 2011 (13/9) AFL TOTALS: 24 games, 20 starts POSTSEASON TOTALS: -none-AFL EXPERIENCE: Georgia Force (2012), Milwaukee Mustangs (2011)

AFL NOTES

Assigned to the Jacksonville roster on a two-year contract, November 12, 2012... Is a two-year Arena Football League veteran (Milwaukee, 2011 - Georgia, 2012)

AFL EXPERIENCE

2012 Appeared in 11 games with the Georgia Force during the 2012 season, finishing as the team's leading passer... completed 229 of 382 attempts (60%) for 2,446 yards and 49 touchdowns against 12 interceptions... Also was team's third leading rusher with seven carries for 43 yards and a touchdown... Had three games in which he threw for six or more touchdown passes without a single interception. 2011 Played in 13 games for the Milwaukee Mustangs in 2011, his rookie season in the AFL... Completed 59% of his passes for 2,353 yards and 27 touchdowns against 14 interceptions... Notched his first career win against the Philadelphia Soul in his third career game.

OTHER PRO EXPERIENCE

2012 Archer signed with the Detroit Lions midway through the 2012 AFL season to attend the team's May minicamp... Returned to Georgia before again heading to Detroit for NFL training camp... Released by the Lions on August 23, 2012. **2010** Originally signed by the Minnesota Vikings as an undrafted free agent in 2010... Spent time on Minnesota's practice squad and was eventually elevated to the 53-man roster for one game before being released by the team.

COLLEGE

Starred at the College of William & Mary... Led the Tribe to an 11-3 mark in his senior season (2009), eventually reaching the semifinals of the NCAA FCS Tournament... Was a second-team All-CAA selection that year, finishing second in the conference in passing yards per game.

PERSONAL

Archer is a native of Earlysville, Virginia.

AFL STATISTICS

PASSING						
<u>Year Team</u>	Cmp Att	Cmp%	Yds	TD	Int	Avg/Game
2011 Milwaukee	221 373	59.2	2353	27	14	181.0
2012 Georgia	229 382	59.9	2446	49	12	222.4
Career Total	450 755	59.6	4799	76	26	200.0
RUSHING						

Att	Gain	Loss	Net	TD	Lng	Avg/Game
18	35	0	35	5	19	2.7
7	48	5	43	1	25	3.9
25	83	5	78	6	25	3.3
	Att 18 7 25	18 35 7 48	18 35 0 7 48 5	1835035748543	183503557485431	7 48 5 43 1 25

DACCINO



NR		Mauric	ie Av	ery
Ht.	Wt.	DOB	AFL Exp	College
6-1	215	Jan. 3, 1984	R	Memphis

GAMES PLAYED: -none-AFL TOTALS: -none-POSTSEASON TOTALS: -none-AFL EXPERIENCE: -none-

TRANSACTION NOTES

Assigned to the Jacksonville Sharks on a one-year rookie contract, March 5, 2013... Enters his first season in the Arena Football League.

OTHER PRO EXPERIENCE

Avery is no stranger to indoor football, spending six seasons playing at the professional level... 2012 Avery joined the Indoor Football League's Allen Wranglers in 2012, leading the team with 52 catches for 506 yards and 16 touchdowns... 2011 In his second season with the Omaha Beef, Avery caught 70 passes for 809 yards and 18 touchdowns, finishing the season as the team's leading receiver... 2010 Avery played wideout for the Indoor Football League's (IFL) Omaha Beef where he had a career-high 83 receptions while rushing for six TDs... 2009 Avery had 913 receiving yards while also throwing for 10 TDs as a member of the River City Rage of the IFL... 2008 Avery joined the Mississippi Mudcats of the American Indoor Football Association (AIFA). He caught 22 passes for the Mudcats... 2007 played for the Odessa Roughnecks of the Lone Star Football League, where he caught 63 passes for 879 yards and 14 TDs.

COLLEGE

Played at the University of Memphis from 2002-05... Avery was a four-year letter winner who went to the Tigers as a quarterback and was converted to a receiver by his sophomore season... Finished his U of M career tied for sixth in pass receptions with 97, and seventh in receiving yards with 1,373. He also added 11 TDs receptions and five TD passes while playing for the Tigers... Holds the school record for receptions in a game with 13, which he accomplished against UAB in 2003. Named second-team All-Conference USA in 2003... Shared team's Offensive MVP award with DeAngelo Williams in 2005... Voted a permanent team captain by his teammates for 2005... Invited to the Hula Bowl following his senior season.

PERSONAL

Attended McNair (Atlanta, Ga.) High School where he was one of the most highly-rated quarterbacks coming out of the Southeast in 2001... Coached by Johnny Gilbert, Avery was twice named the Offensive Player of the Year in Dekalb County. As a senior, Avery earned an All-DeKalb County selection by setting McNair records for TD passes (21) and rushing TDs (10) in a season... Was a 4A All-State selection and was rated as the number one quarterback prospect in the state of Georgia in 2001... Also lettered in basketball and track and was a three-year member of the McNair honor roll... The son of Stacey Avery... Majored in sport management while attending Memphis.





		Dusty	Bei	
Ht.	Wt.	DOB	AFL Exp	College
6-2	250	Oct. 25, 1985	3	Western Kentucky

GAMES PLAYED: 2012 (9), 2011 (15), 2010 (8)

AFL TOTALS: 32 games

POSTSEASON TOTALS: 1 gam

AFL EXPERIENCE: Philadelphia Soul (2012), Dallas Vigilantes (2011), Tampa Bay Storm (2010), Alabama Vipers (2011)

TRANSACTION NOTES

Assigned to the Jacksonville roster on a two-year contract, February 6, 2013... Is entering his fourth season in the Arena Football League (Philadelphia, 2012), Dallas (2011), Tampa Bay (2010), Alabama (2010).

AFL EXPERIENCE

2012 Recorded 19 tackles and three sacks in 12 games with the Philadelphia Soul. 2011 Earned Second Team All-Arena honors in 2011 after racking up 11 sacks with the Dallas Vigilantes. 2010 Recorded 2.5 sacks as a rookie splitting time between the Alabama Vipers and Tampa Bay Storm.

OTHER PRO EXPERIENCE

Bear spent the 2009 season with the Florida Firecats of the af2. During that season he played in 16 games, recorded 26.5 total tackles and four tackles for a loss and made two sacks while forcing and recovering a fumble.

COLLEGE

Bear totaled 50 tackles and 4.5 sacks as a senior at Western Kentucky... Graduated from WKU in 2008 with a degree in Business Management... Notched a sack against the Florida Gators during his senior season.

PERSONAL

Bear is a native of Venice, Florida and attended Venice High School.

AFL STATISTICS

Defense	TACK	LES		FOR	LOSS			FUN	IBLES		INTE	RCEP	TION	S	SCOF	RING
<u>Year Team</u>	Tot	UA	Α	TFL	YDS	Sck	YDS	FF	FR	YDS	INT	YDS	PBU	BLK	Safe	TDs
2010 Alabama/Tampa Bay	20.5	15	11	2.5	-	2.5	0	0	0	0	0	0	0	0	0	0
2011 Dallas	43.5	19	19	12.0	68	11.0	65	0	1	0	1	0	1	1	2	1
2012 New Orleans	19.0	15	8	5.0	21	3.0	15	1	3	0	1	0	1	0	0	0
Career Total	83.0	64	38	19.5	89	16.5	80	1	4	0	2	0	2	1	2	0





GAMES PLAYED: 2012 (11), 2011 (18), 2010 (16) AFL TOTALS: 45 games POSTSEASON TOTALS: 3 games

AFL EXPERIENCE: Georgia Force (2011-12), Milwaukee Iron (2010)

TRANSACTION NOTES

Assigned to the Jacksonville roster on a two-year contract, February 6, 2013... Is entering his fourth season in the Arena Football League (Milwaukee, 2010), Georgia (2011-12).

AFL EXPERIENCE

2012 Earned Second-Team All-Arena honors despite missing several games due to injury... Led the Force with 11 interceptions, adding 54.5 total tackles. 2011 Logged a career high with 101.5 total tackles and pulled in a team-leading total of nine interceptions in his first season with the Georgia Force. 2010 Made an instant impact as a rookie with the Milwaukee Iron, recording 100.5 tackles and seven interceptions.

OTHER PRO EXPERIENC

Belton played for the af2's Arkansas Twisters in 2008 and the Green Bay Blizzard in 2009, where he was named All-af2 Defensive Back after putting up 82 solo tackles, 10 interceptions, and 22 pass break-ups.

COLLEGE


Belton starred at the University of Massachusetts, where he racked up 77 tackles, 8.0 tackles for loss, three sacks and two interceptions as a senior in 2006. That performance earned him a spot in the All-Atlantic 10 First Team.

PERSONAL

Belton is a native of Marlboro, Maryland. He played at Largo High School and attended Fork Union Military Academy in Virginia.

						AFL	ST	ATIS	STI (CS .					
Defense	TACKLES		FOR	LOSS			FUN	IBLES		INT	ERCEP	TION	S	SCO	RING
<u>Year Team</u>	Tot UA	А	TFL	YDS	Sck	YDS	FF	FR	YDS	INT	YDS	PBU	BLK	Safe	TDs
2010 Milwaukee	100.583	35	0	0	0.0	0	2	2	0	7	39	9	0	0	0
2011 Georgia	101.592	19	0	0	0.0	0	0	0	0	9	124	11	0	0	1
2012 Georgia	54.5 49	11	1.5	3	0.0	0	0	1	0	11	124	9	0	0	1
Career Total	256.5224	65	1.5	3	0.0	0	2	3	0	27	287	29	0	0	2







GAMES PLAYED/STARTED: -none-AFL TOTALS: -none-POSTSEASON TOTALS: -none-AFL EXPERIENCE: -none-

TRANSACTION NOTES

Assigned to the Jacksonville roster on a one-year rookie contract, December 13, 2012... Enters his first season in the Arena Football League.

COLLEGE

Spent the final two years of his college career at North Alabama... During his senior season, led the Lions to a 9-3 record... That season, completed 65% of his passes for a career-high 3,322 yards and 24 touchdowns against 12 interceptions... Also broke the 3,000-yard mark in 2010, totaling 3,051 yards and 21 touchdowns as a junior... Set a new school record with 447 passing yards in a single game... Began his college career at Georgia Southern, where he emerged as the team's starter in 2009 after seeing action in seven games as a freshman in 2008... In 2009, completed 64.7% of his passes for 1,774 yards and eight touchdowns... Majored in Business Management at North Alabama.



Born February 9, 1987... Attended Aiken (S.C.) High School... Son of Joe and Cheryl Chapple.





OL Thomas Claiborne

Ht.	Wt.	DOB	AFL Exp	College
6-3	340	July 23, 1988	1	Boston College

GAMES PLAYED/STARTED: 2012 (9/7) AFL TOTALS: 9 games, 7 starts POSTSEASON TOTALS: -none-AFL EXPERIENCE: Milwaukee Mustangs (2012)

AFL NOTES

Assigned to the Jacksonville roster, March 13, 2013... Is a one-year Arena Football League veteran (Milwaukee, 2012)

AFL EXPERIENCE

2012 Claiborne broke into the AFL with the Milwaukee Mustangs in 2012... Appeared in nine games with seven starts... Entered training camp with the Spokane Shock before being placed on reassignment and picked up by Milwaukee... Along with fellow Shark Nick Torresso, was part of an offensive line that only allowed 18 sacks during the entire season... Saw most of his action in the second half of the season, making his AFL debut on May 5 and logging his first start on May 11... Rushed five times for seven yards and a touchdown.

DTHER PRO EXPERIENCE

2011 Signed with the Tampa Bay Buccaneers as an undrafted free agent prior to the 2011 NFL season... Cut by Tampa Bay just prior to the start of the regular season.

COLLEGE

Played at Boston College from 2006-10... Appeared in 40 games, making a total of 34 starts at the school... Was an All-ACC selection as a sophomore in 2008... Developed into a mainstay at right guard over the course of his time with the Eagles.

PERSONAL

A native of Randolph, Massachusetts, Claiborne starred at Wellesley High School where he earned Prep Star All-American honors as a defensive lineman... Earned Boston Globe and Boston Herald All-Scholastic honors in 2005... Three-time All-Bay State League selection.

AFL STATISTICS

RUSHING							
<u>Year Team</u>	Att	Gain	Loss	Net	TD	Lng	Avg/Game
2012 Milwaukee	5	7	0	7	1	3	0.8
Career Total	5	7	0	7	1	3	0.8





WR London Crawford

пι.	VVT.	DOB	АГСЕХР	College
6-3	205	Oct 19, 1986	R	Arkansas

GAMES PLAYED/STARTED: -none-AFL TOTALS: -none-POSTSEASON TOTALS: -none-AFL EXPERIENCE: -none-

TRANSACTION NOTES

Assigned to the Jacksonville Roster on a one-year rookie contract, December 5, 2012... Enters his first season in the Arena Football League... Participated in the Sharks' open tryout that was held in Nashville, Tennessee in December of 2012.

OTHER PRO EXPERIENCE

2012 Spent the 2012 season with the Columbus Lions of the Professional Indoor Football League... Emerged as one of the league's top weapons, leading all PIFL receivers with 103 receptions... Ranked third in the league with 1,044 receiving yards... Selected as the PIFL's Offensive Rookie of the Year and earned a spot on the All-PIFL First Team.

2010 Signed with the National Football League's Houston Texans as an undrafted free agent... Waived by Houston prior to the start of the regular season... Spent time on the practice squads of the Canadian Football League's Hamilton Tiger-Cats and Toronto Argonauts.

COLLEGE

Played at the University of Arkansas... His most productive season came as a junior in 2008, as he racked up 27 catches for 311 yards and a touchdown that season... Totaled 53 receptions for 747 yards and four touchdowns during his college career... Also logged eight carries for 74 yards as a member of the Razorbacks... Majored in Kenisiology while at Arkansas.

PERSONAL

Crawford is a native of Mobile, Alabama and attended Davidson High School... Ranked by Scout as the No. 30 wide receiver nationwide and as the No. 11 overall player in Alabama... A track standout, he was the anchorman on his high school's 4x100 relay team... Also recruited by LSU, Auburn, LSU, Alabama, Miami, Louisville and Southern Miss... Son of James McCord and Dana Crawford.





		Jamaa	Fu	ige
Ht.	Wt.	DOB	AFL Exp	College
5-10	190	May 17, 1983	1	Clemson

GAMES PLAYED/STARTED: 2012 (6/0) AFL TOTALS: 6 games, 0 starts POSTSEASON TOTALS: 1 game AFL EXPERIENCE: New Orleans VooDoo (2012)

TRANSACTION NOTES

Assigned to the Jacksonville roster on a one-year contract, December 5, 2012... Enters his second Arena Football League season (New Orleans, 2011).

AFL EXPERIENCE

2012 Fudge made his AFL debut with the New Orleans VooDoo in 2012... A mid-season addition, appeared in six of the VooDoo's final seven games... Totaled 14.5 tackles (13 solo) and one pass breakup... Made a season-high 4.5 tackles in Week 19 against Tampa Bay... Played in New Orleans' Week 17 contest against the Sharks, recording a pair of tackles.

OTHER PRO EXPERIENCE

Fudge played four seasons in the National Football League, starting his career with his hometown Jacksonville Jaguars in 2006, signing with the team as an undrafted free agent... Appeared in 20 games over two season with the Jaguars, totaling 12 solo tackles, two passes defended, an interception and a forced fumble... Signed with the Atlanta Falcons in 2008, playing in 13 games over two seasons with Atlanta... Made his only career start against on December 28, 2008 against the St. Louis Rams... Career NFL totals include 33 games played and 27 total tackles (23 solo).

COLLEGE

Fudge attended Clemson University, where he was a mainstay in the Tiger lineup, appearing in 49 games over his four-year college career... Tabbed by multiple publications as a preseason All-ACC performer prior to his senior season (2005)... Racked up 10 interceptions which he returned for a total of 131 yards... Logged four interceptions as a sophomore in 2003, including two in the regular season finale against rival South Carolina... Added three picks in each of his final two seasons at the school... Set a school record for tackles by a defensive back in a single game, racking up 20 stops in a game against Virginia in 2003.

PERSONAL

Fudge is a Jacksonville native who attended Edward H. White High School.

	AFL STATISTICS														
Defense	TACKLES		FOR	LOSS			FUⅣ	IBLES		INT	ERCEP	τιον	s	SCOF	RING
<u>Year Team</u>	Tot UA	Α	TFL	YDS	Sck	YDS	FF	FR	YDS	INT	YDS	PBU	BLK	Safe	TDs
2012 New Orleans	14.5 13	3	0	0	0.0	0	0	0	0	0	0	1	0	0	0
Career Total	14.5 13	3	0	0	0.0	0	0	0	0	0	0	1	0	0	0

* Team Leader

Shared Team Lead

† Sharks Career Leader





WR Charles Gilbert

 Ht.
 Wt.
 DOB
 AFL Exp
 College

 6-0
 188
 May 18, 1987
 R
 Concordia (MN)

GAMES PLAYED: -none-AFL TOTALS: -none-POSTSEASON TOTALS: -none-AFL EXPERIENCE: -none-

TRANSACTION NOTES

Assigned to the Jacksonville Sharks on a one-year rookie contract, November 29, 2012... Is set to begin his rookie season in the NFL...

OTHER PRO EXPERIENCE

2012 Was invited to mini-camp by the Jacksonville Jaguars following the 2012 NFL Draft... Later signed with the team as a free agent in June... Waived by the Jaguars during NFL training camp.

COLLEGE

Finished his collegiate career at Concordia University (St. Paul), a Division II school in Minnesota... Emerged as the team's leading receiver in each of his final two seasons at the school... As a senior in 2011, racked up 46 catches for 1,068 yards and 14 touchdowns, averaging a whopping 23.2 yards per catch... Was on the receiving end of nearly half of his team's 30 passing touchdowns... Also added 364 kick return yards on 17 runbacks (23.2 yards per return)... Also ran track at Concordia, earning All-Region honors as a sprinter... Transferred to Concordia from Webber International University, a NAIA school in Florida... Majored in Criminal Justice while at Concordia.

PERSONAL

Gilbert is a Jacksonville native who starred at Ridgeview High School... A three-sport athlete, Gilbert was a two-time All-Conference First Team performer in both football and basketball, earning All-County First Team honors in both sports... Also ran track in high school... Son of Charles and Delores Gilbert.





WR		J.J. Hayes	
Ht.	Wt.	DOB AFL Exp	College
6-3	215	Aug. 10, 1989 R	Lamar

GAMES PLAYED: -none-AFL TOTALS: -none-POSTSEASON TOTALS: -none-AFL EXPERIENCE: -none-

TRANSACTION NOTES

Assigned to the Jacksonville roster on a one-year contract, November 28, 2012... Is set for his rookie season in the Arena Football League

COLLEGE

Completed his collegiate career with a decorated stint at Lamar University... Owns school records for receiving yards in a season (951), receiving yards in a game (212), and receptions in a game (14)... In 2011, finished as the team's leading receiver with 53 catches for 951 yards and eight touchdowns, earning a spot on the All-Southland Conference Second Team... also led his team in receptions (52) and receiving yards (745) and finished second among Lamar wideouts with six touchdown catches in 2010... Before heading to Lamar, led Navarro Junior College in receiving in 2009... Majored in Kinesiology at Lamar.

PERSONAL

A native of Diboll, Texas, Hayes was a four-sport athlete at Diboll High School... In addition to football, competed in basketball, soccer and track... Earned first-team all-district honors as a senior, leading Diboll with 35 catches for 573 yards and 10 scores... Son of Wendy Riggins.





DI		Delvi	n Jo	hnso	
Ht	Wt	D	OB A	EL Exp	Col

Ht.	vvt.	DOB	AFLEXP	College
6-3	320	Aug. 21, 1989	R	Marshall

GAMES PLAYED: -none-AFL TOTALS: -none-POSTSEASON TOTALS: -none-AFL EXPERIENCE: -none-

TRANSACTION NOTES

Assigned to the 2013 Jacksonville Sharks on a one-year rookie contract, March 8, 2013... Enters his first season in the Arena Football League.

OTHER PRO EXPERIENCE

2012 Signed with the NFL's Washington Redskins as an undrafted free agent... Waived before the end of training camp... Later spent several weeks as a member of the Redskins' practice squad during the 2012 season.

COLLEGE

Johnson spent his collegiate career at Marshall University, sharing an alma mater with Shark quarterback Bernard Morris... As a senior in 2011, Johnson started 12 of the Thundering Herd's 13 games and finished third on the team with 10.5 tackles for loss... He also totaled 42 tackles, two sacks, one fumble recovery and seven quarterback hurries.

PERSONAL

Johnson is a native of Woodruff, South Carolina.





		Cornel		Lewis
Ht.	Wt.	DOB	AFL Exp	College
6-5	335	Aug 1, 1986	2	Tennessee State

14

GAMES PLAYED/STARTED: 2012 (12/11), 2011 (3/3) AFL TOTALS: 15 games. 14 starts POSTSEASON TOTALS: -none-AFL EXPERIENCE: Iowa Barnstormers (2011-12)

AFL NOTES

Assigned to the Jacksonville roster on a two-year contract, November 15, 2012... Is a two-year Arena Football League veteran (Iowa, 2011-12).

AFL EXPERIENCE

2012 Played in 12 games for the Iowa Barnstormers in 2012, making 11 starts... Started the Barnstormers' Week 11 matchup against the Sharks on Sea Best Field. **2011** Joined Iowa late in 2011 season to begin his AFL career... Broke into the Barnstormer lineup to start the team's final three games that season.

OTHER PRO EXPERIENCE

2009 Signed with the Indianapolis Colts as an undrafted free agent following the 2009 NFL Draft, but did not appear in a game with the team.

COLLEGE

Began his college career at Florida State before transferring to Tennessee State... Was a standout offensive lineman at Tennessee State, starting all 23 of his team's games during his two seasons at the school... Selected to the All-Ohio Valley Conference First Team in both 2007 and 2008... Graded out at over 90 percent and did not allow a single sack during his senior season (2008).

PERSONAL

Is a Jacksonville native who attended Raines High School... Ranked as the No. 18 guard prospect in the country as a senior... Was a two-time All-Gateway Conference selection and was tabbed as a member of the Florida Times-Union Super 24 team in 2003... Son of Darlene Plummer.





L Mait Marcorelle Ht. Wt. DOB AFLExp College

250 July 24, 1987 1

Delaware

GAMES PLAYED: 2012 (14) AFL TOTALS: 14 games POSTSEASON TOTALS: 1 game AFL EXPERIENCE: Georgia Force (2012)

6-3

AFL NOTES

Assigned to the Jacksonville roster on a two-year contract, November 16, 2012... Is entering his second season in the Arena Football League (Georgia, 2012).

AFL EXPERIENCE

2012 Played in 14 games for the Georgia Force as a rookie in 2012... Finished the season sixth on the team with 29.5 total tackles (24 solo)... Ranked third among Georgia players with 3.5 tackles for loss and 3.5 sacks... Returned a fumble 17 yards for a touchdown... Also forced a pair of fumbles and recorded one pass breakup... Notched two sacks in Georgia's second game of the season against the Tampa Bay Storm.

OTHER PRO EXPERIENCE

 $\underline{2011}$ Signed with the Houston Texans as an undrafted free agent following the 2011 NFL Draft.

COLLEGE

Marcorelle graduated from the University of Delaware, where he was a second-team All-Colonial Athletic Conference selection as a junior in 2008... That season, he recorded 32 tackles (15 solo), 4.5 tackles for loss and three sacks... Selected as a co-captain in 2007, becoming the first player in school history to earn that honor as a sophomore... Battled through injuries during the late stages of his college career... Majored in Fitness Management at Delaware.

PERSONAL

Marcorelle is a native of Fort Pierce, Florida... Attended John Carroll High School... Son of Michele Marcorelle.

						AFL	ST/		STI	CS .						
DEFENSE	TACKI	LES		FOR	LOSS			FUM	BLES		INT	ERCEP	TION	s	sco	RING
<u>Year Team</u>	Tot	UA	А	TFL	YDS	Sck	YDS	FF	FR	YDS	INT	YDS	PBU	BLK	Safe	TDs
2012 Georgia	29.5	24	11	3.5	24	3.5	24	2	1	17	0	0	1	0	0	0
Career Total	29.5	24	11	3.5	24	3.5	24	2	1	17	0	0	1	0	0	0





	C	ortez	Stu	005
Ht.	Wt.	DOB	AFL Exp	College
5-9	185	Aug 16, 1988	R	Concordia (AL)

GAMES PLAYED/STARTED: -none-AFL TOTALS: -none-POSTSEASON TOTALS: -none-AFL EXPERIENCE: - none-

TRANSACTION NOTES

Assigned to the Jacksonville roster on a one-year rookie contract, December 5, 2012... Enters his first season in the Arena Football League... Participated in the team's open tryout that was held in Nashville, Tennessee during December of 2012.

OTHER PRO EXPERIENCE

2012 Stubbs played for the Columbus Lions of the Professional Indoor Football League, appearing in 10 games during the 2012 season... Led the team in total tackles (39.5), solo tackles (34) and pass breakups (7)... Tied for the team lead with five interceptions, leading the Lions with 83 interception return yards... Also recorded 0.5 tackles for loss and forced a fumble... Finished the season tied for fifth in the league in tackles per game and tied for third in interceptions.



Stubbs spent his collegiate career at Concordia College (Alabama).

Stubbs is a native of Birmingham, Alabama.





		Nick	orr	esso
Ht.	Wt.	DOB	AFL Exp	College
6-2	305	March 3, 1989	1	Bowling Green

GAMES PLAYED: 2012 (15) AFL TOTALS: 15 games, 9 starts POSTSEASON TOTALS: -none-AFL EXPERIENCE: Milwaukee Mustangs (2012)

TRANSACTION NOTES

Assigned to the Jacksonville roster on a one-year contract, December 14, 2012... Enters his second AFL season (Milwaukee, 2012).

AFL EXPERIENCE

2012 Made his AFL debut with the Milwaukee Mustangs in 2012, appearing in 15 games (nine starts)... Split his time between offensive line and fullback... Started at fullback against the Sharks on Sea Best Field in the teams' Week 18 matchup... Logged nine carries for 16 yards.

COLLEGE

Torresso played at Bowling Green State University, where he appeared in 44 games during his four-year career at the school... Made seven starts at guard during his senior season in 2010... Underwent a position switch following his junior year, as he began his stint at Bowling Green at defensive tackle... In three seasons of playing along the defensive line, totaled 38 tackles, 3.0 tackles for loss and one sack.

PERSONAL

Torresso is a 2007 graduate of Schaumburg High School, where he was a three-sport athlete who lettered in both wrestling and track in addition to football... Honored as an all-academic, all-conference and all-area selection as a senior... State qualifier in the shot put as a junior... Son of Gina Torresso and the late Tyrone Zollicoffer.

AFL STATISTICS

RUSHING							
<u>Year Team</u>	Att	Gain	Loss	Net	TD	Lng	Avg
2012 Milwaukee	9	16	0	16	0	4	1.8
Career Total	2	1	2	-1	0	1	0.5





		Jerry	lurn	er
Ht.	Wt.	DOB	AFL Exp	College
6-3	265	Apr. 10, 19	78 6	Tennessee Tech

GAMES PLAYED/STARTED: AFL TOTALS: POSTSEASON TOTALS: AFL EXPERIENCE:

TRANSACTION NOTES

Assigned to the Jacksonville roster on a two-year contract, January 16, 2013... Enters his seventh season in the Arena Football League (Las Vegas, 2003 - Kansas City, 2007-08 - Spokane, 2010 - Georgia, 2011-12).

AFL EXPERIENCE

2012 Turner most recently played with the Georgia Force in 2012, his second season with the team... Made 13 starts for Georgia in 2012, recording 17.5 total tackles (15 solo), 5.0 tackles for loss and 4.5 sacks... Led the Force in tackles for loss and finished second on his team in sacks... Notched a sack in each of Georgia's final two regular season games. **2011** Played with the Force in 2011, earning career high totals of 7.5 tackles for loss and 6.0 sacks... Ranked second on his team in each of those two categories... Racked up three sacks in a single game in Week 6 against Orlando... Also totaled 2.5 sacks in Georgia's two playoff games. **2010** Made his return to the AFL as a member of the Spokane Shock in 2010, helping the team to the ArenaBowl XXIII title... Recorded a career high total of 23 solo tackles and added three sacks. **2008** Saw action with the Kansas City Brigade, totaling 4.5 tackles (2 solo)... Also blocked two kicks. <u>2007</u> Enjoyed a breakout season with the Brigade, totaling 19.5 tackles (12 solo), three sacks, a forced fumble and a blocked kick. <u>2003</u> Saw limited action as an AFL rookie with the Las Vegas Gladiators, notching four tackles.

OTHER PRO EXPERIENCE

Turner spent four seasons in af2, playing with the Alabama Steeldogs (2001-02, 2004) and Bakersfield Blitz (2006).

COLLEGE

Standout at Tennessee Tech, where he was twice named a First Team All-Ohio Valley Conference performer... Finished with 29 sacks over the course of his four-year career at the school.

PERSONAL

Turner is a native of Birmingham, Alabama.

AFL STATISTICS

										_						
Defense	ТАСК	LES		FOR	LOSS			FUN	IBLES		INTE	ERCEP	TION	S	SCO	RING
<u>Year Team</u>	Tot	UA	А	TFL	YDS	Sck	YDS	FF	FR	YDS	INT	YDS	PBU	BLK	Safe	<u>TDs</u>
2003 Las Vegas	4	4	0	0	0	0	0	0	0	0	0	0	0	0	0	0
2007 Kansas City	19.5	12	15	3.0	N/A*	3.0	N/A*	1	0	0	0	0	0	1	0	0
2008 Kansas City	4.5	2	5	0.0	0	0	0	0	0	0	0	0	0	2	0	0
2010 Spokane	28.0	23	10	5.0	N/A*	5.0	N/A*	5	2	0	0	0	2	0	0	0
2011 Georgia	14.5	12	5	7.5	32	6.0	31	2	3	0	0	0	2	2	1	0
2012 Georgia	17.5	15	5	5.0	17	4.0	16	3	3	0	0	0	2	1	0	0
Career Total	88.0	68	40	20.5	49*	0.0	47*	11	8	0	0	0	6	6	1	0

*Yards lost for TFL and Sck not available prior to 2011 season



		Tanner	Var	ner
Ht.	Wt.	DOB	AFL Exp	College
6-0	200	July 13, 1984	3	Northern Iowa

GAMES PLAYED: 2012 (12), 2011 (7), 2010 (16)

AFL TOTALS: 35 games

POSTSEASON TOTALS: 1 game

AFL EXPERIENCE: San Jose SaberCats (2012), Philadelphia Soul (2011), Iowa Barnstormers (2010)

AFL NOTES

Assigned to the Jacksonville roster on a two-year contract, November 7, 2012... Is a threeyear AFL veteran (Iowa, 2010 - Philadelphia, 2011 - San Jose, 2012)

AFL EXPERIENCE

2012 Spent the 2012 season with the San Jose SaberCats... Traded from the Kansas City Command to San Jose on March 20, 2012... Made 12 starts for the SaberCats, registering 63 total tackles (48 solo), three interceptions, five pass breakups, two sacks, two forced fumbles, and two fumble recoveries. 2011 Played in seven games for the Philadelphia Soul during 2011, totaling 45 tackles, five interceptions and a forced fumble... Returned two interceptions for touchdowns and also ran back an attempted onside kick for a score. 2010 Registered one of the most dominant seasons by a rookie defensive back in league history with lowa in 2010... Set an all-time AFL rookie record with 129.5 total tackles (113 solo) and hauled in eight interceptions (fourth in the league)... Scored two defensive touchdowns and forced a fumble.

OTHER PRO EX

2007-2009 Broke into arena football with the Arkansas Twisters of af2 in 2007... Spent the 2008 and 2009 seasons with the Iowa Barnstormers while that team competed in af2... Totaled 294 tackles, 26 interceptions and six forced fumbles during his three seasons in af2.

COLLEGE


Finished his collegiate career at Northern Iowa University after transferring from Ellsworth Community College... Racked up 85.5 tackles and three interceptions as a senior in 2005, taking home All-Gateway Conference honors... Was also named his team's most valuable player that season.

Varner is a native of Ottumwa, Iowa.

					AFL	<u>ST</u>	ATL	STI(<u>}S</u>						
DEFENSE	TACKLES		FOR	LOSS			FUN	/ BLES		ΙΝΤΙ	ERCEP	TION	s	scol	RING
<u>Year Team</u>	Tot UA	А	TFL	YDS	Sck	YDS	FF	FR	YDS	INT	YDS	PBU	BLK	Safe	TDs
2010 Iowa	129.5113	33	-	-	0	0	1	0	0	8	96	-	-	0	2
2011 Philadelphia	45.0 40	10	0	0	0	0	0	1	5	5	74	4	1	0	3
2012 San Jose	63.0 48	30	1.5	8	2.0	0	2	2	5	3	21	5	0	0	0
Career Total	237.5 201	73	1.5	8	2.0	0	3	3	10	16	191	9	1	0	5









2012 RESULTS

REGULA	REGULAR SEASON											
Date	Opponent	Time	Result	Record								
March 16	@ Kansas City Command	8:30 PM	W, 52-28	1-0								
March 24	GEORGIA FORCE [^]	7:00 PM	L, 41-69	1-1								
March 30	@ Tampa Bay Storm	7:30 PM	L, 69-71	1-2								
April 13	UTAH BLAZE	8:00 PM	L, 67-75	1-3								
April 21	@ Cleveland Gladiators	7:30 PM	W, 54-49	2-3								
April 28	SPOKANE SHOCK [^]	7:00 PM	L, 48-56	2-4								
May 4	NEW ORLEANS VOODOO*	8:00 PM	W, 41-37	3-4								
May 12	@ Philadelphia Soul	7:05 PM	L, 38-56	3-5								
May 19	IOWA BARNSTORMERS^	7:00 PM	W, 55-19	4-5								
May 25	@ Orlando Predators*	8:00 PM	W, 55-37	5-5								
June 2	TAMPA BAY STORM	7:00 PM	W, 71-61	6-5								
June 9	@ Georgia Force^	7:00 PM	L, 39-56	6-6								
June 16	PHILADELPHIA SOUL [^]	7:00 PM	L, 27-62	6-7								
June 23	CLEVELAND GLADIATORS	7:00 PM	W, 56-42	7-7								
June 30	@ New Orleans VooDoo^	8:00 PM	L, 55-65	7-8								
July 6	MILWAUKEE MUSTANGS*	8:00 PM	W, 50-32	8-8								
July 14	ORLANDO PREDATORS^	7:00 PM	W, 48-30	9-8								
July 20	@ Pittsburgh Power*	8:00 PM	W, 64-39	10-8								
POSTSE/	POSTSEASON											

Date	Opponent	Time	Result	Record
July 28	GEORGIA FORCE^	7:00 PM	W, 58-56	11-8
August 3	@ Philadelphia Soul*	8:00 PM	L, 34-89	11-9

2012 SOUTH DIVISION STANDINGS

Team	W	L	Pct.	PF	PA	ΗМ	AW	Div	Conf	STRK
y- Jacksonville	10	8	.556	930	884	6-4	4-4	4-4	8-6	W 3
x- Georgia	9	9	.500	812	923	5-4	4-5	5-3	8-5	W 1
x- New Orleans	8	10	.444	979	995	4-5	4-5	5-3	7-4	L 3
Tampa Bay	8	10	.444	1021	1108	7-2	1-8	4-4	7-6	L1
Orlando	4	14	.222	770	902	4-5	0-9	2-6	4-12	W 1
x - clinched playoff spot		у-	clinche	d divis	ion		Z	z - clin	ched h	ome field

2012 SEASON SCORE BY QUARTERS 1 2 3 4 ОТ TOT SHARKS 218 253 198 261 -930 Opponents 208 240 278 258 -884

2012 SEASON	COMPARISON	
	JAX	OPP
SCORING	930	884
Points Per Game	51.7	49.1
FIRST DOWNS	337	309
Rushing	61	35
Passing	227	248
Penalty	49	26
RUSHING YARDAGE	629	309
Yards gained rushing	680	339
Yards lost rushing	51	30
Rushing Attempts	179	110
Average Per Rush	3.5	2.8
Average Per Game	34.9 27	17.2 23
TDs Rushing PASSING YARDAGE	3979	23 4474
Att-Comp-Int	598-373-25	627-385-17
Average Per Pass	6.7	7.1
Average Per Catch	10.7	11.6
Average Per Game	221.1	248.6
TDs Passing	95	88
TOTAL OFFENSE	4608	4783
Total Plays	805	769
Average Per Play	5.7	6.2
Average Per Game	256.0	265.7
KICK RETURNS: #-Yards	96-1865	103-1949
FG RETURNS: #-Yards	2-52	0-0
INT RETURNS: #-Yards	17-335	25-391
KICK RETURN AVERAGE	19.4	18.9
FG RETURN AVERAGE	26.0	0.0
INT RETURN AVERAGE	19.7	15.6
FUMBLES-LOST	20-14	27-13
PENALTIES-Yards	100-674	129-755
Average Per Game	37.4	41.9
TIME OF POSSESSION/Game	30:39	29:11
3RD-DOWN Conversions	60/123	51/126
3rd-Down Pct	49%	40%
4TH-DOWN Conversions 4th-Down Pct	16/32 50%	21/48 44%
SACKS BY-Yards	30% 32-197	28-138
MISC YARDS	9	-15
TOUCHDOWNS SCORED	132	124
FIELD GOALS-ATTEMPTS	10-12	10-20
ON-SIDE KICKS	4-13	10 20
RED-ZONE SCORES	71-86 83%	65-79 82%
RED-ZONE TOUCHDOWNS	63-86 73%	60-79 76%
4-point drop-kick FGs	0-0	0-0
PAT-ATTEMPTS		100-116 86%
2-point drop-kick PATs	0-0	0-0
ATTENDANCE	102496	59036
Games/Avg Per Game	10/10250	8/7380

YEAR BY YEAR RESULTS Peeerd Einich in South Division

Season	Record	Finish in South Divisior	Playoff Result
2010	12-4	1st	Lost in First Round
2011	14-4	1st	Won ArenaBowl
2012	10-8	1st	Lost in Conference Champ.



MEDIA GUIDE **2013 PRESEASON**

2012 REGULAR SEASON STATISTIC

PASSING										
Name	G	Effc	Cmp	Att	Int	Pct	Yds	TD	Long	<u>Avg/G</u>
B. Morris	14	105.44	217	349	14	62.2	2402	59	45	171.6
O. Jacobs	7	104.13		204	9	62.7	1476	31	45	210.9
C. Leak	1	111.02		31	1	67.7	196	5	30	196.0
C. Drafts	4	26.79		14	1	50.0	43	0	23	10.8
SHARKS	18	103.95		598	25	62.4	3979	95	45	221.1
OPP	18	106.77	385	627	17	61.4	4474	88	45	248.6
RUSHING										
Name	G	Att	Gain	Lost	Net	Avg	TD	Long]	Avg/G
B. Morris	14	68	314	23	291	4.3	11	39		20.8
R. Taylor	13	55	239	12	227	4.1	5	31		17.5
	15	22	31	6	25	1.1	6	6		1.7
J. Holman	18	6	23	0	23	3.8	0	7		1.3
J. Harvey	13	6	20	3	17	2.8	1	5		1.3
B. Sewall C. Leak	13 1	3 3	16 9	0 0	16 9	5.3 3.0	0 0	7 5		1.2
T. Smith	1 18	3	9 8	1	9 7	5.0 1.8	2	5 6		9.0 0.4
J. Vernon	10	2	4	0	4	2.0	0	3		0.4
O. Jacobs	7	5	10	6	4	0.8	1	8		0.6
J. Philpart	4	1	3	Õ	3	3.0	1	3		0.8
C. Drafts	4	3	3	0	3	1.0	0	1		0.8
S. Graves	14	1	0	0	0	0.0	0	0		0.0
SHARKS	18	179	680	51	629		27	39		34.9
OPP	18	110	339	30	309	2.8	23	27		17.2
RECEIVIN	G									
Name		G	No.	Yds		Avg		TD	Long	Avg/G
J. Harvey		13	101	970		9.6		25	35	74.6
T. Smith		18	99	1158		11.7		29	42	64.3
J. Simmons		15	72	751		10.4		16	32	50.1
B. Sewall		13	52	694		13.3		12	45	53.4
S. Graves		14	29	361		12.4		7	45	25.8
J. Philpart R. Taylor		4 13	14 2	137 16		9.8 8.0		5 0	36 14	34.2 1.2
V. Richard		10	2	15		7.5		1	8	1.5
I. Morales		6	1	11		11.0		Ō	11	1.8
J. Vernon		10	1	4		4.0		0	4	0.4
SHARKS		10 18	1 373	4 4117		4.0 11.0		0 95	4 45	0.4 228.7
SHARKS OPP		18 18	373	4117		11.0		95	45	228.7
SHARKS OPP		18 18 S	373 385	4117	ТП	11.0 12.1		95	45	228.7
SHARKS OPP KICK RET Name	No.	18 18 I S Yds	373 385 Avg	4117	TD 3	11.0 12.1 Long		95	45	228.7
SHARKS OPP KICK RET Name T. Smith	<u>No.</u> 84	18 18 S Yds 1707	373 385 <u>Avg</u> 20.3	4117	3	11.0 12.1 Long 58		95	45	228.7
SHARKS OPP KICK RET Name T. Smith L. Jackson	<u>No.</u> 84 5	18 18 S Yds 1707 119	373 385 Avg 20.3 23.8	4117	3 0	11.0 12.1 <u>Long</u> 58 32		95	45	228.7
SHARKS OPP KICK RET Name T. Smith L. Jackson B. Sewall	<u>No.</u> 84 5 4	18 18 Yds 1707 119 3	373 385 <u>Avg</u> 20.3 23.8 0.8	4117	3 0 0	11.0 12.1 Long 58 32 2		95	45	228.7
SHARKS OPP KICK RET Name T. Smith L. Jackson B. Sewall B. Evans	<u>No.</u> 84 5 4 1	18 18 Yds 1707 119 3 28	373 385 Avg 20.3 23.8 0.8 28.0	4117	3 0 0 0	11.0 12.1 Long 58 32 2 28		95	45	228.7
SHARKS OPP KICK RET Name T. Smith L. Jackson B. Sewall B. Evans S. Graves	<u>No.</u> 84 5 4 1	18 18 Yds 1707 119 3 28 8	Avg 20.3 23.8 0.8 28.0 8.0	4117	3 0 0 0 0	11.0 12.1 <u>Long</u> 58 32 2 2 8		95	45	228.7
SHARKS OPP KICK RET Name T. Smith L. Jackson B. Sewall B. Evans S. Graves SHARKS	No. 84 5 4 1 1 96	18 18 Y ds 1707 119 3 28 8 1865	373 385 20.3 23.8 0.8 28.0 8.0 19.4	4117	3 0 0 0 0 3	11.0 12.1 58 32 2 28 8 58 58		95	45	228.7
SHARKS OPP KICK RET Name T. Smith L. Jackson B. Sewall B. Evans S. Graves	No. 84 5 4 1 1 96	18 18 Yds 1707 119 3 28 8	373 385 20.3 23.8 0.8 28.0 8.0 19.4	4117	3 0 0 0 0	11.0 12.1 <u>Long</u> 58 32 2 2 8		95	45	228.7
SHARKS OPP KICK RET Name T. Smith L. Jackson B. Sewall B. Evans S. Graves SHARKS	No. 84 5 4 1 96 103 PTIO	18 18 Yds 1707 119 3 28 8 1865 1949	373 385 20.3 23.8 0.8 28.0 8.0 19.4 18.9	4117	3 0 0 0 3 5	11.0 12.1 58 32 2 28 8 58 58 58		95	45	228.7
SHARKS OPP KICK RET Name T. Smith L. Jackson B. Sewall B. Evans S. Graves SHARKS OPP INTERCEF Name	No. 84 5 4 1 96 103 PTIC No.	18 18 Yds 1707 119 3 28 8 1865 1949	373 385 20.3 23.8 0.8 28.0 8.0 19.4 18.9 Avg	4117	3 0 0 0 3 5	11.0 12.1 58 32 2 8 58 58 58 58 58 Long		95	45	228.7
SHARKS OPP KICK RET Name T. Smith L. Jackson B. Sewall B. Evans S. Graves SHARKS OPP INTERCEF	No. 84 5 4 1 96 103 PTIC No.	18 18 Yds 1707 119 3 28 8 1865 1949	373 385 20.3 23.8 0.8 28.0 8.0 19.4 18.9	4117	3 0 0 0 3 5	11.0 12.1 58 32 2 28 8 58 58 58		95	45	228.7
SHARKS OPP KICK RET Name T. Smith L. Jackson B. Sewall B. Evans S. Graves SHARKS OPP INTERCEF Name	No. 84 5 4 1 96 103 7110 No.	18 18 Yds 1707 119 3 28 8 1865 1949 WNS Yds	373 385 20.3 23.8 0.8 28.0 8.0 19.4 18.9 Avg	4117	3 0 0 0 3 5 TD	11.0 12.1 58 32 2 8 58 58 58 58 58 Long		95	45	228.7
SHARKS OPP KICK RET Name T. Smith L. Jackson B. Sewall B. Evans S. Graves SHARKS OPP INTERCEF Name M. Robinson	No. 84 5 4 1 96 103 PTIO No.	18 18 Yds 1707 119 3 28 8 1865 1949 NS Yds 51	373 385 20.3 23.8 0.8 28.0 8.0 19.4 18.9 Avg 10.2	4117	3 0 0 0 3 5 TD 1	11.0 12.1 58 32 2 28 8 58 58 58 58 25		95	45	228.7
SHARKS OPP KICK RET Name T. Smith L. Jackson B. Sewall B. Evans S. Graves SHARKS OPP INTERCEF Name M. Robinson L. Jackson	No. 84 5 4 1 96 103 PTIO No. 5 4	18 18 Yds 1707 119 28 1865 1949 NS Yds 51 104	373 385 20.3 23.8 0.8 28.0 8.0 19.4 18.9 Avg 10.2 26.0	4117	3 0 0 0 3 5 TD 1 1	11.0 12.1 58 32 2 28 8 58 58 58 58 58 25 52		95	45	228.7
SHARKS OPP KICK RET Name T. Smith L. Jackson B. Sewall B. Evans S. Graves SHARKS OPP INTERCEF Name M. Robinson L. Jackson B. Alford	No. 84 5 4 1 96 103 710 No. 5 4 3	18 18 Yds 1707 119 3 28 8 1865 1949 NS Yds 51 104 72	373 385 20.3 23.8 0.8 28.0 19.4 18.9 Avg 10.2 26.0 24.0	4117	3 0 0 3 5 TD 1 1 2	11.0 12.1 58 32 2 8 58 58 58 58 58 25 52 47		95	45	228.7
SHARKS OPP KICK RET Name T. Smith L. Jackson B. Sewall B. Evans S. Graves SHARKS OPP INTERCEF Name M. Robinson L. Jackson B. Alford C. Hunt	No. 84 5 4 1 96 103 PTIO No. 5 4 3 2	18 18 Yds 1707 119 3 28 8 1865 1949 NS Yds 51 104 72 44	373 385 20.3 23.8 0.8 28.0 19.4 18.9 Avg 10.2 26.0 24.0 22.0	4117	3 0 0 0 3 5 TD 1 1 2 0	11.0 12.1 58 32 2 8 58 58 58 58 58 25 52 47 32		95	45	228.7
SHARKS OPP KICK RET Name T. Smith L. Jackson B. Sewall B. Evans S. Graves SHARKS OPP INTERCEF Name M. Robinson L. Jackson B. Alford C. Hunt T. Smith	No. 84 5 4 1 96 103 710 No. 5 4 3 2 2	18 18 Yds 1707 119 3 28 8 1865 1949 NS Yds 51 104 72 44 35	373 385 20.3 23.8 0.8 28.0 19.4 18.9 Avg 10.2 26.0 24.0 22.0 17.5	4117 4671	3 0 0 3 5 TD 1 1 2 0 0	11.0 12.1 58 32 2 8 58 58 58 58 58 58 25 52 47 32 23		95	45	228.7
SHARKS OPP KICK RET Name T. Smith L. Jackson B. Sewall B. Evans S. Graves SHARKS OPP INTERCEF Name M. Robinson L. Jackson B. Alford C. Hunt T. Smith D. Walker	No. 84 5 4 1 1 96 103 PTIC No. 5 4 3 2 2 1	18 18 Yds 1707 119 3 28 8 1865 1949 NS Yds 51 104 72 44 35 29	373 385 20.3 23.8 0.8 28.0 19.4 18.9 10.2 26.0 24.0 22.0 17.5 29.0	4117 4671	3 0 0 0 3 5 5 7 1 1 2 0 0 0 0	11.0 12.1 58 32 2 8 58 58 58 58 58 58 58 52 47 32 23 29		95	45	228.7
SHARKS OPP KICK RET Name T. Smith L. Jackson B. Sewall B. Evans S. Graves SHARKS OPP INTERCEF Name M. Robinson L. Jackson B. Alford C. Hunt T. Smith D. Walker SHARKS OPP	No. 84 5 4 1 1 96 103 7 TIC No. 5 4 3 2 2 1 17 25	18 18 18 1707 119 3 28 8 1865 1949 NS Yds 51 104 72 44 35 29 335 391	373 385 20.3 23.8 0.8 28.0 19.4 18.9 10.2 26.0 24.0 22.0 17.5 29.0 19.7	4117 4671	3 0 0 0 3 3 5 7 1 1 1 2 0 0 0 4	11.0 12.1 58 32 2 8 58 58 58 58 58 58 58 52 47 32 23 29 52 47 32 23 29 52		95	45	228.7
SHARKS OPP KICK RET Name T. Smith L. Jackson B. Sewall B. Evans S. Graves SHARKS OPP INTERCEF Name M. Robinson L. Jackson B. Alford C. Hunt T. Smith D. Walker SHARKS OPP	No. 84 5 4 1 96 103 PTIC No. 5 4 3 2 2 1 17 25 2 2	18 18 Yds 1707 119 3 28 8 1865 1949 NS Yds 51 104 72 44 35 29 335 391 WRNS	373 385 20.3 23.8 0.8 28.0 19.4 18.9 Avg 10.2 26.0 24.0 22.0 17.5 29.0 19.7 15.6	4117 4671	3 0 0 0 3 5 5 7 1 1 1 2 0 0 0 4 5	11.0 12.1 Long 58 32 28 8 58 58 58 58 52 47 32 23 29 52 52 47 32 23 29 52 52 52 52 52 52 52 52 52 52		95	45	228.7
SHARKS OPP KICK RET Name T. Smith L. Jackson B. Sewall B. Evans S. Graves SHARKS OPP INTERCEF Name M. Robinson L. Jackson B. Alford C. Hunt T. Smith D. Walker SHARKS OPP FUMBLE R Name	No. 84 5 4 1 96 103 7 10 10 10 10 10 10 10 10 10 10 10 10 10	18 Yds 1707 119 3 28 8 1865 1949 NS Yds 51 104 72 44 35 29 335 391 PRNS Yds	373 385 20.3 23.8 0.8 28.0 8.0 19.4 18.9 10.2 26.0 24.0 22.0 17.5 29.0 19.7 15.6 Avg	4117 4671	3 0 0 0 3 5 5 7 1 1 2 0 0 0 4 5 5	11.0 12.1 Long 58 32 28 8 58 58 58 58 52 47 32 23 29 52 52 47 32 23 29 52 52 52 52 52 52 52 52 52 52		95	45	228.7
SHARKS OPP KICK RET Name T. Smith L. Jackson B. Sewall B. Evans S. Graves SHARKS OPP INTERCEF Name M. Robinson L. Jackson B. Alford C. Hunt T. Smith D. Walker SHARKS OPP FUMBLE R Name L. Jackson	No. 84 5 4 1 96 103 710 No. 5 4 3 2 2 1 17 25 8 ETU No. 1	18 18 Yds 1707 19 28 8 1865 1949 NS Yds 51 104 72 44 35 29 335 391 RNS Yds 0	373 385 20.3 23.8 0.8 28.0 19.4 18.9 10.2 26.0 24.0 22.0 17.5 29.0 19.7 15.6 Avg 0.0	4117 4671	3 0 0 0 3 5 5 7 1 1 2 0 0 0 4 5 5 2 0 0 0 4 5 5	11.0 12.1 Long 58 32 28 8 58 58 58 58 52 47 32 23 29 52 52 47 32 23 29 52 52 52 52 52 52 52 52 52 52		95	45	228.7
SHARKS OPP KICK RET Name T. Smith L. Jackson B. Sewall B. Evans S. Graves SHARKS OPP INTERCEF Name M. Robinson L. Jackson B. Alford C. Hunt T. Smith D. Walker SHARKS OPP FUMBLE R Name L. Jackson D. Walker	No. 84 5 4 1 96 103 7 103 7 103 7 103 7 103 2 2 1 17 25 2 2 1 17 25 2 2 1 17 25 2 1 17 25 2 1 17 25 103 103 103 103 103 103 103 103 103 103	18 18 18 1707 119 28 8 1865 1949 NS Yds 51 104 72 44 35 29 335 391 RNS Yds 0 0	373 385 20.3 23.8 0.8 28.0 8.0 19.4 18.9 10.2 26.0 24.0 22.0 17.5 29.0 19.7 15.6 Avg 0.0 0.0	4117 4671	3 0 0 0 3 5 5 7 7 7 0 0 0 4 5 5	11.0 12.1 Long 58 32 28 8 58 58 58 58 58 52 47 32 23 29 52 52 47 32 23 29 52 52 52 52 52 52 52 52 52 52		95	45	228.7
SHARKS OPP KICK RET Name T. Smith L. Jackson B. Sewall B. Evans S. Graves SHARKS OPP INTERCEF Name M. Robinson L. Jackson B. Alford C. Hunt T. Smith D. Walker SHARKS OPP FUMBLE R Name L. Jackson D. Walker J. Littlejohn	No. 84 5 4 1 96 103 PTIC No. 5 4 3 2 2 1 17 25 EETU No. 1 1 1 1	18 18 18 1707 119 28 8 1865 1949 NS Yds 51 104 72 44 35 29 335 391 RNS Yds 0 12	373 385 20.3 23.8 0.8 28.0 8.0 19.4 18.9 10.2 26.0 24.0 22.0 17.5 29.0 19.7 15.6 Avg 0.0 0.0 12.0	4117 4671 TD 0 1 1	3 0 0 0 3 5 5 7 7 7 7 7 7 7 7 7 7 7 7 7 7 7 7 7	11.0 12.1 Long 58 32 28 8 58 58 58 58 58 52 47 32 23 29 52 52 47 32 23 29 52 52 52 52 52 52 52 52 52 52		95	45	228.7
SHARKS OPP KICK RET Name T. Smith L. Jackson B. Sewall B. Evans S. Graves SHARKS OPP INTERCEF Name M. Robinson L. Jackson B. Alford C. Hunt T. Smith D. Walker SHARKS OPP FUMBLE R Name L. Jackson D. Walker J. Littlejohn S. Berry	No. 84 5 4 1 96 103 PTIO No. 5 4 3 2 2 1 17 25 2ETU 1 1 1 1 0	18 18 18 1707 119 28 8 1865 1949 NS Yds 51 104 72 44 35 29 335 391 PRNS Yds 0 12 0	373 385 20.3 23.8 0.8 28.0 8.0 19.4 18.9 10.2 26.0 24.0 22.0 17.5 29.0 19.7 15.6 Avg 0.0 0.0 12.0 0.0	4117 4671 0 1 1 1	3 0 0 0 3 5 5 7 7 7 7 7 7 7 7 7 7 7 7 7 7 7 7 7	11.0 12.1 Long 58 32 28 8 58 58 58 58 58 52 47 32 23 29 52 52 47 32 23 29 52 52 52 52 52 52 52 52 52 52		95	45	228.7
SHARKS OPP KICK RET Name T. Smith L. Jackson B. Sewall B. Evans S. Graves SHARKS OPP INTERCEF Name M. Robinson L. Jackson B. Alford C. Hunt T. Smith D. Walker SHARKS OPP FUMBLE R Name L. Jackson D. Walker J. Littlejohn	No. 84 5 4 1 96 103 PTIC No. 5 4 3 2 2 1 17 25 EETU No. 1 1 1 1	18 18 18 1707 119 28 8 1865 1949 NS Yds 51 104 72 44 35 29 335 391 RNS Yds 0 12	373 385 20.3 23.8 0.8 28.0 8.0 19.4 18.9 10.2 26.0 24.0 22.0 17.5 29.0 19.7 15.6 Avg 0.0 0.0 12.0	4117 4671 TD 0 1 1	3 0 0 0 3 5 5 7 7 7 7 7 7 7 7 7 7 7 7 7 7 7 7 7	11.0 12.1 Long 58 32 28 8 58 58 58 58 58 52 47 32 23 29 52 52 47 32 23 29 52 52 52 52 52 52 52 52 52 52		95	45	228.7

43014 3	IA	TIS	LIC:	S					
TOTAL OF	FEN	SIVE	YARD	S					
Name	G	Plays	Rush			Total		Avg/G	
B. Morris O. Jacobs	14 7	416 209	290 4	2402 1476		2692 1480		192.3 211.4	
R. Taylor	, 13	55	227	0		227		17.5	
C. Leak	1	34	9	196		205		205.0	
C. Drafts J. Simmons	4	17 22	3 25	43 0		46 25		11.5 1.7	
J. Holman	18	6	23	0		23		1.7	
J. Harvey	13	7	18	0		18		1.4	
B. Sewall	13	3	16	0		16		1.2	
T. Smith J. Vernon	18 10	4 2	7 4	0 0		7 4		0.4 0.4	
J. Philpart	4	1	3	Õ		3		0.8	
TEAM	17	0	0	-138		-138		-8.1	
SHARKS OPP	18 18	777 737	629 309	3979 4474		4608 4783		256.0 265.7	
		_							
ALL-PURP Name	G	- Rush	Rec	FG	KR		IR	тот	Avg/G
T. Smith	18	7	1158	77	1707		35	2984	165.8
J. Harvey	13	17	970	0	0		0	988	76.0
J. Simmons B. Sewall	15 13	31 16	751 694	0 0	0 3		0 0	776 713	51.7 54.8
S. Graves	14	0	361	0	8		0	369	26.4
B. Morris	14	291	0	0	0		0	290	20.7
R. Taylor	13	227	16	0	0		0	243	18.7
L. Jackson J. Philpart	18 4	0 3	0 137	0 0	119 0		104 0	223 140	12.4 35.0
B. Alford	18	0	0	0	0		72	72	4.0
M. Robinson		0	0	0	0		51	51	8.5
C. Hunt D. Walker	14 10	0	0 0	0 0	0 0		44 29	44	3.1
B. Evans	7	0 0	0	0	28		0	29 28	2.9 4.0
J. Holman	18	23	Õ	Õ	0		0	23	1.3
V. Richard	10	0	15	0	0		0	15	1.5
I. Morales C. Leak	6 1	0 9	11 0	0 0	0 0		0 0	11 9	1.8 9.0
J. Vernon	10	4	4	0	Õ		0	8	0.8
O. Jacobs	7	4	0	0	0		0	4	0.6
					0				
C. Drafts	4	3	0	0	0	5	0	3	0.8
				0 77					
C. Drafts SHARKS OPP	4 18	3 6235	0 4117	0 77	0 186		0 335	3 7029	0.8 390.5
C. Drafts SHARKS OPP KICKING	4 18	3 6235 309	0 4117 4671	0 77 0	0 186 194		0 335 391	3 7029 7320	0.8 390.5 406.7
C. Drafts SHARKS OPP KICKING Name	4 18 18	3 6235	0 4117 4671 FG(M	0 77 0	0 186		0 335	3 7029 7320 XP(M/A)	0.8 390.5
C. Drafts SHARKS OPP KICKING	4 18 18	3 6235 309 G	0 4117 4671	0 77 0	0 186 194 Pct		0 335 391 Lng	3 7029 7320	0.8 390.5 406.7 Pct
C. Drafts SHARKS OPP KICKING Name M. Capozzo J. Striefsky SHARKS	4 18 18	3 6235 309 G 17 1 18	0 4117 4671 FG(M 10/1 0/0 10/1	0 77 0 1/A) 2 12	0 186 194 Pct .83 - .83		0 335 391 Lng 37 - 37	3 7029 7320 XP(M/A) 97/118 3/4 100/122	0.8 390.5 406.7 <u>Pct</u> .82 .75 . 82
C. Drafts SHARKS OPP KICKING Name M. Capozzo J. Striefsky	4 18 18	3 6235 309 G 17 1	0 4117 4671 FG(M 10/1 0/0	0 77 0 1/A) 2 12	0 186 194 <u>Pct</u> .83 -		0 335 391 Lng 37	3 7029 7320 XP(M/A) 97/118 3/4	0.8 390.5 406.7 <u>Pct</u> .82 .75
C. Drafts SHARKS OPP KICKING Name M. Capozzo J. Striefsky SHARKS	4 18 18	3 6235 309 G 17 1 18	0 4117 4671 FG(M 10/1 0/0 10/1	0 77 0 1/A) 2 12	0 186 194 Pct .83 - .83 .50	9	0 335 391 Lng 37 - 37	3 7029 7320 XP(M/A) 97/118 3/4 100/122	0.8 390.5 406.7 <u>Pct</u> .82 .75 . 82
C. Drafts SHARKS OPP KICKING Name M. Capozzc J. Striefsky SHARKS OPP SCORING Name	4 18 18	3 6235 309 17 1 18 18 18 TD	0 4117 4671 10/1 0/0 10/2 FGs	0 77 0 1/A) 2 12 20 XP	0 186 194 Pct .83 - .83 .50 2pt	9 Saf	0 335 391 Lng 37 - 37 38 Points	3 7029 7320 XP(M/A) 97/118 3/4 100/122 100/116	0.8 390.5 406.7 <u>Pct</u> .82 .75 . 82
C. Drafts SHARKS OPP KICKING Name M. Capozzc J. Striefsky SHARKS OPP SCORING Name T. Smith	4 18 18	3 6235 309 17 1 18 18 18 TD 34	0 4117 4671 10/1 0/0 10/1 10/2 FGs 0	0 77 0 1/A) 2 12 20 XP 0	0 186 194 .83 - .83 .50 2pt 1	9 <u>Saf</u> 0	0 335 391 Lng 37 - 37 38 Points 206	3 7029 7320 XP(M/A) 97/118 3/4 100/122 100/116	0.8 390.5 406.7 <u>Pct</u> .82 .75 . 82
C. Drafts SHARKS OPP KICKING Name M. Capozzc J. Striefsky SHARKS OPP SCORING Name T. Smith J. Harvey	4 18 18	3 6235 309	0 4117 4671 10/1 0/0 10/1 10/2 FGs 0 0	0 77 0 1/A) 2 12 20 XP 0 0	0 186 194 .83 - .83 .50 2pt 1 0	9 <u>Saf</u> 0 0	0 335 391 Lng 37 - 37 38 Points 206 162	3 7029 7320 XP(M/A) 97/118 3/4 100/122 100/116	0.8 390.5 406.7 <u>Pct</u> .82 .75 . 82
C. Drafts SHARKS OPP KICKING Name M. Capozzo J. Striefsky SHARKS OPP SCORING Name T. Smith J. Harvey J. Simmons	4 18 18	3 6235 309	0 4117 4671 FG(M 10/1 0/0 10/1 10/2 FGS 0 0 0	0 77 0 1/A) 2 12 20 XP 0 0 0	0 186 194 .83 - .83 .50 2pt 1 0 0	9 <u>Saf</u> 0 0 0	0 335 391 - 37 37 38 Points 206 162 132	3 7029 7320 XP(M/A) 97/118 3/4 100/122 100/116	0.8 390.5 406.7 <u>Pct</u> .82 .75 . 82
C. Drafts SHARKS OPP KICKING Name M. Capozzo J. Striefsky SHARKS OPP SCORING Name T. Smith J. Harvey J. Simmons M. Capozzo	4 18 18	3 6235 309 17 1 18 18 18 TD 34 27 22 0	0 4117 4671 FG(M 10/1 0/0 10/1 10/2 FGS 0 0 0 10	0 77 0 1/A) 2 12 20 XP 0 0 0 97	0 186 194 - .83 - . 83 . 50 2pt 1 0 0 0	9 Saf 0 0 0 0	0 335 391 - 37 37 38 Points 206 162 132 127	3 7029 7320 XP(M/A) 97/118 3/4 100/122 100/116	0.8 390.5 406.7 <u>Pct</u> .82 .75 . 82
C. Drafts SHARKS OPP KICKING Name M. Capozzc J. Striefsky SHARKS OPP SCORING Name T. Smith J. Harvey J. Simmons M. Capozzc B. Sewall	4 18 18	3 6235 309 17 1 18 18 TD 34 27 22 0 12	0 4117 4671 10/1 0/0 10/1 10/2 FGs 0 0 0 0 10 0	0 77 0 1/A) 2 12 20 XP 0 0 0 97 0	0 186 194 .83 .50 2pt 1 0 0 0 1	9 Saf 0 0 0 0 0	0 335 391 - 37 37 38 Points 206 162 132 127 74	3 7029 7320 XP(M/A) 97/118 3/4 100/122 100/116	0.8 390.5 406.7 <u>Pct</u> .82 .75 . 82
C. Drafts SHARKS OPP KICKING Name M. Capozzo J. Striefsky SHARKS OPP SCORING Name T. Smith J. Harvey J. Simmons M. Capozzo	4 18 18	3 6235 309 17 1 18 18 18 TD 34 27 22 0	0 4117 4671 FG(M 10/1 0/0 10/1 10/2 FGS 0 0 0 10	0 77 0 1/A) 2 12 20 XP 0 0 0 97	0 186 194 - .83 - . 83 . 50 2pt 1 0 0 0	9 Saf 0 0 0 0	0 335 391 - 37 37 38 Points 206 162 132 127	3 7029 7320 XP(M/A) 97/118 3/4 100/122 100/116	0.8 390.5 406.7 <u>Pct</u> .82 .75 . 82
C. Drafts SHARKS OPP KICKING Name M. Capozzo J. Striefsky SHARKS OPP SCORING Name T. Smith J. Harvey J. Simmons M. Capozzo B. Sewall B. Morris	4 18 18	3 6235 309 17 1 18 18 18 7D 34 27 22 0 12 10	0 4117 4671 10/1 0/0 10/1 10/2 FGs 0 0 0 0 10 0 0 0	0 77 0 1/A) 2 12 20 XP 0 0 97 0 0	0 186 194 .83 .83 .50 2pt 1 0 0 1 1	9 Saf 0 0 0 0 0 0 0	0 335 391 - 37 37 38 Points 206 162 132 127 74 62	3 7029 7320 XP(M/A) 97/118 3/4 100/122 100/116	0.8 390.5 406.7 <u>Pct</u> .82 .75 . 82
C. Drafts SHARKS OPP KICKING Name M. Capozzo J. Striefsky SHARKS OPP SCORING Name T. Smith J. Harvey J. Simmons M. Capozzo B. Sewall B. Morris S. Graves J. Philpart R. Taylor	4 18 18	3 6235 309 17 1 18 18 18 18 7 22 0 12 10 7 6 5	0 4117 4671 10/1 0/0 10/1 10/2 FGS 0 0 0 0 0 0 0 0 0 0 0 0 0 0 0 0 0 0 0	0 77 0 1/A) 2 12 20 XP 0 0 0 0 97 0 0 0 0 0 0 0 0 0	0 186 194 Pct .83 - .83 .50 2pt 1 0 0 0 1 1 0 0 0 0 0 0 0 0 0 0 0 0 0	9 Saf 0 0 0 0 0 0 0 0 0 0 0 0 0	0 335 391 - 37 38 Points 206 162 132 127 74 62 42 36 30	3 7029 7320 XP(M/A) 97/118 3/4 100/122 100/116	0.8 390.5 406.7 <u>Pct</u> .82 .75 . 82
C. Drafts SHARKS OPP KICKING Name M. Capozzc J. Striefsky SHARKS OPP SCORING Name T. Smith J. Harvey J. Simmons M. Capozzc B. Sewall B. Morris S. Graves J. Philpart R. Taylor B. Alford	4 18 18	3 6235 309 17 1 18 18 18 18 7 22 0 12 10 7 6 5 2	0 4117 4671 10/1 0/0 10/1 10/2 FGS 0 0 0 0 0 0 0 0 0 0 0 0 0 0 0 0 0 0 0	0 77 0 1/A) 2 12 20 XP 0 0 0 0 0 0 0 0 0 0 0 0 0 0 0 0 0 0	0 186 194 Pct . 83 - . 83 . 50 2pt 1 0 0 0 1 1 0 0 0 0 0 0 0 0 0 0 0 0 0	9 Saf 0 0 0 0 0 0 0 0 0 0 1	0 335 391 - 37 38 Points 206 162 132 127 74 62 42 36 30 14	3 7029 7320 XP(M/A) 97/118 3/4 100/122 100/116	0.8 390.5 406.7 <u>Pct</u> .82 .75 . 82
C. Drafts SHARKS OPP KICKING Name M. Capozzc J. Striefsky SHARKS OPP SCORING Name T. Smith J. Harvey J. Simmons M. Capozzc B. Sewall B. Morris S. Graves J. Philpart R. Taylor B. Alford S. Berry	4 18 18	3 6235 309	0 4117 4671 10/1 0/0 10/1 10/2 FGS 0 0 0 0 0 0 0 0 0 0 0 0 0 0 0 0 0 0 0	0 77 0 1/A) 2 12 20 12 20 0 0 0 0 0 0 0 0 0 0 0 0 0	0 186 194 Pct .83 .50 2pt 1 0 0 1 1 0 0 0 0 0 0 0 0 0 0 0	9 Saf 0 0 0 0 0 0 0 0 0 0 0 0 0 0 0 0 0 0 0	0 335 391 Lng 37 - 37 38 Points 206 162 132 127 74 62 42 36 30 14 6	3 7029 7320 XP(M/A) 97/118 3/4 100/122 100/116	0.8 390.5 406.7 <u>Pct</u> .82 .75 . 82
C. Drafts SHARKS OPP KICKING Name M. Capozzc J. Striefsky SHARKS OPP SCORING Name T. Smith J. Harvey J. Simmons M. Capozzc B. Sewall B. Morris S. Graves J. Philpart R. Taylor B. Alford S. Berry O. Jacobs	4 18 18	3 6235 309 17 1 18 18 18 7 34 27 22 0 12 10 7 6 5 2 1 1	0 4117 4671 10/1 0/0 10/1 10/2 FGS 0 0 0 0 0 0 0 0 0 0 0 0 0 0 0 0 0 0 0	0 77 0 1/A) 2 12 20 12 20 0 0 0 0 0 0 0 0 0 0 0 0 0	0 186 194 Pct .83 .50 2pt 1 0 0 1 1 0 0 0 0 0 0 0 0 0 0 0 0 0	9 Saf 0 0 0 0 0 0 0 0 0 0 0 0 0 0 0 0 0 0 0	0 335 391 - 37 - 37 38 Points 206 162 132 127 74 62 42 36 30 14 6 6	3 7029 7320 XP(M/A) 97/118 3/4 100/122 100/116	0.8 390.5 406.7 <u>Pct</u> .82 .75 . 82
C. Drafts SHARKS OPP KICKING Name M. Capozzo J. Striefsky SHARKS OPP SCORING Name T. Smith J. Harvey J. Simmons M. Capozzo B. Sewall B. Morris S. Graves J. Philpart R. Taylor B. Alford S. Berry O. Jacobs V. Richard	4 18 18 Dli 7	3 6235 309 17 1 18 18 18 7 34 27 22 0 12 10 7 6 5 2 1 1 1 1	0 4117 4671 10/1 0/0 10/1 10/2 FGS 0 0 10 0 0 0 0 0 0 0 0 0 0 0 0 0 0 0 0	0 77 0 1/A) 2 12 20 12 20 0 0 0 0 0 0 0 0 0 0 0 0 0	0 186 194 Pct .83 .50 2pt 1 0 0 1 1 0 0 0 0 0 0 0 0 0 0 0 0 0	9 Saf 0 0 0 0 0 0 0 0 0 0 0 0 0 0 0 0 0 0 0	0 335 391 - 37 - 37 38 Points 206 162 132 127 74 62 42 36 30 14 6 6 6	3 7029 7320 XP(M/A) 97/118 3/4 100/122 100/116	0.8 390.5 406.7 <u>Pct</u> .82 .75 . 82
C. Drafts SHARKS OPP KICKING Name M. Capozzc J. Striefsky SHARKS OPP SCORING Name T. Smith J. Harvey J. Simmons M. Capozzc B. Sewall B. Morris S. Graves J. Philpart R. Taylor B. Alford S. Berry O. Jacobs V. Richard M. Robinso	4 18 18 Dli 7	3 6235 309 17 1 18 18 18 7 34 27 22 0 12 10 7 6 5 2 1 1	0 4117 4671 10/1 0/0 10/1 10/2 FGS 0 0 0 0 0 0 0 0 0 0 0 0 0 0 0 0 0 0 0	0 77 0 1/A) 2 12 20 12 20 0 0 0 0 0 0 0 0 0 0 0 0 0	0 186 194 Pct .83 .50 2pt 1 0 0 0 1 1 0 0 0 0 0 0 0 0 0 0 0 0 0	9 Saf 0 0 0 0 0 0 0 0 0 0 0 0 0 0 0 0 0 0 0	0 335 391 - 37 - 37 38 Points 206 162 132 127 74 62 42 36 30 14 6 6 6 6 6	3 7029 7320 XP(M/A) 97/118 3/4 100/122 100/116	0.8 390.5 406.7 <u>Pct</u> .82 .75 . 82
C. Drafts SHARKS OPP KICKING Name M. Capozzo J. Striefsky SHARKS OPP SCORING Name T. Smith J. Harvey J. Simmons M. Capozzo B. Sewall B. Morris S. Graves J. Philpart R. Taylor B. Alford S. Berry O. Jacobs V. Richard	4 18 18 Dli 7	3 6235 309 17 1 18 18 18 7 34 27 22 0 12 10 7 6 5 2 1 1 1 1 1 1	0 4117 4671 10/1 0/0 10/1 10/2 FGS 0 0 10 0 0 0 0 0 0 0 0 0 0 0 0 0 0 0 0	0 77 0 1/A) 2 12 20 12 20 0 0 0 0 0 0 0 0 0 0 0 0 0	0 186 194 Pct .83 .50 2pt 1 0 0 1 1 0 0 0 0 0 0 0 0 0 0 0 0 0	9 Saf 0 0 0 0 0 0 0 0 0 0 0 0 0 0 0 0 0 0 0	0 335 391 - 37 - 37 38 Points 206 162 132 127 74 62 42 36 30 14 6 6 6	3 7029 7320 XP(M/A) 97/118 3/4 100/122 100/116	0.8 390.5 406.7 <u>Pct</u> .82 .75 . 82
C. Drafts SHARKS OPP KICKING Name M. Capozzo J. Striefsky SHARKS OPP SCORING Name T. Smith J. Harvey J. Simmons M. Capozzo B. Sewall B. Morris S. Graves J. Philpart R. Taylor B. Alford S. Berry O. Jacobs V. Richard M. Robinso J. Littlejohr D. Walker L. Jackson	4 18 18 Dli s bli	3 6235 309	0 4117 4671 10/1 0/0 10/1 10/2 FGS 0 0 0 0 0 0 0 0 0 0 0 0 0 0 0 0 0 0 0	0 77 0 1/A) 2 12 20 12 20 0 0 0 0 0 0 0 0 0 0 0 0 0	0 186 194 Pct .83 .50 2pt 1 0 0 0 0 0 0 0 0 0 0 0 0 0	9 Saf 0 0 0 0 0 0 0 0 0 0 0 0 0 0 0 0 0 0 0	0 335 391 - 37 37 38 206 162 132 127 74 62 42 36 30 14 6 6 6 6 6 6 6 6 6 6 6 6	3 7029 7320 XP(M/A) 97/118 3/4 100/122 100/116	0.8 390.5 406.7 <u>Pct</u> .82 .75 . 82
C. Drafts SHARKS OPP KICKING Name M. Capozzo J. Striefsky SHARKS OPP SCORING Name T. Smith J. Harvey J. Simmons M. Capozzo B. Sewall B. Morris S. Graves J. Philpart R. Taylor B. Alford S. Berry O. Jacobs V. Richard M. Robinso J. Littlejohr D. Walker L. Jackson J. Striefsky	4 18 18 Dli s bli	3 6235 309	0 4117 4671 10/1 0/0 10/1 10/2 FGS 0 0 0 0 0 0 0 0 0 0 0 0 0 0 0 0 0 0 0	0 77 0 1/A) 2 12 20 12 20 0 0 0 0 0 0 0 0 0 0 0 0 0	0 186 194 Pct .83 .50 2pt 1 0 0 0 0 0 0 0 0 0 0 0 0 0	9 Saf 0 0 0 0 0 0 0 0 0 0 0 0 0 0 0 0 0 0 0	0 335 391 - 37 37 38 206 162 132 127 74 62 42 36 30 14 6 6 6 6 6 6 6 6 6 3	3 7029 7320 XP(M/A) 97/118 3/4 100/122 100/116	0.8 390.5 406.7 <u>Pct</u> .82 .75 . 82
C. Drafts SHARKS OPP KICKING Name M. Capozzo J. Striefsky SHARKS OPP SCORING Name T. Smith J. Harvey J. Simmons M. Capozzo B. Sewall B. Morris S. Graves J. Philpart R. Taylor B. Alford S. Berry O. Jacobs V. Richard M. Robinso J. Littlejohr D. Walker L. Jackson	4 18 18 Dli s bli	3 6235 309	0 4117 4671 10/1 0/0 10/1 10/2 FGS 0 0 0 0 0 0 0 0 0 0 0 0 0 0 0 0 0 0 0	0 77 0 1/A) 2 12 20 12 20 0 0 0 0 0 0 0 0 0 0 0 0 0	0 186 194 Pct .83 .50 2pt 1 0 0 0 0 0 0 0 0 0 0 0 0 0	9 Saf 0 0 0 0 0 0 0 0 0 0 0 0 0 0 0 0 0 0 0	0 335 391 - 37 37 38 206 162 132 127 74 62 42 36 30 14 6 6 6 6 6 6 6 6 6 6 6 6	3 7029 7320 XP(M/A) 97/118 3/4 100/122 100/116	0.8 390.5 406.7 <u>Pct</u> .82 .75 . 82



2012 REGULAR SEASON DEFENSIVE STATISTICS

DEFENSIVE														
Name	G	Solo	Ast	Tot	TFL	Sck-Yds	INT	Yds	PBU	QBH	FR-Yds	FF	Saf	DTD
L. Jackson	18	84	26	97.0	1.5-8	-	4	104	14	-	1-0	1	-	1
B. Alford	18	53	10	58.0	1.0-2	-	3	72	10	-	1-0	1	1	2
C. Hunt	14	37	28	51.0		-	2	44	8	-	-	1	-	-
D. Walker	10	43	7	46.5	1.0-8	-	1	29	8	-	1-0	-	-	1
S. Berry	18	25	10	30.0	12.0-90	13.0-90	-	-	1	3	3-0	5	-	1
B. Evans	7	25	7	28.5	1.0-1	-	-	-	2	-	-	-	-	-
M. Robinson	6	26	3	27.5	-	-	5	51	15	-	1-0	-	-	1
A. Robbins	18	18	13	24.5	10.5-52	8.5-50	-	-	2	1	3-0	2	-	-
J. Holmes	6	21	7	24.5	-	-	-	-	3	-	-	1	-	-
T. Smith	18	19	5	21.5	-	-	2	35	2	-	-	-	-	-
S. Graves	14	15	5	17.5	-	-	-	-	-	-	-	-	-	-
J. Holman	18	10	3	11.5	3.0-16	3.0-16	-	-	-	-	-	-	-	-
D. Summers	6	8	5	10.5	2.0-14	2.0-14	-	-	-	-	1-0	1	-	-
J. Simmons	15	7	3	8.5	-	-	-	-	-	-	-	1	-	-
R. Taylor	13	6	5	8.5	-	-	-	-	-	-	-	1	-	-
B. Sewall	13	8	-	8.0	-	-	-	-	-	-	-	-	-	-
T. Langley	6	7	1	7.5	1.0-8	1.0-8	-	-	-	-	-	-	-	-
J. Littlejohn	7	4	4	6.0	1.5-9	1.5-9	-	-	1	-	1-12	-	-	1
J. Fletcher	6	2	6	5.0	0.5-5	-	-	-	1	-	-	-	-	-
J. Hartsell	3	4	1	4.5	-	-	-	-	-	-	-	-	-	-
M. Capozzoli	17	3	-	3.0	-	-	-	-	-	-	-	-	-	-
M. Ola	11	2	1	2.5	-	-	-	-	-	-	-	-	-	-
J. Saddler-McQueen	5	2	1	2.5	2.0-9	2.0-9	-	-	1	-	-	1	-	-
J. Philpart	4	1	3	2.5	-	-	-	-	-	-	-	-	-	-
J. Harvey	13	2	-	2.0	-	-	-	-	-	-	-	-	-	-
D. Howard	4	1	-	1.0	-	-	-	-	-	-	-	-	-	-
D. Benson	1	1	-	1.0	-	-	-	-	-	-	-	-	-	-
B. Morris	14	1	-	1.0	-	-	-	-	-	-	-	-	-	-
I. Morales	6	1	-	1.0	-	-	-	-	-	-	-	-	-	-
O. Jacobs	7	1	-	1.0	-	-	-	-	-	-	-	-	-	-
B. Clouser	13	-	1	0.5	-	-	-	-	-	-	-	-	-	-
A. Caroll	3	-	1	0.5	-	-	-	-	-	1	-	-	-	-
J. Vernon	10	-	1	0.5	-	-	-	-	-	-	-	-	-	-
V. Lacey	3	-	1	0.5	-	-	-	-	-	-	-	-	-	-
C. Drafts	4	-	-	-	-	-	-	-	-	-	-	-	-	-
SHARKS	18	437	158	516.0	37-222	32-197	17	335	69	5	12-12	15	1	7
OPP	18	426	270	561.0	48-180	28-144	25	391	60	2	13-50	10	1	7

2012 REGULAR SEASON LEAGUE LEADERS (INDIVIDUAL)

RUSHING								
Name	Team	G	Att	Yds	Avg	TD	Long	Yds/G
1. D. Ross	PHI	16	146	645	4.4	32	42	40.3
2. B. Morris	JAX	14	68	291	4.3	11	39	20.8
3. R. Tayor	JAX	13	55	227	4.1	5	31	17.5
4. O. Armstrong	ARI	15	66	214	3.2	16	16	14.3
5. R. Filer	IOW	13	71	167	2.4	15	15	12.8

KICK RETURN AVG

Name	Team	G	Ret	Yds	TD	Long	Avg
1. C. Williams	TBY	12	36	829	3	58	23.0
2. T. Sanders	SPO	14	70	1595	4	56	22.8
3. C.J. Johnson	GEO	17	90	1985	5	57	22.1
4. J. Chambers	KCY	12	56	1163	2	57	20.8
5. T. Smith	JAX	18	84	1707	3	58	20.3

ALL PURPOSE		Team	G Rus	h Rcv N	1FG K	R Yds Avg	/G	
Name	Team	G	Rush	Rcv	MFG	KR	Yds	Avg/G
1. P.J. Berry	PIT	17	18	1282	16	2024	3340	196.5
2. C.J. Johnson	GEO	17	15	1075	37	1985	3112	183.1
3. R. Gray	CHI	18	44	1937	-25	1292	3248	180.4
4. T. Smith	JAX	18	7	1158	77	1707	2984	165.8
5. D. Eley, Jr.	ORL	10	4	629	0	1018	1651	165.1



2012 REGULAR SEASON LEAGUE LEADERS (INDIVIDUAL), CONT.

SCORING (KIC	K)							
Name	Team	G	PATs	FGs		Pts	Pts/G	
1. C. Hughes	PHI	10	89-98	0-0		89	8.9	
2. C. Gould	ARI	17	124-138	9-10		151	8.9	
3. K. Spencer	SPO	18	138-146	4-7		150	8.3	
4. N. Pertuit	SJS	13	103-114			106	8.2	
5. M. Demos	SAT	18	121-139			136	7.66	
7. M. Capozzoli		17	97-118	10-1	2	127	7.5	
· · · · · · · · · · · · · · · · · · ·					-			
TACKLES (All p	ositions)							
Name	Team	G	Solo	Ast	Total	Avg/G	Sack	
1. C. McGlenn	IOW	18	107	37	125.5	7.0	0.0	
2. F. Shaw	SAT	18	105	30	120.0	6.7	0.0	
3. J.C. Neal	KCY	18	108	17	116.5	6.5	0.0	
4. R. Barksdale	KCY	16	97	33	113.5	7.1	0.0	
5. J. Ransom	SAT	18	76	60	106.0	5.9	3.0	
8. L. Jackson	JAX	18	84	26	97.0	5.4	0.0	
	57.07		0.		,,,,,	0.1	0.0	
SACKS								
Name	Team	G	UA	А	Yds	Total	Avg/G	
1. J. Sykes	SJS	17	13	6	93	16.0	0.94	
2. R. Berry	JAX	18	12	2	90	13.0	0.72	
3. M. Lewis	UTA	18	11	3	49	12.5	0.69	
4. B. Robinson	PHI	17	10	0	73	10.0	0.59	
5. V. Degrate	SAT	15	8	3	48	9.5	0.63	
7. A. Robbins	JAX	18	7	3	50	8.5	0.47	
				-				
TACKLES FOR L	OSS							
Name	Team	G	UA	А	Yds	Total	<u>Avg/G</u>	
1. J. Sykes	SJS	17	15	6	100	18.0	1.06	
2. B. Robinson	PHI	17	13	0	90	13.0	0.76	
3. M. Lewis	UTA	18	11	4	51	13.0	0.72	
4. R. Berry	JAX	18	11	2	90	12.0	0.67	
5. L. Vasquez	MKE	16	9	4	39	11.0	0.69	
6. A. Robbins	JAX	18	9	3	52	10.5	0.58	
ALL PURPOSE								
Name	Team	G	Rush	Rcv		MFG	KR	Yds
1. P.J. Berry	NOV	18	47	1593		25	2043	3708
2. C.J. Johnson	GEO	18	0	1438		0	1857	3295
3. J. Hughley	JAX	15	3	1171	l	47	1429	2650
4. K. Stokes	PHI	13	9	940		0	1200	2149
5. R. Gray	CHI	18	0	1969		0	709	2678
FIELD GOALS								
Name	Team G	FG	FGA	Pct.	FG/G			
1. C. Martinez	GEO 18	13	23	56.5	0.72			
2. M. Lewis	ORL 16	11	22	50.0	0.69			
3. M. Capozzoli	JAX 17	10	12	83.3	0.59			
4. J. Wilhoit	KCY 14	8	21	38.1	0.57			

90.0 0.53

5. C. Gould

ARI 17 9 10



<u>Avg/G</u> 206.0

183.1

176.7 165.3

148.8

2012 REGULAR SEASON LEAGUE LEADERS (TEAM)

SCORING OFFENSE								•	
Name	G	TD	XP	2XP	DXP	FG Saf		Pts	Avg
1. Philadelphia	18	177	152	4	0	0 3		1228	68.2
2. San Jose	18	165	126	11	0	1 1		1143	63.5
		165		4	0	0 3		1128	62.7
3. Utah	18		124						
4. Arizona	18	158	131	4	0	9 2		1118	62.1
5. Spokane	18	151	139	1	0	4 2		1063	59.1
11. Jacksonville	18	132	100	3	0	10 1		930	51.7
TOTAL OFFENSE									
Name	G	Rush	Pass		Yards	Avg/P	TD	Yds/G	
1. San Jose	18	327	5758	850	6085	7.2	153	338.1	
2. Arizona	18	360	5616	736	5976	8.1	147	332.0	
3. Utah	18	202	5758	848	5960	7.0	158	331.1	
4. Chicago	18	377	5478	777	5855	7.5	139	325.3	
5. Philadelphia	18	796	5026	767	5822	7.6	160	323.4	
14. Jacksonville	18	635	3973	777	4608	5.9	122	256.0	
RUSHING OFFENSE									
Name	G	Att	Yds	Avg	TD	Yds/G			
1. Philadelphia	18	191	796	4.2	41	44.2			
2. Jacksonville	18	179	635	3.5	27	35.3			
3. Orlando	18	133	441	3.3	15	24.5			
4. Georgia	18	124	380	3.1	21	21.1			
5. Chicago	18	142	377	2.7	32	20.9			
J. Chicago	10	172	577	2.7	52	20.9			
PASS OFFENSE Name	C	∧++	Cmn	Int	Pct.	Yds	Ava		c
1. San Jose	_G	Att	<u>Cmp</u> 485	<u>Int</u> 20	67.6		Avg	TD Yds/	
	18	717				5758	8.0	113 319.	
Utah	18	753	510	22	67.7	5758	7.6	142 319.	
3. Arizona	18	611	403	17	66.0	5616	9.2	118 312.	
4. Chicago	18	635	437	16	68.8	5478	8.6	107 304.	
5. New Orleans	18	660	395	19	59.8	5190	7.9	108 288.	
16. Jacksonville	18	598	373	25	62.4	3973	6.6	95 220	.7
SCORING DEFENSE									
Name	G	TD	XP	2XP	DXP	FG Saf	Pts	Avg	
1. Orlando	18	123	92	4	0	72	863	47.9	
Cleveland	18	126	100	4	0	3 0	873	48.5	
3. Arizona	18	125	95	5	0	72	880	48.9	
4. Jacksonville	18	124	100	4	0	10 1	884	49.1	
5. Philadelphia	18	133	107	1	0	4 0	919	51.1	
TOTAL DEFENSE									
Name	G	Rush	Pass	Plys	Yards	Avg TD	Yds/G		
1. Pittsburgh	18	476	3934	734	4410	6.0 122	245.0		
2. Cleveland	18	337	4385	747	4722	6.3 117	262.3		
3. Orlando	18	417	4352	717	4769	6.7 114	264.9		
4. Jacksonville	18	309	4487	738	4796	6.5 111	266.4		
5. Kansas City	18	209	4853	789	5062	6.4 124	281.2		
RUSHING DEFENSE									
Name	G	Ducho	s Yards	Avg.	TD	Yds/G			
					17				
1. Kansas City	18	119	209	1.8		11.6			
2. Arizona	18	120	242	2.0	26	13.4			
3. Milwaukee	18	112	259	2.3	28	14.4			
4. Chicago	18	114	275	2.4	35	15.3			
5. Iowa	18	122	282	2.3	27	15.7			
7. Jacksonville	18	110	309	2.8	23	17.2			
PASS DEFENSE									
Name	G	Att	Cmp	Int	Pct.	Yds	Avg	TD Yds/	G
1. Pittsburgh	18	586	346	17	59.0	3934	6.7	90 218.	
2. Orlando	18	577	363	19	62.9	4352	7.5	90 241.	8
3. Cleveland	18	616	387	28	62.8	4385	7.1	96 243.	
4. Jacksonville	18	628	386	17	61.5	4487	7.1	88 249	
5. Georgia	18	597	391	26	65.5	4672	7.8	95 259.	
-									



2012 REGULAR SEASON LEAGUE LEADERS (TEAM), CONT.

KICKOFF RETUI Name	RNS G	Ret	Yds	TD	Avg		KICKOFF Name	COVERAGE
1. Georgia	18	104	2196	5	21.1		1. Arizona	
2. Jacksonville	18	96	1865	3	19.4		2. Spokane	e
3. Tampa Bay	18	119	2258	6	19.0		3. Utah	
4. Spokane	18	121	2254	7	18.6		Georgia	
5. Philadelphia	18	105	1916	6	18.2		5. Kansas	City
							13. Jacks	onville
PASS EFFICIEN	CY							
Name	G	Att	Cmp	Pct	Int	Yds	TD	Effic
 Chicago 	18	635	437	68.8	16	5478	107	124.5
2. Arizona	18	611	403	66.0	17	5616	118	123.3
San Jose	18	717	485	67.6	20	5758	113	119.7
 Philadelphia 	18	576	383	66.5	20	5026	119	119.0
5. Utah	18	753	510	67.7	22	5758	142	117.8
12. Jacksonville	e 18	5 98	373	62.4	25	3973	95	103.9

		Ga	ined		Lost				
TURNOVER MAI	RGIN								
Name	G	Fum	Int	Tot	Fum	Int	Tot	Mar	Per/G
1. Philadelphia	18	30	34	64	21	20	41	+23	1.28
2. New Orleans	18	15	36	51	18	19	37	+14	0.78
Georgia	18	20	26	46	11	23	34	+12	0.67
Arizona	18	16	29	45	18	17	35	+10	0.56
5. Cleveland	18	18	28	46	16	23	39	+7	0.39
13. Jacksonville	e 18	13	17	30	14	25	39	-9	-0.50

3RD-DN CONVERSIONS

Name	G	Conv	Att	Pct
1. Chicago	18	58	104	55.8
Spokane	18	63	114	55.3
3. San Jose	18	59	109	54.1
4. Philadelphia	18	46	85	54.1
5. Arizona	18	47	88	53.4
11. Jacksonville	e 18	60	122	49.2

4TH-DN CONVERSIONS

Name	G	Conv	Att	Pct
1. Utah	18	32	48	66.7
2. Tampa Bay	18	21	35	60.0
3. Arizona	18	13	24	54.2
4. New Orleans	18	24	45	53.3
5. Spokane	18	19	36	52.8
9. Jacksonville	18	16	32	50.0

FIRST DOWNS

Name	G	Rush	Pass	Pen	Total
1. San Jose	18	57	322	46	425
2. Utah	18	34	332	51	417
Philadelphia	18	78	274	44	396
4. Spokane	18	34	293	68	395
5. Arizona	18	37	304	53	394
13. Jacksonville	18	62	227	49	338

SACKS BY

Name	G	Sacks	Yards
1. San Jose	18	42	229
2. San Antonio	18	39	218
3. Utah	18	33	165
4. Philadelphia	18	33	178
5. Jacksonville	18	32	197

PENALTIES

Name	G	No	Yds	<u>Avg/G</u>
1. Pittsburgh	18	112	621	34.5
2. Jacksonville	18	100	674	37.4
Orlando	18	116	692	38.4
 Georgia 	18	109	792	44.0
5. Iowa	18	122	796	44.2

3RD-DN DEFENSE

G	Conv	Att	Pct
18	40	105	38.1
18	51	126	40.5
18	54	121	44.6
18	43	95	45.3
18	57	125	45.6
	18 18 18	18 40 18 51 18 54 18 43	18 40 105 18 51 126 18 54 121 18 43 95

No Yds

154 8403

158 8533

134 7122

120 6398

18 147 7902

18 165 9154

Avg

55.5

54.6

54.0

53.1

53.3

53.8

Ret

1861

1619

1692

1402

1316

1949

TB Avg

57 42.5

49 42.5

29 41.1

42 39.1

42.1

41.6

37

29

G

18

18

18

18

4TH-DN DEFENSE

Name	G	Conv	Att	Pct
1. Pittsburgh	18	14	40	35.0
2. Philadelphia	18	17	47	36.2
3. San Jose	18	12	33	36.4
4. San Antonio	18	20	50	40.0
5. Jacksonville	18	21	48	43.8

FIRST DOWNS ALLOWED

Name	G	Rush	Pass	Pen	Total
1. Jacksonville	18	35	249	26	310
2. Pittsburgh	18	49	224	42	315
3. Orlando	18	43	232	46	321
4. Cleveland	18	44	253	50	347
5. Philadelphia	18	51	257	53	361

SACKS AGAINST

Name	G	Sacks	Yards
1. Philadelphia	18	5	34
2. Arizona	18	9	45
3. Cleveland	18	10	73
4. Miwaukee	18	18	95
5. San Antonio	18	20	118
11. Jacksonville	18	28	144

OPPONENT PENALTIES

Name	G	No	Yds	Avg/G
1. Spokane	18	192	1221	67.8
2. San Antonio	18	193	1207	67.1
3. Pittsburgh	18	143	1069	59.4
4. Tampa Bay	18	136	985	54.7
5. Milwaukee	18	144	973	54.1
17. Jacksonville	18	129	755	41.9



							AR		PAI		CHI								
	@KCY	GEO	@TBY	UTA	@CLE	SPO	NOV	@PHI	IOW	@ORL	ТВҮ	@GEC	PHI	CLE	@NO\	/ MKE	ORL	@PIT	
PLAYER	3.16	3.24	3.30	4.13	4.21	4.28	5.4	5.12	5.19	5.25	6.2	6.9	6.16	6.23	6.30	7.6	7.14	7.20	GP/GS/DNP/IA
B. Alford	JLB	JLB	JLB	JLB	DB	DB	DB	DB	DB	DB	DB	DB	DB	DB	DB	DB	DB	DB	18/18/0/0
D. Benson	Ν	Ν	Ν	IA	IA	Х	Ν	Ν	Ν	Ν	Ν	Ν	Ν	Ν	Ν	Ν	Ν	Ν	1/0/0/2
R. Berry	Х	Х	DE	DE	DE	DE	Х	DE	DE	DE	DE	DE	DE	DE	DE	DE	DE	DE	18/15/0/0
M. Capozzoli	Х	Х	Х	Х	Х	Х	Х	Х	Х	Х	Х	Х	EH	Х	Х	Х	Х	Х	17/0/0/0
A. Caroll	Ν	Ν	Ν	Ν	N	Ν	Ν	Ν	Ν	N	Ν	Ν	Ν	Ν	Ν	Х	Х	DE	3/1/0/0
B. Clouser	Ν	Ν	Ν	Ν	N	С	С	С	С	С	С	С	С	С	С	С	С	С	13/13/0/0
E. Davis	IA	FB	IA	Ν	N	Ν	Ν	Ν	Ν	Ν	Ν	Ν	Ν	Ν	Ν	Ν	Ν	Ν	1/1/0/2
C. Drafts	Ν	Ν	Ν	Ν	Ν	Ν	Ν	Ν	DNP	Х	DNP	DNP	Х	DNP	DNP	DNP	DNP	Х	3/0/7/0
A. Eliapo	Ν	Ν	Ν	Ν	N	FB	IA	LS	Ν	Ν	Ν	Ν	Ν	Ν	Ν	Ν	Ν	Ν	1/1/0/1
B. Evans	DB	DB	DB	DB	IR	IR	IR	IR	DB	DB	DB	IR	IR	IR	IR	IR	IA	IA	7/7/0/2
J. Fletcher	Ν	Ν	Ν	Ν	N	Ν	Ν	Ν	RTR	DE	DE	DE	DE	DE	DE	TS	TS	Ν	6/6/0/0
S. Graves	WR	IA	IA	Х	Х	Х	Х	Х	WR	WR	IA	Х	Х	Х	Х	IA	Ν	Ν	12/3/0/4
J. Hartsell	Ν	Ν	Ν	Ν	Ν	Ν	Ν	Ν	Ν	Ν	Ν	Ν	Ν	Ν	IA	Х	Х	Х	3/0/0/1
J. Harvey	WR	WR	WR	WR	WR	IR	IR	IR	IR	IR	IR	WR	WR	WR	WR	WR	WR	WR	12/12/0/0
J. Holman	DE	NG	FB	FB	FB	NG	DE	DE	DE	NG	NG	NG	NG	G	NG	DE	DE	G	18/18/0/0
J. Holmes	Х	Х	DB	IA	DB	DB	DB	IR	IR	IR	IR	IR	IR	IR	IR	IR	IR	IR	6/4/0/1
D. Howard	Ν	Ν	Ν	Ν	Ν	Ν	IA	Х	IA	IA	IA	IA	Х	NG	Ν	Ν	Ν	Ν	3/1/0/5
C. Hunt	IR	IR	IR	IR	JLB	JLB	JLB	JLB	JLB	JLB	JLB	JLB	JLB	JLB	JLB	JLB	JLB	JLB	14/14/0/0
L. Jackson	DB	DB	Х	DB	DB	DB	DB	DB	Х	Х	Х	DB	DB	DB	DB	DB	DB	DB	18/14/0/0
O. Jacobs	DNP	QB	QB	QB	QB	QB	QB	IR*	IR	IR	IR	IR	IR	IR	IR	IR	IR	IR	6/6/1/0
V. Lacey	IA	Х	Х	IR	IR	IR	IR	Х	LS	LS	Х	Ν	Ν	Ν	Ν	Ν	Ν	Ν	4/0/0/1
T. Langley	NG	DE	NG	NG	Х	DE	IA	Ν	Ν	N	Ν	Ν	Ν	Ν	Ν	Ν	Ν	Ν	6/5/0/1
J. Littlejohn	Ν	Ν	Ν	Ν	NG	IA	NG	NG	NG	IR	IR	IR	IR	IR	IR	NG	NG	NG	7/7/0/1
C. Leak	QB	TS	TS	Ν	N	Ν	Ν	Ν	Ν	N	Ν	N	Ν	Ν	Ν	Ν	Ν	Ν	1/1/0/0
I. Morales	Ν	Ν	Ν	Ν	Ν	Ν	Ν	IA	IA	G	IA	G	G	G	G	LS	IA	G	6/6/0/3
B. Morris	Ν	Х	Х	Х	Х	DNP	Х	QB	QB	QB	QB	QB	QB	QB	QB	QB	QB	QN	16/11/0/0
M. Ola	G	G	G	G	G	G	G	G	G	G	G	IA	Ν	Ν	Ν	N	Ν	Ν	11/11/0/1
J. Philpart	Ν	Ν	Ν	Ν	N	Ν	Ν	Ν	Ν	N	N	IA	Х	Х	IA	Х	WR	WR	5/2/0/2
V. Richard	IR	IR	IR	IR	IR	G	G	G	G	IA	G	G	G	IA	G	G	G	LS	10/10/0/2
A. Robbins	MLB	MLB	MLB	MLB	MLB	MLB	MLB	MLB	MLB	MLB	MLB	MLB	MLB	MLB	MLB	MLB	MLB	MLB	18/18/0/0
M. Robinson	N	N	N	N	N	N	N	IA	DB	DB	N	N	DB	DB	DB	DB	IR	IR	6/6/0/1
J. Saddler-McQueen		N	N	N	N	N	N	N	Х	Х	X	Х	IA	Х	Х	IA	N	N	6/0/0/1
B. Sewall	Х	WR	WR	X	X	WR	WR	WR	Х	X	WR	X	IA	IA	Х	LS	IA	IA	13/6/0/4
J. Simmons	N	N	N	WR	WR	WR	WR	WR	WR	WR	WR	WR	WR	WR	WR	WR	WR	WR	15/15/0/0
T. Smith	WR	WR	WR	WR	WR	WR	WR	WR	WR	WR	WR	WR	WR	WR	WR	WR	DB	DB	18/18/0/0
J. Striefsky	N	N	N	N	N	N	N	N	N	N	N	N	Х	N	N	N	N	N	1/0/0/0
D. Summers	DE	DE	DE	DE	DE	LS	DE	IA	N	N	N	N	N	N	N	N	N	N	6/6/0/1
R. Taylor	FB	IA	Х	X	IR*	IR	IR	IR	FB	FB	FB	FB	FB	FB	FB	FB	FB	FB	13/12/0/1
J. Thomas	G	G	G	G	G	DNP	IR	IR	IR	IR	IR	IR	IR	IR	IR	IR	IR	IA	5/5/1/1
J. Vernon	С	С	С	С	C	IA	FB	FB	IR	IR	IR	IR	IR	IR	IR	G	G	X	10/9/0/1
D. Walker	DB	DB	DB	DB	IA	IA	Х	DB	IA N	IA	DB	DB	IA	IA	IA	IA	Х	Х	10/7/0/8
Z. Yisrael	IA	IA	IA	Ν	Ν	Ν	Ν	Ν	IN	Ν	Ν	Ν	Ν	Ν	Ν	Ν	Ν	Ν	0/0/0/3

(X - played) (N - not with team) (IR - Injured Reserve) (IA - Inactive) (DNP - Did Not Play) (RTR - Refused to Report) (PUP - Physically Unable to Perform) (LS - League Suspension) (TS - Team Suspension) (EH - Emergency Hold) Offense = (WR - Wide Receiver) (QB - Quarterback) (TE - Tight End) (FB - Full Back) (C - Center) (G - Guard) Defense = (DB - Defensive Back) (MLB - Mac Linebacker) (JLB - Jack Linebacker) (DE - Defensive End) (NG - Nose Guard)

*Denotes player retroactively placed on IR following that day's game



GAME-BY-GAME STARTERS

OFFENSE	QB	WR	WR	WR	G	С	G	FB
3.16 @ KCY	LEAK	SMITH	HARVEY	GRAVES	OLA	VERNON	THOMAS	TAYLOR
3.24 vs. GEO	JACOBS	SMITH	HARVEY	SEWALL	OLA	VERNON	THOMAS	DAVIS
3.30 @ TBY	JACOBS	SMITH	HARVEY	SEWALL	OLA	VERNON	THOMAS	HOLMAN
4.13 vs. UTA	JACOBS	SMITH	HARVEY	SIMMONS	OLA	VERNON	THOMAS	HOLMAN
4.21 @ CLE	JACOBS	SMITH	HARVEY	SIMMONS	OLA	VERNON	THOMAS	HOLMAN
4.28 vs. SPO	JACOBS	SMITH	SEWALL	SIMMONS	OLA	CLOUSER	RICHARD	ELIAPO
5.4 vs. NOV	JACOBS	SMITH	SEWALL	SIMMONS	OLA	CLOUSER	RICHARD	VERNON
5.12 @ PHI	MORRIS	SMITH	SEWALL	SIMMONS	OLA	CLOUSER	RICHARD	VERNON
5.19 vs. IOW	MORRIS	SMITH	GRAVES	SIMMONS	OLA	CLOUSER	RICHARD	TAYLOR
5.25 @ ORL	MORRIS	SMITH	GRAVES	SIMMONS	OLA	CLOUSER	MORALES	TAYLOR
6.2 vs. TBY	MORRIS	SMITH	SEWALL	SIMMONS	OLA	CLOUSER	RICHARD	TAYLOR
6.9 @ GEO	MORRIS	SMITH	HARVEY	SIMMONS	MORALES	CLOUSER	RICHARD	TAYLOR
6.16 vs. PHI	MORRIS	SMITH	HARVEY	SIMMONS	MORALES	CLOUSER	RICHARD	TAYLOR
6.23 vs. CLE	MORRIS	SMITH	HARVEY	SIMMONS	MORALES	CLOUSER	HOLMAN	TAYLOR
6.30 @ NOV	MORRIS	SMITH	HARVEY	SIMMONS	MORALES	CLOUSER	RICHARD	TAYLOR
7.6 vs. MKE	MORRIS	SMITH	HARVEY	SIMMONS	VERNON	CLOUSER	RICHARD	TAYLOR
7.14 vs. ORL	MORRIS	PHILPART	HARVEY	SIMMONS	VERNON	CLOUSER	RICHARD	TAYLOR
7.20 @ PIT	MORRIS	PHILPART	HARVEY	SIMMONS	MORALES	CLOUSER	HOLMAN	TAYLOR
DEEENSE	DE	NG	DE	II D	MLD	DP	DB	DP
DEFENSE			DE HOLMAN				DB EVANS	DB
3.16 @ KCY	SUMMERS	LANGLEY	HOLMAN	ALFORD	ROBBINS	JACKSON	EVANS	WALKER
3.16 @ KCY 3.24 vs. GEO	SUMMERS SUMMERS	LANGLEY HOLMAN	HOLMAN LANGLEY	ALFORD ALFORD	ROBBINS ROBBINS	JACKSON JACKSON	EVANS EVANS	WALKER WALKER
3.16 @ KCY 3.24 vs. GEO 3.30 @ TBY	SUMMERS SUMMERS SUMMERS	LANGLEY HOLMAN LANGLEY	HOLMAN LANGLEY BERRY	ALFORD ALFORD ALFORD	ROBBINS ROBBINS ROBBINS	JACKSON JACKSON HOLMES	EVANS EVANS EVANS	WALKER WALKER WALKER
3.16 @ KCY 3.24 vs. GEO 3.30 @ TBY 4.13 vs. UTA	SUMMERS SUMMERS SUMMERS SUMMERS	LANGLEY HOLMAN LANGLEY LANGLEY	HOLMAN LANGLEY BERRY BERRY	ALFORD ALFORD ALFORD ALFORD	ROBBINS ROBBINS ROBBINS ROBBINS	JACKSON JACKSON HOLMES JACKSON	EVANS EVANS EVANS EVANS	WALKER WALKER WALKER WALKER
3.16 @ KCY 3.24 vs. GEO 3.30 @ TBY 4.13 vs. UTA 4.21 @ CLE	SUMMERS SUMMERS SUMMERS SUMMERS SUMMERS	LANGLEY HOLMAN LANGLEY LANGLEY LITTLEJOHN	HOLMAN LANGLEY BERRY BERRY BERRY	ALFORD ALFORD ALFORD ALFORD HUNT	ROBBINS ROBBINS ROBBINS ROBBINS ROBBINS	JACKSON JACKSON HOLMES JACKSON JACKSON	EVANS EVANS EVANS EVANS HOLMES	WALKER WALKER WALKER WALKER ALFORD
3.16 @ KCY 3.24 vs. GEO 3.30 @ TBY 4.13 vs. UTA 4.21 @ CLE 4.28 vs. SPO	SUMMERS SUMMERS SUMMERS SUMMERS SUMMERS LANGLEY	LANGLEY HOLMAN LANGLEY LANGLEY LITTLEJOHN HOLMAN	HOLMAN LANGLEY BERRY BERRY BERRY BERRY	ALFORD ALFORD ALFORD ALFORD HUNT HUNT	Robbins Robbins Robbins Robbins Robbins Robbins	JACKSON JACKSON HOLMES JACKSON JACKSON JACKSON	EVANS EVANS EVANS EVANS HOLMES HOLMES	WALKER WALKER WALKER WALKER ALFORD ALFORD
3.16 @ KCY 3.24 vs. GEO 3.30 @ TBY 4.13 vs. UTA 4.21 @ CLE 4.28 vs. SPO 5.4 vs. NOV	SUMMERS SUMMERS SUMMERS SUMMERS SUMMERS LANGLEY SUMMERS	LANGLEY HOLMAN LANGLEY LANGLEY LITTLEJOHN HOLMAN LITTLEJOHN	HOLMAN LANGLEY BERRY BERRY BERRY HOLMAN	ALFORD ALFORD ALFORD ALFORD HUNT HUNT HUNT	Robbins Robbins Robbins Robbins Robbins Robbins Robbins	JACKSON JACKSON HOLMES JACKSON JACKSON JACKSON	EVANS EVANS EVANS HOLMES HOLMES HOLMES HOLMES	WALKER WALKER WALKER ALFORD ALFORD ALFORD
3.16 @ KCY 3.24 vs. GEO 3.30 @ TBY 4.13 vs. UTA 4.21 @ CLE 4.28 vs. SPO 5.4 vs. NOV 5.12 @ PHI	SUMMERS SUMMERS SUMMERS SUMMERS LANGLEY SUMMERS HOLMAN	LANGLEY HOLMAN LANGLEY LANGLEY LITTLEJOHN HOLMAN LITTLEJOHN LITTLEJOHN	HOLMAN LANGLEY BERRY BERRY BERRY HOLMAN BERRY	ALFORD ALFORD ALFORD HUNT HUNT HUNT HUNT	Robbins Robbins Robbins Robbins Robbins Robbins Robbins Robbins	JACKSON JACKSON HOLMES JACKSON JACKSON JACKSON JACKSON	EVANS EVANS EVANS EVANS HOLMES HOLMES WALKER	WALKER WALKER WALKER ALFORD ALFORD ALFORD ALFORD
3.16 @ KCY 3.24 vs. GEO 3.30 @ TBY 4.13 vs. UTA 4.21 @ CLE 4.28 vs. SPO 5.4 vs. NOV 5.12 @ PHI 5.19 vs. IOW	SUMMERS SUMMERS SUMMERS SUMMERS LANGLEY SUMMERS HOLMAN HOLMAN	LANGLEY HOLMAN LANGLEY LANGLEY LITTLEJOHN HOLMAN LITTLEJOHN LITTLEJOHN	HOLMAN LANGLEY BERRY BERRY BERRY HOLMAN BERRY BERRY BERRY	ALFORD ALFORD ALFORD HUNT HUNT HUNT HUNT HUNT	ROBBINS ROBBINS ROBBINS ROBBINS ROBBINS ROBBINS ROBBINS ROBBINS	JACKSON JACKSON HOLMES JACKSON JACKSON JACKSON JACKSON JACKSON EVANS	EVANS EVANS EVANS HOLMES HOLMES WALKER ROBINSON	WALKER WALKER WALKER ALFORD ALFORD ALFORD ALFORD ALFORD
3.16 @ KCY 3.24 vs. GEO 3.30 @ TBY 4.13 vs. UTA 4.21 @ CLE 4.28 vs. SPO 5.4 vs. NOV 5.12 @ PHI 5.19 vs. IOW 5.25 @ ORL	SUMMERS SUMMERS SUMMERS SUMMERS LANGLEY SUMMERS HOLMAN HOLMAN FLETCHER	LANGLEY HOLMAN LANGLEY LANGLEY LITTLEJOHN HOLMAN LITTLEJOHN LITTLEJOHN LITTLEJOHN HOLMAN	HOLMAN LANGLEY BERRY BERRY BERRY HOLMAN BERRY BERRY BERRY	ALFORD ALFORD ALFORD HUNT HUNT HUNT HUNT HUNT HUNT	Robbins Robbins Robbins Robbins Robbins Robbins Robbins Robbins Robbins Robbins	JACKSON JACKSON HOLMES JACKSON JACKSON JACKSON JACKSON EVANS EVANS	EVANS EVANS EVANS HOLMES HOLMES HOLMES WALKER ROBINSON ROBINSON	WALKER WALKER WALKER ALFORD ALFORD ALFORD ALFORD ALFORD
3.16 @ KCY 3.24 vs. GEO 3.30 @ TBY 4.13 vs. UTA 4.21 @ CLE 4.28 vs. SPO 5.4 vs. NOV 5.12 @ PHI 5.19 vs. IOW 5.25 @ ORL 6.2 vs. TBY	SUMMERS SUMMERS SUMMERS SUMMERS LANGLEY SUMMERS HOLMAN HOLMAN FLETCHER FLETCHER	LANGLEY HOLMAN LANGLEY LANGLEY LITTLEJOHN LITTLEJOHN LITTLEJOHN LITTLEJOHN HOLMAN HOLMAN	HOLMAN LANGLEY BERRY BERRY BERRY HOLMAN BERRY BERRY BERRY BERRY	ALFORD ALFORD ALFORD HUNT HUNT HUNT HUNT HUNT HUNT HUNT	ROBBINS ROBBINS ROBBINS ROBBINS ROBBINS ROBBINS ROBBINS ROBBINS ROBBINS ROBBINS	JACKSON JACKSON HOLMES JACKSON JACKSON JACKSON JACKSON EVANS EVANS EVANS	EVANS EVANS EVANS HOLMES HOLMES HOLMES WALKER ROBINSON ROBINSON WALKER	WALKER WALKER WALKER ALFORD ALFORD ALFORD ALFORD ALFORD ALFORD
3.16 @ KCY 3.24 vs. GEO 3.30 @ TBY 4.13 vs. UTA 4.21 @ CLE 4.28 vs. SPO 5.4 vs. NOV 5.12 @ PHI 5.19 vs. IOW 5.25 @ ORL	SUMMERS SUMMERS SUMMERS SUMMERS LANGLEY SUMMERS HOLMAN HOLMAN FLETCHER	LANGLEY HOLMAN LANGLEY LANGLEY LITTLEJOHN HOLMAN LITTLEJOHN LITTLEJOHN LITTLEJOHN HOLMAN	HOLMAN LANGLEY BERRY BERRY BERRY HOLMAN BERRY BERRY BERRY	ALFORD ALFORD ALFORD HUNT HUNT HUNT HUNT HUNT HUNT	Robbins Robbins Robbins Robbins Robbins Robbins Robbins Robbins Robbins Robbins	JACKSON JACKSON HOLMES JACKSON JACKSON JACKSON JACKSON EVANS EVANS	EVANS EVANS EVANS HOLMES HOLMES HOLMES WALKER ROBINSON ROBINSON	WALKER WALKER WALKER ALFORD ALFORD ALFORD ALFORD ALFORD
3.16 @ KCY 3.24 vs. GEO 3.30 @ TBY 4.13 vs. UTA 4.21 @ CLE 4.28 vs. SPO 5.4 vs. NOV 5.12 @ PHI 5.19 vs. IOW 5.25 @ ORL 6.2 vs. TBY 6.9 @ GEO	SUMMERS SUMMERS SUMMERS SUMMERS LANGLEY SUMMERS HOLMAN HOLMAN FLETCHER FLETCHER FLETCHER	LANGLEY HOLMAN LANGLEY LANGLEY LITTLEJOHN HOLMAN LITTLEJOHN LITTLEJOHN LITTLEJOHN HOLMAN HOLMAN HOLMAN	HOLMAN LANGLEY BERRY BERRY BERRY HOLMAN BERRY BERRY BERRY BERRY BERRY	ALFORD ALFORD ALFORD HUNT HUNT HUNT HUNT HUNT HUNT HUNT HUNT	ROBBINS ROBBINS ROBBINS ROBBINS ROBBINS ROBBINS ROBBINS ROBBINS ROBBINS ROBBINS ROBBINS	JACKSON JACKSON HOLMES JACKSON JACKSON JACKSON JACKSON JACKSON EVANS EVANS EVANS JACKSON	EVANS EVANS EVANS HOLMES HOLMES HOLMES WALKER ROBINSON WALKER WALKER	WALKER WALKER WALKER ALFORD ALFORD ALFORD ALFORD ALFORD ALFORD ALFORD
3.16 @ KCY 3.24 vs. GEO 3.30 @ TBY 4.13 vs. UTA 4.21 @ CLE 4.28 vs. SPO 5.4 vs. NOV 5.12 @ PHI 5.19 vs. IOW 5.25 @ ORL 6.2 vs. TBY 6.9 @ GEO 6.16 vs. PHI	SUMMERS SUMMERS SUMMERS SUMMERS LANGLEY SUMMERS HOLMAN HOLMAN FLETCHER FLETCHER FLETCHER FLETCHER	LANGLEY HOLMAN LANGLEY LANGLEY LITTLEJOHN HOLMAN LITTLEJOHN LITTLEJOHN HOLMAN HOLMAN HOLMAN	HOLMAN LANGLEY BERRY BERRY BERRY HOLMAN BERRY BERRY BERRY BERRY BERRY BERRY BERRY	ALFORD ALFORD ALFORD HUNT HUNT HUNT HUNT HUNT HUNT HUNT HUNT	ROBBINS ROBBINS ROBBINS ROBBINS ROBBINS ROBBINS ROBBINS ROBBINS ROBBINS ROBBINS ROBBINS ROBBINS ROBBINS	JACKSON JACKSON HOLMES JACKSON JACKSON JACKSON JACKSON EVANS EVANS EVANS EVANS JACKSON JACKSON	EVANS EVANS EVANS HOLMES HOLMES HOLMES WALKER ROBINSON WALKER WALKER WALKER ROBINSON	WALKER WALKER WALKER ALFORD ALFORD ALFORD ALFORD ALFORD ALFORD ALFORD ALFORD
3.16 @ KCY 3.24 vs. GEO 3.30 @ TBY 4.13 vs. UTA 4.21 @ CLE 4.28 vs. SPO 5.4 vs. NOV 5.12 @ PHI 5.19 vs. IOW 5.25 @ ORL 6.2 vs. TBY 6.9 @ GEO 6.16 vs. PHI 6.23 vs. CLE	SUMMERS SUMMERS SUMMERS SUMMERS LANGLEY SUMMERS HOLMAN HOLMAN FLETCHER FLETCHER FLETCHER FLETCHER FLETCHER FLETCHER	LANGLEY HOLMAN LANGLEY LANGLEY LITTLEJOHN LITTLEJOHN LITTLEJOHN LITTLEJOHN HOLMAN HOLMAN HOLMAN HOLMAN HOLMAN	HOLMAN LANGLEY BERRY BERRY BERRY HOLMAN BERRY BERRY BERRY BERRY BERRY BERRY BERRY BERRY BERRY	ALFORD ALFORD ALFORD HUNT HUNT HUNT HUNT HUNT HUNT HUNT HUNT	Robbins Robbins Robbins Robbins Robbins Robbins Robbins Robbins Robbins Robbins Robbins Robbins Robbins Robbins Robbins	JACKSON JACKSON HOLMES JACKSON JACKSON JACKSON JACKSON EVANS EVANS EVANS EVANS JACKSON JACKSON JACKSON	EVANS EVANS EVANS HOLMES HOLMES HOLMES WALKER ROBINSON WALKER WALKER WALKER ROBINSON ROBINSON	WALKER WALKER WALKER ALFORD ALFORD ALFORD ALFORD ALFORD ALFORD ALFORD ALFORD ALFORD
3.16 @ KCY 3.24 vs. GEO 3.30 @ TBY 4.13 vs. UTA 4.21 @ CLE 4.28 vs. SPO 5.4 vs. NOV 5.12 @ PHI 5.19 vs. IOW 5.25 @ ORL 6.2 vs. TBY 6.9 @ GEO 6.16 vs. PHI 6.23 vs. CLE 6.30 @ NOV	SUMMERS SUMMERS SUMMERS SUMMERS LANGLEY SUMMERS HOLMAN HOLMAN FLETCHER FLETCHER FLETCHER FLETCHER FLETCHER FLETCHER FLETCHER	LANGLEY HOLMAN LANGLEY LANGLEY LITTLEJOHN LITTLEJOHN LITTLEJOHN LITTLEJOHN HOLMAN HOLMAN HOLMAN HOLMAN HOLMAN	HOLMAN LANGLEY BERRY BERRY BERRY HOLMAN BERRY BERRY BERRY BERRY BERRY BERRY BERRY BERRY BERRY BERRY	ALFORD ALFORD ALFORD HUNT HUNT HUNT HUNT HUNT HUNT HUNT HUNT	ROBBINS ROBBINS ROBBINS ROBBINS ROBBINS ROBBINS ROBBINS ROBBINS ROBBINS ROBBINS ROBBINS ROBBINS ROBBINS ROBBINS	JACKSON JACKSON HOLMES JACKSON JACKSON JACKSON JACKSON EVANS EVANS EVANS EVANS JACKSON JACKSON JACKSON	EVANS EVANS EVANS HOLMES HOLMES HOLMES WALKER ROBINSON WALKER WALKER ROBINSON ROBINSON ROBINSON	WALKER WALKER WALKER ALFORD ALFORD ALFORD ALFORD ALFORD ALFORD ALFORD ALFORD ALFORD ALFORD
3.16 @ KCY 3.24 vs. GEO 3.30 @ TBY 4.13 vs. UTA 4.21 @ CLE 4.28 vs. SPO 5.4 vs. NOV 5.12 @ PHI 5.19 vs. IOW 5.25 @ ORL 6.2 vs. TBY 6.9 @ GEO 6.16 vs. PHI 6.23 vs. CLE 6.30 @ NOV 7.6 vs. MKE	SUMMERS SUMMERS SUMMERS SUMMERS LANGLEY SUMMERS HOLMAN HOLMAN FLETCHER FLETCHER FLETCHER FLETCHER FLETCHER FLETCHER FLETCHER FLETCHER HOLMAN	LANGLEY HOLMAN LANGLEY LANGLEY LITTLEJOHN LITTLEJOHN LITTLEJOHN LITTLEJOHN HOLMAN HOLMAN HOLMAN HOLMAN HOLMAN HOLMAN LITTLEJOHN	HOLMAN LANGLEY BERRY BERRY BERRY HOLMAN BERRY BERRY BERRY BERRY BERRY BERRY BERRY BERRY BERRY BERRY BERRY	ALFORD ALFORD ALFORD HUNT HUNT HUNT HUNT HUNT HUNT HUNT HUNT	ROBBINS ROBBINS ROBBINS ROBBINS ROBBINS ROBBINS ROBBINS ROBBINS ROBBINS ROBBINS ROBBINS ROBBINS ROBBINS ROBBINS ROBBINS ROBBINS	JACKSON JACKSON HOLMES JACKSON JACKSON JACKSON JACKSON EVANS EVANS EVANS EVANS EVANS JACKSON JACKSON JACKSON JACKSON	EVANS EVANS EVANS HOLMES HOLMES HOLMES WALKER ROBINSON WALKER WALKER WALKER ROBINSON ROBINSON ROBINSON ROBINSON	WALKER WALKER WALKER ALFORD ALFORD ALFORD ALFORD ALFORD ALFORD ALFORD ALFORD ALFORD ALFORD ALFORD ALFORD



2012 POSTSEASON STATISTICS

PASSING Name	G	Effc	Cmp	Att	Int	Pct	Yds	TD	Long	Avg/G	
B. Morris	2	79.69	36	64	4	56.2	392	8	42	196.0	тот
TEAM	2	39.58	0	0	0	0.0	-19	0	0	-9.5	Name
SHARKS	2	78.45	36	64		56.2	373	8	42	186.5	B. Mo
OPP	2	118.97	39	58	2	67.2	496	12	45	248.0	R. Ta
RUSHING	6										J. Ph TEAM
Name	G	Att	Gain	Loss		Avg	TD	Lon	g	<u>Avg/G</u>	SHA
B. Morris	2	10	117	0		11.7	3	30		58.5	OPP
R. Taylor J. Philpart	2 2	8 5	40 14	0 1	40 13	5.0 2.6	0 1	28 6		20.0 6.5	
TEAM	2	5 1	0	6	-6	2.0 -6.0	0	0		-3.0	ALL
SHARKS	2	24	171	7		6.8	4	30		82.0	Nam
OPP	2	16	70	Ó	70	4.4	6	25		35.0	J. Ha L. Ja
											B. Mo
RECEIVII	١G										J. Ph
Name		G	No.	Yds		Avg		TD	Long	<u>Avg/G</u>	J. Sir
J. Harvey		2	16	201		12.6		6	42	100.5	T. Sn
J. Philpart J. Simmons		2 2	11 8	91 78		8.3 9.8		1 1	24 19	45.5 39.0	R. Ta
B. Sewall		2	o 1	22		9.8 22.0		0	22	39.0 11.0	B. Se TEAM
SHARKS		2	36	392		10.9		8	42	196.0	TOT
OPP		2	39	496		12.7		12	45	248.0	OPP
KICK RET	UR	١S									кіс
Name	No.	Yds	Avq		TD	Long	l				Nam
L. Jackson	10	141	14.1		0	33					M. C
T. Smith	4	58	14.5		0	16					SHA
C. Hunt	1	0	0.0		0	0					OPF
SHARKS	15	199	13.3	3	0	33					
OPP	11	150	13.6	•	1	25					
											SCO
INTERCE	ΡΤΙΟ	ONS									Nam
Name		Yds	Avg		TD	Long	L				J. Ha
T. Smith	2	12	6.0		1	12					В. М
SHARKS	2	12	6.0		1	12					J. Ph
OPP	4	36	9.0		1	18					М. С

FUMBLE RETURNS

Name	No.	Yds	Avg	TD	Long
SHARKS	0	0	0.0	0	0
OPP	1	0	0.0	0	0

TOTAL OF									
Name	G	Plays		Pass		Total		Avg/G	
B. Morris	2 2	74 8	117 40	392 0		509 40		254.5 20.0	
R. Taylor J. Philpart	2	° 5	40 13	0		40 13		20.0 6.5	
TEAM	2	1	-6	-19		-25		-12.5	
SHARKS	2	88	164	373		537		268.5	
OPP	2	74	70	496		566		283.0	
ALL-PURF	pos	E							
Name	G	Rush	Rec	FG	KR		IR	TOT	Avg/G
J. Harvey	2	0	201	0	0		0	201	100.5
L. Jackson	2	0	0	0	141		0	141	70.5
B. Morris	2	117	0	0	0		0	117	58.5
J. Philpart	2 2	13	91	0	0		0	104	52.0
J. Simmons T. Smith	2	0 0	78 0	0 0	0 58		0 12	78 70	39.0 35.0
R. Taylor	2	0 40	0	0	0		0	40	20.0
B. Sewall	2	40	22	0	0		0	22	11.0
TEAM	2	-6	0	0	0		0	-6	-3.0
TOTAL	2	164	392	ŏ	199		12	767	383.5
OPP	2	70	496	õ	150		36	752	376.0
KICKING									
Name		G	FG(№	1/A)	Pct		Lng	XP(M/A)	Pct
M. Capozz	oli	2	1/3		.33		51	7/10	.70
SHARKS		2	1/3		.33		51	7/10	.70
OPP		2	1/3		.33		22	20/20	1.00
		-							
SCORING									
Name		TD	FGs	XP		2pt	Saf	Points	
J. Harvey		6	0-0	0-0		0	0	36	
B. Morris		3	0-0	0-0		0	0	18	
J. Philpart		2	0-0	0-0		0	0	16	
1. Sec. 4	oli	0	1-3	7-10		0	0	10	
M. Capozz		-		0-0		Õ	Õ	6	
M. Capozz		1	() - ()	()-()					
J. Simmon		1	0-0			-	0		
J. Simmon T. Smith		1	0-0	0-0		0	0	6	
J. Simmon T. Smith SHARKS		1 13	0-0 1-3	0-0 7-10	-	0 0	0	6 92	
J. Simmon T. Smith		1	0-0	0-0	-	0	-	6	

2012 POSTSEASON DEFENSIVE STATISTICS

DEFENSIVE													
Name	G	Solo	Ast	Tot	TFL	Sck-Yds	INT-Yds	PBU	QBH	FR-Yds	FF	Saf	DTD
T. Smith	2	9	2	10.0	1.0-1	-	2-12	2	-	-	1	-	-
L. Jackson	2	8	2	9.0	-	-	-	-	-	-	-	-	-
C. Hunt	2	6	2	7.0	-	-	-	-	-	1-0	-	-	-
B. Alford	2	5	-	5.0	-	-	-	4	-	-	-	-	-
J. Holman	2	3	1	3.5	-	-	-	-	-	1-0	-	-	-
D. Walker	1	3	-	3.0	-	-	-	-	-	-	-	-	-
J. Littlejohn	2	1	2	2.0	-	-	-	-	-	-	-	-	-
J. Philpart	2	2	-	2.0	-	-	-	-	-	-	-	-	-
A. Caroll	2	2	-	2.0	-	-	-	-	-	-	1	-	-
J. Harvey	2	2	-	2.0	-	-	-	-	-	-	-	-	-
A. Robbins	2	1	1	1.5	-	-	-	1	-	-	-	-	-
J. Simmons	2	1	-	1.0	-	-	-	-	-	-	-	-	-
M. Capozzoli	2	-	1	0.5	-	-	-	-	-	-	-	-	-
B. Evans	1	-	1	0.5	-	-	-	-	-	-	-	-	-
SHARKS	2	43	12	49.0	1-1	0-0	2-12	7	-	2-0	2	-	-
OPP	2	55	26	68.0	6-20	5-19	4-36	7	-	3-0	4	2	1



2012 ALL-ARENA FIRST TEAM

Pos.	Plaver	Team
QB	Tommy Grady	Utah
FB	Derrick Ross	Philadelphia
WR	Aaron LeSue	Utah
WR	Jesse Schmidt	Iowa
WR	Maurice Purify	Arizona
С	Kyle Young	Arizona
OL	Michael Huey	Arizona
OL	Rich Ranglin	San Jose
DL	Victor DeGrate	San Antonio
DL	Joe Sykes	San Jose
DL	Mike Lewis	Utah
MLB	Aaron Robbins	Jacksonville
JLB	Alvin Ray Jackson	New Orleans
DB	Terrance Sanders	Spokane
DB	Kent Richardson	Philadelphia
DB	Jason Simpson	Iowa
K	Kenny Spencer	Spokane
KR	P.J. Berry	Pittsburgh

2012 ALL-ARENA SECOND TEAM

Pos.	Player	Team
QB	Nick Davila	Arizona
FB	Odie Armstrong	Arizona
WR	Reggie Gray	Chicago
WR	Tiger Jones	Philadelphia
WR	Dominick Goodman	Cleveland
С	Billy Eisenhardt	Chicago
OL	Emmanuel Akah	San Jose
OL	George Bussey	Tampa Bay
DL	Scooter Berry	Jacksonville
DL	Luis Vasquez	Milwaukee
DL	Bryan Robinson	Philadelphia
MLB	Francis Maka	San Jose
JLB	Marcus Everett	Milwaukee
DB	Tracy Belton	Georgia
DB	Arkeith Brown	Arizona
DB	Jeremy Kellem	New Orleans
K	Nich Pertuit	San Jose
KR	Terrance Sanders	Spokane





2012 GAME CAPSULES



<u>3 PRESEASON MEI</u>



SHARKS - 52 Command - 28

March 16, 2012

Kansas City, MO **Sprint Center** Attendance: 5,131



After the team opened the 2012 season with a bye week, the Jack- Q sonville Sharks' title defense finally got underway in their season- 1 opening contest in Kansas City. Adjusting to life without quarterback Aaron Garcia, the Sharks' offense started slow in the first half. In his AFL debut, Chris Leak found Shamar Graves for an 8-yard, first-guarter touchdown for the Sharks' first score of the season. However, the team trailed 21-14 with time winding down at the end of the first half. 3 Kicker Marco Capozzoli booted a 26-yard field goal as time expired in the second quarter, beginning a run of 38 consecutive points scored 4th by Jacksonville. Included in this stretch were a 30-yard touchdown from Leak to Graves on 4th-and-26, a safety on the ensuing kickoff and a "pick-six" provided by JLB Bill Alford. Jacksonville used this outburst to pull away from the Command, leading 52-21 before a late Kansas City touchdown gave the game its final score.

TEAM COMPARISON

	JAX	КСҮ
FIRST DOWNS	20	10
Rushing	3	1
Passing	12	8
Penalty	5	1
NET YARDS RUSHING	27	6
Rushing Attempts	11	5
Average Per Rush	2.5	1.2
Rushing Touchdowns	1	1
NET YARDS PASSING	175	211
Completions-Attempts-Int	21-31-1	12-21-1
Average Per Attempt	5.6	10.0
Average Per Completion	8.3	17.6
Passing Touchdowns	5	3
TOTAL OFFENSE YARDS	202	217
Total offense plays	45	27
Average Gain Per Play	4.5	8.0
Fumbles: Number-Lost	0-0	3-1
Penalties: Number-Yards	2-8	12-70
KICKOFFS-YARDS	8-450	6-297
Average Yards Per Kickoff	56.2	49.5
Net Yards Per Kickoff	44.1	37.3
Touchbacks	2	2
MFG Returns: Number-Yards-TD	1-18-0	0-0-0
Average Per Return	18.0	0.0
Kickoff returns: Number-Yds-TD	3-73-0	6-97-0
Average Per Return	24.3	16.2
Interceptions: Number-Yds-TD	1-25-1	1-2-0
Fumble Returns: Number-Yds-TD	1-0-0	0-0-0
Miscellaneous Yards	-8	-1
Possession Time	37:27	22:33
1st Quarter	6:37	8:23
2nd Quarter	9:18	5:42
3rd Quarter	15:06	0:-6
4th Quarter	6:26	8:34
Third-Down Conversions	3 of 8	1 of 3
Fourth-Down Conversions	3 of 3	0 of 1
Red-Zone Scores-Chances	4-5	1-1
Sacks By: Number-Yards	1-6	3-21
PAT Kicks	5-7	4-4
2-Point drop-kick PATs	0-0	0-0
Field Goals	1-1	0-1
4-Point drop kick FGs	0-0	0-0
Touchdowns (Rush-Pass-Return)	1-5-1	1-3-0

		5	SCORE	. В	Y QI	UAF	STEF	2S		
				1	2	3	4	ΟΤ	TO	TAL
S	HARK	S	-	7	10	13	22	0		52
Κ	ansas	s City	, ,	14	7	0	7	0		28
			SCOR	IN	G SI	JMI	/IAR	Y		
QTR	TIME	ТМ	PLAY							SCORE
1st	13:40	KCY	Wise 36 y	d pa	ss from	Davis	(Cisme	esia kick)		0 - 7
	09:51	JAX	Graves 8	yd pa	ass fror	n Leak	(Capo	zzoli kick)		7 - 7
	06:26	KCY	Newton 1	9 yd	pass fr	om Da	vis (Cis	smesia kicl	k)	7 - 14
2nd	09:25	JAX	Smith 27	yd p	ass fror	m Leak	(Càpo	zzoli kick)	,	14 - 14
	06:41	KCY	Wise 22 y	d pa	ss from	Davis	(Cisme	esia kick)		14 - 21
	00:00	JAX	Capozzoli	26 y	d field	goal				17 - 21
3rd	04:29	JAX	Smith 1 y	d rur	n (Capo	zzoli k	ick)			24 - 21
	00:42	JAX	Graves 30) yd j	pass fro	om Lea	k (Cap	ozzoli kick	failed)	30 - 21
4th	14:48	JAX	Alford saf	ety					,	32 - 21

JAX	Graves 30 yd pass from Leak (Capozzoli kick failed)	30 - 21
JAX	Alford safety	32 - 21
JAX	Harvey 9 yd pass from Leak (Capozzoli kick)	39 - 21
JAX	Harvey 4 yd pass from Leak (Capozzoli kick failed)	45 - 21
JAX	Alford 25 yd interception return (Capozzoli kick)	52 - 21
KCY	Gachette 1 yd run (Cismesia kick)	52 - 28
	JAX JAX JAX JAX JAX	JAXAlford safetyJAXHarvey 9 yd pass from Leak (Capozzoli kick)JAXHarvey 4 yd pass from Leak (Capozzoli kick failed)JAXAlford 25 yd interception return (Capozzoli kick)

GAME SUPERLATIVES

Passing JAX: Chris Leak KCY: Nate Davis Rushing JAX: **Rendrick Taylor** KCY: Lee Bryant

Receiving JAX:

Jeron Harvey KCY: Bret Smith

Interceptions JAX: Bill Alford KCY: Sergio Gilliam

Cmp/Att-Yds-TD-Int 21/31-196-5-1 11/19-177/3/1

Att-Yds-TD 4-10-0 2-5-0

Rec-Yds-TD

10-78-2 6-69-0

SHARKS LEADERS

No.

1

1

RUSHING Name R. Taylor	No. 4	Yds 10	TD 0	Lg 11	Avg 2.5		
PASSING Name C. Leak	Cmp-/ 21-31	Att-Int -1	Yds 196	TD 5	Long 30)	Sack 3
RECEIVING Name J. Harvey S. Graves T. Smith	No. 10 7 4	Yds 78 55 63	TD 2 2 1	Lg 14 30 27			
DEFENSIVE Name B. Evans L. Jackson	Solo 3 3	Ast. 1 0	Total 3.5 3.0	FR-Yds 1-0 0	5	Brup 0 0	





Force - 69 SHARKS - 41



March 24, 2012 Jacksonville, FL Sea Best Field @ JVMA Attendance: 10,142

The Jacksonville Sharks took the field for their home opener with a record of 1-0. But after the team raised its Conference and ArenaBowl banners to the arena rafters, the rest of the night went Georgia's way. Making his first AFL start, quarterback Omar Jacobs threw four interceptions and turned the ball over five times overall, helping the Force build a 41-17 halftime advantage. Jacksonville turned the ball over a total of six times without recording a takeaway. Georgia quarterback R.J. Archer fired eight touchdown passes, connecting with receiver Larry Shipp on six scores. In the losing effort, Jeron Harvey, Terrance Smith and Bobby Sewall each scored two touchdowns for the Sharks. Sewall (5 receptions, 104 yards) became the first Jacksonville receiver to cross the century mark in a game this season.

TEAM COMPARISON

	GEO	JAX
FIRST DOWNS	19	19
Rushing	3	1
Passing	15	14
Penalty	1	4
NET YARDS RUSHING	41	-6
Rushing Attempts	5	3
Average Per Rush	8.2	-2.0
Rushing Touchdowns	1	1
NET YARDS PASSING	252	258
Completions-Attempts-Int	26-39-0	24-40-4
Average Per Attempt	6.5	6.4
Average Per Completion	9.7	10.8
Passing Touchdowns	8	5
TOTAL OFFENSE YARDS	293	252
Total offense plays	46	43
Average Gain Per Play	6.4	5.9
Fumbles: Number-Lost	0-0	3-2
Penalties: Number-Yards	9-50	10-56
KICKOFFS-YARDS	11-575	6-282
Average Yards Per Kickoff Net Yards Per Kickoff	52.3 38.5	47.0 38.2
Touchbacks	2	2 2
MFG Returns: Number-Yards-TD	∠ 0-0-0	∠ 0-0-0
Average Per Return	0.0	0.0
Kickoff returns: Number-Yds-TD	3-53-0	7-151-0
Average Per Return	17.7	21.6
Interceptions: Number-Yds-TD	4-60-1	0-0-0
Fumble Returns: Number-Yds-TD	1-0-0	0-0-0
Miscellaneous Yards	-4	5
Possession Time	33:57	26:03
1st Quarter	5:24	9:36
2nd Quarter	9:30	5:30
3rd Quarter	8:50	6:10
4th Quarter	10:13	4:47
Third-Down Conversions	6 of 10	2 of 5
Fourth-Down Conversions	1 of 2	0 of 1
Red-Zone Scores-Chances	6-8	3-3
Sacks By: Number-Yards	0-0	2-17
PAT Kicks	9-10	5-5
2-Point drop-kick PATs	0-0	0-0
Field Goals	0-2	0-0
4-Point drop kick FGs	0-0	0-0

	SCORE BY QUARTERS											
_				1	2	3	4	ΟΤ	TOTAL			
G	Georgi	а		13	28	7	21	0	69			
	HARKS 0 14 13 14 0					41						
			SCO	RIN	G SI	JMN	/IAR	Y				
er QTR e ^{1st}	TIME 03:57 01:30	TM GEO GEO		5 yd pas				ez kick) Irtinez kicł	SCC 0 < failed) 0 -			
e _{2nd} e 7 al	13:33 12:53 10:58 05:13 01:26 00:33	JAX GEO JAX GEO GEO GEO	Smith Shipp Sewall Shipp Shipp	11 yd pa 45 yd pa 45 yd p 45 yd pas 9 yd pas	iss from ss from ass from s from s from a	a Jacoba Archei n Jacob Archer Archer	s (Capo r (Martin os (Capo (Martine (Martine	zzoli kick) nez kick) ozzoli kick) ez kick)	7 - 7 -			
- 3rd g	09:14 04:20 00:19	JAX GEO JAX	Smith Shipp Harvey	1 yd run 4 yd pas 7 4 yd pa	(Jacob s from / ss from	s pass i Archer i Jacobs	failed) (Martine s (Capo:	,				
^t , _{4th} d 4	12:13 10:28 09:12	GEO JAX GEO	Sewall McRae	9 yd pa	ass fron ss from	n Jacob Archer	s (Capo (Martir	ozzoli kick) nez kick)	34 -			

05·46 1AX Harvey 1 yd pass from Jacobs (Capozzoli kick) 41 - 62 00:50 GEO McRae 29 yd pass from Archer (Martinez kick) 41 - 69

GAME SUPERLATIVES

Passing JAX: GEO:	Omar Jacobs R.J. Archer
Rushing JAX: GEO:	Terrance Smith R.J. Archer
Receiving JAX: GEO:	Terrance Smith Larry Shipp
Intercept JAX: GEO:	ions None Four players

Cmp/Att-Yds-TD-Int 24/40-258-5-4 26/39-269-8-0

Att-Yds-TD 2-0-1 3-36-1

Rec-Yds-TD 11-81-2 12-144-6

No. N/A Four players 1

SHARKS LEADERS

RUSHING Name T. Smith	No. 2	Yds 0	TD 1	Lg 1	Avg. 0.0		
PASSING Name O. Jacobs	Cmp-/ 24-40	Att-Int -4	Yds 258	TD 5	Long 45	9	Sack 0
RECEIVING Name T. Smith J. Harvey B. Sewall	No. 11 8 5	Yds 81 73 104	TD 1 2 2	Lg 23 20 45			
DEFENSIVE Name L. Jackson D. Walker	Solo 8 6	Ast. 1 1	Total 8.5 6.5	Int-Yd 0 0	S	Brup 2 2	





STORM - 71 Sharks - 69



Tampa, FL Tampa Bay Times Forum Attendance: 8,446

March 30, 2012

The Sharks and Storm entered this Week 4 divisional matchup with matching 1-1 records. The contest began in wild fashion, as the teams combined for four touchdowns on the first five plays of the game. This included a fumble returned by Tampa Bay for a touchdown on the opening kickoff, back-to-back kickoff returns for scores by Terrance Smith and a Storm touchdown pass on the team's first offensive play. The game remained close throughout, as the teams were tied 34-34 at halftime. Trailing by three in the final minute, Shark guarterback Bernard Morris hit Terrance Smith in double coverage for what appeared to be a game-winning, 42-yard touchdown pass with 4.5 seconds left. However, Smith was then flagged for intentional pass interference in the end zone on the Storm's hail mary attempt, giving Tampa Bay one last shot from the one yard line. Stephen Wasil hit Prechae Rodriguez as time expired to for the decisive touchdown, leading the Storm to a two-point victory.

TEAM COMPARISON

	JAX	ТВҮ
FIRST DOWNS	22	23
Rushing	3	1
Passing	14	21
Penalty	5	1
NET YARDS RUSHING	22	11
Rushing Attempts	8	6
Average Per Rush	2.8	1.8
Rushing Touchdowns	3	1
NET YARDS PASSING	232	307
Completions-Attempts-Int	23-33-0	29-38-0
Average Per Attempt	7.0	8.1
Average Per Completion	10.1	10.6
Passing Touchdowns	5	7
TOTAL OFFENSE YARDS	254	318
Total offense plays	42	46
Average Gain Per Play	6.0	6.9
Fumbles: Number-Lost	3-2	2-2
Penalties: Number-Yards	7-86	9-75
KICKOFFS-YARDS	10-550	10-549
Average Yards Per Kickoff	55.0	54.9
Net Yards Per Kickoff	39.3	35.9
Touchbacks	2	2
MFG Returns: Number-Yards-TD	0-0-0	0-0-0
Average Per Return	0.0	0.0
Kickoff returns: Number-Yds-TD	8-190-2	9-157-1
Average Per Return	23.8	17.4
Interceptions: Number-Yds-TD Fumble Returns: Number-Yds-TD	0-0-0	0-0-0
Miscellaneous Yards	0-0-0 4	1-4-1 -5
Possession Time	4 32:07	-5 27:53
1st Quarter	8:12	27:53 6:48
2nd Quarter	8:07	6:53
3rd Quarter	8:21	6:39
4th Quarter	7:27	7:33
Third-Down Conversions	3 of 5	4 of 6
Fourth-Down Conversions	1 of 2	4 01 8 0 of 1
Red-Zone Scores-Chances	5-5	7-7
Sacks By: Number-Yards	2-5	1-6
PAT Kicks	2-3 9-10	8-9
2-Point drop-kick PATs	0-0	0-0
Field Goals	0-0	1-1
4-Point drop kick FGs	0-0	0-0
	5.0	5.0

			SCOF	RE B	YQ	UAI	RTER	S		
				1	2	3	4	ОТ	TO	TAL
S	HARK	(S		20	14	7	28	0		69
				21	13	7	30	0		71
Tampa Bay 21 13 7						30	U		/ 1	
			SCO	RIN	G SI	UMI	MAR	Y		
QTR	TIME	ТМ	PLAY							SCORE
1st	14:47	TBY		n 4 vd	fumble	recove	erv (Bond	arra kick)		0 - 7
	13:50	JAX					Cápozzol			7 - 7
	12:34	TBY	C. Willi	ams 27	yd pass	from	Wasil (B	ongarra ki	ck)	7 - 14
	11:40	JAX	Smith 5	57 yard	kickoff	return	(Capozz	oli kick fai	led)	13 - 14
	07:14	TBY	Rodrigu	iez 3 yd	pass fr	om W	asil (Bon	garra kick)	13 - 21
	00:24	JAX	Sewall	10 yd p	ass fror	n Jaco	bs (Capo	zzoli kick)	1	20 - 21
2nd	14:01	TBY						ngarra kic	k failed)	
	06:55	JAX						zoli kick)		27 - 27
	02:24	JAX						ozzoli kick		34 - 27
	00:09	TBY						garra kick)	34 - 34
3rd	10:54	TBY		yd run						34 - 41
	02:30	JAX	,	L yd run	· ·		,			41 - 41
4th							Vasil (Bo	ngarra kic	k)	
							(6	-1:12-13		
								Oli KICK)		
									、 、	
								garra kick)	
								aarma kiski	`	
)	
									od)	
4th	14:48 11:29 09:26 05:12 01:55 00:40 00:37 00:04 00:00	TBY TBY JAX JAX TBY JAX TBY JAX TBY	C. Willia Bongar Smith 9 Taylor 2 Rodrigu Morris 9 V. Willia Smith 4	ams 8 y ra 18 yc 9 yd pas 2 yd run 1ez 4 yd 5 yd run 11 1 12 yd pa	d pass d field g s from (Capoz pass fr n (Capoz yd kicko ass from	from V oal Morris zzoli ki com W zzoli k off retu n Morr	Vasil (Bo c (Capozz ick) asil (Bon ick) urn (Bon is (Capoz	ngarra kic oli kick) garra kick garra kick zoli kick) il pass fail)	$\begin{array}{c} 41 & - 48 \\ 41 & - 51 \\ 48 & - 51 \\ 55 & - 51 \\ 55 & - 58 \\ 62 & - 58 \\ 62 & - 65 \\ 69 & - 65 \\ 69 & - 71 \end{array}$

GAME SUPERLATIVES

Passing JAX: TBY:	Omar Jacobs Stephen Wasil	Cmp/Att-Yds-TD-Int 14/20-123-3-0 29/38-312-7-0
Rushing JAX: TBY:	Bernard Morris Wondell Rutledge	Att-Yds-TD 5-11-1 2-5-0
_		
Receiving JAX: TBY:	Jeron Harvey Chandler Williams	Rec-Yds-TD 12-129-1 14-169-2

SHARKS LEADERS

RUSHING Name B. Morris	No. 5	Yds 11	TD 1	Lg 5	Avg. 2.2		
PASSING Name O. Jacobs B. Morris	Cmp-A 14-20 9-13-(Yds 123 115	TD 3 2	Long 32 42	9	Sack 0 1
RECEIVING Name J. Harvey B. Sewall T. Smith	No. 12 6 5	Yds 129 40 69	TD 1 1 3	Lg 32 10 42			
DEFENSIVE Name J. Holmes D. Walker	Solo 12 5	Ast. 2 1	Total 13.0 5.5	Int-Yd: 0-0 0-0	S	Brup 2 1	

ACKSONVILLE SH

SHARKS



Blaze - 75 SHARKS - 67 April 13, 2012 Jacksonville, FL

Sea Best Field @ JVMA Attendance: 9,016

The Sharks entered their Week 6 contest against the Blaze C looking to snap a two-game losing streak. Though both teams ¹ entered the game coming off a bye week, neither offense showed any rust, as the Sharks and Blaze combined to score 2 touchdowns on each of the first 11 possessions of the game. The pace continued in the second half, as the teams continued to trade scores into the final minute. The Sharks had the ball in the final seconds, but several shots into the end zone fell incomplete as the Blaze held on for an eight-point win. In the loss, Omar Jacobs tied a Jacksonville franchise record 3 with nine touchdown passes - five of which went to wide receiver Terrance Smith. Smith set a new season high with 309 all-purpose yards, topping his 259-yard performance against Tampa Bay in Week 4. Jeron Harvey chipped in with four touchdown catches of his own.

TEAM COMPARISON

	UTA	JAX
FIRST DOWNS	22	19
Rushing	2	2
Passing	19	14
Penalty	1	3
NET YARDS RUSHING	8	5
Rushing Attempts	7	3
Average Per Rush	1.1	1.7
Rushing Touchdowns	1	1
NET YARDS PASSING	317	277
Completions-Attempts-Int	29-38-0	24-43-0
Average Per Attempt	8.3	6.4
Average Per Completion	10.9	11.5
Passing Touchdowns	10	9
TOTAL OFFENSE YARDS	325	282
Total offense plays	46	48
Average Gain Per Play	7.1	5.9
Fumbles: Number-Lost	1-0	1-1
Penalties: Number-Yards	11-89	3-21
KICKOFFS-YARDS	10-561	8-447
Average Yards Per Kickoff	56.1	55.9
Net Yards Per Kickoff	40.6	36.2
Touchbacks	2	1
MFG Returns: Number-Yards-TD	0-0-0 0.0	0-0-0 0.0
Average Per Return Kickoff returns: Number-Yds-TD	0.0 7-157-0	
Average Per Return	22.4	7-155-0 22.1
Interceptions: Number-Yds-TD	0-0-0	0-0-0
Fumble Returns: Number-Yds-TD	0-0-0	0-0-0
Miscellaneous Yards	0-0-0	1
Possession Time	31:38	28:22
1st Quarter	11:52	3:08
2nd Quarter	7:00	8:00
3rd Quarter	6:00	9:00
4th Quarter	6:46	8:14
Third-Down Conversions	5 of 9	5 of 9
Fourth-Down Conversions	4 of 4	0 of 1
Red-Zone Scores-Chances	8-8	3-3
Sacks By: Number-Yards	2-13	1-8
PAT Kicks	9-11	7-9
2-Point drop-kick PATs	0-0	0-0
Field Goals	0-0	0-0
4-Point drop kick FGs	0-0	0-0

			SCORE	- B	YQ	UAR	(EF	25		
_				1	2	3	4	ΟΤ	ΤΟΤΑ	L
Utah				13	27	14	21	0	7	′5
S	HARK	(S		7	26	14	20	0	6	67
			SCOR	IN	G SI	JMI	/IAR	Y		
QTR	TIME	ТМ	PLAY						SC	ORE
1st	10:45	UTA						otzman kio	,	6 - 0
	07:17	JAX	,				· ·	ozzoli kick	/	6 - 7
	01:30	UTA	Lesue 4 y						_	13 - 7
2nd	14:16	JAX						zzoli kick)		3 - 14
	09:39	UTA	Pierce 10	· ·		,	•) - 14
	07:39	JAX						zzoli kick)) - 21
	05:45	UTA	Grady 1 y					/		5 - 21
	01:47 00:55	JAX UTA	Simmons							5 - 27 3 - 27
	00:33	JAX	Lesue 9 y					ll rush fail		3 - 33
	00:38	UTA	Lesue 2 y	<i>'</i>					,) - 33
3rd	11:12	JAX						zzoli kick)) - 40
Jiu	09:22	UTA	Lesue 8 y	<i>'</i> '			· ·	,		7 - 40
	05:37	JAX						zzoli kick)		7 - 47
	02:44	UTA	Lesue 7 y							1 - 47
4th	13:03	JAX	,					zzoli kick)		1 - 54
	12:02	UTA						otzman kio		l - 54
	07:42	JAX					, ,	ozzoli kick	,	- 61
	02:18	UTA	Lesue 7 y						/	3 - 61
	00:52	JAX						zzoli kick)		3 - 67
	00:33	UTA	Lesue 17							5 - 67
				• •		,		,		

GAME SUPERLATIVES

Passing JAX: UTA:	Omar Jacobs Tommy Grady	Cmp/Att-Yds-TD-Int 24/43-290-9-0 29/38-325-10-0						
Rushing JAX: UTA:	Jamarko Simmons Tommy Grady	Att-Yds-TD 2-3-1 4-6-1						
Receiving JAX: UTA:	g Terrance Smith Aaron Lesue	Rec-Yds-TD 8-154-5 11-95-7						
Intercept JAX: UTA:	t ions None None	No. N/A N/A						
	SHARKS LEADERS							

Contract (1997)						N O	
RUSHING Name J. Simmons	No. 2	Yds 3	TD 1	Lg 2	Avg 1.5		
PASSING Name O. Jacobs	Cmp-/ 24-43	Att-Int -0	Yds 290	TD 9	Lon 38	g	Sack 2
RECEIVING Name J. Harvey T. Smith S. Graves	No. 11 8 3	Yds 83 154 40	TD 4 5 0	Lg 20 38 21			
DEFENSIVE Name B. Evans L. Jackson	Solo 8 6	Ast. 0 1	Total 8.0 6.5	Int-Yd 0 0	ls	Brup 0 4	



05:24 JAX

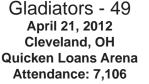
03:09 CLE

00:14 JAX

CLADIATORS



SHARKS - 54



The Sharks headed to Cleveland on April 21 looking to snap a three-game losing streak. After an early turnover and already down 7-0, the Jacksonville defense stepped up to force a turnover on downs and keep the game within a score. The teams at halftime, 28-21. In the third quarter, dynamic returner Terrance Smith ripped off his third kickoff return touchdown of the season. The Shark defense followed with another stand, allowing Jacksonville to get the ball back, score and take their first lead. The Sharks then trailed by one heading into the final minute, when Omar Jacobs hit Bobby Sewall for a 25-yard touchdown 4th with 14 seconds remaining. The Shark defense again held Cleveland in check, as John Dutton's pass sailed incomplete as time expired, giving Jacksonville a 54-49 victory. Jacobs finished 20-of-33 for 300 yards and six touchdowns.

TEAM COMPARISON

		CLE
FIRST DOWNS	JAX 16	24
Rushina	3	24 1
Passing	13	21
Penalty	0	21
NET YARDS RUSHING	20	2 11
Rushing Attempts	6	5
Average Per Rush	3.3	2.2
Rushing Touchdowns	1	1
NET YARDS PASSING	288	335
Completions-Attempts-Int	20-33-0	30-47-0
Average Per Attempt	8.7	7.1
Average Per Completion	14.4	11.2
Passing Touchdowns	6	6
TOTAL OFFENSE YARDS	308	346
Total offense plays	41	53
Average Gain Per Play	7.5	6.5
Fumbles: Number-Lost	1-1	0-0
Penalties: Number-Yards	5-20	10-42
KICKOFFS-YARDS	9-449	8-417
Average Yards Per Kickoff	49.9	52.1
Net Yards Per Kickoff	38.2	41.9
Touchbacks	1	3
MFG Returns: Number-Yards-TD	0-0-0	0-0-0
Average Per Return	0.0	0.0
Kickoff returns: Number-Yds-TD	5-82-1	8-105-0
Average Per Return	16.4	13.1
Interceptions: Number-Yds-TD	0-0-0	0-0-0
Fumble Returns: Number-Yds-TD	0-0-0	0-0-0
Miscellaneous Yards	-12	0
Possession Time	26:06	33:54
1st Quarter	7:53	7:07
2nd Quarter	8:19	6:41
3rd Quarter	5:00	10:00
4th Quarter	4:54	10:06
Third-Down Conversions	2 of 4	5 of 9
Fourth-Down Conversions	1 of 2	1 of 3
Red-Zone Scores-Chances	2-3	3-3
Sacks By: Number-Yards	1-5	2-12
PAT Kicks	6-7	7-7
2-Point drop-kick PATs	0-0	0-0
Field Goals	0-0	0-1
4-Point drop kick FGs	0-0	0-0
Touchdowns (Rush-Pass-Return)	1-6-1	1-6-0

	SCORE BY QUARTERS											
<u> </u>												
SHARKS				7	14	20	13	0		54		
Cleveland				7	21	7	14	0		49		
SCORING SUMMARY												
QTR	TIME	ТМ	PLAY							SCORE		
1st	11:40	CLE	Redd 26	yd pa	ass from	Dutton	(Pettre	y kick)		0 - 7		
	02:02	JAX	Jacobs 1							7 - 7		
2nd	14:54	CLE						ettrey kick		7 - 14		
	12:28	JAX						ozzoli kick)	14 - 14		
	08:11	CLE	Lewis 21	yd p	ass from	Duttor	ו (Pettre	ey kick)		14 - 21		
	02:11	JAX	Harvey 1	8 yd	pass fro	m Jacol	bs (Cap	ozzoli kick)	21 - 21		
	00:11	CLE	Goodmar	ו 2 yo	d pas fro	m Dutt	on (Peti	rey kick)		21 - 28		
3rd	12:10	JAX						zzoli kick)		28 - 28		
	05:49	CLE						ttrey kick)		28 - 35		
	04:55	JAX	Smith 56	yd k	ickoff re	turn (C	apozzol	i kick)		35 - 35		
	00:29	JAX	Harvey 3	0 yd	pass fro	m Jacol	bs (Cap	ozzoli kick	failed)	41 - 35		
4th	08:38	CLE	Richards	on 4	yd run (F	Pettrey	kick)			41 - 42		

Sewall 34 yd pass from Jacobs (Capozzoli kick)

Sewall 25 yd pass from Jacobs (Jacobs pass failed)

Redd 18 yd pass from Dutton (Pettrey kick)

48 - 42

48 - 49

54 - 49

GAME SUPERLATIVES

Passing JAX: CLE:		Omar Jacobs John Dutton			Cmp/Att-Yds-TD-Int 20/33-300-6-0 30/47-340-6-0			
Rushing JAX: CLE:	Jason H Jeramie			Att-Yo 4-18-0 3-7-1				
Receiving JAX: CLE:	Jeron Ha Dominic		lman	7-82-2	-			
Intercepti JAX: CLE:	i ons None None			No. N/A N/A				
		SHAI	RKS	LE/	\DE F	۲S		
RUSHING Name J. Holman	No. 4	Yds 18	TD 0	Lg 7	Avg. 4.5			
PASSING Name O. Jacobs	Cmp-/ 20-33	Att-Int -0	Yds 300	TD 6	Long 43		Sack 2	
RECEIVIN Name J. Harvey T. Smith J. Simmons	No. 7 5	Yds 82 58 54	TD 2 1 0	Lg 30 25 21				
DEFENSIV	/E	A	T -+-	T h V		D		

Name	Solo	Ast.	Total	Int-Yds	Brup
L. Jackson	6	4	18.0	0-0	0
B. Alford	7	0	7.0	0-0	0



Shock - 56 SHARKS - 48 April 28, 2012 Jacksonville, FL



April 28, 2012 Jacksonville, FL Sea Best Field @ JVMA Attendance: 10,470

The Sharks entered their Week 8 matchup with Spokane ^Q looking for a second consecutive win. Late in the first quarter, ^{1s} the Shock used a Freddie Harris pick-six to rattle off three consecutive touchdowns, taking a commanding 28-7 lead. Jacksonville battled back to within 35-28 early in the third, ^{2r} then cut a three-touchdown deficit to within one in the fourth, when Jamarko Simmons hauled in a five-yard touchdown to make the score 49-48. Spokane answered with a score in ^{3r} the final two minutes but left plenty of time on the clock for a potential game-tying drive. But in the final minute, Omar Jacobs' pass deflected off the rail below the rebound net and ^{4t} wound up in the hands of a Spokane defender, sealing the game. Jacobs finished with a season-high total of 371 passing yards but threw four interceptions for the second time this season. The loss dropped Jacksonville to 0-3 at home.

TEAM COMPARISON

	600	
FIRST DOWNS	SPO 16	JAX 26
Rushing	2	20 1
Passing	12	21
Penalty	2	4
NET YARDS RUSHING	2 7	4 6
	3	0 6
Rushing Attempts	3 2.3	1.0
Average Per Rush		
Rushing Touchdowns	1	0
NET YARDS PASSING	215	359
Completions-Attempts-Int	20-26-0	37-52-4
Average Per Attempt	8.3	6.9
Average Per Completion	10.8	9.7
Passing Touchdowns	6	7
TOTAL OFFENSE YARDS	222	365
Total offense plays	31	60
Average Gain Per Play	7.2	6.1
Fumbles: Number-Lost	1-1	0-0
Penalties: Number-Yards	8-59	7-44
KICKOFFS-YARDS	9-513	6-297
Average Yards Per Kickoff	57.0	49.5
Net Yards Per Kickoff	45.2	34.2
Touchbacks	3	1
MFG Returns: Number-Yards-TD	0-0-0	0-0-0
Average Per Return	0.0	0.0
Kickoff returns: Number-Yds-TD	5-92-0	6-106-0
Average Per Return	18.4	17.7
Interceptions: Number-Yds-TD	4-93-1	0-0-0
Fumble Returns: Number-Yds-TD	0-0-0	0-0-0
Miscellaneous Yards	0	0
Possession Time	21:26	38:34
1st Quarter	6:31	8:29
2nd Quarter	4:22	10:38
3rd Quarter	4:29	10:31
4th Quarter	6:04	8:56
Third-Down Conversions	2 of 3	6 of 10
Fourth-Down Conversions	0 of 1	1 of 1
Red-Zone Scores-Chances	6-7	6-8
Sacks By: Number-Yards	2-12	2-3
PAT Kicks	8-8	4-6
2-Point drop-kick PATs	0-0	0-0
Field Goals	0-0	0-0
4-Point drop kick FGs	0-0	0-0
Touchdowns (Rush-Pass-Return)	1-6-1	0-7-0

	SCORE BY QUARTERS									
				1	2	3	4	ОТ	TO	TAL
S	pokai	าย		21	14	14	7	0		56
S	HARK	(S		7	14	13	14	0		48
			SCOR	IN	G SI	JMI	/IAR	Y		
QTR	TIME	ТМ	PLAY							SCORE
1st	12:35	SPO	Nierman	3 yd p	bass fro	m Rowl	ey (Spe	encer kick)		7 - 0
	07:24	JAX	Richard 7	yd pa	ass from	n Jacob	s (Capo	ozzoli kick)		7 - 7
	03:18	SPO	Tennell 1	1 yd p	ass fror	n Rowl	ey (Spe	encer kick)		14 - 7
	01:15	SPO	Harris 11	yd in	tercepti	on retu	rn (Spe	encer kick)		21 - 7
2nd	07:57	SPO	Rowly 1 y	/d run	(Spenc	er kick)			28 - 7
	03:49	JAX						zzoli kick)		28 - 14
	00:47	SPO						encer kick)		35 - 14
	00:02	JAX						zzoli kick)		35 - 21
3rd	14:21	JAX		· ·			· ·	ozzoli kick)		35 - 28
	10:27	SPO					, , ,	encer kick)		42 - 28
	07:56	SPO						(Spencer ki		49 - 28
	02:39	JAX						zzoli kick fa		49 - 34
4th	13:18	JAX						pozzoli kick		49 - 40
	04:53	JAX						pass from Ja		49 - 48
	01:48	SPO	Thompkir	ns 10	yd pass	from F	lowley	(Spencer ki	ck)	56 - 48

Passing JAX: SPO:	Omar Jacobs Kyle Rowley	Cmp/Att-Yds-TD-Int 37/52-371-7-4 20/26-218-6-0
Rushing JAX: SPO:	Jason Holman Kyle Rowley	Att-Yds-TD 2-5-0 2-4-1
Receiving JAX: SPO:) Jamarko Simmons Adron Tennell	Rec-Yds-TD 11-112-2 8-117-2
Intercept JAX: SPO:	t ions None Terrance Sanders	No-Yds N/A 2-77
	SHARKS	S LEADERS
	<u> </u>	

RUSHING Name J. Holman	No. 2	Yds 5	TD 0	Lg 3	Avg 2.5		
PASSING Name O. Jacobs	Cmp-/ 37-52	Att-Int -4	Yds 371	TD 7	Long 37	9	Sack 2
RECEIVING Name J. Simmons B. Sewall T. Smith	No. 11 11 10	Yds 112 107 125	TD 2 1 3	Lg 25 37 31			
DEFENSIVE Name J. Holmes L. Jackson	Solo 4 3	Ast. 1 3	Total 4.5 4.5	Int-Yd 0 0	S	Brup 1 0	

GAME SUPERLATIVES



s j 2 SEASONME

Passing



SHARKS - 41 VooDoo - 37



May 4, 2012 Jacksonville, FL Sea Best Field @ JVMA Attendance: 9,064

The Sharks took the field against the New Orleans VooDoo Q looking to avoid going 0-4 at home for the first time in franchise history. Jacksonville struck first - the first time they had scored first in 2012 - but stalled in the second quarter, falling behind 24-14 at halftime. Bernard Morris replaced an in-² jured Omar Jacobs at quarterback to begin the third quarter 3 and immediately threw a pick-six returned by the VooDoo's Demarcus Robinson. This made the score 37-14 early in the quarter. But after that, the Sharks reeled off 27 unanswered ⁴ points to storm from behind and take a 41-37 lead in the final minutes. At one point, Morris scrambled for 14 yards on 4th-and-10 to keep a drive alive. The Sharks also recovered a fumble for a touchdown and recovered an onside kick. The VooDoo brought the ball into Jacksonville territory in the final minute but the Shark defense held, clinching the dramatic win.

TEAM COMPARISON

	NOV	
	NOV	JAX
FIRST DOWNS	10	17
Rushing	0	4
Passing	9 1	11
Penalty		2
NET YARDS RUSHING	2 7	33
Rushing Attempts		9
Average Per Rush	0.3	3.7
Rushing Touchdowns	0	2
NET YARDS PASSING	170	180
Completions-Attempts-Int	16-26-0	17-37-2
Average Per Attempt	6.5	4.9
Average Per Completion	10.6	10.6
Passing Touchdowns	4	3
TOTAL OFFENSE YARDS	172	213
Total offense plays	36	48
Average Gain Per Play	4.8	4.4
Fumbles: Number-Lost	6-1	0-0
Penalties: Number-Yards	6-33	4-41
KICKOFFS-YARDS	7-341	6-342
Average Yards Per Kickoff	48.7	57.0
Net Yards Per Kickoff	39.3	44.2
Touchbacks	2	2
MFG Returns: Number-Yards-TD	0-0-0	0-0-0
Average Per Return	0.0	0.0
Kickoff returns: Number-Yds-TD	4-77-0	5-66-0
Average Per Return	19.2	13.2
Interceptions: Number-Yds-TD	2-13-1	0-0-0
Fumble Returns: Number-Yds-TD	0-0-0	0-0-1
Miscellaneous Yards	-1	6
Possession Time	24:04	35:56
1st Quarter	7:24	7:36
2nd Quarter	6:38	8:22
3rd Quarter	3:03	11:57
4th Quarter	6:59	8:01
Third-Down Conversions	3 of 8	5 of 9
Fourth-Down Conversions	2 of 4	1 of 2
Red-Zone Scores-Chances	1-1	3-4
Sacks By: Number-Yards	2-15	3-28
PAT Kicks	4-4	5-5
2-Point drop-kick PATs	0-0	0-0
Field Goals	1-1	0-0
4-Point drop kick FGs	0-0	0-0
Touchdowns (Rush-Pass-Return)	1-6-1	0-7-0

	SCORE BY QUARTERS									
				1	2	3	4	ΟΤ	TO	TAL
N	ew O	rlean	IS	14	10	13	0	0		37
SHARKS			14	0	7	20	0		41	
			SCO	RIN	G SI	JMI	/IAR	Y		
QTR 1st	TIME 11:22 06:27 02:56 00:09	TM JAX NOV JAX NOV	Payne 3 Simmo	19 yd pa 11 yd pa ns 2 yd 39 yd pa	iss from run (Ca	n Rocco pozzoli	(Denny kick)	,		SCORE 0 - 7 7 - 7 0 - 14 14 - 14
2nd	05:42 00:23	NOV NOV	,	LO ýd pa 34 yd fie			(Denny	/ kick)		21 - 14 24 - 14
3rd	12:36 11:30 04:29	NOV NOV JAX	Robinso		intercep	otion re	turn (D	y kick) enny kick oli kick)	failed)	31 - 14 37 - 14 37 - 21
4th	14:47 13:41 04:25	JAX JAX JAX	Berry 0	ns 10 ya yd fum ns 1 yd	ble reco	overy (Capozzo	olman rush oli kick)	failed)	37 - 27 37 - 34 37 - 41

CODE DV OUADTEE

JAX: NOV:	Bernard Kurt Ro			8/20-66-2-1 16/26-198-4-0			
Rushing JAX: NOV:	Bernard Quorey			Att-Yds-TD 5-23-0 1-4-0			
Receiving JAX: NOV:	Terrance Quorey		1	Rec-Yds-TD 7-61-2 6-74-3			
InterceptionsNo-YdsJAX:NoneN/ANOV:Jorrick Calvin1-10							
		SHAI	RKS	LEA	DERS		
RUSHING Name B. Morris	No. 5	Yds 23	TD 0	Lg 14	Avg. 4.6		
PASSING Name O. Jacobs B. Morris	Cmp-/ 9-17- 8-20-		Yds 129 66	TD 1 2	Long 37 17	Sack 2	
RECEIVIN Name T. Smith B. Sewall J. Simmon	No. 7 6	Yds 61 92 42	TD 2 0 1	Lg 19 37 15			
DEFENSIN Name L. Jackson	/E Solo 4	Ast. 1	Total 4.5	FF 1	Brup 0		

GAME SUPERLATIVES

Cmp/Att-Yds-TD-Int



Soul - 56 SHARKS - 38 May 12, 2012 Philadelphia, PA Wells Fargo Center Attendance: 8.757



The Sharks took to the road in Week 10 with the goal of slowing Q down the league's highest-powered offense. Philadelphia entered 1 this matchup averaging over 73 points per game, but early on, the Jacksonville defense stepped up. The Sharks intercepted Philadelphia 2nd quarterback Dan Raudabaugh three times in the first half to hold the Soul in check. However, Jacksonville could not turn those turnovers into an advantage on the scoreboard, as the Soul defense picked off 3rd Bernard Morris three times in the first half as well. After a field goal just before halftime, the Sharks received the second-half kickoff with a chance to take the lead, but the Philadelphia defense forced a turn- 4th over on downs - one of several stops by that Soul unit in the second half. On the flip side, Raudabaugh and the Soul offense played mistake-free football in the second half, pulling away with three straight touchdowns in the fourth quarter. Shamar Graves made the game a bit closer with a superhuman effort in the final minute, breaking at least five tackles on the way to the end zone to cap his best individual game of the season.

TEAM COMPARISON

	JAX	PHI
FIRST DOWNS	21	21
Rushing	5	3
Passing	14	16
Penalty	2	2
NET YARDS RUSHING	59	25
Rushing Attempts	13	7
Average Per Rush	4.5	3.6
Rushing Touchdowns	1	1
NET YARDS PASSING	312	302
Completions-Attempts-Int	20-38-4	20-26-3
Average Per Attempt	8.2	11.6
Average Per Completion	15.6	15.1
Passing Touchdowns	4	7
TOTAL OFFENSE YARDS	371	327
Total offense plays	53	34
Average Gain Per Play	7.0	9.6
Fumbles: Number-Lost	0-0	0-0
Penalties: Number-Yards	8-57	4-16
KICKOFFS-YARDS	7-376	9-492
Average Yards Per Kickoff	53.7	54.7
Net Yards Per Kickoff	38.9	44.7
Touchbacks	1	4
MFG Returns: Number-Yards-TD	0-0-0	0-0-0
Average Per Return	0.0	0.0
Kickoff returns: Number-Yds-TD	6-90-0	6-104-0
Average Per Return	15.0	17.3
Interceptions: Number-Yds-TD	3-61-0	4-74-0
Fumble Returns: Number-Yds-TD	0-0-0	0-0-0
Miscellaneous Yards	0	0
Possession Time	37:47	22:13
1st Quarter	9:31	5:29
2nd Quarter	7:32	7:28
3rd Quarter	10:07	4:53
4th Quarter	10:37	4:23
Third-Down Conversions	4 of 8	1 of 2
Fourth-Down Conversions	0 of 3	0 of 0
Red-Zone Scores-Chances	3-8	5-7
Sacks By: Number-Yards	1-6	2-5
PAT Kicks	5-5	8-8
2-Point drop-kick PATs Field Goals	0-0 1-1	0-0 0-0
4-Point drop kick FGs	0-0	0-0
•	0-0 1-4-0	0-0 1-7-0
Touchdowns (Rush-Pass-Return)	1-4-0	1-7-0

	SCORE BY QUARTERS								
<u> </u>									
S	HARKS	5	7	10	7	14	0	38	
P	hiladel	phia	14	7	14	21	0	56	
	SCORING SUMMARY								
QTR .st	TIME T 13:53 P		r hley 36 yd	l pass f	rom Ra	udabau	ugh (Hugh	SCORE es kick) 0 - 7	

	13:53	=	Hughley 36 yd pass from Raudabaugh (Hughes kick)	0 - 7
	07:17	JAX	Simmons 3 yd run (Capozzoli kick)	7 - 7
	05:20	PHI	Duncan 14 yd pass from Raudabaugh (Hughes kick)	7 - 14
ł	09:10	PHI	Hughley 3 yd pass from Raudabaugh (Hughes kick)	14 - 14
	03:57	JAX	Smith 13 yd pass from Morris (Capozzoli kick)	14 - 21
	00:11	JAX	Capozzoli 20 yd field goal	17 - 21
	08:37	PHI	Sammons 12 yd pass from Raudabaugh (Hughes kick)	24 - 21
	03:07	JAX	Graves 45 yd pass from Morris (Capozzoli kick)	30 - 21
	00:07	PHI	Jones 9 yd pass from Raudabaugh (Hughes kick)	32 - 21
	13:53	JAX	Smith 28 yd pass from Morris (Capozzoli kick)	39 - 21
	12:22	PHI	Jones 28 yd pass from Raudabaugh (Hughes kick)	45 - 21
	06:40	PHI	Hughley 36 yd pass from Raudabaugh (Hughes kick)	52 - 21
	02:42	PHI	Ross 3 yd run (Hughes kick)	52 - 28
	00:48	JAX	Graves 31 yd pass from Morris (Capozzoli kick)	38 - 56

GAME SUPERLATIVES

Passing JAX: PHI:	Bernard Morris Dan Raudabaugh	Cmp/Att-Yds-TD-Int 20/38-317-4-4 20/26-308-7-3						
Rushing JAX: PHI:	Bernard Morris Derrick Ross	Att-Yds-TD 5-38-0 6-19-1						
Receiving JAX: PHI:) Shamar Graves Jeff Hughley	Rec-Yds-TD 5-126-2 7-121-3						
Intercept	ions	No.						

InterceptionsNoJAX:B. Alford, C. Hunt, D. Walker1PHI:Kent Richardson2

SHARKS LEADERS

RUSHING Name B. Morris	No. 5	Yds 38	TD 0	Lg 20	Avg 7.6		
PASSING Name B. Morris	Cmp-/ 20-38	Att-Int -4	Yds 317	TD 4	Long 45	9	Sack 2
RECEIVING Name B. Sewall S. Graves T. Smith	No. 8 5 5	Yds 85 126 72	TD 0 2 2	Lg 39 45 28			
DEFENSIVE Name D. Walker L. Jackson	Solo 8 6	Ast. 1 0	Total 8.5 6.0	Int-Yd 1-29 0	S	Brup 0 0	



Passing

SHARKS



SHARKS - 55

Barnstormers - 19 May 19, 2012 Jacksonville, FL Sea Best Field @ JVMA Attendance: 10,642

The Sharks and Barnstormers squared off on Military Appreciation Night for the second time in as many seasons. In this year's meeting, Jacksonville scored on the game's first possession and then forced a turnover on downs and recorded an interception on Iowa's next two drives. Converting both of those stops into touchdowns, Jacksonville continued on to take a 31-0 lead late in the second quarter. Though Iowa scored a touchdown on their final possession of the first half, Jacksonville regained momentum in the third quarter on Jeff 4 Littlejohn's fumble return for a touchdown. In the fourth, Shamar Graves got loose for a 41-yard touchdown, his second 40+ yard score in as many games. Rendrick Taylor set a new franchise mark for rushing yards in a single game (50), while Micheaux Robinson picked up a pair of interceptions and six pass breakups in his return to Jacksonville.

TEAM COMPARISON

	IOW	JAX
FIRST DOWNS	15	13
Rushing	1	4
Passing	12	8
Penalty	2	1
NET YARDS RUSHING	23	59
Rushing Attempts	6	11
Average Per Rush	3.8	5.4
Rushing Touchdowns	0	2
NET YARDS PASSING	212	202
Completions-Attempts-Int	19-41-2	18-24-0
Average Per Attempt	5.2	8.4
Average Per Completion	11.2	11.2
Passing Touchdowns	3	4
TOTAL OFFENSE YARDS	235	261
Total offense plays	50	36
Average Gain Per Play	4.7	7.2
Fumbles: Number-Lost	3-2	2-0
Penalties: Number-Yards	5-30	7-46
KICKOFFS-YARDS	3-169	10-571
Average Yards Per Kickoff	56.3	57.1
Net Yards Per Kickoff	38.3	43.1
Touchbacks	1	4
MFG Returns: Number-Yards-TD	0-0-0	0-0-0
Average Per Return	0.0	0.0
Kickoff returns: Number-Yds-TD	6-140-0	3-54-0
Average Per Return	23.3	18.0
Interceptions: Number-Yds-TD	0-0-0	2-37-0
Fumble Returns: Number-Yds-TD	0-0-0	0-0-1
Miscellaneous Yards	-1	0-0-1
Possession Time	32:53	27:07
1st Quarter	6:37	8:23
2nd Quarter	6:06	8:54
-		
3rd Quarter	9:36	5:24
4th Quarter	10:34	4:26
Third-Down Conversions	3 of 9	5 of 7
Fourth-Down Conversions	0 of 3	0 of 0
Red-Zone Scores-Chances	1-1	4-4
Sacks By: Number-Yards	1-0	3-18
PAT Kicks	1-3	5-6
2-Point drop-kick PATs	0-0	0-0
Field Goals	0-0	2-2
4-Point drop kick FGs	0-0	0-0
Touchdowns (Rush-Pass-Return)	0-3-0	2-4-1

SCORE BY QUARTERS											
	<u> </u>										
lo	wa		(0	7	6	6	0		19	
SHARKS				13	18	14	10	0		55	
			SCOR	IN	G SI	JMN	ЛAR	Y			
QTR	TIME	TM	PLAY							SCORE	
1st	12:35	JAX	Graves 10	yd p	ass fror	n Morr	is (Cap	ozzoli kick)		0 - 7	
	07:05	JAX	Smith 15	ýd pa	iss from	Morris	s (Čapo	zzoli kick fa	ailed)	0 - 13	
2nd	14:53	JAX	Taylor 31	yd ru	n (Capo	ozzoli k	ick)		,	0 - 20	
	08:15	JAX	Capozzoli	, 21 yo	d field q	oal	,			0 - 23	
	00:53	JAX	Smith 5 yo				(Sewall	rush)		0 - 31	
	00:22	IOW	Schmidt 2	0 yd	pass fro	om Diel	ker (Ca	may kick)		7 - 31	
3rd	13:25	JAX	Littlejohn	12 yo	fumble	e returi	n (Capo	zzoli kick)		7 - 38	
	10:49	IOW	Thomas 20	6 yd	pass fro	m Dieł	ker (Ċa	may kick fa	iled)	13 - 38	
	06:20	JAX	Morris 2 y	, d run	(Capoz	zoli kio	ck)		,	13 - 45	
4th	13:41	JAX	Graves 41	yd p	ass fror	n Morri	is (Cap	ozzoli kick)		13 - 52	
	08:23	IOW	Schmidt 1	4 yd	pass fro	om Diel	ker (Ca	may kick b	locked)	19 - 52	
	05:08	JAX	Capozzoli 20 yd field goal 19 - 55								

	Bernard Chris Di		18/24-202-4-0 16/35-202-3-2						
	Rendric Chris Di		r [.]	Att-Yds-TD 7-50-1 4-17-0					
	Terranco Marco T		1	Rec-Yo 7-99-2 11-122		D			
InterceptionsNo-YdsJAX:Micheaux Robinson2-37IOW:noneN/A									
SHARKS LEADERS									
RUSHING Name R. Taylor	No. 7	Yds 50	TD 1	Lg 31	Avg 7.1				
PASSING Name B. Morris	Cmp-/ 18-24	Att-Int 0	Yds 202	TD 4	Lon 41	g	Sack 0		
RECEIVIN Name T. Smith S. Graves J. Simmons	No. 7 5	Yds 99 58 43	TD 2 2 0	Lg 34 41 20					
DEFENSIV Name M. Robinso C. Hunt	Solo	Ast. 1 4	Total 6.5 5.0	Int-Yc 2-37 0	ls	Brup 6 1			

GAME SUPERLATIVES

Cmp/Att-Yds-TD-Int

EKSONVILLE SHARKS



SHARKS - 55 Predators - 37 May 25, 2012 Orlando, FL

Amway Center Attendance: 13,081

The Sharks made the day trip down to Orlando to battle the Predators in Week 12. Jacksonville got the ball first but was held to a field goal, taking a 3-0 lead. Orlando reponded to score three of the next four touchdowns, holding a 14-3 lead



	SCORE BY QUARTERS										
			1	2	3	4	ОТ	TO	TAL		
S	HARK	S	3	30	9	14	0		55		
0	rland	0	14	10	0	14	0		37		
	SCORING SUMMARY										
QTR 1st	TIME 08:00	TM JAX	PLAY Capozzoli 18 y	d field	aoal				SCORE 3 - 0		
150	06:13	ORL	Toliver 10 yd	pass fro	m Lea				3 - 7		
2nd	03:11 14:14 13:02	JAX	Jamison 38 yc Sewall 10 yd j Toliver 39 yd j	pass fro	m Mo	rris (Cap	ozzoli kio	:k)	3 - 14 10 - 14 10 - 21		
	09:47	JAX	Sewall 19 yd j Simmons 9 yd	bass fro	m Mo	rris (Cap	ozzoli kic				
	01:24		Smith 14 yd p			· · ·		,	30 - 21		

30 - 24

33 - 24

39 - 24

42 - 24

49 - 24

49 - 31

55 - 31

55 - 37

at the end of the first and a 21-10 lead early in the second. But from there, the next two guarters belonged to the Sharks. From that point until midway through the fourth, Jacksonville went on a 39-3 run that saw the team's lead climb to 49-24. Orlando scored a pair of late touchdowns but never got closer 3rd than 18 points as Jacksonville cruised to victory. The Shark defense turned in another impressive performance, holding 4th an opponent under 40 points for the third time in four games. Scooter Berry and Aaron Robbins combined for three sacks as the team put constant pressure on Orlando QB Chris Leak. Bernard Morris had his second straight turnover-free contest.

TEAM COMPARISON

	JAX	ORL
FIRST DOWNS	16	13
Rushing	4	1
Passing	10	12
Penalty	2	0
NET YARDS RUSHING	60	1
Rushing Attempts	12	2
Average Per Rush	5.0	0.5
Rushing Touchdowns	1	1
NET YARDS PASSING	166	259
Completions-Attempts-Int	18-34-0	17-32-0
Average Per Attempt	4.9	8.1
Average Per Completion	9.2	15.2
Passing Touchdowns	6	4
TOTAL OFFENSE YARDS	226	260
Total offense plays	48	38
Average Gain Per Play	4.7	6.8
Fumbles: Number-Lost	0-0	3-2
Penalties: Number-Yards	2-5	5-32
KICKOFFS-YARDS	10-515	5-174
Average Yards Per Kickoff	51.5	34.8
Net Yards Per Kickoff	35.5	27.6
Touchbacks	2	0
MFG Returns: Number-Yards-TD	1-34-0	0-0-0
Average Per Return	34.0	0.0
Kickoff returns: Number-Yds-TD	4-36-0	7-160-0
Average Per Return	9.0	22.9
Interceptions: Number-Yds-TD	0-0-0	0-0-0
Fumble Returns: Number-Yds-TD	0-0-0	0-0-0
Miscellaneous Yards	0	-1
Possession Time	35:40	24:20
1st Quarter	12:00	3:00
2nd Quarter	9:50	5:10
3rd Quarter	6:14	8:46
4th Quarter	7:36	7:24
Third-Down Conversions	4 of 10	1 of 6
Fourth-Down Conversions	1 of 2	1 of 3
Red-Zone Scores-Chances	5-6	2-2
Sacks By: Number-Yards	4-16	2-7
PAT Kicks	4-7	4-4
2-Point drop-kick PATs	0-0	0-0
Field Goals	3-3	1-2
4-Point drop kick FGs	0-0	0-0
Touchdowns (Rush-Pass-Return)	1-6-0	1-4-0

GAME SUPERLATIVES

Morris 24 yd run (Capozzoli kick blocked)

Toliver 20 yd pass from Leak (Lewis kick)

Moye-Moore 2 yd run (Leak pass failed)

Smith 10 yd pass from Morris (Capozzoli kick)

Smith 11 yd pass from Morris (Capozzoli kick failed)

Lewis 38 yd field goal

Capozzoli 18 yd field goal

Capozzoli 37 yd field goal

(1)		
Passing JAX: ORL:	Bernard Morris Chris Leak	Cmp/Att-Yds-TD-Int 18/34-173-6-0 17/32-275-4-0
Rushing JAX: ORL:	Bernard Morris Marlon Moye-Moore	Att-Yds-TD 4-44-1 1-2-1
Receiving JAX: ORL:	Terrance Smith Dwayne Eley, Jr.	Rec-Yds-TD 10-64-3 6-114-0
Intercept JAX:	ions none	No-Yds N/A

00:39 ORL

00:03 JAX

10:39 JAX

00:58 JAX

10:12 JAX

06:14 ORL

05:26 JAX

02:14 ORL

ORL:

none

SHARKS LEADERS

N/A

RUSHING Name B. Morris	No. 4	Yds 44	TD 1	Lg 24	Avg. 11.0		
PASSING Name B. Morris	Cmp-/ 18-34	Att-Int -0	Yds 173	TD 6	Long 23	9	Sack 2
RECEIVING Name T. Smith J. Simmons B. Sewall	No. 10	Yds 64 58 51	TD 3 1 2	Lg 12 23 19			
DEFENSIVE Name M. Robinson B. Evans	Solo	Ast. 0 2	Total 5.0 5.0	Int-Yd 0 0	S	Brup 2 1	



04:30 JAX

00:12 JAX

08:39 TBY

07:18 JAX

12:05 TBY

06:35 TBY

00:41 JAX

TBY

TBY

JAX

TBY

1AX

JAX

TBY

03:29

00:57

00:47

11:45

01:30

09:00

02:14



SHARKS - 71



Storm - 61 June 2, 2012 Jacksonville, FL Sea Best Field @ JVMA Attendance: 11,080

For the second straight home game, the Sharks jumped out to a big lead in the first quarter. This time, Jacksonville raced to a 20-0 edge thanks to two consecutive defensive stops to open the game. After those first two drives, the Storm inserted Nick Hill at quarterback in place of Stephen Wasil, and Hill provided an instant spark. Still, the Sharks offense kept up the momentum to build a 47-27 halftime lead. The Storm opened the third quarter with two straight scores, but the Sharks responsed with two touchdowns of their own to extend the lead back to 21. In the fourth, Tampa Bay kicker Juan Bongarra recovered his own onside kick, and after Hill's ensuing touchdown run the Storm cut Jacksonville's lead to 64-61. In the final minute, Shark quarterback Bernard Morris broke through the line for a 13-yard touchdown run that 4th clinched the game for Jacksonville.

TEAM COMPARISON

	TBY	JAX
FIRST DOWNS	23	16
Rushing	4	5
Passing	15	10
Penalty	4	1
NET YARDS RUSHING	20	35
Rushing Attempts	10	15
Average Per Rush	2.0	2.3
Rushing Touchdowns	4	4
NET YARDS PASSING	312	254
Completions-Attempts-Int	25-39-1	17-28-1
Average Per Attempt	8.0	9.1
Average Per Completion	12.5	14.9
Passing Touchdowns	4	6
TOTAL OFFENSE YARDS	332	289
Total offense plays	50	44
Average Gain Per Play	6.6	6.6
Fumbles: Number-Lost	0-0	2-2
Penalties: Number-Yards	7-30	9-60
KICKOFFS-YARDS	5-283	11-635
Average Yards Per Kickoff	56.6	57.7
Net Yards Per Kickoff	50.2	44.9
Touchbacks	2	6
MFG Returns: Number-Yards-TD	0-0-0	0-0-0
Average Per Return	0.0	0.0
Kickoff returns: Number-Yds-TD	5-141-1	4-32-0
Average Per Return	28.2	8.0
Interceptions: Number-Yds-TD	1-25-0	1-21-0
Fumble Returns: Number-Yds-TD	0-0-0	0-0-0
Miscellaneous Yards	0-0-0	3
Possession Time	30:13	29:47
1st Quarter	9:47	5:13
2nd Quarter	3:16	11:44
3rd Quarter	6:48	8:12
4th Quarter	10:22	4:38
Third-Down Conversions	10.22 1 of 7	4 of 9
Fourth-Down Conversions	1 of 2	3 of 3
Red-Zone Scores-Chances	7-9	7-7
Sacks By: Number-Yards	1-5	1-9
PAT Kicks	7-9	8-10
2-Point drop-kick PATs	0-0	0-0
Field Goals	0-0 0-2	0-0 1-1
4-Point drop kick FGs	0-2	0-0
•		0-0 4-6-0
Touchdowns (Rush-Pass-Return)	4-4-1	4-0-0

	SCORE BY QUARTERS											
	<u> </u>											
Та	Tampa Bay 7 20 13 21 0 61											
S	HARK	S		20	27	14	10	0	71			
SCORING SUMMARY												
QTR .st	TIME 13:43 09:19	TM JAX JAX						zzoli kick) zzoli kick)	SCORE 0 - 7 0 - 14			
nd!	04:42 JAX Morris 1 yd run (Capozzoli kick failed) 0 00:13 TBY Crosby 1 yd run (Bongarra kick) 7 nd 08:19 JAX Simmons 2 yd run (Capozzoli kick) 7							0 - 20 7 - 20 7 - 27 14 - 27				

Smith 22 yd pass from Morris (Capozzoli kick)

Williams 10 yd pass from Hill (Bongarra kick)

Sewall 11 yd pass from Morris (Capozzoli kick)

Simmons 18 yd pass from Morris (Capozzoli kick)

Jackson 8 yd pass from Hill (Bongarra kick failed)

Sewall 43 yd pass from Morris (Capozzoli kick)

Williams 14 yd pass from Hill (Bongarra kick)

Williams 58 yd kickoff return (Bongarra kick failed)

14 - 34

20 - 34

27 - 34

27 - 41

27 - 47

34 - 47

40 - 47

40 - 54

40 - 61

47 - 61

47 - 64

54 - 64

61 - 64 61 - 71

GAME SUPERLATIVES

Crosby 1 yd run (Bongarra kick)

Taylor 3 yd run (Capozzoli kick)

Capozzoli 30 yd field goal

Hill 2 yd run (Bongarra kick)

Hill 1 yd run (Bongarra kick)

Morris 13 yd run (Capozzoli kick)

Passing JAX: TBY:	Bernard Morris Nick Hill	Cmp/Att-Yds-TD-Int 17/28-259-6-1 25/32-321-4-1
Rushing JAX: TBY:	Bernard Morris Nick Hill	Att-Yds-TD 6-23-2 7-17-2
Receiving	g	Rec-Yds-TD
JAX:	Bobby Sewall	7-130-3
TBY:	Chandler Williams	11-161-3
Intercep	tions	No-Yds
JAX:	LaRoche Jackson	1-21
TBY:	Erick McIntosh	1-25

SHARKS LEADERS

RUSHING Name B. Morris	No. 6	Yds 23	TD 2	Lg 13	Avg 3.8		
PASSING Name B. Morris	Cmp-/ 17-28	Att-Int -1	Yds 259	TD 6	Long 43	9	Sack 1
RECEIVING Name B. Sewall J. Simmons T. Smith	No. 7	Yds 130 55 66	TD 3 1 2	Lg 43 18 27			
DEFENSIVE Name D. Walker C. Hunt	Solo 9 6	Ast. 1 2	Total 9.5 7.0	Int-Yd 0 0	S	Brup 3 1	





Force - 56 SHARKS - 39 June 9, 2012



Duluth, GA The Arena at Gwinnett Center Attendance: 3,826

In Week 14, the Sharks started fast in their rematch against the o Georgia Force, as Terrance Smith returned the opening kickoff into the red zone and Bernard Morris connected with Jamarko Simmons for a 13-yard touchdown pass on the first play from scrimmage. In the middle of the second guarter, LaRoche Jackson picked off Georgia's R.J. Archer in the end zone and brought it back for a highlightreel return touchdown that made the score 27-9, Sharks. But from that point on, the game turned. Georgia scored the final 10 points of the first half then found the end zone on the opening possession of the third guarter to make it a one-point game. On the final play of the third, Force NG Kris Cooke sacked Morris in the end zone for a safety that gave Georgia its first lead. Jacksonville trailed by three points at 4th the one-minute warning, but was backed up deep in its own territory when Morris threw a pick-six that put the game out of reach. The Force added a touchdown on a reverse pass in the final seconds to give the game its final margin. The loss dropped Jacksonville a halfgame behind Georgia at the top of the South Division.

TEAM COMPARISON

	JAX	GEO
FIRST DOWNS	15	22
Rushing	3	3
Passing	10	16
Penalty	2	3
NET YARDS RUSHING	83	12
Rushing Attempts	11	6
Average Per Rush	7.5	2.0
Rushing Touchdowns	0	2
NET YARDS PASSING	102	316
Completions-Attempts-Int	12-26-2	29-46-1
Average Per Attempt	3.9	6.9
Average Per Completion	8.5	10.9
Passing Touchdowns	5	4
TOTAL OFFENSE YARDS	185	328
Total offense plays	38	53
Average Gain Per Play	4.9	6.2
Fumbles: Number-Lost	0-0	1-1
Penalties: Number-Yards	6-40	3-12
KICKOFFS-YARDS	8-440	9-486
Average Yards Per Kickoff	55.0	54.0
Net Yards Per Kickoff	43.5	40.2
Touchbacks	3	0
MFG Returns: Number-Yards-TD	0-0-0	0-0-0
Average Per Return	0.0	0.0
Kickoff returns: Number-Yds-TD	8-124-0	6-92-0
Average Per Return	15.5	15.3
Interceptions: Number-Yds-TD	1-52-1	2-4-1
Fumble Returns: Number-Yds-TD	0-0-0	0-0-0
Miscellaneous Yards	0	0
Possession Time	25:45	34:04
1st Quarter	8:21	6:39
2nd Quarter	5:22	9:38
3rd Quarter	6:27	8:33
4th Quarter	5:35	9:14
Third-Down Conversions	2 of 5	4 of 8
Fourth-Down Conversions	2 of 3	2 of 2
Red-Zone Scores-Chances	3-4	5-6
Sacks By: Number-Yards	1-12	1-9
PAT Kicks	3-4	4-6
2-Point drop-kick PATs	0-0	0-0
Field Goals	0-0	2-2
4-Point drop kick FGs	0-0	0-0
Touchdowns (Rush-Pass-Return)	0-5-1	2-4-1

			SCOR	EΒ	YQ	UAF	RTER	2S		
				1	2	3	4	ΟΤ	TO	TAL
SHARKS				20	7	6	6	0		39
Georgia				9	10	15	22	0		56
			SCOR	N I S	G SI	JMN	ЛAR	Y		
QTR 1st	TIME 13:49 11:07 07:38 03:23 00:05	TM JAX GEO JAX GEO JAX	Shipp 1 Sewall 1 Martine:	2 yd pa 17 yd p z 26 yd	ass from bass fro d field <u>c</u>	m Arch m Mor Joal	er (Mar ris (Car	Capozzoli tinez kick pozzoli kic apozzoli k	failed) k failed)	SCORE 7 - 0 7 - 6 13 - 6 13 - 9 20 - 9
2nd	09:31 05:30 00:00	JAX GEO GEO	Jackson	52 ýd 2 yd pa	interce ss from	eption i Arche	return (Capozzoli nez kick)		27 - 9 27 - 16 27 - 19
3rd	11:47 06:34 01:51 00:05	GEO JAX GEO GEO	Shipp 5	yd pas 5 yd p 7 yd ri	ss from ass froi	Arche m Morr	is (Sew	nez kick) vall rush fa ed)	ailed)	27 - 26 33 - 26 33 - 32 33 - 34

01.01 01	Demoorn	y ya ran (riarancez kiek ranca)	
00:05 GE	EO Cooke s	afety	
08:00 JA	X Simmor	ns 1 yd pass from Morris (Morris pass failed)	
02:37 GE	EO Shipp 1	yd run (Shipp pass from Archer)	
01:10 GE	EO Grier 4	yd interception return (Martinez kick)	
00:11 GE	EO Hodge 2	2 yd pass from Shipp (Martinez kick)	

39 - 34

39 - 42

39 - 49

39 - 56

GAME SUPERLATIVES

Passing JAX: GEO:	Bernard Morris R.J. Archer	Cmp/Att-Yds-TD-Int 12/26-111-5-2 28/45-326-3-1
Rushing JAX: GEO:	Bernard Morris Mykell Benson	Att-Yds-TD 6-68-0 5-11-1
Receiving JAX: GEO:) Jeron Harvey Larry Shipp	Rec-Yds-TD 4-35-1 13-167-3

Interceptions JAX: LaRoche Jackson GEO: Jeremy Grier

No-Yds 1-52 1-4

SHARKS LEADERS

RUSHING Name B. Morris	No. 6	Yds 68	TD 0	Lg 39	Avg. 11.3		
PASSING Name B. Morris	Cmp-A 12-26	Att-Int -2	Yds 111	TD 5	Long 18	9	Sack 1
RECEIVING Name J. Harvey J. Simmons T. Smith	No. 4	Yds 35 31 23	TD 1 3 0	Lg 18 13 17			
DEFENSIVE Name L. Jackson B. Alford	Solo 7 5	Ast. 2 0	Total 8.0 5.0	Int-Yd 1-52 0	S	Brup 0 0	





Soul - 62 SHARKS - 27 June 16, 2012 Jacksonville, FL Sea Best Field @ JVMA

Attendance: 10,206



SHAAKS P S

The Sharks' Week 15 matchup against the Philadelphia Soul began with an ominous start, as quarterback Bernard Morris was intercepted on just the second play from scrimmage. Though the Sharks kept the game close late into the first quarter - trailing 14-13 at one point - the mistakes piled up from there. At the end of the first quarter, Jeff Hughley ran a kickoff back 58 yards for a touchdown, the first of a string of five consecutive Soul scores that eventually gave Philadelphia a 48-13 lead. Overall, Jacksonville turned the ball over seven times - three fumbles and four interceptions - while the Soul made just one mistake, a 47-yard interception return ^{4th} for a touchdown by Bill Alford with the Sharks well behind late in the fourth quarter. Philadelphia's Donovan Morgan led all players with eight catches for 114 yards and three touchdowns.

TEAM COMPARISON

	PHI	JAX
FIRST DOWNS	16	13
Rushing	5	3
Passing	10	7
Penalty	1	3
NET YARDS RUSHING	39	46
Rushing Attempts	12	10
Average Per Rush	3.2	4.6
Rushing Touchdowns	3	1
NET YARDS PASSING	186	114
Completions-Attempts-Int	17-32-1	12-27-4
Average Per Attempt	5.8	4.2
Average Per Completion	10.9	9.5
Passing Touchdowns	3	2
TOTAL OFFENSE YARDS	225	160
Total offense plays	45	40
Average Gain Per Play	5.0	4.0
Fumbles: Number-Lost	0-0	4-3
Penalties: Number-Yards	9-62	2-7
KICKOFFS-YARDS	10-539	4-230
Average Yards Per Kickoff	53.9	57.5
Net Yards Per Kickoff	34.3	33.5
Touchbacks	0	1
MFG Returns: Number-Yards-TD	0-0-0	0-0-0
Average Per Return	0.0	0.0
Kickoff returns: Number-Yds-TD	3-96-1	9-196-0
Average Per Return	32.0	21.8
Interceptions: Number-Yds-TD	4-105-1	1-47-1
Fumble Returns: Number-Yds-TD	2-6-1	0-0-0
Miscellaneous Yards	-12	-1
Possession Time	30:46	29:14
1st Quarter	4:47	10:13
2nd Quarter	7:52	7:08
3rd Quarter	7:32	7:21
		4:32
4th Quarter	10:28	
Third-Down Conversions Fourth-Down Conversions	4 of 8	1 of 6
	1 of 4	1 of 3
Red-Zone Scores-Chances	5-7	3-7
Sacks By: Number-Yards	3-14	1-12
PAT Kicks	8-9	3-4
2-Point drop-kick PATs	0-0	0-0
Field Goals	0-0	0-0
4-Point drop kick FGs	0-0	0-0
Touchdowns (Rush-Pass-Return)	3-3-3	1-2-1

			300	SOOKE BI GOAKTERS								
_				1	2	3	4	ОТ	TO	TAL		
Pl	hilade	elphi	ia	20	14	21	7	0		62		
S	HAR	(S		13	0	7	7	0		27		
			SCO	RIN	G SI	UMN	ЛАБ	RA				
QTR Lst	TIME 12:03 08:56 06:16 04:02 03:07	TM PHI JAX PHI JAX PHI	Morris Morga Simmo	ons 10 yé	n (Strief pass fro d pass f	sky kic m Rau rom Mo	k) dabaug prris (S	gh (Hughes Striefsky kic es kick faile	k failed)	SCORE 7 - 0 7 - 7 14 - 7 14 - 13 20 - 13		
2nd	02:32 00:38	PHI PHI		n 3 yd pa yd run (abaugl	n (Hughes k	ick)	27 - 13 34 - 13		
3rd 1th	11:45 08:24 05:44 01:06 05:17 00:56	PHI PHI JAX PHI JAX PHI	Robins Simmo Richar Alford	on 1 yd ons 16 yd dson 36	fumble d pass f yd intei tercepti	recove rom Mo rception on retu	ry (Hu orris (S n retur ırn (St	gh (Hughes ghes kick) Striefsky kic n (Hughes k riefsky kick)	k) kick)	41 - 13 48 - 13 48 - 20 55 - 20 55 - 27 62 - 27		

SCORF BY OUARTERS

	i g Bernard Morris Dan Raudabaugh				Cmp/Att-Yds-TD-Int 11/23-125-2-3 14/24-164-3-0				
	Rendrick Taylor Melik Brown			Att-Yds-TD 3-31-0 3-28-2					
Receiving JAX: J PHI: [Rec-Yo 5-52-0 8-114-		D					
Interceptic JAX: E PHI: K	n	No-Yds-TD 1-47-1 3-64-1							
	ļ	SHAI	RKS	LEA	DE	RS			
RUSHING Name R. Taylor	No. 3	Yds 31	TD 0	Lg 21	Avg 10.3				
PASSING Name B. Morris	Cmp-/ 11-23	Att-Int -3	Yds 125	TD 2	Lon 20	g	Sack 2		
RECEIVINC Name J. Harvey J. Simmons T. Smith	No. 5 4 3	Yds 52 52 24	TD 0 2 0	Lg 20 20 15					
DEFENSIVE Name L. Jackson B. Alford	E Solo 5 4	Ast. 3 0	Total 6.5 4.0	TFL-Y0 0.5-6 0		Int-Yds 0 1-47	Brup 0 1		

GAME SUPERLATIVES



SHARKS - 56 Gladiators - 42

June 23, 2012

Jacksonville, FL Sea Best Field @ JVMA Attendance: 9,662





The Sharks hosted the Cleveland Gladiators in Week 16 for a rematch of the teams' contest in Week 7. The game started in typical fashion with a series of touchdowns both ways, highlighted by Maurice Williams' kickoff return for a touchdown for the Gladiators. The teams entered the locker room at halftime tied at 28. At that point, the Sharks scored on the opening drive of the third guarter and never trailed again. In the fourth, the Shark defense turned it up a notch, as the team grabbed three of its season-high four interceptions in that final frame. Micheaux Robinson and LaRoche Jackson each grabbed a couple of picks. Robinson's second interception came in the final minute, when Cleveland had the football in the red zone with a chance to tie the game. After the turnover, Bernard Morris sealed the victory with a 35-yard touchdown pass to Terrance Smith. The throw was Morris' seventh and final TD toss of the game.

TEAM COMPARISON

	CLE	JAX
FIRST DOWNS	18	21
Rushing	2	2
Passing	14	15
Penalty	2	4
NET YARDS RUSHING	32	1 7
Rushing Attempts	3	-
Average Per Rush	10.7	0.1
Rushing Touchdowns	1	1
NET YARDS PASSING	259	256
Completions-Attempts-Int	21-44-4	27-35-0
Average Per Attempt	5.9	7.3
Average Per Completion	12.3	9.5
Passing Touchdowns	4	7
TOTAL OFFENSE YARDS	291	257
Total offense plays	47	44
Average Gain Per Play	6.2	5.8
Fumbles: Number-Lost	2-1	1-1
Penalties: Number-Yards	5-39	4-26
KICKOFFS-YARDS	7-367	9-499
Average Yards Per Kickoff	52.4	55.4
Net Yards Per Kickoff	40.3	42.0
Touchbacks	0	3
MFG Returns: Number-Yards-TD	0-0-0	0-0-0
Average Per Return	0.0	0.0
Kickoff returns: Number-Yds-TD	7-121-1	4-85-0
Average Per Return	17.3	21.2
Interceptions: Number-Yds-TD	0-0-0	4-31-0
Fumble Returns: Number-Yds-TD	17-0	0-0-0
Miscellaneous Yards	2	-8
Possession Time	27:44	32:16
1st Quarter	8:30	6:30
2nd Quarter	4:29	10:31
3rd Quarter	5:44	9:16
4th Quarter	9:01	5:59
Third-Down Conversions	3 of 8	6 of 8
Fourth-Down Conversions	2 of 4	0 of 1
Red-Zone Scores-Chances	3-5	5-5
Sacks By: Number-Yards	2-11	0-0
PAT Kicks	6-6	8-8
2-Point drop-kick PATs	0-0	0-0
Field Goals	0-0	0-0
4-Point drop kick FGs	0-0	0-0
Touchdowns (Rush-Pass-Return)	1-4-1	1-7-0
······································		

	SOOKE BI QUARTERS							
			1	2	3	4	ОТ	TOTAL
C	Cleveland			7	7	7	0	42
SHARKS			14	14	14	14	0	56
			SCORIN	G SI	JMN	ЛAR	Y	
QTR	TIME	ТМ	PLAY					SCORE
1st	11:29	CLE	Redd 30 yd pa	ss from	Dutton	(Walla	ce kick)	7 - 0
	09:26	JAX	Simmons 4 yd	pass fro	om Mor	ris (Cap	ozzoli kick)	7 - 7
	06:46	CLE	Redd 8 yd pas	s from D	Outton	(Wallace	e kick)	14 - 7
	02:58	JAX	Simmons 1 yd					14 - 14
	01:57	CLE	Williams 53 yd			•	,	21 - 14
2nd	07:30	JAX	Smith 14 yd p					21 - 21
	02:41	JAX	Harvey 3 yd pa			· ·	,	21 - 28
	00:11	CLE	Goodman 5 yd					28 - 28
3rd	09:22	JAX	Harvey 3 yd p			· ·	zzoli kick)	28 - 35
	03:14	CLE	Steiner 6 yd ru			,		35 - 35
	00:29	JAX	Smith 9 yd pa					35 - 42
4th	07:38	CLE	Goodman 13 y					
	04:20	JAX	Harvey 8 yd p					42 - 49
	00:30	JAX	Smith 35 yd p	ass from	n Morris	s (Capoz	zzoli kick)	42 - 56

SCORF BY OUARTERS

PassingJAX:Bernard MorrisCLE:John Dutton				Cmp/Att-Yds-TD-Int 27/35-249-7-0 21/44-259-4-4				
Rushing JAX: CLE:	Bernard Dominic			Att-Yds-TD 3-8-0 1-27-0				
Receiving JAX: Terrance Smith CLE: Dominick Goodman				Rec-Yds-TD 11-122-2 11-108-2				
Interceptions JAX: LaRoche Jackson CLE: None			on	No-Yds 2-31 N/A				
		SHAI	RKS	5 LEA	DERS			
RUSHING Name B. Morris	No. 3	Yds 8	TD 0	Lg 7	Avg. 2.7			
PASSING Name B. Morris	Cmp-/ 27-35	Att-Int -0	Yds 249	TD 7	Long 35	Sack 2		
RECEIVIN Name T. Smith J. Harvey S. Graves J. Simmons	No. 11 10 4	Yds 52 52 19 36	TD 0 2 0 1	Lg 35 16 6 33				
DEFENSIV	F							

DEFENSIVE										
Name	Solo	Ast.	Total	TFL-Yds	Int-Yds	Brup				
L. Jackson	9	3	10.5	0-0	2-31	3				
M. Robinson	4	1	4.5	0-0	2-0	3				

GAME SUPERLATIVES



TIME TM PLAY



VooDoo - 65 SHARKS - 55 June 30, 2012 New Orleans, LA **New Orleans Arena** Attendance: 6,029



SCORE BY QUARTERS									
	1	2	3	4	ОТ	TOTAL			
SHARKS	12	21	7	15	0	55			
New Orleans	14	20	14	17	0	65			
SCORING SUMMARY									

The Jacksonville Sharks headed to New Orleans in Week 17 with a chance to strengthen their hold on first place in the South Division. OTR Entering the game with a share of first, a win would have given the 1st Sharks a full game lead over New Orleans and clinched the head-tohead tiebreaker. In the first quarter, Jacksonville got an early break, recovering a fumble inside the VooDoo 15 yard line. The ensuing 2nd touchdown gave the Sharks their first lead. Early in the second, Micheaux Robinson intercepted Kurt Rocco and returned it 15 yards four a touchdown. In the final minutes of the half, the teams traded several touchdowns as New Orleans took a 34-33 lead into the break. Jacksonville received the ball to open the third quarter but went four-and-out, 3rd giving New Orleans a short field which the VooDoo converted into a quick touchdown. In the fourth quarter, Jacksonville never had the ball with a chance to take the lead as New Orleans held on to the victory. 4th In addition, an offensive pass interference penalty negated a Terrance Smith touchdown that could have reduced the margin of defeat to three. A three-point loss would have kept the head-to-head tiebreaker in the Sharks' favor, but instead the VooDoo clinched that as well.

TEAM COMPARISON

	JAX	NOV
FIRST DOWNS	22	19
Rushing	4	1
Passing	15	15
Penalty	3	3
NET YARDS RUSHING	29	9
Rushing Attempts	12	5
Average Per Rush	2.4	1.8
Rushing Touchdowns	3	1
NET YARDS PASSING	246	258
Completions-Attempts-Int	24-38-2	18-33-1
Average Per Attempt	6.5	7.8
Average Per Completion	10.2	14.3
Passing Touchdowns	4	7
TOTAL OFFENSE YARDS	275	267
Total offense plays	51	39
Average Gain Per Play	5.4	6.8
Fumbles: Number-Lost	0-0	2-1
Penalties: Number-Yards	8-52	6-28
KICKOFFS-YARDS	8-404	11-566
Average Yards Per Kickoff	50.5	51.5
Net Yards Per Kickoff	38.8	39.2
Touchbacks	3	4
MFG Returns: Number-Yards-TD	0-0-0	0-0-0
Average Per Return	0.0	0.0
Kickoff returns: Number-Yds-TD	5-135-0	6-94-1
Average Per Return	27.0	15.7
Interceptions: Number-Yds-TD	1-15-1	2-14-0
Fumble Returns: Number-Yds-TD	0-0-0	0-0-0
Miscellaneous Yards	0	5
Possession Time	30:23	29:37
1st Quarter	8:21	6:39
2nd Quarter	7:09	7:51
3rd Quarter	9:13	5:47
4th Quarter	5:40	9:20
Third-Down Conversions	4 of 8	2 of 6
Fourth-Down Conversions	0 of 3	2 of 2
Red-Zone Scores-Chances	6-9	6-6
Sacks By: Number-Yards	1-4	1-4
PAT Kicks	5-7	8-9
2-Point drop-kick PATs	0-0	0-0
Field Goals	0-1	1-1
4-Point drop kick FGs	0-0	0-0
Touchdowns (Rush-Pass-Return)	3-4-1	1-7-1

12:46 NOV Payne 45 yd pass from Rocco (Cismesia kick) 0 - 7 09:28 JAX Taylor 1 yd run (Capozzoli kick failed) 6 - 7 12 - 7 Morris 2 yd run (Capozzoli kick failed) 06:59 JAX 04:06 NOV Bush 29 yd pass from Rocco (Cismesia kick) 12 - 1413:18 JAX Robinson 15 yd interception return (Capozzoli kick) 19 - 14 08:19 NOV Smith 9 yd pass from Rocco (Cismesia kick failed) 19 - 20 01:15 NOV Bush 34 yd pass from Rocco (Cismesia kick) 19 - 27 00:53 JAX Harvey 17 yd pass from Morris (Capozzoli kick) 26 - 27 00:51 NOV Fudge 7 yd kickoff return (Cismesia kick) 26 - 34 00:06 JAX Smith 11 yd pass from Morris (Capozzoli kick) 33 - 34 10:03 NOV Castile 5 yd pass from Rocco (Cismesia kick) 33 - 41 05:55 JAX Simmons 11 yd pass from Morris (Capozzoli kick) 40 - 41 03:37 NOV Payne 19 yd pass from Rocco (Cismesia kick) 40 - 48 10:00 NOV Cismesia 30 yd field goal 40 - 51 47 - 51 Morris 3 yd run (Capozzoli kick) 08:44 1AX 04:08 NOV Payne 5 yd pass from Rocco (Cismesia kick) 47 - 58 02:31 JAX Harvey 35 yd pass from Morris (Morris rush) 55 - 58 00:55 NOV Rocco 1 yd run (Cismesia kick) 55 - 65

GAME SUPERLATIVES

Cmp/Att-Yds-TD-Int Passing Bernard Morris 24/38-250-4-2 JAX: NOV: Kurt Rocco 18/33-263-7-1 Att-Yds-TD Rushing Bernard Morris 1AX: 8-23-2 NOV: Joe Alajajian 3-8-0 Receiving Rec-Yds-TD JAX: Jeron Harvey 9-120-2 NOV: Quorey Payne 6-99-3 Interceptions Micheaux Robinson JAX: NOV: Jeremy Kellem

SCORE

No-Yds-TD 1 - 15 - 12-14-0

SHARKS LEADERS

RUSHING Name B. Morris	No. 8	Yds 23	TD 2	Lg 5	Avg. 2.9	
PASSING Name B. Morris	Cmp-A 24-38-	Att-Int -2	Yds 250	TD 4	Long 35	Sack 1
RECEIVING Name J. Harvey J. Simmons T. Smith	No. 9	Yds 120 77 53	TD 2 1 1	Lg 35 17 11		
DEFENSIVE Name M. Robinson C. Hunt	Solo	Ast. 0 0	Total 5.0 4.0	Int-Yd: 1-15 0	s-TD	Brup 1 1



SHARKS - 50 Mustangs - 32

SHAAKS

July 6, 2012 Jacksonville, FL Sea Best Field @ JVMA Attendance: 9,811

Entering Week 18 as the No. 4 seed in the American Conference, the Sharks made a statement with an emphatic defensive performance against the Milwaukee Mustangs. Jacksonville did not allow the Mustangs to score a single touchdown in the first half, instead holding Milwaukee to four field goal attempts in the first two quarters. The last of those four attempts was blocked by defensive lineman Jason Holman, 3 sending the Sharks into the break with a 20-9 lead. Though the Mustangs scored on the first possession of the second half to cut their deficit to four, the Sharks then rattled off three straight touchdowns to sieze control of the contest. Rookie receiver Josh Philpart broke out in that second half, scoring a touchdown on each of his first three AFL catches. Jeron Harvey matched Philpart with three receiving touchdowns of his own in the Sharks' 50-32 victory.

TEAM COMPARISON

	MKE	JAX
FIRST DOWNS	13	16
Rushing	1	2
Passing	11	10
Penalty	1	4
NET YARDS RUSHING	23	28
Rushing Attempts	7	11
Average Per Rush	3.3	2.5
Rushing Touchdowns	0	1
NET YARDS PASSING	245	189
Completions-Attempts-Int	25-42-1	15-19-0
Average Per Attempt	5.8	9.9
Average Per Completion	9.8	12.6
Passing Touchdowns	3	6
TOTAL OFFENSE YARDS	268	217
Total offense plays	50	31
Average Gain Per Play	5.4	7.0
Fumbles: Number-Lost	1-0	2-1
Penalties: Number-Yards	5-29	4-25
KICKOFFS-YARDS	5-274	9-492
Average Yards Per Kickoff	54.8	54.7
Net Yards Per Kickoff	35.6	40.8
Touchbacks	1	0
MFG Returns: Number-Yards-TD	0-0-0	0-0-0
Average Per Return	0.0	0.0
Kickoff returns: Number-Yds-TD	7-125-0	4-96-0
Average Per Return	17.9	24.0
Interceptions: Number-Yds-TD	0-0-0	1-12-0
Fumble Returns: Number-Yds-TD	0-0-0	0-0-0
Miscellaneous Yards	1	15
Possession Time	37:14	22:46
1st Quarter	9:28	5:32
2nd Quarter	8:00	7:00
3rd Quarter	12:26	2:34
4th Quarter	7:20	7:40
Third-Down Conversions	4 of 10	1 of 3
Fourth-Down Conversions	0 of 3	0 of 1
Red-Zone Scores-Chances	5-8	6-7
Sacks By: Number-Yards	1-3	1-8
PAT Kicks	1-5	5-6
2-Point drop-kick PATs	0-0	0-0
Field Goals	3-4	1-1
4-Point drop kick FGs	0-0	0-0
Touchdowns (Rush-Pass-Return)	0-3-0	1-6-0
TOUCHUOWIIS (RUSH-Fass-Reluin)	0-3-0	1-0-0

SCORE BY QUARTERS									
_			1	2	3	4	ΟΤ	TOTAL	
Μ	lilwau	kee	3	6	7	16	0	32	
S	HARK	(S	14	6	13	17	0	50	
			SCORIN	G S	UMN	/IAR	Y		
QTR	TIME	ТМ	PLAY					SCO	RE
1st	10:29	JAX	Harvey 5 yd pa						- 7
	05:41	JAX	Harvey 21 yd p			is (Capo	zzoli kick)		
2nd	00:55 08:26	MKE MKE	Martinez 27 yd Martinez 30 yd					3 - 6 -	
ZHU	08.20	JAX	Morris 11 yd ru			ick bloc	ked)	0 - 6 -	
	00:21	MKE	Martinez 30 yd	· · ·		ICK DIOC	Keu)	9 -	
3rd	12:51	MKE	Washington 34			Guidual	i (Martinez	-	
	11:28	JAX	Philpart 13 yd	pass fr	om Morr	ris (Jack	son rush f	failed) 16 -	26
	04:34	JAX	Philpart 36 yd	pass fr	om Morr	is (Cap	ozzoli kick	.) 16 -	33
4th	13:40	JAX	Harvey 17 yd p						40
	10:17	MKE	Parker 13 yd pas						
	09:05	JAX	Philpart 13 yd			· · ·		,	
	05:17	MKE	Everett 10 yd pa			(Jenkin	s pass from	5,	
	00:39	JAX	Capozzoli 30 y	a neld	goai			32 -	50

GAME SUPERLATIVES

SCODE BY OLIADTEDS

Passing JAX: Bernard Morris MKE: Gino Guidugli				Cmp/Att-Yds-TD-Int 15/19-192-6-0 25/42-253-3-1			
	Bernarc Gino Gu		;	Att-Y 9-26- 4-20-	-)	
	Jeron H Taurian		ngton	6-86-		D	
InterceptionsNo-YdsJAX:Charlie Hunt1-12MKE:NoneN/A							
	SHARKS LEADERS						
RUSHING Name B. Morris	No. 6	Yds 29	TD 1	Lg 11	Avg 2.9		
PASSING Name B. Morris	Cmp- 15-19	Att-Int 9-0	Yds 192	TD 6	Lor 36	g	Sack 1
RECEIVING Name J. Harvey J. Simmons J. Philpart T. Smith	No. 6	Yds 86 36 62 8	TD 3 0 3 0	Lg 25 14 36 8			
DEFENSIV Name L. Jackson T. Smith	E Solo 9 4	Ast. 2 0	Tota 10.0 4.0		-Yds	Int-Yds 0-0 0-0	Brup 0 1



OIBPRESEASONME



SHARKS - 48 Predators - 30

SHARKS

July 14, 2012 Jacksonville, FL Sea Best Field @ JVMA Attendance: 12,403

The Sharks welcomed the rival Orlando Predators to Sea Best Field in Week 19. Jacksonville entered the contest looking for $\frac{d}{1s}$ its second straight series sweep of the Predators and had its first chance to clinch a playoff spot. The Sharks led by four in the final minute of the first half when Jeron Harvey caught a ^{2r} swing pass behind the line and ran in for a four-yard touchdown 3n that extended the lead to 20-9 at halftime. The Shark defense opened the third quarter by forcing a turnover on downs which ^{4th} the team converted into a quick touchdown. From that point on, Orlando never got within 11 points as the Sharks cruised to victory. Late in the fourth quarter, rookie defensive back Daylan Walker capped Jacksonville's scoring. After a kickoff went high off the net and bounced into the end zone, Walker scrambled to recover the loose ball and record his first career touchdown. The win gave the Sharks a chance to clinch the South Division title against Pittsburgh in Week 20.

TEAM COMPARISON

	ORL	JAX
FIRST DOWNS	14	JAX 21
Rushing	2	6
Passing	12	12
Penalty	0	3
NET YARDS RUSHING	17	53
Rushing Attempts	8	20
Average Per Rush	2.1	2.7
Rushing Touchdowns	2.1	3
NET YARDS PASSING	2 176	J 156
Completions-Attempts-Int	17-25-1	18-27-0
Average Per Attempt	7.0	5.8
Average Per Completion	10.4	8.7
Passing Touchdowns	10.4	3
TOTAL OFFENSE YARDS	193	209
Total offense plays	36	48
Average Gain Per Play	5.4	40
Fumbles: Number-Lost	1-1	2-2
Penalties: Number-Yards	10-51	2-2
KICKOFFS-YARDS	5-288	2-23 8-401
Average Yards Per Kickoff	57.6	50.1
Net Yards Per Kickoff	44.0	45.5
Touchbacks	2	43.3 5
MFG Returns: Number-Yards-TD	∠ 0-0-0	5 0-0-0
Average Per Return	0.0	0.0
Kickoff returns: Number-Yds-TD		
Average Per Return	2-37-0 18.5	3-68-0 22.7
Interceptions: Number-Yds-TD	0-0-0	1-23-0
Fumble Returns: Number-Yds-TD	0-0-0 1-40-1	1-23-0
Miscellaneous Yards	0	-2
Possession Time	-	-
	28:44 6:55	31:16 8:05
1st Quarter	8:52	
2nd Quarter	3:57	6:08
3rd Quarter	3:57 9:00	11:03
4th Quarter Third-Down Conversions		6:00
Fourth-Down Conversions	1 of 6	1 of 6
Red-Zone Scores-Chances	2 of 3	2 of 2
	3-3	5-6
Sacks By: Number-Yards	1-0	3-16
PAT Kicks	3-4	6-7
2-Point drop-kick PATs	0-0 1-3	0-0
Field Goals		0-0
4-Point drop kick FGs	0-0	0-0
Touchdowns (Rush-Pass-Return)	2-1-1	3-3-1

			1	2	3	4	ΟΤ	TOTAL			
0	rland	0	3	6	7	14	0	30			
SHARKS			13	7	7	21	0	48			
	SCORING SUMMARY										
TR	TIME	ТМ	PLAY					SCORE			
st	11:11	JAX	Philpart 14 y	d pass fr	om Mo	rris (Cap	ozzoli kick	() 0 - ¹			
	04:18	ORL	Lewis 33 yd f	ield goa	I			3 - 1			
	01:49	JAX	Simmons 5 y	d pass f	rom Mo	orris (Cap	ozzoli kicł	k failed) 3 - 1			
nd	03:08	ORL	Moye-Moore	1 yd run	ı (Lewis	kick fail	ed)	9 - 1			
	00:09	JAX	Harvey 4 yd	run (Cap	ozzoli l	kick)		9 - 2			
rd	10:05	JAX	Morris 1 yd r	un (Capo	ozzoli k	ick)		9 - 2			
	03:53	ORL	Coleman 40	/d fumb	le recov	/ery (Lev	vis kick)	16 - 2			
th	14:55	JAX	Philpart 3 yd	run (Ca	pozzoli	kick)		16 - 3·			
	08:37	ORL	Williams 11 y					23 - 3			
	04:00	JAX	Harvey 2 yd	pass froi	m Morr	is (Capoz	zzoli kick)	23 - 4			
	03:10	JAX	Walker 0 yd	net reco	overy (Capozzo	li kick)	23 - 4			
	00:28	ORL	Leak 8 yd rui	n (Lewis	kick)			30 - 4			

SCORE BY QUARTERS

PassingJAX:Bernard MorrisORL:Chris Leak				Cmp/Att-Yds-TD-Int 18/27-156-3-0 17/25-192-1-1			
	Rendricl Chris Le		r	Att-Yd 6-27-0 3-16-1	s-TD)	
	Jeron H T.T. Toliv			Rec-Yo 7-67-1 8-103-		D	
Intercepti JAX: ORL:	1	No 1-2 N/A					
		SHAI	RKS	LEA	DE	RS	
RUSHING Name R. Taylor	No. 6	Yds 27	TD 0	Lg 15	Avg 4.5		
PASSING Name B. Morris	Cmp-/ 18-27	Att-Int -0	Yds 156	TD 3	Lon 22	g	Sack 1
RECEIVIN Name J. Harvey J. Philpart J. Simmons J. Vernon	No. 7 6	Yds 67 43 42 4	TD 1 1 1 0	Lg 13 14 22 4			
DEFENSIV Name L. Jackson T. Smith	E Solo 6 4	Ast. 3 2	Total 7.5 5.0	TFL-Y0 1.0-2 0-0	ds	Int-Yds 0-0 1-23	Brup 2 0

GAME SUPERLATIVES



SHARKS - 64 Power - 39

PITTSBURGH POWER

July 20, 2012 Pittsburgh, PA Consol Energy Center Attendance: 6,632

Needing a win to lock up the team's third South Division title in as many seasons, the Sharks dominated the Power from the opening snap. Jacksonville's offense found the end zone on three of the team's first seven plays from scrimmage, as Bernard Morris connected on three of his season-high eigh touchdown passes in that span. A relentless defense followed each of those early touchdowns with a stop, allowing the Sharks to build a 27-0 lead at the end of the first guarter From there, the Sharks continued to pile up points, execut ing a successful onside kick in the final minute of the firs half to take a 48-13 edge at halftime. In this game, Scoote Berry set a new franchise record with 12.5 sacks, while Jeron Harvey recorded a career-high 13 receptions and became the second player in team history with 100 or more catches in single season. The Sharks became the first AFL team to win a division title in each of the franchise's first three seasons.

TEAM COMPARISON

	JAX	PIT
FIRST DOWNS	20	12
Rushing	5	2
Passing	15	10
Penalty	0	0
NET YARDS RUSHING	66	21 21
Rushing Attempts	11	7
Average Per Rush	6.0	, 3.0
Rushing Touchdowns	1	2
NET YARDS PASSING	210	200
Completions-Attempts-Int	25-34-1	15-32-1
Average Per Attempt	6.2	6.2
Average Per Completion	8.4	13.3
Passing Touchdowns	8	4
TOTAL OFFENSE YARDS	276	221
Total offense plays	46	42
Average Gain Per Play	6.0	5.3
Fumbles: Number-Lost	1-0	1-0
Penalties: Number-Yards	9-67	5-25
KICKOFFS-YARDS	10-535	7-350
Average Yards Per Kickoff	53.5	50.0
Net Yards Per Kickoff	42.8	36.0
Touchbacks	3	1
MFG Returns: Number-Yards-TD	0-0-0	0-0-0
Average Per Return	0.0	0.0
Kickoff returns: Number-Yds-TD	5-98-0	6-107-0
Average Per Return	19.6	17.8
Interceptions: Number-Yds-TD	1-12-0	1-1-0
Fumble Returns: Number-Yds-TD	0-0-0	0-0-0
Miscellaneous Yards	0	0
Possession Time	32:23	27:37
1st Quarter	7:53	7:07
2nd Quarter	6:57	8:03
3rd Quarter	8:38	6:22
4th Quarter	8:55	6:05
Third-Down Conversions	3 of 5	1 of 8
Fourth-Down Conversions	0 of 0	2 of 6
Red-Zone Scores-Chances	7-8	1-1
Sacks By: Number-Yards	3-21	1-1
PAT Kicks	7-9	1-4
2-Point drop-kick PATs	0-0	0-0
Field Goals	1-2	0-0
4-Point drop kick FGs	0-0	0-0
Touchdowns (Rush-Pass-Return)	1-8-0	2-4-0

	SCORE BY QUARTERS									
	_			1	2	3	4	ΟΤ	TO	TAL
	SI	HARK	S	27	21	13	3	0		64
	Pi	ttsbu	0	13	12	14	0		39	
				SCORIN	G SI	JWI	/IAR	Y		
le m ne as ht	QTR 1st	12:31 08:58 04:27	TM JAX JAX JAX JAX	PLAY Simmons 9 yd Philpart 12 yd p Harvey 15 yd Morris 2 yd rui	ass fron pass fro	n Morris om Mor	s (Capoz rris (Ca	zoli kick fa	iled)	SCORE 7 - (13 - (20 - (27 - (
ed ne er.	2nd	07:40 03:54 03:03 00:52	PIT JAX PIT JAX JAX	Washington 17 Simmons 0 yd Berry 35 yd pa Harvey 6 yd pa Harvey 5 yd pa	yd pa fumble ss from ass froi	ss from e recov Randa m Morr	n Randa ery (Ca II (Gate is (Cap	pozzoli ki s kick faile ozzoli kicł	ck) ed) <)	27 - 2 34 - 2 34 - 12 41 - 12 48 - 12
st er on	3rd 4th	13:14 10:10 08:52 03:07	PIT JAX PIT JAX JAX	Randall 1 yd ru Harvey 9 yd pas Randall 18 yd Simmons 11 y Capozzoli 22 y	un (Gat s from run (Ga d pass	es kick: Morris (ates kio from M	k failed) Capozzo ck faileo) oli kick bloo d)	cked)	48 - 19 54 - 19 54 - 29 61 - 29 64 - 29
a			PIT PIT	Berry 15 yd pas Berry 28 yd pa					cepted)	64 - 31 64 - 39

GAME SUPERLATIVES

Passing Cmp/Att-Yds-TD-Int JAX: Bernard Morris 20/25-194-8-1 PIT: Bryan Randall 12/22-204-4-1 Rushing Att-Yds-TD JAX: Rendrick Taylor 7-59-0 PIT: Brvan Randall 3-19-2 Receiving Rec-Yds-TD JAX: Jeron Harvey 13-99-4 PIT: 5-57-1 Mike Washington Interceptions No-Yds-TD Terrance Smith 1-12-0 JAX: PIT: Chris LeFlore 1-1-0 SHARKS LEADERS DUISHING

Name R. Taylor	No. 7	Yds 59	TD 0	Lg 19	Avg. 8.4	
PASSING Name B. Morris	Cmp-/ 20-25	Att-Int -1	Yds 194	TD 8	Long 15	Sack 1
RECEIVING Name J. Harvey J. Simmons J. Philpart	No. 13 6 5	Yds 99 66 32	TD 4 3 1	Lg 15 12 12		
DEFENSIVE Name C. Hunt L. Jackson	Solo 3 4	Ast. 3 0	Total 4.5 4.0	Int-Yd 0 0	s-TD	Brup 0 1



SHARKS



SHARKS - 58

Force - 56 July 28, 2012 Jacksonville, FL Sea Best Field @ JVMA Attendance: 7,489

For the third time in as many seasons, the Sharks began the postseason in front of their home crowd at Sea Best Field. 15 Jacksonville came into this game having lost both regular-season meetings with the Force by an average of 23 points, but raced out to a 27-7 lead in the first half thanks to an intercep-^{2r} tion and a pair of key defensive stops. The Sharks led 34-21 at halftime, then extended that edge to 48-21 early in the third guarter. But after starting guarterback Bryant Moniz went 3n down with an injury, Georgia backup Darnell Kennedy sparked a furious rally that saw the Force pull within a score on a pair of occasions before taking a 56-55 lead just before the oneminute warning. Facing a fourth and long with just six seconds ^{4tl} left, Sharks head coach Les Moss initially sent his offense on the field before calling a timeout and changing the plan. Placekicker Marco Capozzoli came out and drilled a 51-yard field goal as time expired to send the Sharks into the next round.

TEAM COMPARISON

	GEO	JAX
FIRST DOWNS	16	18
Rushing	2	5
Passing	12	13
Penalty	2	0
NET YARDS RUSHING	26	100
Rushing Attempts	4	13
Average Per Rush	6.5	7.7
Rushing Touchdowns	1	3
NET YARDS PASSING	248	184
Completions-Attempts-Int	19-31-1	19-35-1
Average Per Attempt	8.0	5.3
Average Per Completion	13.1	9.7
Passing Touchdowns	7	5
TOTAL OFFENSE YARDS	274	284
Total offense plays	35	51
Average Gain Per Play	7.8	5.6
Fumbles: Number-Lost	1-1	1-0
Penalties: Number-Yards	3-12	8-39
KICKOFFS-YARDS	8-369	9-494
Average Yards Per Kickoff	46.1	54.9
Net Yards Per Kickoff	38.2	44.8
Touchbacks	1	4
MFG Returns: Number-Yards-TD	0-0-0	0-0-0
Average Per Return	0.0	0.0
Kickoff returns: Number-Yds-TD	6-91-0	4-63-0
Average Per Return	15.2	15.8
Interceptions: Number-Yds-TD	1-18-0	1-0-0
Fumble Returns: Number-Yds-TD	0-0-0	0-0-0
Miscellaneous Yards	17	20
Possession Time	29:07	30:53
1st Quarter	9:38	5:22
2nd Quarter	5:00	10:00
3rd Quarter	9:07	5:53
4th Quarter	5:22	9:38
Third-Down Conversions	0 of 4	6 of 10
Fourth-Down Conversions	1 of 2	0 of 2
Red-Zone Scores-Chances	5-7	6-7
Sacks By: Number-Yards	3-9	0-0
PAT Kicks	8-8	7-8
2-Point drop-kick PATs	0-0	0-0
Field Goals	0-2	1-2
4-Point drop kick FGs	0-0	0-0
Touchdowns (Rush-Pass-Return)	1-7-0	3-5-0

	SCORE BY QUARTERS									
				1	2	3	4	ОТ	TO	FAL
G	eorgi	а		7	14	14	21	0		56
SI	HARK	(S		13	21	14	10	0		58
	SCORING SUMMARY									
ard erd	TIME 09:21 06:39 03:49 13:31 08:05 04:50 00:35 00:24 14:25 11:16 08:08 02:05 14:33 08:39 05:47 01:28	TM JAX GEO JAX JAX JAX GEO JAX JAX GEO GEO JAX GEO GEO GEO	C.J. John Philpart 2 Philpart 2 Harvey 1 C.J. John Simmons Shipp 45 Morris 1 Morris 30 M. Johns M. Johns Harvey 2 McDowell	son 28 24 yd µ 2 yd ru 5 yd pa yd pa yd run yd run yd run yd ru son 11 son 4 y son 4 y yd pa	3 yd pas pass fro pass fro 5 yd pas pass fro 5 yd pas pass from (Capoz yd pas yd pas yd pass yd pass yd pass from run (Ma	ss from m Morn ozzoli k m Morr ss from Moniz zzoli kic ozzoli k ss from from from Morris artinez	Moniz ris (Cap ick) is (Cap Moniz ris (Ca (Martir k) ick) Kennec Kennec (Capo kick)	zzoli kick b (Martinez bozzoli kick) (Martinez pozzoli kick) nez kick) edy (Martine dy (Martine zzoli kick) edy (Martine zzoli kick)	kick)) kick) kick) k) nez kick) ez kick) ez kick)	30 - 48 16 - 34 23 - 34 23 - 41

GAME SUPERLATIVES

Passing JAX: GEO:	Bernard Morris Bryant Moniz	Cmp/Att-Yds-TD-Int 19/35-193-5-1 8/17-137-3-1		
Rushing JAX: GEO:	Bernard Morris Darnell Kennedy	Att-Yds-TD 6-67-2 1-25-0		
Receivin g JAX: GEO:	g Jeron Harvey Mike Johnson	Rec-Yds-TD 7-60-3 9-84-4		
Intercep JAX: GEO:	tions Terrance Smith Ahmad Hawkins	No-Yds 1-0 1-18		
SHARKS LEADERS				

RUSHING Name B. Morris	No. 6	Yds 67	TD 2	Lg 30	Avg 11.2		
PASSING Name B. Morris	Cmp-/ 19-35	Att-Int -1	Yds 193	TD 5	Long 24	9	Sack 3
RECEIVING Name J. Harvey J. Philpart J. Simmons B. Sewall	No. 7 6 5 1	Yds 60 60 51 22	TD 3 1 1 0	Lg 15 24 19 22			
DEFENSIVE Name C. Hunt B. Alford T. Smith	Solo 4 4 4	Ast. 1 0 0	Total 4.5 4.0 4.0	TFL-Yc 0-0 0-0 1.0-1	ls	Int-Yds 0-0 0-0 1-0	Brup 0 4 1

TIME

11:36 JAX

10:03 PHI

02:09 PHI

12:34 PHI

ΤМ

PLAY



Soul - 89 SHARKS - 34 August 3, 2012 Philadelphia, PA Wells Fargo Center Attendance: 12,332



SCORE BY QUARTERS						
	1	2	3	4	ΟΤ	TOTAL
SHARKS	6	6	22	0	0	34
Philadelphia	14	31	23	21	0	89
SCORING SUMMARY						

Ross 5 yd run (Scaccia kick)

Brackins 3 yd run (Scaccia kick)

SCORE

6 - 0

6 - 7

6 - 14

6 - 21

The Sharks headed north to take on the Philadelphia Soul in the American Conference Championship game, coming within one game of booking a second straight ArenaBowl trip. Jacksonville started off on top, as Bernard Morris connected with Jeron Harvey for a nineyard touchdown pass on the game's opening possession. From there, though, the Soul took over, scoring five touchdowns and a field goal before the Sharks got on the board again. Philadelphia took a 47-12 lead into halftime and never looked back, outscoring the Sharks by a 44-22 count in the second half as well. Philadelphia receiver Larry Brackins was all over the scoresheet, finding the end zone a grand total of eight times (five receiving, two rushing, one kick return). With the win, the Soul officially ended the Sharks' title defense and advanced to ArenaBowl XXV, where Philadelphia fell to the Arizona Rattlers.

TEAM COMPARISON	
-----------------	--

	JAX	PHI
FIRST DOWNS	14	23
Rushing	4	5
Passing	9	17
Penalty	1	1
NET YARDS RUSHING	64	44
Rushing Attempts	11	12
Average Per Rush	5.8	3.7
Rushing Touchdowns	1	5
NET YARDS PASSING	189	248
Completions-Attempts-Int	17-29-3	20-27-1
Average Per Attempt	6.5	9.2
Average Per Completion	11.1	12.4
	3	5
Passing Touchdowns TOTAL OFFENSE YARDS	5 253	5 292
Total offense plays	42	39
Average Gain Per Play	6.0	7.5
Fumbles: Number-Lost	3-3	2-1
Penalties: Number-Yards	8-42	4-31
KICKOFFS-YARDS	4-187	14-776
Average Yards Per Kickoff	46.8	55.4
Net Yards Per Kickoff	32.0	45.7
Touchbacks	0	3
MFG Returns: Number-Yards-TD	0-0-0	0-0-0
Average Per Return	0.0	0.0
Kickoff returns: Number-Yds-TD	11-136-0	5-59-1
Average Per Return	12.4	11.8
Interceptions: Number-Yds-TD	1-12-1	3-18-1
Fumble Returns: Number-Yds-TD	0-0-0	1-0-0
Miscellaneous Yards	5	5
Possession Time	35:13	24:47
1st Quarter	10:30	4:30
2nd Quarter	7:33	7:27
3rd Quarter	6:20	8:40
4th Quarter	10:50	4:10
Third-Down Conversions	1 of 4	2 of 3
Fourth-Down Conversions	0 of 1	0 of 0
Red-Zone Scores-Chances	2-4	11-12
Sacks By: Number-Yards	0-0	2-10
PAT Kicks	0-2	12-12
2-Point drop-kick PATs	0-0	0-0
Field Goals	0-1	1-1
4-Point drop kick FGs	0-0	0-0
•	1-3-1	5-5-2
Touchdowns (Rush-Pass-Return)	1-3-1	5-5-2

4	t	ŀ

08:50 PHI Scaccia 22 yd field goal 6 - 24 08:12 PHI Brackins 10 yd pass from Raudabaugh (Scaccia kick) 6 - 31 01:51 PHI Brackins 14 yd pass from Raudabaugh (Scaccia kick) 6 - 38 00:34 JAX Harvey 5 yd pass from Morris (Capozzoli kick blocked) 12 - 38 00:06 PHI Brackins 2 yd run (Scaccia kick) 12 - 45 09:53 JAX Harvey 42 yd pass from Morris (Morris pass failed) 18 - 45 08:17 PHI Ross 4 yd run (Scaccia kick) 18 - 52 06:16 PHI Stevenson 14 yd interception return (Scaccia kick) 18 - 59 04:48 PHI Robinson safety 18 - 61 04:02 JAX Smith 12 yd interception return (Philpart rush) 26 - 6103:17 PHI Brackins 12 yd kickoff return (Scaccia kick) 26 - 68 01:10 JAX Morris 29 yd run (Philpart pass from Morris) 34 - 68 14:56 PHI Brown 5 yd run (Scaccia kick) 34 - 75 11:18 PHI Brackins 13 yd pass from DiMichele (Scaccia kick) 34 - 82 04:44 PHI Brackins 8 yd pass from DiMichele (Scaccia kick) 34 - 89

Harvey 9 yd pass from Morris (Capozzoli kick failed)

Brackins 10 yd pass from Raudabaugh (Scaccia kick)

GAME SUPERLATIVES

Passing JAX: PHI:	Bernard Morris Dan Raudabaugh	Cmp/Att-Yds-TD-Int 17/29-199-3-3 15/21-196-3-0
Rushing JAX: PHI:	Bernard Morris Derrick Ross	Att-Yds-TD 4-50-1 5-23-2
Receiving JAX: PHI:	g Jeron Harvey Larry Brackins	Rec-Yds-TD 9-141-3 7-72-5
Intercept JAX: PHI:	t ions Terrance Smith	No-Yds-TD 1-12-1

SHARKS LEADERS

RUSHING Name B. Morris	No. 4	Yds 50	TD 0	Lg 29	Avg 12.5		
PASSING Name B. Morris	Cmp-/ 17-29	Att-Int -3	Yds 199	TD 3	Long 42	9	Sack 2
RECEIVING	ì						
Name J. Harvey J. Philpart J. Simmons	No. 9 5 3	Yds 141 31 27	TD 3 0 0	Lg 42 8 18			
DEFENSIVE							
Name L. Jackson T. Smith	Solo 7 5	Ast. 1 2	Total 7.5 6.0	Int-Yd 0 1-12	S	Brup 0 1	





FACTS & FIGURES



SHARKS ALL-TIME INDIVIDUAL RECORDS (REGULAR SEASON)

Passing Attempts

Passing Completions

Passing Touchdowns

Rushing Attempts

Rushing Yards (Net)

Rushing Touchdowns

SHARKS:

Tackles

SHARKS:

Sacks

SHARKS:

SHARKS:

SHARKS:

Opponents:

1, 12x

Opponents:

Opponents:

Interceptions

Defensive Touchdowns

Opponents:

Opponents:

Opponents:

Opponents:

All-Purpose Yards

Longest Field Goal

Opponents: Points Scored

Opponents:

Opponents:

Opponents:

Opponents:

Opponents:

Opponents:

Receptions

Opponents:

Receiving Yards

Receiving Touchdowns

Field Goals Attempted

Extra Points (Kicked) Made

Field Goals Made

Opponents:

Opponents:

Opponents:

Opponents:

Opponents:

Passing Yards

Opponents:

SINGLE GAME

Passing Attempts 52, Omar Jacobs vs. Spokane on 4.28.12 52, John Dutton, Cleveland on 5.22.10 SHARKS Opponents: **Passing Completions** SHARKS: 37, 2x, last by Omar Jacobs vs. Spokane on 4.28.12 Opponents: 32, Mark Grieb, San Jose 7.1.11 **Passing Yards** SHARKS: 419, Aaron Garcia at Kansas City on 7.15.11 401, Mark Grieb, San Jose, 7.1.11 Opponents: Passing Touchdowns 9, 3x, most recently by Omar Jacobs vs. Utah on 4.13.12 SHARKS: Opponents: 10, Tommy Grady, Utah, 4.13.12 **Rushing Attempts** 9, 3x, most recently by Bernard Morris vs. Milwaukee on 7.6.12 SHARKS: 13, Dan Alexander, Alabama on 4.10.10 Opponents: Rushing Yards (Net) SHARKS: 68, Bernard Morris at Georgia on 6.9.12 84, James Lynch, Orlando on 8.6.10 Opponents: **Rushing Touchdowns** 4, Kirby Griffin, 2x, most recently at New Orleans on 6.3.11 SHARKS: Opponents: 4, Dan Alexander, Alabama, 4.10.10 Receptions SHARKS: 18, Jeff Hughley at Kansas City on 7.15.11 17, 2x, most recently Dominick Goodman, CLE, 4.21.12 Opponents: Receiving Yards SHARKS: 210, Jeff Hughley vs. Tampa Bay on 6.25.11 208, Anthony Jones, Dallas, 7.9.11 Opponents: **Receiving Touchdowns** 6, Jeff Hughley vs. Tampa Bay on 6.25.11 SHARKS: Opponents: 7, 2x, most recently by Aaron Lesue, Utah, 4.13.12 **Field Goals Attempted** 3, 2x, last by Marco Capozzoli at Orlando on 5.25.12 SHARKS: 3, Matt Denny, Cleveland, 5.22.10 Opponents: Field Goals Made 3, Marco Capozzoli at Orlando on 5.25.12 SHARKS: 2, 2x, most recently Taylor Rowan, Spokane, 7.22.11 Opponents: Extra Points (Kicked) Attempted SHARKS: 11, Marco Capozzoll, 2x, most recently vs Spokane on 7.22.11 Opponents: 12, Juan Gamboa, San Jose on 7.1.11 Extra Points (Kicked) Made SHARKS: 11, Marco Capozzoli vs. Iowa 5.13.11 11, Juan Gamboa, San Jose on 7.1.11 Opponents: Points Scored 36, Jeff Hughley vs Tampa Bay on 6.25.11 SHARKS: 42, 2x, most recently by Aaron Lesue, Utah, 4.13.12 Opponents: All-Purpose Yards SHARKS: 331, Jeff Hughley vs Dallas on 7.9.11 Opponents: 312, Josh Bush, Orlando, 4.30.11 Longest Field Goal SHARKS: 37, Marco Capozzoli at Orlando on 5.25.12 Opponents: 49, Kyle Chilton, Tampa Bay, 4.1.11 Tackles 13, JaVonte Holmes at Tampa Bay on 3.30.11 SHARKS: 12.5, Terrance Sanders, Spokane, 4.28.12 Opponents: Sacks SHARKS: 3.0, Jason Holman vs Georgia on 5.21.11 Opponents: 2.0, Brandon Perkins, Philadelphia, 5.12.12 Interceptions SHARKS: 3, Charlie Hunt vs Iowa on 5.13.11 Opponents: 3, Kent Richardson, Philadelphia, 6.16.12 **Defensive Touchdowns** 1, 19x by 12 different players SHARKS:

SEASON

562, Aaron Garcia (2011) 106, Nick Hill (Orlando Predators, 2010)

402, Aaron Garcia (2011) 70, Nick Hill (Orlando Predators, 2010)

4,934, Aaron Garcia (2011) 681, Nick Hill, Orlando Predators (2010)

116, Aaron Garcia (2011) 15, 2x, both by Nick Hill, Orlando Predators (2010, 2011)

> 82, Kirby Griffin (2011) 14, Nick Hill, Orlando Predators (2010)

290, Bernard Morris (2012) 106, Nick Hill, Orlando Predators (2010)

18, Kirby Griffin (2011) 4, Dan Alexander, Alabama Vipers (2010)

131, Jomo Wilson (2011) 25, Larry Shipp, Georgia Force (2012)

1,718, Jomo Wilson (2011) 281, Larry Shipp, Georgia Force, (2012)

44, Jomo Wilson (2011) 9, Larry Shipp, Georgia Force (2012)

12, Marco Capozzoli (2012) 4, Carlos Martinez, Orlando Predators (2010)

10, Marco Capozzoli (2012) 4, Carlos Martinez, Orlando Predators (2010)

Extra Points (Kicked) Attempted 155, Marco Capozzoli (2011) 23, Carlos Martinez, Orlando Predators (2010)

> 121, Marco Capozzoli (2011) 22, Carlos Martinez, Orlando Predators (2010)

> > 284, Jomo Wilson (2011) 62, Larry Shipp, Georgia Force (2012)

2,959, Terrance Smith (2012) 446, Josh Bush, Orlando Predators (2011)

37, Marco Capozzoli (2012) 49, Josh Chilton, Tampa Bay Storm (2011)

119.0, LaRoche Jackson (2011) 20, Brandon Hefflin, Tampa Bay Storm (2010)

13.0, Scooter Berry (2012) 2.0, Brandon Perkins, Philadelphia Soul (2012)

11, Micheaux Robinson (2011) 5, Kent Richardson, Philadelphia Soul (2012)

> 3, Terrance Smith, (2011) 1, many players



Opponents:

SHARKS ALL-TIME TEAM RECORDS (REGULAR SEASON)

SINGLE GAME

<u>SEASON</u>

87

<u>5110</u>		<u>JLAJON</u>			
Passing Attempts SHARKS: Opponents:	52 vs. Spokane on 4.28.12 50, Utah, 7.9.10	Passing Attempts SHARKS: Opponents:	586 (2011) 763 (2011)		
Passing Completions SHARKS: Opponents:	37, 2x, last vs. Spokane on 4.28.12 32, San Jose, 7.1.11	Passing Completions SHARKS: Opponents:	420 (2011) 455 (2011)		
Passing Yards SHARKS: Opponents:	412 at Kansas City on 7.15.11 405, Georgia, 3.18.11	Passing Yards SHARKS: Opponents:	5,156 (2011) 5,406 (2011)		
Passing Touchdowns SHARKS: Opponents:	9, 4x, last vs. Utah on 4.13.12 10, Utah, 4.13.12	Passing Touchdowns SHARKS: Opponents:	123 (2011) 104 (2011)		
Rushing Attempts SHARKS: Opponents:	20 vs. Orlando on 7.14.12 15, Alabama, 4.9.10	Rushing Attempts SHARKS: Opponents:	179 (2012) 122 (2011)		
Rushing Yards (Net) SHARKS: Opponents:	83 at Georgia on 6.9.12 148, Orlando, 8.6.10	Rushing Yards (Net) SHARKS: Opponents:	629 (2012) 309 (2012)		
Rushing Touchdowns SHARKS: Opponents:	4, 4x, last vs. Tampa Bay on 6.2.12 4, Alabama, 4.9.10	Rushing Touchdowns SHARKS: Opponents:	32 (2011) 23 (2012)		
Extra Points (Kicked) Attem SHARKS: Opponents:	11, 2x, last vs. Spokane on 7.22.11 12, San Jose, 7.1.11	Extra Points (Kicked) Attempted SHARKS: Opponents:	155 (2011) 122 (2011)		
Extra Points (Kicked) Made SHARKS: Opponents:	11 vs Iowa 5.13.11 11, San Jose, 7.1.11	Extra Points (Kicked) Made SHARKS: Opponents:	121 (2011) 100 (2012)		
Points Scored SHARKS: Opponents:	79 vs. Iowa on 5.13.11 83, San Jose, 7.1.11	Total Offensive Yards SHARKS: Opponents:	5,479 (2011) 5,713 (2011)		
Fewest Points Scored SHARKS: Opponents:	27 vs. Philadelphia on 6.16.12 19, Iowa, 5.19.12	Kick Return Yards SHARKS: Opponents:	1,865 (2012) 1,993 (2011)		
Total Offense SHARKS: Opponents:	412 at Kansas City on 7.15.11 408, San Jose, 7.1.11	Interceptions SHARKS: Opponents:	31 (2011) 25 (2012)		
Kick Return Yards SHARKS: Opponents:	196 vs. Philadelphia on 6.16.12 181, Orlando, 4.30.11	Defensive Touchdowns SHARKS: Opponents:	7 (2011, 2012) 8 (2012)		
Interceptions SHARKS: Opponents:	6 vs. Iowa on 5.13.11 4, (4x), last by Phladelphia, 6.16.12	Tackles SHARKS: Opponents:	610 (2011) 604 (2010)		
Defensive Touchdowns SHARKS: Opponents:	1 (18 times) 1 (12 times)	Sacks SHARKS: Opponents:	36 (2011) 28 (2012)		
Tackles SHARKS: Opponents:	46 vs. Orlando on 4.16.10 52, Dallas, 5.14.10				

SHARKS ALL-TIME POSTSEASON RECORDS (SINGLE-GAME)

INDIVIDUAL

Passing Attempts SHARKS: Opponents:	45, Aaron Garcia vs. Orlando on 8.6.10 49, Nick Hill, Orlando on 7.29.11	Passing Attempts SHARKS: Opponents:
Passing Completion SHARKS: Opponents:	s 31, Aaron Garcia vs. Orlando on 8.6.10 29, Darnell Kennedy, Georgia on 8.8.11	Passing Completions SHARKS: Opponents:
Passing Yards SHARKS: Opponents:	402, Aaron Garcia at Arizona on 8.12.11 338, Nick Davila, Arizona on 8.12.11	Passing Yards SHARKS: Opponents:
Passing Touchdown SHARKS: Opponents:	is 8, 2x, most recently by Aaron Garcia at Arizona on 8.12.11 8, 2x, most recently by Nick Davila, Arizona, 8.12.11	Passing Touchdowns SHARKS: Opponents:
Rushing Attempts SHARKS: Opponents:	8, Kirby Griffin vs. Orlando on 7.29.11 6, Nick Hill, Orlando, 8.6.10	Rushing Attempts SHARKS: Opponents:
Rushing Yards (Net SHARKS: Opponents:) 67, Bernard Morris vs. Georgia on 7.28.12 84, James Lynch, Orlando on 8.6.10	Rushing Yards (Net) SHARKS: Opponents:
Rushing TouchdownSHARKS:2,Opponents:	ns 2x, most recently by Bernard Morris vs. Georgia on 7.28.12 2, 3x, most recently by Derrick Ross, Philadelphia on 8.3.12	Rushing Touchdowns SHARKS: Opponents:
ReceptionsSHARKS:9,Opponents:	2x, most recently by Jeron Harvey at Philadelphia on 8.3.12 13, Maurice Purify, Georgia on 8.8.11	Field Goals Attempted SHARKS: Opponents:
Receiving Yards SHARKS: Opponents:	168, Jeff Hughley vs. Georgia on 8.8.11 153, Maurice Purify, Georgia on 8.8.11	Field Goals Made SHARKS: Opponents:
Receiving Touchdov SHARKS: 3, Opponents:	vns 5x, most recently by Jeron Harvey at Philadelphia on 8.3.12 5, Larry Brackins, Philadelphia on 8.3.12	Extra Points (Kicked) Attempted SHARKS: Opponents:
Field Goals Attempt SHARKS: Opponents:	ed 2, Marco Capozzoli vs. Georgia on 7.28.12 2, Carlos Martinez, Georgia on 7.28.12	Extra Points (Kicked) Made SHARKS: Opponents:
Field Goals Made SHARKS: Opponents:	1, Marco Capozzoli vs. Georgia on 7.28.12 1, Fabrizio Scaccia, Philadelphia on 8.3.12	Points Scored SHARKS: Opponents:
Extra Points (Kicker SHARKS: Opponents:	d) Attempted 9, Marco Capozzoli vs. Orlando on 7.29.11 12, Fabrizio Scaccia, Philadelphia on 8.3.12	All-Purpose Yards SHARKS: Opponents:
Extra Points (Kicker SHARKS: Opponents:	d) Made 9, Marco Capozzoli vs. Orlando on 7.29.11 12, Fabrizio Scaccia, Philadelphia on 8.3.12	Longest Field Goal SHARKS: Opponents:
Points ScoredSHARKS:18,Opponents:	7x, most recently by Jeron Harvey at Philadelphia on 8.3.12 48, Larry Brackins, Philadelphia on 8.3.12	Tackles SHARKS: Opponents:
All-Purpose Yards SHARKS: Opponents:	225, Jeff Hughley vs. Georgia on 8.8.11 202, C.J. Johnson, Georgia on 8.8.11	Sacks SHARKS: Opponents:
Longest Field Goal SHARKS: Opponents:	51, Marco Capozzoli vs. Georgia on 7.28.12 22, Fabrizio Scaccia, Philadelphia on 8.3.12	Interceptions SHARKS: Opponents:
Tackles SHARKS: Opponents:	12.0, LaRoche Jackson vs. Georgia on 8.8.11 9.5, Marquis Floyd, Arizona on 8.12.11	Defensive Touchdowns SHARKS: Opponents:
Sacks SHARKS: Opponents:	-TBD- -TBD-	
Interceptions SHARKS: 1, 6 Opponents:	x, most recently by Terrance Smith at Philadelphia on 8.3.12 2, Rayshaun Kizer, Philadelphia, 8.3.12	
Defensive Touchdov SHARKS: Opponents:	wns 1, Terrance Smith at Philadelphia on 8.3.12 1, LaRico Stevenson, Philadelphia, 8.3.12	

TEAM

45 vs. Orlando on 8.6.10 49, Orlando, 7.29.11

31 vs. Orlando on 8.6.10 29, Georgia, 8.8.11

397 at Arizona on 8.12.11 328, Arizona, 8.12.11

8, 2x, most recently vs. Georgia on 8.8.11 8, 2x, most recently by Arizona, 8.12.11

> 13 vs. Georgia on 7.28.12 13, Orlando, 8.6.10

100 vs. Georgia on 7.28.12 148 vs. Orlando, 8.6.10

3, 2x, most recently vs. Georgia on 7.28.12 5, Philadelphia, 8.3.12

> 2 vs. Georgia on 7.28.12 2, Georgia, 7.28.12

1, 2x, most recently vs. Georgia on 7.28.12 1, Philadelphia, 8.3.12

> 9 vs. Orlando on 7.29.11 12, Philadelphia, 8.3.12

> 9 vs. Orlando on 7.29.11 12, Philadelphia, 8.3.12

> 73 at Arizona on 8.12.11 89, Philadelphia, 8.3.12

534 at Arizona on 8.12.11 489, Arizona, 8.12.11

51 vs. Georgia on 7.28.12 22, Phiadelphia, 8.3.12

32 vs. Orlando on 7.29.11 38.5, Arizona on 8.12.11

> -TBD--TBD-

2 vs. Orlando on 7.29.11 3, Philadelphia, 8.3.12

1, at Philadelphia on 8.3.12 1, Philadelphia, 8.3.12

S PR

THE LAST TIME IT HAPPENED (REGULAR SEASON)

INDIVIDUAL PERFORMANCES

TEAM PERFORMANCES

			IT ERI ORMANOLO
350 Yard Passer SHARKS: Opponents:	371, Omar Jacobs vs. Spokane on 4.28.12 365, Dan Raudabaugh, Dallas, 7.9.11	400 + Offensive Yards SHARKS: Opponents:	413 at Kansas City on 7.15.11 408 by San Jose on 7.1.11
400 Yard Passer SHARKS: Opponents:	419, Aaron Garcia at Kansas City on 7.15.11 401, Mark Grieb, San Jose, 7.1.11	50+ Rushing Yards SHARKS: Opponents:	66 at Pittsburgh on 7.20.12 148 by Orlando on 8.6.10
7+ Touchdown Passes SHARKS: Opponents:	8, Bernard Morris at Pittsburgh on 7.20.12 7, Kurt Rocco, New Orleans, 6.30.12	61+ Points SHARKS: Opponents:	64 at Pittsburgh on 7.20.12 62 by Philadelphia on 6.16.12
150 Yard Receiver SHARKS: Opponents:	154, Terrance Smith vs. Utah on 4.13.12 167, Larry Shipp, Georgia, 6.9.12	70+ Points SHARKS: Opponents	71 vs. Tampa Bay on 6.2.12 75 by Utah on 4.13.12
Two or More 100-Yard Receiver SHARKS: Terrance Smith (12 Opponents:	vs. Spokane on 4.28.12 5), Jamarko Simmons (112), Bobby Sewall (107) Cleveland, 6.23.12	40 or Fewer Points SHARKS: Opponents:	27 vs. Philadelphia on 6.16.12 39 by Pittsburgh on 7.20.12
10+ Receptions SHARKS: Opponents:	Robert Redd (121), Dominick Goodman (108) 13, Jeron Harvey at Pittsburgh on 7.20.12 11, Dominick Goodman, Cleveland, 6.23.12	30 or Fewer Points SHARKS: Opponents:	27 vs. Philadelphia on 6.16.12 30 by Orlando on 7.14.12
3+ Receiving Touchdowns SHARKS: Jeron Harvey (4) an Opponents:	d Jamarko Simmons (3) at Pittsburgh on 7.20.12 P.J. Berry, Pittsburgh, 7.20.12	Win by 20 or more Points SHARKS: Opponents:	25 vs. Pittsburgh on 7.20.12 35 by Philadelphia on 6.16.12
10+ Rushes SHARKS: Opponents:	never 10, Derrick Ross, Dallas, 7.9.11	Win by 3 or Fewer Points SHARKS: Opponents:	1 at Orlando on 6.11.11 2 by Tampa Bay on 3.30.12
3+ Rushing Touchdowns SHARKS: Opponents:	4, Kirby Griffin at New Orleans on 6.3.11 3, Derrick Ross, Dallas, 7.9.11	Overtime Win SHARKS: Opponents:	never Kansas City on 7.15.11
50+ Rushing Yards SHARKS: Opponents:	59, Rendrick Taylor at Pittsburgh on 7.20.12 84, James Lynch, Orlando, 8.6.10	3+ Sacks SHARKS: Opponents:	3 vs. Pittsburgh on 7.20.12 3 by Philadelphia on 6.16.12
2+ Field Goals Made SHARKS: Opponents:	3, Marco Capozzoli at Orlando on 5.25.12 2, Taylor Rowan, Spokane, 7.22.11	3+ Interceptions SHARKS: Opponents:	4 vs. Cleveland on 6.23.12 4 by Philadelphia on 6.16.12
Kickoff Return for Touchdown SHARKS: Opponents:	Terrance Smith at Cleveland on 4.21.12 Jamaal Fudge, New Orleans, 6.30.12	2+ Defensive Scores SHARKS: Opponents:	2 (safety, touchdown) at Kansas City on 3.16.12 2 (INT ret, fumble ret) by Philadelphia on 6.16.12
Missed FG Return for Touchdow SHARKS: Opponents:	never never	2+ Special Teams Touchdo SHARKS:	
2+ Interceptions SHARKS: 2, LaRoche Jackson Opponents:	and Micheaux Robinson vs. Cleveland on 6.23.12 3, Kent Richardson, Philadelphia, 6.16.12	Opponents:	never
Interception Return for Touchd SHARKS: Opponents:	own Micheaux Robinson at New Orleans on 6.30.12 Kent Richardson, Philadelphia, 6.16.12		
Fumble Return for Touchdown SHARKS: Opponents:	Jeff Littlejohn vs. Iowa on 5.19.12 Travis Coleman, Orlando, 7.14.12		
Safety SHARKS: Opponents:	Bill Alford vs. Kansas City on 3.16.12 Kris Cooke, Georgia, 6.9.12		
200+ All-Purpose Yards SHARKS: Opponents:	207, Terrance Smith vs. Cleveland on 6.23.12 206, Larry Shipp, Georgia, 6.9.12		
2+ Sacks SHARKS: Opponents:	2.0, Scooter Berry at Pittsburgh on 7.20.12 2.0, Brandon Perkins, Philadelphia, 5.12.12		
10+ Tackles SHARKS: Opponents:	10.0, LaRoche Jackson vs. Milwaukee on 7.6.12 12.5, Terrance Sanders, Spokane, 4.28.12		



RECORDS AND INDIVIDUAL MILESTONES SET IN 2012

FRANCHISE RECORDS

DB JaVonte Holmes set a new franchise record for tackles in a single game (13) on 3.30.12 against Tampa Bay.

QB Omar Jacobs tied the franchise single-game record for touchdown passes in a game (9) on 4.13.12 against Utah.

QB Omar Jacobs set a new single-game team record with 52 pass attempts on 4.28.12 against Spokane and tied the franchise mark with 37 completions in that same game.

WR/DB Terrance Smith set new single-season and career team records with three kickoff returns for touchdowns in 2012.

The Sharks set a new franchise record for fewest points allowed in a game (19) on 5.19.12 vs. Iowa.

K Marco Capozzoli became the first player in team history to make three field goals in one game on 5.25.12 at Orlando. In that same game, Capozzoli's 37-yard field goal became the longest in team history (33, Paul Edinger, 2010).

K Marco Capozzoli broke his own franchise record with his eighth field goal of the season on 6.2.12 vs. Tampa Bay. Capozzoli added a ninth on 7.6.12 vs. Milwaukee.

The Sharks tied a franchise single-game record with four rushing touchdowns on 6.2.12 against Tampa Bay. It was the fourth time the team has accomplished the feat.

QB Bernard Morris set a new single-game franchise record with 68 rushing yards against Georgia on 6.9.12. This broke a mark that was established by **FB Rendrick Taylor** (50) on 5.19.12 against Iowa.

The Sharks set a new franchise record for most rushing yards in a game (83) on 6.9.12 against Georgia.

On 6.30.12 at New Orleans, **WR/DB Terrance Smith** established a new franchise record for all-purpose yards in a single season. With the regular season concluded, Smith's new record sits at 2,959 yards. Smith also set a new franchise record with 1,707 kickoff return yards.

QB Bernard Morris established a new franchise record for rushing yards in a single season (290), eclipsing the previous mark of 247 set by Kirby Griffin in 2011. The team also established a new single-season mark with 629.

The Sharks set a new single-game franchise record with 20 rushing attempts against Orlando on 7.14.12.

With two sacks against Pittsburgh on 7.20.12, **DL Scooter Berry** established a new franchise record with 13.0 sacks in 2012. Berry also tied the all-time AFL rookie record for sacks in a single season.

INDIVIDUAL MILESTONES

DL Scooter Berry recorded his first career sack on 3.16.12 against Kansas City.

WR Shamar Graves made his first career catch, scored his first career touchdown and recorded his first career multi-touchdown game on 3.16.12 against Kansas City.

WR/DB Terrance Smith recorded his first career reception and first career receiving touchdown on 3.16.12 against Kansas City. Smith would later compile his first career multi-touchdown game on 3.30.12 at Tampa Bay and set a new career high with five touchdown receptions against Utah on 4.13.12. In that game against the Blaze, Smith also recorded his first career 100-yard receiving game.

WR Bobby Sewall made his first career catch, scored his first career touchdown, recorded his first career 100-yard receiving game and recorded his first career multi-touchdown game on 3.24.12 against Georgia.

WR/DB Terrance Smith recorded his first career kickoff return for a touchdown on 3.30.12 against Tampa Bay. In that game, Smith became the first player in team history to return back-to-back kickoffs for scores.

FB Rendrick Taylor scored his first career rushing touchdown and recorded his first career multi-touchdown game on 3.30.12 against Tampa Bay.

QB Omar Jacobs threw for a career-high nine touchdowns on 4.13.12 against Utah, tying the single-game franchise record in the process.

WR/DB Terrance Smith set a new career high with 309 all-purpose yards on 4.13.12 against Utah. He became the second player in team history to break the 300-yard mark in a single game.

DL Scooter Berry recovered a fumble in the end zone against New Orleans on 5.4.12, scoring his first career touchdown in the process.

DB Daylan Walker recorded his first career interception on 5.12.12 against Philadelphia.

FB Rendrick Taylor eclipsed the 50-yard threshold for the first time on 5.19.12 against Iowa. Taylor would later set a new single-game career high with 59 rushing yards against Pittsburgh on 7.20.12.

DL Scooter Berry recorded his first career two-sack game against Iowa on 5.19.12. Berry also forced a pair of fumbles in that game.

K Marco Capozzoli set a new career high with three field goals made against Orlando on 5.25.12. He also kicked a career-long 37-yard field goal in that game, and set a new personal best for field goals made in a season. Capozzoli would finish the season with 10 field goals made, a new career high and new frachise record.

WR Bobby Sewall set new career highs with 130 receiving yards and three touchdown receptions on 6.2.12 against Tampa Bay.

DB Micheaux Robinson recorded his first career interception return for a touchdown on 6.30.12 against New Orleans.

WR Josh Philpart recorded his first career catch, scored his first career touchdown and recorded his first multi-touchdown game on 7.6.12 against Milwaukee.

DB Daylan Walker scored his first career touchdown (net recovery) on 7.14.12 against Pittsburgh.

WR/DB Terrance Smith became the first player in team history to record two missed field goal returns in one game on 7.14.12 against Orlando.

QB Bernard Morris threw a career-high eight touchdown passes against Pittsburgh on 7.20.12. His nine total touchdowns in that game were also a personal best and tied a franchise record.

OB Bernard Morris threw for a career-high 59 touchdown passes in 2012, setting a new personal best in the season finale against Pittsburgh. Morris also scored a career-high 10 rushing touchdowns this season.

WR Jeron Harvey caught a career-high 13 passes against Pittsburgh on 7.20.12, setting a new franchise record with 215 career catches. In that game, Harvey also became the second player in franchise history to record 100 or more receptions in a single season. Harvey also tied a career high with four touchdown receptions in that game.

WR/DB Terrance Smith, OL/DL Jason Holman, DB Bill Alford, and MLB Aaron Robbins started all 18 regular-season games. DB LaRoche Jackson and DL Scooter Berry each appeared in all 18 games.



SITUATIONAL RECORDS

Category	All-Time	All-Time	2012	2011	2011	2010	2010
	Rea.	Post.	Reg.	Reg.	Post.	Reg.	Post.
Home	21-6	2-1	6-4	8-1	2-0	7-1	0-1
Away	15-10	1-0	4-4	6-3	1-0	5-3	0-0
Inside Florida	25-8	2-1	7-5	10-1	2-0	8-2	0-1
Outside Florida	11-8	1-0	3-3	4-3	1-0	4-2	0-0
Friday	16-6	2-1	5-2	6-2	2-0	5-2	0-1
Saturday	19-10	0-0	5-6	8-2	0-0	6-2	0-0
Monday	1-0	1-0	0-0	0-0	1-0	1-0	0-0
March April May June July August	3-3 7-3 10-2 7-5 9-3 0-0	0-0 0-0 0-0 1-0 2-1	1-2 1-2 3-1 2-3 3-0 0-0	2-1 4-0 3-0 4-0 1-3 0-0	0-0 0-0 0-0 1-0 2-0	0-0 2-1 4-1 1-2 5-0 0-0	0-0 0-0 0-0 0-0 0-0 0-1
7 PM ET Kickoff	15-7	0-0	4-5	6-1	0-0	5-1	0-0
7:30 PM ET Kickoff	3-1	0-0	1-1	2-0	0-0	0-0	0-0
8 PM ET Kickoff	16-5	2-1	4-2	6-1	2-0	6-2	0-1
8:30 PM ET Kickoff	1-0	1-0	1-0	0-0	1-0	0-0	0-0
9 PM ET Kickoff	1-1	0-0	0-0	0-1	0-0	1-0	0-0
10 PM ET Kickoff	0-2	0-0	0-0	0-1	0-0	0-1	0-0
Red Jersey White Jersey Black Jersey Camo Jersey White Pants Black Pants Red Pants Battle Red (All Red) All White All Black	15-3 15-9 4-3 2-0 18-8 6-3 11-4 6-1 7-5 2-2	2-1 1-0 0-0 1-0 1-0 1-1 1-1 1-1 0-0 0-0	3-2 4-4 2-2 1-0 0-3 4-2 6-3 2-1 0-1 1-1	5-0 6-2 2-1 1-0 8-1 2-1 3-1 2-0 2-1 1-1	2-0 0-0 0-0 1-0 1-0 1-0 1-0 1-0 0-0 0-0	7-1 5-3 0-0 10-4 0-0 2-0 2-0 5-3 0-0	0-1 1-0 0-0 0-0 0-0 0-1 0-1 0-0 0-0
Sharks Score First	23-5	2-1	7-1	8-3	2-0	8-1	0-1
Opponents Score First	13-11	1-0	3-7	6-1	1-0	4-3	0-0
Leading After 1st Quarter	19-4	1-0	5-1	7-2	1-0	7-1	0-0
Trailing After 1st Quarter	10-10	2-1	3-7	6-1	2-0	1-2	0-1
Tied After 1st Quarter	6-1	0-0	2-0	0-1	0-0	3-0	0-0
Leading at Halftime	28-6	2-1	6-1	13-3	2-0	9-2	0-1
Trailing at Halftime	6-9	1-0	3-6	1-1	1-0	2-2	0-0
Tied at Halftime	1-1	0-0	1-1	0-0	0-0	0-0	0-0
Leading After 3rd Quarter	30-2	2-1	9-0	12-1	2-0	9-1	0-1
Trailing After 3rd Quarter	4-12	1-0	1-7	1-3	1-0	2-2	0-0
Tied After 3rd Quarter	2-2	0-0	0-1	1-0	0-0	1-1	0-0
Leading 1 Min Warning	31-1	3-0	9-0	14-1	3-0	8-1	NA
Trailing 1 Min Warning	3-14	0-1	1-8	0-3	0-0	2-3	0-1
Tied 1 min Warning	2-0	0-0	0-0	0-0	0-0	2-0	0-0
Overtime	0-1	0-0	0-0	0-1	0-0	0-0	0-0
Score 30 or Less	0-1	0-0	0-1	0-0	0-0	0-0	0-0
Score 31-40	0-2	0-0	0-2	0-0	0-0	0-0	0-0
Score 41-50	7-6	0-0	3-2	0-1	0-0	4-3	0-0
Score 51-60	10-3	0-0	5-1	3-1	0-0	2-1	0-0
Score 61+	19-4	3-1	2-2	11-2	3-0	6-0	0-1
Allow 30 or Less	6-0	0-0	3-0	2-0	0-0	1-0	0-0
Allow 31-40	7-0	0-0	4-0	1-0	0-0	2-0	0-0
Allow 41-50	12-1	1-0	2-0	4-1	1-0	6-0	0-0
Allow 51-60	8-5	1-0	0-3	5-1	1-0	3-1	0-0
Allow 61+	2-10	1-1	1-5	1-2	1-0	0-3	0-1
On CW17	11-8	0-0	2-6	5-1	0-0	4-1	0-0
On NFL Network	10-1	2-1	4-0	3-0	2-0	3-1	0-1

SHARKS VS. OPPOSITION (ALL-TIME)										
Team	All Time Reg.	All Time Post.	2011 Rea.	2011 Post.	2012 Reg.	2012 Post.	Home	Away	Current Streak	Last Meeting
Alabama Vipers^	1-1	0-0	N/A	N/A	N/A	N/A	1-0	0-1	W1	7.3.10 W 62-47
Arizona Rattlers	0-2	1-0	0-1	1-0	0-0	0-0	0-1	1-1	W1	8.12.11 W 73-70
Bossier-Shreveport Battle Wings^	1-0	0-0	N/A	N/A	N/A	N/A	0-0	1-0	W1	7.24.10 W 48-20
Chicago Rush	1-0	0-0	0-0	0-0	1-0	0-0	0-0	1-0	W1	6.4.10 W 64-56
Cleveland Gladiators	4-0	0-0	1-0	0-0	2-0	0-0	3-0	1-0	W4	6.23.12 W 56-42
Dallas Vigilantes^	1-1	0-0	0-1	0-0	1-0	N/A	1-1	0-0	L1	7.9.11 L 70-75
Georgia Force^	2-2	1-0	2-0	1-0	0-2	0-0	2-1	1-1	L2	6.9.12 L 39-56
Iowa Barnstomers	2-0	0-0	1-0	0-0	1-0	0-0	2-0	0-0	W2	5.19.12 W 55-19
Kansas City Command^	1-1	0-0	0-1	0-0	1-0	0-0	0-0	1-1	W1	3.16.12 W 52-28
Milwaukee Mustangs^	2-0	0-0	1-0	0-0	1-0	0-0	2-0	0-0	W2	7.6.12 W 50-32
New Orleans VooDoo	3-1	0-0	2-0	0-0	1-1	0-0	2-0	1-1	L1	6.30.12 L 55-65
Oklahoma City Yard Dawgz^	1-0	0-0	N/A	N/A	N/A	0-0	0-0	1-0	W1	4.3.10 W 54-38
Orlando Predators	5-1	1-1	2-0	1-0	2-0	0-0	4-1	2-1	W5	7.14.12 W 48-30
Philadelphia Soul	1-2	0-0	1-0	0-0	0-2	0-0	0-1	1-1	L2	6.16.12 L 27-62
Pittsburgh Power	2-0	0-0	1-0	0-0	1-0	0-0	0-0	2-0	W2	7.20.12 W 64-39
San Jose SaberCats	0-1	0-0	0-1	0-0	0-0	0-0	0-0	0-1	L1	7.1.11 L 70-83
Spokane Shock	2-2	0-0	1-0	0-0	0-1	0-0	2-1	0-1	L1	4.28.12 L 48-56
Tampa Bay Storm	5-1	0-0	2-0	0-0	1-1	0-0	3-0	2-1	W1	6.2.12 W 71-61
Tulsa Talons*	1-0	0-0	0-0	0-0	N/A	N/A	1-0	0-0	W1	5.1.10 W 62-60
Utah Blaze	1-1	0-0	0-0	0-0	0-1	0-0	0-1	1-0	L1	4.13.12 L 67-75
Sharks vs. American Conference	28-8	3-1	12-0	2-0	8-6	0-0	18-3	12-5	W3	7.20.12 @ Pittsburgh
Sharks vs. National Conference	8-8	1-0	2-4	1-0	2-2	0-0	5-3	4-5	W1	5.19.12 vs. Iowa
Sharks vs. South Division	16-6	2-1	8-0	2-0	4-4	0-0	12-2	6-5	W1	7.14.12 vs. Orlando
Sharks vs. Southwest Division^	4-0	0-0	N/A	N/A	N/A	N/A	2-0	2-0	W4	7.24.10 vs. Shrevepo
Sharks vs. East Division	8-2	0-0	4-0	0-0	4-2	0-0	4-1	4-1	W3	7.20.12 @ Pittsburgh
Sharks vs. Central Division	3-2	0-1	1-2	0-1	2-0	0-0	2-0	1-2	W2	5.19.12 vs. Iowa
Sharks vs. Midwest Division^	2-0	0-0	N/A	N/A	2-0	0-0	1-0	1-0	W2	6.4.10 @ Chicago
Sharks vs. West Division	3-6	1-0	1-2	1-0	0-2	0-0	2-3	2-3	L2	4.28.12 vs. Spokane
Sharks vs. Teams with a winning reco		3-0	6-1	3-0	5-1	0-0	10-2	4-2	W4	8.12.11 @ Arizona
Sharks vs. Teams with a losing record Sharks vs. Teams with a .500 record	d 11-4 3-2	0-0 0-1	7-2 1-1	0-0 0-0	4-2 2-1	0-0 0-1	5-0 3-1	6-4 1-1	L2 W1	7.15.11 @ Kansas Cit 4.16.11 @ Pittsburgh

<u>Notes</u>

2013 opponents listed in bold

^Indicates team/division not currently active in AFL

*Team now located in San Antonio, Texas

SHARKS ALL-TIME INDIVIDUAL AWARDS

UBU Sports Head Coach of the Year

2010 - Les Moss

Russell Athletic Offensive Player of the Year

2011 - Aaron Garcia

All-Arena First Team

2011 - QB Aaron Garcia

- 2011 DB Micheaux Robinson
- 2011 OL Randy Degg

2012 - MLB Aaron Robbins

All-Arena Second Team

2010 - DB Micheaux Robinson

2011 - DL Derrick Summers

2012 - DL Scooter Berry

SHARKS ALL-TIME LONGEST STREAKS

Longest Winning Streak

13 Games* - March 18, 2011 to July 1, 2011

Longest Losing Streak

3 Games - 2x, most recently March 24, 2012 to April 21, 2012

Longest Winning Streak vs. Single Opponent

5 Games - vs. Orlando^ (2011-Present)

- * All-time AFL single-season record
- ^ Streak active entering 2013 season, includes postseason

SHARKS VS. OPPOSITION (ALL-TIME)

*Denotes	playoff	game
----------	---------	------

*Denotes playoff game			
Alabama Vipers (2010) at Alabama vs Alabama Regular Season: Home: Away:	4.9.10 7.3.10 1-1 1-0 0-1	L W	49-63 62-47
Arizona Rattlers (1992-F vs Arizona at Arizona at Arizona* Regular Season: Playoffs: Home (Reg.): Away (Reg.): Away (Playoffs):	Present) 6.26.10 3.12.11 8.12.11 0-2 1-0 0-1 0-1 1-0	L L W	50-66 52-55 73-70
Bossier-Shreveport Battl at Bossier-Shreveport Regular Season: Away:	e Wings (2 7.24.10 1-0 1-0	010) W	48-20
Chicago Rush (2001-Pres at Chicago Regular Season: Away:	sent) 6.4.10 1-0 0-1	W	64-56
Cleveland Gladiators (20 vs Cleveland vs Cleveland at Cleveland vs Cleveland Regular Season: Home: Away:	08 , 2010-P 5.22.10 4.23.11 4.21.12 6.23.12 4-0 3-0 1-0	resent) W W W W	46-44 56-42 54-49 56-42
Dallas Vigilantes (2010 - vs Dallas vs Dallas Regular Season: Home:	11) 5.14.10 7.9.11 1-1 1-1	W L	70-49 70-75
Georgia Force (2002-200 vs Georgia at Georgia vs Georgia* vs Georgia at Georgia vs Georgia Regular Season: Playoffs: Home: Away:	D8, 2011-20 3.18.11 5.21.11 8.8.11 3.24.12 6.9.12 7.28.12 2-0 1-0 2-1 1-1	012) W W W L L W	71-57 62-55 64-55 41-69 39-56 58-56
Iowa Barnstormers (201 vs Iowa vs Iowa Regular Season: Home:	0-Present) 5.13.11 5.19.12 2-0 2-0	W W	79-27 55-19
Kansas City Command (2 at Kansas City at Kansas City Regular Season: Away:	2011-2012) 7.15.11 3.16.12 1-1 1-1	L W	48-49 (OT) 52-28

Milwaukee Mustangs (19 vs Milwaukee vs Milwaukee Regular Season: Home:	994-2001, 2 6.18.11 7.6.12 2-0 2-0	011-201 W W	2) 62-47 50-32
New Orleans VooDoo (20 vs New Orleans at New Orleans vs New Orleans at New Orleans Regular Season: Home: Away:	004-2008, 2 3.26.11 6.3.11 5.4.12 6.30.12 3-1 2-0 1-1	2011-Pre W W U L	sent) 64-33 62-55 41-37 55-65
Oklahoma City Yard Daw at Oklahoma City Regular Season: Away:	gz (2010) 4.3.10 1-0 1-0	W	54-38
Orlando Predators (1991 vs Orlando at Orlando vs Orlando* vs Orlando at Orlando vs. Orlando vs. Orlando vs. Orlando Regular Season: Playoffs: Home (Reg.): Away (Reg.): Home (Playoffs):	-Present) 4.16.10 6.18.10 8.6.10 4.30.11 6.11.11 7.29.11 5.25.12 7.14.12 5-1 1-1 3-0 2-1 1-1	W L W W W W	57-31 48-70 69-73 76-55 68-67 63-48 55-37 48-30
Philadelphia Soul (2004- at Philadelphia at Philadelphia vs Philadelphia at Philadelphia Regular Season: Home: Away:	2008, 201 5.6.11 5.12.12 6.16.12 8.3.12 1-2 0-1 1-1	l -Presen t W L L L	t) 58-42 38-56 27-62 34-89
Tampa Bay Storm (1987) at Tampa Bay vs Tampa Bay at Tampa Bay vs Tampa Bay at Tampa Bay vs Tampa Bay Regular Season: Home: Away:	Present) 5.7.10 7.17.10 4.1.11 6.25.11 3.0.12 6.2.12 5-1 3-0 2-1	W W W L W	46-43 49-47 54-30 66-41 69-71 71-61
Pittsburgh Power (2011- at Pittsburgh vs Pittsburgh Regular Season: Away:	Present) 4.16.11 7.20.12 2-0 2-0	W W	65-40 64-39
San Jose SaberCats (199 at San Jose Regular Season: Away:	5-2008 , 20 7.1.11 0-1 0-1	11-Prese L	e nt) 70-83

93

SHARKS VS. OPPOSITION (ALL-TIME)

*Team now located in San Antonio, Texas

Spokane Shock (2010-Pr at Spokane vs Spokane vs Spokane vs Spokane Regular Season: Home: Away:	esent) 5.29.10 7.30.10 7.22.12 4.28.12 2-2 2-1 0-1	L W W L	57-67 64-49 75-56 48-56
Tulsa Talons (2010-Pres e vs Tulsa Regular Season: Home: Away:	ent) ^ 5.1.10 1-0 1-0 0-1	W	62-60
Utah Blaze (2006-Preser at Utah vs Utah Regular Season: Home: Away:	7.10.10 4.13.12 1-1 0-1 1-0	W L	67-56 67-75



BY NUMBER

<u>#1</u>

Micheaux Robinson (2010-11) Daylan Walker (2012)

#2 Bill Alford (2010-12) #3

Jeron Harvey (2010-12)

#4 Irving Campbell (2010) Omar Jacobs (2011-12)

#5

Dee Webb (2010) Jeff Hughley (2011) Bobby Sewall (2012)

#6

Tremaine Neal (2010) Charles Frederick (2010) LaRoche Jackson (2011-12)

#7

Patrick Bugg (2010) Massimo Scaccia (2010) Todd Hammel (2010) Marco Capozzoli (2011-12)

#8

Aaron Garcia (2010-11) Aaron Robbins (2012)

<u>#9</u>

Justin Parrish (2010-11) Bryan Evans (2012)

<u>#10</u> Jason Willis (2010)

Terrance Smith (2011-12) #11

Jason Perry (2010) Charlie Hunt (2011-12)

<u>#12</u>

Etu Molden (2010) Aaron Robbins (2011) Chris Leak (2012) Collin Drafts (2012)

#14

Bernard Morris (2010, 2012) Chris Kuck (2011) Kevin Concepcion (2011)

<u>#15</u>

Jomo Wilson (2010-11) David Howard (2012)

<u>#18</u>

Dallas Baker (2010) Bobby Williams (2011) Shamar Graves (2012)

#19

Sale' Key (2010-11) V'Keon Lacey (2012) Josh Philpart (2012)

<u>#20</u>

RaJohn Myles (2010) Jerry Brown (2011) Rendrick Taylor (2012)

#21

Lamar Morgan (2010) Antonio Smith (2010) JaVonte Holmes (2011-12)

#22

Paul Edinger (2010) Jamarko Šimmons (2011-12) <u>#31</u> Kirby Griffin (2010-11) Ailao Eliapo (2012) Julian Hartsell (2012)

#34 David Richardson (2011) John Striefsky (2012)

#43 Mike Lucian (2010) Melvin Jenkins (2011) Jimmy Saddler-McQueen (2012)

#44 Neefy Moffett (2010) Derrick Summers (2011-12) Jabari Fletcher (2012)

<u>#45</u> Neil Purvis (2010) Broderick Stewart (2011) Brant Clouser (2012)

#48 Eric Davis (2012) Dayon Benson (2012) Brant Clouser (2012)

<u>#56</u> Vladimir Richard (2011-12) Henry Taylor (2010) <u>#66</u>

Isaac Morales (2010-12) #74

Jacob Hobbs (2011) Josh Vernon (2012)

<u>#77</u> James Clark (2010) Richard Clebert (2011) Michael Ola (2012)

#78 Qasim Mitchell (2011) Jason Thomas (2011-12)

<u>#92</u> Jeff Littlejohn (2010) Richard Washington (2011) Scooter Berry (2012)

<u>#94</u>

Randy Degg (2010-11) T.J. Langley (2012) Andre Caroll (2012)

#95

Callahan Bright (2010) Ventrell Jenkins (2011) Jeff Littlejohn (2012)

#99 Courtney Young (2010) Jason Holman (2011-12)

BY NAME

Α Bill Alford (2010-12)

в

Dallas Baker (2010) Dayon Benson (2012) Scooter Berry (2012) Bryon Bishop (2011) Callahan Bright (2010) Jerry Brown (2011) Patrick Bugg (2010)

Irving Campbell (2010) Marco Capozzoli (2011-12) Andre Caroll (2012)

James Clark (2010) Richard Clebert (2011) Kevin Concepcion (2011)

SHARKS ALL-TIME ROSTER

Eric Davis (2012) Randy Degg (2010-11) Collin Drafts (2012)

Paul Edinger (2010) Ailao Eliapo (2012) Bryan Evans (2012)

Jabari Fletcher (2012) Charles Frederick (2010)

Aaron Garcia (2010-11) Shamar Graves (2012) Kirby Griffin (2010-11)

Н

Todd Hammel (2010) Julian Hartsell (2012) Jeron Harvey (2010-12) Mike Hicks (2011) Jacob Hobbs (2011) Jason Holman (2011-12) JaVonte Holmes (2011-12) David Howard (2012) Jeff Hughley (2011) Charlie Hunt (2011-12)

LaRoche Jackson (2011-12) Omar Jacobs (2011-12) Melvin Jenkins (2011) Ventrell Jenkins (2011)

Sale' Key (2010-Present)

L V'Keon Lacey (2012) T.J. Langley (2012) Chris Leak (2012) Jeff Littlejohn (2010) Mike Lucian (2010)

Μ

Qasim Mitchell (2011) Neefy Moffett (2010) Etu Molden (2010) Isaac Morales (2010-12) Lamar Morgan (2010) Bernard Morris (2010, 2012) RaJohn Myles (2010)

Ν Tremaine Neal (2010)

Ο

Michael Ola (2012)

Justin Parrish (2010-11) Josh Philpart (2012) Neil Purvis (2010)

R

Vladimir Richard (2011-12) David Richardson (2011) Micheaux Robinson (2010-12) Aaron Robbins (2011-12)

Jimmy Saddler-McQueen (2012) Massimo Scaccia (2010) Bobby Sewall (2012) Jamarko Simmons (2012) Antonio Smith (2010) Terrance Smith (2011-12) Broderick Stewart (2011)

John Striefsky (2012) Derrick Summers (2011-12) т

M

N

R

Ι

v

w

Υ

Marshall (1) Michigan State (1)

Montana (1)

Northwood (1)

Penn State (1)

Rutgers (1)

Oregon (1)

Montclair State (1)

Otterbein (OH) (1)

Sacramento State (1)

South Carolina State (1)

Tennessee-Chattanooga (1)

Texas A&M-Kingsville (1)

Texas Christian (1)

Valdosta State (1)

Virginia State (1)

Washington (1)

Wyoming (2)

Western Michigan (1)

Youngstown State (1)

Winston-Salem State (1)

Vanderbilt (2)

Villanova (1)

San Diego State (1)

San Jose State (1)

South Carolina (1)

Tennessee (1)

Toledo (1)

Stephen F. Austin (1)

North Carolina A&T (1)

Middle Tennessee State (1)

Henry Taylor (2010) Rendrick Taylor (2012) Jason Thomas (2011-12) V

Josh Vernon (2012)

W

Daylan Walker (2012) Richard Washington (2011) Dee Webb (2010) Bobby Williams (2011) Jason Willis (2010)

Courtney Young (2010)

BY SCHOOL

Alabama-Birmingham (1)

Angelo State (1) Appalachian State (1) Arkansas-Pine Bluff (1) Arkansas State (1) Arkansas Tech (1) Averett (1) Avila (1)

Bowling Green State (1) Brown (2)

Clark Atlanta (2)

Clemson (1)

Delaware (1)

Florida (3)

Georgia (1)

Hampton (2)

Houston (1)

Illinois (1)

Indiana (1)

Idaho State (1)

Jacksonville (1)

Kent State (1)

Louisiana-Lafayette (1)

Kentucky (1)

Delaware State (1)

Eastern Michigan (1)

Eastern Oregon (1)

Florida State (2)

Georgia Southern (1)

Cal-PA(1)

E

G

н

Catawba (1) Central State (1) Charleston Southern (1)



LEAGUE INFORMATION



AFL COVERAGE MAP





Jerry B. Kurz returns for his 27th season of Arena Football and fourth season as the AFL's Commissioner. Out-tenured only by the creator of Arena Football, Jim Foster, Kurz has dedicated his life to furthering the sport with a strong business ethic and core values meant to bring the highest quality product to the ever-growing fan base of Arena Football fans.

In his time as the president of the af2, the League saw extensive growth in small-to-midsized markets, building an extremely dedicated fan base across the country. That foundation helped to fuel the return of the Arena Football League in 2010 after a year on hiatus due to financial instability. Kurz and a group of enthusiastic investors arranged the acquisition of the AFL's assets in bankruptcy court in late 2009 and revived the League in early 2010, fulfilling the promise that Arena Football would be played in 2010.

Kurz has also served as the AFL's Vice President of International Development, where he was in charge of the League's international exposure. During his tenure, he was responsible for administering the H3 Visa program, allowing international players to play for AFL teams stateside. He also arranged and executed all internationally played games for the Arena Football League.

Arena Football isn't Kurz's only claim to fame. He is also a founding member of Gridiron Enterprises, Inc., a sports consulting firm based out of Chicago. Gridiron Enterprises, consisting of Kurz, Foster and attorney William Niro, is the original founder of the AFL. Kurz has been a player, coach, general manager and owner during his lifelong involvement with the game of football. He is also a member of four football Halls of Fame, including membership in the first class of the Arena Football Hall of Fame as well as membership in the arenafootball2 Hall of Fame.

Kurz attended the University of Oklahoma as an undergraduate and later earned his Juris Doctor Degree at Northern Illinois. Kurz is a licensed attorney in Illinois and operated a law firm with his wife, Kathryn Hall, for 20 years. Jerry and his wife, Kathryn, have one son named Matthew, who currently serves as the Director of Player Personnel for the AFL.





Christie Cook Vice President ccook@arenafootball.com

Sarah Gomez Chief Financial Officer sgomez@arenafootball.com

Joe Kleinsmith Senior Director of Football Operations jkleinsmith@arenafootball.com

Adam J. Robbins Senior VP, Corporate Partnerships arobbins@arenafootball.com

Anthony Herron

VP of Broadcast, Communications & Branding aherron@arenafootball.com

Matt Watson

Director of Workers Compensation Administration mwatson@arenafootball.com

> **B.J. Pickard** *Director of Communications* bjpickard@arenafootball.com

Mallory Treleaven Manager of Team and Media Services mtreleaven@arenafootball.com

Wesley Friedman Staff Attorney

wfriedman@arenafootball.com





"To serve our community with pride and passion as a quality example of individual and team excellence on the field, in the office, at the arena and within the community by consistently exceeding our customers' expectations by demonstrating the highest character, appreciation and respect for our game, customers, teammates and partners as a cost-effective and visionary organization providing a total entertainment experience."

FARS' BILL OF RIGHTS

In furtherance of our Mission Statement, we, the players, coaches, officials, staff and owners of the AFL are thankful to the Fans that we serve, appreciate their support and dedicate ourselves collectively to protecting their rights as the greatest sports and entertainment Fans in the world.

We believe that every Fan is entitled to a wholesome environment for guests and family members, free of violence, profane gestures and language or rude and invasive behavior that could in any way interfere with a first-class entertainment experience.

We believe that every Fan demands that we maintain absolute respect for the game of Arena Football and maintain the integrity of the finest of fair competition at all times.

We believe that every Fan deserves our very best effort on a consistent basis, on every play on the field, every action in the stands, every call to our office, and every involvement in our community.

We believe that every Fan is entitled to a total entertainment experience at an affordable cost for all members of the family from the time they arrive at the arena to the time they depart.

We believe that every Fan should receive the very best in competitive football, entertainment, merchandise, food and beverage for their purchasing power.

We believe that every Fan is entitled to interact with and have access to players and coaches for autographs and conversation in recognition of their support at every game.

We believe that Fans are entitled to fast, accurate, and complete information about our players, coaches, league, games, and performance.

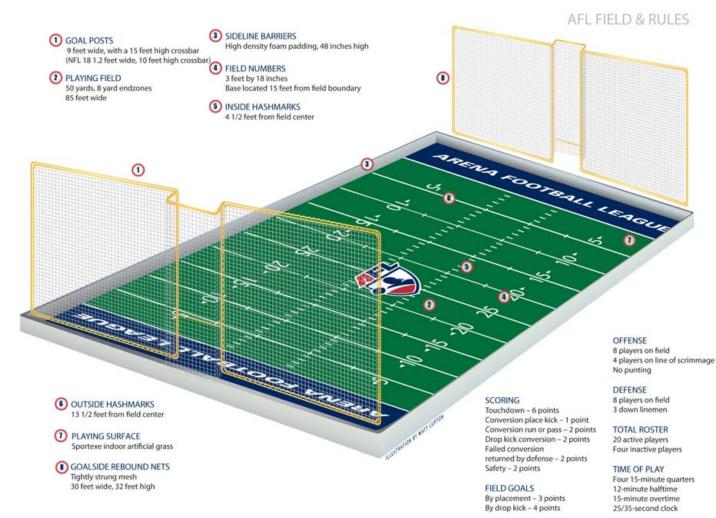
We believe that Fans expect the Arena Football League to be comprised of gentlemen and ladies who are examples and role models for youth, free of physical violence, drugs, alcohol, and gambling abuse.

We believe that Fans expect us to honor our country and to be involved in our communities to make contributions for a better, safer, and more positive place to live.

We believe that Fans should know that we are committed to serve and not to be served, to give and not to just take, and to inspire and encourage people to higher levels of personal and professional achievement, growth, maturity, and respect for each other.



RULES OF THE GAME



FIELD

• An indoor padded surface 85 feet wide and 50 yards long with eight-yard end zones.

• Goal posts are nine feet wide with a crossbar height of 15 feet (NFL goal posts are 18-1/2 feet wide with the crossbar at 10 feet).

• The goal-side rebound nets are 30 feet wide by 32 feet high. The bottoms of the nets are eight feet above the ground.

• Sideline barriers are 48 inches high and made of high-density foam rubber. EQUIPMENT

• The official football is the same size and weight as the National Football League ball. Each ball is manufactured by Spalding, a division of Russell Corporation.

PLAYERS AND FORMATIONS

• Eight players on the field; 21-man active roster; three-man inactive roster. • Players may play both offense and defense.

- Substitution: Coaches are permitted to substitute players at will.
- Four (4) offensive players must line up on the line of scrimmage.

• Three (3) defensive players must be down linemen (in a three- or four-point stance). One linebacker may blitz on either side of the center. Alignment is two-or-more yards off the line of scrimmage. No stunting or twisting.

• Offensive motion: One receiver may go in forward motion before the snap. TIMING

• Four 15-minute quarters with a 15-minute halftime. . The clock stops for out-of-bounds plays or incomplete passes only in

the last minute of each half and when the referee deems it necessary for penalties, injuries or timeouts.

• Each team is allowed three (3) timeouts per half.

MOVEMENT OF THE BALL AND SCORING

. Four downs are allowed to advance the ball 10 yards for a first down, or to score.

• Six points for a touchdown.

• One point for a conversion by place kick after a touchdown, two (2) points for a conversion by drop kick and two (2) points for a successful run or pass after a touchdown.

• Three points for a field goal by placement or four (4) points for a field goal by drop kick.

• Two (2) points for a safety.

KICKING

• Kickoffs are from the goal line. Kickers may use a one-inch tee.

· Punting is illegal. On fourth down, a team may go for a first down, touchdown or field goal.

• The receiving team may field any kickoff or missed field goal that rebounds off the net.

 Any untouched kickoff, which is out of bounds, will be placed at the 20yard line or the place where it went out-of-bounds, whichever is more advantageous to the receiving team.

PASSING

· Receivers must have one foot inbounds for a catch. A forward pass that rebounds off the rebound net or sideline barrier is a live ball and is in play until it touches the playing surface.

OVERTIME RULES

• Overtime periods are 15 minutes for both the regular season and the playoffs.

• Each team gets one possession to score. If, after each team has had one possession, one team is ahead, that team wins. If the teams are tied after each has had a possession, the next team to score wins.

GLOSSARY OF TERMS

BALL IN THE STANDS

When a ball is thrown or bounces into the seats surrounding the playing field, the "lucky" fan that catches the ball keeps it.

DROP KICK

A drop-kicked FG is worth 4 points. A drop-kicked extra point is worth 2 points. Spokane Shock kicker Taylor Rowan was the last man to connect on a two-point dropkick (7/22/2011 vs. Jacksonville).

FANS

More than 26 million fans have experienced an AFL game in the League's 24-year history. Last year, in 2011, the AFL drew 1,338,544 fans in the regular season.

IRONMAN

Signifies participants playing both offense and defense.

"MAC" AND "JACK" LINEBACKERS

"Mac" may rush the QB straight on without stunting, twisting or dropback coverage. "Jack" must stay within an imaginary box behind the line of scrimmage. Either LB may cover the fullback or tight end.

OFFENSIVE MOTION

Unlike stadium-played football, one offensive back may go into forward motion prior to the snap of the ball.

OVERTIME

Arena Football has a unique overtime rule. If a contest is tied after regulation, teams will play a 15-minute overtime. Each team will have one opportunity to score. If, after each team has had one chance to score, the game is tied, the first team to score is crowned the winner.

REBOUND NETS

Goal-side rebound nets extend outward from each upright. The nets are 30-feet wide, 32-feet high and extend to 40 feet above the playing surface. The bottom bars of the frames are positioned eight feet above the surface. The "scoring area" is nine-feet wide and 15-feet high. Nets are stretched taut so that a missed kick attempt will rebound off the net and back into the field of play. Once the ball caroms off the net, it's live.

SIDELINE BARRIERS

Similar to the sideboards that surround a hockey rink, the sideline barrier encircles the playing surface. The barrier is made of a high-density foam pad, measuring four inches thick.

STUNTING OR TWISTING

When a defensive lineman is rushing the passer, there's no "stunting" or "twisting". In other words, linemen are required to power past offensive linemen.

TIGHT END

One offensive lineman must declare himself a tight end prior to the snap by simply raising his arm and "declaring" himself a tight end. The Mac (rush-eligible) linebacker must line-up on the opposite side of the center from the tight end.

TWO-WAY PLAYERS

One of the most "throwback" features of the Arena Football League is the fact that the game features eight-on-eight football, where at times, some players will play both offense and defense.

MISCELLANEOUS INFORMATION

ROSTER LIMITS

From the first day the League allows the signing of free-agent players until the first league-sanctioned cut-down date, teams are prohibited from having more than 35 players on their roster. Players listed on the active list or free-agent signees are considered eligible to be counted for the 35-man roster.

Teams will be required to reduce their active lists to 28 players by 5 p.m. CST 14 days before the first regular season game and to 24 players by 5 p.m. CST seven days before the first regular season game.

Each team may maintain a maximum 20-player roster and 4-player practice squad during the season. In a documented emergency, a team may add an emergency kicker to their roster, no later than one hour before kickoff.

TRADES

The trading period began on November 5, 2012 and will end at 5 p.m. CST on Monday, June 10, 2013. Upon reporting to his new team, each traded player must pass the physical given by his new team. Failure to pass the physical and/or failure to report will nullify the trade.

RESERVE LISTS

The reserve list of each team consists of the following categories; retired, refused to report, left squad, injured reserve, injured exempt, team suspended, league suspended, other league exempt and physically unable to perform.

INJURED RESERVE

A player who is placed on injured reserve list must remain on injured reserve for a minimum of four weeks. Training camp weeks will not count against that total. Teams activating players from their injured reserve list must do so no less than 24 hours prior to that team's game.

KEY 2013 CALENDAR DATES

March 1	Players may report for physicals and meetings only
March 2	1st day of camp. No pads.
March 4	1st day of full pad practice
March 9	28-man rosters due at 6 p.m.
March 16	Training camp end (24 man roster due at 6 p.m.)
March 23	Regular Season begins
June 10	Trade deadline
July 1	Future considerations must be completed
July 21	End of season reassignment begins
July 27	Regular season ends
August 2	PLAYOFFS - First Round
August 10	PLAYOFFS - Conference Championships
August 17	ArenaBowl XXVI





AFL TEAM CAPSULES



NEW ORLEANS VOODOO

AMERICAN CONFERENCE

YEARS IN LEAGUE:

2012 RECORD:

TEAM COLORS:

TEAM OFFICE: 1515 Poydras St. Suite 100 New Orleans, LA 70112

New Orleans Arena 1501 Girod St. New Orleans, LA 70113

FOOTBALL OPERATIONS

Head Coach Special Teams Coordinator/Line Coach Defensive Coordinator Interim General Manager/Dir. of Football Operations Equipment Manager Head Athletic Trainer Football Operations Assistant

FRONT OFFICE

Vice President of Ticketing and Operations Director of Business Development Director of Media Relations Director of Marketing

6th 8-10, 3rd in South Division Purple, Black and Red PHONE: 504-875-3900 FAX: 504-875-3906

SOUTH CONFERENCE

WEB: www.aflvoodoo.com

Phone: 504-587-3663

Pat O'Hara Doug Miller Nick Ward Gary Gussman Matt Luwe Patrick Maloney Jareth LaBorde

Jason Coffel Cherry Blackwell Hayley Asaro Casey Schreiber

ORLANDO PREDATORS

AMERICAN CONFERENCE

YEARS IN LEAGUE:

2012 RECORD: **TEAM COLORS:**

TEAM OFFICE: 302 S. Graham Ave. Orlando, FL 32083

Amway Arena 600 W. Church St. Orlando, FL 32801

FOOTBALL OPERATIONS

Head Coach Associate Head Coach Equipment Manager **Director of Sports Medicine** Head Athletic Trainer

FRONT OFFICE

2013 PREDATORS SCHEDULE

Managing Partner Chief Operating Officer Director of Business Operations Director of Coporate Sales Director of Media Relatons **Business Development Specialist** Senior Ticket Representative Ticket Manager

Brett Bouchy Darrell Harbin Chris Tamburrellii Michele Tamburrelli Johanna Kimberley Jack Benigno Dan Skokan

Scot O'Farell

SOUTH DIVISION

Black and Red

Doug Plank

Tim Marcum

Joel Johnson

Kevin Mercuri

Tom Dillard

4-14, 5th in South Division

PHONE: 407-648-4444

WEB: www.orlandopredators.com

FAX: 407-839-4877

Phone: 407-849-2000

21st

2013 VOODOO SCHEDULE

Week	Opponent	Day	Time	Week	Opponent	Day	Time
1	ORLANDO	Sun.	4:00	1	@ New Orleans	Sun.	4:00
2	IOWA	Sat.	7:00	2	@ San Jose	Fri.	10:30
3	BYE			3	PHILADELPHIA	Sat.	7:30
4	@ Jacksonvile	Fri.	8:00	4	BYE		
5	PITTSBUR <mark>G</mark> H	Fri.	8:30	5	TAMPA B <mark>AY</mark>	Fri.	7:30
6	SAN JOSE	Sat.	8:00	6	@ Arizo <mark>na</mark>	Sun.	6:00
7	@ Tampa Bay	Sat.	7:30	7	@ Pittsburgh	Sat.	7:00
8	@ lowa	Sat.	8:05	8	@ Spokane	Sat.	10:00
9	@ Spokane	Fri.	10:00	9	@ Philadelphia	Sat.	7:00
10	CHICAGO	Sat.	9:00	10	JACKSONVILLE	Sat.	7:30
11	CLEVELAND	Sat.	8:00	11	CHICAGO	Sat.	7:30
12	@ Philadelphia	Sat.	7:05	12	@ Tampa Bay	Sat.	7:30
13	TAMPA BAY	Sat.	8:00	13	CLEVELAND	Sat.	7:30
14	SAN ANTONIO	Sat.	8:00	14	PITTSBURGH	Sat.	7:30
15	@ Pittsburgh	Sat.	7:00	15	@ Jacksonville	Sat.	7:00
16	@ Utah	Sat.	9:00	16	ARIZONA	Sat.	7:30
17	@ Arizona	Fri.	9:00	17	IOWA	Sat.	7:30
18	JACKSONVILLE	Sat.	8:00	18	@ Cleveland	Sat.	7:00 _M
19	@ Orlando	Sat.	7:30	18	NEW ORLEANS	Sat.	7:30



TAMPA BAY STORM CLEVELAND GLADIATORS AMERICAN CONFERENCE SOUTH DIVISION AMERICAN CONFERENCE EAST DIVISION YEARS IN LEAGUE: YEARS IN LEAGUE: 22nd 13th 2012 RECORD: 8-10, 4th in South Division 2012 RECORD: 8-10, 2nd in East Division Blue, White and Gold TEAM COLORS: TEAM COLORS: Red, Black and Gray TAMPA TEAM OFFICE: PHONE: 813-276-7300 TEAM OFFICE: PHONE: 216-420-2672 FAX: 813-307-5902 401 Channelside Dr. One Center Ice FAX: 216-420-2298 Tampa, FL 33602 WEB: www.tampabaystorm.com Cleveland, OH 44115 WEB: www.clevelandgladiators.com Tampa Bay Times Forum Phone: 813-301-6500 Qiuicken Loans Arena PHONE: 216-420-2000 401 Channelside Dr. One Center Court Tampa, FL 33602 Cleveland, OH 44115 FOOTBALL OPERATIONS Head Coach Steve Thonn FOOTBALL OPERATIONS Head Coach Dave Ewart Assistant Coach Mike Smith Director of Player Personnel Ron Selesky Offensive Coordinator Lawrence Samuels Defensive Backs Coach Doug Kay Equipment Assistant Giovanni Di Siena Chris Hovan Defensive Line Coach Athletic Trainer Dean Taylor, MA, ATC Jeff Gooch Vice President of Football Operations Director of Player Personnel Dave Wilson FRONT OFFICE Majority Owner Dan Gilbert President of Business Operations FRONT OFFICE Kerry Bubolz Owner & Chairman Jeff Vinik Chief Executive Officer Len Komoroski Bernie Kosar Special Advisor

Chief Executive Officer President **Chief Operating Officer** Media Relations Manager Marketing Manager Director of Digital & Social Media Director of Ticket Operations

Tod Leiweke Derrick Brooks Steve Griggs Jim Robinson Kelsey Carlson James Royer Jim Mannino

2013 GLADIATORS SCHEDULE

Sr. Director of Marketing & Community Relations

Coordinator of Marketing & Game Presentation

Sr. Director of Ticket Sales & Service

Director of Group Sales & Inside Sales

Week	Opponent	Day	Time
1	JACKSONVILLE	Sat.	7:30
2	CLEVELAND	Sat.	7:30
3	@ Utah	Sat.	10:00
4	SAN ANTONIO	Fri.	8:00
5	@ Orlando	Fri.	7:30
6	@ Spokane	Sat.	10:00
7	NEW ORLEANS	Sat.	7:30
8	@ San Jose	Sat.	10:30
9	@ Pittsburgh	Sat.	7:00
10	PHILADELPHIA	Sat.	7:30
11	@ lowa	Sat.	8:05
12	ORLANDO	Sat.	7:30
13	@ New Orleans	Sat.	8:00
14	CHICAGO	Sat.	7:30
15	BYE		
16	SPOKANE	Sat.	7:30
17	@ San Antonio	Sat.	8:30
18	PITTSBURGH	Sat.	7:30
19	@ Jacksonville	Sat.	7:00

2013 STORM SCHEDULE

Week	Opponent	Day	Time
1	SPOKANE	Sun.	1:00
2	@ Tampa Bay	Sat.	7:30
3	JACKSONVILLE	Sat.	7:00
4	BYE		
5	@ Philadelphia	Sat.	7:05
6	UTAH	Sat.	7:00
7	@ San Jose	Sat.	10:30
8	CHICAGO	Sat.	7:00
9	SAN ANTONIO	Sat.	7:00
10	@ Pittsburgh	Sat.	7:00
11	@ New Orleans	Sat.	8:00
12	IOWA	Fri.	7:30
13	@ Orlando	Sat.	7:30
14	@ Jacksonville	Sat.	7:00
15	PHILADELPHIA	Sat.	7:00
16	PITTSBURGH	Sat.	7:00
17	@ Chicago	Sat.	8:00
18	ORLANDO	Sat.	7:00
19	@ Utah	Sat.	9:00



Pam Frasco

Jeffrey Bowler

Ben Harrison

Matt Kalister

PHILADELPHIA SOUL

PITTSBURGH POWER

2013 POWER SCHEDULE

AMERICAN CONFERENCE	EAST DIVISON	AMERICAN CONFERENCE	EAST DIVISON
YEARS IN LEAGUE:	9th	YEARS IN LEAGUE:	3rd
2012 RECORD:	15-3, 1st in East Division	2012 RECORD:	5-13, 4th in East Division
TEAM COLORS:	Blue and Gray	TEAM COLORS:	Black and Gold
TEAM OFFICE: 1635 Market St., 17th Floor Philadelphia, PA 19103	PHONE: 215-636-0700 WEB: www.philadelphiasoul.com	TEAM OFFICE: One PPG Place, Suite 2370 Pittsbugh, PA 15222 WEB:	PHONE: 412-697-1239 FAX: 412-697-0997 www.pittsburghpowerfootball.com
Wells Fargo Center 3601 S. Broad St. Philadelphia, PA 19148	PHONE: 215-336-3600	CON <mark>SOL Energy Center</mark> 1001 Fifth Ave. Pittsburgh, PA 15219	Phone: 412-642-1800
FOOTBALLO		FOOTBALL OPER	ATIONS
Head Coach Assistant Coach	Clint Dolezel Darrin Kenney	Head Coach Offensive Coordinator	Derek Stingley Mike Tomczak
Equipment Manager	Brandon Mango	Line Coach	John Sikora
Head Athletic Trainer	Lemar Mosley	Assistant Coach	Brian Basile
Mike Shinefeld	Football Operations Assistant	Director of Football Operations	Justin Gould
Head Scout	Lou Russo	Brad Wittke	Director of Player Personnel
FRONT	OFFICE	FRONT OFFI	CE
Majority Owner	Craig A. Spencer	Owner/Chief Executive Officer	Matt Shaner
Majority Owner	Ron Jaworski	Owner	Lynn Swann
Vice President/Chief Operating Officer	John Adams	Owner	Lance Shaner
General Manager	Thomas Goodhines	President	Peter Hill
CIO	Greg Strickland	General Manager/Chief Operating Officer	Michael Gorham
Director of Operations	Sara Kalman	Chief Financial Officer	Ben Eltz
Director of Corporate Partnership	J.P. Lutz	Sr. Vice President of Marketing	Rob Goodman
Vice President, Ticket Sales	Joe Krause	Director of Ticketing	Calvin Jackson
Ticket Sales Manager	Brian Cassidy		
Manager, Business Development	Erika Gunerman		

2013 SOUL SCHEDULE

Week	Opponent	Day	Time	Week	Opponent	Day	Time
1	@ Arizona	Sat.	8:00	1	UTAH	Sat.	6:00
2	BYE			2	JACKSONVILLE	Fri.	7:00
3	@ Orlando	Sat.	7:30	3	BYE		
4	@ lowa	Sat.	7:00	4	@ Chicago	Sun.	4:00
5	CLEVELAND	Sat.	7:05	5	@ New Orleans	Fri.	8:30
6	JACKSONVILLE	Sat.	7:05	6 🦯	SAN ANTONIO	Sun.	2:00
7	@ Chicago	Sat.	9:00	7	ORLANDO	Sat.	7:00
8	PITTSBURGH	Sat.	7:05	8	@ Philadelphia	Sat.	7:05
9	ORLANDO	Sat.	7:00	9	TAMPA BAY	Sat.	7:00
10	@ Tampa Bay	Sat.	7:30	10	CLEVELAND	Sat.	7:00
11	ARIZONA	Sat.	7:05	11	@ Jacksonville	Sat.	7:00
12	NEW ORLEANS	Sat.	7:05	12	@ San Jose	Sat.	10:30
13	@ Pittsburgh	Sat.	7:00	13	PHILADELPHIA	Sat.	7:00
14	IOWA	Sat.	7:05	14	@ Orlando	Sat.	7:30
15	@ Cleveland	Sat.	7:00	15	NEW ORLEANS	Sat.	7:00
16	CHICAGO	Sat.	7:00	16	@ Cleveland	Sat.	7:00
17	UTAH	Fri.	7:35	17	SAN JOSE	Sat.	7:00
18	@ San Jose	Sat.	10:30	18	@ Tampa Bay	Sat.	7:30
19	@ San Antonio	Sat.	9:00	19	@ Spokane	Fri.	10:00



ARIZONA RATTLERS

CHICAGO RUSH

2013 RUSH SCHEDULE

NATIONAL CONFERENCE	WEST DIVISION	NATIONAL CONFERENCE	CENTRAL DIVISION
YEARS IN LEAGUE:	21st	YEARS IN LEAGUE:	11th
2012 RECORD:	13-5, 1st in West Division	2012 RECORD:	10-8, 2nd in Central Division
TEAM COLORS:	Black, Teal and Copper	TEAM COLORS:	Blue White and Silver
TEAM OFFICE: 4125 E. McKellips Rd Mesa, AZ 85215	PHONE: 480-924-0208 FAX: 480-751-1286 WEB: AZRattlers.com	TEAM OFFICE: 2340 S. River Road Suite #402 Des Plaines, IL 60018	PHONE: 855-787-4946 FAX: 847-882-9413 WEB: arenarush.com
US Airways Center 201 E. Jefferson St Phoenix, AZ 85004	Phone: 602.379.2000 Capacity: 14,398	Allstate Arena 6920 North Mannheim Rd Rosemont, IL 60018 FOOTBALL OPER	Phone: 847-635-6601 Capacity: 13,010
FOOTBALL OPERAT General Manager / Head Coach Director of Player Personnel Assistant Head Coach Defensive Coordinator Equipment Manager	Kevin Guy David Turner Kani Kauahi Omarr Smith Randy Gaspar	Head Coach Director of Player Personnel & Special Tearr Equipment Manager Head Athletic Trainer	Bob McMillen ns Coach Scott Bailey Jeff Henderson David Jantzi
Head Athletic Trainer <u>FRONT OFFICE</u> CEO/Majority Owner Director of Operations Director of Team Operations	Rob Clary Ron Shurts Joe Windham JT Thompson	FRONT OFFI Assistant General Manager	Jon Redmond

2013 RATTLERS SCHEDULE

Week	Opponent	Day	Time	Week	Opponent	Day	Time
1	PHILADELPHIA	Sat.	8:00	1	IOWA	Sat.	8:00
2	@ Utah	Fri.	9:30	2	SPOKANE	Sun.	4:00
3	SAN JOSE	Sat.	8:30	3	@ San Antonio	Fri.	8:30
4	@ Spokane	Fri.	10:00	4	PITTSBURGH	Sun.	4:00
5	SAN ANTONIO	Sat.	9:00	5	@ Utah	Sat.	10:00
6	ORLANDO	Sun.	6:00	6	@ Iowa	Fri.	8:05
7	@ Jacksonville	Sat.	7:00	7	PHILADELPHIA	Fri.	9:00
8	UTAH	Sat.	9:00	8	@ Cleveland	Sat.	8:00
9	@ Chicago	Sun.	4:00	9	ARIZONA	Sun.	4:00
10	IOWA	Sat.	9:00	10	@ New Orleans	Sat.	9:00
11	@ Philadelphia	Sat.	7:05	11	@ Orlando	Sat.	7:30
12	@ San Antonio	Sat.	8:30	12	UTAH	Fri.	8:30
13	SPOKANE	Sat.	9:00	13	SAN ANTONIO	Fri.	8:30
14	@ San Jose	Sat.	10:30	14	@ Tampa Bay	Sat.	7:30
15	BYE			15	BYE		
16 🔎	@ Orlando	Sat.	7:30	16	@ Philadelphia	Sat.	7:05
17	NEW ORLEANS	Sat.	9:00	17	CLEVELAND	Sat.	8:00
18	CHICAGO	Sat.	9:00	18	@ Arizona	Sat.	9:00
19	@ Iowa	Sat.	8:05	19	SAN JOSE	Sat.	8:00



IOWA BARNSTORMERS

NATIONAL CONFERENCE **CENTRAL DIVISON** NATIONAL CONFERENCE CENTRAL DIVISION YEARS IN LEAGUE: YEARS IN LEAGUE: 10th 4th SAN ANTONIO14-4, 1st in Central Division 2012 RECORD: 7-11, 3rd in Central Division 2012 RECORD: TEAM COLORS: Black, Gold, Red and White TEAM COLORS: Black, Blue and White **TEAM OFFICE:** PHONE: 515-633-2255 **TEAM OFFICE:** PHONE: 210-227-8326 730 3rd St. FAX: 515-564-8451 800 TH-10 #1200 FAX: 210-704-6422 Des Moines, IA 50309 WEB: www.theiowabarnstormers.com San Antonio, TX 78230 WEB: www.sanantoniotalons.com Phone: 210-207-3663 Wells Fargo Arena Main Phone: Alamodome Capacity: 72,000 730 3rd St 100 Montana St. Des Moines, IA San Antonio, TX 78203 FOOTBALL OPERATIONS FOOTBALL OPERATIONS Head Coach/Director of Football Operations Mike Hohensee Head Coach Lee Johnson Defensive Coordinator Ernesto Purley Defensive Backs Coach Ty Peace Special Teams Coordinator/Offensive Line Coach Trever Whiting Offensive/Defensive Line Coach Corey Mayfield Wide Receivers/Special Teams Coach Otis Amey FRONT OFFICE Assistant Coach Jeff Hunt President/Owner Jeff Lamberti General Manager/Owner John Petit FRONT OFFICE Director of Marketing/Game Operations Greg Boyd President/CEO Beau Raich Director of Corporate Sales Becky Beach Executive Vice President/COO Keith Recine Director of Ticket Sales Vice President of Corporate Sales Matt Tangen Juan Aguilera Director of Media Relations Tacee Walters

2013 BARNSTORMERS SCHEDULE

Week	Opponent	Day	Time
1	@ Chicago	Sat.	8:00
2	@ New Orleans	Sat.	7:00
3	SPOKANE	Fri.	8:05 3 2 2
4	PHILADELPHIA	Sat.	7:00
5	@ Jacksonville	Fri.	8:00
6	CHICAGO	Fri.	8:05
7	@ San Antonio	Fri.	8:30
8	NEW ORLEANS	Sat.	8:05
9	@ Utah	Sat.	9:00
10	@ Arizona	Sat.	9:00
11	TAMPA BAY	Sat.	8:05
12	@ Cleveland	Fri.	7:30
13	SAN JOSE	Sat.	8:05
14	@ Philadelphia	Sat.	7:05
15	SAN ANTONIO	Sat.	8:05
16	BYE		
17	@ Orlando	Sat.	7:30
18	UTAH	Sat.	8:05
19	ARIZONA	Sat.	8:05

2013 TALONS SCHEDULE

SAN ANTONIO TALONS

Week	Opponent	Day	Time
1	SAN JOSE	Sat.	8:30
2	BYE		
3	CHICAGO	Fri.	8:30
4	@ Tampa Bay NAN1	Fri.	8:00
5	@ Arizona	Sat.	9:00
6	@ Pittsburgh	Sun.	2:00
7	IOWA	Fri.	8:30
8	JACKSONVILLE	Sat.	9:30
9	@ Cleveland	Sat.	7:00
10	SPOKANE	Fri.	8:30
11	UTAH	Mon.	8:30
12	ARIZONA	Sat.	8:30
13	@ Chicago	Fri.	8:30
14	@ New Orleans	Sat.	8:00
15	@ Iowa	Sat.	8:05
16	@ San Jose	Sat.	10:30
17	TAMPA BAY	Sat.	8:30
18	@ Spokane	Fri.	10:00
19	PHILADELPHIA	Sat.	9:00



SAN JOSE SABERCATS

SPOKANE SHOCK

NATIONAL CONFERENCE	SOUTH DIVISION	NATIONAL CONFERENCE	WEST DIVISION
YEARS IN LEAGUE:	JOSE 17th	YEARS IN LEAGUE:	4th
2012 RECORD:	12-6, 2nd in West Division	2012 RECORD:	10-8, 4th in West Division
TEAM COLORS:	Sabergold, Green, Coral	TEAM COLORS:	K A Blue, Orange, Gold and White
TEAM OFFICE: 600 E. Brokaw Rd San Jose, CA 95112	PHONE: 408-673-3400 FAX: 408-673-3401 WEB: www.thesanjosesabercats.com	TEAM OFFICE: 3212 North Eden Rd. Suite B Spokane Valley, WA 99216	PHONE: 509-242-7462 FAX: 509-926-1075 WEB: www.spokansshock.com
HP Pavilion 525 W. Santa Clara St San Jose, CA 95113	Phone: 408-287-7070	Spokane Arena 720 W. Mallon Spokane, WA 99201	Phone: 509-242-7492
FOOTBAL	OPERATIONS	FOOTBA	LL OPERATIONS
Owner/Head Coach Defensive Coordinat Offensive Line Coach/Special Teams Equipment Manager Head Athletic Trainer	Darren Arbet Cedric Walker	Head Coach Defensive Coordinator/Line Coach Defensive Backs Coach Equipment Manager Head Athletic Trainer	Andy Olson Travis Crusenberry Stanley Franks Josh Clayton Phil Dawson
ERON Director of Business Operations Ticket Sales Manager Corporate Sales Manager Media/Public Relations Manager Account Services Supervisors	Hank Stern Jimmy Dilks Jennifer Schwarzbach Jordan Stepp Jose Martinez, Steven Kawamura	Majority Owner/CEO General Manager Executive Vice President Vice President of Sales Director of Communications Director of Game Operations Director of Ticket Sales	DNT OFFICE Brady Nelson Ryan Rigmaiden Tracy Malingo Kathy Bevan Kevin Maloney John McMullan Andrew Dolan

2013 SABERCATS SCHEDULE

Week	Opponent	Day	Time
1	@ San Antonio	Sat.	8:30
2	ORLANDO	Fri.	10:30
3	@ Arizona	Sat.	8:30
4	BYE		
5	SPOKANE	Fri.	10:30
6	@ New Orleans	Sat.	8:00
7	CLEVELAND	Sat.	10:30
8	TAMPA BAY	Sat.	10:30
9	@ Jacksonville	Sat.	7:00
10	UTAH	Sat.	10:30
11	@ Spokane	Sat.	10:00
12	PITTSBURGH	Sat.	10:30
13	@ lowa	Sat.	8:05
14	ARIZONA	Sat. 995	10:30
15	@ Utah	Sat.	9:00
16	SAN ANTONIO	Sat.	10:30
17	@ Pittsburgh	Sat.	7:00
18	PHILADELPHIA	Sat.	10:30
19	@ Chicago	Sat.	8:00 R

2013 SHOCK SCHEDULE

Week	Opponent	Day	Time
1	@ Cleveland	Sun.	1:00
2	@ Chicago	Sun.	4:00
3	@ lowa	Fri.	8:05
4	ARIZONA	Fri.	10:00
5	@ San Jose	Fri.	10:30
6	TAMPA BAY	Sat.	10:00
7	@ Utah	Sat.	9:00
8	ORLANDO	Sat.	10:00
9	NEW ORLEANS	Fri.	10:00
10	@ San Antonio	Fri.	8:30
11	SAN JOSE	Sat.	10:00
12	JACKSONVILLE	Sat.	10:00
13	@ Arizona	Sat.	9:00
14	UTAH	Fri.	10:00
15	BYE		
16	@ Tampa Bay	Sat.	7:30
17	@ Jacksonville	Sat.	7:00
18	SAN ANTONIO	Fri.	10:00
19	PITTSBURGH	Fri.	10:00



UTAH BLAZE

NATIONAL CONFERENCE

YEARS IN LEAGUE:

2012 RECORD:

TEAM COLORS:

TEAM OFFICE: 301 W. South Temple Ave. Salt Lake City, UT 84101

EnergySolutions Arena 301 W. South Temple Salt Lake City, UT 84101 12-6, 3rd in West Division Black, Orange and White PHONE: 888-992-5293 FAX: 801-405-8090 WEB: www.utblaze.com PHONE: 801-325-2000

FOOTBALL OPERATIONS

Head Coach Offensive Coordinator Defensive Coordinator Offensive Line Coach Director of Player Personnel Head Equipment Manager FRONT OFFICE Vice President of Sales & Marketing **Director of Communications**

Director of Game Operations Promotions Coordinator **Director of Ticketing**

Ron James Matt Sauk Rob Keefe Ron McBride Karl Bates Rory Crouch

WEST DIVISION

7th

Brent Roberts Michael Dijulio Tom Schrimpf Anthony Johnson James Farwell

2013 BLAZE SCHEDULE				
Week	Opponent	Day	Time	
1	@ Pittsburgh	Sat.	6:00	
2	ARIZONA	Fri.	9:30	
3	TAMPA BAY	Sat.	10:00	
4	BYE			
5	CHICAGO	Sat.	10:00	
6	@ Cleveland	Sat.	7:00	
7	SPOKANE	Sat.	9:00	
8	@ Arizona	Sat.	9:00	
9	IOWA	Sat.	9:00	
10	@ San Jos <mark>e</mark>	Sat.	10:30	
11	@ San An <mark>tonio</mark>	Mon.	8:30	
12	@ Chicago	Fri.	8:30	
13	JACKSONVILLE	Sat.	9:00	
14	@ Spokane	Fri.	10:00	
15	SAN JOSE	Sat.	9:00	
16	NEW ORLEANS	Sat.	9:00	
17	@ Philadelphia	Fri.	7:35	
18	@ lowa	Sat.	8:05	
19	CLEVELAND	Sat.	9:00	





WEEK-BY-WEEK LEAGUE SCHEDULE



2013 AFL REGULAR SEASON SCHEDULE All times Eastern. Dates and times subject to change. Sharks games denoted in bolded red.

Week 1

Saturday, March 23, 2013 Utah @ Pittsburgh, 6:00 pm Jacksonville @ Tampa Bay, 7:30 pm Iowa @ Chicago, 8:00 pm Philadelphia @ Arizona, 8:00 pm San Jose @ San Antonio, 8:30 pm

Sunday, March 24, 2013 Spokane @ Cleveland, 1:00 pm Orlando @ New Orleans, 4:00 pm

Week 2

Friday, March 29, 2013 Jacksonville @ Pittsburgh, 7:00 pm

Arizona @ Utah, 9:30 pm Orlando @ San Jose, 10:30 pm Saturday, March 30, 2013 Iowa @ New Orleans, 7:00 pm Cleveland @ Tampa Bay, 7:30 pm Sunday, March 31, 2013 Philadelphia @ New Orleans, 4:00 pm

Week 3

Friday, April 5, 2013 Spokane @ Iowa, 8:05 pm Chicago @ San Antonio, 8:30 pm Saturday, April 6, 2013 Jacksonville @ Cleveland, 7:00 pm Philadelphia @ Orlando, 7:30 pm

San Jose @ Arizona, 8:30 pm Tampa Bay @ Utah, 10:00 pm

Week 4

Friday, April 12, 2013 New Orleans @ Jacksonville, 8:00 pm

San Antonio @ Tampa Bay, 8:00 pm Arizona @ Spokane, 10:00 Saturday, April 13, 2013 Philadelphia @ Iowa, 7:00 pm Sunday, April 14, 2013 Pittsburgh @ Chicago, 4:00 pm

<u>Week 5</u>

Friday, April 19, 2013 Iowa @ Jacksonville, 8:00 pm

Pittsburgh @ New Orleans, 8:30 pm Spokane @ San Jose, 10:30 pm Saturday, April 20, 2013 Cleveland @ Philadelphia, 7:05 pm San Antonio @ Arizona, 9:00 pm Chicago @ Utah, 10:00 pm

Week 6

Friday, April 26, 2013 Chicago @ Iowa, 8:05 pm Saturday, April 27, 2013 Utah @ Cleveland, 7:00 pm

Jacksonville @ Philadelphia, 7:05 pm

San Jose @ New Orleans, 8:00 pm Tampa Bay @ Spokane, 10:00 pm **Sunday, April 28, 2013** San Antonio @ Pittsburgh, 2:00 pm Orlando @ Arizona, 6:00 pm <u>Week 7</u>

Friday, May 3, 2013 Iowa @ San Antonio, 8:30 pm Saturday, May 4, 2013 Arizona @ Jacksonville, 7:00 pm Orlando @ Pittsburgh, 7:00 pm New Orleans @ Tampa Bay, 7:30 pm Spokane @ Utah, 9:00 pm

Philadelphia @ Chicago, 9:00 pm Cleveland @ San Jose, 10:30 pm

Week 8

Saturday, May 11, 2013 Chicago @ Cleveland, 7:00 pm Pittsburgh @ Philadelphia, 7:05 pm New Orleans @ Iowa, 8:05 pm Utah @ Arizona, 9:00 pm Jacksonville @ San Antonio, 9:30 pm Orlando @ Spokane, 10:00 pm

Tampa Bay @ San Jose, 10:30 pm

<u>Week 9</u>

Friday, May 17, 2013 New Orleans @ Spokane, 10:00 pm Saturday, May 18, 2013 San Antonio @ Cleveland, 7:00 pm San Jose @ Jacksonville, 7:00 pm

Tampa Bay @ Pittsburgh, 7:00 pm Orlando @ Philadelphia, 7:00 pm Iowa @ Utah, 9:00 pm **Sunday, May 19, 2013** Arizona @ Chicago, 4:00 pm

Week 10

Friday, May 24, 2013 Cleveland @ Milwaukee, 8:00 pm Utah @ San Jose, 10:30 pm New Orleans @ Spokane, 11:00 pm Saturday, May 25, 2013 Tampa Bay @ Georgia, 7:00 pm Jacksonville @ Philadelphia, 7:05 pm Pittsburgh @ San Antonio, 8:00 pm Kansas City @ Iowa, 8:05 pm Chicago @ Arizona, 10:00 pm

<u>Week 11</u>

Saturday, June 1, 2013 Pittsburgh @ Jacksonville, 7:00 pm

Arizona @ Philadelphia, 7:05 pm Chicago @ Orlando, 7:30 pm Cleveland @ New Orleans, 8:00 pm Tampa Bay @ Iowa, 8:05 pm San Jose @ Spokane, 10:00 pm **Monday, June 3, 2013** Utah @ San Antonio, 8:30 pm

Week 12

Friday, June 7, 2013 Iowa @ Cleveland, 7:30 pm Utah @ Chicago, 8:30 pm Saturday, June 8, 2013 New Orleans @ Philadelphia, 7:05 pm Orlando @ Tampa Bay, 7:30 pm Arizona @ San Antonio, 8:30 pm Jacksonville @ Spokane, 10:00 pm Pittsburgh @ San Jose, 10:30 pm



<u>Week 13</u>

Friday, June 14, 2013 San Antonio @ Chicago, 8:30 pm Saturday, June 15, 2013 Philadelphia @ Pittsburgh, 7:00 pm Cleveland @ Orlando, 7:30 pm Tampa Bay @ New Orleans, 8:00 pm San Jose @ Iowa, 8:05 pm Spokane @ Arizona, 9:00 pm Jacksonville @ Utah, 9:00 pm

Week 14

Friday, June 21, 2013 Utah @ Spokane, 10:00 pm Saturday, June 22, 2013 Cleveland @ Jacksonville, 7:00 pm Iowa @ Philadelphia, 7:05 pm Chicago @ Tampa Bay, 7:30 pm Pittsburgh @ Orlando, 7:30 pm San Antonio @ New Orleans, 8:00 pm Arizona @ San Jose, 10:30 pm

<u>Week 15</u>

Saturday, June 29, 2013 New Orleans @ Pittsburgh, 7:00 pm Orlando @ Jacksonville, 7:00 pm Philadelphia @ Cleveland, 7:00 pm San Antonio @ Iowa, 8:05 pm San Jose @ Utah, 9:00 pm

<u>Week 16</u>

Saturday, July 6, 2013 Pittsburgh @ Cleveland, 7:00 pm Chicago @ Philadelphia, 7:05 pm Arizona @ Orlando, 7:30 pm Spokane @ Tampa Bay, 7:30 pm New Orleans @ Utah, 9:00 pm San Antonio @ San Jose, 10:30 pm

<u>Week 17</u>

Friday, July 12, 2013 Utah @ Philadelphia, 7:35 pm Saturday, July 13, 2013 Spokane @ Jacksonville, 7:00 pm San Jose @ Pittsburgh, 7:00 pm Iowa @ Orlando, 7:30 pm Cleveland @ Chicago, 8:00 pm Tampa Bay @ San Antonio, 8:30 pm New Orleans @ Arizona, 9:00 pm

Week 18

Friday, July 19, 2013 San Antonio @ Spokane, 10:00 pm Saturday, July 20, 2013 Orlando @ Cleveland, 7:00 pm Pittsburgh @ Tampa Bay, 7:30 pm Jacksonville @ New Orleans, 8:00 pm Utah @ Iowa, 8:05 pm Chicago @ Arizona, 9:00 pm Philadelphia @ San Jose, 10:30 pm

Week 19

Friday, July 26, 2013 Pittsburgh @ Spokane, 10:00 pm Saturday, July 27, 2013 Tampa Bay @ Jacksonville, 7:00 pm New Orleans @ Orlando, 7:30 pm San Jose @ Chicago, 8:00 pm Arizona @ Iowa, 8:05 pm Cleveland @ Utah, 9:00 pm Philadelphia @ San Antonio, 9:00 pm



CBS Sports Network "Netto Wireless Arena Football Saturday" 2013 Broadcast Schedule

WEEK	DATE	VISITING TEAM	HOME TEAM
1	March 23	Philadelphia	Arizona
2	March 30	Iowa	New Orleans
3	April 6	San Jose	Arizona
4	April 13	Philadelphia	Iowa
5	April 20	Chicago	Utah
67	April 27	Tampa Bay	Spokane
7	May 4	Philadelphia	Chicago
8	May 11	Jacksonville	San Antonio
9	May 18	Orlando	Philadelphia
10	May 25	Chicago	New Orleans
11	June 1	San Jose	Spokane
12	June 8	Orlando	Tampa Bay
13	June 15	Jacksonville	Utah
14	June 22	Arizona	San Jose
15	June 29	Orlando	Jacksonville
16	July 6	Arizona	Orlando
17	June 13	San Jose	Pittsburgh
18	July 20	Orlando	Cleveland
19	July 27	Philadelphia	San Antonio



PLAYOFF QUALIFICATION, SELECTION OF TEAMS

Eight teams qualify for the playoffs, four from each conference -- American and National. The four qualifying teams in each conference consist of the two division champions and two Wild Cards, determined by best overall record. Seeding in each conference is based on overall record, with the top two seeds in each conference reserved for the division champions, regardless of record. In the First Round, August 2-3, the first two seeds in each conference are the two division winners. The next two teams are seeded by next best two overall records. Teams ranked 1 and 2 earn home playoff games with 1 hosting 4 and 2 hosting 3. In the Conference Championship Round, August 9-10 the winner of the 1-4 game plays the winner of the 2-3 game. The home team is decided by the team with the higher seed. The winners of each Conference Championship Game will face off in ArenaBowl XXVI on August 17th in Orlando.

Tie-breaking Procedures

If, at the end of the regular season, two or more clubs in the same division are tied with identical won-lost percentages, the following steps will be taken to determine rank.

Division Champions

- If two teams are tied for Division Champions...
- Record in Head to Head games
- Record within the Division
- Record against common opponents
- Point spread in Head to Head games
- Point spread in games against common opponents
- Coin toss

Two Clubs

1. Head-to-head best won-lost percentage in games among clubs.

2. If teams split head-to-head games, the next tiebreaker will be the point differential in those two games.

- 3. Best won-lost percentage in common games, if applicable
- 4. Strength of schedule strength up.
- 5. Best net total touchdowns in all games
- 6. Coin toss

Three or More Clubs

• If two clubs remain tied after a third club is eliminated during any step, tiebreaker reverts to step 1 of the two-club format

• If one team wins multiple-team tiebreaker to advance to playoff round, remaining teams revert to step 1 of the two-club format

• All teams must have played head-to-head for step 1 to be utilized in a multiple-team tie.

• Head-to-head best won-lost percentage in games among clubs.

- Best won-lost percentage in common games, if applicable
- Strength of schedule strength up.
- Best net total touchdowns in all games.
- Coin toss





OFFICIALS

COORDINATOR OF OFFICIALS Carl T. Paganelli

ASSISTANT SUPERVISORS OF OFFICIALS

David Chesney Buddy Ward

2013 AFL OFFICIALS

Mike Aaronian Mark Bailev Grantis Bell Mark Bennett Reginald Berry Marc Bovas Chad Bowers Scott Brown Brad Brunet Neil Brunner Scott Campbell Tony Cannella Jeff Carr James Cole Robert Colosimo Jim Corpora Steve Coullias David Cutaia R.G. Detillier Matt Dornan John Drayton Thomas Eaton Paul Engelberts Jason Fagon Ed Feaster Glen Fucik Al Granado

Craig Griffith Shawn Hochuli Jeff Johnson **Riley Johnson** Jake Kemp Matt Kukar Ken Leffle John Love Tom McCabe Tim McGowan Tony Meyer Harold Mitchell Jason Mitchell Kevin Mitchell Mike Moore Michael Packard Joe Pester Scott Petersen **Rick Podraza** Ken Ray Clay Reynard Matt Richards Mearl Robinson **Brad Rogers** Kelly Saalfeld Gerald Savoie Larry Smith

Reggie Smith Chris Snead Roger Stewart Terri Valenti Lo Van Pham Scott Vaughn Wade Wagner Andy Warner Homer Williams Thomas Work







MORE ABOUT THE SHARKS



The three-time South Division Champion Jacksonville Sharks are dedicated not only to putting a championshiplevel product on the field, but also to serving the city of Jacksonville and the surrounding area. By teaming up with the local community, the Sharks look to effect and enrich the great people of Jacksonville. The Sharks have been achieving the goal of making Jacksonville a better place by developing resourceful programs that contribute directly to the Jacksonville community.

We have teamed up with a number of charitable organizations, including First Coast No More Homeless Pets and Second Harvest North Florida, providing these groups with an opportunity to raise awareness for and generate donations to their respective causes.

In addition, Military Appreciation Night has developed into an outstanding initiative the supports Jacksonville's strong military community. For a third consecutive year, the Sharks will hold a postgame jersey auction that is the centerpiece of a night completely dedicated to benefitting a local military organization. In 2012, the Sharks teamed up with Taco Bell to raise over \$31,000 for the Armed Forces Families Foundation. These donations were used in part to help with the construction of a new playground and pavilion at Naval Air Station Jacksonville for families to use on base.

Players, coaches and the Attack Dance members encourage Jacksonville's youths to exercise and stay healthy through our youth football camps and the Junior Attack Dance camps. Shark's Mascot Chum even gets in the mix by making appearances and heading up Chum's Reading Initiative.

SHARKS YOUTH FOOTBALL CAMP*

When: Saturday, June 16, 2012 from 1:30-3:30 p.m. Where: Sea Best Field at the Jacksonville Veterans Memorial Arena

Who: The camp is open for boys and girls ages 6-16 who want to learn the fundamentals of football from Sharks players and coaches.

Cost: \$40 (\$30 for Season Ticket Holders)

Extra Info: As part of your purchase, each camper will receive a Sharks t-shirt and one free ticket to that night's Sharks home game against the Philadelphia Soul (kickoff at 7:00 p.m.)

How To Register: Go to Jaxsharks.com. Under the community tab, click on Youth Football Camp, then download the registration form.

JUNIOR ATTACK DANCE CAMP*

<u>Camp Day</u>

When: Friday, May 31, 2013

Who: The camp is open to boys and girls ages 8-16 who want to learn the fundamentals of dance from the Attack Dance Team.

What Time: Ages 8-12: 5:30-7:00 p.m.

Ages 13-16: 7:00-8:30 p.m.

Where: First Class Athletics (6026 Bowdendale Ave. in Jacksonville)

Performance at Sharks Game

When: Saturday, June 1, 2013 8:00 a.m. – Noon: Rehearsal on field.

Noon – 1:00 p.m.: Pizza party, dressing room tour and autograph

session.

Halftime performance at the Sharks game against the Pittsburgh Power (7:00 p.m. kickoff).

Where: Sea Best Field at the Jacksonville Memorial Arena.

Cost: \$40 (\$30 for Season Ticket Holders)

Extra Info: As part of your purchase, each camper will receive a Sharks t-shirt, lunch (June 23 only), one free ticket to the Sharks home game against the Cleveland Gladiators (Kickoff at 7:00 p.m.) and a performance at halftime of that night's Sharks game.

How to Register: Go to Jaxsharks.com. Under the community tab, click on Junior Attack Dance Team, then download the registration form.

*Exact times for both camps are subject to change. See jaxsharks.com for current scheduling information.





PLAYER AND ATTACK DANCE TEAM APPEARANCES

Required Information for Appearances

- Name
- Purpose of event
- Date of the event
- Appearance start and end times

- Event itinerary (please include how players/ dancers will be used during the event)

- Event location (please include street address)
- On-site contact name and phone number
- Other helpful information about event

For questions and more information, please contact community@jaxsharks.com.

CHUM APPEARANCES

Types of Events

- Birthday Parties
- Company Outings
- School Fundraiser
- Wherever else you'd like Chum to appear!

Additional Info

- All appearances are scheduled on a first-come, first-serve basis.

- To ensure maximum availability, requests should be submitted at least 15 days prior to event.

- Appearances usually range from one to two hours at a cost of \$150-\$250 per hour. Price may vary depending on size of event and other considerations.

- Go to Jaxsharks.com. Under the Chum tab, click on Chum Appearance Request and fill out required information. For more information and guidelines, please visit Jaxsharks.com, mouse over the "Chum" tab and click on "Appearances."

CHUM'S READING INITIATIVE

Schools that participate can receive:

- FREE Sharks incentives for every reader who meets their goals.

- Pencils
- School Kits
- Sharks Tickets

- Specific tailoring of our initiative to match your school's current program.

- Special visits from Chum and Sharks players (depending on scheduling) at school assemblies.

Fundraising opportunities for your school.

Extra Info: For more information contact Chum at chum@jaxsharks.com or visit Jaxsharks.com and click on Chum's Reading Initiative under the Chum tab.

CHUM'S CHAMPIONS TICKET PROGRAM

Chum's ticket program provides under-privileged youth an opportunity to attend a Jacksonville Sharks home game while allowing for a unique way to market your business. Each package is designed to provide nonprofit organizations dedicated to aiding Jacksonville area youth with tickets.

Blood Red Champion:

\$900

\$600

\$300

- Your logo displayed on the Chum's Champions web page.

- Your logo displayed on the Chum's Champions Shark Bite Page.

- 150 tickets donated to a local

children's organization.

Midnight Black Champion:

- Your logo displayed on the Chum's Champions web page.

- Your logo displayed on the Chum's Champions Shark Bite Page.

- 100 tickets donated to a local

children's organization.

Silver Champion:

- Your logo displayed on the Chum's Champions web page.

- Your logo displayed on the Chum's Champions Shark Bite Page.

- 50 tickets donated to a local children's organization.

Extra Info: For more information about Chum's Ticket Program or how to join, contact our Group Sales Department at groups@jaxsharks.com.

DONATION REQUESTS

The Sharks provide support to a wide range of charities and community organizations each year. We are happy to support your efforts by donating to your cause. All donation requests must be submitted in writing on organizations letterhead at least six weeks prior to the date of the event to:

Jacksonville Sharks Attention: Community Relations Department 1000 W. Bay Street Jacksonville, FL 32204

Written Request Info:

- Organizations name, full mailing address and telephone number.

- Description of the event and who will benefit from the event.

- Contact name and phone number.

- Date, time and location of the event.

- Verification of your organization's 501 (3) status (if applicable)

Extra Info: For more information please contact community@jaxsharks.com



2013 PRESEASON MEDIA GUIDE JACKSONVILLE VETERANS MEMORIAL ARENA

The ArenaBowl XXIV Champion Jacksonville Sharks play their home games at Sea Best Field, in the Jacksonville Veterans Memorial Arena. The 15,000 seat venue is widely considered around the north Florida area as a top notch multi-purpose arena.

Nicknamed "The Vet," the state of the art sports/event venue, located in the heart of the Jacksonville Sports Complex near downtown Jacksonville, was built by HOK Sports Facility Group out of Kansas City, Mo. It was constructed as part of Mayor John Delaney's Better Jacksonville Plan, to replace the archaic Jacksonville Memorial Coliseum in 2003. It cost \$130 million at the time of construction and is owned by the city of Jacksonville.

The Arena provides the Sharks with a state-of-the-art facility that allows for a great game-day experience for both the teams and the fans. The Sharks ranked sixth in 2011 in average attendance, making for a home-field advantage that has helped the Sharks to a 17-3 record on Sea Best Field over the team's first two seasons (including playoffs). A recent Arena Football League fan poll ranked Sea Best Field as the fourth-rowdiest atmosphere in the 25-year history of the AFL.

In addition to being the home field of the Sharks for the past three AFL seasons, the arena plays host to the Jacksonville University men's and women's basketball teams, and the Jacksonville Giants of the American Basketball Association.

It also has hosted a number on big sporting events throughout its nine-year history. In 2004, the USA Men's Olympic basketball team played their only game in the United States at "The Vet." The Venue has also brought March Madness to Jacksonville, hosting first and second-round NCAA Men's Division I Basketball Tournament games in 2006 and 2010. World Wrestling Enter-tainment Inc., and the Professional Bull Riders (PBR) Built Ford Tough Rodeo Series also have hosted events at the arena.

Sports are not the only thing going on inside the walls at Jacksonville Veterans Memorial Arena. The venue is a regular stop for headline musicians, bands, comedians and other entertainers. The state-of-the-art acoustics make it a great place to see a concert or show. The first artist to ever perform at "The Vet" was Elton John, in November 2003. It also plays host to the Annual Jacksonville Craft and Import Beer Festival.

Jacksonville Veterans Memorial Arena meets or exceeds all structural and service requirements set by the Americans with Disabilities Act (ADA). It is managed by SMG (property management), which is the world's leading company in managing public assembly facilities.

Restrooms, ATM machines, drinking fountains, four elevators, and phones are all easily accessible. Concession stands are available on each of the four levels and merchandise booths are also spread throughout the arena. The doors open one hour before games or events and the Box Office is open Monday through Friday from 10 a.m. to 4 p.m.







MEDIA INFORMATION



AFL COMMUNICATIONS

640 North LaSalle Street, Suite 557 Chicago, IL 60654 TEL: (312) 465-2200 – FAX: (312) 496-3055 www.arenafootball.com

Anthony Herron – V.P. of Broadcast, Communications & Branding: (312) 465-2212, aherron@arenafootball.com B.J. Pickard – Director of Communications: (312) 465-2204, bjpickard@arenafootball.com Mallory Treleaven – Manager of Team and Media Services: (312) 465-2200, mtreleaven@arenafootball.com

AFL TEAM MEDIA CONTACTS

ARIZONA RATTLERS

Nykki Schele (360) 704-6418 nchele@azrattlers.com

CHICAGO RUSH

Mike McLaughlin (847) 376-8869 mmclaughlin@arenarush.com

CLEVELAND GLADIATORS

Sarah Jamieson (216) 780-3314 sjamieson@clevelandgladiators.com

IOWA BARNSTORMERS

Greg Boyd (515) 867-3248 gboyd@theiowabarnstormers.com

JACKSONVILLE SHARKS

Zander Kean (508) 523-0694 zander@jaxsharks.com

NEW ORLEANS VOODOO

Hayley Asaro (504) 442-5010 hayley@aflvoodoo.com

ORLANDO PREDATORS

Johanna Kimberley (407) 704-6191 jkimberley@orlandopredators.com

PHILADELPHIA SOUL

Tom Goodhines (215) 840-3232 tgoodhines@philadelphiasoul.com

PITTSBURGH POWER

Rob Goodman 412-605-9988 rgoodman@pittsburghpowerfootball.com

SAN ANTONIO TALONS

Tacee Walters (956) 206-9608 twalters@sanantoniotalons.com

SAN JOSE SABERCATS

Jordan Stepp (805) 551-8648 j.stepp@thesanjosesabercats.com

SPOKANE SHOCK

Ryan Eucker (509) 954-4041 reucker@spokaneshock.com

TAMPA BAY STORM

Ben Shotten (813) 276-7300 ben@tampabaystorm.com

UTAH BLAZE

Mike Dijulio (425) 894-8625 miked@utblaze.com



MEDIA CONTACT

Zander Kean, Director of Media Relations Phone: 508.523.0694 (cell); 904.900.2060 (office) Email: zander@jaxsharks.com

The Jacksonville Sharks Media Relations department welcomes you to the 2013 Arena Football League Season. It is our goal to provide a professional and productive working environment. To assist your coverage of the Sharks, please note the following:

CREDENTIALS

You must have a Jacksonville Sharks credential (season or single-game) and/or AFL Media Pass to be admitted to Sea Best Field at Jacksonville Veterans Memorial Arena. Credentials must be visibly worn at all times. Credentials should be requested through the Sharks Media Relations department. Single-game credential requests must be submitted **no later than 36 hours prior to game time**. Credentials are for working media only. Your credential does not guarantee a seat. Single-game credentials can be picked up at the Media Entrance (employee entrance) located on the south side of the arena next to the security entrance. A photo ID is required to obtain your credential. Season and single-game credentials are non-transferable and any unauthorized use will subject the bearer to ejection from the arena and the forfeiture of the credential. No autographs are allowed during media access periods.

PHOTO LOCATIONS

Photographers may shoot from photo pits located in section 106 and 117 during the game. It is also possible to shoot from elevated positions throughout the arena. As a reminder, it is imperative that all photographers be courteous to spectators and especially cognizant not to obstruct the view of paying customers. Photographers attempting to access either team bench or operations tunnel will be asked to leave the facility and forfeit future credentials.

GAME NOTES

All members of the media will be provided with a game notes packet prior to kickoff. A preliminary edition of game notes will be available online at jaxsharks.com the Wednesday morning before each game. Additional "flip cards" and statistics sheets will be available at the arena for each game.

POST-GAME INTERVIEWS

Post-game interviews may take place following a 10-minute cooling-off period. To schedule a post-game interview, please contact a member of the media relations department. Interviews will be handled on a first-come, first-serve basis. Members of the media holding interviews without prior consent of the Sharks will be subject to loss of credentials.

PRACTICE ACCESS AND OTHER INTERVIEWS

All team practices are open to the media, and players and coaches will be available to members of the media following the conclusion of each practice. Practice times and locations will be publicized at the beginning of each game week. Many Sharks practices are held at a private country club, and prior



arrangements must be made for media to access these practices. Therefore, media members wishing to attend a specific practice are asked to contact the Sharks' media relations department prior to the day of that practice.

OTHER INTERVIEWS

Interviews outside of designated post-game or post-practice availability must be arranged through the media relations office by contacting Director of Media Relations Zander Kean. Interviews without prior notification and approval are prohibited.

GUESTS

Media members wil not be permitted to bring guests into Sea Best Field without prior approval by the media relations department. Media who do not adhere to this policy and bring guests into Sea Best Field without prior approval will have their credentials revoked.

PARKING

Media may park in the south lot (loading dock) located on the south side of the arena. Media must check in with the attendant for access. Media members can be added to the parking list on a single-game basis, but parking spaces are limited. Requests must be made when requesting game credentials. Parking for media will open 3 hours prior to kickoff.

