

# 2011 MEDIA GUIDE



# 2011 RATTLERS SCHEDULE

DATE	GAME	TIME	VENUE
March 12	vs. Jacksonville Sharks	7:00pm	US Airways Center
March 19	vs. Milwaukee Mustangs	7:00pm	US Airways Center
March 28	@ Tulsa Talons	4:00pm	BOK Center
April 2	vs. Orlando Predators	7:00pm	US Airways Center
April 16	@ Kansas City Command	5:00pm	Spring Center
April 23	vs. Utah Blaze	7:00pm	US Airways Center
April 30	@ Spokane Shock	7:00pm	Spokane Veterans
May 7	@ San Jose SaberCats	7:30pm	HP Pavillion
May 14	vs. Chicago Rush	7:00pm	US Airways Center
May 20	@ New Orleans Voodoo	5:00pm	New Orleans Arena
May 28	vs. Cleveland Gladiators	7:00pm	US Airways Center
June 4	@ Utah Blaze	6:00pm	Energy Solutions
June 11	vs. Iowa Barnstromers	7:00pm	US Airways Center
June 18	vs. San Jose SaberCats	7:00pm	US Airways Center
June 25	@ Philadelphia Soul	4:05pm	Wells Fargo Center
July 2	vs. Spokane Shock	7:00pm	US Airways Center
July 10	@ Pittsburgh Power	4:30pm	Consol Energy Center
July 23	@ Dallas Vigilantes	5:30pm	American Airlines Center

PATENT AND TRADEMARK NOTICE: AFL, AFL & Design, AFL Arena Football League & Design, AFL Images, AFL Media & Design, Arena Authentic, Arena Flag Football League, Arena Football, Arena Football & Design, Arena Football League, Arenaball, ArenaBowl, Arena Football Get It All, Fire Breathing Football, Football's In the House, The 50-Yard Indoor War, Football with a Bite, In Your Face Football, Pacific Rim Training Camp, War on the Floor, Don't Blink, The Fastest Game on Turf, High Scorin! Heart Stoppin! Helmet Poppin!, Brawl Inside the Wall, Wall2Wall Brawl, Real Fun. Real Close. Real Football., There's a Rumble in the House, and all names, symbols, emblems, logos and colors of the AFL and the AFL member teams are trademarks and service marks owned by Arena Football One, LLC. IRONMAN is a trademark of World Triathlon Corporation, Tarpon Springs, Florida and is under license. The Arena Football Game System and Method of play is protected under U.S. Patent No. 4911443; Canadian Patent No. 1314062, Japanese Patent No. 2654822 and Mexican Patent No. 168556.

### Rattlers 2011 Media Guide Credits:

Written & Edited by Zach Truty, Allie Irving, Iryna Ivanova, Josh Robbins, Krisanne Ryther & Jack Gorman. Layout and Cover done by Viral Media Worldwide

Photos by Jessen Associates & VG Magazine (2010 archive photos)



# TABLE OF CONTENTS

Game Schedule Inside Front Cover
Media PoliciesPage 2
US Airways CenterPage 3
Season Ticket Information & Seating Chart Page 4
2011 Rattlers StaffPage 7
2011 Arizona Rattlers PlayersPage 19
2010 Arizona Rattlers Season in Review Page 61
Rattlers All-Time History Page 103
Arena Football League Page 157

# ARIZONA RATTLERS MAILING ADDRESS

P.O. Box 21717 Mesa, AZ 85277

# CORPORATE OFFICES & PRACTICE FACILITY

4125 E. McKellips Road Mesa, Arizona 85215

### **CONTACT INFORMATION**

480-985-3292 (ticket office) 480-924-0208 (front office phone) 480-985-3293 (fax) info@azrattlers.com www.azrattlers.com

### **FACEBOOK:**

www.facebook.com/azrattlers

**TWITTER:** @arizonarattlers

# MEDIA POLICIES

Welcome to the 2011 Arena Football League season. In an effort to continue to provide a professional working environment, please note the following guidelines we have established for the upcoming season.

CREDENTIALS – Access to Arizona Rattlers football games for accredited working media will require proper credentials. All credentials are non-transferable, and any unauthorized use will subject bearer to ejection from U.S. Airways Center and confiscation of the pass.

Season passes will be issued to recognized newspapers, magazines, television and established radio stations making reasonable requests on company letterhead. Please indicate those persons who will be using each pass.

Season and single-game credentials will be issued only to those who make requests on company letterhead. These requests can be sent by email to ztruty@azrattlers.com. Pre-arranged passes may be picked up at the media will-call located at the northeast press entrance two hours before game time. No passes will be mailed.

Media must wear their credentials in plain view at all times within the Arena. Working media with credentials will have access to the press room and the team locker rooms as well as an assigned seat. Your cooperation is asked in maintaining a working atmosphere.

PHOTOGRAPHERS – Photo credentials will be issued in the same manner as other passes. Field access will be available to photographers from media outlets that have received credentials from the Rattlers media office. Photographers with the proper credentials will enter the arena through the press entrance and proceed down the stairway to the field level. Shooting areas are limited and must be adhered to.

PARKING – Members of the media who are covering the Rattlers game will be able to park in our parking garage. The garage entrance lot is located south of the building on the corner of First Street and Jackson. All media that contact the Rattlers media relations department will be on a list to receive access into the garage. These requests can be made at the same time as credential requests.

PRESS ENTRANCE – The press entrance is located on the northeast corner of the U.S. Airways Center. Media members with proper Rattlers credentials will be admitted through this entrance. If a media representative requested credentials for a single game, they can also be picked up at this location. The press entrance will open two hours before game time. Credentials will not be recognized at other arena entrances.

PRESS ROOM – The Rattlers media work room is located in the northeast corner of the building on the field level. It can be reached through the press entrance and walking down the stairs to the field level. The media work room, equipped with telephones, electrical outlets, and press materials, will be open two hours before kick-off, during halftime intermission and for post-game work.

GAME NIGHT SERVICES – Complete statistics will be furnished, including pre-game notes, halftime and final stats. All information will be available in the media work room. Fax service will also be available.

RADIO AND TELEVISION – Electronic media representing the visiting team must contact the Rattlers media relations office to ensure broadcast locations and lines. Three business telephones for visiting radio will be furnished by the Rattlers, but specific broadcast loops will have to be ordered by the station. Additional lines or information can be requested through Antoinette Larson at (602) 379-2029.

Statisticians and spotters are available to assist radio and television broadcasts by contacting the Rattlers' Media Relations Department. These services must be arranged far in advance, and once they are made, the statistician/spotter must be compensated whether or not they are used.

PRACTICES – All Arizona Rattlers practices are open to the public and the media. Contact the Rattlers Front Office to check the practice schedules from week-to-week.

Any questions or assistance needed in setting up interviews can be obtained by contacting Zach Truty atrruty@azrattlers.com.

# US AIRWAYS CENTER



In just 19 years, the U.S. Airways Center, formerly known as America West Arena, has established itself as the premier sports and entertainment venue in the Southwest.

Opened on June 5, 1992, the arena has hosted major sporting events including the 1993 NBA Finals, the 1993 U.S. Figure Skating Championships, an Oscar de la Hoya bout in 1993, the 1995 & 2009 NBA All-Star Game, the 1999 and 2004 NCAA Men's Basketball West Regional Finals, ArenaBowl XI and XVIII, and the 2000 WNBA All-Star game.

In addition to the Arizona Rattlers, U.S. Airways Center serves as home to the NBA's Phoenix Suns, the WNBA's Phoenix Mercury and the ECHL's Phoenix Roadrunners. The arena has also featured entertainers ranging from Billy Joel, Celine Dion, and Elton John to stage shows such as Ringling Brothers Barnum and Bailey Circus, WWE Wrestling and Disney on Ice.

U.S. Airways Center seats 14,398 for Rattler games.

# 2011 TICKET PRICES

Season Ticket Packages					
AA	Flexprint Club Call for pricing				
A	Sidelines (row 1) \$891	101			
В	Sidelines (row 2) \$693	00			
C	Sidelines (row 3-4) \$567				
D	Sidelines (row 5-11) \$441	150			
Е	Sidelines (rows 12-19) \$351 & South Corner 1				
F	Sidelines (row 20-28) \$261	× .			
G	South Corner 2 \$225 & South End zone 1				
Н	Upper Sidelines & South End zone 2				
1	South End zone 3 & Upper Corner				
J	Upper End zone \$45	,			

# 2011 TICKET PRICES





# 2011 RATTLERS STAFF

# STAFF DIRECTORY

### **TEAM STAFF**

	AFF
Mike Galloway	
Kevin Guy	General Manager/Head Coach
Kani Kauahi	Assistant Head Coach
Omarr Smith	
JT Thompson	
Tim Flanigan	
Zach Truty	
Leslie Burke	
Todd Conner	
Randy Gaspar	
Ron Kordonowy	
Scott Heaton	
Jeff Hicks	
Les Skelton	Director of Team Safety
SALES ST	
Anthony Fero	Account Executive
Jamar Ritch	
Zach Tabor	
Ben Weber	
SIDEWINDERS DA	NCERS STAFF
Brandy Daimwood-Bouchy	
Angie Baker	Sidewinders Dancers Co-Director
Aligie bakei	Sidewinders Dancers Co-Director
GAME DAY	STAFE
GAME DAY	STAFF Director of Came Operations
Kip Helt	Director of Game Operations
Kip Helt Antoinette Larson	Director of Game OperationsArena Operations
Kip Helt	Director of Game OperationsArena Operations
Kip Helt Antoinette Larson Steve Heck	Director of Game OperationsArena OperationsStatistical Crew Leader
Kip Helt	
Kip Helt	
Kip Helt	
Kip Helt	Director of Game Operations Arena Operations Statistical Crew Leader  Team Physician PA for Dr. Seltzer
Kip Helt	Director of Game Operations Arena Operations Statistical Crew Leader  Team Physician PA for Dr. Seltzer
Kip Helt	Director of Game Operations Arena Operations Statistical Crew Leader  Team Physician PA for Dr. Seltzer  STANTS Football Operations
Kip Helt Antoinette Larson Steve Heck  MEDICAL S  Dr. Dana Seltzer Matt Anderson  STAFF ASSIS  Kevin Bergsmith Greg Boughton	Director of Game Operations Arena Operations Statistical Crew Leader  Team Physician PA for Dr. Seltzer  STANTS Football Operations Football Operations
Kip Helt Antoinette Larson Steve Heck  MEDICAL S  Dr. Dana Seltzer Matt Anderson  STAFF ASSIS  Kevin Bergsmith Greg Boughton Jason Bougie	Director of Game Operations Arena Operations Statistical Crew Leader  Team Physician PA for Dr. Seltzer  STANTS Football Operations Football Operations Football Operations Football Operations
Kip Helt Antoinette Larson Steve Heck  MEDICAL S  Dr. Dana Seltzer Matt Anderson  STAFF ASSIS  Kevin Bergsmith Greg Boughton Jason Bougie Genaro Fernandez	Director of Game Operations Arena Operations Statistical Crew Leader  STAFF Team Physician PA for Dr. Seltzer  STANTS Football Operations
Kip Helt Antoinette Larson Steve Heck  MEDICAL S  Dr. Dana Seltzer Matt Anderson  STAFF ASSIS  Kevin Bergsmith Greg Boughton Jason Bougie	Director of Game Operations Arena Operations Statistical Crew Leader  STAFF Team Physician PA for Dr. Seltzer  STANTS Football Operations
Kip Helt Antoinette Larson Steve Heck  MEDICAL S  Dr. Dana Seltzer Matt Anderson  STAFF ASSIS  Kevin Bergsmith Greg Boughton Jason Bougie Genaro Fernandez	Director of Game Operations Arena Operations Statistical Crew Leader  STAFF Team Physician PA for Dr. Seltzer  STANTS Football Operations
Kip Helt Antoinette Larson Steve Heck  MEDICAL S  Dr. Dana Seltzer Matt Anderson  STAFF ASSIS  Kevin Bergsmith Greg Boughton Jason Bougie Genaro Fernandez Michael Guthrie-Maston Ken Hamilton	Director of Game Operations Arena Operations Statistical Crew Leader  STAFF Team Physician PA for Dr. Seltzer  STANTS Football Operations Training Staff
Kip Helt Antoinette Larson Steve Heck  MEDICAL S  Dr. Dana Seltzer Matt Anderson  STAFF ASSIS  Kevin Bergsmith Greg Boughton Jason Bougie Genaro Fernandez Michael Guthrie-Maston Ken Hamilton Allie Irving	Director of Game Operations Arena Operations Statistical Crew Leader  STAFF Team Physician PA for Dr. Seltzer  STANTS Football Operations Training Staff Media Relations
Kip Helt Antoinette Larson Steve Heck  MEDICAL S  Dr. Dana Seltzer Matt Anderson  STAFF ASSIS  Kevin Bergsmith Greg Boughton Jason Bougie Genaro Fernandez Michael Guthrie-Maston Ken Hamilton Allie Irving Iryna Ivanova	Director of Game Operations Arena Operations Statistical Crew Leader  STAFF Team Physician PA for Dr. Seltzer  STANTS Football Operations Football Operations Football Operations Football Operations Football Operations Football Operations Training Staff Media Relations Media Relations
Kip Helt Antoinette Larson Steve Heck  MEDICAL S  Dr. Dana Seltzer Matt Anderson  STAFF ASSIS  Kevin Bergsmith Greg Boughton Jason Bougie Genaro Fernandez Michael Guthrie-Maston Ken Hamilton Allie Irving Iryna Ivanova Stephanie Miller	Director of Game Operations Arena Operations Statistical Crew Leader  STAFF Team Physician PA for Dr. Seltzer  STANTS Football Operations Football Operations Football Operations Football Operations Football Operations Training Staff Media Relations Media Relations Community Relations
Kip Helt Antoinette Larson Steve Heck  MEDICAL S  Dr. Dana Seltzer Matt Anderson  STAFF ASSIS  Kevin Bergsmith Greg Boughton Jason Bougie Genaro Fernandez Michael Guthrie-Maston Ken Hamilton Allie Irving Iryna Ivanova Stephanie Miller Jerry Montejano	Director of Game Operations Arena Operations Statistical Crew Leader  STAFF Team Physician PA for Dr. Seltzer  STANTS Football Operations Football Operations Football Operations Football Operations Football Operations Training Staff Media Relations Media Relations Community Relations Football Operations
Kip Helt Antoinette Larson Steve Heck  MEDICAL S  Dr. Dana Seltzer Matt Anderson  STAFF ASSIS  Kevin Bergsmith Greg Boughton Jason Bougie Genaro Fernandez Michael Guthrie-Maston Ken Hamilton Allie Irving Iryna Ivanova Stephanie Miller Jerry Montejano Josh Robbins	Director of Game Operations Arena Operations Statistical Crew Leader  STAFF Team Physician PA for Dr. Seltzer  STANTS Football Operations Football Operations Football Operations Football Operations Football Operations Training Staff Media Relations Media Relations Community Relations Football Operations Media Relations Media Relations Football Operations
Kip Helt Antoinette Larson Steve Heck  MEDICAL S  Dr. Dana Seltzer Matt Anderson  STAFF ASSIS  Kevin Bergsmith Greg Boughton Jason Bougie Genaro Fernandez Michael Guthrie-Maston Ken Hamilton Allie Irving Iryna Ivanova Stephanie Miller Jerry Montejano Josh Robbins Krisanne Ryther	Director of Game Operations Arena Operations Statistical Crew Leader  STAFF Team Physician PA for Dr. Seltzer  STANTS Football Operations Football Operations Football Operations Football Operations Football Operations Training Staff Media Relations Media Relations Community Relations Football Operations Media Relations Media Relations New Media Media Relations
Kip Helt Antoinette Larson Steve Heck  MEDICAL S  Dr. Dana Seltzer Matt Anderson  STAFF ASSIS  Kevin Bergsmith Greg Boughton Jason Bougie Genaro Fernandez Michael Guthrie-Maston Ken Hamilton Allie Irving Iryna Ivanova Stephanie Miller Jerry Montejano Josh Robbins Krisanne Ryther Matt Weyrick	Director of Game Operations Arena Operations Statistical Crew Leader  STAFF Team Physician PA for Dr. Seltzer  STANTS Football Operations Football Operations Football Operations Football Operations Football Operations Training Staff Media Relations Media Relations Community Relations Football Operations Media Relations Football Operations Media Relations Football Operations Football Operations New Media Media Relations New Media Media Relations Football Operations
Kip Helt Antoinette Larson Steve Heck  Dr. Dana Seltzer Matt Anderson  STAFF ASSIS  Kevin Bergsmith Greg Boughton Jason Bougie Genaro Fernandez Michael Guthrie-Maston Ken Hamilton Allie Irving Iryna Ivanova Stephanie Miller Jerry Montejano Josh Robbins Krisanne Ryther Matt Weyrick Berley White	Director of Game Operations Arena Operations Statistical Crew Leader  STAFF Team Physician PA for Dr. Seltzer  STANTS  Football Operations Football Operations Football Operations Football Operations Football Operations Training Staff Media Relations Media Relations Community Relations Media Relations Football Operations Media Relations Media Relations Football Operations Media Relations Football Operations New Media Media Relations Football Operations New Media Football Operations New Media Football Operations New Media Football Operations Training Staff
Kip Helt. Antoinette Larson Steve Heck  Dr. Dana Seltzer Matt Anderson  STAFF ASSIS Kevin Bergsmith Greg Boughton Jason Bougie Genaro Fernandez Michael Guthrie-Maston Ken Hamilton Allie Irving Iryna Ivanova Stephanie Miller Jerry Montejano Josh Robbins Krisanne Ryther Matt Weyrick Berley White Dave Wolfmeyer	Director of Game Operations Arena Operations Statistical Crew Leader  STAFF Team Physician PA for Dr. Seltzer  STANTS Football Operations Football Operations Football Operations Football Operations Football Operations Training Staff Media Relations Media Relations Media Relations Community Relations Media Relations Football Operations Football Operations Media Relations Football Operations Football Operations Football Operations New Media Media Relations Football Operations Training Staff Football Operations Training Staff
Kip Helt Antoinette Larson Steve Heck  Dr. Dana Seltzer Matt Anderson  STAFF ASSIS  Kevin Bergsmith Greg Boughton Jason Bougie Genaro Fernandez Michael Guthrie-Maston Ken Hamilton Allie Irving Iryna Ivanova Stephanie Miller Jerry Montejano Josh Robbins Krisanne Ryther Matt Weyrick Berley White	Director of Game Operations Arena Operations Statistical Crew Leader  STAFF Team Physician PA for Dr. Seltzer  STANTS Football Operations Football Operations Football Operations Football Operations Football Operations Training Staff Media Relations Media Relations Media Relations Community Relations Media Relations Football Operations Football Operations Media Relations Football Operations Football Operations Football Operations New Media Media Relations Football Operations Training Staff Football Operations Training Staff

# MIKE GALLOWAY

### **Managing Partner**

Michael Galloway is entering his first season as the Managing Partner of the Arizona Rattlers.

Galloway retired as a Police Lieutenant from the City of Mesa Police Department in 2001. He founded Galloway Asset Management, LLC, a SEC federally Registered Investment Advisory firm, to focus on serving the financial needs of Police Officers and Fire Fighters. Prior to joining Mesa



Police Department, he served in the United States Marine Corps. He is an honorary member of the United Mesa Fire Fighters Local 2260, and serves on the Board of Directors for East Valley Firefighter Charities.

Galloway served under both Governor Napolitano and Governor Brewer as a member of the Arizona Public Safety Personnel Retirement System. During his tenure, he served as Chairman of the Investment Committee and later Chair of the Public Safety Pension Board. One of Galloway's last duties as Chairman was to attend the Pension System of the Year Awards where AZ PSPRS had been nominated for pension system of the year.

Galloway is the CEO President of Galloway Asset Management, LLC a subsidiary of Public Safety Financial, LLC. He is a Branch Manager with Cambridge Investment Research, Inc., an independent (FINRA) broker/dealer. His business serves thousands of Arizona police officers and fire fighters. Galloway is currently serving as the Speaker of the House with the Arizona Sports & Tourism Authority.

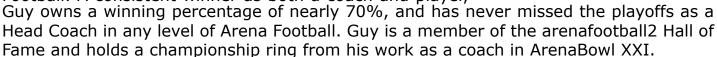
Galloway and his wife Cathy, a retired Sergeant with the Mesa Police Department, live in Mesa, Ariz. with their three children Taylor, Lauren, and Ryan.

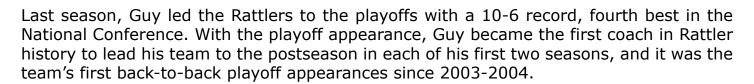
# KEVIN GUY

## General Manager/ Head Coach

Kevin Guy begins his 11th season coaching in Arena Football, his seventh as a Head Coach and his third in that position with the Arizona Rattlers. He also adds the duties of General Manager for 2011.

This season, Guy continues his illustrious career in Arena Football. A consistent winner as both a coach and player,





The 2010 Rattlers finished near the top of the league in both overall offense and defense, while sporting a pair of record-breaking rookies in WR Rod Windsor and QB Nick Davila. Both recruited to the Rattlers by Guy, Windsor broke AFL records in receptions (193) and receiving yards (2,372), while Davila completed the most prolific passing season in Rattlers' history, breaking team records in passing yards (4,858), passing TDs (102) and completion percentage (67.3).

Guy now sits in the second spot in all-time wins as a Rattler head coach.

While the AFL was reorganizing in 2009, Guy continued his duties with the Arizona Rattlers while also consulting with the General Manager and the Head Coach of the Rio Grande Valley Dorados (af2). Guy assisted with all aspects of the Rio Grande organization, including business and football operations. Under his advisement, Guy helped Rio Grande return to the af2 playoffs after missing them the year before.

With the Rattlers in 2008, his first with the team, Guy successfully turned around one of the AFL's most storied franchises after a few down years. After the team finished with the second-worst record in the league in 2007, Guy took over in 2008 and led the team to the third-best in the conference and a first-round home-playoff game. He finished the year as one of only four coaches to receive votes for AFL Coach of the Year, and as the runner up for the award. Guy built the team virtually from scratch, ending 2008 with only three players from the 2007 team and entering the season with nine rookies and seven second-year players.



# **KEVIN GUY**

Under Guy, the Rattlers' defense led the AFL in rushing yards allowed per game and per carry, and held teams to the fewest first downs per game. The defense led the league in red-zone efficiency. Opponents scored only 67.1 percent of the time they were inside the 10 yardline, five percent better than the AFL's second-ranked red-zone defense (New York, 72.1%). Arizona was the only team in the league to hold its opposing quarterbacks to under a 59.9% completion percentage for the entire season.

Guy joined the Rattlers on August 10, 2007, shortly after winning ArenaBowl XXI as the defensive coordinator of the San Jose SaberCats. Under Guy, the SaberCats were known as one of the league's best defensive squads and also advanced to the American Conference Finals in 2006 in addition to the ArenaBowl victory. In 2007, under Guy's leadership, the SaberCats allowed the second fewest points in the league, an average of only 47.6 points per game. The SaberCats finished fifth in the league in both yards allowed per game with 281.3 and in passing yards allowed with 266.2. Coach Guy's defense also led the league in red-zone defense (71.4 percent), fumble recoveries (20), fumble returns (18), fumble return average (6.7) and interception returns for touchdowns (5). The SaberCats were also second in turnover margin (+21), fumble returns for touchdowns (5), and first downs allowed (311), third in interceptions (22), and fourth in sacks (19).

In Coach Guy's first season with the SaberCats, the team finished fourth in turnover margin with plus-seven, a dramatic improvement from the team's minus-one margin the year before. They improved from 16 to 18 interceptions, 11 to 16 fumbles recovered, one to four interceptions returned for touchdowns, and scored two touchdowns on fumble returns after having none the prior year.

When Guy joined the San Jose SaberCats in 2005, he left the af2 with the most wins in the history of the league. Guy amassed 52 career wins in his four seasons, averaging 13 victories a season. He also grabbed a Coach of the Year honor and finished with a .732 winning percentage while leading the Tennessee Valley Vipers (2002-04) and Rio Grande Valley Dorados (2005).

Guy spent 2005 as Head Coach and Director of Football Operations for the Texas-based Dorados, leading the club to a 10-6 regular season record and a trip to the league's National Conference championship game. The Dorados' last win in 2005, a 65-42 win over Tulsa in the playoffs, lifted Guy to the top of the league's coaching leaders.

Before heading to Rio Grande, Guy serve as Head Coach and Football Operations Director of the Tennessee Valley Vipers, winning 39 of 48 regular season games and claiming a division title in each season. During the 2003 campaign, the Vipers won their first 14 games and advanced to the Conference Championship game, earning Guy the Coach of the Year award.

During Guy's tenure as an af2 coach, his teams were consistently ranked near the top of the major statistical categories while working with rosters that had experienced a high

# KEVIN GUY

rate of turnover. Guy had 31 players in four years advance from the af2, with five joining the National Football League. He has also coached Ironman of the Year, Defensive Player of the Year, and Lineman of the Year award winners while having 14 players earn All-af2 recognition.

In 2001, Guy became the Defensive Coordinator of the Florida Bobcats of the AFL where his defense held its opponents to fewer than 30 points a game twice and forced 26 turn-overs on the year. The Bobcats also averaged six defensive stops per game.

Guy joined the coaching ranks following an AFL playing career that lasted four seasons. He started the 2000 campaign as the Defensive Coordinator with the New Jersey Red Dogs before, at only 26 years of age, being elevated to Interim Head Coach for the remaining four games of the season. His team ranked fourth in the AFL in total defense and fifth in pass defense. Over the final four games as Head Coach, the Red Dogs scored an average of nearly 10 points a game more than the first 10 games.

As a player, Kevin played four seasons in the AFL, playing with the Minnesota Fighting Pike (1996), the New Jersey Red Dogs (1997-99), and the Orlando Predators (1999) primarily as a WR/DB, and helped the Predators advance to ArenaBowl XIII.

Kevin attended the University of West Alabama (formally Livingston University) from 1991-1995. He was born December 6, 1972 in Birmingham, Alabama.




# KANI KAUAHI

## Assistant Head Coach

Kani Kauahi enters his fourth year and third season coaching in Arena Football, all of which have been with the Arizona Rattlers.

Kauahi began his coaching career in 1995 at Mesa Community College as the offensive line coach. During the



1996-97 seasons, Kauahi gained NFL coaching experience as the strength and conditioning coach with the Arizona Cardinals. Spending the majority of his coaching career working with teams from the Canadian Football League, Kauahi coached the offensive lines of the BC Lions (1998-2000), Ottawa Renegades (2002-2005), and the Hamilton Tiger-Cats (2006). Kauahi also spent one season with the San Francisco Demons of the XFL.

Kauahi played 11 years in the National Football League at center with the Seattle Seahawks, Green Bay Packers, Phoenix Cardinals and Kansas City Chiefs.

Collegiately, Kauahi played on the offensive lines for Arizona State University and the University of Hawaii.


Born September 6, 1959 in Kekaha, Hawaii. Kauahi has most recently been coaching at the University of Waterloo in Waterloo, Ontario, Canada as the offensive line coach. Married for 30 years to his wife, Gay, and they have three children: Kalei, Kamana, and Hana. Kalei and Kamana both serve our country in the Army and Navy, respectively. Hana is soon to be a beautician. Kani and Gay share five beautiful grand babies.

# **OMARR SMITH**

# **Defensive Coordinator**

Omarr Smith enters his third season coaching in Arena Football, and his second with the Arizona Rattlers. This will be his 11th season of overall Arena Football experience.

Smith coached the 2009 season for the Arkansas Twisters (arenafootball2), instructing the team's defensive back



corps. Under his tutelage, the team was highly ranked in many key categories, including overall defense, passing defense and turnover margin. The Twisters ranked second in the af2 in opponent first downs and sixth in allowed third down conversions. Smith also coached defensive backs for Whittier College & Phoenix College.

Smith played mostly defensive back for eight seasons in the AFL, seven of them with the San Jose SaberCats. He won four championships in his eight years, three of them consecutively (2002-04). During his career, he had 35 career interceptions and eight career INT returns for touchdowns. Smith was named the Defensive MVP of ArenaBowl XXI, his fourth championship. He played four years at DB at San Jose State University, where his 13 career interceptions rank second highest in school history.

His full name is Omarr Ali Hasan Smith. Was born April 7, 1977 in Chicago, Illinois. Omarr has done work in broadcasting, covering various junior college football, high school football and volleyball games. In his spare time he enjoys bowling. Recently received his Master's Degree in Adminstration of Justice and Security from the University of Phoenix.

# JT THOMPSON

# **Director of Team Operations**

JT Thompson has been with the Arizona Rattlers since 1996. Before joining the team she spent ten years as a department secretary for America West Airlines training and airport operations offices at their hub in Phoenix.

Prior to that she spent four years with Disc Jockey Entertainment as an entertainer and office administrator. She holds an associate's degree in Broadcast Communications from Miller Institute.



JT is responsible for multiple aspects of football operations, including team travel, accommodations, and game day operations.

Born in New York, JT is a widow with two grown children, Michael and Cari.

# TIM FLANIGAN

# Vice President of Sales & Marketing

Tim Flanigan is entering his fourth season as the Vice President of Sales and Marketing for the Arizona Rattlers. Flanigan is also in charge of all signage in the arena, as well as all sponsorship promotions. He is also very involved in the team's community relations and charity functions.

Flanigan has lived in the Valley for over 30 years and is a graduate from Arizona State University. He actually went to the very first Rattler game and has been a fan ever since.



He was a small business owner for several years before coming to the Rattlers. Owning a small business has helped Flanigan understand the difficulties other local companies can have in finding the right advertising and getting their names out to the public. He is a firm believer in his sponsors getting the best possible return on their investment.

# **ZACH TRUTY**

# Director of Public Relations/ Player Personnel

Zach Truty is in his first season with the Arizona Rattlers as Director of Public Relations/Player Personnel. He rejoins the Rattlers, after previously holding the position of coaching and player personnel assistant for the organization in 2008.



In 2010, Truty served as recruiting coordinator for the Eastern Michigan University football program, where he also assisted with the team's publicity. Prior to his time at Eastern Michigan, he worked with the Detroit Lions and the Jacksonville Jaguars.

Truty attended the University of Michigan (2004-2008), where he worked in both the athletic media relations and football recruiting departments. A native of Normal, Ill., Truty graduated from University High School in 2004 after earning three football letters and serving as a football captain.

# TODD CONNER

# **Quality Control**

Todd Conner is in his second year with the Arizona Rattlers and his first in the Quality Control department.

In 2010, Conner joined the Rattlers as a Football Operations intern.

Conner was the General Manager of Barro's Pizza in Mesa for 30 years before joining the Rattlers staff.



Part of the 1981 Fullerton College South Coast Conference Championship team as a Wide Receiver. Went to Esperanza High School, and was part of the school's first state football championship in 1979.

Conner currently resides in Gilbert with his wife, Audrey. He and his wife have two children, Kara and Brianna. Conner also has a granddaughter, Kaydence.

# RANDY GASPAR

### **Equipment Manager**

Randy Gaspar returns for his 11th season as the Rattlers' Equipment Manager. Prior to his current position, Gaspar spent two years as the Rattlers' assistant video coordinator. Gaspar also spent 13 years as a team assistant for the Phoenix Suns.

Gaspar also owns a screen printing and embroidery business, "Bling 'N Ink".

He and his wife Monica, reside in Glendale with their three children, Jonathan, Jacob and Jordan.



# RON KORDONOWY

### **Athletic Trainer**

Ron Kordonowy is in his first year with the Arizona Rattlers as the team's Athletic Trainer.

Since moving to Arizona in 1990, Kordonowy has been the Athletic Trainer for Shadow Mountain HS, Moon Valley HS and is currently the head Athletic Trainer at Greenway HS. In the professional sports scene, Kordonowy was the Head Athletic Trainer for the New Mexico Scorpions Hockey team, the Albuquerque Geckos Soccer team and worked with the Chicago Cubs' Rookie League.



As a football athletic trainer, Kordonowy worked with the Massachusetts Marauders Arena Football team in 1994 and in 2001 was the Assistant Athletic Trainer for NFL Europa's Amsterdam Admirals.

Kordonowy received his B.S. Degree in Athletic Training from North Dakota State University in 1989.

Ron currently resides in El Mirage and enjoys all sporting activities especially hiking and hunting.

# BRANDY DAIMWOOD-BOUCHY

### **Sidewinders Dancers Director**

Brandy Daimwood-Bouchy is entering her second season with the Arizona Rattlers. Before joining the team, she directed the AFL's Orlando Predators Dancers for eight seasons and prior to that she danced for the NBA's Orlando Magic for five years. Brandy also choreographed and taught at a competitive dance studio in Orlando, FL for eight years.

In addition to having performed all over the country, Brandy has extensive choreography and teaching experience. When Brandy is not with the Sidewinders Dancers, she loves to spend time with her husband and five sons.



# ANGIE BAKER

# Sidwinders Dancers Co-Director

Angie has been involved in the cheerleading and dance industry for almost 20 years. She cheered professionally for six years, four of those with the Arizona Rattlers. During her time as a Sidewinder, Angie represented the Rattlers at the Arena Bowl in 2007 and at the Talladega International Speedway as part of the AFL's Dream Team.

Angie was an Arizona Cardinals Cheerleader from 2008-10 and performed at the Super Bowl in Tampa FL. She was



also a member of the Arizona Cardinals Show Team and had the opportunity to travel to Ft. Hood and perform for the military and its families. She is a veteran Cheerleading Instructor and Judge for USA and stays busy with competitions and dance/cheer events year-round. Angle and her husband, Chad, live in Glendale, AZ and enjoy traveling and staying active.

# 2611 RATLER PLAYERS

# RATTLERS ROSTER

No.	Pos.	Name	Hgt	Wgt	DOB	College
22	DB	Anderson, Vincent	6' 0"	200 lbs	10/12/85	Southern Missouri State
32	FB/LB	Armstrong, Odie	6' 1"	260 lbs	9/30/81	Northwest Oklahoma State
52	OL/DL	Booker, John	6' 4"	315 lbs	4/23/86	San Jose State
31	WR/DB	Burgess, Rudy	5' 11"	183 lbs	9/19/84	Arizona State
55	OL	Carvalho, Brennan	6' 1"	300 lbs	12/31/85	Portland State
63	OL	Clark, Devin	6' 4"	325 lbs	5/22/87	New Mexico
81	WR/DB	Colvin, Cameron	6' 2"	220 lbs	3/5/86	Oregon
71	OL	Cue, Ryan	6' 1"	320 lbs	3/1/86	Wayne State
10	QB	Davila, Nick	6' 3"	210 lbs	5/22/85	Cincinnati
72	OL/DL	Durham, Alonzo	6' 3"	305 lbs	12/17/86	Nevada
96	DL	Earl, Randy	6' 4"	295 lbs	7/5/87	Minnesota State
79	OL	Edwards, Steve	6' 5"	330 lbs	2/20/79	Central Florida
19	DB	Floyd, Marquis	6' 0"	195 lbs	3/17/80	West Georgia
9	WR	Forse, Nate	6' 4"	220 lbs	2/29/84	California-Pennsylvania
18	WR	Fox, Glen	6' 2"	205 lbs	9/29/86	South Dakota State
3	WR/DB	Geathers, Jason	6' 3"	205 lbs	9/8/80	Miami
94	OL/DL	Glasper, Tyre	6' 3"	265 lbs	4/14/87	North Carolina A&T
4	DB	Gray, Virgil	5' 10"	195 lbs	3/7/84	Rhode Island
98	OL/DL	Harrington, Kyle	6' 4"	290 lbs	4/3/87	UMass
7	QB	Harris, Trevor	6' 2"	220 lbs	5/31/86	Edinboro
23	WR	Harvey, Trandon	5' 11"	190 lbs	5/23/83	Washington State
77	DL	Hawthorne, Anttaj	6' 3"	310 lbs	11/15/81	Wisconsin
6	DB	Hill, Vince	6' 0"	185 lbs	11/22/85	Miles
75	OL/DL	Jenkins, Craig	6' 5"	320 lbs	2/10/87	Mississippi State
56	DL	Jones, Ron	6' 4"	275 lbs	9/17/81	Southern Mississippi
2	QB/WR	Lee, Xavier	6' 4"	235 lbs	4/9/86	Florida State
97	OL/DL	LeFall, Dwayne	6' 3"	260 lbs	4/21/81	Akron
8	WR	Madkins, Jason	6' 5"	225 lbs	2/27/85	Sam Houston State
20	FB/LB	McCullough, Kevin	6' 2"	240 lbs	6/29/84	Cincinnati
70	DL	Pittman, Marcus	6' 5"	290 lbs	5/10/86	Troy
15	WR	Reed, Kerry	6' 2"	205 lbs	10/24/84	Michigan State
5	DB	Rollins, Rod	6' 0"	190 lbs	10/27/87	Boston College
11	K	Schroeder, Joe	5' 10"	195 lbs	5/22/87	Sacred Heart University
21	DB	Swanson, Riley	6' 0"	185 lbs	4/20/84	Wake Forest
49	DL	Tillman, Marcus	6' 4"	275 lbs	10/8/87	Mississippi
25	WR/DB	Turner, Craig	5' 8"	195 lbs	12/4/85	Southern Illinois
27	DB	Wright, TJ	5' 11"	180 lbs	11/29/83	Ohio

# RATTLERS ROSTER

No.	Pos.	Name	Hgt	Wgt	DOB	College
2	QB/WR	Lee, Xavier	6' 4"	235 lbs	4/9/86	Florida State
3	WR/DB	Geathers, Jason	6' 3"	205 lbs	9/8/80	Miami
4	DB	Gray, Virgil	5' 10"	195 lbs	3/7/84	Rhode Island
5	DB	Rollins, Rod	6' 0"	190 lbs	10/27/87	Boston College
6	DB	Hill, Vince	6' 0"	185 lbs	11/22/85	Miles
7	QB	Harris, Trevor	6' 2"	220 lbs	5/31/86	Edinboro
8	WR	Madkins, Jason	6' 5"	225 lbs	2/27/85	Sam Houston State
9	WR	Forse, Nate	6' 4"	220 lbs	2/29/84	California-Pennsylvania
10	QB	Davila, Nick	6' 3"	210 lbs	5/22/85	Cincinnati
11	K	Schroeder, Joe	5' 10"	195 lbs	5/22/87	Sacred Heart University
15	WR	Reed, Kerry	6' 2"	205 lbs	10/24/84	Michigan State
18	WR	Fox, Glen	6' 2"	205 lbs	9/29/86	South Dakota State
19	DB	Floyd, Marquis	6' 0"	195 lbs	3/17/80	West Georgia
20	FB/LB	McCullough, Kevin	6' 2"	240 lbs	6/29/84	Cincinnati
21	DB	Swanson, Riley	6' 0"	185 lbs	4/20/84	Wake Forest
22	DB	Anderson, Vincent	6' 0"	200 lbs	10/12/85	Southern Missouri State
23	WR	Harvey, Trandon	5' 11"	190 lbs	5/23/83	Washington State
25	WR/DB	Turner, Craig	5' 8"	195 lbs	12/4/85	Southern Illinois
27	DB	Wright, TJ	5' 11"	180 lbs	11/29/83	Ohio
31	WR/DB	Burgess, Rudy	5' 11"	183 lbs	9/19/84	Arizona State
32	FB/LB	Armstrong, Odie	6' 1"	260 lbs	9/30/81	Northwest Oklahoma State
49	DL	Tillman, Marcus	6' 4"	275 lbs	10/8/87	Mississippi
52	OL/DL	Booker, John	6' 4"	315 lbs	4/23/86	San Jose State
55	OL	Carvalho, Brennan	6' 1"	300 lbs	12/31/85	Portland State
56	DL	Jones, Ron	6' 4"	275 lbs	9/17/81	Southern Mississippi
63	OL	Clark, Devin	6' 4"	325 lbs	5/22/87	New Mexico
70	DL	Pittman, Marcus	6' 5"	290 lbs	5/10/86	Troy
71	OL	Cue, Ryan	6' 1"	320 lbs	3/1/86	Wayne State
72	OL/DL	Durham, Alonzo	6' 3"	305 lbs	12/17/86	Nevada
75	OL/DL	Jenkins, Craig	6' 5"	320 lbs	2/10/87	Mississippi State
77	DL	Hawthorne, Anttaj	6' 3"	310 lbs	11/15/81	Wisconsin
79	OL	Edwards, Steve	6' 5"	330 lbs	2/20/79	Central Florida
81	WR/DB	Colvin, Cameron	6' 2"	220 lbs	3/5/86	Oregon
94	OL/DL	Glasper, Tyre	6' 3"	265 lbs	4/14/87	North Carolina A&T
96	DL	Earl, Randy	6' 4"	295 lbs	7/5/87	Minnesota State
97	OL/DL	LeFall, Dwayne	6' 3"	260 lbs	4/21/81	Akron
98	OL/DL	Harrington, Kyle	6' 4"	290 lbs	4/3/87	UMass

# **#22 VINCENT ANDERSON**

**Defensive Back** 

Date of Birth: 10-12-1985

Height: 6-0 Weight: 200

Experience: Rookie

College: Southeast Missouri St.



### **ARENA FOOTBALL EXPERIENCE**

Vincent Anderson is entering his first season in Arena Football with the Rattlers.

### **COLLEGE**

Anderson gained his college experience as a Redhawk at Southeast Missouri State. In 2008, Anderson finished 2nd on the team for tackles with 81, including a team record of five solo tackles against 6th ranked Missouri. He also had four pass break ups and three fumble recoveries. In 2007, Anderson started the first five games as a wide receiver but finished the season at free safety for the final five games. He had 42 tackles including 23 solo tackles and was the team's 6th leading tackler. Additionally, Anderson also finished as the fifth leading defensive back with 12 interceptions for 122 yards. Before attending Southeast Missouri State, Anderson played in the local Phoenix area at Mesa Community College where he had 36 receptions for 550 yards and seven touchdowns. Anderson majored in criminal justice.

### **HIGH SCHOOL/PERSONAL**

Vincent Anderson was born October 12, 1985 to Vincent and Allison Anderson in East St. Louis, Illinois. Anderson attended Belleville East High School where he played wide receiver and free safety. Anderson's favorite football player is Ed Reed.

# **#32 ODIE ARMSTRONG**

Fullback/Linebacker

Date of Birth: 09-30-1981

Height: 6-1 Weight: 260

Experience: 2 Years

College: Northwest Oklahoma St.



### ARENA FOOTBALL EXPERIENCE

Odie Armstrong is entering his third season in Arena Football, all in the AFL and his first with the Rattlers. Led the AFL in rushing in 2010 while with the Tulsa Talons, racking up 349 yards in 74 rushes for an astounding 4.7 yard average. Also scored 13 touchdowns on the ground, and caught two passes for scores. Caught 11 total passes for 70 yards. Named to the AFL All-Rookie team in 2008 while with the Orlando Predators. Rushed 39 times for 102 yards and two scores, while adding 20 receptions and 258 yards and seven TDs. Also played for the Tulsa Talons on its 2007 Championship team.

### OTHER PROFESSIONAL EXPERIENCE

Played for the California Redwoods in the UFL in 2009.

### COLLEGE

Lead the Northwestern Oklahoma State Rangers to an NAIA national runner-up finish in 2003. Awarded 2005 NAIA All America 1st Team Offense for RB. Lead the team in rushing in 2005 with 1,230 yards and 18.7 carries in a mere 8 games. Currently second in rushing yards in school history.

### **HIGH SCHOOL/PERSONAL**

Born in Vardaman, Miss. Attended Vardaman High School where he rushed for a school-record 5,838 yards and 104 touchdowns, including 39 TDs as a senior, still a Mississippi record. Met wife, Natalie, at Northwestern Oklahoma State in 2003. Has two children, Tyiashia and Paytyn.

# **#54 JOHN BOOKER**

Offensive/Defensive Lineman

Date of Birth: 09-23-1986

Height: 6-4 Weight: 315

Experience: 1 Year

College: San Jose State



### **ARENA FOOTBALL EXPERIENCE**

John Booker is entering his third season in Arena Football, his second in the AFL and with the Rattlers. Booker played on both the offensive line and fullback for the Rattlers in 2010. He led the team in carries and second in yards with 46 yards on 24 attempts, including a long of 11. Started every game in 2009 for the Spokane Shock, then of the af2. Anchored the offensive line which helped the team to 27 rushing touchdowns and QB Nick Davilla to an 86 touchdown season. When not blocking, Booker also hauled in 10 passes for 121 yards and four touchdowns.

### OTHER PROFESSIONAL EXPERIENCE

Signed with the San Francisco 49ers as a rookie free agent in 2008. Was released after training camp.

### **COLLEGE**

Four year starting offensive lineman for San Jose State University. Was named All-WAC in 2006 and team captain of the linemen in 2007. Played in the Texas vs. The Nation All- Star game in 2008 after completing his collegiate career. Also a 2004 Academic All-WAC selection. Was the second known true freshman to start at offensive guard since fresh¬man eligibility was restored in 1972.

### **HIGH SCHOOL/PERSONAL**

Received second-team All-State honors at Hayward (Calif.) High School (Coach Frank Moreno). As a senior, he was a first-team All-North Coast Section, All-Bay Area and All-League pick. The two-sport letter-winner also lettered in track and field. Has two older brothers; Travis and Andre Booker. Also one older sister, Jalynda Booker, and one younger sister, Jessica Booker. Mother is Pamela Emerson. In the offseason, Booker works with elementary school children in an after school program in San Jose, Calif. Hometown is Hayward, Calif.

# **#31 RUDY BURGESS**

Wide Receiver/Defensive Back

Date of Birth: 09-19-1984

Height: 5-11 Weight: 183

Experience: Rookie

College: Arizona State



### ARENA FOOTBALL EXPERIENCE

Rudy Burgess is entering his first season in Arena Football with the Rattlers.

### OTHER PROFESSIONAL EXPERIENCE

Was a gridiron football wide receiver for the Edmonton Eskimos of the Canadian Football League in 2010. Played two games in the IFL for the Fairbanks Grizzlies. Signed by the Indianapolis Colts to play WR as an undrafted free agent in 2008. Also was a member of the Chicago Bears and New York Jets.

### **COLLEGE**

Burgess was a four year performer at Arizona State, starting 25 of 45 career games. Played several different positions including wide receiver, tailback, cornerback, kick and punt returner, and even threw a touchdown pass during his Sun Devil career. The 14th player in NCAA history to top 1,000 yards rushing, receiving, and returning. Earned honorable mention All-Pac Ten honors in 2005 and 2007.

### HIGH SCHOOL/PERSONAL

A two-way starter and team captain at Desert High School in Edwards, CA. Won the 2002 High Desert League Defensive Player of the Year Award as a defensive back and also made first-team all-league at wide receiver. Rushed for 1,235 yards and 12 TDs and caught 22 passes for 656 yards and nine more touchdowns as a senior. Defensively, Bur gess intercepted six passes, two of which were returned for TDs. Participated in track and field, setting the CA Division 12 triple jump record with a mark of 50'10." Son of Avery and Rudy Burgess. Has one brother, Devonn. Hobbies are cooking and health & fitness. Earned a degree from Arizona State University in Education and African American Studies.

# **#55 BRENNEN CARVALHO**

Offensive/Defensive Lineman

Date of Birth: 12-08-1986

Height: 6-1 Weight: 300

Experience: 1 Year

College: Portland State



### ARENA FOOTBALL EXPERIENCE

Brennan Carvalho is entering his second season in Arena Football, both with the Rattlers. Played in seven games for the Rattlers, starting five. Though most of his starts came on the of–fensive line, Carvalho also played fullback. Has the distinction of scoring on his very first, and only, career rushing attempt (against Tampa Bay). An injury ended his season in June.

### OTHER PROFESSIONAL EXPERIENCE

Signed with the Green Bay Packers as a rookie free agent in 2008 and made the team's practice squad that season.

### **COLLEGE**

Carvahlo enjoyed an illustrious career at Portland State, capping his career by winning the Division I FCS Remington Award, which is given annually to the nation's best center, in 2007. Named All-American twice, once at center and once at guard. Named First-Team All-Big Sky for three consecutive seasons (2005-07) starting as a sophomore. Three year starter with 39 consecutive starts, the most of any player in the 2007 senior class. In 2007 was also named to the College Sports News Fabulous 50 and participated in the 2008 Hula Bowl at the conclusion of the season. Was rated the top center in Division I FCS prior to that season. In 2005 and 2006 anchored the Portland State offensive line that allowed the fewest sacks in the Big Sky Conference. Became a full-time starter in 2005 and was named third-team All-American by Don Hansen's Football Gazette. Part of an offensive line that led the Big Sky Conference to the best rushing game. Pulled off his redshirt for the sixth game of the season and became a starter as a true freshman. Team went 4-2 in his starts, averaging 215.7 yard rushing and only a single sack during the period; didn't turn 18 until after the end of that season.

### HIGH SCHOOL/PERSONAL

Born in Kapa'a, Hawaii. Lettered three times in football at Kamehameha High School. First Team All-League as a junior and a senior. Named first-team All-State as a senior. Played in the Hawaii Union Builders Foundation Goodwill All-Star game. Son of Bernard and Regina Carvalho.

# **#63 DEVIN CLARK**

Offensive Lineman

Date of Birth: 05-22-1987

Height: 6-4

Weight: 325

Experience: 1 Year

College: New Mexico



### ARENA FOOTBALL EXPERIENCE

Devin Clark is entering his second season in the Arena Football League, both with the Rattlers. Clark was signed just prior to the Oklahoma City game in June of 2010. Started on the of—fensive line that week and every week for the remainder of the season. Finished the season with seven offensive line starts. Made his first career reception at Spokane.

### OTHER PROFESSIONAL EXPERIENCE

Before signing with the Rattlers on June 8, 2010, Devin played in the NFL with the Wash¬ington Redskins in 2008. He played in two games, one against division rival Philadelphia Eagles and one against the Cincinnati Bengals. Before being activated, Devin played on the practice squad. He was originally an undrafted free-agent by the Redskins.

### **COLLEGE**

Devin played two years of college ball at the University of New Mexico after transferring from Scottsdale Community College. He started for the Lobos both his Junior and Senior seasons. At SCC, Devin started as a freshman and was named an All-American as a sophomore.

### **HIGH SCHOOL/PERSONAL**

Devin Clark was born May 22, 1987 to mother Janet Clark and father Herbert Clark. In high school, he was named to the All-State team as both a junior and a senior. He also participated in the Junior National Olympic Weight Lifting competition.

# **#81 CAMERON COLVIN**

Wide Receiver

Date of Birth: 03-05-1986

Height: 6-2

Weight: 220

Experience: Rookie

College: Oregon



### ARENA FOOTBALL EXPERIENCE

Cameron Colvin is entering his first season in Arena Football with the Arizona Rattlers.

### OTHER PROFESSIONAL EXPERIENCE

Signed as a free agent with the San Francisco 49ers in 2008. Signed with the UFL Sacramento Mountain Lions in 2010.

### **COLLEGE**

Colvin attended the University of Oregon from 2004 to 2007 and started at wide receiver his freshman and sophomore year. He ended his tenure at Oregon with 74 catches for 892 yards and six TDs. Colvin also rushed for two touchdowns in Oregon's high-powered offense. As a 12-game starter in 2005, Colvin finished the season as the team's fifthleading receiver. As a freshmen, he was sixth on the team in receiving yards, while earning one starting nod at California. Colvin's junior and senior seasons were marred with injuries.

### HIGH SCHOOL/PERSONAL

Colvin attended football powerhouse De La Salle High School in Pittsburgh, CA. Compet¬ing for a high school that holds the national record of 151 straight wins, lasting from 1992 to 2004, Colvin was one of the top recruits in the nation. Ranked by Rivals.com as the second best player at his position, 17th nationally, and third in California. In 2009, he became the CEO of his own Agency/Entertainment and Production Company, CamColvin Inc. With CamColvin Inc., Cameron intends to teach, inspire and network within his community. For more information, visit www.camcolvinuniverse.net.

# **#71 RYAN CUE**

Offensive Lineman

Date of Birth: 03-01-1986

Height: 6-1

Weight: 320

Experience: Rookie

College: Wayne State



### **ARENA FOOTBALL EXPERIENCE**

Ryan Cue is entering his first season in the Arena Football League with the Rattlers.

### OTHER PROFESSIONAL EXPERIENCE

Played for the Green Bay Blizzard of the IFL in 2010, starting all 18 games at both center and guard. Started the last eight games for the Milwaukee Iron of the AF2 in 2009.

### **COLLEGE**

Cue played football at Wayne State. Played in a total of 42 games, where he compiled 29 starts at left guard. Played in all 11 games his senior season, starting in nine of them at left guard. Started nine of 10 games as a redshirt junior and had his starting streak of 20 games end against Ashland due to injury. Made the All-GLIAC Second Team in 2006 and was also named to Don Hansen's Football Gazette All- Northwest Region Third Team. After redshirting in 2005, moved to guard, started all 11 games the following season and helped contribute to a Warriors' offense that average over 200 rushing yards a game. Began his career at center, where he played in all 10 games as a freshman.

### **HIGH SCHOOL/PERSONAL**

Cue was a 3A All-State 1st team member while helping to lead his Miami, FL, Pace High School team to the 3A State Championship. Cue was a District Wrestling Champion while in high school.

# **#10 NICK DAVILA**

Quarterback

Date of Birth: 05-22-1985

Height: 6-3

Weight: 210

Experience: 1 Year College: Cincinnati



### **ARENA FOOTBALL EXPERIENCE**

Nick Davila is entering his fourth season in Arena Football and his second in the AFL, both AFL seasons with the Rattlers. In just his rookie year, Davila enjoyed the most prolific passing season of any Rattler in the team's 18-year history, including the legendary Sherdrick Bonner. Davila broke the AFL's rookie records for passing yards, passing touchdowns and completion percentage. He also became the first Rattler in history to throw for over 100 touchdowns, also breaking Bonner's single-season records in passing yards and completion percentage. His 67.3% completion percentage ranks as the best in Rattler career history. Ranks only second to Bonner in all major Rattler career passing statistics.

Two year starter for the Spokane Shock, formerly of the arenafootball2. Led the team to a two-year record of 38-3, including two ArenaCup appearances and a championship in 2009. Completed 349 passes for 3,863 yards and 86 touchdowns in 2009, and was named first-team All-af2 for his efforts that season. All of those stats were single season franchise records, records which he had set in 2008, his first in af2. That season, he threw 2,935 yards and 66 touchdowns. He finished third in passing efficiency with 119.2 and completed 67% of his passes with only nine interceptions.

### OTHER PROFESSIONAL EXPERIENCE

Attended mini-camp with the Cleveland Browns in 2007.

### **COLLEGE**

Played sparingly in college, but stepped up and made the most of every opportunity. Completed nearly 59% of his passes (96/163) for 1,401 yards for 12 touchdowns and only five interceptions in his 12 collegiate games. Won both of the starts he got while with the Bearcats, including a huge 30-11 upset of then-undefeated Rutgers. Threw for a touchdown in that game and ran for another to earn BIG EAST Honor Roll and team Of¬fensive Player of the Week honors. Was presented with the Glenn Sample Award for Com¬munity Service for his participation in the Locks of Love program his senior year. Trans¬ferred to Cincinnati from Chaffey Junior College, where he received All-American honors. He completed 64 percent of his passes for 2,792 yards and 24 TDs as a sophomore and passed for 2,982 yards and 22 TDs as a freshman. Was named first team all-state both seasons and helped team to second place league honors in both years.

# **#10 NICK DAVILA**

### **HIGH SCHOOL/PERSONAL**

Earned All-League honors his junior and senior seasons at Damien High (Calif.), passing for 3,237 yards and 22 touchdowns in two seasons as a starter. Also earned All-Conference honors in baseball. Son of Fernando and Marsha Davila. Has one brother and four sisters. Majored in history.







# **#72 ALONZO DURHAM**

Offensive/Defensive Lineman

Date of Birth: 12-17-1986

Height: 6-3 Weight: 305

Experience: Rookie

College: Nevada



### **ARENA FOOTBALL EXPERIENCE**

Alonzo Durham is entering his first season in the Arena Football League with the Rattlers.

### OTHER PROFESSIONAL EXPERIENCE

Durham participated in the San Francisco 49ers' 2010 mini camp and signed with the United Football League's Sacramento Mountain Lions in September 2010.

### **COLLEGE**

Durham earned First Team All-WAC honors as a senior offensive tackle at Nevada. Open¬ing holes for the nation's top rushing attack in 2008, Durham earned Second Team All WAC honors as a junior. Started all 13 games as a sophomore, helping lead an offensive line that only allowed 25 sacks on the season.

### HIGH SCHOOL/PERSONAL

All-Delta League selection as a defensive lineman at Jesuit High School in Carmichael, CA. Playing on both the offensive and defensive lines, Durham earned honorable-mention All-Section honors from the Sacramento Bee on defense. Notched 62 tackles, three sacks and an INT playing defense, while also earning Offensive Lineman of the Year as a senior.

# **#96 RANDY EARL**

**Defensive Lineman** 

Date of Birth: 07-05-1987

Height: 6-4

Weight: 295

Experience: Rookie

College: Minnesota State



### ARENA FOOTBALL EXPERIENCE

Randy Earl is entering his first season in Arena Football with the Arizona Rattlers.

### OTHER PROFESSIONAL EXPERIENCE

Participated in the Minnesota Vikings' 2010 minicamp.

### COLLEGE

Playing at both tackle and end positions along the defensive line, Earl finished his collegiate career at Minnesota State University with 191 tackles, 38.5 tackles for loss and 19.5 sacks. Earned 1st team All-NSIC and 2nd team All-Region during 2009-2010 season. Earned Second team All-Northern Sun South in 2008, leading his team with 8.5 tackles for loss. In 2007, Earl was Minnesota State's lone First-Team All-NCC selection, while leading the conference with 10 sacks and earning AllAmerica Honors. As a red-shirt freshman, Earl was named Honorable Mention All-NCC and collected 52 tackles. He started in all 11 games and tallied a career-high six tackles during four different games.

### **HIGH SCHOOL/PERSONAL**

Graduate of J.I. Case High School in Racine, WI., earning honor roll in every year of prep career. Earned 1st team All-Conference in the 2004-2005 season.

# **#79 STEVE EDWARDS**

Offensive/Defensive Lineman

Date of Birth: 02-20-1979

Height: 6-5 Weight: 330

Experience: 1 Year

College: Central Florida



### ARENA FOOTBALL EXPERIENCE

Steve Edwards is entering his second season in the Arena Football League, both with the Rattlers. Edwards joined the Rattlers on March 17, 2008 and missed the first 10 games of the season. However, once he was activated, he started his next six games at offensive lineman, the first four games resulting in Rattler victories.

### OTHER PROFESSIONAL EXPERIENCE

Edwards began his professional career in the NFL when he was signed by the Philadelphia Eagles as an undrafted free agent in 2002 and spent part of the season on the practice squad. However, the Chicago Bears signed Edwards in the same year, and he made his NFL debut with the Bears. In his 2003 season with the Bears, Edwards made all 16 starts at left guard. In 2004, he played in 15 games and made eight starts. In 2005, Edwards played in six games and made his post season debut. Additionally, Edwards was with the New York Giants in 2006, the Baltimore Ravens in 2007, and the California Redwoods in 2009.

### **COLLEGE**

Edwards gained his college experience as a Knight with the University of Central Florida. In 2001, Edwards achieved the title of UCF's Lineman of the Year by helping the Knights to rank 12th in the NCAA for passing. Furthermore, in 2001, he also earned Football News honorable mention All-American honors and was nominated to the Football News All-American team. Also as a senior, Edwards did not allow any sacks. He started 20 games in two seasons at UCF in 2000-2001. He started his collegiate career at Tennessee State but left during his redshirt freshman season. Edwards then attended West Hills Community College in Coalinga, California. At West Hills, Edwards picked up back to back All-American Awards in the 1998 and 1999 seasons. Edwards majored in criminal justice.

### **HIGH SCHOOL/PERSONAL**

Steve Edwards was born on February 20, 1979 in Chicago, Illinois. He attended Mount Carmel High School and helped lead the team to the 1996 Illinois State Football Championship. Edwards currently lives in Chicago, Illinois.

## **#19 MARQUIS FLOYD**

**Defensive Back** 

Date of Birth: 03-17-1980

Height: 6-0 Weight: 195

Experience: 3 Years

College: West Georgia



#### ARENA FOOTBALL EXPERIENCE

Marquis Floyd is entering his sixth season in Arena Football, his fourth season in the AFL, and his first with the Rattlers. Floyd previously played three seasons with the San Jose SaberCats from 2006-08, winning the 2007 Arena Bowl and leading the team to another appearance in 2008. A full-time starter at defensive back for two seasons, Floyd racked up 16 interceptions, 31 pass breakups and seven forced fumbles. He was named First Team All-AFL in 2008 for his efforts. As a two-way player in 2006, Floyd caught 21 passes for 203 yards and a score, while adding three interceptions and four forced fumbles.

Floyd also played two seasons in arenafootball2. In 2005, Floyd played for the Rio Grande Valley Dorados. Recording a team-best 101 receptions for 1,452 yards and 29 TDs in addition to 23 rush yards for four TDs, Floyd earned AF2 Ironman of the Year honors. Defensively, Floyd added 47 tackles, 42 solo, nine INTs, and two forced fumbles. In his first professional season in 2004 with the Tennessee Valley Vipers, Floyd led the team with 37 tackles, 27 solo, and two fumble recoveries. Offensively, Floyd recorded 20 receptions for 242 yards and three TDs.

#### OTHER PROFESSIONAL EXPERIENCE

Signed to the Dallas Cowboys' practice squad on Nov. 30, 2009. On Sept. 6, 2009, Floyd was claimed off of waivers and signed to the Cleveland Browns' active roster. He was waived on Sept. 22. He was signed back onto the Cleveland Browns practice squad on September 24. On Sept. 5, 2009, Floyd was waived by the Browns during final cuts. On Aug. 12, 2008, Floyd was signed by the Seattle Seahawks. He was waived by the team during final cuts on August 30 but was later resigned to the team's practice squad.

#### COLLEGE

Floyd attended the University of West Georgia, where he was a three-time American Football Coaches Association (AFCA) All-American. He led the Braves in INTs in each of his last three seasons and holds the school record for career INTs with 19. Floyd recorded 231 tackles, 164 solo during his four seasons. He holds the school's all-time punt return yards record with 982 on 125 returns. Floyd ended his college career participating in the 2003 Cactus Bowl Division II all-star classic in Kingsville, Texas. Floyd was named Team MVP his senior year.

## **#19 MARQUIS FLOYD**

#### **HIGH SCHOOL/PERSONAL**

A four sport athlete at Monroe Area High School in Monroe, GA. Floyd played football, basketball, track and baseball, earning basketball MVP honors as a junior and senior. Floyd also won the 'Best Sprinter' award from his track team and 'Best Outfielder' honor for baseball.



## **#9 NATE FORSE**

Wide Receiver

Date of Birth: 02-29-1984

Height: 6-4 Weight: 220

Experience: 1 year

College: California-Pennsylvania



#### ARENA FOOTBALL EXPERIENCE

Nate Forse is entering his third season in Arena Football, his second in the AFL and his first with the Rattlers. Playing for Milwaukee in 2010, Forse participated in only 12 games due to injury. However, he finished with 111 receptions for 1,389 yards and 27 TDs. In 2009, Forse was named to the All-arenafootball2 First Team as member of the Green Bay Blizzard, where he recorded 131 receptions for 1,875 yards and 28 TDs.

#### OTHER PROFESSIONAL EXPERIENCE

After breaking records with the Blizzard, Forse earned a private workout with the Pittsburgh Steelers.

#### COLLEGE

Forse played at West Virginia University before transferring to California (PA) in 2005. For three consecutive seasons he led the Cal receiving corps, earning All-Pennsylvania State Athletic Conference honors with a career-best 59 catches for 804 yards and 10 TDs during his senior year.

#### **HIGH SCHOOL/PERSONAL**

Forse attended Laurel Highlands High School in Uniontown, PA.

## #18 GLEN FOX

Wide Receiver

Date of Birth: 09-29-1986

Height: 6-2 Weight: 205

Experience: Rookie

College: South Dakota State



#### ARENA FOOTBALL EXPERIENCE

Glen Fox is entering his first season in Arena Football with the Rattlers.

#### OTHER PROFESSIONAL EXPERIENCE

Tried out with the Green Bay Packers during the teams' 2010 Rookie Orientation Camp.

#### **COLLEGE**

Fox played college football at South Dakota State University. He made a successful transition from defensive back to wide receiver. Fox earned Second Team All-Missouri Valley Football Conference honors in the 2008-09 season after ranking second in receiving TDs as a junior. He played in three games as a member of the SDSU Men's Basketball team during the 2005-06 season.

#### HIGH SCHOOL/PERSONAL

Fox was named First Team All-Conference twice at Prairie High School in Cedar Rapids, IA. He earned All-State recognition as a senior and served as team captain in football, basketball, and track.

## **#3 JASON GEATHERS**

Wide Receiver/Linebacker

Date of Birth: 09-08-1980

Height: 6-3 Weight: 205

Experience: 4 Years College: Miami (Fla.)



#### ARENA FOOTBALL EXPERIENCE

Jason Geathers is entering his fifth season in the Arena Football League, and his first with the Rattlers. A throwback to the AFL's Ironman days, Geathers has twice been named to the AFL's All-Ironman team for his efforts at wide receiver, linebacker, special teams and occasionally even running back. Played sparingly in 2010 with the Tampa Bay Storm and Alabama Vipers (now Georgia Force). Geathers has 103 receptions for 978 yards and 16 touchdowns, mostly with the San Jose SaberCats, whom he played for from 2006-2008. Also added three rushing touchdowns in 2008. Defensively, has added an interception, eight pass-breakups and five fumble recoveries from the "Jack" linebacker position throughout his career.

#### OTHER PROFESSIONAL EXPERIENCE

Signed with the Cleveland Browns in 2004 as an undrafted free agent. Participated in 2004 quarterback school and training camp as a receiver for the Browns. Signed to the practice squad of the New York Giants in October 2004. Reached the Giants active roster in January 2005. Signed with the Saskatchewan Roughriders of the Canadian Football League in 2009.

#### COLLEGE

A receiver and tailback for University of Miami, Geathers saw action in 42 games during his career with 671 yards and 5 TDs on 121 rush attempts. Caught 40 passes for 492 yards and six TDs. In his senior season, Geathers caught 23 passes for 277 yards and recorded 151 yards rushing and four TDs. Was a member of Miami's 2001 National Championship team.

#### **HIGH SCHOOL/PERSONAL**

A Parade All-American and USA Today Honorable Mention All-American football player at Spanish River High School in Boca Raton, FL. Saw action at tailback, quarterback, wide receiver, linebacker and returner. Accounted for 1,612 yards on offense as a senior, rush¬ing 105 times for 846 yards and eight TDs, and catching 15 passes for 328 yards and five TDs. Lettered in basketball and track, averaging 15.5 points per game as a senior on the basketball team, and posting a 10.7 and 22.4 in the 100 and 200 meters, respectively.

## **#94 TYRE GLASPER**

Offensive/Defensive Lineman

Date of Birth: 04-14-1987

Height: 6-3 Weight: 265

Experience: Rookie

College: North Carolina A&T



#### ARENA FOOTBALL EXPERIENCE

Tyre Glasper is entering his first season in Arena Football with the Rattlers.

#### **COLLEGE**

Glasper played college football at North Carolina A&T University. He started 10 games his senior year registering 44 tackles, four sacks, one fumble recovery, and one blocked kick. During his junior year, Glasper started 12 games and collected a career-best 42 tackles and recorded 3.5 sacks. Selected Preseason All-Mid-Eastern Athletic Conference Second Team for the 2009 season. Made preseason All-MEAC in 2008 as well. Has played in 26 games over his career with 81 career tackles, four blocked kicks, four career fumble recoveries and nine career sacks.

#### **HIGH SCHOOL/PERSONAL**

Glasper attended M.L. King High School in Detroit, MI.

## **#4 VIRGIL GRAY**


**Defensive Back** 

Date of Birth: 03-07-1984

Height: 5-10 Weight: 195

Experience: 1 Year

College: Rhode Island



#### ARENA FOOTBALL EXPERIENCE

Virgil Gray is entering his fourth season in Arena Football, his second in the AFL and first with the Rattlers. Spent the 2010 season with the Milwaukee Iron, where he earned Riddell Defensive Player of the Week honors for his performance against Iowa in week three. Against the Barnstormers, Gray posted a 49-yard interception return for a TD in addition to leading the Iron with 6.5 tackles. With the Spokane Shock, Gray received Defensive Player of the Week honors in the semifinal round of the 2009 playoffs. As a rookie with the arenafootball2 Lubbock Renegades in 2008, Gray led the team with 85.5 tackles and eight INTs.

#### **COLLEGE**

Collected 47 solo tackles and two INTs in a 2006 senior campaign that garnered him Atlantic 10 All-Conference Second-Team honors at the University of Rhode Island. Named Atlantic 10 Co-Defensive Player of the Week in 2004 after returning an INT 30 yards for a score in a 27-24 win over Massachusetts. Lettered four times with the Rams.

#### HIGH SCHOOL/PERSONAL

A wide receiver and defensive back at Therrell High School in Atlanta, GA. Three-time letterman in football, earning All-City honors as a senior. Also earned two letters as a member of the school's basketball team where he played point guard.

## **#98 KYLE HARRINGTON**

Offensive/Defensive Lineman

Date of Birth: 04-03-1987

Height: 6-4

Weight: 290

Experience: Rookie

College: Massachusetts



#### ARENA FOOTBALL EXPERIENCE

Kyle Harrington is entering his first season in Arena Football with the Rattlers.

#### OTHER PROFESSIONAL EXPERIENCE

Participated in the Chicago Bears' and Washington Redskins' 2010 minicamps. Spending time in the United Football League, Harrington participated in the Hartford Colonials' training camp, making the team's 2010 roster.

#### COLLEGE

Played college football at the University of Massachusetts and started all 11 games his senior season. He registered 43 tackles, 6.5 tackles for loss and a halfsack. Earned CAA All-Conference Second Team in 2009, 2008 CAA All-Conference Third Team, 2008 CAA Academic All-Conference and 2007 CAA Academic All-Conference honors. Bench-pressed 485 pounds, which ranks second all-time in UMass history.

#### **HIGH SCHOOL/PERSONAL**

Earned Northeast Conference All-Star selections as a sophomore, junior and senior at Salem High School in Salem, MA. Also lettered in wrestling, baseball and basketball.

### **#7 TREVOR HARRIS**

Quarterback

Date of Birth: 05-11-1981

Height: 6-2 Weight: 220

Experience: Rookie

College: Edinboro



#### ARENA FOOTBALL EXPERIENCE

Trevor Harris is entering his first season in Arena Football with the Rattlers.

#### OTHER PROFESSIONAL EXPERIENCE

Harris signed with the Jacksonville Jaguars as an undrafted free agent following the 2010 NFL Draft.

#### **COLLEGE**

Harris played collegiate football at Edinboro University of Pennsylvania, a member of NCAA Division II's Pennsylvania State Athletic Conference. Early in his sophomore year, he broke the school's single-game passing record, leading the *Pittsburgh PostGazette* to predict, accurately it turned out, that Harris would "rewrite the school's passing records." In 2008 he became just the third Edinboro player to be a finalist for the Harlon Hill Trophy, and was a finalist again in 2009. Harris was named to the 2009 Consensus Draft Services Preseason All-American Team. He was the first player to repeat as PSAC West Offensive Player of the Year since Randy McKavish of Slippery Rock won the honor in 1997 and again in 1998. He was a three-time All-PSAC West selection and was the PSAC West Rookie of the Year as a freshman. In his final game at Edinboro, a NCAA play¬off game against West Liberty University, Harris set a Division II record with 630 passing yards in a playoff game. West Liberty won the game 84-63, as the two teams combined for 1,394 yards. Harris finished his career with 11,899 yards passing, completing 66% of his passes and throwing for 100 TDs.

#### **HIGH SCHOOL/PERSONAL**

Harris was an all-state selection in both football and basketball at Marion Pleasant High School in Marion, OH. Was a three-year starter in football, throwing for 1,523 yards and 23 TDs as a senior, completing 90 of 149 passes with just seven INTs. Named the Offensive Back of the Year by the North Central Ohio Football Coaches Association, and was also a first team All-NCOFCA choice. Was also a first team All-Mid Ohio Athletic Conference choice and was named the District 11 Player of the Year. An All-Ohio selection as a junior, while also being named first team All-MOAC and All-NCOFCA. Completed his career throwing for 4,439 yards with 59 TDs and 19 INTs, adding six TDs rushing.

## **#23 TRANDON HARVEY**

Wide Receiver

Date of Birth: 05-23-1983

Height: 5-11 Weight: 190

Experience: 3 Years

College: Washington State



#### ARENA FOOTBALL EXPERIENCE

Trandon Harvey is entering his fourth season in the AFL, all with the Rattlers. Limited to 12 games due to injury, but still finished third on the team in all receiving categories. Also one of two of the tream's primary kick return options, and moved up the Rattlers career leader list in that category, now ranking third. Finished the season with 1557 all-purpose yards and 15 touchdowns. Hauled in 61 passes in 2010. Recorded 110 receptions for 1,446 yards and 28 touchdowns in 2009. His 2008 numbers also ranked in the league's top ten in all major receiving categories. Also returned kickoffs for touchdowns in three consecutive games, finishing the season with 51 returns for 993 yards and five scores. His 1,412 yards in 2007 were the third most in league history for a rookie, and led the team with 101 receptions and 30 touchdowns that year. Also returned 14 kickoffs for 192 yards and a score. Was named to the league's All Rookie team. Made the team after attending the team's open tryout prior to the 2007 season.

#### **COLLEGE**

Harvey played his collegiate ball at Washington State University. During his senior year in 2005, Harvey had 25 catches for 431 yards and a touchdown in 11 games. As a redshirt junior in 2004, played in 11 games with one start. He made 18 grabs for 203 yards and two touchdowns. Named to Pac10 weekly offensive team after game against New Mexico when he caught a teamleading six passes. He had at least one in every game except Oregon State and Washington. Missed all of his true sophomore year except the first game due to a right knee PCL sprain. In 2001, played eight games with no starts and was one of six truefreshmen to play for WSU. He had nine catches for 83 yards and a touchdown. He missed the Oregon game with a turf toe injury and did not play in the final three games.

#### **HIGH SCHOOL/PERSONAL**

Harvey was born May 23, 1983. Coached by Eric Peterson at Sweetwater High, played wide receiver and running back as well as defense and also ran track. Named to the San Diego Union Tribune allcounty team. Finalist for San Diego Player of the Year. Named to the Union Tribune's allacademic team twice. As a junior was named the Metro Conference MVP. Named to the San Diego Union Tribune all-county team. Named the San Diego Union Tribune's athlete of the year. Harvey was the league's overall MVP in track, and was the league champion in the triple jump and the long jump. State finalist in the triple jump. The Union Tribune's San Diego track athlete of the year. Resides in Phoenix during the offseason with his wife and children, Dominic and Kade.

## **#77 ANTTAJ HAWTHORNE**

Offensive/Defensive Lineman

Date of Birth: 11-15-1981

Height: 6-3 Weight: 315

Experience: 2 Years

College: Wisconsin



#### ARENA FOOTBALL EXPERIENCE

Anttaj Hawthorne is entering his third season in Arena Football, all with the Rattlers. Enjoyed a career year in 2010, starting all 16 games and leading the team in sacks with 6.5 for the year. Also tied for the team lead in forced fumbles (three, with Alex Guerrero), knocked down three passes and even scored a touchdown. Hawthorne was the starting nose tackle for the Rattlers during much of the 2008 season, finishing with one sack, added 13 tackles, 2.5 for loss, and two pass breakups. He had his best game of the year in the Week 15 win against Kansas City, recording a tackle, one for a loss, a fumble recovery, and his first career sack.

#### OTHER PROFESSIONAL EXPERIENCE

Hawthorne was drafted by the Oakland Raiders in the 6th round (175th overall) of the 2005 NFL Draft. He played in two games his rookie season recording two assists. Hawthorne registered 13 solo tackles and three assists in eight games during the 2006 NFL season before being allocated to the Frankfurt Galaxy of NFL Europe. In his first year in Frankfurt, he registered 28 regular season tackles and two sacks on a top ranked rushing defense that allowed only 52 yards per game. He won his first World Bowl title that same year.

#### **COLLEGE**

Hawthorne was a four-year starter (2001-2004) on the defensive line at the University of Wisconsin. He started the last two games at Nose-tackle in his freshman year then moved to left tackle where he started 41 consecutive games. He earned third team All-American honors his senior year and was named All-Big Ten Conference three times, including a first team selection as a junior, and a consensus selection as a senior. He was the recipient of the team's Jay Seiler Coaches Appreciation Award and named team captain his senior year. He finished his career with 201 tackles, 42 tackles for a loss, 12 sacks, two forced fumbles, four pass deflections and an interception. His 42 tackles for a loss places him sixth on the school's all time list.

#### **HIGH SCHOOL/PERSONAL**

He earned All-State three times, was named USA Today, ESPN and Super Preps first team All-American and earned Prep Stars Dream Team accolades his senior year at Hamden High School. That same year he competed in the National High School All-Star game and was rated the ninth-best overall player and second ranked defensive player in the country by Tom Lemmings Prep football Report. A native of Hamden, CT.

## **#6 VINCE HILL**

**Defensive Back** 

Date of Birth: 11-22-1985

Height: 6-0 Weight: 185

Experience: 1 year

College: Miles



#### ARENA FOOTBALL EXPERIENCE

Vince Hill is entering his second year in the Arena Football League, his first with the Rattlers. Hill played the 2010 season with the Alabama Vipers, where he recorded 71 tackles, 34 assists, along with six INTs and two TDs. Earned Second Team All-Arena Defensive Back with the Vipers in 2010. Led the AFL with 34 pass break ups.

#### OTHER PROFESSIONAL EXPERIENCE

Played for the Tennessee Valley Vipers of the af2 in 2009. Played in eight games, recording 53 tackles and four INTs.

#### COLLEGE

Hill was a standout defensive back at Miles College (2004-2008) and earned All-Southern Intercollegiate Athletic Conference honors in 2007. Spent the 2007 and 2008 seasons as a defensive back where he compiled 10 career INTs, 2 TDs, and racked up 102 tackles. Spent the 2004 and 2006 campaigns as a wide receiver.

#### **HIGH SCHOOL/PERSONAL**

A four year letterman in football, Hill was named MVP in 2003 and 2004 of his football team at North Springs High School in At¬lanta, GA. Also named All County, and Best Wide Receiver during his high school career. Also a three year letter winner in basketball. The son of Efrem Hill and Veronica Lane. Has two brothers, Efrem Hill Jr. and Reggie Wheller and a sister named Victoria Woods. Has a two-year-old son, Baroyln Hill.

## **#75 CRAIG JENKINS**

Offensive/Defensive Lineman

Date of Birth: 02-10-1987

Height: 6-5 Weight: 320

Experience: Rookie

College: Mississippi State



#### **ARENA FOOTBALL EXPERIENCE**

Craig Jenkins is entering his first season in Arena Football with the Rattlers.

#### **COLLEGE**

Jenkins gained his college experience as a Bulldog at Mississippi State. In 2008, Jenkins played in all 12 games during the season, starting seven times at an offensive guard position. The best game of his season came in the Bulldogs' Week 11 victory over Arkansas when Jenkins was graded out at an 85 percent blocking mark with a team-best 11 knockdown blocks. In 2007, Jenkins Started 11 of the 13 games for Mississippi State during his sophomore campaign. He reached an 80 percent blocking grade eight times during the season. In 2006, Earned the starting nod at right offensive tackle during the final days of preseason camp. Jenkins started all 12 games at the position, going every snap five times (in the first six games of the year) while grading out at 80 percent or better 10 times on year. During his college tenure he majored in General Business Administration.

#### **HIGH SCHOOL/PERSONAL**

Craig Jenkins was born February 2, 1987 to Rev. and Mrs. Herrie Jenkins Jr in Jackson, Mississippi. Jenkins attended Pearl High School where he played on the offensive line. Jenkins' cousin is former MSU wide receiver Justin Jenkins, who lettered at State from 2000-03.

## **#56 RON JONES**

Offensive/Defensive Lineman

Date of Birth: 09-17-1981

Height: 6-4 Weight: 275

Experience: 4 Years

College: Southern Mississippi



#### ARENA FOOTBALL EXPERIENCE

Ron Jones is entering his fifth season in Arena Football and the AFL, and his second with the Rattlers. Started all 16 games in 2010 and led the Rattlers defensive line in pass breakups with five. Also finished third on the team in sacks with 4.5 and notched 7.5 tackles for loss. Spent the previous two seasons with the San Jose SaberCats, and helped the team advance to the ArenaBowl both seasons. Was part of the 2007 championship squad, and was coached by Kevin Guy, then San Jose's defensive coordinator. Racked up six sacks, five pass breakups and two recovered fumbles in 2008 during the regular season. Added two sacks and one pass breakup in the ArenaBowl loss to Philadelphia. Named Second Team All-Arena in 2007, when he logged five sacks, four pass breakups and four forced fumbles. Also added a sack in the ArenaBowl win against Columbus. Played in one game with the Nashville Kats in 2006, recording a sack.

#### OTHER PROFESSIONAL EXPERIENCE

Joined the Indianapolis Colts in August 2004. Originally signed by the San Francisco 49ers as an undrafted free agent in May 2004. Played with the Toronto Argonauts in 2009.

#### **COLLEGE**

Started 19 of 26 games at DE during his two year career at Southern Mississippi (2002-03). Had an outstanding performance in the Houston Bowl against Oklahoma State with 4 tackles, 2 sacks and 1 FF (12/27/02). Helped team finish the regular season with a 9-3 record. Ended his collegiate career at USM with 106 tackles, 20.5 tackles for loss, 13 sacks, 3 FF and 3 FR. Started 11 games his senior year recording 43 tackles and 5 sacks. Played in all 13 games as a junior, starting 8, accumulating 63 tackles and 8 sacks. Enjoyed a career-high 10 tackles and a half sack against Cincinnati (10/19). Helped guide his team to berths in the 2002 Houston Bowl and the 2003 Liberty Bowl. Two-year starter at DE for Gulf Coast Community College (Miss.). Finished his JC career with 48 solo tackles, 11 sacks, 6 FRs, 2 INTs and a touchdown. Named top 10 JC players in Mississippi at Gulf Coast CC by *The Sun Herald*. Regarded as a top 15 JC player in the state by The Clarion Ledger. Played in the Mississippi State JC All-Star Game and earned All-State honors.

#### **HIGH SCHOOL/PERSONAL**

Prepped at Gulfport High School earning All-State, All-Coast and All-Region honors his senior year. Invited to play in the Miss. North/South All-Star Game. Makes offseason home in Gulfport. Graduated from USM with a major in sports administration. Is the proud father of daughter Mya.

## **#2 XAVIER LEE**

Quarterback/Wide Receiver

Date of Birth: 04-09-1986

Height: 6-4

Weight: 235

Experience: 1 year

College: Florida State



#### ARENA FOOTBALL EXPERIENCE

Xavier Lee is entering his third season in Arena Football, his second in the AFL and his first with the Rattlers. Lee is a true AFL Ironman, seeing time at three positions in 2010, including quarterback, wide receiver and on defense with the Oklahoma City Yard Dawgs. Snagged 62 passes for 718 yards and seven touchdowns at the receiver spot, and also threw for 304 yards and four scores from under center. Added 10 tackles on defense and even re-turned a kick. Also played for the Arkansas Twisters (af2) in 2009.

#### OTHER PROFESSIONAL EXPERIENCE

After declaring himself eligible for the 2008 NFL Draft, the Baltimore Ravens signed Lee as an undrafted free agent.

#### COLLEGE

As a redshirt freshman and back-up quarterback in 2005, Lee went 27-for-57 for 466 yards with three TDs on the year, throwing just one INT in seven games. As a sophomore, Lee played in eight games, including three starts, and passed for 885 yards with seven TDs and five INTs. In his first career start, Lee went 22-for-36 for 286 yards and two TDs on the road at Maryland. During his junior season, Lee gained notoriety for his winning perfor¬mance against Alabama, leading the Seminoles to a 21-14 victory after completing 12-19 passes for 224 yards, two TDs, one INT and 11 rushes for 59 yards.

#### **HIGH SCHOOL/PERSONAL**

Lee attended Seabreeze High School in Daytona Beach, FL. Set Florida's all-time record for passing yards (9,082), completions (549) and TDs (98). Named Florida's Mr. Football in 2002, and also won 3A Player of the Year honors as a senior. During his senior season, he rushed for 461 yards and 13 TDs and was 188-for-304, passing for 3,075 yards with 33 TDs and 10 INTs. Rated a five-star player and the No. 1 dual threat quarterback in the nation by Rivals.com. Played in the 2004 U.S. Army All-American Bowl.

## **#97 DWAYNE LEFALL**

Offensive/Defensive Lineman


Date of Birth: 04-21-1981

Height: 6-3

Weight: 260

Experience: Rookie

College: Akron



#### ARENA FOOTBALL EXPERIENCE

Dwayne Lefall is entering his second season in Arena Football and first in the AFL with the Rattlers. Lefall previously played for the Louisville Fire of AF2 in 2006.

#### OTHER PROFESSIONAL EXPERIENCE

Played with the Saskatchewan Roughriders of the CFL in 2005. Also, played for the Tempe Rams of the Copper Football League in 2009.

#### **COLLEGE**

Lefall played four seasons at Akron in Ohio from 2000 and 2002-2004. Lefall started three seasons for the Zips at DE. He finished his last three seasons with 88 tackles, 19.5 sacks, four interceptions, and one touchdown.

#### **HIGH SCHOOL/PERSONAL**

Lefall is a graduate of McClymonds Senior High School in Oakland, CA. He was a three year letterman, who also ran the 110 and 300 meter high hurdles in track.

## **#8 JASON MADKINS**

Wide Receiver

Date of Birth: 02-27-1985

Height: 6-5

Weight: 225

Experience: Rookie

College: Sam Houston State



#### **ARENA FOOTBALL EXPERIENCE**

Jason Madkins is entering his first season in the Arena Football League with the Rattlers.

#### **COLLEGE**

Madkins played WR for the Sam Houston State Bearkats, catching 23 passes for 319 yards and six TDs in 2008. Caught a 27-yard TD with four seconds left to force overtime in Texas St.-San Marcos game. Led the team in touchdowns his final two seasons and was named All-Southland team twice. Led Sam Houston with 56 pass receptions for 1,073 yards and eight TDs. Only the seventh Bearkat receiver to gain more than 1,000 yards in a single season. Was a transfer from Navarro Junior College. Honored as an All-Southwest Junior College Football Conference selection. Helped lead team to No. 7 NJCAA national ranking with an 8-3 season record and a Pilgrim's Pride Bowl appearance.

#### HIGH SCHOOL/PERSONAL

All-District wide receiver for an 11-2 state playoff team at Mart High School in Mart, TX.

## #20 KEVIN MCCULLOUGH

Fullback/Linebacker

Date of Birth: 06-29-1984

Height: 6-2 Weight: 240

Experience: 1 Year College: Cincinnati



#### ARENA FOOTBALL EXPERIENCE

Kevin McCullough is entering his fourth season in Arena Football, his second in the AFL and first season with the Rattlers. He previously played for the Spokane Shock and Oklahoma City Yard Dawgz. In 2010, he registered 40 tackles, two INT, and one TD for Oklahoma City.

#### OTHER PROFESSIONAL EXPERIENCE

In 2007, McCullough signed a free-agent contract with the New York Jets before he was released in training camp.

#### COLLEGE

McCullough finished his collegiate career as a Cincinnati Bearcat and he was awarded first Team All Big-East Conference honors his senior season. He tallied 132 total tackles, two interceptions, and four fumble recoveries. McCullough was named First Team All-Big East as the team's leading tackler (68) and leader in tackles. He was the winner of the team's Brig Owens Award as the top defensive back. McCullough earned team Defensive Player of the Week honors three times for his performances against Virginia Tech, USF, and Rutgers. McCullough played one season at Grand Rapids Junior College before transferring.

#### **HIGH SCHOOL/PERSONAL**

McCullough earned First Team All-Conference honors as a senior at Hudson High School. He is the son of Kim and Becky McCullough and has two older siblings, brother Bryan played football at Miami (Ohio) and sister Kelly played volleyball at Miami (Ohio).

## **#70 MARCUS PITTMAN**

**Defensive Lineman** 

Date of Birth: 05-10-1986

Height: 6-5 Weight: 290

Experience: 1 Year

College: Troy



#### **ARENA FOOTBALL EXPERIENCE**

Marcus Pittman is entering his third season in Arena Football, and his second with the AFL and the Rattlers. Played six games for the Rattlers in 2010. Notched his first tackle for a loss in Utah's backfield on May 28. Also logged a pass breakup against Bossier-Shreveport. Played 10 games for the Bossier-Shreveport Battlewings (formerly of af2) in 2009. Logged 25 tackles, seven sacks, two pass breakups and two forced fumbles. Led the Battlewings to the Conference Semifinals.

#### OTHER PROFESSIONAL EXPERIENCE

Attended training camp with the New Orleans Saints in 2008. Also was a member of the Kansas City Chiefs.

#### COLLEGE

Played nose tackle for the Troy Trojans in 2006 and 2007. Was part of teams that won the Sunbelt Conference title both seasons and won the 2006 New Orleans Bowl. Finished his collegiate career with 42 tackles, four sacks and an interception. Also attended Garden City Community College.

#### **HIGH SCHOOL/PERSONAL**

During the offseason, teaches at the same high school he attended, Western Harnett High in Lillington, North Carolina.

## **#15 KERRY REED**

Wide Receiver

Date of Birth: 10-24-1984

Height: 6-2 Weight: 205

Experience: Rookie

College: Michigan State



#### ARENA FOOTBALL EXPERIENCE

Kerry Reed is entering his first season in Arena Football with the Arizona Rattlers.

#### OTHER PROFESSIONAL EXPERIENCE

Signed with the Miami Dolphins as an undrafted free-agent in 2007. Joined the Baltimore Ravens in 2008. Joined the BC Lions of the Canadian Football League late in 2009, participated in the team's 2010 training camp and later signed with the team.

#### COLLEGE

A J.C. Grid Wire Honorable Mention All-American at Coffeyville Community College, racking up nearly 1,200 yards and 13 touchdowns as a receiver in his two seasons at Coffeyville. Transferred to Michigan State in 2005, catching 31 passes for 438 yards and five TDs. As a senior in 2006, Reed earned Honorable Mention All-Big Ten, catching 64 passes for 775 yards and five TDs.

#### **HIGH SCHOOL/PERSONAL**

Honorable Mention All-Dade County selection as a senior at South Dade High School in Homestead, Fla.

## **#5 ROD ROLLINS**

**Defensive Back** 

Date of Birth: 10-27-1987

Height: 6-0

Weight: 190

Experience: Rookie

College: Boston College



#### ARENA FOOTBALL EXPERIENCE

Rod Rollins is entering his first season in Arena Football with the Rattlers.

#### OTHER PROFESSIONAL EXPERIENCE

Participated in the Chicago Bears' 2010 mini-camp and earned a 2010 tryout with the New Orleans Saints.

#### **COLLEGE**

Rollins finished the 2009 season with 43 tackles, a team-leading three INTs, and was third with three pass break ups. He recorded two tackles against USC in the Emerald Bowl. Rollins was the recipient of the Yost Family Endowed Scholarship. In 2008, he finished the season with 43 tackles and a pair of INTs. Rollins scored a TD on a blocked punt vs. Clemson. He registered two solo tackles including one for a loss of three yards and forced one fumble in the Music City Bowl against Vanderbilt.

#### **HIGH SCHOOL/PERSONAL**

Rollins was a three-year District 9-5A All-Star selection at defensive back and earned Class 5A All-State Third-Team honors from the Texas Sports Writers Association at Dallas Skyline High School in Dallas, TX.

## **#11 JOE SCHROEDER**

Kicker

Date of Birth: 05-22-1987

Height: 5-10 Weight: 195

Experience: Rookie

College: Sacred Heart University



#### ARENA FOOTBALL EXPERIENCE

Joe Schroeder is entering his first season in the Arena Football League with the Rattlers.

#### **COLLEGE**

Schroeder played kicker for Sacred Heart University. Selected as a member of the All Northeast Conference Team in 2008. Selected Special Teams Player of the Week for his effort against St. Francis (PA), connecting on field goals of 45 and 42 yards. In his senior season, went 4-5 on field goal attempts. Also went 40-42 on PAT attempts.

#### **HIGH SCHOOL/PERSONAL**

Schroeder attended Jackson Memorial High School in Jackson, NJ, where he played football.

## **#21 RILEY SWANSON**


**Defensive Back** 

Date of Birth: 04-20-1984

Height: 6-0 Weight: 185

Experience: 1 Year

College: Wake Forest



#### ARENA FOOTBALL EXPERIENCE

Riley Swanson is entering his third season in Arena Football and his second in the AFL and with the Rattlers. Swanson had one of the hottest starts ever for a rookie in the AFL in 2010. He grabbed an interception in each of his first career games, and was twice named Defensive Player of the Week. His 24-yard interception return for a touchdown against Cleveland sparked the team's comeback victory. Swanson finshed second on the team in tackles with 86 and with pass breakups (10). Led the team in interception return yardage with 58. Played in three games for the Rio Grande Valley Dorados (af2) in 2009. Logged 11.5 tackles, four pass break-ups, an interception and a tackle for loss while helping the Dorados to the playoffs that season. Attended the Arizona Rattlers training camp in 2008.

#### OTHER PROFESSIONAL EXPERIENCE

Signed by the Buffalo Bills as an undrafted rookie free agent in 2007. Also attended training camp with the Montreal Alouettes in 2008.

#### **COLLEGE**

Finished his career at Wake Forest fourth all-time in passes defensed with 33 and led his team with 14 as a senior. Led the Demon Decons to an ACC Championship in 2006. Ranked second in interceptions with four, and logged 54 total tackles and two tackles for loss. Played in 47 games while starting 20, and finished his career with 179 total tackles, seven interceptions and two recovered fumbles.

#### **HIGH SCHOOL/PERSONAL**

Riley Swanson III is the son of Riley and Jean Swanson. Has one sister, Allison. Native of Atlanta, Georgia.

## **#49 MARCUS TILLMAN**

**Defensive Lineman** 

Date of Birth: 10-08-1987

Height: 6-4

Weight: 275

Experience: Rookie

College: Mississippi



#### ARENA FOOTBALL EXPERIENCE

Marcus Tillman is entering his first season in Arena Football with the Rattlers.

#### OTHER PROFESSIONAL EXPERIENCE

Participated in Organized Team Activities with the St. Louis Rams in 2010 after attending the team's mini-camp.

#### **COLLEGE**

Tillman was selected as a pre-season Third Team All-SEC for the 2009 College Football season as voted on by the SEC coaches. In 2007, he started all 12 games at defensive end. Tillman was credited with a team-high six quarterback pressures, 41 total tackles, including 4.5 tackles for loss. Tillman earned First Team Freshman All-America honors from Rivals.com and Second Team honors from Scout.com in 2006. He appeared in all 12 games with 11 starts. Tillman was credited with 22 tackles on the year, finished tied for second on the team with five tackles for loss and third with two QB sacks.

#### **HIGH SCHOOL/PERSONAL**

A Parade All-American selection, Tillman was named to Tom Lemming's Prep All-America team, selected Third Team All-America by EA Sports, and named to Super Prep All-Dixie team at Franklin County High School in McCall Creek, MS. Tillman was named a First Team All-State selection of the Mississippi Association of Coaches and *The Clarion-Ledger*. Credited with 54 tackles and eight QB sacks as a senior and 44 tackles and 16 QB sacks as a junior.

## **#25 CRAIG TURNER**

Wide Receiver/Defensive Back

Date of Birth: 12-04-1985

Height: 5-8 Weight: 195

Experience: Rookie

College: Southern Illinois



#### ARENA FOOTBALL EXPERIENCE

Craig Turner is entering his second season in Arena Football, his first in the AFL and with the Arizona Rattlers. He attended training camp with the Rattlers in 2010, and also served a stint with the Tri- Cities Fever of the Indoor Football League. A throwback to the ironman days, Turner is a legitimate two-way threat who played the 2009 season with the Rio Grande Valley Dorados (arenafootball2). Named to the af2 All-Ironman team for his efforts that season. Played 14 games during the regular season. Racked up 1,532 yards and two TDs on 60 kick returns over the course of the season. Also added eight rushing TDs on 21 carries for 76 yards. Was third on the team in receptions with 24 catches, 401 yards and a score. Also third on the team in total tackles with 57 and tied for second on the squad with 12 pass breakups. Added a tackle for a loss, a forced fumble and a fumble recovery.

#### OTHER PROFESSIONAL EXPERIENCE

Participated in the Cleveland Browns' 2008 mini-camp.

#### COLLEGE

Turner was a three-year starter for the Southern Illinois Salukis at cornerback. Named to the First-Team All Gateway Conference three years in a row. His best year was his senior season in 2007, where he had 68 tackles (42 solo), six passes defensed, an interception and two fumble recoveries. Also averaged over 29 yards a kick return that year (26 att/756 yards) and added a score. As a punt returner, returned 22 kicks for 252 yards, netting an impressive 11.5 yards per return. Started every game as a junior, netting 58 tackles (35 solo), eight passes defensed and a pick. Ranked sev¬enth in the nation that season in punt returns (14.9 yards per return) and fifth in the conference in kick returns with a 21.9 yard average. Started seven games as a sophomore; had 15 tackles and two fumble recoveries. Finished 10th in the nation in punt returns that year with a 14.7 average. Switched to defense from the running back spot after his freshman season in 2004. Named to the Gateway Newcomers team that year. Had 30 carries for 337 yards, an eye-popping 11.2 yard aver¬age per carry, and three TDs. Also had 11 receptions for 133 yards and a score. Returned 21 punts for 197 yards and a TD.

#### **HIGH SCHOOL/PERSONAL**

Turner prepped at Hahnville High School in Boutte, LA. Led Hahnville to a 15-0 record and a 5A state championship his senior season. Team finished ranked 15th in the nation by USA Today. Rushed for 1,340 yards, 30 TDs in 2003. Also had 20 catches for 423 yards and seven TDs. Added two kick returns for scores. Rushed for 384 yards in a playoff game. River Parish Player of the Year and was named All-District.

## **#27 TJ WRIGHT**

**Defensive Back** 

Date of Birth: 11-29-1983

Height: 5-11 Weight: 180

Experience: Rookie

College: Ohio



#### ARENA FOOTBALL EXPERIENCE

T.J. Wright is entering his first season in Arena Football with the Rattlers.

#### OTHER PROFESSIONAL EXPERIENCE

In 2009, the Florida Tuskers of the United Football League drafted Wright. He was re-leased before the start of the season. Wright was signed by the Cincinnati Bengals as an undrafted free agent on April 30, 2007. He was released on November 12, 2007.

#### COLLEGE

Wright started all 14 games his senior year and earned first-team All-MAC honors from the league's coaches. He was also named All-MAC by Collegefootballnews.com, which rated him as the second-best defensive back in the league and one of the top 30 football players overall. Wright was named MAC East Division Player of the Week after recording seven tackles, two pass break-ups, a forced fumble and a fumble recovery at Miami. He led all Ohio defensive backs and ranked third on the team with 59 tackles. Wright ranked first on the team with four interceptions and was the first Bobcat since Bop White (1999- 2002) to notch four straight seasons with at least three interceptions. In his senior sea¬son, Wright helped lead the Bobcats to a MAC East Division title, a MAC Championship Game appearance, a GMAC Bowl appearance and accepted an invitation to play in the inaugural Texas vs. The Nation All-Star game in El Paso, TX.

#### **HIGH SCHOOL/PERSONAL**

Wright was an All-District, All-State cornerback at Clifton J. Ozen Magnet High School in Beaumont, Texas. He lettered twice in football, three times in track, and once in baseball and basketball.

# 2010 RATTLERS SEASON IN REVIEW

# 2010 RECORDS/MILESTONES

- With the win over Milwaukee in June 2010, head coach Kevin Guy now sits at the second spot in all-time wins as a Rattler head coach.
- When the Rattlers punched their ticket to the playoffs, Guy became the first coach in Rattlers' history to lead his team to the post-season each of his first two seasons.
- This is the first time the Rattlers have advanced to the playoffs in two consecutive seasons since 2003-04. Both years the Rattlers advanced to the ArenaBowl.
- Rookie WR Rod Windsor just concluded what is no doubt the best single season in the history of Arena Football, and will certainly rival any season of any player who has ever played the game. Here is a list of records broken by the Rattlers rookie sensation in 2010:
- AFL Records
  - o Receptions
  - o Receiving Yards
- AFL Rookie Records
  - o Receptions
  - o Receiving Yards
  - o Receiving TDs
- Rattler Records
  - o Receptions
  - o Receiving Yards
  - o Receiving TDs
  - o Rushing TDs by a WR
  - o Most points in a game
- Rattler Rookie Records
  - o Receptions
  - o Receiving Yards
  - o Receiving TDs
  - o Rushing TDs by WR
  - o Most points in a game
- In just one season, Windsor also ranks #6 in all-time receptions and #7 in receiving yards for the Rattlers.

- Not to be outdone, Rattlers' QB Nick Davila has also completed the most prolific passing season in Rattlers history, one-uping even the legendary AFL signal-caller Sherdrick Bonner. The records broken by Davila in 2010:
- AFL Rookie Records
  - o Passing Yards
  - o Passing TDs
  - o Completion Percentage
- Rattler Records
  - o Passing Yards
  - o Passing TDs
  - o Completion Percentage
- Rattler Rookie Records
  - o Passing Yards
  - o Passing TDs
  - o Completion Percentage
- Davila already ranks second on the Rattlers in passing yards, completions, attempts, and passing touchdowns, behind only legendary Rattler QB Sherdrick Bonner. He ranks first all-time in career completion percentage.
- The 2010 edition of the Rattlers also set several team marks.
- Team Season Records
  - o Most Points Scored
  - o Most Total Yards
  - o Most Sacks
- Team Single-Game Records
  - o Most points, single game (tied)
  - o Most points, single quarter (tied)
- WR/KR Trandon Harvey has moved from seventh to third on the Rattlers all-time kick return yards list. He now has 2,010 career kick return yards.
- OL Atlas Herrion notched his 30th consecutive start against Tulsa in the second-to-last week of the season. He hasn't missed a start since playing in his first-ever game against the San Jose SaberCats on March 17, 2008, and has started 31 straight contests entering the 2010 playoffs.

# 2010 STATISTICS

#### Arizona Rattlers AFL Football - 2010

_				
Rι		hi	in	$\sim$
Rι	12			u

ixuoiiiig									
Name	G	Att	Gain	Lost	Net	Avg	TD	Long	Avg/G
Kirton, Johnie	6	20	66	3	63	3.2	3	11	10.5
Booker, John	11	24	54	8	46	1.9	2	11	4.2
Windsor, Rod	16	11	45	0	45	4.1	7	27	2.8
Davila, Nick	16	22	45	12	33	1.5	5	13	2.1
Guerrero, Alex	14	3	19	0	19	6.3	0	16	1.4
Harvey, Trandon	11	6	13	1	12	2.0	1	6	1.1
Carvalho, Brennan	2	1	1	0	1	1.0	1	1	0.5
Burley, Siaha	1	1	0	0	0	0.0	0	0	0.0
McKelvey, JJ	15	2	0	1	-1	-0.5	0	0	-0.1
Devoe, Tod	7	2	3	6	-3	-1.5	1	3	-0.4
Totals	16	92	246	31	215	2.3	20	27	13.4
Opponent	16	96	257	81	176	1.8	15	39	11.0

**Passing** 

Name	G	Effic	Att	Cmp	Int	Pct	Yds	TD	Long	Avg/G
Davila, Nick	16	118.4	617	415	18	0.673	4858	102	47	303.6
Farris, Billy	11	122.6	19	11	0	0.579	149	6	28	13.5
Windsor, Rod	16	-25.0	3	2	1	0.667	12	1	9	0.8
Totals	16	117.8	639	428	19	0.670	5019	109	47	313.7
Opponent	16	112.0	545	328	17	0.602	4338	99	48	271.1

Receiving

Name	G	No.	Yds	Avg	TD	Long	Avg/G
Windsor, Rod	16	193	2372	12.3	47	47	148.3
McKelvey, JJ	15	119	1324	11.1	39	38	88.3
Harvey, Trandon	11	61	737	12.1	14	39	67.0
Mix, Anthony	4	19	219	11.5	5	38	54.8
Devoe, Tod	7	17	162	9.5	3	28	23.1
Burley, Siaha	1	7	83	11.9	0	20	83.0
Booker, John	11	4	32	8.0	1	13	2.9
Kirton, Johnie	6	2	24	12.0	0	22	4.0
Clark, Devin	5	1	7	7.0	0	7	1.4
Carvalho, Brennan	2	1	21	21.0	0	21	10.5
Herrion, Atlas	6	1	12	12.0	0	12	2.0
Farris, Billy	11	1	15	15.0	0	15	1.4
Freeman, Brandon	14	1	4	4.0	0	4	0.3
Gilliam, Sergio	5	1	7	7.0	0	7	1.4
Totals	16	428	5019	11.7	109	47	313.7
Opponent	16	328	4338	13.2	99	48	271.1

#### **Punt Returns**

Name	No.	Yds	Avg	TD	Long
Totals	0	0	0.0	0	0
Opponent	0	0	0.0	0	0

Interceptions

Name	No.	Yds	Avg	TD	Long
Morris, Kelvin	6	28	0.4	0	12
Swanson, Riley	4	58	0.3	1	29
Sanders, Terrance	4	44	0.3	0	27
Freeman, Brandon	3	9	0.2	0	5
Gilliam, Sergio	1	13	0.2	0	13

# 2010 STATISTICS

Totals	18	152	1.1	1	29
Opponent	19	296	1.2	6	48

#### **Kick Returns**

Name	No.	Yds	Avg	TD	Long
Sanders, Terrance	60	1082	18.0	2	0
Harvey, Trandon	43	770	17.9	1	0
Swanson, Riley	4	46	11.5	1	0
Mix, Anthony	1	7	7.0	0	0
Scaccia, Fabrizio	1	0	0.0	0	58
Totals	109	1905	17.5	4	58
Opponent	104	1481	14.2	1	58

#### **Fumble Returns**

Name	No.	Yds	Avg	TD	Long
Morris, Kelvin	1	50	50.0	1	50
Sanders, Terrance	1	15	15.0	0	15
Hawthorne, Anttaj	1	-1	-1.0	1	0
Totals	3	64	21.0	3	50
Opponent	4	79	19.0	2	30

#### **Total Offensive Yards**

Name	G	Plays	Rush	Pass	Total	Avg/G
Davila, Nick	16	639	33	4858	4891	305.7
Farris, Billy	11	19	0	149	149	13.5
Kirton, Johnie	6	20	63	0	63	10.5
Windsor, Rod	16	14	45	12	57	3.6
Booker, John	11	24	46	0	46	4.2
Guerrero, Alex	14	3	19	0	19	1.4
Harvey, Trandon	11	6	12	0	12	1.1
Carvalho, Brennan	2	1	1	0	1	0.5
Totals	16	741	215	4964	5179	323.7
Opponent	16	657	176	4243	4419	276.2

#### Scoring

Name	TD	FGs	Kick	Rush	Rcv	Pass	DXP	Saf	Points
Windsor, Rod	54	0	0/0	1/1	1	0/0	0	0	328
McKelvey, JJ	39	0	0/0	0/0	0	0/0	0	0	234
Harvey, Trandon	16	0	0/0	0/0	0	0/0	0	0	96
Scaccia, Fabrizio	0	1	69/74	0/2	0	0/0	0	0	72
Witczak, Jason	0	2	39/42	0/0	0	0/1	0	0	45
Mix, Anthony	5	0	0/0	0/0	0	0/0	0	0	30
Davila, Nick	5	0	0/1	0/0	0	1/5	0	0	30
Devoe, Tod	4	0	0/0	0/0	0	0/0	0	0	24
Kirton, Johnie	3	0	0/0	2/3	0	0/0	0	0	22
Booker, John	3	0	0/0	0/0	0	0/0	0	0	18
Sanders, Terrance	2	0	0/0	0/0	0	0/0	0	0	12
Swanson, Riley	2	0	0/0	0/0	0	0/0	0	0	12
Farris, Billy	0	0	0/0	4/6	0	0/2	0	0	8
Carvalho, Brennan	1	0	0/0	0/0	0	0/0	0	0	6
Morris, Kelvin	1	0	0/0	0/0	0	0/0	0	0	6
Pittman, Marcus	1	0	0/0	0/0	0	0/0	0	0	6
Hawthorne, Anttaj	1	0	0/0	0/0	0	0/0	0	0	6
Totals	137	3	108/117	7/12	1	1/8	0	1	957
Opponent	123	13	98/115	1/2	4	4/6	0	0	885

#### Field Goals

# 2010 STATISTICS

Name	FGM/FGA	Pct	LgM/LgA
Witczak, Jason	2/3	0.667	40/45
Scaccia, Fabrizio	1/4	0.250	21/43

#### **Punting**

Name	No.	Yds	Avg	Long
Totals	0	0	0.0	0
Opponent	0	0	0.0	0

#### **All Purpose Yards**

Name	G	Rush	Rec	PR	KOR	IR	MR	Tot	Avg/G
Windsor, Rod	16	45	2372	0	0	0	0	2417	151.1
Harvey, Trandon	11	12	737	0	770	0	0	1519	138.1
McKelvey, JJ	15	-1	1324	0	0	0	0	1323	88.2
Sanders, Terrance	16	0	0	0	1082	44	22	1148	71.8
Mix, Anthony	4	0	219	0	7	0	0	226	56.5
Devoe, Tod	7	-3	162	0	0	0	0	159	22.7
Swanson, Riley	16	0	0	0	46	58	0	104	6.5
Kirton, Johnie	6	63	24	0	0	0	0	87	14.5
Burley, Siaha	1	0	83	0	0	0	0	83	83.0
Booker, John	11	46	32	0	0	0	0	78	7.1
Davila, Nick	16	33	0	0	0	0	0	33	2.1
Morris, Kelvin	14	0	0	0	0	28	0	28	2.0
Carvalho, Brennan	2	1	21	0	0	0	0	22	11.0
Freeman, Brandon	14	0	4	0	0	9	7	20	1.4
Gilliam, Sergio	5	0	7	0	0	13	0	20	4.0
Guerrero, Alex	14	19	0	0	0	0	0	19	1.4
Farris, Billy	11	0	15	0	0	0	0	15	1.4
Herrion, Atlas	6	0	12	0	0	0	0	12	2.0
Clark, Devin	5	0	7	0	0	0	0	7	1.4
Totals	16	215	5019	0	1905	152	29	7320	457.5
Opponent	16	176	4338	0	1481	296	23	6314	394.6

#### **Defense**

Name	G	Solo	Ast	Total	TFL-Yds	Sack/Yds	Int-Yds	Rcv-Yds	Kick	Saf
Sanders, Terrance	16	77	16	93	2.0-8.0	0.0/0.0	4-44	1-15	0	C
Swanson, Riley	16	72	14	86	0.0-0.0	0.0/0.0	4-58	0-0	0	C
Freeman, Brandon	14	56	12	68	0.5-2.0	0.0/0.0	3-9	0-0	0	C
Morris, Kelvin	14	29	18	47	2.0-5.0	0.0/0.0	6-28	2-50	0	C
Guerrero, Alex	14	17	7	24	8.0-43.0	5.5/31.0	0-0	0-0	0	C
Hawthorne, Anttaj	11	17	7	24	8.0-34.0	6.5/28.0	0-0	31	0	C
Jones, Ron	14	12	9	21	7.5-34.5	4.5/21.5	0-0	1-0	0	C
McKelvey, JJ	15	10	10	20	0.0-0.0	0.0/0.0	0-0	1-0	0	C
Harvey, Trandon	11	10	6	16	0.0-0.0	0.0/0.0	0-0	0-0	0	C
Gilliam, Sergio	5	10	5	15	0.0-0.0	0.0/0.0	1-13	1-0	0	C
Devoe, Tod	7	6	8	14	0.0-0.0	0.0/0.0	0-0	0-0	0	C
Kelly, George	6	7	4	11	0.0-0.0	0.0/0.0	0-0	0-0	0	C
Shropshire, Darrell	8	5	5	10	3.0-14.0	2.0/9.0	0-0	0-0	0	C
Kirton, Johnie	6	5	4	9	0.0-0.0	0.0/0.0	0-0	1-0	0	C
Robinson, Dale	2	5	1	6	2.0-11.0	1.0/10.0	0-0	0-0	0	C
Harper, Alan	3	4	1	5	0.0-0.0	0.0/0.0	0-0	0-0	0	C
Mix, Anthony	4	3	2	5	0.0-0.0	0.0/0.0	0-0	0-0	0	C
Pittman, Marcus	4	1	3	4	0.5-3.5	0.5/3.5	0-0	3-0	0	C
Windsor, Rod	16	3	1	4	0.0-0.0	0.0/0.0	0-0	0-0	0	C
Scaccia, Fabrizio	10	3	0	3	0.0-0.0	0.0/0.0	0-0	0-0	0	C
Todd, James	2	1	1	2	0.5-2.0	0.0/0.0	0-0	0-0	0	C
Doolittle, Tez	1	2	0	2	0.0-0.0	0.0/0.0	0-0	0-0	0	C

## 2010 STATS/RANKINGS

Davila, Nick	16	1	1	2	0.0-0.0	0.0/0.0	0-0	0-0	0	0
Herrion, Atlas	6	2	0	2	0.0-0.0	0.0/0.0	0-0	0-0	0	0
Booker, John	11	1	0	1	0.0-0.0	0.0/0.0	0-0	0-0	0	0
Farris, Billy	11	0	1	1	0.0-0.0	0.0/0.0	0-0	0-0	0	0
Robinson, Dale	1	0	1	1	0.0-0.0	0.0/0.0	0-0	0-0	0	0
Clark, Devin	5	1	0	1	0.0-0.0	0.0/0.0	0-0	0-0	0	0
Totals	16	360	137	497	34.0-157.0	20.0/103.0	18-152	13-64	2	1
Opponent	16	447	148	595	27.0-93.0	11.0/58.0	19-296	7-79	1	0

#### 2010Team Rankings

Ranks Number 1 in AFL in Opponent First Downs (295)

Ranks Number 2 in AFL in KickOff Returns Yds per Att (17.500)

Ranks Number 2 in AFL in Rushing Defense per Game (11.000)

Ranks Number 3 in AFL in Pat Kicking (0.923)

Ranks Number 3 in AFL in Opponent Penalties (788)

Ranks Number 4 in AFL in Total Sacks Against (11.000)

Ranks Number 4 in AFL in Scoring Offense per Game (59.800)

Ranks Number 4 in AFL in Total Defense per Game (276.200)

Ranks Number 4 in AFL in Total Offense Yds per Game (323.700)

Ranks Number 4 in AFL in Total Scoring Offense (957)

Ranks Number 4 in AFL in Sacks By (1.300)

Ranks Number 4 in AFL in Sacks Against (0.700)

Ranks Number 4 in AFL in Total Pass Offense (4964)

Ranks Number 4 in AFL in Pass Offense per Game (310.300)

Ranks Number 4 in AFL in Opp 3rd Down Conv. (45.500)

Ranks Number 4 in AFL in 4th Down Conv. (61.500)

Ranks Number 5 in AFL in Pass Efficiency (117.800)

Ranks Number 5 in AFL in First Downs per Game (21.300)

Ranks Number 6 in AFL in Total Sacks By (20.000)

Ranks Number 6 in AFL in 3rd Down Conv. (50.500)

Ranks Number 6 in AFL in Pass Defense per Game (265.200)

Ranks Number 8 in AFL in Penalty Yds per Game (56.100)

Ranks Number 9 in AFL in Pass Def Effiency (112.000)

Ranks Number 9 in AFL in Scoring Defense per Game (55.300)

Ranks Number 10 in AFL in Field Goals Pct (0.429)

Ranks Number 11 in AFL in Total Rushing Offense (215)

Ranks Number 11 in AFL in Rushing Offense per Game (13.400)

Ranks Number 12 in AFL in Opp 4th Down Conv. (58.100)

#### 2010 Individual Rankings

Rod Windsor Ranks Number 1 in AFL in Receive Yds per Game (148.300)

Rod Windsor Ranks Number 1 in AFL in Receptions per Game (12.100)

Rod Windsor Ranks Number 1 in AFL in Total Scoring (TDs) (328)

Rod Windsor Ranks Number 1 in AFL in Scoring (TDs) per Game (20.500)

Rod Windsor Ranks Number  ${\bf 1}$  in AFL in Scoring per Game (20.500)

Rod Windsor Ranks Number 1 in AFL in Total Scoring (328)

Rod Windsor Ranks Number 1 in AFL in Total Receptions (193)

Rod Windsor Ranks Number 1 in AFL in Total Receive Yds (2372)

Anttaj Hawthorne Ranks Number 4 in AFL in Tackles For Loss per Game (0.700)

Nick Davila Ranks Number 4 in AFL in Total Passing (4858)

Nick Davila Ranks Number 4 in AFL in Total Offense Yds per Game (305.700)

Nick Davila Ranks Number  ${f 4}$  in AFL in Total Total Offense (4891)

Anttaj Hawthorne Ranks Number 4 in AFL in Sacks per Game (0.600)

Nick Davila Ranks Number 4 in AFL in Passing Yds per Game (303.600)

Anttaj Hawthorne Ranks Number 4 in AFL in Fumbles Forced per Game (0.300)

Billy Farris Ranks Number 5 in AFL in Pass Efficiency (122.600)

Rod Windsor Ranks Number 5 in AFL in All Purpose Yards (2417)

Fabrizio Scaccia Ranks Number 6 in AFL in Pat Kicking Pct (0.932)

JJ McKelvey Ranks Number  ${\bf 6}$  in AFL in Total Scoring (TDs) (234)

## **2010 RANKINGS**

JJ McKelvey Ranks Number 6 in AFL in Total Scoring (234)

JJ McKelvey Ranks Number 7 in AFL in Total Receptions (119)

JJ McKelvey Ranks Number 8 in AFL in Scoring per Game (15.600)

JJ McKelvey Ranks Number 8 in AFL in Scoring (TDs) per Game (15.600)

Terrance Sanders Ranks Number 8 in AFL in Total Kick Off Returns (1082)

Rod Windsor Ranks Number 9 in AFL in All Purpose per Game (151.100)

Fabrizio Scaccia Ranks Number 9 in AFL in Scoring (Kicking) per Game (7.200)

Kelvin Morris Ranks Number 10 in AFL in Interceptions per Game (0.400)

Nick Davila Ranks Number 10 in AFL in Pass Efficiency (118.400)

Terrance Sanders Ranks Number 10 in AFL in Kick Off Return Yds per Att (18.000)

Kelvin Morris Ranks Number 10 in AFL in Total Interceptions (6)

Anttaj Hawthorne Ranks Number 10 in AFL in Total Sacks (6.500)

JJ McKelvey Ranks Number 10 in AFL in Receptions per Game (7.900)

Alex Guerrero Ranks Number 10 in AFL in Tackles For Loss per Game (0.600)

Trandon Harvey Ranks Number 11 in AFL in All Purpose per Game (138.100)

Trandon Harvey Ranks Number 11 in AFL in Kick Off Return Yds per Att (17.900)

Fabrizio Scaccia Ranks Number 12 in AFL in Total Scoring (Kicking) (72)

Trandon Harvey Ranks Number 12 in AFL in Total Kick Off Returns (770)

Alex Guerrero Ranks Number 13 in AFL in Fumbles Forced per Game (0.200)

Alex Guerrero Ranks Number 13 in AFL in Sacks per Game (0.400)

Alex Guerrero Ranks Number 13 in AFL in Total Tackles For Loss (8.000)

Anttaj Hawthorne Ranks Number 13 in AFL in Total Tackles For Loss (8.000)

JJ McKelvey Ranks Number 13 in AFL in Total Receive Yds (1324)

Alex Guerrero Ranks Number 14 in AFL in Total Sacks (5.500)

Fabrizio Scaccia Ranks Number 14 in AFL in Total Field Goals (1)

Fabrizio Scaccia Ranks Number 14 in AFL in Field Goals Pct (0.250)

Fabrizio Scaccia Ranks Number 14 in AFL in Field Goals (0.100)

Riley Swanson Ranks Number 18 in AFL in Interceptions per Game (0.300)

Terrance Sanders Ranks Number 18 in AFL in Interceptions per Game (0.300)

JJ McKelvey Ranks Number 18 in AFL in Receive Yds per Game (88.300)

Ron Jones Ranks Number 18 in AFL in Tackles For Loss per Game (0.500)

Ron Jones Ranks Number 18 in AFL in Total Tackles For Loss (7.500)

Nick Davila Ranks Number 19 in AFL in Pat Kicking Pct (0.000)

Ron Jones Ranks Number  $\bf 19$  in AFL in Sacks per Game (0.300)

Darrell Shropshire Ranks Number 19 in AFL in Sacks per Game (0.300)

Riley Swanson Ranks Number 19 in AFL in Total Interceptions (4)

Terrance Sanders Ranks Number 19 in AFL in Total Interceptions (4)

Trandon Harvey Ranks Number 19 in AFL in All Purpose Yards (1519)

Ron Jones Ranks Number 21 in AFL in Total Sacks (4.500)

Billy Farris Ranks Number 21 in AFL in Passing Yds per Game (13.500)

Billy Farris Ranks Number 21 in AFL in Total Passing (149)

Terrance Sanders Ranks Number 23 in AFL in Tackles (All positions) per Game (5.800)

Billy Farris Ranks Number 24 in AFL in Total Offense Yds per Game (13.500)

John Booker Ranks Number  ${f 25}$  in AFL in Rushing Yds per Game (4.200)

Billy Farris Ranks Number 26 in AFL in Total Total Offense (149)

Brandon Freeman Ranks Number 26 in AFL in Total Interceptions (3)

Kelvin Morris Ranks Number 26 in AFL in Fumbles Forced per Game (0.100)

Rod Windsor Ranks Number 26 in AFL in Total Passing (12)

Darrell Shropshire Ranks Number 27 in AFL in Tackles For Loss per Game (0.400)

John Booker Ranks Number 27 in AFL in Total Rushing (46)

Rod Windsor Ranks Number 28 in AFL in Passing Yds per Game (0.800)

Rod Windsor Ranks Number 28 in AFL in Total Rushing (45)

JJ McKelvey Ranks Number 28 in AFL in All Purpose Yards (1323)

Brandon Freeman Ranks Number **30** in AFL in Interceptions per Game (0.200)

Riley Swanson Ranks Number 30 in AFL in Passes Defended per Game (0.900)

Terrance Sanders Ranks Number  ${f 30}$  in AFL in Passes Defended per Game (0.900)

Rod Windsor Ranks Number 31 in AFL in Pass Efficiency (-25.000)

Rod Windsor Ranks Number 32 in AFL in Rushing Yds per Game (2.800)

Nick Davila Ranks Number 33 in AFL in Total Rushing (33)

Riley Swanson Ranks Number 33 in AFL in Tackles (All positions) per Game (5.400)

JJ McKelvey Ranks Number 34 in AFL in All Purpose per Game (88.200)

Riley Swanson Ranks Number 34 in AFL in Kick Off Return Yds per Att (11.500)

Brandon Freeman Ranks Number **35** in AFL in Passes Defended per Game (0.800)

Kelvin Morris Ranks Number 35 in AFL in Passes Defended per Game (0.800)

Trandon Harvey Ranks Number 35 in AFL in Scoring (TDs) per Game (8.700)

Trandon Harvey Ranks Number 35 in AFL in Scoring per Game (8.700)

Rod Windsor Ranks Number **36** in AFL in Total Total Offense (57)

Terrance Sanders Ranks Number 36 in AFL in All Purpose Yards (1148)

Riley Swanson Ranks Number 37 in AFL in Total Kick Off Returns (46)

Nick Davila Ranks Number 37 in AFL in Rushing Yds per Game (2.100)

Trandon Harvey Ranks Number 38 in AFL in Receive Yds per Game (67.000)

Trandon Harvey Ranks Number **38** in AFL in Receptions per Game (5.500)

John Booker Ranks Number 38 in AFL in Total Offense Yds per Game (4.200)

Darrell Shropshire Ranks Number 39 in AFL in Total Sacks (2.000)

Trandon Harvey Ranks Number 39 in AFL in Total Scoring (TDs) (96)

Rod Windsor Ranks Number 39 in AFL in Total Offense Yds per Game (3.600)

Trandon Harvey Ranks Number 39 in AFL in Total Scoring (96)

Trandon Harvey Ranks Number 40 in AFL in Total Receptions (61)

Trandon Harvey Ranks Number 40 in AFL in Total Receive Yds (737)

John Booker Ranks Number 41 in AFL in Total Total Offense (46)

Brandon Freeman Ranks Number 42 in AFL in Tackles (All positions) per Game (4.900)

Alex Guerrero Ranks Number 43 in AFL in Rushing Yds per Game (1.400)

Alex Guerrero Ranks Number 44 in AFL in Total Rushing (19)

Terrance Sanders Ranks Number 44 in AFL in All Purpose per Game (71.800)

Trandon Harvey Ranks Number 47 in AFL in Rushing Yds per Game (1.100)

Darrell Shropshire Ranks Number 47 in AFL in Total Tackles For Loss (3.000)

Trandon Harvey Ranks Number **50** in AFL in Total Rushing (12)

Stats by DakStats 3000 Copyright © Daktronics, Inc.

## GAME 01: AZ 61, CLE 56

CLEVELAND – Arizona Rattlers football was officially back Saturday night, and Head Coach KEVIN GUY's squad got things started off with a bang. The Rattlers defeated the Cleveland Gladiators 61-56 at Quicken Loans Arena in Ohio.

Down 35-14 to open the second half, Arizona star WR TRANDON HARVEY returned the opening kickoff 58 yards for score. But the special teams weren't done yet, as DB TERRANCE SANDERS returned a kickoff for a touchdown to bring Arizona to within one point, 49-48 with 8:08 to play in the game. Arizona would finish the night with seven kickoff returns for 212 yards.

Cleveland would then extend their lead to eight on a Ben Nelson touchdown. But Arizona rebounded with two consecutive receiving touchdowns by WR ROD WINDSOR, the last with just 3:30 to play, to take a 61-56 lead.

Sanders then stepped up big again, intercepting Cleveland QB John Dutton's final pass with just over 1:40 to go to seal the win for the Rattlers. It was Arizona's fourth interception of the day, and Sanders was the fourth player to score a pick. DB RILEY SWANSON also returned an earlier interception 24 yards for a touchdown.

The Rattlers starting QB NICK DAVILA, who joined the team after winning the ArenaCup last season, completed 26-of-39 passes for 273 yards and four touchdowns. Davila connected six different receivers, but Windsor was his favorite target, as Windsor grabbed 13 passes for a game-high 175 yards and two touchdowns.



# 01: AZ @ CLE BOX SCORE

#### RATLR vs GLAD (04/03/10 at Quicken Loans Arena ) Cleveland, OH

TEAM	RATLR (VISITOR)	GLAD (HOME)
First Downs	19	12
Rushing	3	0
Passing	15	12
Penalty	1	0
Rushing Attempts	12	3
Yards Gained Rushing	38	6
Yards Lost Rushing	3	3
Net Yards Rushing	35	3
Net Yards Passing	268	287
Passes Attempted	40	31
Passes Completed	26	19
Had Intercepted	1	4
Total Offensive Plays	52	34
Total Net Yards	303	290
Average Gain Per Play	5.8	8.5
Fumbles: Number / Lost	2 / 1	3 / 1
Penalties: Number / Yards	9 / 51	3 / 7
Number of Punts / Yards	0 / 0	0/0
Average Per Punt	0.0	0.0
Punt Returns: Number / Yards	0 / 0	0/0
Kickoff Returns: Number / Yards	7 / 212	7 / 42
Interception Returns: Number / Yards	4 / 46	1/1
Fumble Returns: Number / Yards	0 / 0	1 / 25
Miscellaneous Yards	0	0
Possession Time	31:07	28:53
Third Down Conversions	4 of 8	1 of 4
Fourth Down Conversions	0 of 3	1 of 1
Sacks By: Number / Yards	0 / 0	1/5

#### Arizona Rattlers VISITOR

No	Rushing	A	ttempt	Gai	n Lo	ost	Net	TD	Long
37	Kirton		5	1	.7	2	15	1	11
10	Davila		5	1	.3	1	12	0	9
23	Harvey		2		8	0	8	1	6
Total			12	3	8	3	35	2	11
No	Passing	Att	Comp	Int	Yds	TD	Lo	ng	Sacks
10	Davila	39	26	1	273	4		31	1
0	TEAM	1	0	0	-5	0		0	0
Total		40	26	1	268	4		31	1

No	Pass Receiving	No	Yds	TD	Long
1	Windsor	13	175	2	31
23	Harvey	9	79	2	16
9	Gilliam	1	7	0	7
3	Devoe	1	6	0	6
8	Freeman	1	4	0	4
37	Kirton	1	2	0	2
Total		26	273	4	31

No	Punting	No	Yds	Avg	ТВ	120	Long
Total		0	0	0.0	0	0	0

Fields Goals	Distance
(Field Goals Made are in parenthesis.)	

		Punts			Kickoffs			Int.Passes		
No	All Returns*	No.	Yds	LP	No.	Yd.	LP	No.	Yds	LP
23	Harvey	0	0	0	5	128	58	0	0	0
2	Unknown	0	0	0	2	84	58	1	17	17
21	Swanson	0	0	0	0	0	0	1	24	24
8	Freeman	0	0	0	0	0	0	1	4	4
4	Morris	0	0	0	0	0	0	1	1	1
Tota	ı	0	0	0	7	212	58	4	46	24

<sup>\*</sup>Fumble Returns Listed on Defensive Statistics Chart.

#### **Cleveland Gladiators**

No	Rushing	Α	ttempt	Ga	in L	ost	Net	TD	Long
73	Watkins		1		4	0	4	0	4
8	Dutton		2		2	3	-1	0	2
Total			3		6	3	3	0	4
No	Passing	Att	Comp	Int	Yds	TD	Lo	ng	Sacks
8	Dutton	31	19	4	287	7		36	0
Total		31	19	4	287	7		36	C
No	Pass Rec	eiving	ı		No	Y	is '	ΓD	Long
80	Nelson				8	15	54	4	36
5	Holmes				6		35	2	25
7 6	Johnson Williams				4	4	10 8	1	20
ь	wiiiiams				1		8	0	
Total					19	28		7	36

No	Punting	No	Yds	Avg	тв	120	Long
Total		0	0	0.0	0	0	0

Fields Goals	Distance
Denny	18
(Field Goals Made are in parenthesis.)	

	All Returns*	Punts			Kickoffs		Int.	Int.Passes		
No		No.	Yds	LP	No.	Yd. LP	No.	Yds	LP	
5	Holmes	0	0	0	6	30 29	0	0	0	
4	Campbell	0	0	0	1	12 12	. 0	0	0	
13	Hoke	0	0	0	0	0 0	1	1	1	
Total		0	0	0	7	42 29	1	1	1	

# GAME 02: CHI 70, AZ 56

PHOENIX – The Arizona Rattlers were back in the desert for the first time in nearly two years Friday night, playing in front of a packed house at USAirways Center in the first free professional event in sports history.

The team played a back and forth match-up with the Chicago Rush all night, but came up short in the end, dropping a heartbreaking 70-56 decision.

Despite the loss, the Rattlers offense put up some tremendous numbers. All three Rattlers starting wide receivers had at least 10 grabs, at least 100 yards and at least one score each. The Russell Athletic Player of the Game, WR JJ MCKELVEY, playing in his first game as a Rattler, came up huge with 12 receptions for 110 yards and four scores. Rookie WR ROD WINDSOR, who caught 13 passes for 175 yards in Cleveland, followed up that performance with an 11 catch, 108 yard outing on Friday, also netting a touchdown.

At the pace he is currently on, Windsor is poised to break Calvin Schexnayder's Rattler receiving yards record. Schexnayder ran off 1,982 yards in 1998. Windsor is currently projected to finish the season with 2,264 yards. The Rattler rookie record is held by WR TRANDON HARVEY, who netted 1,412 his first season in 2007.

Harvey, who was also named the Nifty Playmaker of the Game, hauled in 10 catches for 121 yards and 2 scores. Harvey also added six kick returns for 121 yards; over a 20 yard average per return.

Arizona's defense intercepted Rush QB Russ Michna twice, bringing their season total to six. DB RILEY SWANSON, who was named AFL Defensive Player of the Week in his first ever AFL game in Cleveland two weeks ago, added his second pick of the season.

It was a back and forth battle for most of the night for the Rattlers and the Rush. Arizona seemed poised to break the log-jam early in the second quarter following Swanson's interception, however Chicago's Nygel Rogers stepped in front of Rattler QB NICK DAVILA'S pass and returned it 14 yards for the touchdown. Davila finished the night with eight touchdown passes and 354 passing yards.

Things repeated themselves late in the fourth quarter when Arizona DB SERGIO GILLIAM snagged a Michna pass to give Arizona the ball back with under three minutes to play. However this time it was Rush WR/LB DeJuan Alfonzo who got the better of Davila, running back an interception 48 yards for the game-clinching score. Alfonzo received the Spalding Highlight of the Game and the Riddell Defensive Player of the Game awards for his efforts.

The Rattlers are back in the Snake Pit next Friday night when they take on the Tulsa Talons in the teams' first-ever meeting. Kickoff is slated for 7:30pm

# 02: CHI @ AZ BOX SCORE

#### Chi vs ARZ (04/16/10 at US Airways Center ) Phoenix, AZ

Fi	irst Qua	arter			Half		1	Third Quar	ter			Final	1
						(Circl	e One)						
Т	EAM							Chi		RZ			
								(VISITOR)	`	OME)			
_	core							70		56			
	irst Dow		-+1					13		24			
		Yards (N						5 / 14		/ 0			
		ards (Ne						215		37			
		Att / Co						26/12/2		/34/2			
		ensive Pla						31 / 229		/ 337			
		Returns /						0/0		/ 0			
		urns / Yar						0/0		/ 0			
		eturns / \						4 / 83		153			
		ion Retur						2 / 62		/ 16			
		umber/Av	erage	e)				0 / 0.0		0.0			
	umbles	•						0/0		/ 0			
		/ Yards						8 / 28		/ 17			
Р	ossessio	on Time						42:26	32	2:34			
					INDI	VIDU	AL LEADERS						
		•	Chi					ARZ					
Rushing		Att I	Net	TD	Lg	Avg	Rushing		Att Ne	t TI	D Lg	j .	Avg
Michna		2	9	0	5	4.5							
Boss		2	3	0	2	1.5							
Alfonzo		1	2	1	2	2.0							
Passing	Att	Com		nt Yo		Lg	Passing	Att	Comp	Int		TD	_
Michna	26	1	2	2 2:	15 7	45	Davila	54	34	2	346	8	23
Pass Receivii	ng		No	Yard	ds TC	) Lg	Pass Recei	ving	N	, a	Yards	TD	Lg
Flowers			5	10	07 4	45	McKelvey		1.	2	110	4	21
Parker			3	:	33 1	15	Windsor		1	1	108	1	17
Turner			2	:	38 1	23	Harvey		1	0	121	2	23
Higgins			2	:	37 1	23	Mix			1	7	1	7
Punting	No	Yards	A A	vg TE	120	) Lg	Punting	No	Yards	Avg	ТВ	120	Lg
Punt Returns	i	N	о.	Yard	ls TD	Lg	Punt Retur	ns	No.	Y	<b>f</b> ards	TD	Lg
Kick Returns		N	0	Yard	s TD	Lg	Kick Retur	ns	No	Y	'ards	TD	Lg
Martin			3	7	5 0	33	Harvey		6		101	0	26
						55	i iui vcy		•		101	•	

## GAME 03: AZ 77, TUL 76

PHOENIX - Arizona Rattlers WR ROD WINDSOR made spectacular play after spectacular play and finished off his heroic night for the Rattlers with the game-winning touchdown catch and run with no time remaining as the Rattlers pulled out a thrilling 77-76 victory over the visiting Tulsa Talons in front of 10,083 screaming fans at the US Airways Center.

With no time left on the clock and one untimed down remaining, Windsor caught QB NICK DAVILA'S pass short of the end-zone and hustled down the left sideline, evading two Tulsa defenders on his way to pay dirt. In what turned out to be his eighth touchdown of the night, Windsor saved his best for last.

"I told coach and (Nick) that I wanted the ball," exclaimed an ecstatic Windsor. "They got me going and I had a good game."

Davila was just as impressive on the night, completing 30-of-42 passes and throwing for a season-high 413 yards, and eight touchdowns, six of which ended up in Windsors hands. In what turned out to be an offensive battle between the previously unbeaten Talons (2-1), the Rattlers pulled out their first home win of the season.

Rattlers Head Coach Kevin Guy was very impressed with his squad and the determination they showed to pull out the win against a very good team.

"You've got to give credit to our guys," said Rattlers Head Coach KEVIN GUY. "They just kept playing."

JLS Ironman of the game WR ANTHONY MIX started off the scoring for the Rattlers early in the first quarter with a 27-yard one-handed touchdown reception from Davila while bulling over a defender on the way to the goal-line.

Tulsa quarterback Justin Allgood hit receiver Donovan Morgan in the next series to give the Talons an early 14-10 lead. Morgan finished the day as the Nifty Playmaker of the Game with nine receptions, 128 yards and a season high five touchdowns.

Arizona (2-1) got a big help from Windsor on the ground as well, contributing with two rushing touchdowns, the first time a Rattlers receiver accomplished that feat since 2007. Windsor finished the game with 230 yards on 16 receptions highlighted by his six touchdown receptions to earn the Russell Athletic Offensive Player of the Game. On the season, the rookie Windsor has 40 receptions for 513 yards and 10 total touchdowns. He is currently on pace to shatter WR TRANDON HARVEY'S team rookie record of 1,412 receiving yards and could also break Calvin Schexnayders overall team record of 1,982 yards.

Windsor, Mix, and WR JJ MCKELVEY were key contributors in an offense that converted four fourth down conversions with touchdowns. McKelvey made a spectacular leaping catch in the fourth quarter to put the Rattlers on top late and provide the drama in the final minutes highlighted by Windsors game winning touchdown.

# 03: TUL @ AZ BOX SCORE

#### TALON vs ARZ (04/23/10 at US Airways Center ) Phoenix, AZ, AZ

	First Qua	rter			Н	lalf	enix	, AZ, AZ	Third Qua	rter				Final	ı
						(	Circle	e One)							
	TEAM								TALON		AR				
									(VISITOR)		(HON	•			
	Score								76		77				
	First Dow								28		25				
	Rushes /								4 / 12		4 /				
	Passing Ya								350		41				
	Passes								40/29/1		42/3	•			
	Total Offe		, ,						44 / 362		48 / 4				
	Fumble R			i					0/0		0 /				
	MFG Retu	- ,							1 / 13		1/-				
	Kickoff Re								6 / 85		8 / 1				
	Intercepti		ırns / `	Yards					1 / 1		1/				
	Fumbles /								1/0		1 /				
	Penalties	•							9 / 41		11 /				
	Possessio	n Time							37:23		35:2	26			
					TN	עזחו	יווחד	AL LEADER	<b>S</b>						
				TALO			1007	AL LLADER		ARZ					
Rushing		Att	Net	TD	Lg		Avg	Rushing		Att	Net	TI	) Lg	J	Αv
Armstrong		2	19	1	13		9.5	Windsor		2	7		2 6		3
Franklin		2	-7	0	1		-3.5	Davila		2	1		1 1	L	0
Passing	Att	Con	np I			TD	Lg	Passing	Att	Co	omp :	Int	Yds	TD	
Allgood	40		29	1 3	350	10	29	Davila	42		30	1	413	8	3
Pass Receiv	ring		No	Yaı	rds	TD	Lg	Pass Rec	eiving		No	,	ards/	TD	L
Franklin			10	_	L21	2		Windsor			16		230	6	
Morgan			9	1	128	5	28	Mix			9		126	1	3
Hughley			9		91	3	26	McKelvey			5		57	1	1
Armstrong			1		10	0	10								
MFG Return	ıs	1	No.	Yar	ds	TD	Lg	MFG Retu	urns		No.	Υ	ards	TD	ı
Hughley			1		13	0	13	Sanders			1		-34	0	
Kick Return	ıs		No	Yar	ds	TD	Lg	Kick Retu	urns		No	Y	ards	TD	ı
															-
Hughley			6	;	85	0	36	Sanders			7		124	0	3

Rattlers DB RILEY SWANSON intercepted Allgood in the third quarter, his third in his first three games of the season. Swanson also added a team-high eight tackles to earn Riddell Defensive Player of the Game.

## GAME 04: TB 62, AZ 61

TAMPA - The Arizona Rattlers fell short in their quest for another dramatic come-from-behind victory after a controversial non-call on a 2-point conversion attempt in a 62-61 defeat against the host Tampa Bay Storm.

Despite trailing the entire game, the Rattlers (2-2) showed the same second-half composure and resolve that has become their calling-card early in the season as they overcame another double-digit fourth quarter deficit and set themselves up for a win with under 10 seconds to play. Down 62-55, the Rattlers drove 48 yards in just over a minute and capped off the drive with a tough three-yard touchdown catch by WR JJ MCKELVEY from QB NICK DAVILA with seven seconds remaining. McKelvey had monster game, leading the team in every receiving category with 13 catches for 127 yards and three touchdowns. The Rattlers, however, weren't content with going into overtime on the road, so they lined up for a gutsy 2-point conversion attempt.

That's where the controversy began.

As Davila dropped back to pass, WR ANTHONY MIX raced to the back of the end zone but was grabbed and tackled by two different Storm players as the ball was in the air, yet no call was made by the official just a few feet away as the ball fluttered to the ground.

In the face of the tough break, the Rattlers refused to give up. On the ensuing kickoff, K JASON WITCZAK nailed a perfect onside kick that was nearly recovered by the Rattlers but slipped into Tampa Bay's hands and the Storm (2-2) finished off the final few seconds of the game for the win. With the win, Tampa Bay Head Coach Tim Marcum, already the all-time AFL leader in wins, became the first coach to reach 200 career victories.

In spite of the loss, the Rattlers tandem of star rookies, Davila and WR ROD WINDSOR, remained on pace to set a litany of team and league records.

Windsor, who entered the game leading the league in receptions and receiving yards, had another stellar game, finishing with eight receptions for 108 yards and two touchdowns. On the season, Windsor has 48 catches for 621 yards and 10 receiving touchdowns to go along with two rushing scores. He is on pace for 2,484 yards, a number which would shatter Trandon Harvey's rookie record of 1,412 yards, Calvin Schexnayder's team record of 1,984 yards, and former Rattler Siaha Burley's AFL record of 2,129.

Davila had another solid game as the 2009 af2 champion quarterback threw for 314 yards on 27-of-47 passing and 7 touchdowns and no interceptions. He even scored his first rushing touchdown of the season with a nifty 14-yard run in the third quarter. Davila now has 27 passing touchdowns and 1,346 passing yards, an average of 336.5 yards per game. If he continues this torrid mark, he would finish with 5,384 and would break former Rattler Joe Germaine's AFL record for most passing yards in a season (5,005).

The turning point of the game that gave the Rattlers the chance for the comeback was a brilliant defensive play by LB KELVIN MORRIS. Storm receiver Hank Edwards caught a short pass, but as he was going down, Morris knocked the ball out of Edwards' hands and pounced on the fumble to give the Rattlers the ball back with 11:36 to play. Two plays later, Mix made a leaping catch against the wall to tie the game at 48 apiece.

# 04: AZ @ TB BOX SCORE

## RATLR vs STORM (05/01/10 at St Pete Times Forum )

							Tan	າpa, FL							
	First (	Quarter				Hal	f	1	Third Qua	arter				Final	
							(Circ	cle One)							
	TEAN	И							RATLR		ST	ORM			
								(\	/ISITOR)		(H0	OME)			
	Scor	e							61		(	62			
		Downs							25		:	24			
	Rush	ies / Yards	(Net	)					4 / 38			/ 8			
		ing Yards (							311			88			
		es Att /	-						47/27/0			19/0			
		l Offensive			S			5	52 / 349			/ 296			
		ble Return	•						0 / 0			/ 0			
		Returns /							0/0			/ 0			
		off Returns						•	7 / 129			158			
		ception Re		s / Yards	5				0/0			/ 0			
		bles / Lost							0/0			/ 1			
		ilties / Yar							11 / 78			/ 117			
	Poss	ession Tim	е						35:46		24	1:07			
						IN	DIVID	JAL LEADERS							
			ı	RATLR					STO	RM					
Rushing			et	TD	Lg		Avg	Rushing		Att	Net	TE	<b>b</b>	Lg	Avg
Windsor			27	0	27		27.0	Royal		1	8	(	0	8	8.0
Davila		2	10	1	13		5.0								
Carvalho		1	1	1	1		1.0								
Passing	Att	Comp	Ir	nt Y	ds ·	TD	Lg	Passing	Att	Co	mp I	[nt	Yds	TD	Lg
Davila	47	27		0 3	14	7	33	Dietz	32		19	0	288	9	39
Pass Receiv	vina	N	0	Yard	s T	D	Lg	Pass Recei	ivina		No	Ya	ards	TD	Lg
McKelvey	, , , , , , , , , , , , , , , , , , ,		3	12		3	21	Rubin			9		184	5	39
Windsor			8	10		2	33	Edwards			5		61	2	29
Mix			5	6		2	26	Timmons			5		43	2	20
Farris			1	1		0	15				J			_	
MFG Return	ıs	No.		Yards	5 T	D	Lg	MFG Retur	ns		No.	Ya	rds	TD	Lg
Kick Return	is	No		Yards	;	D	Lg	Kick Retur	ns		No	Yaı	rds	TD	Lg
Sanders		7		129		0	30	McCoy			6		142	0	51
								Edwards			4		1.0	0	1.0

The 2-2 Rattlers will next face off against new division rival Spokane with first place in the National Conference's West Division on May 7th back at confines of the U.S. Airways Center

Edwards

## **GAME NOTES**

FB Brennan Carvalho scored his first career touchdown on a 1-yard run as time-expired in the first quarter... The Rattlers have forced at least one turnover in every game this season and now have nine total through four games... Two weeks after playing the Tulsa Talons for the first time in the team's history, the Rattlers will play another team for the first time ever as they take on division rival Spokane next week in Phoenix... The Rattlers have played the Storm eight consecutive times in Tampa Bay. The last time the Storm visited Arizona was August 16, 1997, a 49-46 Rattlers overtime victory.

16

## GAME 05: SPO 63, AZ 56

PHOENIX - Offense was the story coming into the key divisional game between the Arizona Rattlers and the Spokane Shock, but in the end, it was the Shock defense that made the final statement with a 63-56 victory in front of 10,203 fans at U.S. Airways Center.

The teams battled back and forth all game, with both offenses having little trouble. But in the fourth quarter with three seconds left on the clock, the Arizona Rattlers (2-3) had one more chance from three yards out to add the potential game-tying touchdown. Rattlers QB NICK DAVILA chucked the last second prayer off the net but no receivers could come down with it as it landed in the hands of Spokane.

While the loss was tough to take, it was yet another big day for the Rattlers offense. Davila, playing in his first game against his former team for which he won an af2 champion-ship last season, had 346 yards passing, going 28-of-43 with seven touchdowns giving him a league-best 1,692 yards.

His favorite target, WR ROD WINDSOR, hauled in 14 receptions for 157 yards and three scores. Windsor continues his incredible season and now has a league-leading 62 receptions on the year. His 157 receiving yards now make it his 5th consecutive 100+ yard receiving outing as he maintained his league-lead in that category.

Fellow big play option WR JJ MCKELVEY also had a very successful day. He added seven receptions with four of them ending in pay dirt. McKelvey knows the importance of coming off this week's Bye hungry to get back on the winning track.

"I told everyone to have fun with their families (during the Bye Week)," McKelvey said, "but when we get back we have to go to work. I'm not comfortable being 2-3... we all have to step our game up."

DB TERRANCE SANDERS led the team with nine tackles, one for a loss, and a pass breakup; while big DL DARRELL SHROPSHIRE batted down two passes at the line.

This was the first ever meeting between the two teams, and with the win, Spokane (3-2) took the outright lead in the division. Shock quarterback Kyle Rowley threw for 369 yards and seven touchdowns, four of which went to Raul Vijil.

After this week's bye, the team will travel to Iowa to play the Barnstormers. The game will be broadcast on the NFL Network on Friday, 5/21 at 5:05 pm. The Rattlers have won five-straight in the series, the most memorable coming in 1997 when the Rattlers beat the Barnstormers to capture the ArenaBowl Championship.

## **GAME NOTES**

FB JOHNIE KIRTON scored his first AFL touchdown as he bulled his way in for a four-yard score in the fourth. It was the second-straight week a Rattlers rookie FB scored his first career touchdown after FB BRENNAN CARVALHO notched his first last week in Tampa Bay... In his first game back with the team, WR SIAHA BURLEY caught seven passes for 83 yards.

# 05: SPO @ AZ BOX SCORE

#### SHOCK vs ARZ (05/07/10 at US Airways Center ) Phoenix, AZ,

Eirct O	rtor					X, AZ,	-d O	+				Final	
First Qua	rter			lalf		Ini	rd Quai	ter				rına	I 
				(	Circle	e One)							
TEAM													
						(VI	,		•	,			
									_	-			
	•	)					-						
	, ,								,	,			
	,		is										
		s / Yard	15										
	•						•		,				
Possessio	n Time					3	90:18		36:	30			
			IN	IDIV	IDUA	AL LEADERS							
		SH	ОСК					ARZ	<u> </u>				
			-		_	Rushing		Att			_		Avg
								-		_	_		3.5
	1	2	1 2	2	2.0			_			-		8.0
						Burley		1	0	0	0		0.0
Att	Comp	Int	Yds	TD	Lg	Passing	Att	Co	•		Yds	TD	Lg
37	22	0	369	7	48	Davila	43		28	1	346	7	44
iving	N	۰ ۱	⁄ards	TD	Lg	Pass Receivir	ng		No	Y	ards	TD	Lg
	1	0	157	4	31	Windsor			14		157	3	
		-	83	2	48	McKelvey					106	4	38
			85	1	40	Burley			7		83	0	20
		2	44	0	39								
ns	No.	Y	ards	TD	Lg	MFG Returns			No.	Ya	ards	TD	Lg
			_		_						_		Lg
ns	No	Y	ards	TD	Lg	Kick Returns			No	Ya	ırds	TD	Ly
ns	<b>No</b> 3	Y	ards 18	<b>TD</b>	<b>Lg</b> 11	Kick Returns Sanders			<b>No</b> 5	Ya	1 <b>rds</b> 59	1 <b>D</b>	20
	TEAM  Score First Dow Rushes / Passing Y Passes Total Offe Fumble R MFG Retu Kickoff Re Intercept Fumbles , Penalties Possessio	TEAM  Score First Downs Rushes / Yards (Net) Passing Yards (Net) Passes Att / Comp Total Offensive Plays Fumble Returns / Yards Kickoff Returns / Yard Kickoff Returns / Yard Interception Returns Fumbles / Lost Penalties / Yards Possession Time  Att N 1 1  Att Comp 37 22  iving N	TEAM  Score First Downs Rushes / Yards (Net) Passing Yards (Net) Passes Att / Comp / Int Total Offensive Plays / Yards MFG Returns / Yards Kickoff Returns / Yards Interception Returns / Yards Penalties / Lost Penalties / Yards Possession Time  SH  Att Net T  1 3 1 2  Att Comp Int 37 22 0  iving No 10 7 3 2	TEAM  Score First Downs Rushes / Yards (Net) Passing Yards (Net) Passes Att / Comp / Int Total Offensive Plays / Yards Fumble Returns / Yards MFG Returns / Yards Kickoff Returns / Yards Interception Returns / Yards Fumbles / Lost Penalties / Yards Possession Time  IN SHOCK  Att Net TD Lg 1 3 1 3 1 2 1 2  Att Comp Int Yds 37 22 0 369  Iving No Yards Iving 10 157 7 83 3 85 2 44	TEAM  Score First Downs Rushes / Yards (Net) Passing Yards (Net) Passes Att / Comp / Int Total Offensive Plays / Yards Fumble Returns / Yards MFG Returns / Yards Kickoff Returns / Yards Interception Returns / Yards Fumbles / Lost Penalties / Yards Possession Time  INDIV SHOCK  Att Net TD Lg  1 3 1 3 1 2 1 2  Att Comp Int Yds TD 37 22 0 369 7  Iving No Yards TD 10 157 4 7 83 2 3 85 1 2 44 0	TEAM  Score First Downs Rushes / Yards (Net) Passing Yards (Net) Passes Att / Comp / Int Total Offensive Plays / Yards Fumble Returns / Yards MFG Returns / Yards Kickoff Returns / Yards Interception Returns / Yards Penalties / Yards Possession Time  INDIVIDUA SHOCK  Att Net TD Lg Avg 1 3 1 3 3.0 1 2 1 2 2.0  Att Comp Int Yds TD Lg 37 22 0 369 7 48  Iving No Yards TD Lg 10 157 4 31 7 83 2 48 3 85 1 40 2 44 0 39	Circle One   Si	Countries   Coun	Council Comp   Council Counc	Circle One   Circle One   Circle One   Circle One	Circle One   Cir	Circle One   Cir	Circle One   Cir

## GAME 06: AZ 52, IA 48

DES MOINES, IA – The Arizona Rattlers, the top-ranked offensive team in the AFL, showed a different side by putting on a dominating defensive display in holding the host Iowa Barnstormers to just 48 points in a 52-48 victory on Friday night.

The Rattlers recorded three big sacks in the game, made three defensive stops, blocked an extra point, and pressured Iowa quarterback Ryan Vena nearly every time he dropped back to pass as the Rattlers set a new season-low in points allowed. The Rattlers, who are now back to .500 at 3-3, held Iowa (3-4) to just 89 yards in the first half and 221 total in the game.

The defense came up big early and often, but really showed its strength when it mattered most. With the Rattlers leading 52-48 with less than two minutes to play in the game, the defensive line dominated Iowa's pass-blockers and kept Vena scrambling for his life. DL DAR-RELL SHROPSHIRE broke free on second down to record the team's third sack of the game and set up a crucial third-and-12. After another incomplete pass, Shropshire got free again in the backfield forcing Iowa to drag him down for a holding penalty, a costly one that negated a first down catch. On fourth-and-18, the line didn't quit, applying more pressure and forcing Vena into an incomplete pass that gave the Rattlers the ball back allowing them to run out the clock.

DL ALEX GUERRERO set the tone early, recording team's first sack of the season on Iowa's first possession of the game. DL RON JONES got to Vena on the next possession and nearly added a second a few minutes later as his sack and forced fumble was called back on a penalty. DL ANTTAJ HAWTHORNE blocked a Barnstormer extra point in the second quarter and the Rattlers defense stopped Iowa twice in the opening half. Iowa was held to a season-low in the half with 20 points.

The Rattlers secondary played exceptionally well, with tight coverage and near interceptions on most every play. DB TERRANCE SANDERS' fourth quarter interception was called back on a penalty, but Sanders made up for it immediately, returning a kickoff 55 yards for a go-ahead score just a few plays after Iowa took its first lead of the game. Sanders just missed another interception on Iowa's final drive.

While the defense was the story in this game, the Rattlers vaunted offense wasn't too shabby either. Rookie start QB NICK DAVILA had another successful game, completing 23-of-34 passes for 222 yards and four touchdowns. He added his team-leading third rushing touchdown as well. Davila continued to find his favorite target and fellow record-setting rookie WR ROD WINDSOR as Windsor finished with eight catches for 77 yards and a touchdown and later tied Davila for the team lead with his third rushing touchdown. Both Davila and Windsor entered the game leading the league in major offensive categories with Davila tops in passing yards per game (344.6) and Windsor number one in receiving yards per game (155.8).

The Rattlers prize free-agent acquisition, former Utah record-setting WR JJ MCKELVEY continued to impress after early season injury problems with 12 catches for 131 yards and two touchdowns. He now has over 100 yards receiving in four of five games this season. McKelvey has led the team in receiving yards three times and receptions twice and also has 59 catches for 531 yards in just five games.

## 06: AZ @ IA BOX SCORE

ARI vs IOWA (05/21/10 at Wells Fargo Arena ) Des Moines, IA

First Quarte	r				На	lf		Third Quarter					Fina	al	
(Circle One)	١														
	TEAM							ARI	<b>D</b> )		OWA				
	Score							(VISITO 52	K)		HOME 18	:)			
	First Do							20			20				
	Rushes		a (Nat	٠,				12 / 30							
	Passing		•	.)				231			3 / 28 193				
	Passes -		. ,	n / Ir	<b>.</b> +			35/24/0			32/20/	1			
	Total Of							47 / 261			13 / 22				
	Fumble				iius			0/0	-		) / 0	21			
	MFG Ref		•					2 / 26			) / 0				
	Kickoff F	,						7 / 157			3 / 132	2			
	Intercep		•		rde			1/0			) / 0	_			
	Fumbles			3 / 10	11 43			0/0			) / 0				
	Penaltie	•						8 / 58			5 / 33				
	Possessi							30:07			29:53				
	INDIVI	DUAL	LEAD	DERS	:										
	ARI					IO	WA								
Rushing		Att	Net		D L	9	Avg	Rushing		Att	Net		) Lg	ı	Αv
Kirton		7	27	7	0	7	3.9	Vena		5	19		1 13		3.
Windsor		1	4		_	4	4.0	Filer		3	9		0 5	5	3.
Davila		3	C			2	0.0								
McKelvey		1	-1	L	0 (	0	-1.0								
Passing	Att	Co	-	Int	Yds		_	Passing	Att	Co	mp	Int	Yds	TD	
Davila	34		23	0	222	4	24	Vena	32		20	1	208	6	2
Windsor	1		1	0	9	0	9								
Pass Receiv	ing		No		Yards		_	Pass Receiving			No		/ards	TD	
McKelvey			12		131			Schmidt			8		92	2	
Windsor			8		77			Blythe			5		46	2	_
Mix			4		23	1	9	Ellingworth			4		50	1	
								Filer			2		15	0	
MFG Returns	s		No.	١	Yards	TD	Lg	MFG Returns			No.	Y	ards	TD	L
Sanders			2		26	0	16								
Kick Returns	s		No	Y	ards	TD	Lg	<b>Kick Returns</b>			No	Y	ards	TD	L
Sanders			6		150	1	56	Dodge			7		132	0	2
Mix			1		7	0	7	Payne			1		0	0	

The Rattlers face off against long-time division rival Utah on the road next Friday. The Blaze sit in third in the West Division at 1-4 and the Rattlers are just one game behind division-leading Spokane. The Rattlers are 5-2 all-time against the Blaze, splitting the season series in 2008.

#### GAME NOTES

Windsor, who played quarterback his entire life until switching to receiver his senior year of college, completed his first pass of the season on a trick play, a nine-yard pass to JJ McK-elvey... The Rattlers used the rushing attack to their advantage, scoring twice and getting a key 2-point conversion on the ground from FB JOHNIE KIRTON... Sanders' Kickoff return for a touchdown was his second on the season, giving the Rattlers three overall (Harvey)... DB RI-LEY SWANSON led the team in tackles for the second time this season... The Rattlers offensive line didn't allow a sack for the second straight game... The Rattlers offense didn't turn the ball over for the second straight game.

## **GAME 07: AZ 83, UT 58**

WEST VALLEY CITY, Utah – Despite the fact that the Arizona Rattlers tied a franchise record by scoring 83 points in a wild 83-58 victory over the Utah Blaze, defense was the story for the men in copper and teal in this vital division match-up Friday Night at the E-Center.

For the Rattlers (4-3), the defense made seven total stops in 12 Utah possessions, including three turnovers on down, a forced field goal, and three recoveries of the Blaze's seven fumbled snaps, one of which ended up in the end zone for an Arizona touchdown. The ferocious unit, which hadn't recorded a sack in the first five games, upped its season total to five in the past two games after rcording two more tonight. Itheld Utah (1-6) to just six points in the deciding fourth quarter.

"I thought the defense played well," said HEAD COACH KEVIN GUY, "We have some things to clean up, but it's all part of the growth process."

DL MARCUS PITTMAN recovered two of the fumbles, one on a fourth down, and the other for a miraculous touchdown at the end of the first half. With just seven seconds left in the second quarter, Utah fumbled the snap on the 24-yard line and the ball was kicked and batted around by multiple players, all the way back into the end zone where Pittman fell on top for the unlikely touchdown to give the Rattlers a 48-39 halftime lead.

DL RON JONES and LB DARRELL SHROPSHIRE combined on a sack in the third quarter and DL ALEX GUERRERO picked up another later in the second half. The defense held Utah's offense to just 37 points and allowed only 13 points in the second half, six of which came on a meaningless score with under a minute to play. Utah's defense scored 21 of the team's points as DL Caesar Rayford scored three defensive touchdowns, two on battled-ball interceptions and one on a fumble return.

QB NICK DAVILA did not let the unfortunate defensive plays ruin his night, however, as he had another record-pacing game with 335 yards on 28-of-37 passing and team record-tying nine touchdowns. Davila's backup, QB BILLY FARRIS stepped in late and showed the team that he would be an able replacement if needed by completing his first career pass and throwing a touchdown on his first AFL series. Farris finished 2-for-3 with 21 yards and that touchdown, which went to WR ROD WINDSOR.

"Nick great job managing offense," said Guy, "and I thought the offense did a great job in execution except for the three turnovers."

The rookie Windsor was also back in top form after a merely human performance last week, hauling in 15 passes for 152 yards and six touchdowns despite having only four catches for 44 yards at the half. Windsor remains on pace to make a run at the all-time league records for receptions and yards in a season.

In his first game back from a four-week stint on the injured reserve, WR TRANDON HARVEY again proved why he was an AFL All-Rookie selection in 2007 and a rising star in 2008 with eight catches for 140 yards and two touchdowns.

FB JOHN BOOKER, playing his first game in that position, recorded his first career touchdown on a one-yard run and later caught a six-yard pass from Davila. Rookie K FABRIZIO SCACCIA, playing in his first AFL game as well, made 11-of-12 extra points.

## 07: AZ @ UT BOX SCORE

### RATLR vs BLAZE (05/28/10 at The E Center ) West Valley City, UT

	First Qua	arter			ı	lalf		т	hird Qua	rter				Fina	I
						(	Circl	e One)							
	TEAM								RATLR		BLA				
	6							(	(VISITOR)		(HO	,			
	Score								83 25		5				
	First Dow		(NIat)								10 /				
	Rushes /		. ,						5 / 13 349		10 / 22				
	Passing Y Passes			/ Int					40/30/2		25/1				
	Total Offe				de				46 / 362		37 /				
	Fumble R				us				0/0		1/				
	MFG Retu		•	us					0/0		0 /				
	Kickoff R			de					8 / 173		9 /				
	Intercept		•		ds				0/1/3		2/				
	Fumbles			, .u.	45				1/1		6/				
	Penalties	•							8 / 56		8 /				
	Possessio	•							34:12		25:				
			ъ.	ATLR	I	VDIV	IDU	AL LEADERS	BLA	76					
			K.	4 I LK					DLA	ZE					
Rushing		Att	Net	t T	D Lg		Avg	Rushing		Att	Net	т	D Lg	J	Αv
Booker		4	10	)	1 7	,	2.5	Walker		1	3		0 3	;	3.
Harvey		1	3	3	0 3	1	3.0	Affleck		9	-29		1 2	:	-3.
Passing	Att	C	omp	Int	Yds	TD	_	Passing	Att	C	omp	Int	Yds	TD	
Davila	37		28	2	335	9	38	Affleck	25		14	0	242	4	4
arris	3		2	0	21	1	15								
Pass Rece	iving		No	,	Yards	TD	Lg	Pass Receiv	ving		No		Yards	TD	L
Windsor			15	5	152	6	25	Boone			7		161	4	
Harvey			8	3	140	2	38	Aki			4		59	0	2
McKelvey .			5	5	54	1	15	Francies			3		22	0	
Booker			2	2	10	1	6								
MFG Retu	rns		No.	١	ards/	TD	Lg	MFG Returi	ns		No.	١	ards/	TD	L
Kick Retu	rns		No	Υ	ards	TD	Lg	Kick Return	ns		No	Υ	'ards	TD	ı
Sanders			5		96	0	21	Hampton			9		196	0	3
Harvey			3		77	0	42	•							
•															

<sup>&</sup>quot;Fabrizio did an outstanding job," said Guy, "he only missed one kick and that was on a bad snap."

With the win, the Rattlers moved to within one game of division leading Spokane. The Rattlers will now return home to the U.S. Airways Center for three straight games, leading off against one of the league's best teams. Next week's game against the 5-2 Milwaukee Iron will be a true test of grit and determination for a team ready to make a push for the playoffs.

#### GAME NOTES

The Rattlers 83 points were tied for the most in team history and the most scored since 4/20/07, also against the Blaze in Utah in an 83-69 Arizona win... Davila's nine touchdowns is tied for the team single-game record, done four times and last by Sherdrick Bonner in that same Utah game on 4/20/07... DL ANTTAJ HAWTHORNE recovered the third fumble for the Rattlers... The Rattlers improved to 6-2 all-time against Utah and 4-0 all-time in Utah... WR JJ MCKELVEY caught five catches for 54 yards and a touchdown in his first game back in Utah since his monster year for the Blaze in 2007.

## GAME 08: AZ 68, MIL 67

PHOENIX – It took overtime and a dive by WR ROD WINDSOR, but the Arizona Rattlers (5-3) overcame an unfortunate mistake at the end of regulation that nearly cost them the game and held on for their third consecutive victory 68-67 over the Milwaukee Iron (6-3).

In front of 10,031 that packed US Airways Center, the Rattlers trailed 67-66 in overtime, but decided to go for the two-point conversion and the win instead of kicking the extra point and taking their chances on winning the coin toss in the second overtime, which in Arena Football signifies sudden death. On the attempt, QB NICK DAVILA pitched the ball back to a sprinting Windsor, he then turned the corner, dove and landed into the endzone giving the Rattlers the victory.

"It was an option play," said Windsor. I could throw the ball, but I was going to keep it anyway."

The last time Arizona was in this position to go for two and the win there was a different outcome. In Week 5 against the Tampa Bay Storm the Rattlers went for two and failed on what many considered to be a questionable non-call in the endzone. That didn't stop Rattlers Head Coach Kevin Guy from rolling the dice again.

Despite the theatrics in overtime, the Rattlers looked like they had the game locked up near the end of regulation thanks to the stellar defense plays of DB BRANDON FREEMAN. With the Rattlers trailing 57-54 and under five minutes to play, Freeman picked off Iron quarterback Chris Greisen in the endzone, as Greisen tried to make a play while falling on his backside. The Rattlers took advantage of the costly turnover and regained the lead 60-57 as the clock hit the one minute warning.

Freeman's timely plays did not stop there as he made an acrobatic pass breakup on fourth down that was tipped off the net to LB KELVIN MORRIS for the Rattlers third interception of the game. Coming into the game Greisen had only thrown one interception in his previous eight contests, but the Rattlers constant pressure and tight coverage was too much for him to overcome.

With the game seemingly in hand and the Rattlers leading by three with three seconds to play, the defense was called for a costly facemask penalty as time expired which gave the Iron one untimed down that lead to a game-tying field goal to send the game into the extra frame.

Windsor had another monster game overall accounting for 16 more receptions for 162 yards and three receiving touchdowns to go along with his two on the ground. Windsor is still on pace to break the AFL record for receptions and receiving yards and now has 101 receptions for 1,170 yards and 26 touchdowns. Windsor and fellow WR JJ McKELVEY accounted for all eight of Davila's touchdown passes and combined to haul in 30 receptions for 348 receiving yards. Davila also completed 37 of his 52 pass attempts on the night for 420 yards and eight touchdowns, giving him 17 in his last two games.

## 08: MIL @ AZ BOX SCORE

#### MIL vs ARZ (06/05/10 at US Airways Center ) Phoenix, AZ

	First Qu	arter			ı	Half	noen	IIX, AZ	Third Qua	rter				Fina	ı
						(	Circl	e One)							
	TEAM								MIL		AR				
	C								(VISITOR)		(HON	•			
	Score First Dov	unc							67 22		68 31				
	Rushes /		(Not)						8 / 14		8 / 3				
	Passing \		` '						397		39				
	Passes			/ Int					36/24/3		52/3				
	Total Off								44 / 411		63 / 4				
	Fumble F				us				0/0		0 /				
	MFG Ret			us					0/0		1/:				
	Kickoff R			ds					9 / 95		7/1				
	Intercept				ds				2 / 21		3 /				
	Fumbles			,	45				1/0		0 /				
	Penalties								14 / 98		7/				
	Possessi								24:57		53:4				
					II	NDIV	'IDU	AL LEADERS							
			M	IIL					ARZ	:					
Rushing		Att	Ne		TD Lg		Avg	Rushing		Att	Net	TI	_		Avg
Young		5		9	1 10		1.8	Kirton		2	7		0 6		3.5
Jones		1		5	0 6		6.0	Windsor		2	2		2 1		1.0
Greisen		2	-:	1	0 0	)	-0.5	Booker		1	2		0 2		2.0
								Davila		2	0		0 1	•	0.0
Passing	Att	C	omp	Int	Yds	TD	_	Passing	Att	C		Int	Yds	TD	_
Greisen	36		24	3	397	8	41	Davila	52		37	2	420	8	31
Pass Rece	eiving		No		Yards		Lg	Pass Rece	iving		No	•	Yards	TD	_
Forse			1:		127	4		Windsor			16		162	3	
Jones				7	156	3		McKelvey			14		186	5	
Harrell			6	5	114	1	35	Harvey			6		51	0	
								Carvalho			1		21	0	21
MFG Retu	rns		No.		Yards	TD	Lg	MFG Retur	ns		No.	Y	ards	TD	_
								Sanders			1		13	0	13
Kick Retu	rns		No	,	Yards	TD	Lg	Kick Retur	ns		No	Y	ards	TD	Lg
Brown			5		87	0	32	Sanders			4		81	0	30
Harrell			1		8	0	8	Harvey			3		35	0	13
Ivey			2		0	0	0								

The Rattlers next take on the Oklahoma City Yard Dawgz at US Airways Center Friday, June 11th in the second of three straight home games. This will be the first ever meeting between the two teams. Kickoff is scheduled for 7:30 pm.

## **GAME NOTES**

The Rattlers dominated time of possession, controlling the ball for 53:48 compared to Milwaukee's 24:57... The Rattlers drew a season-high 14 Iron penalties for 98 yards... Davila's 420 yards passing was his second 400-yard game of the season... Davila is now second behind Greisen averaging 333.7 passing yards per game... DB RILEY SWANSON collected his team-leading fourth interception on the year... The Rattlers missed two 2-point conversions before the game-winner in overtime... DL ALEX GUERRERO had one tackle for loss that led to a fumble.

## GAME 09: AZ 56, OKC 55

PHOENIX - The fortunes of the Arizona Rattlers once again hinged on a deciding two-point conversion with no time left, this time leaving it up to the defense, as the Rattlers defeated the Oklahoma City Yard Dawgz 56-55 at US Airways Center.

Coming off the heels of last week's exciting overtime win on a game winning two-point conversion, the Rattlers' defense made the biggest stop of the game to extend the Rattlers season-high winning streak to four games.

As time expired, Yard Dawgz receiver Xavier Lee caught Tommy Grady's pass and bulled his way to the end zone to put his team within one point. Oklahoma City (3-7) head coach Sparky McEwen decided to go for two after witnessing his kicker miss four extra points earlier in the game. A swarm of Rattlers defenders batted the ball away in the corner of the end zone, lead by DB RILEY SWANSON, sending the crowd of 10,115 into a frenzy.

Rattlers' head coach KEVIN GUY feared his players might have an emotional hangover, but believed his team could pull it out.

"There is a reason why we win these close games; our guys are mentally tough," said Coach Guy. "A bright spot tonight was our special teams. We had really good kickoff coverage and our kicker made all his kicks."

The Rattlers set up the final drama one minute earlier on an onside kick return for a touch-down from Swanson.

"They tried to do a dribble kick up the middle and the ball just popped into my hands," said Swanson. "I was just thinking, 'scoop it up and score."

Swanson and fellow DB BRANDON FREEMAN crushed the hopes of the Yard Dawgz after swatting away a desperation heave from Grady.

"We knew it was going to come down to a two-point conversion," said Swanson, exhausted but relieved to hang on for the win. "We had to make a play on it and we came through."

The Rattlers fourth straight win matches their best start to a season since 2002, when they finished 11-3.

Arizona WR ROD WINDSOR had another monster game to extend his league leading receptions mark to 113. He finished the night with 12 receptions for 147 yards and two touchdowns. Windsor had some highlight-reel plays including a 26-yard catch and run where he cut across the field three times before breaking free and a 30-yard catch where he dragged three defenders 10 yards before finally being tackled at the four yard line. His team leading six touchdown rushes are just one behind the Rattlers record for rushing touchdowns by a receiver, currently held by legend Hunkie Cooper. Fellow Rattlers' WR TOD DEVOE, playing in his first game since week one, had a stellar game as well, hauling in two touchdown passes from QB NICK DAVILA as well as running in his first of the season.

## 09: OKC @ AZ BOX SCORE

#### OKC vs ARZ (06/11/10 at US Airways Center ) Phoenix, AZ

	First Qu	arter			ŀ	lalf	noen	IIX, AZ	Third Qua	rter				Final	I
						(	Circle	e One)							
	TEAM								окс		A	RZ			
									(VISITOR)		(HC	ME)			
	Score								55			6			
	First Dov								20		_	2			
	Rushes /								2 / 2		,	12			
	Passing \								333		_	65			
	Passes			•					37/23/0		,	27/1			
	Total Off				is				39 / 335			277			
	Fumble F			ds					0/0			/ 0			
	MFG Ret								0/0			/ 0			
	Kickoff R								6 / 62			135			
	Intercept		urns	/ Yard	IS				1/0			/ 0			
	Fumbles								0/0			/ 0			
	Penalties								6 / 33			/ 78			
	Possessio	on Time	2						23:07		25	:16			
					II	NDIV	IDUA	AL LEADERS							
			C	кс					AR	Z					
Rushing		Att	Net		_		Avg	Rushing		Att	Net	-	-	•	Avg
Cook		2	2	<u> </u>	0 1		1.0	Booker		2	7		-	1	3.5
								Devoe		1	3			3	3.0
								Windsor		2	2	2	1 1	L	1.0
Passing	Att	Co	mp	Int	Yds		_	Passing	Att	С	•	Int	Yds		_
Grady	37		23	0	333	8	44	Davila	37		27	1	265	5	30
Pass Recei	ving		No	, ,	Yards	TD	Lg	Pass Rece	iving		No	•	Yards	TD	Lg
Fulton Jr.			10	)	186	4	44	Windsor			12	<u>)</u>	147	1	30
Lee			3	}	52	2	25	McKelvey			8	3	84	2	21
Devaughn			3	}	51	1	24	Devoe			7	7	34	2	9
Marshall			3	3	19	0	7								
MFG Retur	ns		No.	Y	'ards	TD	Lg	MFG Retur	rns		No.	١	/ards	TD	Lg
Kick Returi	ns		No	Υ	ards	TD	Lg	Kick Retur	ns		No	Υ	ards	TD	Lg
Marshall					62	^	4 -				_		~-	0	28
riai Silali			5		02	0	15	Sanders			5		95	U	20

Davila finished with 265 yards passing on 27-of-38 passing with five touchdowns and one lone interception.

The Rattlers next take on the Bossier-Shreveport Battle Wings at US Airways Center on Saturday, June 19th in the final of three straight home games before heading on a three-game road trip. This will be the first ever meeting between the two teams. Kickoff is scheduled for 7:30 pm and will air on AZ-7/ Channel 13.

## **GAME NOTES**

Windsor had five catches for 57 yards and a rushing touchdown on one drive in the fourth quarter... The Rattlers dominated time of possession, holding onto the ball for 47:42... Two of Oklahoma City's four missed extra points were blocked by the Rattlers, one of which was by DL MARCUS PITTMAN and the other by a variety of players... Oklahoma City's six points in the third quarter was tied for the lowest by a Rattlers opponent this season.

# GAME 10: AZ 79, BSH 50

PHOENIX - The Arizona Rattlers celebrated their first ever Latino night in front of a large 10,217 person crowd at US Airways Center with a dominating 79-50 victory over the visiting Bossier-Shreveport Battle wings behind their most known Latino star QB NICK DAVILA who threw for nine touchdown passes.

The Rattlers are clicking at the right time and if there is one thing for sure, they have no problem scoring points.

Led by a high-powered offense and a record breaking performance by star rookie WR ROD WIND-SOR, as well as a suffocating defense, the Rattlers (7-3) took down the Battle Wings to extend their season-high winning streak to five games.

The rookie Windsor added to his breakout season by making 10 catches for 157 yards and a season-high seven touchdown grabs to eclipse the Rattler rookie receiving records for both receiving yards and touchdown catches, both previously held by fellow WR TRANDON HARVEY. His 1,474 receiving yards and 32 touchdown catches are now tops for any Rattlers rookie. Windsor wasn't satisfied with just breaking Rattler record as he also set the league record for receptions by a rookie and now has 123 on the year.

"(Trandon) is a great player," said a confident Windsor, "but records are meant to be broken."

The Latino Davila cemented his status as one of the elite passers in the league, throwing for 319 yards and a franchise-tying nine touchdown passes on his way to earning Russell Athletic Offensive Player of the Game. It was the second time that Davila has thrown for nine touchdowns this season, the first time coming in Utah.

"We played well in all three phases of the game," said Head Coach Kevin Guy, "we started fast by scoring on the first play of the game and we got up by a few scores and kept our foot on the gas pedal."

The 29-point winning margin is there largest of the season, coming on the heels of a dominant defensive effort led by JLS Ironman of the Game LB KELVIN MORRIS. Morris was a stalwart in the middle of the defense, picking off Battle Wings quarterback Gary Cooper while also providing the Rattlers with their first safety of the season.

"My first half wasn't up to par," said Morris, "I was just trying to lock-in and make some plays for the team."

The Rattlers defense pulled out all the stops, stopping the Battle Wings (3-8) four different ways. Morris contributed with an interception, safety and forced fumble while a collective defensive effort stopped the Bossier offense on multiple fourth-down plays. The defense as a whole had three sacks, one each from LB DARRELL SHROPSHIRE and DL ANTTAJ HAWTHORNE and a half a sack each for DL MARCUS PITTMAN and DL RON JONES.

After Davila's ninth touchdown pass, QB BILLY FARRIS replaced the starter and again proved why the coaching staff is so confident the team's depth. Farris went 2-for-4 for 22 yards and two touchdowns and looked comfortable in the pocket in his two series' behind center.

The Rattlers finished a three-game home stand in style by bringing their home record to 4-2 amidst the long win streak. The Rattlers will be tested over the next month as they embark on a brutal three-game road trip against the South Division-leading Jacksonville Sharks (7-3, 4-0 at home),

## 10: BSH @ AZ BOX SCORE

#### BSH vs ARZ (06/19/10 at US Airways Center ) Phoenix, AZ

	First Quai	rter			lalf		Th	ird Quart	er		Final	1
					(	Circle	e One)					
	TEAM							BSH	AR			
	_						(V	ISITOR)	(HOM	,		
	Score							50	79			
	First Down							19	18			
	Rushes / Y Passing Ya		)					6 / 4 246	4 / 34:			
	Passes A	. ,	. / Int				3	9/23/1	30/22			
	Total Offer			,				8 / 250	34 / 3			
	Fumble Re			•			7	0/0	0/			
	MFG Retur							1 / 10	0 /			
	Kickoff Re	•						9 / 89	7/1			
	Interception			:				0/0	1/			
	Fumbles /		, laias	•				2/2	1/			
	Penalties /							8 / 35	13 /			
	Possession							33:00	26:3			
				IN	IDIV	IDUA	AL LEADERS					
			BSH					ARZ				
Rushing		Att Ne		_		Avg	Rushing	Α	tt Net	TD Lg	-	Αv
Douzart			5 0			1.7	Booker		4 6	0 2	2	1.
Berry		_	3 0	_		3.0						
Wise		_	2 0	_		2.0						
Cooper		1 -	6 0	0		-6.0						
Passing	Att	Comp	Int	Yds	TD	_	Passing	Att	•	Int Yds		
Cooper	39	23	1	264	7	43	Davila	26	20	0 319	9	
							Farris	4	2	0 22	2	1
Pass Receiv	ing	N	o Y	ards	TD	Lg	Pass Receivi	ng	No	Yards	TD	L
Berry			8	73	3	19	Windsor		10	157	7	3
Marshall			6	115	2	43	Devoe		6	85	1	2
Jordan			6	50	1	13	McKelvey		5	86	3	2
Wise			2	21	1	12	Booker		1	13	0	1
MFG Return	s	No.	Ya	ards	TD	Lg	MFG Returns	;	No.	Yards	TD	L
Berry		1		10	0	10						
				rds	TD	Lg	Kick Returns		No	Yards	TD	L
Kick Return	S	Nο	Ya									
Kick Return Berry	S	No 6	Ya			_		1				
<b>Kick Return</b> Berry Marshall	S	<b>No</b> 6 2	Ya	76 13	0	18 13	Harvey	•	7	140	0	4

the West Division-leading Spokane Shock (8-2), and the Midwest Division-leading Chicago Rush (8-3).

"We're going to take it one game at a time," said a confident, but humble Guy, "We are going to Jacksonville and we have to get ready to play a big game."

## **GAME NOTES**

JJ McKelvey recovered a fumble on a kickoff and caught a touchdown pass on the next play from scrimmage... McKelvey has had a touchdown reception in every game he has played this season... Alex Guerrero had a tackle for loss, two pass breakups, and a forced fumble... Brandon Freeman lead the team with nine tackles... The Rattlers had a chance to set the all-time single-game mark for most points in a game (83, multiple times), but the coaching staff chose to run the clock out and not run up the score on Bossier City... Windsor needs only 78 yards to set the AFL all-time rookie record for receiving yards.

# GAME 11: AZ 66, JAX 50

JACKSONVILLE, Fla. – The Arizona Rattlers extended their season-high winning streak to six games by opening their brutal road trip on the right track with an all-around impressive victory over the Jacksonville Sharks, 66-50 at Jacksonville Veterans Memorial Stadium.

After a three-game home stand that resulted in three wins, the Rattlers (8-3) embarked on a three-game road trip against three division leaders with a combined record of 23-8 starting with the now 7-4 Sharks.

The Rattlers defense dominated right out of the gates, shutting the Sharks out in the first quarter and allowing a season-low for a half 10 points. The defense made four stops in five first-half possessions including an acrobatic interception by LB KELVIN MORRIS on the first drive of the game. The Rattlers then forced Jacksonville into three field goal attempts, two of which were missed. Rookie K FABRIZIO SCACCIA, playing in just his fifth game, finished the first-half scoring with a 20-yard field goal, the first of his young career.

The Rattlers record-breaking rookie WR ROD WINDSOR continued to shock and awe as he set his fourth single-season mark in the past two games. Last week, Windsor set the team rookie records for most receiving yards in a season (1,412) and receiving touchdowns (30), as well as the AFL rookie record for receptions in a season (122). Tonight, Windsor, who had 15 catches for 187 yards and three touchdowns including a highlight reel catch as he leaped into the stands for a touchdown, set the team's all-time record for receptions by any player, a record previously held by Calvin Schexnayder who caught 136 balls in 1998. Windsor now has 138 catches for 1,661 yards and 35 receiving touchdowns, and is on pace to shatter the league records for both receptions and yards receiving.

The Rattlers were in control the entire game with leads as high as 21 points but had to fend off a furious Jacksonville rally in the fourth quarter to hold onto the win. The Sharks cut the lead to 15 late in the final frame and then recovered an onside kick on the ensuing kickoff. Despite a big sack from LB DARRELL SHROPSHIRE, Jacksonville went in for another score and cut the deficit to eight.

Fortunately for the Rattlers, backup QB BILLY FARRIS, who was in the game after starter NICK DAVILA was ejected in the third quarter, was up to the challenge. After the Rattlers recovered another onside kick, Farris threw a strike to Harvey for the score to give the visiting squad a virtually insurmountable lead of 59-44. Farris finished with 62 yards on 4-of-6 passing and two touchdowns. He led the team to three scores in his first three drives before running out the clock on his fourth and final drive. Davila was stellar again before exiting the game, completing 19-of-30 passes for 208 yards and five touchdowns thru three quarters. WRs JJ MCKELVEY and TRANDON HARVEY each caught four passes for 42 yards and two touchdowns.

## 11:AZ@JAX RECAP

DL ALEX GUERRERO sealed the game with a sack, stripping Sharks quarterback Aaron Garcia of the ball which Ron Jones recovered, allowing the offense to run the clock out.

The Rattlers travel up to Washington for the most important game of the season so far against West Division rival Spokane. The Shock (9-2) not only lead the Rattlers by one-game in the division, but also hold the best record in the entire league. Earlier in the season, Spokane narrowly beat Arizona in Phoenix by seven points as the Rattlers had a first and goal at the three-yard line with under 15 seconds to play but couldn't punch it home due largely in part to an un-called illegal rush by Spokane on the final play of the game.

Tune-in to the game, and every non-televised Rattlers game, on NiftyTv by going to NiftyTv.com.

## **GAME NOTES**

Hawthorne's sack was his second in as many games and fourth on the season... Farris threw two touchdown passes for the second straight game and now has six touchdown passes and no interceptions on the season... Scaccia has now made 43-of-46 extra points for a percentage of 93.5%, second all-time among Rattler kickers... FB JOHN BOOKER scored on a two-yard rush giving him three total touchdowns on the season (2 rush, 1 receiving)... The Rattlers six-game winning streak is the longest since they won 10 straight in 2004... The Rattlers have scored over 60 points in seven of the team's 10 games this season, their most since doing it 10 times in 16 games in 2003.

## **GAME STATS**

Passing

Arizona – Nick Davila, 19-30, 208 yards, 5 touchdowns, 1 Int. Jacksonville – Aaron Garcia, 19-33, 282 yards, 5 touchdowns, 1 Int.

## Receiving

Arizona – Rod Windsor, 15 catches, 187 yards, 3 touchdowns. Jacksonville – Bernard Morris, 4 catches, 96 yards, 2 touchdowns.

#### Defense

Arizona – Ron Jones, 2 tackles, sack, fumble recovery. Jacksonville – Bernard Morris, 6 tackles.

## GAME 12: SPO 37, AZ 36

SPOKANE Wash. – They have only played in the same division for a year, but it's obvious that the Arizona Rattlers and Spokane Shock have already developed one of the most spirited, contentious rivalries in the entire AFL, as evidenced by the Shock's 37-36 victory over the Rattlers in Spokane Friday night.

Tensions were clearly high and tempers flared all night long in a game riddled with penalties, personal foul calls, and players partaking in extra-curricular activities after the play as both teams understood the significance of the battle. The Rattlers trailed Spokane by just one game entering the contest and both knew that the winner would have the inside track to winning the West Division.

The two highest scoring offenses in the league came into the game with expectations of a wild shootout, but both teams played tough defense and forced the opposing offense into short completions and long drives. Each team had only two second half possessions, one in each quarter, and both had multiple drives that lasted seven minutes. In the end, the Rattlers swarming defense couldn't make the one deciding play to stop Spokane's offense, and the Shock benefited from a very questionable call to hold on for the victory.

With the Rattlers (8-4) trailing 30-28 with nine seconds left in the third quarter, the Shock (10-2) embarked on a drive that will be remembered for years to come in this rivalry. On the first play of the series, DL ALEX GUERRERO sacked Shock quarterback Kyle Rowley for a six yard loss. After the Rattlers defense forced an incomplete pass, DL RON JONES got his turn, sacking Rowley and setting up a key fourth down. On the fourth down play, DB BRANDON FREEMAN made a spectacular play to seemingly end the drive, but the Rattlers were called for a tough penalty that kept Spokane's drive alive. The defense again forced Spokane into a third and long situation, and again the Shock converted. A determined defensive line continued to push forward, pressuring Rowley and forcing yet another fourth down.

Then, the controversy really began. On fourth down, Rowley dropped back and fired a pass into the endzone that skipped through receiver Quorey Payne's hands and hit against the back wall. The ball appeared to hit the wall and skip off the ground and back into Payne's body, but the officials declared it a touchdown despite loud protests from the Rattlers bench and a shocked crowd. The score put Spokane up by nine, 37-28, making it a two-possession game. In all, the drive took 13 plays to finish and lasted a remarkable nine minutes and 24 seconds.

QB NICK DAVILA, in his first appearance back in Spokane since winning the Arena Cup for the af2 Shock in 2009, fought admirably to lead the team back against his former team. He led the Rattlers on a gritty 11 play, 40 yard drive that took up over six minutes of game-clock and capped it off with a clutch touchdown pass on fourth down to WR ROD WINDSOR. The two record-breaking rookies had another stellar performance, as Davila went 23-35 for 200 yards and four touchdowns without turning the ball over. Windsor made one great catch after another, finishing with 13 grabs for 92 yards and two touchdowns.

Windsor was involved in another controversial play in the first quarter, catching a nine-yard pass and stretching his arm out over the endzone line before losing the football for what seemed to be a goahead score, but the officials ruled he didn't get in and called the play a fumble, awarding the ball back to Spokane.

For the Rattlers, the loss snapped their season-high six-game win streak and extended the Shock's to eight games. Spokane now has a two-game lead in the West Division and hold the tie-breaker after winning both games against Arizona this year.

## 12: AZ @ SPO BOX SCORE

#### RATLR vs SHOCK (07/02/10 at Spokane Veterans Arena ) Spokane, Wa

	First Qua	arter				اح Half	рока	ne, wa	Third Quar	ter				Fina	
															_
						(	Circl	e One)							
-	TEAM								RATLR		SHO				
									(VISITOR)		(HOM	•			
	Score								36		37				
	First Dow								15		15				
	Rushes /		. ,						9 / 2		7/2				
	Passing \		. ,						200		20:				
	Passes								35/23/0		33/19	•			
	Total Offe				rds				44 / 202		42 / 2				
	Fumble F		•	ds					0/0		1 /				
	MFG Retu	,							0 / 0		0 /				
	Kickoff R		•						6 / 84		6 / 8				
	Intercept			/ Yaı	rds				0/0		0 /				
	Fumbles	•							1/1		0 /				
	Penalties	•							10 / 59		11 /				
	Possessio	n Tim	ie						29:52		30:5	,5			
						NOT	/TD11	NI LEADERC							
			RA	TLR	•	NDIA	100/	AL LEADERS	SHOC	K					
Rushing		Att	Net	t 1	TD Lo	3	Avg	Rushing		Att	Net	т	D Lo	3	Avg
Davila		5	3	3	-	3	0.6	Rowley		2	14		0 13	-	7.0
Windsor		1	C	)	0 (	)	0.0	Harrell		2	10		2 9	)	5.0
Booker		3	-1		0 :	1	-0.3	Sammons		1	1		0 1	1	1.0
								Marsh		2	-1		0 3	3	-0.5
Passing	Att	C	omp	Int	Yds	TD	Lg	Passing	Att	Co	omp 1	[nt	Yds	TD	Lg
Davila	35		23	0	200	4	22	Rowley	33		19	0	209	3	_
Pass Receivi	ing		No	,	Yards	TD	Lg	Pass Rece	eiving		No	,	Yards	TD	Lg
Windsor	-		13	3	92	2	11	Whittaker	_		6		73	1	
McKelvey			4	1	45	2	22	Sammons			6		66	0	32
Harvey			3	3	35	0	14	Kauleinamo	oku		5		41	1	14
Herrion			1		12	0	12	Payne			2		29	1	22
MFG Returns	s		No.		Yards	TD	Lg	MFG Retu	rns		No.	Y	ards/	TD	Lg
Kick Returns	S		No		Yards	TD	Lg	Kick Retu	rns		No	Y	ards	TD	Lg
Harvey			3		67	0	31	Payne			5		90	0	22
Sanders			3		17	0	17	Teems			1		-1	0	0

Up next for the Rattlers on their brutal road trip is the 9-4 Chicago Rush, a team they lost to earlier in the season. Despite the score showing a 14-point Rush win, the Rattlers had a chance to tie the game with under a minute to play, but had a pass intercepted and returned for a touchdown.

#### **GAME NOTES**

The 37 points the Rattlers allowed were the fewest they've allowed this season and the fewest they've allowed in a loss since March 6th, 2005 against Los Angeles.... The Rattlers allowed just 10 points in the second half, the second straight game they've had a half allowing 10 points or fewer... After allowing 64 points per game in their first five games, the Rattlers are allowing a paltry 52.2 over their last seven games... Windsor now has 151 catches on the year, just 16 shy of breaking the all-time AFL record held by former Rattler Siaha Burley... Windsor also has 1,752 yards and only needs 378 yards over his final four games to set a new league record in that category as well... The Rattlers defense now has 11 sacks in the past three games.

91

# GAME 13: CHI 55, AZ 50

CHICAGO – What appeared to be a comfortable lead in the National Conference's race for the playoffs now feels a bit shaky for the Arizona Rattlers after a second-straight last minute nail-biting loss, this time coming at the hands of Midwest Division leading Chicago, 55-50 at Allstate Arena in Chicago.

After a heart-breaking one-point defeat last week in Spokane, the Rattlers again felt the sting of a close loss after making one of the most improbable comebacks you will ever see in arena football just to fall one play short in the end.

Trailing by 17 heading into the fourth quarter, Arizona's defense stepped up big holding Chicago to a field goal then forcing three consecutive turnovers, including recovering an onside kick with 20 seconds left, to give the Rattlers a chance for the incredible comeback win. The offense had the ball trailing by five in the final moments of the game and set up a first and goal at the six with five seconds to play and the game on the line. After a quick incompletion left just two seconds on the clock, QB NICK DAVILA's pass fell incomplete in the end zone as time expired to cap a wild game and drop the Rattlers (8-5) to a tie for the final playoff spot with Milwaukee, though the Rattlers hold the tiebreaker after beating the Iron in Arizona.

The defense played strong all game long, but couldn't get the necessary stops on the Rush's offense in the first half. However in the second half, Chicago could only muster 13 total points, the third straight game the defense held an opponent to 13 or fewer points in a half. The aggressive defense had three more sacks on the night giving them eight in the past three games and made a total of five stops, all coming in the second half. Three different Rattler rushers made the sacks, as DL ANTTAJ HAWTHORNE, DL RON JONES, and LB DALE ROBINSON did the honors.

With the team trailing 55-42 with just over a minute to play and Chicago on offense, the Rattlers never gave up hope. DB BRANDON FREEMAN made a diving interception of Rush quarterback Russ Michna to give the team what seemed to be one final opportunity. Unfortunately, Davila was intercepted on the ensuing possession with just 46 seconds to play and the game seemed well in hand for the Rush (10-4).

However, with less than 50 seconds left, Chicago oddly went against conventional wisdom and threw the ball deep rather than try to run the clock out. While they completed the pass, Rush receiver Marco Thomas tripped, fell, and fumbled the ball, which was recovered and returned by DB TERRANCE SANDERS and the improbable comeback was on.

Davila threw a 22-yard touchdown strike to WR ROD WINDSOR on the next play to bring the Rattlers to within five and give the team real hope. That touchdown catch was Windsor's 166 reception on the year and tied him for the all-time Arena Football record for catches, previously set by former Rattler Siaha Burley in 2007. Windsor already owns the AFL rookie records for receptions and yards and needs just one more catch and 199 receiving yards in his final three games to set the all-time league marks in both of those categories. Windsor finished with 15 catches for 179 yards, two receiving touchdowns, one rushing score, and the former college quarterback even threw for a touchdown in the second quarter.

After Windsor's score, the Rattlers had to go for an onside kick which K FABRIZIO SCACCIA executed perfectly, bouncing the ball off a Rush player's foot and recovering the live ball himself to set up the dramatic final drive.

## 13: AZ @ CHI BOX SCORE

	RUSH	RATLR
FIRST DOWN	18	22
RUSHES / YARDS (NET)	6/19	1/3
PASSING YARDS (NET)	297	346
Passes Att/Comp/Int	38/28/1	49/28/3
TOTAL OFFENSE PLAYS/YARDS	47 / 316	50 / 349
Fumble Returns / Yards	0/0	1 / 15
MFG Returns / Yards	0/0	0/0
Kickoff Returns / Yards	5 / 74	8 / 112
Interception Returns /Yards	3 / 12	1/0
Fumbles / Lost	1 / 1	0/0
Penalties / Yards	3 / 18	8 / 44
Possession Time	27:07	32:53
Sacks By: Number/Yards	0/0	3 / 24

#### **RUSHING(Att / Yards):**

Arizona Rattlers Rod Windsor 1 / 3

Chicago Rush Syvelle Newton 2 / 10 Allen Turner 3 / 7 Clifton Smith 1 / 2

PASSING(Comp/Att/Int/Yard):

Arizona Rattlers Nick Davila 27/48/3/343Rod Windsor 1/1/0/3

Chicago Rush Russ Michna 28/38/1/321

RECEIVING(No / Yard):

Arizona Rattlers Rod Windsor 15 / 179 Trandon Harvey 8 / 114 JJ McKelvey 5 / 53

Chicago Rush Marco Thomas 13 / 147 Syvelle Newton 7 / 125 Allen Turner 7 / 42Shawn McMackin1 / 7

The Rattlers never seemed to get into rhythm in the first half and had to fight an uphill battle all night long, falling behind 21-7 after a Davila pass was picked off and returned for a Rush touchdown in the first quarter.

Despite the loss, the Rattlers still appear to be in good position to make the playoffs after fifth seeded Iowa fell to 6-7 after a loss to Oklahoma City on Saturday. The Rattlers hold a two-game lead over the Barnstormers and own the tie-breaker over them as well. The two teams meet up in the final game of the season at the Snake Pit in what could be a playoff-deciding battle.

Up next for the Rattlers is West Division rival Utah. While the Blaze are 1-12 on the year, starting quarterback Brett Elliot recently returned from an injury and Utah playing some of their best football of the year. With the win and an Iowa loss, the Rattlers would clinch a playoff birth for the second straight season.

Be sure to come out to U.S. Airways Center on Friday, July 16th for what promises to be a special night for both the team and the fans.

#### **GAME NOTES**

Dale Robinson's sack was the first of his career... Windsor's touchdown run was his seventh of the year, tying him with Hunkie Cooper for most rushing touchdowns by a receiver in Rattlers history... The Rattlers offensive line has not given up a sack in six straight weeks and has only allowed one in the past nine weeks.

## GAME 14: AZ 48, UT 20

PHOENIX – On a night when the Rattlers honored legendary quarterback Sherdrick Bonner, it seemed fitting that current QB NICK DAVILA was handed the proverbial torch as he set or tied two of Bonner's most valued team records in the Rattlers playoff-clinching 48-20 victory over division rival Utah.

There was no shortage of records falling tonight, as Davila and WR ROD WINDSOR combined to break or tie four AFL and two team records. The former Rattler great Bonner was on hand to witness his apparent heir as the Rattlers' next great quarterback broke the Rattlers' single season passing yards record of 4,036 yards and tied the single season passing touchdowns record of 88, both previously held by Bonner,. Davila was not done however, cementing his status as one of the premier players in the league, breaking the AFL rookie record for touchdown passes and passing yards.

The current Rattlers' quarterback could not have been more enthused to clinch a playoff berth for his team and honored to pass such a legend like Bonner.

"It feels great [to clinch a playoff berth]. That was our goal going into the season, to get into the playoffs." A humbled Davila said shortly after the game, while praising the man he watched growing up. "I'm honored to be even mentioned with (Bonner) in the same sentence. He's a great arena football quarterback and he was one of the first quarterbacks I got to watch growing up."

Windsor put on quite the performance himself, breaking the all-time AFL receptions record on his first catch of the game and finishing the game with 174. Windsor also had 136 receiving yards and eclipsed the Rattlers' franchise record of 1,982 yards previously set by Calvin Schexnayder. Windsor broke the record on a 47-yard bomb from a beautiful throw from Davila midway through the second quarter. Windsor now has 2,067 and needs only 63 more yards to break the league's all-time single-season receiving yards total.

With tonight's comfortable win over Utah (1-13) and Iowa's (6-8) loss earlier in the night to Spokane, the Rattlers (9-5) clinch a playoff berth and a possible showdown with the West Division leading Shock or Midwest leader Chicago Rush.

The Utah offense had trouble all night thanks to a swarming defense that stopped Utah's offense on six of the Blaze's first seven drives. The defense was highlighted by DL ANTAJJ HAWTHORNE who forced and recovered a fumble in the end zone as time expired at the end of the first half for an unlikely touchdown. It was the second time this year that the Rattlers scored on a defensive touchdown against Utah as the first half expired.

DL ALEX GUERRERO contributed to a strong and effective pass rush all night that recorded a sack and forced Blaze quarterback Brett Elliott into many bad throws. The secondary was lead by DB TERRENCE SANDERS who made an acrobatic interception in the second quarter leading to one of Windsor's two touchdowns on the night. Sanders added a team-high nine tackles as well.

The victory snaps a two-game losing streak in front of a friendly and raucous 10,317 screaming fans in the snake pit at US Airways center.

Rattlers' WR TRANDON HARVEY and WR JJ MCKELVEY stepped up big, contributing to an overall superior effort against a smaller and slower Utah secondary. Harvey finished with 30 yards and two touchdown catches, while McKelvey was just as impressive with two touchdown grabs on four catches.

## 14: UT @ AZ BOX SCORE

#### UTA vs ARZ (07/16/10 at US Airways Center ) Phoenix, AZ

	First Qua	arter	H	lalf		•	Third Qua	rter			Final	I
				(	Circl	e One)						
	TEAM						UTA		ARZ			
	_						(VISITOR)	(	HOME)	)		
	Score						20		48			
	First Dov						12		15			
		Yards (Net) 'ards (Net)					6 / 3 138	J	.0 / 26 241	,		
	_	Att / Comp	/ Int				34/16/1	2	5/17/0	1		
		ensive Plays					41 / 141		5 / 26			
		Returns / Yar					0/0		1 / -1	,		
		urns / Yards	us				0/0		2 / 46			
		eturns / Yard	ls				3 / 38		3 / 49			
		ion Returns					0/0		1 / 27			
	Fumbles						1/1		0/0			
	Penalties						6 / 35		1 / 93	3		
	Possessio	n Time					26:13		33:47			
			I	NDIV	'IDU/	AL LEADERS						
		U	TA -				ARZ	Z				
Rushing		Att Net	TD Lg		Avg	Rushing		Att N	let	TD Lg	l	Α۱
Walker		4 4	0 2		1.0	Guerrero		3	19	0 16	)	6
Elliott		2 -1	0 1		-0.5	Booker		4	14	0 11		3
						Harvey		1	1	0 1		1
						Davila		1	-2	0 0	1	-2
Passing	Att	Comp	Int Yds	TD	_	Passing	Att	Com			TD	
Elliott	34	16	1 145	2	20	Davila	19	14		199	5	
						Farris	6		3 (	) 42	1	
Pass Receiv	ing	No		TD	Lg	Pass Recei	iving		No	Yards	TD	
Boone		8		1		Windsor			8	136	2	
rancies		4		1	20	McKelvey			4	40	2	
Williams		4	33	0	14	Harvey			3	30	2	
						Devoe			2	35	0	
MFG Return	s	No.	Yards	TD	Lg	MFG Retur	ns	N		Yards	TD	
						Sanders			1	39	0	
						Freeman			1	7	0	
Kick Return	s	No	Yards	TD	Lg	Kick Retur	ns	N		Yards	TD	
Phinisee		2	38	0	20	Sanders			2	34	0	
LeSue		1	0	0	0	Harvey			1	15	0	

Up next for the Rattlers is American Conference foe Tulsa before returning home to face Iowa in the last game of the season. The Rattlers beat the Tulsa 77-76 earlier in the season on a miraculous final play with no time on the clock as Davila found Windsor for a 27-yard score to earn an improbable win.

## GAME NOTES

The Rattlers scored 34 points in the second quarter to time the team mark for most points scored in a quarter... The 20 points allowed is tied for the fewest by an opposing team since the Rattlers held Buffalo to 14 points in 2001... The offensive line hasn't allowed a sack in seven straight games and has only allowed one sack in the past 10 games... The Rattlers forced Utah into three field goal attempts... WR TOD DEVOE played Jack linebacker for the first time this season and earned Spalding Highlight of the game with his vicious hit on special teams... K FABRIZIO SCACCIA went six-of-seven in extra points and now is 59-of-63 (93.4%) on the year.

# GAME 15: AZ 61, TUL 51

TULSA, Okla. – The playoff bound Arizona Rattlers earned another come-from-behind victory thanks to a dominating second-half defense as they dropped the Tulsa Talons for the second time this year, 61-51, in front of the Talons' home crowd at the BOK Center.

Rookie WR ROD WINDSOR put a stamp on his remarkable record-breaking season by setting another alltime AFL record, his fourth league record this season, to become the single-season leader in receiving yards. The record-breaking play came on his game-clinching 21-yard touchdown grab in the waning minutes of the game.

Windsor finished with four catches for 71 yards and three touchdowns after having just one catch for seven yards at halftime. The rookie has already set league records for receptions, receptions by a rookie, and receiving yards by a rookie and is now tied for receiving touchdowns by a rookie. He has also set team records for receptions, receptions by a rookie, receiving yards, receiving yards by a rookie, and is currently tied with Hunkie Cooper for most rushing touchdowns by a receiver. On the season, Windsor has a mind-blowing 178 catches for 2,138 yards and 44 receiving scores (51 total).

The Rattlers (10-5) trailed by four at the half and by 11 early in the third but stifled Tulsa's offense most of the second half, causing four turnovers and forcing the Talons (9-6) quarterback Justin Allgood into hurried, difficult throws. The defense was led by LB KELVIN MORRIS who made an acrobatic interception on Tulsa's final drive and recovered a third-quarter fumble in the end-zone for his first touchdown as a Rattler to give the team its first lead since early in the second quarter. LB JOHNIE KIRTON recovered a fumble for the defense and scored his third rushing touchdown of the season as well.

The defense, which allowed an average of 65.2 points a game in the team's first five games, has averaged an incredible 49.3 points a game over the last 11 contests.

WR JJ MCKELVEY had a monster game as Tulsa's defense keyed in on Windsor. McKelvey had 14 catches for 127 yards and three touchdowns and made one big catch after another, including a few on key third-downs and even one a crucial fourth-down play.

QB NICK DAVILA had another solid game throwing for 296 yards on 25-of-36 passing (69.4%) and seven touchdowns. His first scoring strike, a fourth-down rocket to McKelvey, sent him past Rattlers legend Sherdrick Bonner for most passing touchdowns in team history. Davila has now passed for 4,497 yards and 95 touchdowns.

With the win, the Rattlers have won double-digit games for the first time since going 11-5 in 2005. While the team has clinched a playoff berth, the only certainty is that the first round game will be on the road against Chicago, Milwaukee, or Spokane. With a win next week against the Iowa Barnstormers (6-10), the Rattlers will clinch the third seed in the National Conference and will face the Midwest Division winner (Chicago or Milwaukee). The three seed would leave the door open for Arizona to host the Conference Finals game and possibly even the Arena Bowl on August 20th.

Join the Rattlers next week as they return home triumphant to face the Barnstormers at US Airways Center, where they are 5-2 on the year.

#### GAME NOTES

The Rattlers stingy defense has allowed eight or fewer points in the fourth quarter in five of the past six games... QB BILLY FARRIS made some nifty moves and converted a 2-point conversion after a bad snap on the extra point... The offensive line tandem of KYLE YOUNG, ATLAS HERRION, DEVIN CLARK and FB JOHN BOOKER continued to shine against one of the best pass rushes in the league and did not allow a sack for the eighth straight games... The offensive line has allowed just one sack in the team's last 11 games... The offense scored over 60 points for the first time in four weeks... Kirton, in his first week back from the IR, made a tremendous 22-yard catch and run, bowling over multiple Tulsa players and making a few impressive jukes... The Rattlers are now 2-0 all-time against the Tulsa Talons.

# 15: AZ @ TUL BOX SCORE

TEAM	ARZ	TUL
	(VISITOR)	(HOME)
First Downs	14	19
Rushing	1	2
Passing	13	14
Penalty	0	3
Rushing Attempts	5	13
Yards Gained Rushing	4	51
Yards Lost Rushing	1	46
Net Yards Rushing	3	5
Net Yards Passing	296	181
Passes Attempted	36	36
Passes Completed	25	20
Had Intercepted	2	1
Total Offensive Plays	41	49
Total Net Yards	299	186
Average Gain Per Play	7.3	3.8
Fumbles: Number / Lost	0 / 0	2/2
Penalties: Number / Yards	9 / 51	6 / 42
MFG Returns: Number / Yards	0 / 0	0/0
Kickoff Returns: Number / Yards	8 / 68	9 / 96
Interception Returns: Number / Yards	1 / 10	2 / 58
Fumble Returns: Number / Yards	1 / 50	0/0
Possession Time	25:26	26:54
Third Down Conversions	4 of 7	2 of 7
Fourth Down Conversions	1 of 2	1 of 3
Sacks By: Number / Yards	0 / 0	0/0

#### Arizona Rattlers VISITOR

No	Rushing	Attempt	Gain	Lost	Net	TD	Long
33	Booker	1	2	0	2	0	2
23	Harvey	1	1	0	1	0	1
1	Windsor	1	0	0	0	0	0
37	Kirton	2	1	1	0	1	1
Tota	ı	5	4	1	3	1	2

No	Passing	Att	Comp	Int	Yds	TD	Long	Sacks
10	Davila	36	25	2	296	7	40	0
Tota	ı	36	25	2	296	7	40	0

No	Pass Receiving	No	Yds	TD	Long
5	McKelvey	14	127	3	22
23	Harvey	5	74	1	39
1	Windsor	4	71	3	40
37	Kirton	1	22	0	22
3	Devoe	1	2	0	2
Total		25	296	7	40

**Fields Goals** Distance (Field Goals Made are in parenthesis.)

No	All Returns*		FG 'ds				_	Int. No.		
23	Harvey	0	0	0	5	52	20	0	0	0
2	Sanders	0	0	0	3	16	11	0	0	0
4	Morris	0	0	0	0	0	0	1	10	10
Tota	al	0	0	0	8	68	20	1	10	10

 $<sup>{\</sup>bf *Fumble\ Returns\ Listed\ on\ Defensive\ Statistics\ Chart.}$ 

Tulsa	Talons
н	ME

No	Rushing	Attempt	Gain	Lost	Net	TD	Long
16	Allgood	4	41	1	40	1	39
44	Ransom	1	1	0	1	1	1
34	Armstrong	8	9	45	-36	0	7
Tota	il	13	51	46	5	2	39

No	Passing	Att	Comp	Int	Yds	TD	Long	Sacks
16	Allgood	36	20	1	181	5	20	0
Total		36	20	1	181	5	20	0

No	Pass Receiving	No	Yds	TD	Long
3	Hughley	7	39	1	16
5	Franklin	6	89	2	20
2	Morgan	6	43	2	16
34	Armstrong	1	10	0	10
Total		20	181	5	20

Fields Goals
Capozzoli
(Field Goals Made are in parenthesis.)

Distance
(30)

No	All Returns*		FG 'ds I	LΡ					Pass Yds	
3	Hughley	0	0	0	7	77	24	0	0	0
1	Royal	0	0	0	1	19	19	1	44	44
2	Morgan	0	0	0	0	0	0	1	14	14
27	Mingo	0	0	0	1	0	0	0	0	0
Tota	ıl	0	0	0	9	96	24	2	58	44

# GAME 16: IA 67, AZ 47

PHOENIX – The Arizona Rattlers lost to the Iowa Barnstormers 67-47 in the final regular season game to give the team the #4 seed in the National Conference heading into next weekend's playoffs.

A raucous crowd of 10,420 at the US Airways Center witnessed the Rattlers finish with a 10-6 record, the team's best since going 11-5 on their way to an American Conference Championship in 2005. Next week the Rattlers will travel to Spokane to face the top-seed Shock on Friday night in the first round of the playoffs.

WR ROD WINDSOR continued his record breaking rookie season with just over seven minutes remaining in the first quarter, as he hauled in a 32-yard touchdown pass from QB NICK DA-VILA for his 45th receiving touchdown of the season. This first score, which put the Rattlers up 14-13, broke the AFL rookie record for touchdown receptions in a single season. Then with just over seven minutes remaining until half-time, Windsor caught a 42-yard touchdown pass to break the Arizona Rattlers single season touchdown mark. Windsor finished the game with 15 catches for 234 yards and three scores. Windsor set AFL all-time records for receptions and receiving yards in a season over the previous two weeks, and finished with a remarkable 193 catches for 2,372 yards on the season. His final totals are not only league records, but both are also the most in professional football history.

Davila finished 27-of-37 for 361 yards and seven touchdowns, three each going to Windsor and WR JJ MCKELVEY. On the season, Davila finished with 4,858 yards and 102 touchdowns and a completion percentage of 67.3%, all three of which are Rattler and AFL rookie records.

The Rattlers had a chance to make another improbable comeback and take the lead in the fourth quarter after LB KELVIN MORRIS intercepted Iowa quarterback Ryan Vena with 2:45 remaining in the third quarter and Arizona trailing 36-34. Unfortunately K FABRIZIO SCAC-CIA field goal attempt was blocked and the Barnstormers scored on the very next play to go ahead 43-34 to stop a six game losing streak against Arizona.

"We had a chance with a chip shot field goal and we just got blown up on the line of scrimmage," said Arizona Head Coach Kevin Guy. "We got pushed back all the way to the kicker, and we never recovered after that. We're going to go back and work on it, and we've got to get ready for Spokane."

This will be the third time this season the Rattlers have squared off with the 13-3 Shock with the Shock defeating the Rattlers both times, first with a 63-56 win at US Airways Center on May 7th and then with a 37-36 victory in Spokane on July 2nd.

#### **GAME NOTES**

The Rattlers 22 sacks are the most in team history, breaking the previous record of 18 set in 2005... The Rattlers offense was the most prolific in team history, finishing with a record 5,179 total yards as well as a record 955 total points... Kelvin Morris' interception in the third quarter was his team leading sixth on the season... The offensive line's streak of eight straight games without allowing a sack came to an end with a late fourth quarter sack...The line has still only given up two sacks over the past 12 games.

# 16: IA @ AZ BOX SCORE

## IOW vs ARZ (07/31/10 at US Airways Center ) Phoenix, AZ

First Quarter	Half	Third Quarter	Final
---------------	------	---------------	-------

TEAM	<b>IOW</b> (VISITOR)	ARZ (HOME)
Score	67	47
First Downs	20	23
Rushes / Yards (Net)	11 / 24	0 / 0
Passing Yards (Net)	243	353
Passes Att / Comp / Int	33/20/2	37/27/1
Total Offensive Plays / Yards	44 / 267	38 / 353
Fumble Returns / Yards	1 / 20	0/0
MFG Returns / Yards	1 / 0	0 / 0
Kickoff Returns / Yards	4 / 65	10 / 168
Interception Returns / Yards	1 / 48	2/0
Fumbles / Lost	0 / 0	3 / 3
Penalties / Yards	9 / 81	7 / 36
Possession Time	35:38	24:22

## INDIVIDUAL LEADERS

IOW	ARZ
10W	

Passing Att Comp Int Yds TD Lg Passing Att Comp Int Yds TD Lg Vena 33 20 2 243 6 33 Davila 37 27 1 361 7 4
Vona 22 20 2.242 6.22 Davila 27 27 1.261 7.4
vena 33 20 2 243 0 33 Daviid 37 27 1 301 7 4
Pass Receiving No Yards TD Lg Pass Receiving No Yards TD L
Kendrick 8 78 2 33 Windsor 15 234 3 4
Schmidt 7 103 3 27 McKelvey 7 75 3 2
McCown 5 62 1 20 Harvey 5 52 1 2
MFG Returns No. Yards TD Lg MFG Returns No. Yards TD La
Lewis 1 0 0 0
Kick Returns No Yards TD Lg Kick Returns No Yards TD L
Kendrick 3 65 0 47 Harvey 6 100 0 2
Simmons 1 0 0 0 Sanders 4 68 0 2

## PLAYOFFS: SPO 57, AZ 49

SPOKANE, Wash. - For the 2010 Arizona Rattlers, neither the greatest individual single-season performance in Arena Football history nor the greatest rookie quarterback ever could lead the Rattlers to a third Arena Bowl championship as they fell 57-49 in the first round of the playoffs to the top-seed Spokane Shock at the Spokane Veterans Memorial Arena on Friday night.

The Shock (14-3) accomplished one of the toughest feats in football, beating the Rattlers (10-7) in all three contests between the two teams this season. Early in the game, the Rattlers seemed to be the better team, forcing three big fourth downs, coming within inches of two onside kick recoveries, and nearly making a couple key interceptions. Unfortunately for the Rattlers, the ball seemed to bounce in Spokane's favor each time as the Shock took a 10-point lead into the half that they would never relinguish as they advanced to the National Conference Finals for the first time in team history.

Record-breaking rookie WR ROD WINDSOR continued his onslaught of the record books, making 15 catches for 210 yards and five touchdowns to break the team record for receptions in a playoff game and tying the team mark for touchdown receptions in a game. Windsor fell just three catches and 30 yards short of setting the league mark in those categories for a single playoff game as well.

The Rattlers trailed most of the game, but had a golden opportunity to come back late in the fourth quarter. After Windsor scored his third touchdown of the final frame to bring the Rattlers to within eight points, DL ALEX GUERRERO made a monster sack on a trick play causing the Shock to fumble the ball which DL ANT-TAJ HAWTHORNE recovered down the field. Momentum seemed to immediately shift back to the Rattlers as an eerie silence fell over the sellout crowd of 8,236.

However, the offense could not capitalize as QB NICK DAVILA's fourth-down pass to Windsor fell incomplete. The Shock offense took the ball and ran the final seconds off the clock to advance to the next round. Davila finished the night 25-of-43 for 315 yards and six touchdowns and ran one in for a score as well.

Despite the loss, this season has to be considered one of the greatest in team history.

Windsor alone set 10 team and league records while Davila posted nine team and league marks of his own. The team finished among the league leaders in attendance, bringing back the raucous Snake-Pit which struck fear into the hearts of opposing teams for so many years. The offense finished as the best in team history, breaking the Rattler record for most points and yards in a season, while the defense put its own stamp on the 2010 season by setting the team mark with 20 sacks.

Throughout the year, the team seemed to keep everyone on the edge of their seats with one last second finish after another. In all, the team played in five games decided by one point and a total of eight games decided by five points or less. Who can forget Davila's incredible 27-yard miracle to Rod Windsor with no time left to give the Rattlers a one-point win over Tulsa in Week 4 at the US Airways Center.

Despite all of the broken records and exciting finishes, the most touching and memorable moment came on July 16th as the Rattlers retired the jersey of legendary quarterback Sherdrick Bonner, Bonner, widely considered the greatest quarterback in league history, passed for a career total of 42,246 yards, 855 touchdowns, and won two Arena Bowls for the Rattlers, the first two professional championships ever in the State of Arizona.

The 2010 Arizona Rattlers would like to thank you for all your support during this remarkable season and hope to see you all back again next year as the 2011 Rattlers make another push for a third Arena Bowl title.

## **GAME NOTES**

WR JJ MCKELVY finished with five catches for 56 yards on the night... DB TERRANCE SANDERS, who led the team in tackles on the year with 93, finished a team-high eight on the night to go along with a pass breakup... The Shock converted 2-of-3 fourth down conversions in the first half, two of which came on their first drive.

# 17: AZ @ SPO BOX SCORE

## ARZ vs SPK (08/06/10 at Spokane Veterans Arena ) Spokane, Wa

First Quarter Half Third Quarter Final

## (Circle One)

TEAM	ARZ	SPK	
	(VISITOR)	(HOME)	
Score	49	57	
First Downs	18	18	
Rushes / Yards (Net)	3/3	7 / 24	
Passing Yards (Net)	306	160	
Passes Att / Comp / Int	43/25/1	37/25/0	
Total Offensive Plays / Yards	48 / 309	44 / 184	
Fumble Returns / Yards	0/0	0 / 0	
MFG Returns / Yards	0/0	0 / 0	
Kickoff Returns / Yards	8 / 124	7 / 35	
Interception Returns / Yards	0/0	1 / 14	
Fumbles / Lost	0/0	1 / 1	
Penalties / Yards	12 / 90	8 / 68	
Possession Time	27:09	32:43	

## INDIVIDUAL LEADERS

ARZ SPK

Rushing	Att	Net	TD	Lg	Avg	Rushing		Att	Net	TD	Lg	Α۱	/g
McKelvey	1	2	0	2	2.0	Rowley		4	21	0	10	5	.3
Davila	1	1	1	1	1.0	Whittaker		3	3	1	2	1	.0
Kirton	1	0	0	0	0.0								
		_						_	_				
Passing	Att Co	•			_	_		Coi	mp I				_
Davila	43	25	1 3	15	6 27	Rowley	37		25	0 16	50	7 2	25
Page Page	Pass Receiving No Yards TD Lg Pass Receiving No Yards TD Lg												
	eivilig				_		CIVIII	y					_
Windsor		15		10	5 27	Orton			11	_	54	2	-
McKelvey		5		56	0 18	White			10	(	56	2 2	25
Harvey		2		18	1 11	Whittaker			3	3	34	2 2	21
Todd		1		14	0 14	Ta'amu			1		6	1	6
											_		
MFG Retu	ırns	No.	Yar	ds T	D Lg	MFG Retu	irns		No.	Yard	ls T	DΙ	-g
Kick Retu	ırns	No	Yard	ds T	D Lg	Kick Retu	rns		No	Yard	s T	DΙ	_q
Sanders		6		03	0 31	Brookins			2		3		17
Harvey		1		21	0 21	Teems			2	_	2	0	2
-		1	-								_	-	_
McKelvey		1		0	0 0	Whittaker			2		0	0	0



# RATTLERS ALL-TIME HISTORY

## SEASON CAPSULES

2010

Head Coach: Kevin Guy 10-6 Regular Season, 0-1 Post Season 2<sup>nd</sup> in Western Division, 4<sup>th</sup> in Conference

**Top Players** 

Passing: QB Nick Davila 415/617, 4858 yards, 102 TD, 18 INT

Rushing: FB Johnie Kirton 20 att, 66 yards, 3 TD

Receiving: WR Rod Windsor 193 rec, 2372 yards, 47 TD

Kick Returns: DB Terrance Sanders 60 ret, 1082 yards, 2 TD

Interceptions: LB Kelvin Morris 6 INT, 28 return yards

2009

Season Suspended

2008

Head Coach: Kevin Guy 8-8 Regular Season, 0-1 Post Season 2<sup>nd</sup> in Western Division, 3<sup>rd</sup> in Conference

Top Players

Passing: QB Jeff Smoker 177/294, 2066 yards, 32 TD, 11 INT

Rushing: FB Chris Robinson 38 att, 136 yards, 9 TD

Receiving: WR Siaha Burley 114 rec, 1344 yards, 33 TD

Kick Returns: WR Trandon Harvey 49 ret, 921 yards, 3 TD

Interceptions: DB Isaiah Trufant

4 INT, 9 return yards

2007

Head Coach: Gene Nudo 4-12 Regular Season 3<sup>rd</sup> in Western Division, 9<sup>th</sup> in Conference

**Top Players** 

Passing: QB Sherdrick Bonner 316/498, 4036 yards, 83 TD, 13 INT

Rushing: FB Bo Kelly 81 att, 231 yards, 13 TD

Receiving: WR Trandon Harvey 101 rec, 1412 yards, 30 TD

Kick Returns: WR Darrell Jones 56 ret, 1080 yards, 1 TD

Interceptions: DB Keyuo Craver 3 INT, 37 return yards

2006

Head Coach: Gene Nudo 8-8 Regular Season, 0-1 Post Season 2<sup>nd</sup> in Western Division, 3<sup>rd</sup> in Conference

**Top Players** 

Passing: QB Sherdrick Bonner 295/508, 3991 yards, 83 TD, 16 INT

Rushing: FB/LB Bo Kelly 42 att, 103 yards, 6 TD

Receiving: WR/DB Randy Gatewood 89 rec, 1175 yards, 35 TD

Kick Returns: DS Clarence Lawson 38 ret, 720 yards, 1 TD

Interceptions: WR/DB Randy Gatewood 3 INT, 50 yards

## SEASON CAPSULES

## 2005

Head Coach: Todd Shell 8-8 Regular Season, 0-0 Post Season 4<sup>th</sup> in Western Division, 6<sup>th</sup> in Conference

## Top Players

Passing: QB Sherdrick Bonner 189/319, 2334 yards, 51 TD, 10 INT

Rushing: FB/LB Phil Glover 26 att, 69 yards, 5 TD

Receiving: OS Siaha Burley 117 rec, 1542 yards, 45 TD

Kick Returns: OS Siaha Burley 43 ret, 657 yards, 0 TD

Interceptions: WR/DB Randy Gatewood 5 INT, 27 yards

#### 2004

Head Coach: Danny White 11-5 Regular Season, 2-1 Post Season 1<sup>st</sup> in Western Division, 1<sup>st</sup> in Conference

## **Top Players**

Passing: QB Sherdrick Bonner 347/534, 3833 yards, 77 TD, 9 INT

Rushing: FB/LB Bo Kelly 49 att, 161 yards, 9 TD

Receiving: OS Siaha Burley 103 rec, 1201 yards, 24 TD

Kick Returns: OS Siaha Burley 32 ret, 692 yards, 2 TD

Interceptions: WR/DB Randy Gatewood

4 INT, 10 yards

## 2003

Head Coach: Danny White 10-6 Regular Season, 3-1 Post Season 3<sup>rd</sup> in Western Division, 4<sup>th</sup> in Conference

## **Top Players**

Passing: QB Sherdrick Bonner 288/430, 3692 yards, 88 TD, 7 INT

Rushing: FB/LB Bo Kelly 50 att, 207 yards, 7 TD

Receiving: WR/LB Hunkie Cooper 70 rec, 862 yards, 13 TD

Kick Returns: WR/LB Chris Horn 40 ret, 9922 yards, 1 TD

Interceptions: WR/DB Randy Gatewood 9 INT, 117 yards

#### 2002

Head Coach: Danny White 11-3 Regular Season, 2-1 Post Season 2<sup>nd</sup> in Western Division, 2<sup>nd</sup> in Conference

## **Top Players**

Passing: QB Sherdrick Bonner 270/439, 3219 yards, 69 TD, 9 INT

Rushing: FB/LB Bo Kelly 45 att, 147 yards, 8 TD

Receiving: WR/LB Chris Horn 104 rec, 1324 yards, 29 TD

Kick Returns: WR/LB Chris Horn 42 ret, 929 yards, 0 TD

Interceptions: DS Cecil Doggette 3 INT, 41 yards

## SEASON CAPSULES

## 2001

Head Coach: Danny White 8-6 Regular Season, 1-1 Post Season 2<sup>nd</sup> in Western Division, 4<sup>th</sup> in Conference

## Top Players

Passing: QB Sherdrick Bonner 193/297, 2505 yards, 46 TD, 7 INT

Rushing: FB/LB Bo Kelly 45 att, 171 yards, 9 TD

Receiving: OS Maurice Bryant 65 rec, 904 yards, 19 TD

Kick Returns: WR/LB Hunkie Cooper 43 ret, 772 yards, 1 TD

Interceptions: DS Cecil Doggette 5 INT, 43 yards

#### 2000

Head Coach: Danny White 12-2 Regular Season, 2-1 Post Season 2<sup>nd</sup> in Western Division, 3<sup>rd</sup> in Conference

## Top Players

Passing: QB Sherdrick Bonner 277/473, 3454 yards, 72 TD, 7 INT

Rushing: FB/LB Bob McMillen 41 att, 143 yards, 6 TD

Receiving: WR/LB Hunkie Cooper 71 rec, 764 yards, 12 TD

Kick Returns: WR/LB Hunkie Cooper 60 ret, 1365 yards, 4 TD

Interceptions: DS Cecil Doggette 4 INT, 46 yards

#### 1999

Head Coach: Danny White 10-4 Regular Season, 1-1 Post Season  $1^{\text{st}}$  in Western Division,  $2^{\text{nd}}$  in Conference

## **Top Players**

Passing: QB Donnie Davis 188/297, 2161 yards, 43 TD, 8 INT

Rushing: FB/LB Bob McMillen 43 att, 180 yards, 8 TD

Receiving: WR/LB Hunkie Cooper 70 rec, 652 yards, 13 TD

Kick Returns: WR/LB Hunkie Cooper 55 ret, 1179 yards, 1 TD

Interceptions: DS Cecil Doggette 6 INT, 21 yards

#### 1998

Head Coach: Danny White 10-4 Regular Season, 1-1 Post Season 1<sup>st</sup> in Western Division, 1<sup>st</sup> in Conference

## Top Players

Passing: QB Sherdrick Bonner 295/451, 3571 yards, 70 TD, 8 INT

Rushing: FB/LB Terry Samuels 25 att, 61 yards, 3 TD

Receiving: OS Calvin Schexnayder 136 rec, 1982 yards, 44 TD

Kick Returns: WR/LB Hunkie Cooper 48 ret, 884 yards, 3 TD

Interceptions: WR/LB Hunkie Cooper 3 INT, 36 yards

### SEASON CAPSULES

1997

Head Coach: Danny White 12-2 Regular Season, 3-0 Post Season 1<sup>st</sup> in Western Division, 1<sup>st</sup> in Conference

**Top Players** 

Passing: QB Sherdrick Bonner 241/400, 3571 yards, 67 TD, 6 INT

Rushing: FB/LB Bo Kelly 44 att, 128 yards, 9 TD

Receiving: OS Calvin Schexnayder 93 rec, 1513 yards, 29 TD

Kick Returns: WR/LB Hunkie Cooper 52 ret, 985 yards, 0 TD

Interceptions: WR/DB Randy Gatewood 5 INT, 50 yards

1996

Head Coach: Danny White 11-3 Regular Season, 1-1 Post Season 1<sup>st</sup> in Western Division, 2<sup>nd</sup> in Conference

**Top Players** 

Passing: QB Sherdrick Bonner 286/462, 3690 yards, 65 TD, 13 INT

Rushing: FB/LB Bo Kelly 63 att, 161 yards, 15 TD

Receiving: OS Hunkie Cooper 90 rec, 1036 yards, 17 TD

Kick Returns: WR/LB Hunkie Cooper 46 ret, 827 yards, 0 TD

Interceptions: WR/DB Randy Gatewood

4 INT

1995

Head Coach: Danny White 7-5 Regular Season, 0-1 Post Season 2<sup>nd</sup> in Western Division, 3<sup>rd</sup> in Conference

**Top Players** 

Passing: QB Aaron Garcia 175/284, 2416 yards, 43 TD, 8 INT

Rushing: FB/LB Tracey Mao 63 att, 161 yards, 15 TD

Receiving: OS Hunkie Cooper 84 rec, 1041 yards, 15 TD

Kick Returns: WR/LB Hunkie Cooper 57 ret, 1219 yards, 4 TD

Interceptions: DS Larry Jones 4 INT

1994

Head Coach: Danny White 8-4 Regular Season, 3-0 Post Season 2<sup>nd</sup> in Conference, 3<sup>rd</sup> in AFL

**Top Players** 

Passing: QB Sherdrick Bonner 208/363, 2685 yards, 46 TD, 12 INT

Rushing: FB/LB Craig Barr 39 att, 114 yards, 6 TD

Receiving: WR/DB Cedric Tillman 57 rec, 801 yards, 11 TD

Kick Returns: WR/LB Hunkie Cooper 37 ret, 629 yards, 1 TD

Interceptions: WR/LB Richard Holt 4 INT

### SEASON CAPSULES

#### 1993

Head Coach: Danny White 7-5 Regular Season, 1-1 Post Season 2<sup>nd</sup> in Conference, 4<sup>th</sup> in AFL

#### **Top Players**

Passing: QB Paul Justin 226/404, 2846 yards, 45 TD, 15 INT

Rushing: FB/LB Andy Coviello 37 att, 57 yards, 4 TD

Receiving: WR/DB Hunkie Cooper 91 rec, 1214 yards, 19 TD

Kick Returns: WR/DB Hunkie Cooper 69 ret, 1423 yards, 1 TD

Interceptions: WR/DB Brian Covington

5 INT

#### 1992

Head Coach: Danny White 4-6 Regular Season, 0-0 Post Season 3<sup>rd</sup> in Western Division, 8<sup>th</sup> in AFL

#### **Top Players**

Passing: QB Gene Johnson 163/301, 1764 yards, 24 TD, 11 INT

Rushing: RB/LB Art Greathouse 33 att, 71 yards, 3 TD

Receiving: WR/DB Cedric Tillman 53 rec, 702 yards, 10 TD

Kick Returns: WR/DB Michael Richmond 25 ret, 430 yards, 0 TD

Interceptions: WR/DB Nathan LaDuke 3 INT

### **ALL-TIME ROSTER**

#### A-A-A

Nikia Adderson Patrick Afif Eric Alford Vince Amey Jason Andersen Erik Arevalo Calvin Armstrong	('02-03, '05) ('08) ('97) ('04-07) ('04) ('07) ('08)	OL WR/LB OL/DL OL/DL FB/LB OL	5-11 6-7 6-1 6-3 6-6 6-5 6-7	275 320 240 300 319 280 320	Houston Washington State Nebraska Arizona State BYU Azusa Pacific Washington State
Richard Ashe	(103)	OL/DL	6-4	255	Humboldt State

#### B-B-B

Marvin Bagley Cameron Bair John Bankhead Craig Barr Dustin Barno BJ Barre	('98) ('94-95) ('93-94) ('93-95) ('08) ('08)	WR/LB K OL/DL FB/LB DL WR/DB	6-5 6-1 6-2 6-2	215 185 260 228 280 210	North Carolina A&T Illinois State Southern Utah Idaho State East Stroudsburg Ohio State
Sebastian Barrie	('99-'03, '06)	•	_	265	Liberty

Marion Bates Albrey Battle Chris Baus Terry Belden Steve Belles Geoff Bender Hiawatha Berry Jerrick Bledsoe John Bonds Sherdrick Bonner John Booker Larry Boyd Ignacio Brache Corey Brannon Anthony Brenner Carlos Brooks Donovan Brown Jerald Brown Marvin Brown Keith Browner Mkristo Bruce Maurice Bryant Orshawante Bryant Joe Burch Siaha Burley	('92) ('07) ('93-94) ('95) ('92) ('96) ('93) ('01-'02) ('94) ('93-'07) ('10-'11) ('96) ('01) ('93-95) ('97, '99, '05) ('94, '98-99) ('94) ('05) ('08) ('07) ('08) ('07) ('08) ('07-03) ('02-05) ('96-99, '01-02) ('04-05, '08, '10	DS OL/DL WR/DB FB/LB OL/DL DL OS WR/DB OL/DL	5-9 6-4 6-3 5-11 6-3 6-3 5-11 6-5 6-4 6-4 5-11 6-4 5-11 6-7 6-6 6-1 5-11 6-2 5-10	192 310 280 190 215 275 180 235 240 325 285 205 280 190 264 185 260 270 195 190 296 185	Arizona State Pacific Northern Arizona Notre Dame North Carolina State Georgia Texas Southern Northern Arizona Cal-State Northridge San Jose State Arizona State California Oregon State East Carolina Bowling Green Albany State Glenville State Alabama USC Washington State Houston Portland State Texas Southern Central Florida
C-C-C Arnold Campbell Lang Campbell Steve Campbell Scott Cannon Brennan Carvalho Trevor Cavanaugh Joe Cesta Pete Christofilakos Kevin Cobb Travis Cole Hunkie Cooper Andy Coviello Brian Covington Brad Clark Devin Clark David Clarke Keyuo Craver	('93) ('08) ('99) ('02) ('10-'11) ('94) ('99) ('07) ('02) ('03-06) ('93-'05) ('92-93) ('93) ('95) ('10-'11) ('93) ('07-'08)	OL/DL QB QB K OL QB FB/LB K WR/DB QB OS, WR/LB FB/LB DS WR/LB OL FB/LB	6-3 6-2 6-8 5-10 6-1 6-2 6-0 5-8 5-10 6-3 5-9 6-0 6-0 6-0 6-4 6-1 5-10	280 210 260 190 320 200 235 180 185 218 190 219 190 325 252 185	Alcorn State William & Mary Arizona State Linfield College Portland State Idaho State Arizona State Illinois Memphis Minnesota UNLV San Diego State Central Florida BYU New Mexico State UNLV Nebraska

Tim Croff Ben Crosland Jonathan Crosswhite Jeff Cummins	('02-03) ('03) ('99) ('02)	OL/DL OL/DL QB OL/DL	6-3 6-4 6-2 6-6	280 270 210 295	Carson-Newman Utah State Utah Oregon
D-D-D Erin Damond Nick Davila Cedric Davis Donnie Davis Michael Davis Terence Davis Wendell Davis Richard DeFelice Cosmo DeMatteo Chad DeGrenier Tod Devoe Cecil Doggette Eric Dooley Tez Doolittle Steve Douglass Joey Dozier Brian Drummy Herb Duncan	('06-07) ('10-'11) ('97) ('97-99) ('97) ('03-04) ('06) ('99) ('06-'07) ('01-'02) ('08, '10) ('95, 97-'02) ('93) ('10) ('95-96) ('06) ('00-'01) ('95-98)	DS QB DS QB OL/DL OS DS K WR/LB QB WR DS WR/DB DL DS FB/LB OL/DL WR/DB	6-0 6-3 5-10 6-2 6-5 6-0 5-10 6-1 6-3 6-2 5-9 6-0 6-3 5-9 6-2 6-4 6-1	190 210 180 205 255 199 180 185 205 198 180 190 285 180 240 294 190	Southern Cincinnati Tennessee State Georgia Tech North Texas State McNeese State Oklahoma North Texas Tenn-Chattanooga Washington State Central Missouri State West Virginia Grambling State Auburn Northern Arizona New Mexico State UW-Stevens Point Northern Arizona
E-E-E Brian Easter Steve Edwards David Eldridge Matt Eller Tim Engelhardt Jerome Evans Stacy Evans	('96-98) ('08) ('92) ('94-95, '98-'99 ('04) ('04) ('04) ('99-'02)	FB/LB OL FB/LB )OL/DL OL/DL OL/DL OL/DL	6-2 6-5 6-1 6-6 6-2 6-5 6-2	242 333 230 280 290 270 285	Arizona State Central Florida Arizona Bethel College New Mexico State Kansas State South Carolina
F-F-F Curtis Fagan Asi Faoa Billy Farris Rod Ferguson William Fields Kevin Fitzgerald Flint Fleming Onterio Ford Brian Fox	('06-07) ('06-08) ('10-'11) ('92) ('07) ('92) ('97-'98) ('92) ('95)	WR/DB FB/LB QB OL/DL DB OL/DL OL/DL OL/DL QB	6-0 6-4 6-3 6-6 5-9 6-5 6-3 6-3	175 275 225 280 180 250 265 269 220	Oklahoma UCLA Colorado State Wake Forest Houston WisEau Claire North Dakota State NW Missouri State Florida

John Frank Aaron Frazier Brandon Freeman Lance Funderburk	(`05) (`99) ('10) (`99-'00)	OL/DL WR/DB DB QB	6-4 5-10 6-2 6-5	285 180 205 225	Utah Utah State Massachusetts Valdosta State (GA)
Aaron Garcia Wendall Gaines Greg Gales Nelson Garner Patrick Garth Randy Gatewood Michael Geary Joe Germaine Tom Gibson Sergio Gilliam Phil Glover Andre Goines Eddie Goines Josh Golden Darryl Gooden Tracey Gordon Art Greathouse Junior Green Damien Groce Alex Guerrero	('95) ('00-'08) ('00-'02) ('03-'04) ('99) ('96-'07) ('98) ('04-'05) ('94-95, '97-'98) ('10) ('04-05) ('99-'00) ('99) ('07) ('96) ('93) ('92) ('97-98) ('06) ('10)	QB OL/DL FB/LB K OL/DL WR/DB K QB OL/DL DB FB/LB DS OS WR/DB FB/LB OL/DL FB/LB WR/LB OS DL	6-1 6-5 6-2 6-1 6-4 6-0 6-1 6-2 6-3 6-0 6-0 5-10 6-2 6-3 5-9 6-1 5-10 6-1	195 290 235 180 280 185 190 220 270 195 245 193 195 176 240 254 198 193 182 275	Sacramento State Oklahoma State UNLV James Madison South Carolina UNLV Indiana (PA) Ohio State Northern Arizona Clemson Utah Marshall North Carolina State Arizona State Carson-Newman Oklahoma Arizona Pittsburgh Iowa State Boise State
H-H-H Glen Haisley Aundrae Harris Alan Harper Atnaf Harris Trandon Harvey Lindsay Hassell Anttaj Hawthorne George Hawthorne Bryan Henderson Tony Henderson Eric Herrick Atlas Herrion Jai Hill Chris Hixson Evan Hlavacek Rod Hobbs	('92) ('02-'03) ('10) ('07-'08) ('07-'08, '10) ('02-'04) ('08, '10-'11) ('95) ('03-'04) ('96-'99) ('96) ('08, '10) ('99-'00) ('02-'03, '05) ('05) ('98)	OL/DL DL OL/DL OL/DL OL/DL OL/DL OL/DL OL	6-4 5-9 6-2 6-1 5-10 6-2 6-3 6-3 6-4 6-4 6-3 6-3 5-10 6-2	275 176 275 180 197 275 310 297 290 283 300 305 210 215 185 240	Carson-Newman California Fresno State Fresno State Washington State Utah State Wisconsin Iowa Northwest Oklahoma Michigan East Texas State Alabama Indiana (PA) Rhode Island San Diego Texas Tech

Jim Hoffman Mike Hold Richard Holt Bryan Hooks Darrell Hopper Chris Horn Eric Hoskins Eric Houle Kelvin Hunter Roy Hurd Anthony Hutch	('96) ('96) ('94, '96-'97) ('97-'98) ('93) ('01-'03) ('96) ('08) ('02-'04) ('92-'93) ('05-'06)	OL/DL QB WR/DB OL/DL WR/DB OS, WR/LB WR/DB K WR/DB WR/DB OL/DL	6-4 6-0 6-2 6-4 6-1 5-11 5-11 5-7 5-9 6-0 6-3	275 195 210 295 220 200 175 175 185 202 295	Arizona South Carolina Arizona Arizona State USC Rocky Mountain Western Missouri Saginaw Valley St. Arizona Arizona State Murray State
<b>I-I-I</b> Johnathan Ingram Kelvin Ingram	(′08) (′99-′01, ′04-07)	FB, OL OL/DL	6-2 6-5	300 285	San Diego St. Oklahoma St.
J-J-J Joe Jackson Johnny Jackson Jerrian James Rusty James Ralph Jarvis Jerald Jeffcoat Corey Johnson Gene Johnson Brian Jones Darrell Jones Lance Johnson Dean Jones Larry Jones Ron Jones Terrance Joseph Paul Justin	('03-04) ('08) ('08) ('98) ('98) ('99) ('06) ('92) ('08) ('06-07) ('96) ('94) ('94-95) ('10-'11) ('05, '07-'08) ('93)	FB/LB DL WR/LB OL/DL OL/DL OL/DL WR/DB QB WR/DB OL/DL OL/DL DS DL DB QB	6-3 6-3 6-3 6-5 6-3 5-9 6-0 6-2 5-8 6-2 6-4 6-0 6-1 6-2	255 300 190 310 280 290 190 205 206 190 275 285 183 275 201 204	San Diego State West Alabama Houston Arizona Temple Temple Georgia Louisiana Tech Toledo Cal Poly-SLO Notre Dame Morningside Maine Southern Mississippi Tulsa Arizona State
K-K-K Kurt Kahui Jay Kearney Darrin Kenney George Kelly Michael (Bo) Kelly Michael Kerr Danny Kight Johnie Kirton Kevin Knox Gary Kral	('08) ('99) ('97-'00) ('10) ('96-99, '01-07) ('99) ('05) ('10) ('98, '00) ('05-07)	LB WR/DB OL/DL DB FB/LB OL/DL K FB WR/DB K	6-1 6-2 6-5 5-10 6-1 6-4 6-0 6-3 6-3 6-0	250 205 270 190 235 270 214 285 200 175	San Diego St. West Virginia Lycoming UTEP East Texas State Florida Augusta College Washington Florida State Pittsburg State

) 200 Arizona State
9 190 TennMartin 8 180 Utah 4 280 Miami 4 215 Montana 8 215 USC 1 247 Southern 2 300 Fresno City Col.
Southwest State Southwest State Texas-El Paso Arizona State New Mexico State
San Diego State New Mexico State Southern Utah Southern Utah Southern Utah Southern Utah Carolina State South Carolina St. Clemson Salaz Arizona State Mashington State Mashington State South Carolina St. Clemson Salaz Arizona State South Carolina St. Clemson Southern State Mashington State South Carolina St. Clemson Southern State Mashington State Southern Illinois Sonoma State Sonoma State Southern Illinois
Wisconsin-Stoudt 190 Arizona State
20 180 Central Missouri St. 1 180 Appalachian State 3 190 Sam Houston State 20 260 William Penn

<b>O-O-O</b> Muhammad Oliver	(`98-'01)	DS	5-11	188	Oregon
P-P-P Tom Pace Shawn Parnell Ricky Parker Matthew Pearson John Peaua Chad Pegues Brandon Phillips Marcus Pittman Tony Plantin Gil Plasencia Bruce Plummer Jason Pohopek Kyle Pooler Jeremiah Pope	('03-'05) ('97-'98) ('00-'04) ('96) ('01-'03) ('07) ('07) ('10-'11) ('04) ('96) ('97) ('98-'99) ('98-'99) ('98-'99, '01-02)	WR/LB DS DS, WR/DB OL/DL FB/LB OL/DL OL/DL OL/DL OL/DL FB/LB OL/DL OL/DL OK/DL DS FB/LB K WR/DB	5-10 5-9 6-1 6-4 6-3 6-2 6-8 6-5 6-4 6-5 6-0 6-2 6-0 5-11	199 160 190 260 266 285 319 290 295 295 195 240 190 205	Arizona State Arizona San Diego State Baylor Nevada Eastern Illinois Arizona Troy Clemson Western Illinois Mississippi State Boston College Missouri CW Post
R-R-R Judd Rachow Troy Reddick Jody Reinoehl Dominic Reyes Paul Reynolds Michael Richmond Mark Ricks Craig Ritter Garland Rivers Zack Rix Chris Robinson Dale Robinson Daryl Rogers Olen Rosehill Sean Roundtree Jeff Ruffin Zach Rupp Clay Rush	('92-'93) ('10) ('93-'94) ('01) ('00) ('92) ('03) ('97-'98) ('92-'93) ('94-'96) ('08) ('10) ('94, '98-'99) ('03) ('93) ('06-'08) ('05-'07) ('07)	OL/DL OL FB/LB FB/LB FB/LB WR/DB DS OL/DL DS OL/DL FB/LB LB WR/LB OL/DL WR/DB OL/DL K	6-6 6-6 6-0 6-1 6-2 5-6 5-10 6-4 6-2 6-3 6-1 6-0 6-4 6-5 6-3	271 325 262 257 240 154 175 289 195 280 272 240 220 284 197 295 260 220	San Diego State Auburn UNLV Angelo State Arizona State New Mexico State Western Michigan Arizona State Michigan Fresno State New Hampshire Arizona State Pacific Hawaii Northern Arizona Illinois New Mexico Missouri Western
S-S-S Chris Sailer Terry Samuels Chris Sanders Terrance Sanders	('02-03, '05) ('98) ('07) ('10)	K FB/LB QB DB	5-10 6-2 5-11 5-10	190 240 195 180	UCLA Kentucky Tennessee-Chat. Eastern Illinois

Tyrone Sanders Matt Sauk David Saunders Fabrizio Scaccia Calvin Schexnayder Steve Scifres Antionne Scott Ross Setters Jerry Sharp Darrell Shropshire Derrick Shepard Tony Sherman Bobby Sign Moke Simon Art Smith Maurice Smith Warner Smith Jeff Smoker Matt Spanos Tony Squitieri Rob Stanavitch Grant Steen Robert Stewart Derek Stingley Oscar Sturgis Steve Stutsman Tres Sullivan Will Sullivan	('07) ('08) ('08) ('10) ('94-99, '01) ('01) ('04-05) ('94) ('05-07) ('08, '10) ('00) ('92) ('95) ('95) ('06-07) ('94) ('97) ('08) ('10) ('96) ('96) ('07) ('03) ('02) ('98-'01) ('93) ('95) ('03)	DS QB WR K WR/LB, OS OL/DL OL/DL OL/DL OL/DL OL/DL OL/DL OL/DL WR/DB DS OL/DL QB OL QB OL/DL FB/LB OL/DL DS OL/DL WR/DB DS OL/DL WR/DB OL BS OL/DL WR/DB OL BS OL/DL WR/DB OL BS OL/DL WR/DB OL/DL WR/DB OL/DL WR/DB	5-10 6-1 6-2 6-1 6-0 6-2 6-3 6-2 6-3 6-2 6-3 6-2 6-3 6-2 6-3 6-3 6-3 6-0 6-3 6-4 6-5 6-2 5-11	173 225 210 210 195 280 291 290 325 301 300 252 285 325 200 190 275 223 320 205 245 245 298 195 280 291 290 205 205 205 205 205 205 205 205 205 20	Texas Christian Utah State West Virginia N/A Washington State Temple Mississippi Louisiana State Syracuse South Carolina Georgia Tech Arizona State Baylor Texas A & I Northeastern Texas A & I Arizona Michigan State USC Rhode Island Towson State Iowa Alabama Triton North Carolina Baylor Texas - El Paso Bowling Green
Riley Swanson	('10-'11)	DB	6-0	185	Wake Forest
T-T-T Ken Talanoa Justin Taplin Kerry Taylor Maurice Taylor Nian Taylor Eric Thomas Kevin Thomas Wilson Thomas Cedric Tillman James Todd Joe Todd Andy Trakas Pete Tramontanas	('02, '05) ('04-'05, '07) ('05) ('05) ('01) ('08) ('92-95) ('05-06) ('92-99) ('10) ('06-07) ('95-96) ('02-04)	OL/DL WR/DB FB/LB DS OS OL OL/DL WR/LB WR/DB DB DS K OL/DL	6-4 6-0 6-4 5-11 6-1 6-3 6-2 6-6 5-10 6-0 5-9 5-9 6-5	280 183 260 180 203 300 260 195 185 180 180 295	Arizona State Arizona State UMass Northern Arizona Washington State Florida State Arizona State Arizona State Nebraska Northern Colorado Baylor Mississippi Valley State San Diego State UNLV

Frank Trentadue Isaiah Trufant Mark Tucker James Turnage	(`03-07) ('08) (`97-'06) (`92)	FB/LB DB OL/DL WR/DB	6-1 5-8 6-3 6-1	260 170 295 220	Elmhurst College Eastern Washington USC SW Missouri St
<b>V-V-V</b> Milton Vaughn Barry Voorhees	(`94-96) (`95, `97-98)	WR/DB OL/DL	5-10 6-5	180 287	Arizona State Cal-State Northridge
W-W-W Barry Waggoner Cedric Walker Steve Warren Jayme Washel Tim Watson Cory Wedel Trey Weir Chad White Derrick White Al Whiting Aric Williams Gerard Williams James Williams Tyrone Williams Greg Willig Sir Mawn Wilson Rod Windsor Doc Wise Talib Wise Jason Witczak Eli Wnek	('93) ('97-'00) ('06) ('97-99) ('98) ('99) ('96) ('92) ('08) ('92) ('08) ('97) ('04) ('95) ('94) ('97) ('10) ('93-94) ('06) ('04, '08, '10) ('02)	OL/DL DS OL/DL OL/DL DS K K QB LB WR/DB DB WR/DB FB/LB OL/DL QB WR/DB DB WR/DB FB/LB	6-1 6-1 6-2 6-3 5-9 5-6 5-11 6-2 5-11 6-1 6-2 6-2 6-2 6-2 6-1 6-1 6-2	297 205 305 290 222 188 165 175 245 170 175 213 253 275 230 220 210 270 200 190 250	Missouri Western St Stephen F. Austin Nebraska Purdue Howard Wyoming Baylor Arizona State Georgia East Carolina Oregon State Delaware State Mississippi Wyoming Rice Syracuse Western New Mexico UNLV Nevada SE Missouri State Arizona
<b>Y-Y-Y</b> Mike Yamamoto Kyle Young Tyler Young	(`92) (′10) (`96)	WR/DB OL OL/DL	5-8 6-4 6-4	183 315 285	Wheaton Fresno State Pittsburgh
<b>Z-Z-Z</b> Luis Zendejas John Zinser	(`92-95) (`92-93)	K OL/DL	5-9 6-3	200 278	Arizona State Penn

<sup>\*</sup>Players that have been listed on at least one regular season active game roster

- Scott Cannon, Nelson Garner, Andre Goines, Junior Green, Aundrae Harris, Richard Holt, Darrell Jones, Andre Langley, Ricki Lopez, Henry Milton, Isaiah Trufant, Rod Windsor
- BJ Barre, Carlos Brooks, Cecil Doggette, Atnaf Harris, Darrell Hopper, Bo Kelly, Michael Richmond, David Saunders
- Maurice Bryant, Donnie Davis, Tod Devoe, Chris Hixson, Richard Holt, Danny Kight, Gary Kral, Steve McLaughlin, Hamin Milligan, Clay Rush, Luis Zendejas
- Orshawante Bryant, Wendell Davis, Rod Hobbs, Mike Hold, Larry Jones, Corey McCoy, Kelvin Morris, Bruce Plummer, Sean Roundtree, Tyrone Sanders, Matt Sauk, James Turnage
- 5 Siaha Burley, Chris Hixson, Eric Hoskins, Chad May, JJ McKelvey, Chris Sanders, Tres Sullivan, Cedric Walker
- Terry Belden, Terence Davis, Cecil Doggette, Zeph Lee, Jeremiah Pope, Jeff Smoker, Maurice Taylor, James Todd, Sir Mawn Wilson
- 7 Steve Belles, Siaha Burley, John Marxen, Terrance Sanders, Milton Vaughn
- 8 Erin Damond, William Fields, Brandon Freeman, Roy Hurd, Chris Sailer, Calvin Schexnayder, Aric Williams, Jason Witczak
- Marvin Bagley, Brian Fox, Lance Funderburk, Sergio Gilliam, Josh Golden, Aundrae Harris, Art Smith, Justin Taplin, Fabrizio Scaccia, Nian Taylor, Trey Weir, Derrick White, Al Whiting
- Marvin Brown, Johnathan Crosswhite, Nick Davila, Richard DeFelice, Flint Fleming, Greg Gales, Joe Germaine, Atnaf Harris, Brian Jones, Brad Lebo, Andy Trakas, Chad White
- Chris Horn, Gene Johnson, Paul Justin, Kevin Knox, Jeff Loots, Chad May, Greg McClellan, Greg Willig, Jason Witczak

12	Geoff Bender, John Bonds, Lang Campbell, Steve Campbell, Travis Cole, Chad DeGrenier
13	Sherdrick Bonner, Brad Clark (Number Retired 7/16/10)
14	Hunkie Cooper (Number Retired 5/6/05)
15	Cameron Bair, Trevor Cavanaugh, Cosmo DeMatteo, Billy Farris, Aaron Garcia, Shawn Parnell
16	Aaron Frazier, Eric Houle, Joe Jackson, Bjorn Nittmo
17	Randy Gatewood (Number Retired 5/9/08)
18	Michael Geary, Bobby McGowens, Kevin McKenzie, Moe Mutz, Mark Ricks
19	Jerrian James, Larry Nixon, Anthony Mix, Kyle Pooler, Tony Squitieri, Joe Todd
20	Carlos Brooks, Junior Green, Chris McKenzie, Ricky Parker
21	Jerald Brown, Kevin Cobb, Jai Hill, Kelvin Hunter, Riley Swanson, Talib Wise
22	Jerrick Bledsoe, Anthony Brenner, Pete Christofilakos, Terence Joseph, Tyrone Sanders
23	Anthony Brenner, Cedric Davis, Trandon Harvey, Corey Johnson, Tom Pace
24	Brian Covington, Brian Easter, Curtis Fagan, George Kelly, Tony Lukins, Maurice Smith, Derek Stingley, Will Sullivan
25	Keyuo Craver, Steve Douglass, Terrance Joseph, Keyuo Craver, Stump Mitchell, Daryl Rogers
<b>26</b>	Gerard Williams, Muhammad Oliver


<b>27</b>	Clarence Lawson, Chris Sailer
28	Evan Hlavacek, Kevin Nickerson
29	Ignacio Brache, Brad Clark, Nathan LaDuke
31	Phil Glover, Chris Robinson
32	Garland Rivers, Frank Trentadue
33	John Booker, Asi Faoa, John Peaua, Tim Watson
34	Joe Cesta, Dan Lucas, Mike Yamamoto
35	Craig Barr, Paul Reynolds, Cory Wedel, James Williams, Eli Wnek
36	Tez Doolittle
37	Johnie Kirton
38	A.J. Novak
40	Art Greathouse
42	Marion Bates, David Clarke, Michael Lindsay, Grant Steen
43	Joey Dozier, Kurt Kahui, Antionne Scott
44	Andy Coviello, Tracey Mao, Bob McMillen, Dale Robinson, Kerry Taylor

<b>46</b>	Jason Pohopek, Jody Reinoehl, Dominic Reyes
47	Erik Arevalo, Keyuo Craver
48	Darryl Gooden, Ron Moran, Terry Samuels
50	Donavon Brown, Charles Miller, Ross Setters, Jayme Washel, Glen Haisley
<b>5</b> 1	Lindsay Hassell, Lance Johnson, Jerald Jeffcoat
52	Bobby Sign, Pete Tramontanas, Tyrone Williams
55	Brennen Carvalho, Brian Drummy, Olen Rosehill, Jerry Sharp, Kevin Thomas
<b>56</b>	Ron Jones, Mark Tucker
57	Keith Browner, Eric Thomas
58	Darrin Kenney, Jeff Ruffin
59	Rusty James, Kyle Young, John Zinser
60	Johnathan Ingram, Rusty James, John Zinser
61	Charlie Morris
63	Hiawatha Berry, Devin Clark, Tyler Young
64	Patrick Garth

65	Matt Eller, Tracey Gordon, Craig Moore, Moke Simon
66	Onterio Ford, Dean Jones, Darin Mrachek, Troy Red- dick, Barry Voorhees
<b>67</b>	Calvin Armstrong
68	Larry Boyd, Kevin Fitzgerald, Brandon Phillips, Barry Waggoner
69	Richard Ashe, Steve Scifres, Matt Spanos
<b>70</b>	Patrick Afif, Marcus Pittman
<b>71</b>	Tom Gibson, Zach Rupp
72	Judd Rachow
73	Tom Gibson, Steve Mascorro
74	Chris Baus
75	John Bankhead, Joe Burch, George Hawthorne, Atlas Herrion, Gil Plasencia, Tony Sherman
77	Jason Andersen, Arnold Campbell, Rod Ferguson, Antaj Hawthorne, Zach Rix, Isaiah Ross, Robert Stewart
<b>78</b>	Sebastian Barrie
<b>79</b>	Steve Edwards, Matt Eller, Eric Herrick

80	Cedric Tillman
81	Herb Duncan, Jay Kearney
82	Anthony Hutch
83	Damien Groce, Bob McMillen
84	Wilson Thomas
85	Steve Stutsman
88	Eric Alford, Eddie Goines, Calvin Schexnayder
89	Eric Dooley, Wendall Gaines
90	Jeff Cummins, Michael Davis, Alex Guerrero, Oscar Sturgis, Ken Talanoa, Dustin Barno
91	Nikia Adderson
92	Johnny Jackson, Craig Ritter, Derrick Shepard, Steve Warren
93	Mkristo Bruce, Stacy Evans, John Frank, Doc Wise
94	Tim Croff, Tim Engelhardt, Tolifili Liufau, Chad Pegues, Warner Smith
95	Ben Crosland, Kelvin Ingram, Ken Talanoa, Jayme Washel
96	Richard Ashe, Tony Henderson, Tony Plantin

- 97 Albrey Battle, Jim Hoffman
- 98 Vince Amey, Alan Harper, Michael Kerr, Mike Lawson, Matthew Pearson
- Orey Brannon, Wendall Gaines, Bryan Henderson, Bryan Hooks, Ralph Jarvis, Darrell Shropshire, Rob Stanavitch



#### **Overall Records**

Total: 171-98 (0.636) Home: 97-43 (0.692) Away: 74-54 (0.578) Neutral Site: 2-0 (1.000)

#### **Regular Season**

Total: 152-85 (0.641) Home: 83-39 (0.680) Away: 69-46 (0.600)

#### **Playoffs**

Total: 19-13 (0.594) Home: 14-5 (0.737) Away: 5-8 (0.385)

### Anaheim Piranhas (3-1, 2-0, 1-1, .750)

@, 5/11/96, L, 44-48 6/22/96, W, 48-45 5/16/97, W, 58-26 @, 7/18/97, W, 53-37

### Austin Wranglers (2-1, 2-0, 0-1, .667)

4/22/05, W, 52-26 @, 2/3/06, L, 34-53 5/12/07, W, 53-41

### Bossier-Shreveport Battlewings (1-0, 1-0, 0-1, 1.00)

6/19/10, W, 79-50

### Carolina Cobras (5-0, 3-0, 2-0, 1.000)

7/8/00, W, 44-42 @, 6/7/02, W, 48-42 OT 8/4/02, W, 61-59 4/26/03, W, 62-22 @, 2/21/04, W, 45-38

#### Charlotte Rage (4-2, 3-2, 1-0, .667)

5/21/93, L, 46-49 8/8/93, W, 56-49 6/18/94, W, 59-52 8/18/94, W, 52-24 6/24/95, L, 50-52 @, 5/18/96, W, 54-48 OT

#### Chicago Rush (5-4, 4-2, 1-2, .555)

5/25/02, W, 52-41 8/11/02, W, 46-35 @, 5/11/03, W, 56-44 5/6/05, W, 61-43 4/15/06, W, 61-42 5/26/07, L, 47-53 3/28/08, L, 35-59 4/17/10, L, 70-56 @7/10/10, L, 55-50

#### Cincinnati Rockers (2-0, 1-0, 1-0, 1.000)

@, 6/26/93, W, 27-26 7/23/93, W, 51-43

### Cleveland/Las Vegas/New Jersey Gladiators (9-3, 5-1, 4-2, .750)

@, 7/20/02, W, 53-45 2/9/03, W, 46-42 5/25/03, W, 69-26 @, 3/14/04, L, 64-65 OT 4/10/04, W, 80-63 3/19/05, L, 63-66 @, 5/22/05, W, 49-42 @, 3/17/06, W, 47-33 5/5/06, W, 75-28 3/23/07, W, 68-41 @, 6/3/07, W, 41-20 @, 4/3/10, L, 61-56

### Cleveland Thunderbolts (4-0, 2-0, 2-0, 1.000)

@, 5/28/93, W, 30-20 7/10/93, W, 34-14 5/28/94, W, 64-40 @, 6/4/94, W, 41-33

#### Colorado Crush (3-5, 2-2, 1-3, .375)

3/16/03, W, 72-45 @, 5/18/03, W, 59-48 @, 3/27/04, L, 46-54 6/13/04, W, 45-41 2/19/05, L, 69-74 @, 5/12/06, L, 35-59 @, 3/16/07, L, 54-56 6/17/08, L, 55-62

### Columbus/Buffalo Destroyers (5-2, 4-0, 1-2, .714)

7/27/00, W, 41-34 5/26/01, W, 50-14 @, 6/28/02, W, 69-42 @, 2/14/03, L, 45-49 3/5/04, W, 65-42 4/8/05, W, 70-53 @, 2/24/06, L, 26-42 4/16/10, L, 70-56 @, 7/10/10, L, 55-50

### Connecticut Coyotes (1-0, 1-0, 0-0, 1.000)

7/13/96, W, 51-45

### Dallas Desperados (3-3, 1-2, 2-1, .500)

@, 5/18/02, W, 53-30 6/16/02, L, 33-36 3/2/03, L, 64-65 OT 4/18/04, W, 71-48 @, 4/28/06, L, 46-54 @, 5/17/08, W, 55-54

#### Dallas Texans (3-1, 2-0, 1-1, .750)

7/3/92, W, 42-35 @, 8/1/92, L, 20-33 @, 6/18/93, W, 43-30 7/3/93, W, 73-45

#### **Detroit Drive (0-3, 0-1, 0-2, .000)**

5/15/93, L, 29-49 @, 7/30/93, L, 32-42 @, 8/14/93, L, 34-38

#### **Detroit Fury (3-1, 2-1, 1-0, .750)**

7/28/01, W, 52-44 3/7/03, W, 51-41 2/13/04, L, 31-48 @, 5/15/04, W, 57-33

#### Florida Bobcats (4-1, 3-1, 1-0, .800)

5/25/96, W, 53-47 @, 5/31/97, W, 48-25 (Game played in Los Angeles, CA) 6/21/97, W, 58-41 5/30/98, L, 54-61 7/12/99, W, 50-40

#### Georgia Force (2-2, 1-1, 1-1, .500)

@, 5/10/02, W, 51-40 @, 2/12/05, L, 47-61 3/3/07, L, 65-69 4/26/08, W, 66-61

### Grand Rapids Rampage (5-3, 1-2, 4-1, .625)

@, 7/2/98, W, 69-27 5/31/02, L, 53-71 @, 4/19/03, W, 82-81 OT @, 4/19/04, W, 51-41 @, 1/28/05, W, 58-38 @, 4/23/06, L, 42-45 5/24/08, W, 52-48 6/30/08, L, 41-48

### Houston ThunderBears (6-0, 3-0, 3-0, 1.000)

@, 5/22/98, W, 58-57 8/7/98, W, 50-36 5/29/99, W, 56-47 @, 6/4/99, W, 45-38 OT 5/5/01, W, 53-38 @, 6/30/01, W, 77-67 (Game played in

Salt Lake City, UT)

### Indiana/Albany Firebirds (9-6, 3-1, 6-5, .600)

@, 5/30/92, L, 35-62

@, 6/5/93, W, 54-50

@, 7/23/94, L, 33-39

@, 8/27/94, W, 40-33

5/19/95, W, 45-35

7/26/97, W, 77-60

@, 7/13/98, L, 34-58

@, 5/22/99, L, 54-59

@, 8/14/99, L, 47-73

@, 5/20/00, W, 59-35

@, 8/5/00, W, 53-50

5/20/01, L, 37-43

6/22/02, W, 34-21

@, 2/23/03, W, 62-54

@, 4/25/04, W, 46-43

### Iowa/New York Dragons/Iowa Barnstormers (7-8, 5-4, 2-4, .466)

6/10/95, L, 54-62

8/13/95, L, 52-56

8/25/97, W, 55-33

@, 5/3/98, W, 61-40

5/8/99, W, 58-39

4/15/00, W, 56-48

@, 7/22/00, W, 58-50

@, 6/36/01, L, 41-59

7/14/01, L, 55-62

2/29/04, W, 53-41

@, 2/27/05, L, 37-61

@, 4/28/07, L, 45-67

3/21/08, W, 62-33

@, 5/21/10, L, 52-48

7/30/10, L, 67-47

### Jacksonville Sharks (1-0, 0-0, 1-0, 1.00)

@, 6/26/10, W, 66-50

### Kansas City Brigade (1-1, 0-0, 1-1, .500)

@, 3/30/07, L, 61-62 OT

@, 6/08/08, 73-34

#### Las Vegas Sting (3-1, 2-0, 1-1, .750)

@, 7/2/94, W, 50-7

8/12/94, W, 51-46

5/27/95, W, 72-69

@, 7/29/95, L, 46-60

### Los Angeles Avengers (10-10, 4-6, 6-4, .500)

5/11/00, W, 55-28

@, 6/10/00, W, 54-51

@, 4/27/01, W, 49-21

6/23/01, L, 48-54

4/27/02, W, 63-59

@, 7/6/02, W, 52-46 OT

@, 4/13/03, W, 82-76 OT

5/4/03, L, 49-63

@, 6/1/03, W, 70-63

2/2/04, L, 32-51

@, 5/1/04, W, 42-38

6/6/04, W, 59-42

3/6/05, L, 29-33

@, 4/30/05, L, 56-59

@, 1/29/06, L, 31-40

3/24/06, W, 58-45

@, 4/6/07, L, 45-64

6/11/07, L, 52-55

3/10/08, L, 33-65

5/03/08, L, 59-66

### Massachusetts Marauders (1-0, 1-0, 0-0, 1.000)

6/11/94, W, 37-35

### Memphis Pharaohs (2-0, 0-0, 2-0, 1.000)

@, 6/2/95, W, 48-33

@, 6/15/96, W, 45-37

#### Miami Hooters (2-1, 2-0, 0-1, .667)

7/9/94, W, 41-26

@, 7/15/94, L, 52-66

7/22/95, W, 52-29

#### Milwaukee Mustangs

(7-2, 6-0, 1-2, .778)

@, 7/7/95, L, 53-66 6/1/96, W, 51-44 @, 6/27/97, W, 47-40 7/12/97, W, 56-44 8/9/97, W, 46-29 5/16/98, W, 62-61

@, 7/24/99, L, 28-31 5/27/00, W, 64-49

7/20/01, W, 64-47

#### Milwaukee Iron (1-0, 1-0, 0-0, 1.00)

6/5/10, W, 68-67

### Minnesota Fighting Pike (1-0, 0-0, 1-0, 1.000)

@, 6/7/96, W, 59-27

#### Nashville Kats (5-3, 3-2, 2-1, .625)

@, 7/6/97, L, 49-56 8/2/98, W, 59-55 @, 6/25/99, W, 65-64 OT 8/7/99, W, 34-30 5/6/00, L, 46-66 @, 3/26/05, W, 48-35 3/4/06, W, 51-49 4/14/07, L, 36-62

### New England Sea Wolves (2-0, 1-0, 1-0, 1.000)

7/18/99, W, 66-40 @, 7/13/00, W, 60-28

### New Jersey Red Dogs (2-1, 1-0, 1-1, .667)

@, 7/26/98, L, 57-64 OT 4/23/99, W, 62-54 @, 4/21/00, W, 48-41

### New Orleans Night (1-0, 1-0, 0-0, 1.000)

6/20/92, W, 23-15

#### New Orleans VooDoo (0-2, 0-2, 0-0, .000)

3/18/04, L, 45-49 4/18/08, L, 36-60

#### New York CityHawks

**(2-0, 2-0, 0-0, 1.000)** 7/31/97, W, 38-36

7/16/98, W, 62-34

### Oklahoma Wranglers (4-0, 2-0, 2-0, 1.000)

6/15/00, W, 42-28 @, 7/3/00, W, 56-29 @, 5/12/01, W, 50-42 6/9/01, W, 69-27

### Oklahoma City Yard Dawgz (1-0, 1-0, 0-1, 1.00)

6/11/10, W, 56-55

#### Orlando Predators (8-8, 4-4, 4-4, .500)

@, 7/17/92, L, 21-71 @, 7/16/93, L, 34-48 5/20/94, L, 28-38 @, 8/6/94, L, 21-46 @, 9/2/94, W, 36-31 @, 7/1/95, W, 49-48 4/27/96, W, 55-52 8/10/96, W, 65-48 @, 5/9/97, W, 32-31 6/20/98, L, 40-42 8/15/98, L, 33-38 @, 8/13/00, L, 44-56 4/6/03, W, 62-36 2/3/05, L, 40-51 3/10/06, W, 60-57

### Portland Forest Dragons (4-1, 1-1, 3-0, .800)

@, 6/13/97, W, 49-30 @, 6/12/98, W, 58-30 6/28/98, W, 62-52

@, 5/31/08, W, 60-53

@, 7/2/99, W, 45-40 8/1/99, L, 35-55

**Sacramento Attack** (1-1, 1-0, 0-1, .500) 6/13/92, W, 51-36 @, 6/26/92, L, 16-35

San Antonio Force (1-1, 1-0, 0-1, .500) @, 6/6/92, L, 29-43 7/25/92, W, 54-31

San Jose SaberCats (14-19, 7-7, 7-12, .424)

@, 5/12/95, W, 43-37 OT @, 8/6/95, W, 41-40 5/4/96, W, 61-59 @, 8/2/96, L, 29-30 5/24/97, W, 59-50 @, 6/9/97, W, 59-22 @, 5/9/98, W, 62-43 6/6/98, W, 48/26 @, 5/15/99, L, 50-54 6/12/99, W, 75-37 @, 4/29/00, W, 51-42 6/1/00, L, 34-55 @, 4/21/01, L, 37-48 7/6/01, L, 63-73 @, 8/4/01, L, 49-68 @, 4/20/02, L, 51-52 7/12/02, W, 59-52 @, 8/18/02, L, 14-52 2/2/03, L, 28-49 @, 3/23/03, L, 58-59 @, 6/8/03, W, 66-49 5/9/04, W, 58-41 @, 5/30/04, W, 50-43 6/27/04, L, 62-69

5/5/07, L, 49-56 @, 6/16/07, L, 26-66 @, 3/15/08, L, 43-63 5/09/08, L, 42-63

Spokane Shock (0-3, 0-1, 0-2, .000)

5/07/10, L, 63-56 @, 7/02/10, L, 37-36 @, 8/06/10, L, 57-49

St. Louis Stampede (1-1, 1-1, 0-0, .500) 7/15/95, L, 46-56 6/28/96, W, 64-57

Tampa Bay Storm (5-10, 2-3, 3-9, .333)

7/11/92, L, 28-59 6/12/93, L, 33-63 7/30/94, W, 48-21 @, 7/27/96, L, 48-69 @, 8/16/96, L, 54-55 5/3/97, L, 30-42 8/16/97, W, 49-46 OT @, 6/19/99, W, 60-41 @, 6/15/01, W, 55-49 OT @, 3/28/03, L, 39-68 @, 6/22/03, L, 29-43 @, 3/13/05, L, 56-59 @, 5/18/07, L, 50-59 @, 4/13/08, W, 63-62 @, 5/01/10, L, 62-61

Texas Terror (1-0, 0-0, 1-0, 1.000) @, 7/3/96, W, 74-58

**Toronto Phantoms** (1-0, 1-0, 0-0, 1.000) 5/4/2002, W, 58-47

Tulsa Talons (1-0, 1-0, 0-0, 1.000) 4/23/10, W, 77-76 @, 7/24/10, W, 61-51

@, 4/3/05, L, 27-48 5/14/05, W, 54-44

@, 4/2/06, L, 49-61

@, 5/27/06, L, 48-62

2/12/06, L, 50-58

Utah Blaze (6-3, 3-2, 3-1, .667)

2/18/06, W, 45-38 @, 4/7/06, W, 64-52 5/20/06, W, 57-34 3/10/07, L, 71-75 @, 4/20/07, W, 83-69 @, 3/01/08, W, 63-62 6/21/08, L, 45-62 @, 5/28/10, W, 83-58 7/16/10, W, 48-20

### POSTSEASON GAMES

#### 1993

Divisional Round – August 8 @ Arizona 56, Charlotte 49 Conference Finals – August 14 @ Detroit 38, Arizona 34

#### 1994

Divisional Round – August 18 @ Arizona 53, Charlotte 24 Conference Finals – August 27 Arizona 40, @ Albany 33 ArenaBowl – September 2 Arizona 36, @ Orlando 31

#### 1995

Divisional Round – August 13 Iowa 56, @ Arizona 52

#### 1996

Divisional Round – August 10 @ Arizona 65, Orlando 48 Conference Finals – August 16 @ Tampa Bay 55, Arizona 54

#### 1997

Divisional Round – August 9 @ Arizona 46, Milwaukee 29 Conference Finals – August 16 @ Arizona 49, Tampa Bay 46 ArenaBowl – August 25 @ Arizona 55, Iowa 33

#### 1998

Divisional Round – August 7 @ Arizona 50, Houston 36 Conference Finals – August 15 Orlando 38, @ Arizona 33

#### 1999

Divisional Round – August 7 @ Arizona 34, Nashville 30 Conference Finals – August 14 @ Albany 73, Arizona 47

#### 2000

Wild Card Round – July 27 @ Arizona 41, Buffalo 34 Divisional Round – August 5 Arizona 53, @ Albany 50 Conference Finals – August 13 @ Orlando 56, Arizona 44

#### 2001

Wild Card Round – July 28 @ Arizona 52, Detroit 44 Divisional Round – August 4 @ San Jose 68, Arizona 49

#### 2002

Divisional Round – August 4 @ Arizona 61, Carolina 59 Conference Finals – August 11 @ Arizona 56, Chicago 35 ArenaBowl – August 18 @ San Jose 52, Arizona 14

### POSTSEASON GAMES

#### 2003

Wild Card Round – May 25 @ Arizona 69, Las Vegas 26 Divisional Round - June 1 Arizona 70, @ Los Angeles 63 Conference Finals – June 8 Arizona 66, @ San Jose 49 ArenaBowl – June 22 @ Tampa Bay 43, Arizona 29

#### 2004

Divisional Round - June 6 @ Arizona 59, Los Angeles 42 Conference Finals - June 13 @ Arizona 45, Colorado 41 ArenaBowl - June 27 San Jose 69, @ Arizona 62

#### 2006

Wild Card Round - May 20 @ Arizona 57, Utah 34 Divisional Round - May 27 @ San Jose 62, Arizona 48

#### 2008

Wild Card Round - June 30 @ Arizona 41, Grand Rapids 48

#### 2010

Wild Card Round - August 8 @ Spokane 57, Arizona 49

### REGULAR SEASON RECORDS

#### INDIVIDUAL SEASON GAME RECORDS Rushing

Most rushing attempts in a game: 11, twice, last time by Bo Kelly vs. Las Vegas,

Most rushing yards gained in a game: 50 by Andy Coviello at Dallas, 8/1/92

Most rushing touchdowns in a game: 3, five times, last time by Chris Robinson vs. Grand Rapids, 5/24/08

Longest run from scrimmage in a game: 40 yards, two times, last time by Andy Coviello at Dallas, 8/1/92

#### **Passing**

Most pass attempts in a game: 54, three times, last time by Nick Davila vs. Chicago, 4/16/10

Most pass completions in a game: 37 by Sherdrick Bonner at Los Angeles, 4/13/03 Highest pass completion percentage in a game (minimum 20 attempts): 88% by Sherdrick Bonner vs. CHICAGO, 5/6/05 (22-25)

Most net yards passing in a game: 470, by Sherdrick Bonner at Los Angeles, 4/13/03 Most interceptions thrown in a game: 6, by Sherdrick Bonner at New York, 2/27/05 Longest pass completion in a game: 49 yards by Donnie Davis vs. San Jose, 6/12/99 Most touchdown passes in a game: 9, six times, last time by Nick Davila vs. Bossier-Shreveport, 6/19/10

#### Receiving

Most pass receptions in a game: 19 by Hunkie Cooper vs. Tampa Bay, 6/12/93 Most yards receiving in a game: 244 by Calvin Schexnayder vs. Albany, 7/26/97 Most touchdowns receiving in a game: 7 three times, last time by Rod Windsor vs.

Bossier-Shreveport, 6/19/10

Longest reception in a game: 49 yards by Randy Gatewood from Donnie Davis vs. San

Jose, 6/12/99

#### **Miscellaneous**

Most yards total offense in a game: 470 by Sherdrick Bonner at Los Angeles, 4/13/03 Most all-purpose yards in a game: 388 by Hunkie Cooper vs. Cincinnati, 7/23/93, (175 kickoff return, 50 field goal return, 158 receiving, 5 rushing)

Most points scoring in a game: 42, two times, last time by Rod Windsor vs. Bossier-Shreveport, 6/19/10

#### Returns

Longest field goal return in a game: 57 yards, by Hunkie Cooper vs. Iowa, 5/8/99 Most field goal returns in a game: 4, two times, last time by Calvin Schexnayder at Cleveland, 6/4/94

Most field goal return yardage in a game: 107 by Calvin Schexnayder at Cleveland, 6/4/94

Longest kickoff return in a game: 59, Chris Horn vs. Detroit, 3/7/03 Most kickoff returns in a game: 10 by Chris Horn vs. Grand Rapids, 5/31/02 Most kickoff return yardage in a game: 250 by Chris Horn vs. Grand Rapids, 5/31/02 Most kickoff returns for a touchdown in a game: 2, by Darrell Jones vs. Orlando, 3/10/06

Most combined returns in a game: 11 by Hunkie Cooper vs. Iowa, 6/24/95 Most combined return yards in a game: 256 by Hunkie Cooper vs. Iowa, 6/24/95

#### **Kicking**

Most field goal attempts in a game: 6 by Luis Zendejas at Cleveland, 5/28/93 Most field goals in a game: 3, nine times, last time by Bjorn Nittmo at Iowa, 7/22/00 Longest field goal in a game: 58 yards, two times, last time by Trey Weir at Texas, 7/3/96

Most 2 pt attempts in a game: 4 by Luis Zendejas at Cleveland, 6/4/94 Most 2 pts made in a game: 2 by Luis Zendejas at Cleveland, 6/4/94 Most PAT attempts in a game: 12, by Fabrizio Scaccia at Utah, 5/28/10 Most PATs in a game: 11 by Fabrizio Scaccia vs. Utah, 5/28/10

#### **Defense**

Most tackles in a game: 15, by Richard Holt vs. Las Vegas, 8/12/94 Most solo tackles in a game: 12, by Brad Clark at Orlando, 7/1/95 Most tackle assists in a game: 7, twice, last time by Keyuo Craver, 6/11/07 Most sacks in a game: 3, by Wendall Gaines vs. Los Angeles, 3/10/08

Most yards for loss in a game: 21, by John Bankhead vs. Cleveland, 5/28/94

Most forced fumbles in a game: 2, four times, last time by Wendall Gaines at Las Vegas, 6/3/07

Most fumble recoveries in a game: 2, four times, last time by Bob McMillen vs. Carolina, 7/8/00

Most pass deflections in a game: 7, by Cecil Doggette vs. Los Angeles, 5/11/00 Most interceptions in a game: 3, three times, last time by Jerrick Bledsoe vs. Toronto, 5/4/02

Most interception return yards in a game: 58, Randy Gatewood vs. Las Vegas, 2/9/03 Most touchdowns on interception returns in a game: 1, 22, last time by Terrance Joseph at Kansas City, 6/8/08

### TEAM SINGLE GAME RECORDS Rushing

Most rushing attempts in a game: 23 vs. Grand Rapids, 5/24/08 Most yards gained rushing in a game: 94 at Grand Rapids, 7/2/98 Most touchdowns rushing in a game: 5 vs. Grand Rapids, 5/24/08

#### **Passing**

Most pass attempts in a game: 56 at Nashville, 6/25/99

Most pass completions in a game: 38 at Los Angeles, 4/13/03 Most passes had intercepted in a game: 6 at New York, 2/27/05 Most yards passing in a game: 475 at Los Angeles, 4/13/03

Most touchdown passes in a game: 11 vs. Bossier-Shreveport, 6/19/10

#### Offense

Most net yards total offense in a game: 497 at Los Angeles, 4/13/03 (475 passing, 22 rushing)

Most all-purpose yards in a game: 665 at Los Angeles, 4/13/03 (475 passing, 22 rushing, 168 return)

Most first downs in a game: 31, twice, last time vs. Georgia, 3/3/07

Most first downs rushing in a game: 6, vs. Utah, 3/10/07

Most first downs passing in a game: 28, twice, last time vs. Colorado, 2/19/05

Most first downs by penalty in a game: 7 vs. Los Angeles, 4/27/02

Most fumbles in a game: 7 at Miami, 6/5/93

Most fumbles lost in a game: 4, vs. Nashville, 4/14/07 Most penalties in a game: 17 at Buffalo, 6/28/02

Most penalty yards in a game: 119 at Buffalo, 6/28/02

#### **Defense**

Most tackles in a game: 51 at San Jose, 6/9/97 Most sacks in a game: 4 vs. Los Angeles, 3/6/05

Most interceptions in a game: 5, three times, vs. Buffalo, 5/26/01 Most yards interception returns in a game: 102 vs. Las Vegas, 2/9/03

#### **Kicking**

Most field goals attempted in a game: 6 at Cleveland, 5/28/93

Most field goals made in a game: 3, nine times, last time at Iowa, 7//22/00

Most kickoff returns in a game: 11 vs. Grand Rapids, 5/31/02

Most kickoff return yards in a game: 290 vs. Grand Rapids, 5/31/00

Most kickoff returns for a touchdown in a game: 3 vs. Orlando, 3/10/06

Most missed field goal returns in a game: 4, two times, last time at Cleveland, 6/4/94

Most missed field goal return yards in a game: 107 at Cleveland, 6/4/94

#### **Miscellaneous**

Best possession time in a game: 53:48 vs. Milwaukee, 6/5/10

Best third-down percentage in a game: 1.000 (1 out of 1), at Utah, 4/20/07

Best fourth-down percentage in a game: 1.000, (4 out of 4), @ Spokane, 7/2/10

Most combined points scored in a game: 163 at Grand Rapids, 4/19/03

Most points scored in a game: 83, two times, last time @ Utah 5/28/10

Most points allowed in a game: 81 at Grand Rapids, 4/19/03

Most points scored in a half: 49 at Kansas City, 6/8/08

Most points allowed in a half: 48, twice, last time at Utah, 4/20/07

Most points scored in a quarter: 36 at Kansas City (second quarter), 6/8/08

Most points allowed in a quarter: 35 vs. Tampa Bay (fourth quarter), 6/12/93

Most touchdowns scored in a game: 12, two times, last time @ Utah, 5/28/10

Largest margin of victory: 47 points vs. Las Vegas, 5/5/06

### INDIVIDUAL SINGLE SEASON RECORDS Rushing

Most rushing touchdowns in a season: 15 by Bo Kelly (1996)

Most rushing attempts in a season: 81 by Bo Kelly (2007)

Most rushing yards gained in a season: 222 by Bo Kelly (2007)

#### **Passing**

Highest pass completion percentage in a season: 67.3% by Nick Davila (2010)

Most passes attempted in a season: 617 by Nick Davila (2010)

Most passes completed in a season: 415 by Nick Davila (2010)

Most passing yards gained in a season: 4,858 by Nick Davila (2010)

Most touchdown passes in a season: 102 by Nick Davila (2010)

#### **Pass Receiving**

Most pass receptions in a season: 193 by Rod Windsor (2010)

Most pass receiving yards in a season: 2,372 by Rod Windsor (2010)

Most pass receiving touchdowns in a season: 47 by Rod Windsor (2010)

#### **Pass Interceptions**

Most interceptions in a season: 9 by Randy Gatewood (2003)

Most yards gained by interceptions in a season: 119 by Randy Gatewood (2003)

#### **Total Offense**

Most kickoff returns in a season: 60 by Hunkie Cooper (2000)

Most kickoff returns in a season: 60 by Terrance Sanders (2010) tied Most yards gained on kickoff returns: 1,365 by Hunkie Cooper (2000)

Most missed field goal returns in a season: 17 by Hunkie Cooper (1993)

Most yards gained on missed field goal returns: 359 by Hunkie Cooper (1993)

Most yards gained on combined returns in a season: 1,491 by Hunkie Cooper (2000)

Most combined returns for touchdowns in a season: 5 by Hunkie Cooper (1995)

Most points in a season: 328 by Rod Windsor (2010)

Most non-kicking points in a season: 278 by Siaha Burley (2005)

Most touchdowns in a season: 54 by Rod Windsor (2010)

#### **Kicking Game**

Most field goals made in a season: 13 by Bjorn Nittmo (2000)

Most field goals attempted in a season: 29 by Luis Zendejas (1992, 1993)

Most blocked kicks in a season: 4 by Wendall Gaines (2004)

#### **Defense**

Most passes deflected in a season: 23 by Cecil Doggette (2000) Most fumbles recovered in a season: 4 by Nathan LaDuke (1992)

Most total tackles in a season: 113 by Keyuo Craver (2007) Most solo tackles in a season: 97 by Keyuo Craver (2007) Most tackle assists in a season: 32 by Keyuo Craver (2007)

Most sacks in a season: 8 by Bryan Henderson (2004)

Most safeties in a season: 2, nineteen players

#### TEAM SINGLE SEASON RECORDS Rushing

Net yards rushing: 449 (1999)

Highest average rushing yards per game: 32.1 (1999)

Highest average yards per rush: 3.4 (1999)

Most fumbles: 24 (2008) Most fumbles lost: 16 (1997)

#### Passing

Most net yards passing: 5,019 (2010)

Highest average passing yards per game: 290.7(2007)

Most passes attempted: 639 (2010) Most passes completed: 428 (2010)

Highest percentage of passes completed: 67% (2010)

Most passes intercepted: 23 (2008) Least passes intercepted: 7 (1997)

#### **Total Offense**

Most first downs: 338 (2007)

Most total net yards: 5,179 (2010)

Highest average yards per game: 312.2 (2007)

Highest third down conversion percentage: 61.9% (1998)

Highest total points scored: 957 (2010)

Highest average points per game: 57.3 (2003)

Most 1-point PAT attempted: 125 (2003)

Most 1-point PAT made: 111 (2003)

Most 2-point PAT attempted: 8 (1995, 1999)

Most 2-point PAT made: 5 (1999)

Most 2-point Conversions attempted: 17 (2008)

Most 2-point Conversions made: 10 (2008)

#### **Kicking Game**

Most missed field goal returns: 23 (1994) Most field goal return vardage: 476 (1994)

Most kickoff returns: 102 (2008)

Most kickoff return yardage: 1,767 (2008)

Most combined returns: 108 (2008)

Most combined return yardage: 1871 (2008)

Most field goals attempted: 32 (1993) Most field goals made: 14 (1994)

#### Miscellaneous

Most sacks: 20 (2010)

Most times sacked: 35 (1992)

Most yards lost attempting to pass: 193 (1992)

Most penalties against: 149 (2005) Most yards penalized: 924 (2005)

Most safeties: 3 (1996)

Most Consecutive quarters without allowing a point: 3, four times, last time @ Las Ve-

gas, 6/3/07 (3rd and 4th quarters) and vs. Los Angeles, 6/11/07 (1st quarter)

PASSING	G		69	Sherdrick Bonner	1999
Yards			67	Sherdrick Bonner	1997
4,858	Nick Davila	2010	65	Sherdrick Bonner	1996
4,036	Sherdrick Bonner	2007			
3,991	Sherdrick Bonner	2006	Intercep	otions	
3,833	Sherdrick Bonner	2004	18	Nick Davila	2010
3,692	Sherdrick Bonner	2003	16	Sherdrick Bonner	2006
3,690	Sherdrick Bonner	1996	15	Paul Justin	1993
3,571	Sherdrick Bonner	1998	13	Sherdrick Bonner	2007
3,454	Sherdrick Bonner	2000	13	Sherdrick Bonner	1996
3,331	Sherdrick Bonner	1997	12	Sherdrick Bonner	1994
3,219	Sherdrick Bonner	2002	11	Gene Johnson	1992
			11	Jeff Smoker	2008
Complet	ions		10	Sherdrick Bonner	2005
415	Nick Davila	2010			
347	Sherdrick Bonner	2004	RECEIV:	ING	
316	Sherdrick Bonner	2007	Yards		
295	Sherdrick Bonner	2006	2,372	Rod Windsor	2010
295	Sherdrick Bonner	1998	1,982	Calvin Schexnayder	1998
288	Sherdrick Bonner	2003	1,542	Siaha Burley	2005
286	Sherdrick Bonner	1996	1,513	Calvin Schexnayder	1997
277	Sherdrick Bonner	2000	1,466	Trandon Harvey	2008
270	Sherdrick Bonner	2002	1,412	Trandon Harvey	2007
			1,344	Siaha Burley	2008
Attempt	S		1,324	JJ McKelvey	2010
617	Nick Davila	2010	1,324	Chris Horn	2002
534	Sherdrick Bonner	2004	1,214	Hunkie Cooper	1993
508	Sherdrick Bonner	2006	1,201	Siaha Burley	2004
498	Sherdrick Bonner	2007	1,175	Randy Gatewood	2006
473	Sherdrick Bonner	2000	1,152	Calvin Schexnayder	1996
462	Sherdrick Bonner	1996	1,057	Randy Gatewood	2005
451	Sherdrick Bonner	1998	1,041	Hunkie Cooper	1995
439	Sherdrick Bonner	2002	1,036	Hunkie Cooper	1996
430	Sherdrick Bonner	2003			
404	Paul Justin	1993	Reception		
			193	Rod Windsor	2010
Touchdo	owns		136	Calvin Schexnayder	1998
102	Nick Davila	2010	119	JJ McKelvey	2010
88	Sherdrick Bonner	2003	117	Siaha Burley	2005
83	Sherdrick Bonner	2007	114	Siaha Burley	2008
83	Sherdrick Bonner	2006	110	Trandon Harvey	2008
77	Sherdrick Bonner	2004	103	Siaha Burley	2004
72	Sherdrick Bonner	2000	101	Trandon Harvey	2007
70	Sherdrick Bonner	1998	101	Chris Horn	2002

93	Calvin Schexnayder	1997	14.9	Randy Gatewood	2002
91	Hunkie Cooper ´	1993	14.9	Maurice Bryant	2000
90	Hunkie Cooper	1996	14.7	Eddie Goines	1999
89	Randy Gatewood	2006	14.6	Calvin Schexnayder	1998
84	Hunkie Cooper	1995	14.5	Atnaf Harris	2007
82	Calvin Schexnayder	1996	14.5	Damien Groce	2006
82	Randy Gatewood	2005	14.4	Hunkie Cooper	1994
74	Jeremiah Pope	2007	14.4	Randy Gatewood	1997
71	Hunkie Cooper	2000	14.0	Trandon Harvey	2007
70	Hunkie Cooper	2003	14.0	Calvin Schexnayder	1996
70	Hunkie Cooper	1999		•	
69	Randy Gatewood	2003	RUSHI	NG	
68	Calvin Schexnayder	1999	Yards		
68	Randy Gatewood	1999	222	Bo Kelly	2007
65	Maurice Bryant	2001	197	Bo Kelly	2003
62	Randy Gatewood	1997	180	Bob McMillen	1999
62	Randy Gatewood	2004	171	Bo Kelly	2001
	•		161	Bo Kelly	1996
Touchd	owns		148	Bo Kelly	2004
47	Rod Windsor	2010	143	Bob McMillen	2000
45	Siaha Burley	2005	142	Bo Kelly	2002
44	Calvin Schexnayder	1998	136	Chris Robinson	2008
39	JJ McKelvey	2010	131	Brian Easter	1997
35	Randy Gatewood	2006	128	Bo Kelly	1997
33	Siaha Burley	2008	124	Andy Coviello	1992
32	Randy Gatewood	2003	114	Craig Barr	1994
30	Trandon Harvey	2007	107	Tracey Mao	1995
29	Calvin Schexnayder	1997			
29	Chris Horn	2002	Rushes	5	
28	Trandon Harvey	2008	81	Bo Kelly	2007
24	Jeremiah Pope	2007	63	Bo Kelly	1996
24	Siaha Burley	2004	51	Bob McMillen	2000
23	Calvin Schexnayder	2001	50	Bo Kelly	2003
22	Randy Gatewood	2000	49	Bo Kelly	2004
21	Damien Groce	2006	45	Bo Kelly	2002
20	Randy Gatewood	1997	45	Bo Kelly	2001
			44	Bo Kelly	1997
Average	e (Minimum 20 Recept	ions)	43	Bob McMillen	1999
19.6	Cedric Tillman	1993	42	Brian Easter	1997
18.1	Herb Duncan	1995	42	Bo Kelly	2006
16.3	Calvin Schexnayder	1997			
16.2	Muhammad Oliver	2001	Toucho		
15.9	Calvin Schexnayder	2001	15	Bo Kelly	1996
15.2	Curtis Fagan	2006	13	Bo Kelly	2007
			9	Sherdrick Bonner	2004

9	Chris Robinson	2008	65	Hunkie Cooper	2000
9	Bo Kelly	2004	63	Hunkie Cooper	1999
9	Bo Kelly	2001	60	Terrance Sanders	2010
9	Bo Kelly	1997	58	Hunkie Cooper	1997
8	Bo Kelly	2002	57	Darrell Jones	2007
8	Bob McMillen	1999	56	Chris Horn	2002
O	DOB MEMILEN	1999	55	Hunkie Cooper	2001
Average	(Minimum 10 Attempt	·c)	54	Hunkie Cooper	1996
5.3	Johnathan Ingram	. <b>5)</b> 2008	51	Siaha Burley	2005
4.5	Donnie Davis	1999	31	Sidila Bariey	2003
			Touchdo	wne	
4.3	Hunkie Cooper	1999	5	Hunkie Cooper	1995
4.2	Bob McMillen	1999	4	Hunkie Cooper	2000
4.1	Rod Windsor	2010	4	•	2008
3.9	Bo Kelly	2003	<del>1</del>	Trandon Harvey	1998
3.9	Andy Coviello	1992	3 3	Hunkie Cooper	
3.8	Bo Kelly	2001	3	Tom Pace	2005
3.6	Chris Horn	2002	<b>A</b>	(Minimum F Datuma)	
3.6	Chris Robinson	2008	_	(Minimum 5 Returns)	2006
3.5	Brian Easter	1998	24.38	Jones, Darrell	2006
3.5	Jody Reinoehl	1993	23.58	Horn, Chris	2001
3.3	Bob McMillen	1998	22.94	Cooper, Hunkie	2000
3.3	Tracey Mao	1994	22.57	Horn, Chris	2003
3.2	Johnie Kirton	2010	22.41	Schexnayder, Calvin	1994
3.2	Asi Faoa	2007	22.40	Richmond, Micha	1993
3.2	Bo Kelly	2002	21.76	Burley, Siaha	2004
3.2	Bo Kelly	1998	21.57	Cooper, Hunkie	1999
3.1	Brian Easter	1997	21.26	Cooper, Hunkie	1995
·-			20.73	Horn, Chris	2002
TOTAL R	ETURNS				
<b>Total Ya</b>			KICKING		
1,491	Hunkie Cooper	2000	Total Po		
,	Hunkie Cooper	1993	125	Bjorn Nittmo	2000
1,382	Hunkie Cooper	1995	118	Gary Kral	2006
1,359	Hunkie Cooper	1999	113	Anthony Brenner	1997
1,161	Chris Horn	2002	112	Nelson Garner	2003
1,101	Hunkie Cooper	1997	111	Nelson Garner	2004
	Terrance Sanders	2010	105	Ignacio Brache	2001
1,082	Darrell Jones	2010			
1,063			Field Go	als Attempted	
1,038	Chris Horn	2003	29	Luis Zendejas	1993
1,002	Hunkie Cooper	1996	29	Luis Zendejas	1992
D - 4			28	Gary Kral	2006
Returns	Harabia Can	1002	25	Bjorn Nittmo	2000
69	Hunkie Cooper	1993	23	Anthony Brenner	1997
65	Hunkie Cooper	1995	20	Luis Zendejas	1995
				<b>.</b>	

20	Trey Weir	1996			
20	Richard DeFelice	1999	55.5	Clarence Lawson	2006
			54	Cecil Doggett	1999
Field Go	oals Made		53	Joseph Todd	2006
13	Bjorn Nittmo	2000	53	Aric Williams	2008
12	Anthony Brenner	1997	51.5	Ricky Parker	2002
12	Luis Zendejas	1993	50.5 50	Richard Holt	1994 1998
11	Luis Zendejas	1994	30	Cecil Doggette	1996
10	Ignacio Brache	2001	Solo Ta	ackles	
10	Gary Kral	2006	97	Keyuo Craver	2007
			84	Clarence Lawson	2005
	int Extra Points	2002	78	Cedric Walker	1997
88	Nelson Garner	2003	77	Terrance Sanders	2010
88 87	Gary Kral	2006	72	Riley Swanson	2010
86	Nelson Garner Bjorn Nittmo	2004 2000	67	Isaiah Trufant	2008
77	Anthony Brenner	1997	59	Randy Gatewood	2006
7 <i>7</i> 76	Eric Houle	2008	58	Terrance Joseph	2005
74	Clay Rush	2007	58	Cecil Doggette	2000
7. 74	Ignacio Brache	2001	57	Milton Vaughn	1996
71	Kyle Pooler	1998	56	Brandon Freeman	2010
	.,		55	Richard Holt	1996
Two Po	int Extra Points		52	Cecil Doggette	2001
3	Luis Zendejas	1994	51	Cecil Doggette	2002
2	Luis Zendejas	1993	51	Cedric Walker	2000
			49 40	Brian Covington	1993
	SIVE STATISTICS		48 48	Randy Gatewood	2005 1999
Total Ta			46 47	Cecil Doggette Clarence Lawson	2006
113	Keyuo Craver	2007	47	Aric Williams	2008
95	Clarence Lawson	2005	46	Kelvin Hunter	2004
93	Terrance Sanders	2010	45	Ricky Parker	2004
93	Cedric Walker	1997	45	Ricky Parker	2002
86 76	Riley Swanson	2010	45	Richard Holt	1994
76 69	Isaiah Trufant Milton Vaughn	2008 1996	44	Joseph Todd	2006
68	Brandon Freeman	2010	42	Jerrick Bledsoe	2001
66	Cecil Doggette	2010	42	Nathan LaDuke	1992
64	Randy Gatewood	2006	40	Keyuo Craver	2008
62	Terrance Joseph	2005			
61	Cecil Doggette	2001		ed Tackles	
61	Cedric Walker	2000	32	Keyuo Craver	2007
58.5	Randy Gatewood	2005	30	Cedric Walker	1997
57.5	Clarence Lawson	2003	27	Grant Steen	2007
57.5	Richard Holt	1996	24	Hunkie Cooper	2004
56	Cecil Doggette	2002	24	Milton Vaughn	1996

22	Clarence Lawson	2005	3	Cedric Walker	1997
21	Hunkie Cooper	1999	3	Steve Stutsman	1993
21	Randy Gatewood	2005	3 3	Hunkie Cooper	2004
21	Bo Kelly	2006			
20	Jeff Ruffin	2007	Sacks		
20	Cecil Doggette	1998	8	Bryan Henderson	2004
20	Cedric Walker	2000	6.5	Anttaj Hawthorne	2010
20	Hunkie Cooper	2001	6	Stacy Evans	2000
18	Kelvin Morris	2010	6	Andy Coviello	1992
18	Cecil Doggette	2001	5.5	Alex Guerrero	2010
18	Cosmo DeMatteo	2006	5.5	Wendall Gaines	2007
18	Chris Horn	2001	5.5	Wendall Gaines	2006
18	Bob McMillen	1997	5	Kelvin Ingram	2000
18	Joseph Todd	2006	4.5	Ron Jones	2010
18	Isaiah Trufant	2008	4	Jeff Ruffin	2007
			4	Bob McMillen	2000
Intercep	otions		4	Corey Brannon	1993
9	Randy Gatewood	2003	4	Arnold Campbell	1993
6	Kelvin Morris	2010	4	Phil Glover	2005
6	Cecil Doggette	1999			
6	Randy Gatewood	1996	Pass De	flections	
5	Randy Gatewood	2005	27	Cecil Doggette	2000
5	Randy Gatewood	1997	26	Joseph Todd	2006
5	Brian Covington	1993	19	Cecil Doggette	1998
5	Cecil Doggette	2001	19	Ricky Parker	2001
4	Riley Swanson	2010	18	Cecil Doggette	2001
4	Terrance Sanders	2010	17	Clarence Lawson	2005
4	Isaiah Trufant	2008	17	Cedric Walker	2000
4	Terrance Joseph	2005	17	Isaiah Trufant	2008
4	Randy Gatewood	2004	16	Cecil Doggette	2002
4	Jerrick Bledsoe	2001	16	Cecil Doggette	1999
4	Ricky Parker	2001	16	Cedric Walker	1997
4	Cecil Doggette	2000	16	Brian Covington	1993
4	Cedric Walker	1999	15	Ricky Parker	2002
4	Cedric Walker	1997	14	Keyuo Craver	2007
4	Bruce Plummer	1997	14	Terrance Joseph	2005
4	Carlos Brooks	1994	14	Clarence Lawson	2006
4	Larry Jones	1995	12	Jerrick Bledsoe	2001
4	Milton Vaughn	1996	11	Chris McKenzie	2008
	_		11	Carlos Brooks	1999
	Recovered		10	Erin Damond	2006
4	Bob McMillen	2000	10	Stacey Evans	1999
4	Nathan LaDuke	1992			
4	Paul Justin	1993	Safeties		
3	Isaiah Trufant	2008	1	By 21 different players	

# CAREER LEADERS

40,980       Sherdrick Bonner 93-98, 00-07       45       Paul Justin       1993         4,858       Nick Davila       2010       43       Aaron Garcia       1995         2,846       Paul Justin       1993         2,720       Donnie Davis       1997-99       Interceptions         2,416       Aaron Garcia       1995       120       Sherdrick Bonner 93-98, 00-07         2,066       Jeff Smoker       2008       18       Nick Davila       2010         2,184       Joe Germaine       2004-05       15       Paul Justin       1993         1,064       Chad May       1000-2001       11       Cone Johnson       1002
2,720       Donnie Davis       1997-99       Interceptions         2,416       Aaron Garcia       1995       120       Sherdrick Bonner 93-98, 00-07         2,066       Jeff Smoker       2008       18       Nick Davila       2010         2,184       Joe Germaine       2004-05       15       Paul Justin       1993
2,416       Aaron Garcia       1995       120       Sherdrick Bonner 93-98, 00-07         2,066       Jeff Smoker       2008       18       Nick Davila       2010         2,184       Joe Germaine       2004-05       15       Paul Justin       1993
2,066       Jeff Smoker       2008       18       Nick Davila       2010         2,184       Joe Germaine       2004-05       15       Paul Justin       1993
2,184 Joe Germaine 2004-05 15 Paul Justin 1993
1 06/1
1,964 Chad May 1999, 2001 11 Gene Johnson 1992
Tompletions 11 Jeff Smoker 2008 Donnie Davis 1997-99
<b>Completions</b> 10 Donnie Davis 1997-99 3,261 Sherdrick Bonner 93-98, 00-07
415 Nick Davila 2010 <b>RECEIVING</b>
231 Donnie Davis 1997-99 <b>Yards</b>
226 Paul Justin 1993 9,009 Randy Gatewood 1996-2007
177 Jeff Smoker 2008 8,599 Hunkie Cooper 1993-2005
175 Aaron Garcia 1995 7,495 C. Schexnayder 1994-99, 2001
173 Joe Germaine 2004-05 4,170 Siaha Burley 2004-05, 08, 10
163 Gene Johnson 1992 3,595 Trandon Harvey 2007-08, 2010
2,381 Cedric Tillman 1992-95, 97-99
Attempts 2,372 Rod Windsor 2010
5,269 Sherdrick Bonner 93-98, 00-07 2,359 Maurice Bryant 2000-03
617 Nick Davila 2010 2,237 Chris Horn 2001-03
404 Paul Justin 1993 1,383 Herb Duncan 1995-98
Donnie Davis 1997-99
301 Gene Johnson 1992 <b>Receptions</b>
294 Jeff Smoker 2008 776 Hunkie Cooper 1993-04
284 Aaron Garcia 1995 689 Randy Gatewood 1996-07
523 C. Schexnayder 1994-99, 2001
Percentage (Minimum 100 Attempts) 341 Siaha Burley 2004-05, 08, 10
67.3 Nick Davila 2010 272 Trandon Harvey 2007-08, 10
63.6 Donnie Davis 1997-99 193 Rod Windsor 2010 62.7 Chad May 1999, 2001 170 Cedric Tillman 1992-95, 97-99
62.7 Chad May 1999, 2001 170 Cedric Tillman 1992-95, 97-99 62.7 Joe Germaine 2004-05 179 Chris Horn 2001-03
62.4 Lang Campbell 2008 177 Maurice Bryant 2000-03
62.0 Matt Sauk 2008 119 JJ McKelvey 2010
61.9 Sherdrick Bonner 93-98, 00-07 97 Herb Duncan 1995-98
61.6 Aaron Garcia 1995
60.2 Jeff Smoker 2008 Average (Minimum 25 Receptions)
14.7 Eddie Goines 1999
<b>Touchdowns</b> 14.5 Atnaf Harris 2007
828 Sherdrick Bonner 93-98, 00-07 14.3 Herb Duncan 1995-98
102 Nick Davila 2010 14.1 C. Schexnayder 94-99, 2001

# CAREER LEADERS

14.0 13.7 13.5 13.3 13.1 12.9 12.8 12.7 12.5	Cedric Tillman 92-95, 97-99 Milton Vaughn 1994-96 Trandon Harvey 2007-08 Maurice Bryant 2000-03 Randy Gatewood Kevin McKenzie 2007 Jeremiah Pope 2006-2007 Roy Hurd 1992-93 Chris Horn 2001-03	151 146 74 69 69 67 40 38 33	Hunkie Cooper 1993-04 Sherdrick Bonner 93-98, 00-07 Brian Easter 1996-98 Andy Coviello 1992-93 Tracey Mao 1994-96 Craig Barr 1993-95 Jody Reinoehl 1993-94 Chris Robinson 2008 Art Greathouse 1992
12.3	Rod Windsor 2010	<b>A</b>	(Minimum 20 Attanes)
12.1	Siaha Burley 2004-05, 08, 10		(Minimum 20 Attempts)
12.1	Trandon Harvey 2010	3.6	Chris Robinson 2008
12.0	Jai Hill 1999-00	3.3	Brian Easter 1996-98
11.1	JJ McKelvey 2010	3.2	Johnie Kirton 2010
11.0	Hunkie Cooper 1993-03	3.0	Bob McMillen 1995-00
11.0	1333 03	2.98	Bo Kelly 1996-99, 01-07
Touchdo	was a	2.6	Phil Glover 2004-05
	_	2.6	Tracey Mao 1994-96
214	,	2.6	Andy Coviello 1992-93
158	C. Schexnayder 1994-99, 2001	2.6	Jody Reinoehl 1993-94
139	Hunkie Cooper 1993-04	2.4	Craig Barr 1993-95
102	Siaha Burley 2004-05	2.4	Terry Samuels 1998
72	Trandon Harvey 2007-08, 2010	2.4	Terry Samuels 1990
L'2	Maurice Bryant 2000-03		
53	•	Tauabda	
50	Chris Horn 2001-03	Touchdo	
50 47	Chris Horn 2001-03 Rod Windsor 2010	81	Bo Kelly 1996-99, 01-07
50	Chris Horn 2001-03 Rod Windsor 2010 JJ McKelvey 2010	81 39	Bo Kelly 1996-99, 01-07 Hunkie Cooper 1993-2005
50 47	Chris Horn 2001-03 Rod Windsor 2010	81 39 36	Bo Kelly 1996-99, 01-07 Hunkie Cooper 1993-2005 Sherdrick Bonner 94-98, 00-07
50 47 39	Chris Horn 2001-03 Rod Windsor 2010 JJ McKelvey 2010	81 39 36 23	Bo Kelly 1996-99, 01-07 Hunkie Cooper 1993-2005 Sherdrick Bonner 94-98, 00-07 Bob McMillen 1995-00
50 47 39 34	Chris Horn 2001-03 Rod Windsor 2010 JJ McKelvey 2010 Cedric Tillman 1992-95, 97-99	81 39 36 23 13	Bo Kelly 1996-99, 01-07 Hunkie Cooper 1993-2005 Sherdrick Bonner 94-98, 00-07 Bob McMillen 1995-00 Brian Easter 1996-98
50 47 39 34	Chris Horn 2001-03 Rod Windsor 2010 JJ McKelvey 2010 Cedric Tillman 1992-95, 97-99 Herb Duncan 1995-98	81 39 36 23 13	Bo Kelly       1996-99, 01-07         Hunkie Cooper       1993-2005         Sherdrick Bonner 94-98, 00-07         Bob McMillen       1995-00         Brian Easter       1996-98         Chris Horn       2001-03
50 47 39 34 29	Chris Horn 2001-03 Rod Windsor 2010 JJ McKelvey 2010 Cedric Tillman 1992-95, 97-99 Herb Duncan 1995-98	81 39 36 23 13	Bo Kelly       1996-99, 01-07         Hunkie Cooper       1993-2005         Sherdrick Bonner 94-98, 00-07         Bob McMillen       1995-00         Brian Easter       1996-98
50 47 39 34 29 <b>RUSHIN</b> <b>Yards</b>	Chris Horn 2001-03 Rod Windsor 2010 JJ McKelvey 2010 Cedric Tillman 1992-95, 97-99 Herb Duncan 1995-98	81 39 36 23 13	Bo Kelly       1996-99, 01-07         Hunkie Cooper       1993-2005         Sherdrick Bonner 94-98, 00-07         Bob McMillen       1995-00         Brian Easter       1996-98         Chris Horn       2001-03
50 47 39 34 29 <b>RUSHIN</b> <b>Yards</b> 1,455	Chris Horn 2001-03 Rod Windsor 2010 JJ McKelvey 2010 Cedric Tillman 1992-95, 97-99 Herb Duncan 1995-98  G  Bo Kelly 1996-99, 01-06	81 39 36 23 13 10	Bo Kelly       1996-99, 01-07         Hunkie Cooper       1993-2005         Sherdrick Bonner 94-98, 00-07         Bob McMillen       1995-00         Brian Easter       1996-98         Chris Horn       2001-03         Chris Robinson       2008
50 47 39 34 29 <b>RUSHIN</b> <b>Yards</b> 1,455 530	Chris Horn 2001-03 Rod Windsor 2010 JJ McKelvey 2010 Cedric Tillman 1992-95, 97-99 Herb Duncan 1995-98  Bo Kelly 1996-99, 01-06 Bob McMillen 1995-00	81 39 36 23 13 10 9	Bo Kelly       1996-99, 01-07         Hunkie Cooper       1993-2005         Sherdrick Bonner 94-98, 00-07         Bob McMillen       1995-00         Brian Easter       1996-98         Chris Horn       2001-03         Chris Robinson       2008         Craig Barr       1993-95
50 47 39 34 29 <b>RUSHIN</b> <b>Yards</b> 1,455 530 288	Chris Horn 2001-03 Rod Windsor 2010 JJ McKelvey 2010 Cedric Tillman 1992-95, 97-99 Herb Duncan 1995-98  G  Bo Kelly 1996-99, 01-06 Bob McMillen 1995-00 Hunkie Cooper 1993-2005	81 39 36 23 13 10 9 8 7	Bo Kelly       1996-99, 01-07         Hunkie Cooper       1993-2005         Sherdrick Bonner 94-98, 00-07         Bob McMillen       1995-00         Brian Easter       1996-98         Chris Horn       2001-03         Chris Robinson       2008         Craig Barr       1993-95         Rod Windsor       2010         Andy Coviello       1992-93
50 47 39 34 29 <b>RUSHIN</b> <b>Yards</b> 1,455 530 288 245	Chris Horn 2001-03 Rod Windsor 2010 JJ McKelvey 2010 Cedric Tillman 1992-95, 97-99 Herb Duncan 1995-98  G  Bo Kelly 1996-99, 01-06 Bob McMillen 1995-00 Hunkie Cooper 1993-2005 Brian Easter 1996-98	81 39 36 23 13 10 9 8 7 7	Bo Kelly       1996-99, 01-07         Hunkie Cooper       1993-2005         Sherdrick Bonner 94-98, 00-07         Bob McMillen       1995-00         Brian Easter       1996-98         Chris Horn       2001-03         Chris Robinson       2008         Craig Barr       1993-95         Rod Windsor       2010         Andy Coviello       1992-93
50 47 39 34 29 <b>RUSHIN</b> <b>Yards</b> 1,455 530 288 245 182	Chris Horn 2001-03 Rod Windsor 2010 JJ McKelvey 2010 Cedric Tillman 1992-95, 97-99 Herb Duncan 1995-98   Bo Kelly 1996-99, 01-06 Bob McMillen 1995-00 Hunkie Cooper 1993-2005 Brian Easter 1996-98 Tracey Mao 1994-96	81 39 36 23 13 10 9 8 7 7 7	Bo Kelly       1996-99, 01-07         Hunkie Cooper       1993-2005         Sherdrick Bonner 94-98, 00-07       Bob McMillen       1995-00         Brian Easter       1996-98         Chris Horn       2001-03         Chris Robinson       2008         Craig Barr       1993-95         Rod Windsor       2010         Andy Coviello       1992-93         Tracey Mao       1994-96         Nick Davila       2010
50 47 39 34 29 <b>RUSHIN</b> <b>Yards</b> 1,455 530 288 245 182 181	Chris Horn 2001-03 Rod Windsor 2010 JJ McKelvey 2010 Cedric Tillman 1992-95, 97-99 Herb Duncan 1995-98  G  Bo Kelly 1996-99, 01-06 Bob McMillen 1995-00 Hunkie Cooper 1993-2005 Brian Easter 1996-98 Tracey Mao 1994-96 Andy Coviello 1992-93	81 39 36 23 13 10 9 8 7 7	Bo Kelly       1996-99, 01-07         Hunkie Cooper       1993-2005         Sherdrick Bonner 94-98, 00-07         Bob McMillen       1995-00         Brian Easter       1996-98         Chris Horn       2001-03         Chris Robinson       2008         Craig Barr       1993-95         Rod Windsor       2010         Andy Coviello       1992-93         Tracey Mao       1994-96
50 47 39 34 29 <b>RUSHIN</b> <b>Yards</b> 1,455 530 288 245 182 181 158	Chris Horn 2001-03 Rod Windsor 2010 JJ McKelvey 2010 Cedric Tillman 1992-95, 97-99 Herb Duncan 1995-98  G  Bo Kelly 1996-99, 01-06 Bob McMillen 1995-00 Hunkie Cooper 1993-2005 Brian Easter 1996-98 Tracey Mao 1994-96 Andy Coviello 1992-93 Craig Barr 1993-95	81 39 36 23 13 10 9 8 7 7 7 5	Bo Kelly       1996-99, 01-07         Hunkie Cooper       1993-2005         Sherdrick Bonner 94-98, 00-07       Bob McMillen       1995-00         Brian Easter       1996-98         Chris Horn       2001-03         Chris Robinson       2008         Craig Barr       1993-95         Rod Windsor       2010         Andy Coviello       1992-93         Tracey Mao       1994-96         Nick Davila       2010         Milton Vaughn       1994-96
50 47 39 34 29 <b>RUSHIN</b> <b>Yards</b> 1,455 530 288 245 182 181 158 136	Chris Horn       2001-03         Rod Windsor       2010         JJ McKelvey       2010         Cedric Tillman       1992-95, 97-99         Herb Duncan       1995-98         G         Bo Kelly       1996-99, 01-06         Bob McMillen       1995-00         Hunkie Cooper       1993-2005         Brian Easter       1996-98         Tracey Mao       1994-96         Andy Coviello       1992-93         Craig Barr       1993-95         Chris Robinson       2008	81 39 36 23 13 10 9 8 7 7 7 5 5	Bo Kelly 1996-99, 01-07 Hunkie Cooper 1993-2005 Sherdrick Bonner 94-98, 00-07 Bob McMillen 1995-00 Brian Easter 1996-98 Chris Horn 2001-03 Chris Robinson 2008 Craig Barr 1993-95 Rod Windsor 2010 Andy Coviello 1992-93 Tracey Mao 1994-96 Nick Davila 2010 Milton Vaughn 1994-96
50 47 39 34 29 <b>RUSHIN</b> <b>Yards</b> 1,455 530 288 245 182 181 158	Chris Horn 2001-03 Rod Windsor 2010 JJ McKelvey 2010 Cedric Tillman 1992-95, 97-99 Herb Duncan 1995-98  G  Bo Kelly 1996-99, 01-06 Bob McMillen 1995-00 Hunkie Cooper 1993-2005 Brian Easter 1996-98 Tracey Mao 1994-96 Andy Coviello 1992-93 Craig Barr 1993-95	81 39 36 23 13 10 9 8 7 7 7 5 5 5	Bo Kelly 1996-99, 01-07 Hunkie Cooper 1993-2005 Sherdrick Bonner 94-98, 00-07 Bob McMillen 1995-00 Brian Easter 1996-98 Chris Horn 2001-03 Chris Robinson 2008 Craig Barr 1993-95 Rod Windsor 2010 Andy Coviello 1992-93 Tracey Mao 1994-96 Nick Davila 2010 Milton Vaughn 1994-96
50 47 39 34 29 <b>RUSHIN</b> <b>Yards</b> 1,455 530 288 245 182 181 158 136 104	Chris Horn       2001-03         Rod Windsor       2010         JJ McKelvey       2010         Cedric Tillman       1992-95, 97-99         Herb Duncan       1995-98         G         Bo Kelly       1996-99, 01-06         Bob McMillen       1995-00         Hunkie Cooper       1993-2005         Brian Easter       1996-98         Tracey Mao       1994-96         Andy Coviello       1992-93         Craig Barr       1993-95         Chris Robinson       2008         Jody Reinoehl       1993-94	81 39 36 23 13 10 9 8 7 7 7 5 5 5 <b>RETURN</b> <b>Total Ya</b> 11,501	Bo Kelly 1996-99, 01-07 Hunkie Cooper 1993-2005 Sherdrick Bonner 94-98, 00-07 Bob McMillen 1995-00 Brian Easter 1996-98 Chris Horn 2001-03 Chris Robinson 2008 Craig Barr 1993-95 Rod Windsor 2010 Andy Coviello 1992-93 Tracey Mao 1994-96 Nick Davila 2010 Milton Vaughn 1994-96  S rds Hunkie Cooper 1993-2005
50 47 39 34 29 <b>RUSHIN</b> <b>Yards</b> 1,455 530 288 245 182 181 158 136 104 <b>Rushing</b>	Chris Horn       2001-03         Rod Windsor       2010         JJ McKelvey       2010         Cedric Tillman       1992-95, 97-99         Herb Duncan       1995-98         G         Bo Kelly       1996-99, 01-06         Bob McMillen       1995-00         Hunkie Cooper       1993-2005         Brian Easter       1996-98         Tracey Mao       1994-96         Andy Coviello       1992-93         Craig Barr       1993-95         Chris Robinson       2008         Jody Reinoehl       1993-94	81 39 36 23 13 10 9 8 7 7 7 5 5 5 <b>RETURN</b> <b>Total Ya</b> 11,501 2,647	Bo Kelly 1996-99, 01-07 Hunkie Cooper 1993-2005 Sherdrick Bonner 94-98, 00-07 Bob McMillen 1995-00 Brian Easter 1996-98 Chris Horn 2001-03 Chris Robinson 2008 Craig Barr 1993-95 Rod Windsor 2010 Andy Coviello 1992-93 Tracey Mao 1994-96 Nick Davila 2010 Milton Vaughn 1994-96  S rds Hunkie Cooper 1993-2005 Chris Horn 2001-03
50 47 39 34 29 <b>RUSHIN</b> <b>Yards</b> 1,455 530 288 245 182 181 158 136 104	Chris Horn       2001-03         Rod Windsor       2010         JJ McKelvey       2010         Cedric Tillman       1992-95, 97-99         Herb Duncan       1995-98         G         Bo Kelly       1996-99, 01-06         Bob McMillen       1995-00         Hunkie Cooper       1993-2005         Brian Easter       1996-98         Tracey Mao       1994-96         Andy Coviello       1992-93         Craig Barr       1993-95         Chris Robinson       2008         Jody Reinoehl       1993-94	81 39 36 23 13 10 9 8 7 7 7 5 5 5 <b>RETURN</b> <b>Total Ya</b> 11,501	Bo Kelly 1996-99, 01-07 Hunkie Cooper 1993-2005 Sherdrick Bonner 94-98, 00-07 Bob McMillen 1995-00 Brian Easter 1996-98 Chris Horn 2001-03 Chris Robinson 2008 Craig Barr 1993-95 Rod Windsor 2010 Andy Coviello 1992-93 Tracey Mao 1994-96 Nick Davila 2010 Milton Vaughn 1994-96  S rds Hunkie Cooper 1993-2005

1,501 1,452 1,240 1,082 856 824 542 310	Siaha Burley Darrell Jones Clarence Lawson Tarrance Sanders Orshawante Bryant Tom Pace Michael Richmond Henry Milton	2004-05 2006-07 2003-06 2010 2002-05 2003-05 1992 1995-96	KICKIN Total Po 295 268 223 129 125 110 105		1992-95 2005-07 2003-04 1997, 99 2000 1998-99, 01 2001
<b>Total Re</b>	turns		97	Eric Houle	2008
583	Hunkie Cooper 1	993-2005	92	Clay Rush	2007
121	Chris Horn	2001-03	87	Richard DeFelice	1999
110	Trandon Harvey 2007		69	Andy Trakas	1995-96
102		94-99, 01		,	
86	Siaha Burley	2004-05	One Poi	int Extra Points Ma	ade (PATs)
69	Darrell Jones	2006-07	175	Nelson Garner	2003-04
67	Trandon Harvey	2007-08	153	Luis Zendejas	1992-95
67	Clarence Lawson	2003-05	142	Gary Kral	2005-07
60	Terrance Sanders	2010	90	Anthony Brenner	1997, 99
37	Tom Pace	2003-05	86	Bjorn Nittmo	2000
30	Michael Richmond	1992-93	83	Kyle Pooler	1998-99, 01
21	Kevin McKenzie	2007	76	Eric Houle	2008
<b>~</b> 1	Reviii i ierenzie	2007	74	Clay Rush	2007
Total Av	erage (Minimum 10	Returns)	74	Ignacio Brache	2001
22.38	Chris Horn	2001-03	66	Richard DeFelice	1999
21.64	Evan Hlavacek	2005	48	Andy Trakas	1995-96
21.04	Darrell Jones	2006-07	42	Trey Weir	1996
20.60	Corey Johnson	2006	72	ircy wen	1330
19.67	Orshawante Bryant	2002-05	One Poi	int Extra Points At	t (PATs)
19,62	-	993-2005	201	Nelson Garner	2003-04
19.03	Tom Pace	2003-05	171	Luis Zendejas	1992-95
18.0	Terrance Sanders	2010	171	Gary Kral	2005-07
17.99	Clarence Lawson	2003-05	96	Bjorn Nittmo	2000
17.8	Trandon Harvey 2007		95	Anthony Brenner	1997, 99
17.5	Kevin McKenzie	2007	95	Kyle Pooler	1998-99, 01
17.45		04-05, 08	94	Ignacio Brache	2001
15.57		94-99, 01	93	Clay Rush	2007
13.57	C. Schexhayder 13	9 <del>7</del> 99, 01	85	Eric Houle	2008
Total To	uchdowns		73	Richard DeFelice	1999
19		993-2005	75 56	Andy Trakas	1995-96
6	Trandon Harvey 2007		46	Trey Weir	1995-96
4	Darrell Jones	2006-07	<del>1</del> 0	II CY VVCII	1990
4	Tom Pace	2003-07			
3		94-99, 01			
J	C. Scheanayuel 19	J <del>T</del> JJ, UI			

Field Go	als Made		37.5	Clay Rush	2007
44	Luis Zendejas	1992-95	36.8	Andy Trakas	1995-96
16	Nelson Garner	203-04	36.8	Gary Kral	2005-07
14	Gary Kral	2005-07	35.0	Richard DeFelice	1999
13	Bjorn Nittmo	2000			
13	Anthony Brenner	1997, 99	DEFENS	SIVE STATISTICS	
10	Ignacio Brache	2001	Total Ta	ackles	
			426	Randy Gatewood	1996-07
Field Go	als Attempted		320	Cecil Doggette	1995, 97-02
95	Luis Zendejas	1992-95	277.5	Hunkie Cooper	1993-2005
38	Gary Kral	2005-07	227	Clarence Lawson	2003-06
31	Nelson Garner	2003-04	224.5	Cedric Walker	1997-00
28	<b>Anthony Brenner</b>	1997, 99	174.5	Ricky Parker	2000-04
25	Bjorn Nittmo	2000	158.5	Keyuo Craver	2007-08
20	Trey Weir	1996	143.5	Wendall Gaines	2000-08
20	Richard DeFelice	1999	116	Richard Holt	1994, 96-97
			107.5	Carlos Brooks	1994, 98-99
Two Poi	nt Extra Points M	ade	100.5	Milton Vaughn	1994-96
5	Luis Zendejas	1992-95	93	Terrance Sanders	2010
	<b>-</b>		89	Nathan LaDuke	1992, 95-96
Two Poi	nt Extra Points At	tempted	88.5	Terrance Joseph	2005, 07-08
10	Luis Z.endejas	1992-95	86	Riley Swanson	2010
_ •			85.5	Bob McMillen	1995-00
One Poi	nt Extra Point Per	centage	76	Isaiah Trufant	2008
94.7	Anthony Brenner	1997	71.5	Cedric Tillman 19	
91.2	Trey Weir	1996	70	Richard Ashe	1993-97
90.6	Richard DeFelice	1999	C-1- T-	-1-1	
89.5	Bjorn Nittmo	2000	Solo Ta		1006.07
89.5	Luis Zendejas	1992-95	370	Randy Gatewood	1996-07
89.4	Eric Houle	2008	279	Cecil Doggette	1995, 97-02
87.3	Kyle Pooler	1998-99, 01	197 197	Clarence Lawson	2003-06
87.0	Nelson Garner	2003-04		Hunkie Cooper	1993-2005
85.7	Andy Trakas	1995-96	185 154	Cedric Walker	1997-00 2000-04
83.0	Gary Kral	2005-07	134	Ricky Parker Keyuo Craver	2007-04
03.0	Cary Riai	2003 07	108	Wendall Gaines	2007-08
Field Go	al Percentage		103	Richard Holt	1994, 96
52.0	Bjorn Nittmo	2000	93	Carlos Brooks	1994, 98-99
52.6	Ignacio Brache	2001	84	Milton Vaughn	1994-96
51.6	Nelson Garner	2003-04	77	Terrance Sanders	2010
50.0	Eric Houle	2008	77	Terrance Joseph	2005, 07-08
50.0	Kyle Pooler	1998-99, 01	76	Nathan LaDuke	1992, 95-96
46.4	Anthony Brenner	1997	70 72	Riley Swanson	2010
46.3	Luis Zendejas	1992-95	67	Isaiah Trufant	2008
40.0	Trey Weir	1996	60	Cedric Tillman 19	
<del>1</del> 0.0	II CY WEII	1990	00	CCGITC THITTIGHT 19	JE JJ, J, JJ

Assist Ta	ackles		6	Richard Holt	1994, 96-97
162	Hunkie Cooper	1993-2005	6	Milton Vaughn	1994-96
112	•	1996-07	5	Brian Covington	1993
	Randy Gatewood		5		
82	Cecil Doggette	1995, 97-02	5	Orshawante Bryar	
79	Cedric Walker	1997-00		Clarence Lawson	2003-06
71	Wendall Gaines	2000-08	5	Terrance Joseph	2005, 07-08
60	Clarence Lawson	2003-06			
57	Bob McMillen	1995-00		Defended	1005 07 00
43	Keyuo Craver	2007-08	94	Cecil Doggette	1995, 97-02
33	Milton Vaughn	1994-96	57	Ricky Parker	2000-04
32	Chris Horn	2001-02	53	Randy Gatewood	1996-07
32	Richard Ashe	1993-97	44	Cedric Walker	1997-00
29	Carlos Brooks	1994, 98-99	32	Clarence Lawson	2003-05
28	Tony Henderson	1996-99	25	Wendall Gaines	2000-08
27	Henry Milton	1995-96	22	Keyuo Craver	2007-08
	,		22	Muhammad Oliver	
Sacks			21	Jerrick Bledsoe	2001-02
26.0	Wendall Gaines	2000-08	21	Bo Kelly 19	96-99, 01-05
11.0	Bryan Henderson	2003-04	20	Carlos Brooks	1994, 98-99
11.0	Stacy Evans	1999-02	20	Bob McMillen	1995-99
10	•	99-01, 04-06	20	Oscar Sturgis	1998-01
9.5	Richard Ashe	1993-97	19	Richard Ashe	1993-97
9.5		1992-93	18	Terrance Joseph	2005, 07-08
	Andy Coviello		17	Isaiah Trufant	2008
8.5	Sebastian Barrie	1999-03	17	Richard Holt	1994, 97
8		96-99, 01-02	17	Stacy Evans	1999-02
7.5	Bob McMillen	1995-00	16	Brian Covington	1993
7	Corey Brannon	1993-95	15	Milton Vaughn	1994-96
6.5	Anttaj Hawthorne	2008, 10	14	Garland Rivers	1992-93
6	Cedric Walker	1997-00	13	Orshawante Bryar	nt 2002-05
6	Nikia Adderson	2002-03, 05	12	Kelvin Hunter <sup>'</sup>	2002-04
5.5	Alex Guerrero	2010	12	Cedric Tillman 19	
5	Phil Glover	2004-05	11	Chris McKenzie	2008
4.5	Ron Jones	2010			
4.5	John Bankhead	1993-94	Forced I	Fumbles	
			11	Wendall Gaines	2000-08
Intercep	tions		8	Hunkie Cooper	1993-05
36	Randy Gatewood	1996-07	6	Randy Gatewood	1996-07
21	Cecil Doggette	1995, 97-02	6	Cedric Walker	1997-00
15	Hunkie Cooper	1993-2005	5	Cecil Doggette	1995, 97-02
13	Cedric Walker	1997-00	4	Keyuo Craver	2007-08
7	Carlos Brooks	1994, 98-99	4	Bryan Henderson	2003-04
7	Jerrick Bledsoe	2001-02	4	Richard Ashe	1993-97
7	Ricky Parker	2000-04	3	Isaiah Trufant	2008
6	Kelvin Morris	2010	3		1994-95
J	RCIVIII PIOTIIS	2010	3	Craig Barr	1994-95

<b>Fumbles</b>	Recovered		Blocked	Kicks	
10	Hunkie Cooper	1993-2005	8	Wendell Gaines	s 2000-08
8	Randy Gatewood	1996-07	3	Bryan Henders	on 2003-04
7	Cedric Walker	1997-00	3	Tony Plantin	2004
7	Bob McMillen	1995-00	3	Stacy Evans	1999-02
6	Cecil Doggette	1995, 97-02			
5	Carlos Brooks	1994, 98-99	Safeties		
5	Chris Horn	2001-03	2	Bo Kelly	1996-99, 01-07
5	Nathan LaDuke	1992	2	Kelvin Ingram	2004-07
4	Wendall Gaines	2000-08	2	Bob McMillin	1995-2000
4	Paul Justin	1993	2	Larry Boyd	1996

## POSTSEASON RECORDS

## INDIVIDUAL SINGLE GAME RECORDS (Home Games in Caps) RUSHING

Most rushing attempts in a game: 8 by Brian Easter vs. TAMPA BAY, 8/16/97 Most rushing yards gained in a game: 39 by Sherdrick Bonner at Tampa Bay, 6/22/03 Most rushing touchdowns in a game: 3 by Bo Kelly vs. ORLANDO, 8/10/96 Longest run from scrimmage in a game: 38 by Sherdrick Bonner at Tampa Bay, 6/22/03

#### **PASSING**

Most pass attempts in a game: 47 by Sherdrick Bonner vs. CAROLINA, 8/4/02 Most pass completions in a game: 27, twice, last by Sherdrick Bonner vs. SAN JOSE, 6/27/04

Highest pass completion percentage in a game (minimum 10 attempts): .812 by Sherdrick Bonner vs. BUFFALO, 7/27/00

Most yards passing in a game: 367 by Sherdrick Bonner vs. SAN JOSE, 6/27/04 Most touchdown passes in a game: 9 by Sherdrick Bonner vs. CAROLINA, 8/4/02 Most interceptions thrown in a game: 2, four times, Last time by Sherdrick Bonner vs. CAROLINA, 8/4/02

Most net yards total offense in a game: 367 by Sherdrick Bonner vs. SAN JOSE, 6/27/04

#### **RECEIVING**

Most pass receptions in a game: 15 by Rod Windsor at Spokane, 8/6/10 Most yards receiving in a game: 227 by Randy Gatewood at San Jose, 6/8/03 Most touchdowns receiving in a game: 5, three times, last time by Randy Gatewood at San Jose, 6/8/03

Longest reception in a game: 49, twice, last time by R. Gatewood at San Jose, 6/8/03 Most all-purpose yards in a game: 255 by Hunkie Cooper vs. IOWA, 8/13/95

## POSTSEASON RECORDS

#### **RETURNS**

Longest field goal return in a game: 42 by Hunkie Cooper vs. CAROLINA, 8/4/02 Most field goal returns in a game: 3 by Hunkie Cooper vs. CHARLOTTE, 8/18/94 Longest kickoff return in a game: 57 yards by Siaha Burley vs. LOS ANGELES, 6/6/04 Most kickoff returns in a game: 9 by Hunkie Cooper vs. TAMPA BAY, 8/16/97 Most combined kick return yards: 192 by Hunkie Cooper vs. TAMPA BAY, 8/16/97 Most touchdowns in a game: 2 by Hunkie Cooper vs. ORLANDO, 8/10/96

#### **KICKING**

Most field goals in a game: 3 by Bjorn Nittmo at Orlando, 8/13/00 and Luis Zendejas vs. CHARLOTTE, 8/18/94

Longest field goal in a game: 51 by Bjorn Nittmo at Albany, 8/15/00 Most PAT's in a game: 9 by Nelson Garner at San Jose, 6/8/03

#### **MISCELLANEOUS**

Most points scoring in a game: 30, four times, last time by Rod Windsor at Spokane, 8/6/10

Most touchdowns in a game: 5, four times, last time by Rod Windsor at Spokane, 8/6/10

#### **DEFENSE**

Most interceptions in a game: 2 by Shawn Parnell vs. TAMPA BAY, 8/16/97 Most interception return yards in a game: 47, by Ricky Parker vs. LAS VEGAS, 5/25/03 Most touchdowns on interception returns in a game: 1, four times, last time by Ricky Parker vs. LAS VEGAS, 5/25/03

Most tackles in a game: 13 by Garland Rivers vs. Detroit, 8/14/93

Most solo tackles in a game: 11, two times, last time by Cedric Walker vs. IOWA, 8/25/97

Most tackle assists in a game: 5, twice, last time by Aric Williams vs. GRAND RAPIDS, 6/30/08

Most sacks in a game: 2, Frank Trentadue vs. LAS VEGAS 5/25/02

Most touchdowns on fumbles: 1, twice, last time by Frank Trentadue and Pete Tramontanas vs. LAS VEGAS, 5/25/03

Most pass deflections in a game: 6 by Kelvin Hunter vs. COLORADO, 6/16/04

## **TEAM SINGLE GAME RECORDS (Home Games in Caps) RUSHING**

Most rushing attempts in a game: 15 vs. IOWA, 8/25/97

Most yards gained rushing in a game: 74 at Tampa Bay, 6/22/03 Most touchdowns rushing in a game: 4 vs. ORLANDO, 8/10/96

## POSTSEASON RECORDS

#### **PASSING**

Most pass attempts in a game: 47 vs. CAROLINA, 8/4/02

Most pass completions in a game: 27 (twice) last vs. SAN JOSE, 6/27/04

Most passes had intercepted in a game: 2, five times, last time vs. CAROLINA, 8/4/02

Most yards passing in a game: 367 vs. SAN JOSE, 6/27/04 Most touchdown passes in a game: 9, vs. CAROLINA, 8/4/02

#### **OFFENSE**

Most yards total offense in a game: 372 vs. SAN JOSE, 6/27/04

Most all-purpose running yards in a game: 483 vs. TAMPA BAY, 8/16/97

Most first downs in a game: 27 vs. SAN JOSE, 6/27/04

Most first downs rushing in a game: 5, twice, last time vs. UTAH, 5/20/06

Most first downs passing in a game: 21 vs. SAN JOSE, 6/27/04 Most first downs by penalty in a game: 5 vs. LAS VEGAS, 5/25/03

Most fumbles in a game: 3, at San Jose, 8/4/01

Most fumbles lost in a game: 2, three times, last time vs. SAN JOSE, 8/18/02

Most penalties in a game: 13 vs. CHARLOTTE, 8/8/93

Most yards penalized in a game: 73 at Tampa Bay, 6/22/03

#### **DEFENSE**

Most tackles: 38 vs. MILWAUKEE, 8/9/97 Most sacks: 5 vs. LAS VEGAS, 5/25/03

Most interceptions in a game: 5 vs. ALBANY, 8/27/94

Most yards interception returns in a game: 47 vs. LAS VEGAS, 5/25/03

#### **KICKING**

Most field goals attempted in a game: 4, two times, last time vs. NASHVILLE, 8/7/99

Most field goals made in a game: 3, two times, last time at Orlando, 8/13/00

Most kickoff returns in a game: 9 vs. TAMPA BAY, 8/16/97

Most kickoff return yards in a game: 192 vs. TAMPA BAY, 8/16/97

#### **MISCELLANEOUS**

Most possession time in a game: 37:49 vs. CAROLINA, 8/4/02 (42:27 (OT) vs. TAMPA BAY, 8/16/97)

Best third-down percentage in a game: .750, two times, last time vs. BUFFALO, 7/27/00

Most points scored in a game: 70 at Los Angeles, 6/1/03 Most points allowed in a game: 73 vs. ALBANY, 8/14/99

Most points scored in a half: 45 vs. ORLANDO (second half), 8/10/96 Most points allowed in a half: 40 vs. ALBANY (second half), 8/14/99 Most points scored in a quarter: 27 vs. UTAH (fourth quarter), 5/20/06

Most points allowed in a guarter: 28 vs. CHARLOTTE (second guarter), 8/8/93

Most touchdowns scored in a game: 9 vs. CAROLINA, 8/4/02

# POSTSEASON CAREER STATS

PASSING			RECEIVII	NG
Yards 6,655 589 315 337 250 233	Sherdrick Bonner Paul Justin Nick Davila Lance Funderburk Donnie Davis Jeff Smoker	1994-06 1993 2010 1999-00 1997 2008	Yards 1,539 1,285 1,164 763 580 385 380	Hunkie Cooper 1993-04 Randy Gatewood 1996-06 C. Schexnayder1994-99, 2001 Maurice Bryant 2000-02 Orshawante Bryant 2002-04 Cedric Tillman 1993-95, 1997 Siaha Burley 2004, 2008
Completi	one			•
540 47 26	Sherdrick Bonner Paul Justin Lance Funderburk	1994-06 1993 1999-00	278 241 229	Tom Pace 2003-04 Chris Horn 2001-02 Muhammad Oliver 1998-01
25 19 17	Nick Davila Donnie Davis Jeff Smoker	2010 1997 2008	Reception 139	<b>ns</b> Hunkie Cooper 1993-04 Randy Gatewood 1996-06
Attempts 884 71 43 40 28	Sherdrick Bonner Paul Justin Nick Davila Lance Funderburk Donnie Davis	1994-06 1993 2010 1999-00 1997	81 52 51 31 25 24	C. Schexnayder1994-99, 2001 Orshawante Bryant 2002-04 Maurice Bryant 2000-02 Siaha Burley 2004, 2008 Cedric Tillman 1993-95, 1997 Tom Pace 2003-04
24	Jeff Smoker	2008	Average	(Minimum 10 Rec.)
			15.4	Cedric Tillman 1993-95, 1997
	ge (Minimum 100 A		15.2	Herb Duncan 1995-98
67.8	Donnie Davis	1997	14.4	C. Schexnayder 1994-99, 2001
66.2	Paul Justin	1993	12.9	Maurice Bryant 2000-02
65	Lance Funderburk	1999-00	12.8	Randy Gatewood 1996-06
61.1	Sherdrick Bonner	1994-06	12.7	Muhammad Oliver 1998-01
Touchdov			12.3	Siaha Burley 2004, 2008
127 7	Sherdrick Bonner Paul Justin	1994-06 1993	11.9 11.6	Milton Vaughn 1994-96 Tom Pace 2003-04
6	Nick Davila	2010	Touchdo	wnc
6	Lance Funderburk	1999-00	25	C. Schexnayder 94-99, 2001
4	Donnie Davis Jeff Smoker	1997 2008	23 20	Randy Gatewood 1996-06 Hunkie Cooper 1993-03
Interceptions		15	Maurice Bryant 2000-02	
22	Sherdrick Bonner	1994-06	14	Orshawante Bryant 2002-04
2	Lance Funderburk	1999-00	9	Tom Pace 2003-04
2	Paul Justin	1993	9	Siaha Burley 2004, 2008
1	Nick Davila	2010	6	Chris Horn 2001-02
1	Jeff Smoker	2008	J	2001 02

# POSTSEASON CAREER STATS

RUSHING	i		Returns		1000 01
Yards	D I/ II 1006 07 /	20 01 06	120	Hunkie Cooper	
198	Bo Kelly 1996-97, 9		15	Siaha Burley	
67	Bob McMillen 1995-9	•	10	C. Schexnayder1994	-99, 2001
57 55	Tracey Mao	1994-96 1993-94	Average	/Minimum 10 Datur	25)
53	Craig Barr		21.5	( <b>Minimum 10 Retur</b> ı Siaha Burley	2004
43	Hunkie Cooper Brian Easter	1995-04	18.9	Hunkie Cooper	1993-04
36	Terry Samuels	1998	10.9	Hullkie Coopei	1993-04
30	Terry Sarriueis	1990	Touchdov	wne	
Rushes			3	Hunkie Cooper	1993-04
57	Bo Kelly 1996-97, 9	99 01-04	3	Harikie Coopei	1999 04
30	Hunkie Cooper		KICKING		
26	Bob McMillen 1995-9		Total Poi	nts	
17	Craig Barr	•	64	Nelson Garner	2003-04
15	Brian Easter	1996-98	52		1993-94
14	Tracey Mao	1994-96	26	Bjorn Nittmo	2000
	naccy nac	133.30	26	Anthony Brenner	
Average	(Minimum 10 Attem	pts)	26	Kyle Pooler 1998	
4.5	Terry Samuels			,	22, 2002
4.1	-	1994-96	One Poin	t Extra Points Made	
3.7	•	1992-93	46	Nelson Garner	2003-04
3.5	Bo Kelly 1996-97, 99	, 2001-06	20	Luis Zendejas	1993-94
3.2	Craig Barr		17	Anthony Brenner	1997
2.9	Brian Easter	1996-98	17	Kyle Pooler 1998	
2.5	Bob McMillen 1995-9	97, 99-00	14	Bjorn Nittmo	2000
			13	Gary Kral	2006
Touchdov					
15	Bo Kelly 1996-9			t Extra Points Attem	-
7	•	1993-03	52	Nelson Garner	2003-04
6	Sherdrick Bonner			Kyle Pooler 1998	
4	Craig Barr	1993-95	22	Luis Zendejas	1993-94
2	Terry Samuels	1998	18	Anthony Brenner	1997
			15	Bjorn Nittmo	2000
RETURNS			15	Gary Kral	2006
Yards	Hunkin Cooper	1002.04	Eigld Con	la Mada	
2,254	Hunkie Cooper	1993-04 2004	Field Goa		1002 04
323 137	Siaha Burley Chris Horn	2004	10 6	Luis Zendejas Nelson Garner	1993-94 2003-04
137 147		001-02	4	Bjorn Nittmo	2003-04
147	C. Schexnayder 1994	•	4	Trey Weir	1996
110	C. Schexhayuer 1934	, ,,, ,,,,,,,,,,,,,,,,,,,,,,,,,,,,,,,,,	3	Anthony Brenner	1990
			3	-	-99, 2001
			5	Tyle i dolei 1990	JJ, 2001

# POSTSEASON CAREER STATS

Field Goa 15 11 7	Is Attempted Luis Zendejas 1993- Nelson Garner 2003-	94 3 04 3	36 34	Hunkie Cooper 1993-04 Cedric Walker 1997, 99-00 Muhammad Oliver 1998-01 Carlos Brooks 1994, 98-99
7 7	Anthony Brenner 19	00 2 97 1 1	25 .6 .5	Clarence Lawson 2003-06 Hamin Milligan 2003 Garland Rivers 1993
Two Poin 1	<b>t Extra Points Made</b> Luis Zendejas 1993-			Richard Holt 1994, 1996 Joe Burch 1997, 1999, 01-02
Two Poin	t Extra Points Attempted	A	Assisted T	- - - -
4	Luis Zendejas 1993-			Hunkie Cooper 1993-04
		1	.6	Ricky Parker 2000-04
	t Extra Point Percentage			Cecil Doggette 1995, 1997-02
100.0				Randy Gatewood 1996-06
94.4	•			Cedric Walker 1997, 1999-00
90.9	Luis Zendejas 1993-			Larry Jones 1994-95
88.5	Nelson Garner 2003-		)	Richard Holt 1994, 1996
86.7	•	06	3l	
82.3	3		Sacks	Frank Trantadua 2002
78.6	Trey Weir 19	96 3		Frank Trentadue 2003 Tim Croff 2002-03
Field Goa	l Percentage	2		Bob McMillen 1995-97, 99-00
			_	DUD MUMINEN 1333-37, 33-00
hh /	Tuic 7andaise 1993-	.0/		
66.7 66.7	Luis Zendejas 1993-			·
66.7	Trey Weir 19	96 <b>I</b>	ntercepti	ions
	Trey Weir 19	96 <b>I</b> 00 5	ntercepti	i <b>ons</b> Randy Gatewood 1996-03
66.7 57.1	Trey Weir 19 Bjorn Nittmo 20	96 <b>I</b> 00 5	ntercepti	i <b>ons</b> Randy Gatewood 1996-03 Cecil Doggette 1995, 1997-02
66.7 57.1 <b>DEFENSI</b>	Trey Weir 19 Bjorn Nittmo 20 VE STATISTICS	96 <b>I</b> 00 5	ntercepti	Randy Gatewood 1996-03 Cecil Doggette 1995, 1997-02 Richard Holt 1994, 1996
66.7 57.1 DEFENSIVE Total Tac	Trey Weir 19 Bjorn Nittmo 20  VE STATISTICS kles	96 <b>I</b> 00 5 3 2	ntercepti	ions Randy Gatewood 1996-03 Cecil Doggette 1995, 1997-02 Richard Holt 1994, 1996 Milton Vaughn 1994-96
66.7 57.1 <b>DEFENSI</b> <b>Total Tac</b> 74.5	Trey Weir 19 Bjorn Nittmo 20  VE STATISTICS kles Cecil Doggette 1995, 97-	96 <b>I</b> 00 5 3 2 202 2	ntercepti	Randy Gatewood 1996-03 Cecil Doggette 1995, 1997-02 Richard Holt 1994, 1996 Milton Vaughn 1994-96 Shawn Parnell 1997
66.7 57.1 <b>DEFENSIV</b> <b>Total Tac</b> 74.5 66	Trey Weir 19 Bjorn Nittmo 20  VE STATISTICS kles Cecil Doggette 1995, 97- Randy Gatewood 1996-	96 <b>I</b> 00 5 3 2 2 02 2 06 2	ntercepti	Randy Gatewood 1996-03 Cecil Doggette 1995, 1997-02 Richard Holt 1994, 1996 Milton Vaughn 1994-96 Shawn Parnell 1997 Carlos Brooks 1994, 1998
66.7 57.1 <b>DEFENSI</b> <b>Total Tac</b> 74.5	Trey Weir 19 Bjorn Nittmo 20  VE STATISTICS kles Cecil Doggette 1995, 97- Randy Gatewood 1996-	96 <b>I</b> 00 5 3 2 2 02 2 06 2 04 2	ntercepti	Randy Gatewood 1996-03 Cecil Doggette 1995, 1997-02 Richard Holt 1994, 1996 Milton Vaughn 1994-96 Shawn Parnell 1997 Carlos Brooks 1994, 1998
66.7 57.1 <b>DEFENSI</b> ' <b>Total Tac</b> 74.5 66 61.5	Trey Weir 19 Bjorn Nittmo 20  VE STATISTICS kles Cecil Doggette 1995, 97- Randy Gatewood 1996- Hunkie Cooper 1993-	96 I 000 5 3 2 2 02 2 06 2 04 2	ntercepti	Randy Gatewood 1996-03 Cecil Doggette 1995, 1997-02 Richard Holt 1994, 1996 Milton Vaughn 1994-96 Shawn Parnell 1997 Carlos Brooks 1994, 1998 Hunkie Cooper 1993-03
66.7 57.1 <b>DEFENSIV</b> <b>Total Tac</b> 74.5 66 61.5 62	Trey Weir 19 Bjorn Nittmo 20  VE STATISTICS kles Cecil Doggette 1995, 97- Randy Gatewood 1996- Hunkie Cooper 1993- Ricky Parker 2000-	96 I 000 5 3 2 2 02 2 06 2 04 2	ntercepti	Randy Gatewood 1996-03 Cecil Doggette 1995, 1997-02 Richard Holt 1994, 1996 Milton Vaughn 1994-96 Shawn Parnell 1997 Carlos Brooks 1994, 1998 Hunkie Cooper 1993-03
66.7 57.1 <b>DEFENSIV</b> <b>Total Tac</b> 74.5 66 61.5 62 41.5	Trey Weir 19 Bjorn Nittmo 20  VE STATISTICS kles Cecil Doggette 1995, 97- Randy Gatewood 1996- Hunkie Cooper 1993- Ricky Parker 2000- Cedric Walker 1997, 1999-	96 I 000 5 3 2 02 2 06 2 04 2 04 00 P	ntercepti	Randy Gatewood 1996-03 Cecil Doggette 1995, 1997-02 Richard Holt 1994, 1996 Milton Vaughn 1994-96 Shawn Parnell 1997 Carlos Brooks 1994, 1998 Hunkie Cooper 1993-03
66.7 57.1 <b>DEFENSI</b> Y <b>Total Tac</b> 74.5 66 61.5 62 41.5 35	Trey Weir 19 Bjorn Nittmo 20  VE STATISTICS kles Cecil Doggette 1995, 97- Randy Gatewood 1996- Hunkie Cooper 1993- Ricky Parker 2000- Cedric Walker 1997, 1999- Muhammed Oliver 1998-	96 I 000 5 3 2 2 02 2 06 2 04 2 04 00 P 01 2	ntercepti	Randy Gatewood 1996-03 Cecil Doggette 1995, 1997-02 Richard Holt 1994, 1996 Milton Vaughn 1994-96 Shawn Parnell 1997 Carlos Brooks 1994, 1998 Hunkie Cooper 1993-03  efended Cecil Doggette 1995, 97-02
66.7 57.1 <b>DEFENSIVE</b> <b>Total Tac</b> 74.5 66 61.5 62 41.5 35 28.5	Trey Weir 19 Bjorn Nittmo 20  VE STATISTICS kles Cecil Doggette 1995, 97- Randy Gatewood 1996- Hunkie Cooper 1993- Ricky Parker 2000- Cedric Walker 1997, 1999- Muhammed Oliver 1998- Carlos Brooks 1994, 98- Clarence Lawson 2003-	96 I 000 5 3 2 2 02 2 06 2 04 2 04 00 P 01 2	ntercepti	Randy Gatewood 1996-03 Cecil Doggette 1995, 1997-02 Richard Holt 1994, 1996 Milton Vaughn 1994-96 Shawn Parnell 1997 Carlos Brooks 1994, 1998 Hunkie Cooper 1993-03  Efended Cecil Doggette 1995, 97-02 Ricky Parker 2000-04
66.7 57.1 <b>DEFENSI</b> Y <b>Total Tac</b> 74.5 66 61.5 62 41.5 35 28.5 25.5	Trey Weir 19 Bjorn Nittmo 20  VE STATISTICS kles Cecil Doggette 1995, 97- Randy Gatewood 1996- Hunkie Cooper 1993- Ricky Parker 2000- Cedric Walker 1997, 1999- Muhammed Oliver 1998- Carlos Brooks 1994, 98- Clarence Lawson 2003-	96 I 000 5 3 2 2 02 2 06 2 04 2 04 2 001 2 99 1 06 9 93 9	ntercepti	Randy Gatewood 1996-03 Cecil Doggette 1995, 1997-02 Richard Holt 1994, 1996 Milton Vaughn 1994-96 Shawn Parnell 1997 Carlos Brooks 1994, 1998 Hunkie Cooper 1993-03  efended Cecil Doggette 1995, 97-02 Ricky Parker 2000-04 Carlos Brooks 1994, 98
66.7 57.1 <b>DEFENSIVE</b> <b>Total Tac</b> 74.5 66 61.5 62 41.5 35 28.5 25.5 16 15	Trey Weir 19 Bjorn Nittmo 20  VE STATISTICS kles Cecil Doggette 1995, 97- Randy Gatewood 1996- Hunkie Cooper 1993- Ricky Parker 2000- Cedric Walker 1997, 1999- Muhammed Oliver 1998- Carlos Brooks 1994, 98- Clarence Lawson 2003- Garland Rivers 19 Richard Holt 1994, 19	96 I 00 5 3 2 02 2 06 2 04 2 04 00 <b>P</b> 01 2 99 1 06 9 99 6 5	ntercepti	Randy Gatewood 1996-03 Cecil Doggette 1995, 1997-02 Richard Holt 1994, 1996 Milton Vaughn 1994-96 Shawn Parnell 1997 Carlos Brooks 1994, 1998 Hunkie Cooper 1993-03  Efended Cecil Doggette 1995, 97-02 Ricky Parker 2000-04 Carlos Brooks 1994, 98 Kelvin Hunter 2004 Cedric Walker 1997, 99 Brian Covington 1993
66.7 57.1 <b>DEFENSIVE</b> <b>Total Tac</b> 74.5 66 61.5 62 41.5 35 28.5 25.5 16 15	Trey Weir 19 Bjorn Nittmo 20  VE STATISTICS kles Cecil Doggette 1995, 97- Randy Gatewood 1996- Hunkie Cooper 1993- Ricky Parker 2000- Cedric Walker 1997, 1999- Muhammed Oliver 1998- Carlos Brooks 1994, 98- Clarence Lawson 2003- Garland Rivers 19 Richard Holt 1994, 19	96 I 000 5 3 2 2 2 02 2 06 2 04 2 04 0 00 P 01 2 99 9 99 9 99 9 99 6	ntercepti	Randy Gatewood 1996-03 Cecil Doggette 1995, 1997-02 Richard Holt 1994, 1996 Milton Vaughn 1994-96 Shawn Parnell 1997 Carlos Brooks 1994, 1998 Hunkie Cooper 1993-03  Efended Cecil Doggette 1995, 97-02 Ricky Parker 2000-04 Carlos Brooks 1994, 98 Kelvin Hunter 2004 Cedric Walker 1997, 99 Brian Covington 1993 Muhammad Oliver 1998-01
66.7 57.1 <b>DEFENSIVE</b> <b>Total Tac</b> 74.5 66 61.5 62 41.5 35 28.5 25.5 16 15 <b>Solo Tack</b> 67	Trey Weir 19 Bjorn Nittmo 20  VE STATISTICS kles Cecil Doggette 1995, 97- Randy Gatewood 1996- Hunkie Cooper 1993- Ricky Parker 2000- Cedric Walker 1997, 1999- Muhammed Oliver 1998- Carlos Brooks 1994, 98- Clarence Lawson 2003- Garland Rivers 19 Richard Holt 1994, 19  Kles Cecil Doggette 1995, 97-	96 I 00 5 3 2 2 02 2 06 2 04 2 04 0 00 P 01 2 99 1 06 9 99 9 99 6 5 5	ntercepti	Randy Gatewood 1996-03 Cecil Doggette 1995, 1997-02 Richard Holt 1994, 1996 Milton Vaughn 1994-96 Shawn Parnell 1997 Carlos Brooks 1994, 1998 Hunkie Cooper 1993-03  Efended Cecil Doggette 1995, 97-02 Ricky Parker 2000-04 Carlos Brooks 1994, 98 Kelvin Hunter 2004 Cedric Walker 1997, 99 Brian Covington 1993 Muhammad Oliver 1998-01 Larry Jones 1994-95
66.7 57.1 <b>DEFENSIVE</b> <b>Total Tac</b> 74.5 66 61.5 62 41.5 35 28.5 25.5 16 15	Trey Weir 19 Bjorn Nittmo 20  VE STATISTICS kles Cecil Doggette 1995, 97- Randy Gatewood 1996- Hunkie Cooper 1993- Ricky Parker 2000- Cedric Walker 1997, 1999- Muhammed Oliver 1998- Carlos Brooks 1994, 98- Clarence Lawson 2003- Garland Rivers 19 Richard Holt 1994, 19	96 I 00 5 3 2 2 02 2 06 2 04 0 00 P 01 2 99 9 96 6 5 5 02 4	ntercepti	Randy Gatewood 1996-03 Cecil Doggette 1995, 1997-02 Richard Holt 1994, 1996 Milton Vaughn 1994-96 Shawn Parnell 1997 Carlos Brooks 1994, 1998 Hunkie Cooper 1993-03  Efended Cecil Doggette 1995, 97-02 Ricky Parker 2000-04 Carlos Brooks 1994, 98 Kelvin Hunter 2004 Cedric Walker 1997, 99 Brian Covington 1993 Muhammad Oliver 1998-01

## RATTLER AFL RECORDS

Receptions

Rod Windsor, 193 (201)

**Receiving Yards** 

Rod Windsor, 2,372 (2010)

**Most Seasons, One Club** 

Sherdrick Bonner, 15 (1993-2007)

Most Season, 2,000-or-More Yards Passing

Sherdrick Bonner, 12 (1994, 1996-98, 2000-07)

**Fewest Times Sacked in a Season** 

Sherdrick Bonner, 0 (1997)

**Most Career Rushes** 

Bo Kelly, 540

**Most Career Rushing Yards** 

Bo Kelly, 1,571

Most Consecutive Games with 100+ Yards

Calvin Schexnayder, 7 (1998)#

**Most Career Kickoff Returns** 

Hunkie Cooper, 500

**Most MFG Return Yards** 

Hunkie Cooper, 1,689

**Most Career Return Yards** 

Hunkie Cooper, 11,499

**Most Combined TDs in a Game** 

23, at Los Angeles (4/13/03)

#-Holds record with Siaha Burley

## AFL SEASON AWARDS

ArenaBowl Champions

VIII 1994, XI 1997

**Commissioner's Award** (Best Run Franchise)

1996, 1997, 1998, 1999, 2000

**Executive of the Year** 

1993, Bryan Colangelo 1997, 1999, 2000 Gene Nudo

**Founders Award** 

2002, Gene Nudo

Coach of the Year

1993, Danny White

**Assistant Coach of the Year** 

Danny White

**Most Valuable Player** 

1993, OS - Hunkie Cooper

Offensive Player of the Year

1998, OS - Calvin Schexnayder

Rookie of the Year

2010, WR - Rod Windsor

ArenaBowl MVP

1994, QB - Sherdrick Bonner

1997, QB – Donnie Davis

**ArenaBowl Ironman** 

1997, WR/LB - Hunkie Cooper

## **AFL SEASON AWARDS**

#### **Ironman of the Year**

1999, 2000 WR/LB - Hunkie Cooper 2003, 2006 WR/DB- Randy Gatewood

#### 15<sup>th</sup> Anniversary First Team

Bob McMillen Hunkie Cooper

#### 15th Anniversary Second Team

Calvin Schexnayder Cecil Doggette

#### AFL's 20 Greatest Players (2006)

#5- Hunkie Cooper

#8- Sherdrick Bonner

#17- Randy Gatewood

#20- Bob McMillen

#### **Hall of Fame**

Danny White

#### **AFLWA Player of the Year**

2005, OS- Siaha Burley

## **ALL-ARENA RATTLERS**

#### All-Arena First Team

1993	Hunkie Cooper
1995	Hunkie Cooper
1996	Hunkie Cooper
1997	Randy Gatewood
	Calvin Schexnayder
1998	Sherdrick Bonner
	Calvin Schexnayder
1999	Cecil Doggette
2000	Bob McMillen
	Hunkie Cooper
2002	Chris Horn
2003	Sherdrick Bonner
	Randy Gatewood
2004	Bryan Henderson
	·

Randy Gatewood

#### All-Arena Second Team

2005

a Second Team
Cedric Tillman
Doc Wise
Randy Gatewood
Sherdrick Bonner
Hunkie Cooper
Bob McMillen
Randy Gatewood
Hunkie Cooper
Sherdrick Bonner
Randy Gatewood
Sherdrick Bonner
Cecil Doggette
Siaha Burley

#### All-Ironman Team

Hunkie Cooper
Hunkie Cooper
Hunkie Cooper
Randy Gatewood
Stacy Evans
Randy Gatewood
Wendall Gaines
Randy Gatewood
Wendall Gaines

#### All-Rookie Team

1999	Chad May
	Stacy Evans
2000	Wendall Gaines
2001	Chris Horn
2003	Bryan Hendersor
2007	Trandon Harvey
	Keyuo Craver
2008	Atlas Herrion

#### **All-Star Games**

THI DULL	Guines
1993	Paul Justin
	Richard Ashe
	Chris Baus
	Arnold Campbell
	Garland Rivers
	Luis Zendejas
	Danny White

# WEEKLY AWARDS WON

YEAR	WEEK	AWARD	POSITION	PLAYER
1992	Week 9	MVP	QB	Gene Johnson
1993	Week 2	Ironman	WR/DB	Roy Hurd
1993	Week 5	MVP	OS	Hunkie Cooper
1993	Week 8	MVP	QB	Paul Justin
1993	Week 11	MVP	OS	Hunkie Cooper
1994	Week 4	MVP	K	Luis Zendejas
1994	Week 11	MVP	QB	Sherdrick Bonner
1995	Week 3	MVP	QB	Aaron Garcia
1996	Week 2	Ironman	WR/LB	Hunkie Cooper
1996	Week 5	MVP	QB	Sherdrick Bonner
1996	Week 8	Ironman	WR/DB	Randy Gatewood
1996	Week 9	Ironman	FB/LB	Michael "Bo" Kelly
1996	Week 10	MVP	QB	Sherdrick Bonner
1997	Week 4	Ironman	WR/DB	Randy Gatewood
1997	Week 11	MVP	QB	Sherdrick Bonner
1997	Week 13	Ironman	WR/LB	Hunkie Cooper
1997	Week 13	MVP	QB	Sherdrick Bonner
1998	Week 1	MVP	QB	Sherdrick Bonner
1998	Week 14	MVP	OS	Calvin Schexnayder
1999	Week 1	MVP	QB	Donnie Davis
1999	Week 7	Ironman	RB/LB	Bob MacMillen
1999	Week 9	MVP	QB	Donnie Davis
1999	Week 10	Ironman	WR/DB	Hunkie Cooper
1999	Week 12	Ironman	WR/DB	Hunkie Cooper
1999	Week 13	MVP	QB	Chad May
2000	Week 13	Ironman	FB/LB	Bob McMillen
2001	Week 2	Ironman	WR/LB	Hunkie Cooper
2001	Week 9	Ironman	WR/LB	Chris Horn
2001	Week 10	MVP	OS	Calvin Schexnayder
2002	Week 2	MVP	QB	Sherdrick Bonner
2002	Week 6	MVP	OS	Chris Horn
2002	Week 11	MVP	QB	Sherdrick Bonner
2002	Week 12	MVP	QB	Sherdrick Bonner
2002	Week 13	Defense	DS	Cecil Doggette
2002	Week 16	Defense	DS	Cecil Doggette
2002	Week 16	Ironman	FB/LB	John Peaua
2003	Week 2	Ironman	WR/DB	Randy Gatewood
2003	Week 3	Offense	QB	Sherdrick Bonner
2003	Week 3	Ironman	WR/LB	Hunkie Cooper
2003	Week 6	Defense	WR/DB	Randy Gatewood
2003	Week 11	Offense	QB	Sherdrick Bonner
2003	Week 12	Offense	QB	Sherdrick Bonner
2004	Week 4	Ironman	WR/LB	Hunkie Cooper

# WEEKLY AWARDS WON

YEAR	WEEK	AWARD	POSITION	PLAYER
2004	Week 11	Offense	QB	Sherdrick Bonner
2004	Week 14	Offense	QB	Sherdrick Bonner
2004	Week 17	Defense	OL/DL	Bryan Henderson
2005	Week 16	Ironman	WR/LB	Tom Pace
2006	Week 4	Offense	OS	Damien Groce
2006	Week 6	Ironman	WR/DB	Randy Gatewood
2006	Week 7	Ironman	WR/DB	Randy Gatewood
2006	Week 9	Ironman	WR/DB	Randy Gatewood
2006	Week 11	Offense	WR/DB	Randy Gatewood
2006	Playoffs (WC)	Defense	OL/DL	Wendall Gaines
2008	Week 13	Defense	DB	Isaiah Trufant
2010	Week 1	Defense	DB	Riley Swanson
2010	Week 3	Playmaker	WR	Trandon Harvey
2010	Week 4	Offense	WR	Rod Windsor
2010	Week 4	Highlight	WR	Anthony Mix
2010	Week 8	Highlight	DB/KR	Terrance Sanders
2010	Week 10	Offense	WR	J.J. McKelvey
2010	Week 11	Offense	QB	Nick Davila
2010	Week 11	Catch	WR	Rod Windsor



## ALL-TIME ATTENDANCE

Year	Home Games	Attendance	Average	Sellout
1992*	Regular Season (5)	77,525	15,505*	5
1993*	Regular Season (6)	93,030	15,505*	6
	Playoffs (1)	15,505	15,505*	1
1994	Regular Season (7)	105,358	14,692	2
	Playoffs (1)	12,178	12,178	0
1995	Regular Season (6)	92,577	15,334	4
	Playoffs (1)	14,761	14,761	0
1996	Regular Season (7)	107,743	15,359	5
	Playoffs (1)	15,129	15,129	0
1997#	Regular Season (7)	111,858	15,980	3
	Playoffs (3)	48,826	16,275	1
1998	Regular Season (7)	110,488	15,784	0
	Playoffs (2)	27,166	13,583	0
1999	Regular Season (7)	105,406	15,058	0
	Playoffs (1)	11,671	11,671	0
2000	Regular Season (7)	98,155	14,022	0
	Playoffs (1)	9,471	9,471	0
2001	Regular Season (7)	89,266	12,752	0
	Playoffs (1)	9,535	9,535	0
2002	Regular Season (7)	95,182	13,597	0
	Playoffs (2)	24,676	12,338	0
2003	Regular Season (8)	104,225	13,028	0
	Playoffs (1)	11,862	11,862	0
2004	Regular Season (8)	104,005	13,000	0
	Playoffs (3)	41,577	13,859	1
2005	Regular Season (8)	91,615	11,451	0
2006	Regular Season (8)	81,535	10,191	0
	Playoffs (1)	7,982	7,982	0
2007	Regular Season (8)	80,619	10,077	0
2008&	Regular Season (8)	94,637	11,830	0
	Playoffs (1)	10.862	10,862	0
2010	Regular Season (8)	86,380	10,798	^1
Totals	Regular Season (113)	1,531,304	12,787	26
	Playoffs (19)	253,219	13,327	3
	Games (132)	1,708,941	12,947	29

<sup>\*</sup>Sellout season

#### 29 Sellouts

Record Crowd - 17,436 (standing room only), ArenaBowl XI, Monday, August 25

<sup>#</sup>Expanded arena capacity to 16,923 from 15,505

<sup>&</sup>amp; Reduced arena capacity from 16,923 to 14,398


<sup>^</sup>Team gave away all tickets to opening night game

# ARENA FOOTBALL LEAGUE

## AFL COMMISSIONER

### JERRY B. KURZ **COMMISSIONER**

Jerry B. Kurz returns for his second season as the AFL's Commissioner. Commissioner Kurz has been involved with Arena Football for the past 25 years, including five seasons as president with arenafootball2 (af2). Out-tenured only by the creator of Arena Football, Jim Foster, Kurz has dedicated his life to furthering the sport with a strong business ethic and core values meant to bring the highest quality product to the ever-growing fan base of arena football fans.



In his time as the president of the af2, the league saw extensive growth in small-to-mid sized markets, building an extremely dedicated fan base across the country. That foundation helped to fuel the return of the Arena Football League in 2010 after a year on hiatus due to financial instability. Kurz and a group of enthusiastic investors arranged the acquisition of the AFL's assets in bankruptcy court in late 2009 and revived the league in early 2010, fulfilling the promise that arena football would be played in 2010.

Kurz has also served as the AFL's Vice President of International Development, where he was in charge of the League's international exposure. During his tenure, he was responsible for administering the H3 Visa program, allowing international players to play for AFL teams stateside. He also arranged and executed all internationally played games for the Arena Football League.

Arena Football isn't Kurz's only claim to fame. He is also a founding member of Gridiron Enterprises, Inc., a sports consulting firm based out of Chicago. Gridiron Enterprises, consisting of Kurz, Foster and attorney William Niro, is the original founder of the AFL. Kurz has been a player, a coach, a general manager and an owner during his lifelong involvement with the game of football. He is also a member of four football Hall of Fames, including membership in the first class of the Arena Football Hall of Fame as well as membership in the arenafootball2 Hall of Fame.

Kurz attended the University of Oklahoma as an undergraduate and later earned his Juris Doctor Degree at Northern Illinois. Kurz is a licensed attorney in Illinois and operated a law firm with his wife, Kathryn Hall, for 20 years. Jerry and his wife, Kathryn, have one son named Matthew who is currently a football coach at Lake Forest College.

## MISSION STATEMENT

"To serve our community with pride and passion as a quality example of individual and team excellence on the field, in the office, at the arena and within the community by consistently exceeding our customers' expectations by demonstrating the highest character, appreciation and respect for our game, customers, teammates and partners as a costeffective and visionary organization providing a total entertainment experience."

## FANS' BILL OF RIGHTS

that we serve, appreciate their support and for their purchasing power. dedicate ourselves collectively to protecting their rights as the greatest sports and en- We believe that every Fan is entitled to intertainment Fans in the world.

wholesome environment for guests and with a first-class entertainment experience, formance,

We believe that every Fan demands that we We believe that Fans expect the Arena the finest of fair competition at all times.

We believe that every Fan deserves our very best effort on a consistent basis, on every We believe that Fans expect us to honor our play on the field, every action in the stands, country and to be involved in our communievery call to our office, and every involve- ties to make contributions for a better, safer, ment in our community.

they depart.

In furtherance of our Mission Statement, We believe that every Fan should receive we, the players, coaches, officials, staff and the very best in competitive football, enterowners of the AFL are thankful to the Fans tainment, merchandise, food and beverage

teract with and have access to players and coaches for autographs and conversation in We believe that every Fan is entitled to a recognition of their support at every game.

family members, free of violence, profane We believe that Fans are entitled to fast, acgestures and language or rude and invasive curate, and complete information about our behavior that could in any way interfere players, coaches, league, games, and per-

maintain absolute respect for the game of Football League to be comprised of gentle-Arena Football and maintain the integrity of men and ladies who are examples and role models for youth, free of physical violence, drugs, alcohol, and gambling abuse.

and more positive place to live.

We believe that Fans should know that We believe that every Fan is entitled to a we are committed to serve and not to be total entertainment experience at an afford- served, to give and not to just take, and able cost for all members of the family from to inspire and encourage people to higher the time they arrive at the arena to the time levels of personal and professional achievement, growth, maturity, and respect for each other.

## **2011 AFL SCHEDULE**

#### Week 1 Friday, March 11, 2011

Philadelphia @ Pittsburgh , 8:00 pm Tampa Bay @ New Orleans , 8:00 pm Spokane @ San Jose , 10:30 pm Saturday, March 12, 2011 Kansas City @ Dallas , 1:00 pm Jacksonville @ Arizona, 8:05 pm **Sunday, March 13, 2011** Tulsa @ Georgia, 4:05 pm Monday, March 14, 2011 Chicago @ Milwaukee , 8:30 pm

#### Week 2

Thursday, March 17, 2011 Tampa Bay @ Utah , 9:00 pm Friday, March 18, 2011 Georgia @ Jacksonville , 8:00 pm Orlando @ New Orleans, 8:00 pm Philadelphia @ Chicago , 8:00 pm Kansas City @ San Jose, 10:30 pm Saturday, March 19, 2011 Tulsa @ Dallas , 1:00 pm Iowa @ Pittsburgh , 7:30 pm Milwaukee @ Arizona , 8:05 pm Cleveland @ Spokane , 10:00 pm

#### Week 3 Friday, March 25, 2011

Spokane @ Iowa, 8:00 pm San Jose @ Chicago , 8:30 pm Saturday, March 26, 2011 New Orleans @ Jacksonville , 7:00 pm Utah @ Orlando , 7:30 pm **Sunday, March 27, 2011** Cleveland @ Tampa Bay , 7:30 pm Monday, March 28, 2011 Arizona @ Tulsa, 7:00 pm Pittsburgh @ Milwaukee , 8:30 pm

#### Week 4

Thursday, March 31, 2011 Dallas @ Utah , 9:00 pm Friday, April 1, 2011 Jacksonville @ Tampa Bay , 8:00 pm Iowa @ San Jose, 10:30 pm Kansas City @ Spokane, 11:00 pm Saturday, April 2, 2011 Chicago @ Cleveland , 4:00 pm Tulsa @ Pittsburgh , 7:30 pm Georgia @ New Orleans , 8:00 pm Orlando @ Arizona, 8:05 pm Monday, April 4, 2011 Philadelphia @ Milwaukee, 8:30 pm

#### Week 5

Friday, April 8, 2011 Dallas @ Georgia , 8:00 pm Utah @ San Jose, 10:30 pm Saturday, April 9, 2011 Philadelphia @ Orlando , 7:30 pm Iowa@ Kansas City, 8:30 pm

#### Week 6 Friday, April 15, 2011

Tampa Bay @ Philadelphia, 8:00 pm Milwaukee @ Dallas , 8:30 pm Spokane @ Utah , 9:00 pm Saturday, April 16, 2011 Jacksonville @ Pittsburgh , 7:30 pm New Orleans @ Cleveland, 7:30 pm Orlando @ Georgia, 7:30 pm Arizona @ Kansas City, 8:00 pm San Jose @ Tulsa, 8:00 pm Chicago @ Iowa, 8:05 pm

#### Week 7 Friday, April 22, 2011

Pittsburgh @ New Orleans , 8:00 pm Kansas City @ Chicago, 8:00 pm Saturday, April 23, 2011 Cleveland @ Jacksonville , 7:00 pm Dallas @ Tampa Bay , 7:30 pm Spokane @ Orlando , 7:30 pm Georgia @ Milwaukee, 8:00 pm Iowa @ Tulsa, 8:00 pm Utah @ Arizona, 8:05 pm Philadelphia @ San Jose, 10:30 pm

#### Week 8 Friday, April 29, 2011

Tulsa @ Cleveland , 7:30 pm Dallas @ Kansas City, 8:30 pm Saturday, April 30, 2011 Pittsburgh @ Georgia , 7:30 pm Orlando @ Jacksonville , 8:00 pm New Orleans @ Chicago , 8:00 pm Tampa Bay @ Milwaukee , 8:00 pm Philadelphia @ Iowa , 8:05 pm Arizona @ Spokane, 10:00 pm

#### Week 9 Friday, May 6, 2011

Jacksonville @ Philadelphia , 7:05 pm Milwaukee @ Cleveland , 7:30 pm Tampa Bay @ Orlando , 8:00 pm Utah @ Georgia , 8:05 pm Iowa @ Dallas , 8:30 pm Saturday, May 7, 2011 Chicago @ Tulsa, 8:00 pm New Orleans @ Kansas City, 8:00 pm Spokane @ Pittsburgh, 8:00 pm Arizona @ San Jose, 10:30 pm

#### Week 10

Friday, May 13, 2011 Georgia @ Philadelphia , 7:05 pm Kansas City @ Tampa Bay , 7:30 pm Iowa @ Jacksonville , 8:00 pm Tulsa @ New Orleans, 8:00 pm Saturday, May 14, 2011 Cleveland @ Orlando , 7:30 pm San Jose @ Pittsburgh , 7:30 pm Chicago @ Arizona , 8:05 pm Milwaukee @ Utah , 9:00 pm Dallas @ Spokane , 10:00 pm

## 2011 AFL SCHEDULE

#### Week 11 Friday, May 20, 2011

Arizona @ New Orleans , 8:00 pm Tampa Bay @ Spokane , 11:00 pm **Saturday, May 21, 2011**Philadelphia @ Cleveland , 7:00 pm Jacksonville @ Georgia , 7:35 pm Kansas City @ Tulsa , 8:00 pm

San Jose @ Utah , 9:00 pm Sunday, May 22, 2011

Dallas @ Chicago , 4:00 pm

#### Week 12

Thursday, May 26, 2011
Orlando @ Milwaukee , 8:00 pm
Friday, May 27, 2011
New Orleans @ Philadelphia , 7:05 pm
Utah @ Iowa , 8:05 pm
Tulsa @ Chicago , 8:30 pm
Saturday, May 28, 2011
Spokane @ Kansas City , 8:00 pm
Cleveland @ Arizona , 8:05 pm
Pittsburgh @ Dallas , 8:30 pm

Georgia @ San Jose, 10:30 pm

#### Week 13

Friday, June 3, 2011
Milwaukee @ Philadelphia , 7:05 pm
Jacksonville @ New Orleans , 8:00 pm
Saturday, June 4, 2011
Chicago @ Kansas City , 2:00 pm
Cleveland @ Pittsburgh , 7:30 pm
Tampa Bay @ Georgia , 7:35 pm
Orlando @ Iowa , 8:05 pm
San Jose @ Dallas , 8:30 pm

#### Week 14

Friday, June 10, 2011
Philadelphia @ Spokane , 8:00 pm
Saturday, June 11, 2011
Georgia @ Cleveland , 7:00 pm
Jacksonville @ Orlando , 7:30 pm
Pittsburgh @ Tampa Bay , 7:30 pm
Kansas City @ Milwaukee , 8:00 pm
Utah @ Tulsa , 8:00 pm
Iowa @ Arizona , 8:05 pm

Arizona @ Utah , 9:00 pm

#### Week 15

Friday, June 17, 2011
Tulsa @ Philadelphia , 7:05 pm
Orlando @ Tampa Bay , 8:00 pm
New Orleans @ Georgia , 8:05 pm
Saturday, June 18, 2011
Milwaukee @ Jacksonville , 7:00 pm
San Jose @ Arizona , 8:05 pm
Dallas @ Iowa , 8:05 pm
Pittsburgh @ Utah , 9:00 pm
Chicago @ Spokane, 10:00 pm
Sunday, June 19, 2011
Cleveland @ Kansas City , 2:00 pm

Week 16
Friday, June 24, 2011
Kansas City @ Utah , 8:00 pm
Saturday, June 25, 2011
San Jose @ Cleveland , 7:00 pm
Tampa Bay @ Jacksonville , 7:00 pm
Arizona @ Philadelphia , 7:05 pm
Milwaukee @ Pittsburgh , 7:30 pm
Georgia @ Orlando , 7:30 pm
Dallas @ Tulsa , 8:00 pm
Spokane @ New Orleans , 8:00 pm
Sunday, June 26, 2011
Iowa @ Chicago , 4:00 pm

#### Week 17 Friday, July 1, 2011

New Orleans @ Tampa Bay , 7:30 pm Pittsburgh @ Orlando , 8:00 pm Tulsa @ Iowa , 8:05 pm Utah @ Chicago , 8:30 pm Jacksonville @ San Jose , 10:30 pm Saturday, July 2, 2011 Cleveland @ Milwaukee , 8:00 pm Spokane @ Arizona , 8:05 pm Philadelphia @ Dallas , 8:30 pm

#### Week 18

Friday, July 8, 2011
Cleveland @ Philadelphia , 8:00 pm
Milwaukee @ New Orleans , 8:00 pm
Saturday, July 9, 2011
Dallas @ Jacksonville , 7:00 pm
Chicago @ Georgia , 7:35 pm
Tampa Bay @ Tulsa , 8:00 pm
Kansas City @ Iowa , 8:05 pm
Utah @ Spokane , 10:00 pm
Orlando @ San Jose , 10:30 pm
Sunday, July 10, 2011
Arizona @ Pittsburgh , 7:30 pm

#### Week 19 Friday, July 15, 2011

Pittsburgh @ Cleveland , 8:00 pm Jacksonville @ Kansas City , 8:30 pm Saturday, July 16, 2011 Georgia @ Tampa Bay , 7:30 pm Iowa @ Milwaukee , 8:00 pm Orlando @ Tulsa , 8:00 pm Chicago @ Dallas , 8:30 pm New Orleans @ Utah , 9:00 pm San Jose @ Spokane , 10:00 pm

#### Week 20

Friday, July 22, 2011
Pittsburgh @ Philadelphia , 7:05 pm
Utah @ Cleveland , 7:30 pm
Spokane @ Jacksonville , 8:00 pm
Saturday, July 23, 2011
New Orleans @ Orlando , 7:30 pm
San Jose @ Tampa Bay , 7:30 pm
Milwaukee @ Chicago , 8:00 pm
Tulsa @ Kansas City , 8:00 pm
Georgia @ Iowa , 8:05 pm
Arizona @ Dallas , 8:30 pm

## NFL NETWORK SCHEDULE

#### **NFL NETWORK "ARENA FOOTBALL FRIDAY" GAME OF THE WEEK**

WEEK	DATE	<b>VISITING TEAM</b>	<b>HOME TEAM</b>
1	11 March	Philadelphia	Pittsburgh
2	18 March	Philadelphia	Chicago
3	25 March	Spokane	Iowa
4	01 April	Jacksonville	Tampa Bay
5	08 April	Dallas	Georgia
6	15 April	Tampa Bay	Philadelphia
7	22 April	Kansas City	Chicago
8*	30 April*	Orlando	Jacksonville
9	06 May	Tampa Bay	Orlando
10	13 May	Tulsa	New Orleans
11	20 May	Arizona	New Orleans
12	27 May	Utah	Iowa
13	03 June	Jacksonville	New Orleans
14	10 June	Philadelphia	Spokane
15	17 June	Orlando	Tampa Bay
16	24 June	Kansas City	Utah
17	01 July	Pittsburgh	Orlando
18	08 July	Cleveland	Philadelphia
19	15 July	Pittsburgh	Cleveland
20	22 July	Spokane	Jacksonville

<sup>\*</sup>This broadcast is Saturday night due to the NFL Draft schedule.

#### **PLAYOFFS ON NFL NETWORK First Round**

July 29-30

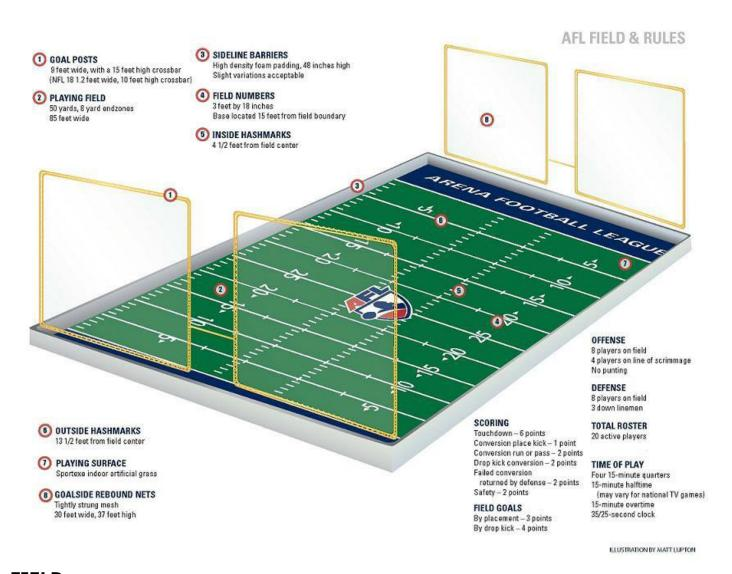
#### **Conference Championship Round**

August 5-6

#### **ArenaBowl XXIV**

August 12

## RULES OF THE GAME



#### **FIELD**

- An indoor padded surface 85 feet wide and 50 yards long with eight-yard end zones.
- Goal posts are nine feet wide with a crossbar height of 15 feet (NFL goal posts are 18-1/2 feet wide with the crossbar at 10 feet).
- The goal-side rebound nets are 30 feet wide by 32 feet high. The bottoms of the nets are eight feet above the ground.
- Sideline barriers are 48 inches high and made of high-density foam rubber.

#### **EQUIPMENT**

The official football is the same size and weight as the National Football League ball.
 Each ball is manufactured by Spalding, a division of Russell Corporation.

#### PLAYERS AND FORMATIONS

- Eight players on the field; 21-man active roster; three-man inactive roster.
- Players may play both offense and defense.

## RULES OF THE GAME

#### PLAYERS AND FORMATIONS (CONTINUED)

- Substitution: Coaches are permitted to substitute players at will.
- Four (4) offensive players must line up on the line of scrimmage.
- Three (3) defensive players must be down linemen (in a three- or four-point stance). One linebacker may blitz on either side of the center. Alignment is two-or-more yards off the line of scrimmage. No stunting or twisting.
- Offensive motion: One receiver may go in forward motion before the snap.

#### **TIMING**

- Four 15-minute quarters with a 15-minute halftime.
- The clock stops for out-of-bounds plays or incomplete passes only in the last minute of each half and when the referee deems it necessary for penalties, injuries or timeouts.
- Each team is allowed three (3) timeouts per half.

#### MOVEMENT OF THE BALL AND SCORING

- Four (4) downs are allowed to advance the ball 10 yards for a first down, or to score.
- Six (6) points for a touchdown.
- One (1) point for a conversion by place kick after a touchdown, two (2) points for a conversion by drop kick and two (2) points for a successful run or pass after a touchdown.
- Three (3) points for a field goal by placement or four (4) points for a field goal by drop kick.
- Two (2) points for a safety.

#### **KICKING**

- Kickoffs are from the goal line. Kickers may use a one-inch tee.
- Punting is illegal. On fourth down, a team may go for a first down, touchdown or field
- The receiving team may field any kickoff or missed field goal that rebounds off the net.
- Any untouched kickoff, which is out of bounds, will be placed at the 20-yard line or the place where it went out-of-bounds, whichever is more advantageous to the receiving team.

#### **PASSING**

• Receivers must have one foot inbounds for a catch. A forward pass that rebounds off the rebound net or sideline barrier is a live ball and is in play until it touches the playing surface.

#### **OVERTIME RULES**

- Overtime periods are 15 minutes for both the regular season and the playoffs.
- Each team gets one possession to score. If, after each team has had one possession, one team is ahead, that team wins. If the teams are tied after each has had a possession, the next team to score wins.

## **GLOSSARY OF TERMS**

**BALL IN THE STANDS** – When a ball is thrown or bounces into the seats surrounding the playing field, the "lucky" fan that catches the ball keeps it.

**DROP KICK** – A drop-kicked FG is worth 4 points. A drop-kicked extra point is worth 2 points. Former Milwaukee Mustangs kicker Kenny Stucker is the last man to have connected on a two-point dropkick (1997).

**FANS** – More than 22 million fans have experienced an AFL game in the League's 21-Year History. Last year, in 2007, the AFL drew a record 1,887,054 fans in the regular season, and including the postseason, more than 2 million fans attended games for the first time in League history.

**IRONMAN** – Signifies participants playing both offense and defense.

"MAC" AND "JACK" LINEBACKERS – "Mac" may rush the QB straight on without stunting, twisting or drop-back coverage. "Jack" must stay within an imaginary box behind the line of scrimmage. Either LB may cover the fullback or tight end.

**OFFENSIVE MOTION** – Unlike stadium-played football, one offensive back may go into forward motion prior to the snap of the ball.

**OVERTIME** – Arena Football has a unique overtime rule. If a contest is tied after regulation, teams will play a 15-minute overtime. Each team will have one opportunity to score. If, after each team has had one chance to score, the game is tied, the first team to score is crowned the winner.

**REBOUND NETS** – Goal-side rebound nets extend outward from each upright. The nets are 30-feet wide, 32-feet high and extend to 40 feet above the playing surface. The bottom bars of the frames are positioned eight feet above the surface. The "scoring area" is nine-feet wide and 15-feet high. Nets are stretched taut so that a missed kick attempt will rebound off the net and back into the field of play. Once the ball caroms off the net, it's live.

**SIDELINE BARRIERS** – Similar to the sideboards that surround a hockey rink, the sideline barrier encircles the playing surface. The barrier is made of a high-density foam pad, measuring four inches thick.

**STUNTING OR TWISTING** – When a defensive lineman is rushing the passer, there's no "stunting" or "twisting". In other words, linemen are required to power past offensive linemen.

**TIGHT END** – One offensive lineman must declare himself a tight end prior to the snap by simply raising his arm and "declaring" himself a tight end. The Mac (rush-eligible) linebacker must line-up on the opposite side of the center from the tight end.

**TWO-WAY PLAYERS** – One of the most "throwback" features of the Arena Football League is the fact that the game features eight-on-eight football, where at times, some players will play both offense and defense.

## MISC. INFORMATION

#### **ROSTER LIMITS**

From the first day the League allows the signing of free-agent SELECTION OF TEAMS players until the first league-sanctioned cut-down date, teams are prohibited from having more than 35 players on their roster. Players listed on the active list or free-agent signees are considered. American and National. The four qualifying teams in each confereligible to be counted for the 35-man roster.

Teams will be required to reduce their active lists to 24 players by 5 p.m. CST on the last day of camp. The 21-man active list and three practice players will remain in effect for the remainder of the regular season and the playoffs, including ArenaBowl XXIV.

Each team may maintain a maximum 21-player roster and 3-player practice squad during the regular season. Every club may dress a maximum of 21 players for each game. Teams may have a gameday inactive list with a maximum of three players. In a documented emergency, a team may add an emergency kicker to off in ArenaBowl XXIV on August 12th at the home venue of the their roster, no later than one hour before kickoff.

#### **TRADES**

The trading period began on the Monday following ArenaBowl XXIII—and will end at 5 p.m. CST on Sunday, May 15, 2010. Upon reporting to his new team, each traded player must pass the steps will be taken to determine rank. physical given by his new team. Failure to pass the physical and/ or failure to report will nullify the trade.

#### **RESERVE LISTS**

The reserve list of each team consists of the following categories; retired, refused to report, left squad, injured reserve, injured exempt, team suspended, league suspended, other league exempt and physically unable to perform.

#### **INJURED RESERVE**

February 19

A player who is placed on injured reserve list must remain on in- Two Clubs jured reserve for a minimum of four weeks. Training camp weeks 1. will not count against that total. Teams activating players from their injured reserve list must do so no less than 24 hours prior to 2. that team's game.

#### **KEY 2011 CALENDAR DATES**

Dates in grey for teams with a bye in Week 1 Players may report for physicals and meetings

•	only
February 20	1st day of camp. No pads ( 35 man roster due
	at 5 p.m. CST)
February 23	1st day of full pad practice
February 26	Teams with 1st game bye begin camp
February 27	1st day of camp. No pads (35 man due)
March 2	1st day of full pads
March E	Destared players mayo into regular season

March 5 Rostered players move into regular season housing

March 6 Training camp end (24 man roster due at 5

p.m. CST)

Regular Season begins March 11/12

March 12 Rostered players move into regular season

housing

Marc h 13 Training camp end (24 man roster due at 5

p.m. CST)

Trade deadline May 15

June 15 Future considerations must be completed July 17 End of season reassignment begins

July 22/23 Regular season ends July 30/31 PLAYOFFS-First Round

PLAYOFFS - Conference Championships August 5/6

August 12/13 ArenaBowl XXIV

#### PLAYOFF QUALIFICATION,

Eight teams qualify for the playoffs, four from each conference-ence consist of the two division champions and two Wild Cards, determined by best overall record. Seeding in each conference is based on overall record, with the top two seeds in each conference reserved for the division champions, regardless of record. In the First Round, July 29-30, the first two seeds in each conference are the two division winners. The next two teams are seeded by next best two overall records. Teams ranked 1 and 2 earn home playoff games with 1 hosting 4 and 2 hosting 3. In the Conference Championship Round, August 4-5 the winner of the 1-4 game plays the winner of the 2-3 game. The home team is decided by the team with the higher seed. The winners of the Second Round will face higher seeded team.

#### Tiebreaking Procedures

If, at the end of the regular season, two or more clubs in the same division are tied with identical won-lost percentages, the following

#### **Division Champions**

If two teams are tied for Division Champions...

- Record in Head to Head games
- Record within the Division
- Record against common opponents 3.
- 4. Point spread in Head to Head games
- Point spread in games against common opponents
- 6. Coin toss

- Head-to-head best won-lost percentage in games
- If teams split head-to-head games, the next tiebreaker will be the point differential in those two games.
- 3. Best won-lost percentage in common games, if appli
- Strength of schedule strength up.
- 5. Best net total touchdowns in all games
- Coin toss 6.

#### **Three or More Clubs**

- If two clubs remain tied after a third club is eliminated during any step, tiebreaker reverts to step 1 of the twoclub format
- If one team wins multiple-team tiebreaker to advance to playoff round, remaining teams revert to step 1 of the two-club format
- All teams must have played head-to-head for step 1 to be utilized in a multiple-team tie.
  - 1. Head-to-head best won-lost percentage in games among clubs.
  - 2. Best won-lost percentage in common games, if ap plicable
  - 3. Strength of schedule strength up.
  - Best net total touchdowns in all games.
  - 5. Coin toss

## AFL OFFICIALS

#### **SUPERVISOR**

Carl T. Paganelli

ASSISTANT SUPERVISORS David Chesney Buddy Ward		R	Tony Canella	R	Alex Kemp
		U	Paul Frerking	U	Ed Feaster
		HL	Matt Kukar	HL	Mike Dolce
		LJ	Tim McGowan	LJ	Paul Engelberts
		BJ	Larry Orrico	BJ	Jake Kemp
R	Tom McCabe	R	Shawn Hochuli	R	Joe Pester
U	Jeff Carr	U	Matt Richards	U	Chad Bowers
HL	Neil Brunner	HL	Ed Walker	HL	Marc Bovos
LJ	Brad Brunet	LJ	Jim Wharrie	LJ	Rick Podraza
BJ	Reginald Berry	BJ	Mearl Robinson	BJ	Derrick Rhone-Dunn
R	Scott Vaughn	R	Shane Anderson	R	Kevin Stine
U	Scott Brown	U	Roger Stewart	U	Ramon George
HL	Adam Savoie	HL	Matt Dornan	HL	Scott Peterson
LJ	RG Detillier	LJ	Steve Kovac	LJ	John Hoffmann
BJ	Alvin Moore	BJ	Steve Currie	BJ	Bud McCleskey
R	David Cutaia	R	Jim Corpora	R	Larry Smith
U	Al Granado	U	Mike Moore	U	Robert Colosimo
HL	Ken Leffle	HL	Harold Mitchell	HL	Kelly Saalfeld
LJ	Terri Valenti	LJ	Reggie Smith	LJ	David Meslow
BJ	John Jenkins	BJ	James Cole	BJ	Jeff Johnson
R	Chris Snead	R	Perry Havener	Swing Officials Ken Ray Steve Strimling Scott Campbell Billy Beckett Craig Griffith	
U	Oscar Shorten	U	Steve Coullias		
HL	Glen Fucik	HL	Steve Clouse		
LJ	Brad Rogers	LJ	Grantis Bell		
BJ	Lo Van Pham	BJ	Jimmy Russell		

Folayan Kindred

John Drayton

## AFL MEDIA CONTACTS

#### **AFL COMMUNICATIONS**

15 E. 5th Street, Suite 2221, Tulsa, OK 74103 TEL: 918/508-2300 - FAX: 918/508-2301 www.arenafootball.com

Evan Vladem - Manager, Media Services & Public Relations: 918/508-2309 evladem@arenafootball.com Marissa Merritt - Media Support: 918/508-2308 mmerritt@arenafootball.com

#### **ARIZONA RATTLERS**

Zach Truty 480/924-0208 ztruty@azrattlers.com

#### CHICAGO RUSH

Erin Herrmann 847/882-9400 eherrmann@arenarush. com

#### **CLEVELAND GLADIATORS**

Sean Wyatt 216/685-9000 x201 swyatt@clevelandgladiators.com

#### **DALLAS VIGILANTES**

Stephen Evans 972/378-9852 stephen@dallasvigilantes. com

#### **GEORGIA FORCE**

Justin Hanchey 770/609-1307 jhanchey@goergiaforce. com

#### **IOWA BARNSTORMERS**

Matt Strawn 515/402-6270 mstrawn@theiowabarnstormers.com

#### **JACKSONVILLE SHARKS**

Andy Wenstrand 904/621-0700 x5 andy@jaxsharks.com

#### KANSAS CITY COMMAND

Neal Fletcher 913/383-9242 x5349 nfletcher@kccommand. com

#### **MILWAUKEE MUSTANGS**

Jason Clark 414/224-4000 jclark@mkemustangs.com

#### **NEW ORLEANS VOODOO**

Brandon Rizzuto 504/782-3590 brandon@aflvoodoo.com

#### **ORLANDO PREDATORS**

Amanda Norvell 407/704-6196 anorvell@orlandopredators.com

#### PHILADELPHIA SOUL

Tom Goodhines 215/253-4900 x144 tgoodhines@philadelphiasoul.com

#### **PITTSBURGH POWER**

Ethan Vickers 412/434-6320 x112 ethan@brainworkscommunications.com

#### SAN JOSE SABERCATS

Ryan Donough 408/673-3400 x31207 r.donough@thesanjosesabercats.com

#### **SPOKANE SHOCK**

Kevin Malonev 509/242-7471 kmaloney@spokaneshock. com

#### TAMPA BAY STORM

Jim Robinson 813/276-7300 jim@tampabaystorm.com

#### **TULSA TALONS**

Carolyn Siegerist 918/294-1000 carolyn@tulsatalons.com

#### **UTAH BLAZE**

Dana Romney 801/891-9830 danar@utblaze.com

## CHICAGO RUSH

#### **CHICAGO RUSH**

2340 S. River Road, Suite 400 Des Plaines, IL 60018 T: 847-882-9400

F: 847-882-9413 www.arenarush.com



#### **FOOTBALL OPERATIONS**

Head Coach: Bob McMillen

Defensive Coord./Asst. Head Coach: Walt Housman

Offensive Coordinator: Shedrick Bonner Defensive Backs Coach: Titcus Pettigrew

Assistant Coach: Mike Pagliaro Head Trainer: David Jantzi P.T.

Equipment Manager: Jeff Henderson

#### **ADMINISTRATION**

President/General Manager: Gene Nudo Vice President, Ticketing: Ryan Simmons Director of Player Personnel: Scott Bailey

Director of Business Development: Jeff Ziegenhorn

Director of Corp. Partnerships: Ryan Smith Account Executives: Shannon Allen, Peter Grim, Account Executives: Kristi Read, Mark Serraeo Inside Sales Representative: Cole Munson Dance Team Coordinator: Gloria Esposito

Public Relations & Community Relations Coordinator: Erin Herrmann

Director of Game Day Operations: Kimberly Matray Clements

Director of Communications & Media Relations: CJ Clayton (cjclayton611@yahoo.com)

#### **TEAM FACTS**

Arena: Allstate Arena (18,500)

AFL Season: 10th Conference: National Division: Central

Colors: Navy and Silver Team Mascot: Grabowski

Dance Team: Adrenaline Rush Dancers

## CLEVELAND GLADIATORS

#### **CLEVELAND GLADIATORS**

631 Huron Rd. Cleveland, OH 44115 T: 216-685-9000 F: 216-685-9002

www.clevelandgladiators.com



#### **FOOTBALL OPERATIONS**

Head Coach: Steve Thonn

Dir. of Player Personnel: Ron Selesky

Offensive/Defensive Line Coach: Whitney Bell

Defensive Backs Coach: Nick Ward Assistant Coach: Jason Freshwater

Head Trainer: Dean Taylor

Equipment Manager: Brian Freeman

#### **ADMINISTRATION**

Owner/CEO: Jim Ferraro

General Manager/COO: Cory Howerton Assistant General Manager: Phil Tesar Director of Ticketing: Scott Friedman

Media Relations Coordinator: Sean Wyatt (swyatt@clevelandgladiators.com)

#### **TEAM FACTS**

Arena: Quicken Loans Arena (17,500)

AFL Season: 3rd in Cleveland

Conference: American

Division: East

Colors: Red, Black, Grey & White

## **DALLAS VIGILANTES**

#### **DALLAS VIGILANTES**

1280 S. Highway 377 Pilot Point, TX 76258 T: 940-686-8326 F: 940-686-8323

www.dallasvigilantes.com

#### **ADMINISTRATION**

Owner/Genral Manager: Peter C. "Woody" Kern

Chief Operations Officer: Stephen Evans Director of Ticket Sales: Lawrence Levine Ticket Sales Consultant: Jim Tolbert

Director of New Business Development: Zak Martinez

Director of Corporate Partnerships and Sales: Ronnie Davis

Director of Sponsorship Sales: Clint Boeglin Director of Media Relations: Ryan Hammons

Head Coach: Clint Dolezel

#### **TEAM FACTS**

Arena: American Airlines Arena (15,978)

AFL Season: 2nd Conference: National Division: Central

Colors: Blue, Black, Silver and Red



## GEORGIA FORCE

#### **GEORGIA FORCE**

3120 Medlock Bridge Rd Building E, Suite 260 Norcross, GA 30071 T: 770-609-1300 F: 770-609-1347 www.georgiaforce.com



#### **ADMINISTRATION**

President: Ron Evans

General Manager: Chris Hendley

Director of Media Relations/Game Ops: Justin Hanchey

Director of Ticket Sales: Andy Haskell

Director of Creative Services: Drew McDowell Corporate Sponsorships: Mike Sammond Corporate Sponsorships: Bill Blackwell

#### **FOOTBALL OPERATIONS**

Head Coach: Dean Cokinos Assistant Coach: James Carter

Pro Personnel Director: Chris Steuber

#### **TEAM FACTS**

Arena: The Arena at Gwinnett Center (10,500)

AFL Season: 8th

Conference: American

Division: South

Colors: Black, Blue, Silver, White

## **IOWA BARNSTORMERS**

#### **IOWA BARNSTORMERS**

730 3rd Street
Des Moines, IA 50309

T: 515-633-2255 F: 515-564-8451

www.theiowabarnstormers.com



#### **FOOTBALL OPERATIONS**

Head Coach: John Gregory
Assistant Coach: JT Smith
Assistant Coach: Ryan Sloth
Assistant Coach: Jack Whitver
Assistant Coach: Gary Hoffman
Head Trainer: Sarah Banwarth
Equipment Manager: Chris Idler

#### **ADMINISTRATION**

President: Jeff Lamberti

Principal/Owner: Matt Strawn General Manager: John Pettit

Director of Marketing/Game Ops: Greg Boyd Director of Corporate Sponsorships: Becky Beach

Corporate Sponsorships: Kari Putney Director of Ticket Sales: Matt Swim Account Executive: Aaron Roland Account Executive: Grant Young Account Executive: Doug Lang Account Executive: Nick Woods Office Manager/Media Contact:

Steph King (sking@theiowabarnstormers.com)

#### TEAM FACTS

Arena: Wells Fargo Arena (11,209)

AFL Season: 8th Conference: National Division: Central

Colors: Black, Red & Gold

## JACKSONVILLE SHARKS

#### JACKSONVILLE SHARKS

1000 W. Bay Street Jacksonville, FL 32202 T: 904-621-0700

F: 904-819-5626 www.jaxsharks.com



#### **FOOTBALL OPERATIONS**

Head Coach: Les Moss

Defensive Coordinator: Jake Grande

Equipment Manager: BJ Fusco

Director of Sports Medicine: Doug Kliener

#### **ADMINISTRATION**

Managing Partner: Jeff Bouchy

Partner: Larry Payne

Partner / VP of Ticketing: Steve Curran

Director of Media Relations: Andy Wenstrand (andy@jaxsharks.com)

Director of Community Relations: Jeff Strcula

Controller: John Pearce

Senior Sponsorship Sales Representative: Tim Johnson

Sponsorship Sales Representative: Chris Shea

Ticket Representative: Brian Fossick Ticket Representative: Kevin Lee

Ticket Representative: Jeffrey Davis-Cole

#### **TEAM FACTS**

Arena: Sea Best Field at the Jacksonville Veterans Memorial Arena (13,011)

AFL Season: 2nd Conference: American

Division: South

Colors: Blood Red, Midnight Black

## KANSAS CITY COMMAND

#### KANSAS CITY COMMAND

T: 913-748-8046 www.kccommand.com

#### **FOOTBALL OPERATIONS**

Head Coach: Danton Barto

Assistant Head Coach: Brian Hug Defensive Line Coach: Robert Thomas

Defensive Backs Coach: TerrancE Quattlebaum

Offensive Line Coach: Richard McCleskey Equipment Manager: Darren Damewood



President: Pete Likens

Director of Communications: Neal Fletcher

#### **TEAM FACTS**

Arena: Sprint Center (18,500)

AFL Season: 4th
Conference: National
Division: Central

Colors: Black, Blue, White



## MILWAUKEE MUSTANGS

#### **MILWAUKEE MUSTANGS**

933 N. Mayfair Road, Suite 109 Waukesha, WI 53226 T: 414-224-4000 www.mkemustangs.com



Head Coach: Bob Landsee

Assistant Head Coach/Dir., Player Personnel: Mark Stoute Assistant Coach/Defensive Coordinator: Cedric Walker

Asssitant Coach: Eric Raisbeck

Football Equipment Manager: John Laske

Fillies Dance Team Coordinator: Danielle DuFour



Owners: Chris Rebbolz, Todd Hansen & Dave Babi

General Manager: Jason Clark

Director of Media Relations: Chris Carter (ccarter@mkemustangs.com)

VP of Communications: Tom Colleton

**TEAM FACTS** 

Arena: Bradley Center (15,000)

AFL Season: 2nd Conference: American

Division: East

Colors: Orange, Black, Chrome



## NEW ORLEANS VOODOO

#### **NEW ORLEANS VOODOO**

1515 Poydras Street New Orleans, LA 70112 T: 888-277-5526 www.aflvoodoo.com



#### **FOOTBALL OPERATIONS**

Head Coach & Defensive Coordinator: Derek Stingley

Offensive Coordinator: Jon Lyles Line Coach: Kyle Moore-Brown

#### **ADMINISTRATION**

Ownership: Dan Newman

VP/General Manager: Jon Norris

VP/Director of Ticketing & Operations: Jason Coffel

Director of Media Relations: Brandon Rizzuto (brandon@aflvoodoo.com)

#### **TEAM FACTS**

Arena: New Orleans Arena (15,618)

AFL Season: 5th

Conference: American

Division: South

Colors: Purple, Red, Black & Gold

## ORLANDO PREDATORS

#### ORLANDO PREDATORS

302 South Graham Ave Orlando, FL 32803 T: 407-648-4444

F: 407-839-4877

www.orlandopredators.com



Head Coach: Pat O'Hara

Defensive Coordinator: Lee Johnson

Special Teams Coordinator: Gary Gussman

Line Coach: Doug Miller

Equipment Manager: Tom Dillard

Director of Sports Medicine: Joel Johnson Head Athletic Trainer: Kevin Mercuri

#### **ADMINISTRATION**

Managing Partner: Brett Bouchy

Chief Operating Officer: Darrell Harbin

Director of Business Operations: Chris Tamburrelli Director of Corporate Sales: Michele Tamburrelli

Director of Gameday Ops / Corporate Sponsorship Coordinator: Keith Recine Director of Communications: Amanda Norvell (anorvell@orlandopredators.com)

Ticket Manager: Jen Menzel

Senior Ticket Representative: Dan Skokan Senior Ticket Representative: Jack Benigno

Ticket Representative: Rob Levy

Ticket Representative: Marlon McClary Ticket Representative: Justin Sanders Ticket Representative: Mandy Burgan Ticket Representative: Vance O'Connor

#### **TEAM FACTS**

Arena: Amway Center (15,600)

AFL Season: 20th Conference: American

Division: South Colors: Black & Red



## PHILADELPHIA SOUL

#### PHILADELPHIA SOUL

7 Penn Center 1635 Market Street - 17th Floor Philadelphia, PA 19103 T: 215-253-4900 F: 215-253-4933 www.philadelphiasoul.com



#### **FOOTBALL OPERATIONS**

Head Coach: Michel Hohensee

Defensive Coordinator: Ernesto 'Netto" Purnsley

Line Coach: Phil Bogle

Special Teams Coach/Player Personnel: Jack Klebe

Equipment Manager: Ryan McGorry Head Athletic Trainer: Lemar Mosley Team Physician: Dr. David Rubenstein

Video Coordinator: Mike Fox Jr.

#### **ADMINISTRATION**

Ownership: Craig A. Spencer, Ron Jaworski, Pete Ciarrocchi, Cosmo DeNicola

Director of Ticket Sales: Jeremy Van Etten

Sales Manager: Nick Valentino

Manager/Group Sales: Bob Capewell

Account Executives: Tom French, Ryan Kellagher Sales Representatives: Emily Gaul, Curtis Massey Front Row Marketing Services: Liam Weseloh

Director of Corporate Sponsorships: Brian Esposito

McMaster Associates: Jim McMaster Marketing Assistant: Mike Barone Community Relations: Shannon Hodge

Communications:

Tom Goodhines, General Manager (tgoodhines@philadelphiasoul.com)

Sara Kalman, Media Relations (skalman@philadelphiasoul.com)

Dom Principato, Media Relations (dprincipato@philadelphiasoul.com)

#### **TEAM FACTS**

Arena: Wells Fargo Center

AFL Season: 7th

Conference: American

Division: East

Colors: Blue & Gray

## PITTSBURGH POWER

#### PITTSBURGH POWER

One PPG Place, Suite 2370 Pittsburgh, PA 15222 T: 412-697-7846 F: 412-697-0997 www.pittsburghpowerfootball.com



#### **FRONT OFFICE**

CEO/General Manager: Matt Shaner

Co-Owner: Lynn Swann President: Peter Hill

CFO: Ben Eltz

COO: Michael Gorham

Director of Football Operations: Justin Gould

Head Coach: Chris Siegfried

#### **TEAM FACTS**

Arena: CONSOL Energy Center (16,583)

AFL Season: 1st

Conference: American

Division: East

Colors: Black, Yellow, White

## SAN JOSE SABERCATS

#### SAN JOSE SABERCATS

600 E. Brokaw Road San Jose, CA 95112 T: 408-673-3400

F: 408-673-3401

www.thesanjosesabercats.com



Head Coach: Darren Arbet

Defensive Coordinator/Special Teams: Jeff Jarnigan

Offensive Coordinator: Skip Foster Defensive Backs Coach: Tyrone Pease Offensive Line Coach: Jasper Harvey



Ownership: Dave Fry/Darren Arbet

Director of Business Operations: Hank Stern

Ticket Sales Manager: Jimmy Dilks

Media & PR Manager: Ryan Donough (rdonough@thesanjosesabercats.com)


#### **TEAM FACTS**

Arena: HP Pavilion (17,652)

AFL Season: 15th Conference: National

Division: West

Colors: Green, Vegas Gold, Platinum, Black



## SPOKANE SHOCK

#### **SPOKANE SHOCK**

3212 North Eden Road, Suite B Spokane Valley, WA 99216

T: 509-242-7462 F: 509-926-1075

www.spokaneshock.com



#### **FOOTBALL OPERATIONS**

Head Coach: Rob Keefe

Dir. of Player Personnel: Ryan Rigmaiden

Assistant Head Coach/Offensive Coordinator: Fred Biletnikoff Jr.

Line Coach: Travis Crusenberry Head Trainer: Nick Carlson

Equipment Manager: Brian Eason

#### ADMINISTRATION

Majority Owner/CEO: Brady Nelson General Manager: Adam Nebeker

Director of Ticket Sales: Andrew Dolan

Director of Marketing/Operations: Lance Beck

Director, Communications: Kevin Maloney (kmaloney@spokaneshock.com)

#### **TEAM FACTS**

Arena: Veterans Memorial Arena (10,750)

AFL Season: 2nd Season Conference: National

Division: West

Colors: Navy Blue, Orange & Yellow

## TAMPA BAY STORM

#### **TAMPA BAY STORM**

401 Channelside Dr Tampa, FL 33602 T: 813-276-7300 F: 813-301-1496

www.tampabaystorm.com



#### **FOOTBALL OPERATIONS**

Head Coach: Dave Ewart

Offensive Coordinator: John Kaleo

Defensive Backs Coach: Donnie Abraham Fullbacks/Linebackers Coach: Nyle Wiren

Head Trainer: Kris Russell

Equipment Manager: Montague Bussey

#### **ADMINISTRATION**

Chairman: Jeff Vinik C.E.O: Tod Leiweke C.O.O: Steven Griggs C.F.O: Martha Fuller

V.P. Event Booking/AFL Board: Elmer Straub V.P. Football Operations: Michelle Anderson Director of Team Services: Robert Dison

Director of Communications: Jim Robinson (jim@tampabaystorm.com)

#### TEAM FACTS

Arena: St. Pete Times Forum (19,200)

AFL Season: 24th Conference: American

Division: South

Colors: Blue, Gold and White

## **TULSA TALONS**

#### **TULSA TALONS**

6221 South 107th East Avenue Tulsa, OK 74133 T: 918-294-1000 F: 918-307-2914

www.tulsatalons.com



Head Coach: Mitch Allner

Offensive/Defensive Line Coach: Marty Robinson

Assistant Coach: Zach Edwards



Generla Manager: Corey Macintyre Director of Ticket Sales: Megan Gaither Media/PR Intern: Adam Barnhardt

#### **TEAM FACTS**

Arena: BOK Center (14,800) AFL Season: 2nd (11th Overall)

Conference: American

Division: West

Colors: Black, White, Blue, Red



## **UTAH BLAZE**

#### **UTAH BLAZE**

EnergySolutions Arena 301 West South Temple Salt Lake City, Utah 84101 T: 888-99BLAZE F: 801-405-8090 www.utblaze.com



#### **FOOTBALL OPERATIONS**

Head Coach: Ron James

Director of Player Personnel: Karl Bates Offensive Coordinator: Matthew Sauk Defensive Coordinator: Jeff Hoffman Assistant Coach: Jermaine Younger

Head Trainer: Chris Matich

Equipment Manager: Rory Crouch

#### **ADMINISTRATION**

Ownership: Logan Hunter & Kristin Murdock

President: Bill Gibson

General Manager: Steve Videtich
Director of Ticketing: James Farwell
Director of Marketing: Jesse Christensen

Director of Communications: Dana Romney (danar@utblaze.com)

#### TEAM FACTS

Arena: EnergySolutions Arena (15,336)

AFL Season: 5th Conference: National

Division: West

Colors: Black, Orange & Silver

