# FACTS and FIGURES

# 2011-12 LOS ANGELES D-FENDERS MEDIA GUIDE





# TABLE OF CONTENTS



Fenders Staff		<b>D-FENDERS RECORDS &amp; H</b>	<b>ISTORY</b>
n Directory	4	Season-By-Season Record/Leaders	38
ner/Governor Dr. Jerry Buss	5	Honor Roll	39
ident/CEO Joey Buss	6	Individual Records (D-Fenders)	40
eral Manager Glenn Carraro	6	Individual Records (Opponents)	41
d Coach Eric Musselman	7	Team Records (D-Fenders)	42
ociate Head Coach Clay Moser	8	Team Records (Opponents)	43
		Score Margins/Streaks/OT Record	44
		Season-By-Season Statistics	45
IE DI ANEDO		All-Time Career Leaders	46
<u>ie Players</u>		All-Time Roster with Statistics	47-52
n Andrews	10	All-Time Collegiate Roster	53
an Brady	10	All-Time Numerical Roster	54
nony Coleman	11	All-Time Draft Choices	55
don Costner	11	All-Time Player Transactions	56-57
y Cunningham	12		58-61
ert Diggs	12	Year-by-Year Results, Statistics & Rosters	36-01
rtney Fortson	13		
George	13		
nony Gurley	14	D-FENDERS PLAYOFF RECO	<u>ORDS</u>
n Hamilton	14	Individual Records (D-Fenders)	64
Payne	15	Individual Records (Opponents)	64
l Polynice	15	D-Fenders Team Records	65
ence Roberts	16	Playoff Results	66-67
don Rozzell	16	Flayoff Results	00-07
	17		
klin Session	17	<b>T</b>	
al Tinsley -12 Roster	18	THE OPPONENTS	
-12 Rostei	10	Austin Toros	70
		Bakersfield Jam	71
D I		Canton Charge	72
<u>IE D-LEAGUE</u>		Dakota Wizards	73
eague Team Directory	20	Erie Bayhawks	74
A D-League Directory	21	Fort Wayne Mad Ants	75
eague Overview	22	Idaho Stampede	76
nment/Affiliations	23	Iowa Energy	77
Time Gatorade Call-Ups	24-25	Maine Red Claws	78
Time NBA Assignments	26-27	Reno Bighorns	79
Time All D-League Teams	28	8	80
e e e e e e e e e e e e e e e e e e e		Rio Grande Valley Vipers	
		*	
		1 0	
ime Single Game Records	31-32		
		Tulsa 66ers	84
0-11 YEAR IN REVIEW			
-11 Standings/Playoff Results	34	MEDIA & GENERAL INFOR	MATION N
0-11 Team Statistics	35	Media Guidelines/General Information	86
		•	87
Time Award Winners eague Champions Time Single Game Records  LO-11 YEAR IN REVIEW 1-11 Standings/Playoff Results	29 30 31-32	Sioux Falls Skyforce Springfield Armor Texas Legends Tulsa 66ers  MEDIA & GENERAL INFOR	81 82 83 84 <b>MA</b>



## **SCHEDULE**


## 2011-12 D-FENDERS SCHEDULE

DATE	<u>.</u>	<u>Opponent</u>	<u>TIME</u>	DATE		<b>OPPONENT</b>	TIME
Nov.	Fri. 25 Sat. 26 Mon. 28 Wed. 30	at Dakota at Dakota Reno Reno	7:00 pm 7:00 pm 7:00 pm 7:00 pm	Feb.	Sat. 4 Mon. 6 Wed. 8 Fri. 10	Erie Erie Tulsa at Reno	6:30 pm 7:00 pm 7:00 pm 7:00 pm
Dec.	Fri. 2	at Sioux Falls	7:00 pm		Sat. 11 Sat. 18 Mon. 20	at Reno Austin Austin	7:00 pm 6:30 pm 7:00 pm
Dec.	Sat. 3 Mon. 5 Wed. 7	at Sioux Falls at Sioux Falls Rio Grande Valley Rio Grande Valley	7:00 pm 7:00 pm 7:00 pm 7:00 pm		Wed. 22 Wed. 29	Idaho at Idaho	7:00 pm 7:00 pm 7:00 pm
	Sat. 10 Mon. 12 Fri. 16	Idaho Texas at Bakersfield	6:30 pm 7:00 pm 7:00 pm	Mar.	Thu. 1 Sat. 3	at Idaho at Ft. Wayne	7:00 pm 7:30 pm
	Sat. 17 Wed. 21 Fri. 23 Thu. 29	Bakersfield at Texas at Texas at Erie	6:30 pm 7:00 pm 7:00 pm 7:00 pm		Sat. 10 Mon. 12 Sat. 17 Thu. 22	Dakota Idaho Idaho at Rio Grande Valley	6:30 pm 7:00 pm 6:30 pm 7:00 pm
	Fri. 30	at Ft. Wayne	7:30 pm		Fri. 23 Wed. 28 Fri. 30	at Rio Grande Valley Reno at Bakersfield	7:00 pm 7:00 pm 7:00 pm 7:00 pm
Jan.	Wed. 4 Fri. 6 Sat. 7	Bakersfield at Reno Reno	7:00 pm 7:00 pm 6:30 pm		Sat. 31	Bakersfield	6:30 pm
	Mon. 9 Wed. 11 Fri. 13 Sat. 14 Fri. 20 Sat. 21 Thu. 26 Sat. 28 Mon. 30	Springfield* at Maine* at Idaho at Idaho at Bakersfield Bakersfield at Bakersfield Canton Canton	12:45 pm 10:00 am 7:00 pm 7:00 pm 7:00 pm 6:30 pm 7:00 pm 6:30 pm 7:00 pm	Apr.	Wed. 4 Fri. 6 Sat. 7	Reno at Texas at Iowa	7:00 pm 7:00 pm 7:00 pm

All Times Local

<sup>\*</sup> NBA Development League Showcase (Reno, NV)

# the staff







## **TEAM DIRECTORY**

#### **TEAM DIRECTORY**

Owner/Governor	Dr. Jerry H. Buss
President/CEO	. Joey Buss
General Counsel/Secretary	. Jim Perzik
Senior Vice President/CFO	. Joe McCormack
General Manager	. Glenn Carraro
Executive Director, Business Operations	Michael Harris
Head Coach	. Eric Musselman
Associate Head Coach	. Clay Moser
Athletic Trainer	Nina Hsieh
Public Relations Representative	Daniel Ramirez
Community Relations Representative	. Alison Tolladay
Sales Representative	Nima Behboodi
Director, Legal and Corporate Administration	Terree Sholl
Basketball Operations Assistants	Tania Jolly, Kristen Luken
Futurecast Play-by-Play Announcer	Eric Rothman
Public Address Announcer	. Lawrence Tanter

#### ABOUT THE NBA D-LEAGUE & LOS ANGELES D-FENDERS

Now entering its 11th season, the NBA Development League - the NBA's minor league established to develop talent across all disciplines for the NBA - is designed to help grow the sport of basketball both domestically and internationally by offering NBA-quality basketball and fun, family entertainment at affordable prices.

In July 2006, the Los Angeles Lakers became the first NBA franchise to own its own NBA Development League team. Starting in the 2006-07 season, the Los Angeles D-Fenders franchise began playing its home games either prior to or following Lakers home games at STAPLES Center and later added home games to the schedule at the Lakers practice facility, Toyota Sports Center.

On three separate occasions during the D-Fenders inaugural season, the Lakers utilized the minor league affiliate by assigning rookie guard Jordan Farmar to the team and recalling him following each game. What's further, the Lakers made history on April 1, 2007 when Farmar became the first player in league history to play in an NBA and NBA D-League game in the same day. In 2007-08, Coby Karl scored five points for the Lakers February 19 versus Atlanta, becoming the 2nd player in league history to play in same-day D-League and NBA games. In 2008-09, rookie guard Sun Yue became the third Lakers player to play for the D-Fenders. With no D-League assignments in 2009-10 and a one year hiatus from the D-League in 2010-11, the D-Fenders will return to competition this season with all home games being played at Toyota Sports Center.

The D-League's assignment system with the NBA will enter its seventh season in 2011-12. In all, the league will once again feature 16 teams and now has nine teams with single affiliations with NBA teams. A proven developer of talent, 23 percent of players in the NBA at the conclusion of the 2010-11 season boasted NBA D-League experience, while the league continues to develop coaches, referees, and front office staff for the NBA and its teams. During a 2010-11 season that saw league-wide attendance total 1,125,583 fans, a 7.9% increase from the previous year, 25 NBA teams assigned 37 first- and second-year players to develop with their NBA D-League affiliates. Of those 37 players, 18 were 2009 or 2010 first-round NBA Draft picks (six lottery picks) while 45% of the players selected in the 2010 NBA Draft played in the NBA D-League last season.

## OWNER/GOVERNOR





### DR. JERRY BUSS

In 1979, Jerry Buss ushered in an era of success unrivaled in the history of Southern California professional sports when he acquired the Los Angeles Lakers. In what was at the time the largest ever sports transaction, Buss purchased the Lakers, the Los Angeles Kings of the NHL, The Great Western Forum and a 13,000-acre Kern County ranch in June of that year. Some 27 years later, Buss became the first NBA owner to own and operate an NBA Development League team, starting the Los Angeles D-Fenders franchise in 2006. Now embarking upon his 5th season at the helm of the D-Fenders, Buss will continue to use his D-League entity to help develop NBA talent for the Lakers while building a competitive team that has already enjoyed the success of a playoff berth in just its second year of existence.

A graduate of the University of Wyoming with a Bachelor's degree in Chemistry, Buss earned his Ph. D in Physical Chemistry from the University of Southern California. After a brief career in aerospace, Buss and Frank Mariani, an aerospace engineer, drew upon their scientific training to launch a career in real estate. For Buss, the venture was intended only to provide income which would enable him to pursue his love for teaching. Soon, however, the real estate firm of Mariani-Buss Associates was expanding so fast that its demands would not allow time for other professions.

Ultimately, Buss was able to parlay his original \$1,000 investment in a West Los Angeles apartment building into assets that eventually enabled to him to achieve his second love, ownership of a major league sports team.

Since his entry into the NBA, Buss has initiated many innovative marketing changes including a major advertising agreement with Great Western Bank in 1988 that resulted in the Lakers' former home being named the Great Western Forum. As a result, many of his marketing strategies are emulated today by franchises across each of the major North American professional sporting leagues.

In addition to his role with the Lakers, Buss has served two terms as President of the NBA Board of Governors. Among other accomplishments, he helped launch Prime Ticket Network (now FS West/Prime Ticket) in 1985. Changing the face of sports television, Prime Ticket televised all of the Lakers home games and shortly became the nation's premier regional sports cable network. Media mogul Rupert Murdoch purchased the network in 1996, making the valuable commodity the center piece of the FOX family of regional sports networks. On October 30, 2006, Buss' pioneering spirit enabling fans to never miss a home game earned him a star on Hollywood's Walk of Fame in a ceremony attended by current Lakers players and staff, Hall-of-Famers Magic Johnson, Kareem Abdul-Jabbar, Jerry West and Phil Jackson, celebrities, the Honorary Mayor of Hollywood Johnny Grant, Lakers fans, close friends and family. And of that family, each of Buss' six grown children are actively involved in his business operations.

Yet for all of his accomplishments in business and sports, Buss is equally respected for his philanthropic efforts. While he is specifically drawn to supporting education, the needs of disadvantaged youth and the elderly, his contributions are all encompassing and as diverse as the community in which he lives and works. For his efforts he has been honored by such organizations as the City of Hope, NAACP, the B'nai B'rith, United Negro College Fund, United Indian Development Associations, American Hebrew University, National Organization of Women, Boys and Girls Clubs of America, Muscular Dystrophy Association, the Los Angeles Human Relations Commission and Heart of Los Angeles Youth among many others. He also funds scholarships at his alma maters, Wyoming and USC, as well as having endowed the Magic Johnson Scholarship at Michigan State University.

Buss and his entities annually donate thousands of dollars, tickets, merchandise and autographed items to support countless neighborhood schools, libraries and churches as well as non-profit organizations which attend to the needs of Southern California communities. Most recently, Buss made a personal contribution of \$100,000 in April of 2009 to New Image Shelter to support their efforts on behalf of homelessness in Los Angeles. In addition, when natural disasters and tragedies have struck, such as the Southern California wildfires in 2003, 2007 and 2008, Hurricane Katrina and the tsunami in Southeast Asia, Buss and the Lakers have been quick to offer assistance with sizable donations to charities providing immediate frontline disaster relief and long-term recovery support for those in need.

An avid poker player, Buss, who hosts tournaments to benefit charities such as Smile Train, has reached a level of proficiency where he has achieved success competing against the best professionals in the highest level tournaments. His most recent success, however, caps three-plus decades of excellence leading the Lakers. Named to the Naismith Memorial Basketball Hall of Fame's Class of 2010, Buss was enshrined in Springfield, Massachusetts on August 13, 2010. One of eight individuals and two teams comprising the 2010 class, Buss became the 3rd Laker to enter the Hall as a contributor (Chick Hearn, Pete Newell).



## FRONT OFFICE



### JOEY BUSS, PRESIDENT/CEO

Entering his fourth year as President/CEO of the Los Angeles D-Fenders, Joey Buss is responsible for overseeing the D-Fenders business operations while also serving as an Alternate Governor for the Los Angeles Lakers.

Prior to assuming his current position with the D-Fenders, Buss spent a year preparing for his role as Lakers Alternate Governor, working closely with both Jeanie Buss, Lakers Executive Vice President of Business Operations and Tim Harris, Senior Vice President of Business Operations. Not long after becoming an Alternate Governor, Buss accepted the Larry O'Brien Trophy on behalf of the organization after the Lakers defeated the Orlando Magic in the 2009 NBA Finals.

An alumnus of the University of Southern California, upon graduation, Buss served as a Coaching Associate for the Lakers during the 2006-07 season. Working alongside head coach Phil Jackson and his coaching staff, Buss was able to observe and learn the responsibilities of coaching by traveling with the team and attending all coaches' meetings.

Getting his first glimpse into the business of basketball at the age of 20, Buss held a summer internship in the basketball operations department of the Los Angeles Sparks during the 2004 and 2005 seasons.

Away from the court, Buss is actively involved in the community, working closely with Pediatric Therapy Network, a non-profit organization that tends to children with special needs by way of therapy.

Buss and his wife, Nicole, reside in Palos Verdes.



#### GLENN CARRARO, GENERAL MANAGER

A member of the team's front office since its inception, the 2011-12 campaign marks the first season for Glenn Carraro as General Manager of the Los Angeles D-Fenders. A club executive with the Los Angeles Lakers since 2000 who currently serves as Director of Basketball Administration, Carraro, in his dual role as GM of the D-Fenders, is responsible for the day-to-day management of the team. Included in his management duties are personnel decisions, contract negotiations, salary cap concerns and scouting; all of which are in addition to his duties of assisting Lakers General Manager Mitch Kupchak in all basketball operations.

Formerly the D-Fenders Assistant General Manager from 2006-10, Carraro brings nearly 20 years of professional basketball experience to the position. During his time in the Lakers front office alone, in which he has served in his current capacity since 2006 after six years as Assistant to the General

Manager/Director of Camps, Carraro has been part of five NBA Championship teams and seven NBA Finals appearances.

Prior to joining the Lakers, Carraro served as Manager of Basketball Operations for the New York Knickerbockers from 1996-99 after originally joining the team in 1995 as Player Personnel Coordinator/Manager of Knicks Camps. With primary responsibilities including the creation and management of player personnel databases as well as separate salary cap reports, in his time with New York's front office, the Knicks posted a 174-122 (.588) record and made at least the Eastern Conference Semifinals in all four seasons while appearing in the 1999 NBA Finals.

A graduate of SUNY-Stony Brook after transferring from NYU-Polytechnic following two seasons on the men's basketball team, Carraro completed his graduate coursework in Athletic Administration at St. John's University (1991-94) while also serving as the USBL's Director of Sales and Marketing/Operations from 1992-95. Having also worked in the CBA for the Hartford Hellcats and Connecticut Pride, Carraro, in all, is a veteran of four professional basketball leagues.

A diehard Yankees and Steelers fan dating back to his childhood, Carraro currently resides in Silver Lake.

## HEAD COACH





#### ERIC MUSSELMAN, HEAD COACH

At just 46 years of age, Eric Musselman brings more than two decades of coaching experience in professional basketball to Los Angeles, including three seasons as head coach for the NBA's Golden State Warriors and Sacramento Kings.

Prior to joining the D-Fenders, Musselman spent the 2010-11 season as head coach of the NBA Development League's Reno Bighorns, leading a club which ranked first league-wide in opponent ppg (98.1) and FG% (.440) to a postseason berth and the D-League Semifinals after amassing the best regular season record in the Western Conference (34-16).

His time in Reno ended a three season hiatus from coaching, interrupted only briefly in 2010 when he served as head coach for the Dominican Republic Men's National Basketball Team that went 5-1 and earned a silver medal in the 2010 Central American & Caribbean Basketball Championship while qualifying

for the FIBA Americas Championship in 2011. He also coached internationally this past summer (2011), leading the Venezuela National Team to 12-9 record and a bid in the 2012 Pre-Olympic Qualifier.

In June of 2006, Musselman was named head coach of the Sacramento Kings, posting a 33-49 (.402) during his lone season in the state capitol. Under Musselman, the Kings ranked eighth in league-wide in scoring and first in free-throw attempts while defensively ranking third in steals, fourth in turnovers and fifth in points off turnovers.

Prior to his stint in Sacramento, Musselman earned his first career NBA head coaching position with the Golden State Warriors in 2002. Following a first season with the Warriors in which the team ranked second league-wide in scoring, he received 26 first-place votes and finished second in NBA Coach of the Year balloting to San Antonio's Gregg Popovich. That season, Musselman led the Warriors to 38 victories, the team's highest win total in a decade and a 17-win improvement from the previous season. In his second season with Golden State, the Warriors finished 37-45 (.451) and were the most-improved defensive team in the NBA, shaving 9.6 points off their opponent's scoring average from the year before.

In addition to serving as an NBA head coach, Musselman has also been an assistant on a number of staffs in his career; working as an assistant coach for the Memphis Grizzlies under Mike Fratello (2004-06), the Atlanta Hawks under Lon Kruger (2000-02), the Orlando Magic under Chuck Daly and Doc Rivers (1997-2000) and the Minnesota Timberwolves under his father, Bill Musselman (1990-91).

Cutting his teeth as a head coach in the CBA and USBL throughout the 1990s, Musselman left his mark as one of the most successful coaches in minor league basketball history. He served as head coach for the Rapid City Thrillers (CBA) for five seasons before the team relocated to West Palm Beach, Fla., where he was retained as general manager and head coach for the newly minted Florida Beachdogs. In all, he won 208 games in the CBA and carried a .671 winning percentage, the second best mark in league history.

A five-time CBA All-Star coach, Musselman won six division titles while earning a postseason berth in every season. Beginning his CBA career as the General Manager of the Thrillers in 1988, he hired current Washington Wizards head coach Flip Saunders, then a collegiate assistant, to head the coaching staff. A year later, the 23-year-old Musselman became the youngest head coach in CBA history. In his first season at the helm, Musselman led Rapid City to a 38-16 record, improving upon a 16-38 finish the year before.

Five years later, at age 28, he became the youngest head coach in professional basketball history to win 100 games. In two additional USBL seasons (1995, 1996), the young head coach led the Florida Sharks to back-to-back league titles and a 54-3 (.947) record.

During his time away from the bench, Musselman was active as a radio and television analyst, serving as color commentator for Comcast and Versus in 2009-10, calling West Coast Conference and NBA Development League games, respectively. A Fox Sports Radio NBA analyst for the past three years, appearing weekly on several nationally-broadcast FSR programs, he has also been a guest columnist for The New York Times, The Sporting News, basketballnews.com and Winning Hoops from 2007-2009. Additionally, in 2004, he worked as color commentator on ESPN Radio's NBA Game of the Week.

A 1987 graduate from the University of San Diego with a degree in political science, Musselman was a three-time West Coast Athletic Conference all-academic team selection as well as co-captain, helping guide the Toreros to two NCAA Tournament appearances during his time there.

Musselman is married to Danyelle Sargent Musselman, who is currently a reporter for Yahoo! Sports and the NFL Network. The couple has one child, a daughter, Mariah. Musselman also has two sons: Michael (16) and Matthew (11).

NBA HEA	D COACHING RECORD			NBA D-L	EAGUE HEAD COACHI	NG RECORD	
Year	Team	W- $L$	Pct.	Year	Team	W- $L$	Pct.
2002-03	Golden State Warriors	38-44	.463	2010-11	Reno Bighorns	34-16	.680
2003-04	Golden State Warriors	37-45	.451				
2006-07	Sacramento Kings	33-49	402				





#### CLAY MOSER, ASSOCIATE HEAD COACH

Clay Moser comes to the D-Fenders with more than two decades of professional basketball experience, including 10-plus years working for NBA and NBA D-League franchises. Most recently serving on head coach Eric Musselman's staff as Associate Head Coach with the Reno Bighorns last season, Moser helped lead the team to a Western Conference best 34-16 record and D-League Semi-finals appearance.

Prior to his time with the Bighorns, Moser was tabbed by the Houston Rockets to be Head Coach of their D-League affiliate in Rio Grande Valley, going 21-29 with the Vipers during the 2008-09 campaign. In addition to his Reno and Rio Grande Valley D-League experience, Moser has also worked for three CBA teams, two of which later joined the D-League; serving as an assistant coach, vice

president and general manager with the Sioux Falls Skyforce (1989-94), as CEO and general manager of the Idaho Stampede (1997-2001) and as head coach and general manager of the Great Lakes Storm (2003-04).

Formerly serving on USA Basketball's board of directors, Moser has also spent extensive time evaluating NBA-caliber talent as an advance scout for the Cleveland Cavaliers (2009-10), Orlando Magic (2007-08), Sacramento Kings (2006-07) and Golden State Warriors (2002-03). His other NBA experience includes time as Vice President of Business Development for the New Orleans/Oklahoma City Hornets (2005-06), as an assistant coach for the San Antonio Spurs 2005 Summer League Team and as a business consultant for the NBA (2005).

Moser, a former Senior Vice President of Basketball Operations for the Continental Basketball Association (1994-97), has also coached abroad in China as head coach for the Jilin Northeast Tigers (2004-05) and collegiately as assistant coach at North Carolina State (1987-89) under Jim Valvano.

A 1986 graduate of the University of Wisconsin-La Crosse with a degree in sports management, Moser and his wife, Angela, have a daughter, Lily (4) and son, Carter (2). Moser also has a daughter, Chandler (18), who is currently a freshman at the University of Colorado-Denver.

# the players









# F

## 34 ZACH ANDREWS

6-8 . 225

<u>Born</u>	High School	<u>College</u>
March 9, 1985	Cordova HS	Bradley
(Sacramento, CA)	(Rancho Cordova, CA)	(2005-07)

#### **PRO CAREER HIGHLIGHTS**

Played in Spain, Bosnia and Turkey in 2007-08, averaging 11.6 points and 10.6 rebounds in 14 games with Turkish club Genc Banvitliler ... Played with Rayet Guadalajara (Spain-LEB Bronze) in 2008-09, averaging 11.5 points (.657 FG%) and 9.2 rebounds in 30 games ... Played for CB Penas Huesca (Spain-LEB Silver) in 2009-10, averaging 11.7 points (.646 FG%) and 7.5 rebounds in 44 games ... Played for Niigata Albirex (Japan-BJ League) in 2010-11, averaging 11.1 points (.653 FG%) and 10.8 rebounds in 42 games ... Eurobasket.com All-Turkish TB2L Honorable Mention ('08), All-Spanish LEB Bronze Honorable Mention ('09), All-Spanish LEB Silver 2nd Team ('10) and Spanish LEB Silver All-Imports Team ('11).

#### **COLLEGE CAREER HIGHLIGHTS**

Played freshman and sophomore seasons at Yuba CC in Marysville, CA ... Named Missouri Valley Conf. Player of the Week (11/20/06) as a senior and Missouri Valley Conf. Newcomer of the Week (12/19/05) as a junior ... Averaged 9.3 points and 6.7 rebounds in 11 starts (8-3) as a junior while helping the Braves to the 2006 NCAA Sweet 16 ... Started all 35 games as a senior, averaging 11.1 points (.640 FG%) and 7.0 rebounds.

#### **COLLEGE CAREER STATISTICS**

Year	Team	G	GS	MIN	FG	FGA	PCT	3FG	3FGA	PCT	FT	FTA	PCT	OFF	DEF	TOT	Α	PF	DQ	STL	TO	BLK	PTS	AVG
05-06	BRADLEY	32	11	517	74	127	.583	1	1	1.000	22	54	.407	61	93	154	27	70	0	23	49	23	171	5.3
06-07	BRADLEY	35	35	782	155	242	.640	0	0	-	79	139	.568	85	160	245	23	133	10	29	63	27	389	11.1
TOTALS	3	67	46	1299	229	369	.621	1	1	1.000	101	193	.523	146	253	399	50	203	10	52	112	50	560	8.4





## 24 JORDAN BRADY

6-6 . 235

<u>Born</u>	<u>High School</u>	<u>College</u>
June 21, 1983	Uintah HS	Utah Valley
(Vero Beach, FL)	(Vernal, UT)	(2006-08)

#### **PRO CAREER HIGHLIGHTS**

Played for Racing Luxembourg (Luxembourg-Diekirch League) in 2008-09, averaging 26.8 points in eight games ... Selected by Utah Flash of NBA Development League in the 2009 D-League Draft (8th round, 124th overall) ... Signed with Flash in December of 2009 and in 47 games, averaged 4.4 points and 3.7 rebounds ... In 49 games with Utah in 2010-11, averaged 3.9 points and 3.4 rebounds.

#### COLLEGE CAREER HIGHLIGHTS

Played at Dawson CC (Glendive, MT), Salt Lake CC (Salt Lake City, UT) and served an LDS Church Mission to the Philippines before attending Utah Valley ... As a senior, named First Team All-Independent honors and NCAA Division I Defensive Player of the Year ... As a junior, named to the United Basketball League All Newcomer Team ... In 58 games (55 starts) at Utah Valley, averaged 9.1 points and 6.8 rebounds.

Year	Team	G	GS	MIN	FG	FGA	PCT	3FG	3FGA	PCT	FT	FTA	PCT	OFF	DEF	TOT	Α	PF	DQ	STL	TO	BLK	PTS	AVG
09-10	UTAH	44	5	610	78	143	.545	9	21	.429	26	45	.578	50	113	163	32	81	-	21	27	5	191	4.3
10-11	UTAH	46	4	546	76	139	.547	7	20	.350	16	26	.615	55	102	157	22	75	-	21	37	7	175	3.8
TOTALS		90	9	1156	154	282	.546	16	41	.390	42	71	.592	105	215	320	54	156	-	42	64	12	366	4.1





# F/C

## **ANTHONY COLEMAN**

6-11 . 215

BornHigh SchoolCollegeOctober 6, 1982Centennial HSXavier/Long Beach State(Westminster, CA)(Compton, CA)(2000-05)

#### PRO CAREER HIGHLIGHTS

Signed by Albuquerque of the NBA Development League in December 2005, appearing in four games with Thunderbirds ... Selected by Bakersfield in 2006 D-League Draft (4th round, 38th overall), appearing in 49 games with Jam ... Played on Milwaukee Bucks 2007 Summer Pro League team ... In 2007-08, played for New Yorker Phantoms Braunschweig (Germany-1 Bundelsliga), averaging 4.5 points and 2.7 rebounds in 30 games ... Drafted by Idaho in 2008 D-League Draft (3rd round, 35th overall), later waived by Stampede and claimed by D-Fenders, appearing in nine games ... In 2010-11, played for Akita Northern Happinets (Japan-BJ League), averaging 5.6 points and 7.6 rebounds in 19 games.

#### **COLLEGE CAREER HIGHLIGHTS**

In three years at Xavier (redshirt freshman in 2000), averaged 1.3 points and 1.0 rebounds in 28 games ... Transferred to Long Beach State for junior and senior seasons, averaging 8.2 points and 5.2 rebounds in 19 games ... Only appeared in two games as a junior due to a stress fracture (left ankle) and missed 12 games his senior season (recurring shin injury).

#### **NBA DEVELOPMENT LEAGUE CAREER STATISTICS**

Year	Team	G	GS	MIN	FG	FGA	PCT	3FG	3FGA	PCT	FT	FTA	PCT	OFF	DEF	TOT	Α	PF	DQ	STL	TO	BLK	PTS	AVG
05-06	ABQ	4	0	33	3	8	.375	0	1	.000	0	0	-	3	4	7	2	6		0	0	1	6	1.5
06-07	BAK	49	9	1099	119	298	.399	21	61	.344	62	76	.816	58	177	235	52	112	-	29	50	24	321	6.6
08-09	LA	9	9	283	25	63	.397	0	6	.000	16	26	.615	13	36	49	16	33	-	4	26	14	66	7.3
TOTALS		62	18	1415	147	369	.398	21	68	.309	78	102	.765	74	217	291	70	151		33	76	39	393	6.3



F/C

## 33 Brandon Costner

6-9 . 230

BornHigh SchoolCollegeJuly 21, 1987Seton Hall PrepNorth Carolina State(Montclair, NJ)(West Orange, NJ)(2005-09)

#### PRO CAREER HIGHLIGHTS

Played for the 2009 Chicago Bulls Summer League team ... Played for Dexia Mons-Hainaut (Belgium-D1, starting five) in 2009-10, averaging 12.5 points and 6.0 rebounds in four EuroChallenge games and 9.5 points and 4.3 rebounds in 17 Belgian League games ... Drafted by Utah in the 2010 D-League Draft (1st round, 8th overall) ... Earned Gatorade All D-League Honorable Mention with Utah in 2010-11.

#### **COLLEGE CAREER HIGHLIGHTS**

Early entry candidate for the 2009 NBA Draft ... Played in 101 games over a four year career at NC State (2005-09), averaging 12.6 points and 5.9 rebounds ... Redshirted in 2005-06 ... Led Wolfpack in scoring in 2008-09 (13.3 points) ... Averaged 16.8 points and 7.3 rebounds as a redshirt freshman in 2006-07 and was named to ACC All-Freshman Team, All-ACC Third Team and ACC All-Tournament Team ... Was a 2005 McDonald's All-American out of Seton Hall Prep while being rated 30th nationally by Rivals.com and 20th nationally by Scout.com ... Played for the USA Under-18 National Team in 2004.

Year	Team	G	GS	MIN	FG	FGA	PCT	3FG	3FGA	PCT	FT	FTA	PCT	OFF	DEF	TOT	Α	PF	DQ	STL	TO	BLK	PTS	AVG
10-11	UTAH	49	44	1314	250	569	.439	60	186	.323	179	261	.686	79	211	290	93	168	-	17	106	37	739	15.1
TOTAL	S	49	44	1314	250	569	.439	60	186	.323	179	261	.686	79	211	290	93	168		17	106	37	739	15.1





# G

## LARRY CUNNINGHAM

6-2 . 190

<u>Born</u>	High School	<u>College</u>
January 16, 1985	Downey HS	UC Riverside
(Downey, CA)	(Downey, CA)	(2004-08)

#### **PRO CAREER HIGHLIGHTS**

Played for Landstede Basketbal Zwolle (Holland-Eredivisie, starting five) in 2009-10, averaging 13.8 points, 3.4 rebounds, 2.8 assists and 1.60 steals in 33 games .... Played for Science City Jena (Germany-ProA, starting five) in 2010-11, averaging 13.3 points, 4.0 rebounds, 3.0 assists and 1.00 steals in 28 games.

#### **COLLEGE CAREER HIGHLIGHTS**

Named All-Big West Honorable Mention in 2007 and 2008 ... Named to Big West All-Tournament Team in 2008 ... Earned Big West Sixth Man Award in 2005 while also being named to the Big West All-Freshman Team ... Appeared in 117 games in four seasons at UC Riverside, averaging 12.9 points, 3.7 rebounds, 1.5 assists and 1.05 steals in 26.2 minutes.

#### **COLLEGE CAREER STATISTICS**

Year	Team	G	GS	MIN	FG	FGA	PCT	3FG	3FGA	PCT	FT	FTA	PCT	OFF	DEF	TOT	Α	PF	DQ	STL	TO	BLK	PTS	AVG
04-05	UC RIVERSIDE	28	3	596	98	262	.374	48	128	.375	43	64	.672	30	59	89	30	60	0	12	60	9	287	10.3
05-06	UC RIVERSIDE	28	23	742	99	295	.336	27	105	.257	76	96	.792	22	87	109	41	70	2	34	91	8	301	10.8
06-07	UC RIVERSIDE	31	27	835	159	361	.440	18	62	.290	88	109	.807	42	103	145	56	70	1	33	75	6	424	13.7
07-08	UC RIVERSIDE	30	26	890	162	402	.403	53	164	.323	113	137	.825	4	86	90	42	61	0	44	78	9	490	16.3
TOTALS	S	117	79	3063	518	1320	.392	146	459	.318	320	406	788	98	335	433	169	261	3	123	304	32	1502	128





## **ROBERT DIGGS**

6-9 . 200

<u>Born</u>	High School	College
May 20, 1987	Gwynn Park HS	George Washington
(Brandywine, MD)	(Brandywine, MD)	(2005-09)

#### **PRO CAREER HIGHLIGHTS**

Selected by the D-League's Dakota Wizards with the 9th pick in the 5th round of the 2010 NBA Development League Draft ... Appeared in nine games with Dakota last season, averaging 3.7 points and 3.2 rebounds in 11.9 minutes.

#### **COLLEGE CAREER HIGHLIGHTS**

Named team MVP his junior and senior seasons at George Washington, one of five multiple MVP winners in GW history ... 41st Colonial to score 1,000 career points, concluding his career ranked 32nd on GW's all-time scoring list with 1,118 points ... Two-time Atlantic 10 Player of the Week ... Appeared in 112 career games with the Colonials, averaging 10.0 points, 5.3 rebounds and 1.29 blocks.

Year	Team	G	GS	MIN	FG	FGA	PCT	3FG	3FGA	PCT	FT	FTA	PCT	OFF	DEF	TOT	Α	PF	DQ	STL	TO	BLK	PTS	AVG
10-11	DAK	9	0	109	11	30	.367	0	3	.000	11	15	.733	6	23	29	1	12	-	1	12	6	33	3.7
TOTA	15	Q	Λ	109	11	30	367	n	3	000	11	15	733	6	23	29	1	12		1	12	6	33	37

# The Players (# - made opening day roster)





G

## 17 COURTNEY FORTSON

5-11 . 180

<u>Born</u>	High School	College
May 23, 1988	The Patterson School	Arkansas
(Montgomery, AL)	(Lenoir, NC)	(2008-10)

#### **PRO CAREER HIGHLIGHTS**

Claimed from the player pool by the D-League's Reno Bighorns on March11, 2011 ... Appeared in six games with the Bighorns, averaging 1.5 points and 0.7 assists in 6.8 minutes.

#### **COLLEGE CAREER HIGHLIGHTS**

Appeared in 47 games over two seasons at Arkansas, averaging 16.0 points, 5.4 rebounds and 5.9 assists in 33.3 minutes ... Recorded the second triple-double in school history 12/10/09 vs. NC Central (20 points, 10 rebounds, 11 assists) ... Started at PG as a true freshman, leading all freshman nationally in assists (5.9) while ranking 18th in the nation overall ... Named to the SEC All-Freshman Team (2009) and was named Second Team All-SEC in 2010.

#### NBA DEVELOPMENT LEAGUE CAREER STATISTICS

Year	Team	G	GS	MIN	FG	FGA	PCT	3FG	3FGA	PCT	FT	FTA	PCT	OFF	DEF	TOT	Α	PF	DQ	STL	TO	BLK	PTS	AVG
10-11	RENO	6	1	41	3	7	.429	0	0	-	3	7	.429	0	2	2	4	2	0	1	2	0	9	1.5
TOTALS	S	6	1	41	3	7	.429	0	0	-	3	7	.429	0	2	2	4	2	0	1	2	0	9	1.5



F/C

## 42 OTIS GEORGE

6-9 . 240

<u>Born</u>	High School	<u>College</u>
May 7, 1982	The Berkshire School	Louisville
(Roseau, Saint George)	(Homestead, FL)	(2001-05)

#### **PRO CAREER HIGHLIGHTS**

Member of 2005 New York Knicks Training Camp Roster ... Played on the Knicks 2005 Summer League Team, 2006 San Antonio Spurs Summer League Team and the Phoenix Suns 2007 Summer Pro League Team ... Appeared in 47 games for the D-League's Tulsa 66ers in 2005-06, averaging 10.4 points and 6.2 rebounds ... Played for Junior Casale Monferrato (Italy-Lega2) in 2006-07, averaging 10.1 points and 8.7 rebounds in 33 games ... Played for Fastweb Casale Monferrato (Italy-Lega2, starting five) in 2007-08, averaging 15.2 points and 11.0 rebounds in 33 games ... Played for Umana Reyer Venezia (Italy-Lega2) in 2008-09, averaging 12.5 points and 8.1 rebounds in 22 games ... Played for Daegu Orions (Korea-KBL, starting five) in 2010-11, averaging 8.1 points and 6.2 rebounds in 35 games ... Named Eurobasket.com All-Italian Lega2 Defensive Player of the Year ('08), All-Italian Lega2 2nd Team ('08), Italian Lega2 All-Imports Team ('08) and Italian Lega2 All-Defensive Team ('08).

#### **COLLEGE CAREER HIGHLIGHTS**

Appeared in 108 games in four seasons at Louisville, averaging 3.9 points and 3.5 rebounds ... Member of the 2005 Louisville Final Four Team.

Year	Team	G	GS	MIN	FG	FGA	PCT	3FG	3FGA	PCT	FT	FTA	PCT	OFF	DEF	TOT	Α	PF	DQ	STL	TO	BLK	PTS	AVG
05-06	TULSA	47	35	1187	182	355	.513	0	0	-	121	177	.684	115	177	292	35	177	-	36	70	17	485	10.3
TOTALS		47	35	1187	182	355	.513	0	0	-	121	177	.684	115	177	292	35	177	-	36	70	17	485	10.3





# G

### ANTHONY GURLEY

6-3 . 185

BornHigh SchoolCollegeJanuary 21, 1988Newton North HSWake Forest/UMass

(Boston, MA) (Newton, MA) (2006-11)

#### **PRO CAREER HIGHLIGHTS**

Selected by the Los Angeles D-Fenders with the 15th pick in the 2nd round of the 2011 NBA Development League Draft.

#### **COLLEGE CAREER HIGHLIGHTS**

Played his freshman year at Wake Forest before transferring to Massachusetts ... Became the 42nd player in UMass history to score 1,000 career points, finishing with 1,331 points with the Minutemen (16th all-time) ... Ranked third in the A-10 in scoring as a senior with 18.7 points per game (45th nationally) ... Named to the Legends Classic All-Tournament Team in 2010 and was named Atlanta 10 All-Conference Third Team in 2011.

#### **COLLEGE CAREER STATISTICS**

Year	Team	G	GS	MIN	FG	FGA	PCT	3FG	3FGA	PCT	FT	FTA	PCT	OFF	DEF	TOT	Α	PF	DQ	STL	TO	BLK	PTS	AVG
06-07	WF	31	1	449	69	175	.394	32	101	.317	29	47	.617	12	37	49	15	34	1	16	38	0	199	6.4
08-09	UMASS	30	23	854	119	303	.393	56	158	.354	43	60	.717	16	77	93	24	45	1	16	53	3	337	11.2
09-10	UMASS	32	13	797	143	364	.393	39	124	.315	109	144	.757	32	102	134	33	44	0	14	70	2	434	13.6
10-11	UMASS	30	30	920	193	462	.418	60	172	.349	114	156	.731	24	107	131	42	57	1	29	83	2	560	18.7
TOTALS		123	67	3020	524	1304	402	187	555	337	295	407	725	84	323	407	114	180	3	75	244	7	1530	12 4





## 22 BRIAN HAMILTON

6-6 . 210

BornHigh SchoolCollegeMay 14, 1982Elkins HSLouisiana-Lafayette(Angleton, TX)(Missouri City, TX)(2003-05)

#### **PRO CAREER HIGHLIGHTS**

Appeared in 49 games with the D-League's Utah Flash in 2007-08, averaging 10.8 points, 5.6 rebounds and 2.3 assists ... Member of New Jersey Nets 2008 Summer Pro League Team and Nets 2008-09 and 2009-10 training camp rosters ... Played for Purefoods Tender Juicy Giants (Philippines-PBA, starting five) in 2008-09, averaging 13.8 points, 10.3 rebounds and 4.5 assists in four games ... Member of 2010 Denver Nuggets Summer Pro League Team ... Played for Utah Flash last two seasons (2009-11).

#### **COLLEGE CAREER HIGHLIGHTS**

Played first two seasons at Texas A&M CC before transferring to Louisiana-Lafayette ... Appeared in 60 games with Louisiana-Lafayette, averaging 12.6 points, 7.3 rebounds, 1.8 assists and 2.22 steals ... All-Sun Belt Second Team (2005), All-Sun Belt Honorable Mention (2004) and Sun Belt All-Tournament Team (2004, 2005).

Year	Team	G	GS	MIN	FG	FGA	PCT	3FG	3FGA	PCT	FT	FTA	PCT	OFF	DEF	TOT	Α	PF	DQ	STL	TO	BLK	PTS	AVG
07-08	UTAH	49	31	1525	198	372	.532	0	3	.000	132	208	.635	98	178	276	114	174	-	115	114	32	528	10.8
09-10	UTAH	36	4	829	103	218	.472	9	30	.300	84	144	.583	60	88	148	57	45	-	45	58	14	299	8.3
10-11	UTAH	50	2	1119	141	310	.455	11	39	.282	119	227	.524	79	156	235	84	153	-	86	107	11	412	8.2
TOTALS		135	37	3473	442	900	.491	20	72	.278	335	579	.579	237	422	659	255	425		246	279	57	1239	9.2





# F

## TROY PAYNE

6-6 . 220

<u>Born</u>	High School	College
May 8, 1988	Susan Miller Dorsey HS	Santa Clara
(Los Angeles, CA)	(Los Angeles, CA)	(2009-11)

#### PRO CAREER HIGHLIGHTS

Selected by the Los Angeles D-Fenders with the 16th pick in the 8th round of the 2011 NBA Development League Draft.

#### **COLLEGE CAREER HIGHLIGHTS**

Transferred to Santa Clara from Citrus College, where he averaged 10.0 points and 10.3 rebounds as a sophomore while earning First-Team All-State JUCO Team honors and being named Conference MVP ... Led Citrus to a state title as a freshman ... Appeared in 70 games (59 starts) over two seasons at Santa Clara, averaging 4.9 points, 5.9 rebounds and 1.59 steals in 24.5 minutes ... Named 2011 WCC Defensive Player of the Year.

#### **COLLEGE CAREER STATISTICS**

YEAR	TEAM	G	GS	MIN	FG	FGA	PCT	3FG	3FGA	PCT	FT	FTA	PCT	OFF	DEF	TOT	Α	PF	DQ	STL	TO	BLK	PTS	AVG
09-10	SANTA CLARA	32	32	784	52	135	.385	0	9	.000	38	69	.551	66	120	186	48	78	1	52	60	19	142	4.4
10-11	SANTA CLARA	38	27	932	75	152	.493	0	1	.000	54	91	.593	93	132	225	43	83	1	59	43	13	204	5.4
TOTALS		70	59	1716	127	287	443	n	10	000	92	160	575	159	252	411	91	161	2	111	103	32	346	49





## 14 ENIEL POLYNICE

6-5 . 220

<u>Born</u>	High School	College
May 18, 1988	Booker HS	Mississippi/Seton Hall
(Sarasota, FL)	(Sarasota, FL)	(2006-11)

#### **PRO CAREER HIGHLIGHTS**

Selected by the Los Angeles D-Fenders with the 1st pick in the 3rd round of the 2011 NBA Development League Draft.

#### **COLLEGE CAREER HIGHLIGHTS**

Appeared in 102 games over four seasons at Mississippi, averaging 7.8 points, 3.9 rebounds, 3.1 assists and 1.11 steals ... After playing the opening game of the season for the Rebels in 2008-09, had season-ending arthroscopic left knee surgery and received a medical redshirt ... Ranked among SEC league leaders in assists (7th) and steals (9th) during the 2007-08 season ... Played final collegiate season at Seton Hall, averaging 3.8 points, 2.8 rebounds and 2.0 assists in 31 games (7 starts).

#### **COLLEGE CAREER STATISTICS**

,	Year	Team	G	GS	MIN	FG	FGA	PCT	3FG	3FGA	PCT	FT	FTA	PCT	OFF	DEF	TOT	Α	PF	DQ	STL	TO	BLK	PTS	AVG
(	06-07	OLE MISS	34	8	543	49	134	.366	12	48	.250	22	39	.564	18	57	75	50	39	0	23	42	9	132	3.9
(	07-08	OLE MISS	34	31	1007	148	332	.446	20	74	.270	48	95	.505	52	129	181	139	71	0	54	76	20	364	10.7
(	08-09	OLE MISS	1	1	25	2	7	.286	0	1	.000	2	3	.667	1	4	5	2	1	0	0	3	2	6	6.0
(	09-10	OLE MISS	33	25	821	114	272	.419	8	33	.242	53	78	.679	33	103	136	128	61	0	36	88	10	289	8.8
	10-11	SETON HALL	31	7	546	47	125	.376	4	25	.160	20	37	.541	22	65	87	61	29	1	23	37	16	118	3.8
	TOTALS	;	133	72	2942	360	870	.414	44	181	.243	145	252	.575	126	358	484	380	201	1	136	246	57	909	6.8





# F

## 23 TERRENCE ROBERTS

6-9 . 230

<u>Born</u>	High School	<u>College</u>
August 14, 1985	St. Anthony HS	Syracuse
(Newark, NJ)	(Jersey City, NJ)	(2003-07)

#### **PRO CAREER HIGHLIGHTS**

Played three games for Elitzur Qiryat Ata/Motzkin (Israel-Premier League, starting five) before moving to Ironi Kfar Hamaccabia Ramat Gan (Israel-Premier League) in 2008-09 ... Moved from Israel to Romania, joining Univ Mobitelco Cluj Napoca (Romania-Div. A) in 2009 and averaging 10.3 points and 5.7 rebounds in 15 games ... Played for the Saitama Broncos (Japan-BJ League, starting five) in 2009-10, averaging 11.8 points and 7.5 rebounds in 48 games ... Played for Ferro0ZNTU Zaporozhye of the Ukraine Superleague in 2010-11 (averaged 7.0 points and 5.0 rebounds in seven games) before leaving to join ASU Sports Club of the Jordan Premier League.

#### **COLLEGE CAREER HIGHLIGHTS**

Attended Syracuse following a prep career at St. Anthony HS where he played under Bob Hurley Sr. ... Preseason All-Big East senior season at Syracuse ... Member of Syracuse 2004 NCAA Sweet 16 Team ... Posted 20 10+ rebound games and 13 double-doubles in Syracuse career.

#### **COLLEGE CAREER STATISTICS**

Year	Team	G	GS	MIN	FG	FGA	PCT	3FG	3FGA	PCT	FT	FTA	PCT	OFF	DEF	TOT	Α	PF	DQ	STL	TO	BLK	PTS	AVG
03-04	SYR	26	0	236	21	59	.356	1	6	.167	12	23	.522	15	38	53	5	45	0	11	16	10	55	2.1
04-05	SYR	33	7	610	95	167	.569	2	7	.286	46	83	.554	61	69	130	20	99	6	36	46	28	238	7.2
05-06	SYR	35	35	1115	159	285	.558	2	6	.333	56	133	.421	104	163	267	56	115	8	48	69	45	376	10.7
06-07	SYR	33	33	950	116	213	.545	0	6	.000	62	128	.484	95	161	266	40	104	6	30	61	45	294	8.9
TOTALS	S	127	75	2911	391	723	.541	5	25	.200	176	367	.480	275	431	716	121	363	20	125	192	128	963	7.6





## **BRANDON ROZZELL**

6-2 . 185

<u>Born</u>	High School	<u>College</u>
March 27, 1989	Highland Springs HS	Virginia Commonwealth
(Richmond, VA)	(Highland Springs, VA)	(2007-11)

#### PRO CAREER HIGHLIGHTS

Selected by the Los Angeles D-Fenders with the 16th pick in the 4th round of the 2011 NBA Development League Draft.

#### **COLLEGE CAREER HIGHLIGHTS**

Member of VCU's 2011 NCAA Final Four Team ... Concluded collegiate career with 103 wins, tied for the most over any four-year span in VCU history ... Recorded 193 career three-point field goals (3rd in VCU history) and 137 career steals (8th in VCU history).

#### **COLLEGE CAREER STATISTICS**

Year	Team	G	GS	MIN	FG	FGA	PCT	3FG	3FGA	PCT	FT	FTA	PCT	OFF	DEF	TOT	Α	PF	DQ	STL	TO	BLK	PTS	AVG
07-08	VCU	24	0	254	21	53	.396	16	42	.381	3	5	.600	1	16	17	11	25	0	14	8	0	61	2.5
08-09	VCU	34	3	653	82	202	.406	36	123	.293	26	33	.788	6	51	57	25	45	0	32	30	6	226	6.6
09-10	VCU	36	18	808	112	267	.419	63	149	.423	31	42	.738	10	70	80	43	50	0	48	38	3	318	8.8
10-11	VCU	32	4	808	120	292	.411	78	196	.398	49	62	.790	14	63	77	45	55	0	43	28	1	367	11.5
TOTALS	S	126	25	2523	335	814	.412	193	510	.378	109	142	.768	31	200	231	124	175	0	137	104	10	972	7.7





G

## 18 Franklin Session

6-2 . 175

<u>Born</u>	High School	<u>College</u>
January 23, 1989	Jordan HS	Weber St./Cal State LA
(Los Angeles, CA)	(Long Beach, CA)	(2009-11)

#### **PRO CAREER HIGHLIGHTS**

Selected by the Los Angeles D-Fenders with the 16th pick in the 6th round of the 2011 NBA Development League Draft.

#### **COLLEGE CAREER HIGHLIGHTS**

Played at Saddleback and Irvine Valley Community Colleges prior to joining Weber State for the 2009-10 season ... Named 2009-10 Big Sky Conference Newcomer of the Year, averaging 10.2 points and 5.8 rebounds in 31 games for the Wildcats ... Named to the All-Big Sky Second Team and Big Sky All-Tournament Team ... In 2010-11, appeared in 28 games (28 starts) for Cal State Los Angeles, averaging a team-high 16.3 points, 7.6 rebounds, 2.3 assists and 2.54 steals ... Named First Team All-CCAA as a senior at Cal State Los Angeles.

#### **COLLEGE CAREER STATISTICS**

Year	Team	G	GS	MIN	FG	FGA	PCT	3FG	3FGA	PCT	FT	FTA	PCT	OFF	DEF	TOT	Α	PF	DQ	STL	TO	BLK	PTS	AVG	
09-10	WEBER ST.	31	27	948	122	274	.445	17	74	.230	56	111	.505	81	100	181	83	95	5	55	81	28	317	10.2	
10-11	CSULA	28	28	988	165	388	.425	36	123	.293	90	191	.471	77	136	213	65	81	1	71	69	12	456	16.3	
TOTALS		59	55	1936	287	662	.434	53	197	.269	146	302	.483	158	236	394	148	176	6	126	150	40	773	13.1	



## 15 JAMAAL TINSLEY



BornHigh SchoolCollegeFebruary 28, 1978Samuel J. Tilden HSIowa State(Brooklyn, NY)(Brooklyn, NY)(1999-2001)



#### **PRO CAREER HIGHLIGHTS**

Two-time Eastern Conference Rookie of the Month with the Indiana Pacers in 2001-02 ... Named to NBA All-Rookie Second Team after averaging 9.4 points and 8.1 assists ... Twice ranked among the league's top 10 in assists (2001-02, 2002-03) and steals (2002-03, 2006-07) ... Has career NBA averages of 9.8 points, 3.3 rebounds, 6.6 assists and 1.59 steals in 436 games (366 starts) over eight seasons with Indiana and Memphis.

#### **COLLEGE CAREER HIGHLIGHTS**

Named All-Big 12 1st Team and AP 2nd Team All-American senior season at Iowa State (2001) ... All Big 12 Second Team selection as a junior (2000) ... After two seasons at Mt. San Jacinto CC (Riverside, CA), averaged 12.5 points, 4.5 rebounds and 6.3 assists in 68 games at Iowa State.

#### **NBA CAREER STATISTICS**

Year	Team	G	GS	MIN	FG	FGA	PCT	3FG	3FGA	PCT	FT	FTA	PCT	OFF	DEF	TOT	Α	PF	DQ	STL	TO	BLK	PTS	AVG
01-02	IND	80	78	2442	289	760	.380	42	175	.240	131	186	.704	78	220	298	647	248	-	138	270	40	751	9.4
02-03	IND	73	69	2237	220	556	.396	46	166	.277	80	112	.714	58	202	260	548	201	-	125	192	18	566	7.8
03-04	IND	52	43	1378	153	370	.414	77	207	.372	49	67	.731	28	108	136	303	132	-	84	110	17	432	8.3
04-05	IND	40	40	1301	218	522	.418	58	156	.372	122	164	.744	26	134	160	257	112	-	81	134	12	616	15.4
05-06	IND	42	27	1122	158	386	.409	16	70	.229	58	91	.637	35	98	133	211	96	-	49	109	6	390	9.3
06-07	IND	72	72	2243	346	889	.389	61	193	.316	172	239	.720	60	180	240	494	190	-	117	200	25	925	12.8
07-08	IND	39	36	1293	176	463	.380	40	141	.284	72	100	.720	24	117	141	326	97	-	66	130	10	464	11.9
09-10	MEM	38	1	589	52	140	.371	7	39	.179	22	27	.815	11	55	66	108	67	-	33	63	5	133	3.5
TOTALS	3	436	366	12605	1612	4086	.395	347	1147	.303	706	986	.716	320	1114	1434	2894	1143		693	1208	133	4277	9.8



## **2011-12 ROSTER**

## 2011-12 LOS ANGELES D-FENDERS TRAINING CAMP ROSTER

Name	<b>Pos</b>	<u>HT</u>	$\underline{\mathbf{W}}\mathbf{T}$	<b>DOB</b>	<u>SCHOOL</u>
Zach Andrews	F	6-8	225	3/9/85	Bradley
Jordan Brady	F	6-6	235	6/21/83	Utah Valley
Anthony Coleman	F/C	6-11	215	10/6/82	Long Beach State
Brandon Costner	F	6-9	235	7/21/87	North Carolina State
Larry Cunningham	G	6-2	190	1/16/85	UC Riverside
Robert Diggs	F	6-9	210	5/20/87	George Washington
Courtney Fortson	G	5-11	180	5/23/88	Arkansas
Otis George	F	6-8	225	5/7/82	Louisville
Anthony Gurley	G	6-3	185	1/21/88	Massachusetts
Brian Hamilton	F	6-6	210	5/14/82	Louisiana-Lafayette
Troy Payne	F	6-6	220	5/8/88	Santa Clara
Eniel Polynice	G	6-5	220	5/18/88	Seton Hall
Terrence Roberts	F	6-9	230	8/14/85	Syracuse
Brandon Rozzell	G	6-2	185	3/27/89	Virginia Commonwealth
Franklin Session	G	6-2	175	1/23/89	Cal State Los Angeles
Jamaal Tinsley	G	6-3	185	2/28/78	Iowa State

#### **HEAD COACH**

Eric Musselman (San Diego)

#### ASSOCIATE HEAD COACH

Clay Moser (Wisconsin-La Crosse)

#### ATHLETIC TRAINER

Nina Hsieh (Cal State Fullerton)

## 2011-12 Los Angeles D-Fenders Opening Day Roster

No.	<u>Name</u>	<u>Pos</u>	<u>HT</u>	$\underline{\mathbf{W}}\mathbf{T}$	<b>DOB</b>	<u>SCHOOL</u>
34	Zach Andrews	F	6-8	225	3/9/85	Bradley
24	Jordan Brady	F	6-6	235	6/21/83	Utah Valley
33	Brandon Costner	F	6-9	235	7/21/87	North Carolina State
17	Courtney Fortson	G	5-11	180	5/23/88	Arkansas
42	Otis George	F	6-8	225	5/7/82	Louisville
22	Brian Hamilton	F	6-6	210	5/14/82	Louisiana-Lafayette
14	Eniel Polynice	G	6-5	220	5/18/88	Seton Hall
23	Terrence Roberts	F	6-9	230	8/14/85	Syracuse
18	Franklin Session	G	6-2	175	1/23/89	Cal State Los Angeles
15	Jamaal Tinsley	G	6-3	185	2/28/78	Iowa State

# the d-league







## **TEAM DIRECTORY**

#### **AUSTIN TOROS**

12885 N. Highway 183, Suite 207 Austin, TX 78750 Tel: (512) 236-8333; Fax: (512) 236-8444 Arena: Cedar Park Center Media Relations Contact: Perri Travillion (ptravillion@austintoros.com) NBA Affiliation: San Antonio

#### **BAKERSFIELD JAM**

1400 Norris Road Bakersfield, CA 93308 Tel: (661) 615-6550; Fax: (661) 615-6555 Arena: Jam Events Center Media Relations Contacts: Natalya Pyatkovska (natalya@bakersfieldjam.com) NBA Affiliations: LA Clippers, Phoenix, Toronto

#### **CANTON CHARGE**

1101 Market Avenue North Canton, OH 44702 Tel: (330) 489-1701; Fax: (330) 489-1703 Arena: Canton Memorial Civic Center Media Relations Contact: Jeff Schaefer (jschaefer@cantoncharge.com) NBA Affiliation: Cleveland

#### **DAKOTA WIZARDS**

315 South 5th St.
Bismarck, ND 58504
Tel: (701) 258-2255; Fax: (701) 255-7967
Arena: Bismarck Civic Center
Media Relations Contact: Scott Woodmansee
(swoody@dakotawizards.com)
NBA Affiliation:
Golden State

#### ERIE BAYHAWKS

110 East 8th Street Erie, PA 16501 Tel: (814) 790-5600; Fax: (814) 790-5608 Arena: Tullio Arena Media Relations Contact: Matt Bresee (matt.bresee@nbaerie.com) NBA Affiliation: New York

#### FORT WAYNE MAD ANTS

1910 St. Joe Center Rd, Suite 61
Fort Wayne, IN 46825
Tel: (260) 469-4667; Fax: (260) 469-4674
Arena: Allen County War Memorial Coliseum
Media Relations Contact: Heidi Busch
(heidi@fortwaynehoops.com)
NBA Affiliations:
Detroit, Indiana, Milwaukee

#### **IDAHO STAMPEDE**

233 South Capitol Blvd., Suite 100 Boise, ID 83702 Tel: (208) 388-4667; Fax: (208) 388-3845 Arena: Qwest Arena Media Relations Contact: Travis Tate (travis@idahostampede.com) NBA Affiliations: Denver, Portland, Utah

#### **IOWA ENERGY**

730 3rd Street
Des Moines, Iowa 50309
Tel: (515) 564-8550; Fax: (515) 564-8551
Arena: Wells Fargo Arena
Media Relations Contacts: Chris Makris
(cmakris@iowanba.com)
NBA Affiliations:
Chicago, New Orleans, Washington

#### Los Angeles D-Fenders

555 North Nash Street El Segundo, CA 90245 Tel: (310) 426-6000; Fax: (310) 426-6031 Arena: Toyota Sports Center Media Relations Contacts: Josh Rupprecht (jrupprecht@la-lakers.com) NBA Affiliation: Los Angeles Lakers

#### MAINE RED CLAWS

413 Congress Street
Portland, ME 04101
Tel: 207-210-6655; Fax: 207-210-6659
Arena: Portland Exposition Building
Media Relations Contact: Jana Spaulding
(jspaulding@maineredclaws.com)
NBA Affiliations:
Boston, Charlotte, Philadelphia

#### **RENO BIGHORNS**

250 Evans Avenue Reno, NV 89501 Tel: (775) 284-2622; Fax: (775) 284-8622 Arena: Reno Events Center Media Relations Contact: Zach O'Brien (zobrien@renobighorns.com) NBA Affiliations: Atlanta, Memphis, Sacramento

#### **RIO GRANDE VALLEY VIPERS**

4500 North 10th Street, Suite 315 McAllen, TX 78504 Tel: (956) 972-1144; Fax: (956) 972-1150 Arena: State Farm Arena Media Relations Contact: Bianca Cantu (bcantu@rgvipers.com) NBA Affiliation: Houston

#### SIOUX FALLS SKYFORCE

2131 South Minnesota Ave Sioux Falls, SD 57105 Tel: (605) 332-0605; Fax: (605) 332-2305 Arena: Sioux Falls Arena Media Relations Contact: Brett Hansen (brett@skyforceonline.com) NBA Affiliations: Miami, Minnesota, Orlando

#### SPRINGFIELD ARMOR

1 Monarch Place, Suite 220 Springfield, MA 01144 Tel: (413) 746-3263; Fax: (413) 746-3262 Arena: MassMutual Center Media Relations Contact: Eli Pearlstein (epearlstein@armorhoops.com) NBA Affiliation: New Jersey

#### TEXAS LEGENDS

2601 Avenue of the Stars, Suite 300 Frisco, TX 75215 Tel: (214) 469-0822; Fax: (214) 469-0823 Arena: Dr. Pepper Arena Media Relations Contact: Jay Martin (jmartin@texlegends.com) NBA Affiliation: Dallas

#### Tulsa 66ers

2727 E. 21st St., Suite 500 Tulsa, OK 74114 Tel: (918) 585-8444; Fax: (918) 398-6930 Arena: Tulsa Convention Center Media Relations Contact: Mitch Heckart (mheckart@tulsa66ers.com) NBA Affiliation: Oklahoma City

## **D-LEAGUE DIRECTORY**





## **NBA D-League Offices**

Olympic Tower 645 5th Avenue New York, NY 10022

#### **PRESIDENT**

Dan Reed dreed@nba.com

# VICE PRESIDENT, BASKETBALL OPERATIONS & PLAYER PERSONNEL

Chris Alpert calpert@nba.com

#### **VICE PRESIDENT & GENERAL COUNSEL**

Bobby Sharma bsharma@nba.com

#### VICE PRESIDENT, SALES & MARKETING / CMO

Shawn Smith shsmith@nba.com

#### **SENIOR DIRECTOR, COMMUNICATIONS**

Mark Broussard mbroussard@nba.com

#### SENIOR DIRECTOR, PLAYER PROGRAMS

Kevin Carr kcarr@nba.com

#### SENIOR DIRECTOR, TEAM BUSINESS DEVELOPMENT

Jerry Murphy jmurphy@nba.com

#### SENIOR DIRECTOR, TEAM BUSINESS DEVELOPMENT

Brad Sims bsims@nba.com

#### **DIRECTOR & GROUP MANAGER, FINANCE**

Gary Etkin getkin@nba.com

#### **DIRECTOR, SECURITY**

Joel Downing jdowning@nba.com

#### DIRECTOR, MARKETING

JP Lespinasse jlespinasse@nba.com

#### **DIRECTOR, BUSINESS DEVELOPMENT**

Jill Olickan jolickan@nba.com

#### DIRECTOR, TEAM BUSINESS DEVELOPMENT

Cory Shakarian cshakarian@nba.com

#### **DIRECTORY, TEAM BUSINESS DEVELOPMENT**

Tommy Smith tsmith@nba.com

#### MANAGER, FINANCE

Justin Barton jbarton@nba.com

#### MANAGER, PLAYER DEVELOPMENT

Darius Taylor dtaylor@nba.com

#### COORDINATOR, COMMUNITY & PLAYER PROGRAMS

Felicia Crump fcrump@nba.com

#### COORDINATOR, BUSINESS DEVELOPMENT

Kris Kolehmain kkolehmain@nba.com

#### COORDINATOR, BASKETBALL OPERATIONS

Chris Lauten clauten@nba.com

#### **ADMINISTRATIVE ASSISTANT**

Katie Nirider knirider@nba.com



## THE D-LEAGUE

#### THE NBA D-LEAGUE SEASON

The NBA D-League season is 50 games, beginning in November and ending in April. Eight teams qualify for the D-League Playoffs, which consists of best-of-three Quarterfinals, Semifinals and Finals series.

Additionally, the NBA D-League All-Star Game will once again be played over the same weekend as the NBA All-Star Game. This year's contest will take place on February 25 in Orlando, FL. The NBA D-League Showcase will also return this season, with games to be played in mid-January (specific details on the event will be announced at a later date).

Joining the Rio Grande Valley Vipers (Houston Rockets) this season as hybrid models with the NBA franchise operating their Basketball Operations department will be the Springfield Armor (New Jersey Nets) and Erie BayHawks (New York Knicks). Overall, there are nine NBA D-League single-affiliations with NBA franchises, an increase from four during the 2010-11 season. In addition to the Armor and BayHawks, single-affiliation franchises for this coming season include the Austin Toros (San Antonio Spurs); Canton (Cleveland Cavaliers), Dakota Wizards (Golden State Warriors), L.A. D-Fenders (Los Angeles Lakers), Rio Grande Valley (Houston Rockets), Tulsa 66ers (Oklahoma City Thunder) and Texas Legends (Dallas Mavericks).

#### **LIVE GAMES ONLINE: NBA FUTURECAST**

As in past seasons, fans can follow the action all season long with NBA Futurecast, the NBA D-League's free interactive web-streaming platform (www.nba.com/futurecast). In offering NBA Futurecast, the NBA D-League became the first-ever professional sports league to show all of their games live online for free.

#### PLAYER MOVEMENT

There are two types of players in the D-League: those on assignment from NBA teams and free agents. While assigned players can only be recalled by the NBA team which owns the players rights, free agents can be signed by any NBA team at any time of the year.

- A Gatorade Call-Up occurs when an NBA D-League player is signed ("called-up") by an NBA team. Any NBA team may sign ("call-up") any NBA D-League player (other than assigned players) at any point during the NBA D-League season.
  - Through the 2010-11 season, a total of 128 players have earned 210 Gatorade Call-Ups.
- The NBA/NBA D-League assignment system began prior to the 2005-06 season and allows NBA teams to assign first and second-year players to their NBA D-League affiliate no more than three times during the season. There is no limit on the length of time an assigned player may spend in the NBA D-League.
  - NBA teams who share an NBA D-League affiliate may not assign more than two of their players to their NBA D-League affiliate at
    a time, while single-affiliated NBA teams may assign up to four players at a time.
  - Through the 2010-11 season, a total of 151 different NBA players have been assigned to their NBA D-League affiliate.

#### **2012 D-LEAGUE SHOWCASE**

The Reno-Sparks Convention and Visitors Authority will host the eighth-annual NBA Development League Showcase at the Reno Events Center. The 2012 Showcase, which will feature all 16 NBA D-League teams, will run from Jan. 9-12. Conceived prior to the 2004-05 season, the NBA D-League Showcase provides an opportunity for NBA D-League players and coaches to perform in front of NBA general managers, player personnel executives and scouts over four consecutive days at one location. The 2012 event will feature each NBA D-League team competing in two games each over four days.

#### 2011-12 NBA D-LEAGUE KEY DATES

2011-12 1 \ D/\ D-LE	EAGUE KET DATES
November 3	NBA D-League Draft, 7pm ET
November 10-11	NBA D-League players arrive in markets
November 14-22	NBA D-League Preseason Games (exact dates, locations, TBD)
November 14	NBA D-League training camps begin
November 23	NBA D-League rosters cut to 12
November 23	NBA D-League 10-man opening day rosters set by 5 p.m. ET
November 25	2011-12 NBA D-League regular season begins
January 9-12	NBA D-League Showcase
February 25	NBA D-League All-Star Game (Orlando, FL)
April 7	2011-12 NBA D-League regular season ends
April 11	2012 NBA D-League Post-Season begins (earliest possible start date)

## **ALIGNMENT / AFFILIATIONS**



#### 2011-12 NBA DEVELOPMENTAL LEAGUE MAP



#### WESTERN CONFERENCE

Austin Toros Bakersfield Jam Idaho Stampede Los Angeles D-Fenders Reno Bighorns Rio Grande Valley Vipers Texas Legends Tulsa 66ers

#### **EASTERN CONFERENCE**

Canton Charge Dakota Wizards Erie Bayhawks Fort Wayne Mad Ants Iowa Energy Maine Red Claws Sioux Falls Skyforce Springfield Armor

#### **NBA TEAM AFFILIATIONS**

Austin Toros: San Antonio

Bakersfield Jam: LA Clippers, Phoenix, Toronto

Canton Charge: Cleveland
Dakota Wizards: Golden State
Erie Bayhawks: New York

Fort Wayne Mad Ants: Detroit, Indiana, Milwaukee Idaho Stampede: Denver, Portland, Utah

Iowa Energy: Chicago, New Orleans, Washington

Los Angeles D-Fenders: LA Lakers

Maine Red Claws: Boston, Charlotte, Philadelphia Reno Bighorns: Atlanta, Memphis, Sacramento

Rio Grande Valley Vipers: Houston

Sioux Falls Skyforce: Miami, Minnesota, Orlando

Springfield Armor: New Jersey Texas Legends: Dallas

Tulsa 66ers: Oklahoma City



# ALL-TIME GATORADE CALL-UPS

#### 2001-02 (8 CALL-UPS, 8 PLAYERS)

PLAYER	<b>D-LEAGUE</b>	NBA
Chris Andersen	Fayetteville	DEN
Jason Hart	Asheville	SA
Anthony Johnson	Mobile	NJ
Rusty LaRue	Asheville	UTAH
Tremaine Fowlkes	Columbus	LAC
Isaac Fontaine	Mobile	MEM
Ansu Sesay	Greenville	SEA

#### 2002-03 (14 CALL-UPS, 10 PLAYERS)

PLAYER	D-LEAGUE	<b>NBA</b>
Devin Brown	Fayetteville	SA
Mike Wilks	Huntsville	ATL
Bobby Simmons	Mobile	WAS
Mikki Moore	Roanoke	BOS
Rafer Alston	Mobile	TOR
Damone Brown	N. Charleston	TOR
Corey Benjamin	N. Charleston	ATL
Mike Wilks	Huntsville	MIN
Brandon Williams	Huntsville	ATL
Tierre Brown	N. Charleston	CLE
Jeff Trepagnier	Asheville	DEN
Omar Cook	Fayetteville	BOS
Mikki Moore	Roanoke	ATL
Tierre Brown	N. Charleston	CLE
Devin Brown	Fayetteville	DEN

#### 2003-04 (17 CALL-UPS, 14 PLAYERS)

`	•	
PLAYER	<b>D-LEAGUE</b>	NBA
Mikki Moore	Roanoke	NJ
Ronald Dupree	Huntsville	CHI
Tierre Brown	Charleston	NO
Desmond Penigar	Asheville	ORL
Ime Udoka	Charleston	LAL
Mikki Moore	Roanoke	UTAH
Mikki Moore	Roanoke	UTAH
Omar Cook	Fayetteville	POR
Mamadou N'Diaye	Asheville	ATL
Hiram Fuller	Charleston	ATL
Rusty LaRue	Asheville	GS
Matt Carroll	Roanoke	SA
Jason Collier	Fayetteville	ATL
Britton Johnsen	Fayetteville	ORL
Mamadou N'Diaye	Asheville	ATL
Mateen Cleaves	Huntsville	CLE
Ernest Brown	Fayetteville	BOS

PLAYER	D-LEAGUE	<u>NBA</u>
Cory Alexander	Roanoke	CHA
Kirk Penney	Asheville	LAC
James Thomas	Roanoke	POR
Obinna Ekezie	Columbus	ATL
Brandin Knight	Asheville	HOU
Smush Parker	Florida	PHX
Matt Carroll	Roanoke	CHA
James Thomas	Roanoke	CLE
Damone Brown	Huntsville	WAS
Omar Cook	Fayetteville	TOR
James Thomas	Roanoke	ATL

#### 2005-06 (18 CALL-UPS, 13 PLAYERS)

PLAYER	<b>D-LEAGUE</b>	NBA
John Lucas	Tulsa	HOU
John Lucas	Tulsa	HOU
Kaniel Dickens	Fayetteville	LAC
Chuck Hayes	Albuquerque	HOU
Melvin Sanders	Fayetteville	SA
Mateen Cleaves	Fayetteville	SEA
Andre Barrett	Florida	PHX
James Lang	Arkansas	ATL
Luke Schenscher	Fort Worth	CHI
Marcus Fizer	Austin	SEA
Andrew Barrett	Florida	TOR
Melvin Sanders	Favetteville	SA
Will Bynum	Roanoke	GS
Anthony Grundy	Roanoke	ATL
James Lang	Arkansas	TOR
Marcus Fizer	Austin	NOK
Ime Udoka	Fort Worth	NY
D. Zimmerman	Austin	NJ
		5

#### 2006-07 (22 CALL-UPS, 16 PLAYERS)

,		
PLAYER	<b>D-LEAGUE</b>	<b>NBA</b>
Kelenna Azubuike	Fort Worth	GS
Justin Williams	Dakota	SAC
Andre Brown	Sioux Falls	SEA
Dijon Thompson	Albuquerque	ATL
Luke Jackson	Idaho	LAC
Renaldo Major	Dakota	GS
Jeremy Richardson	Fort Worth	ATL
Will Conroy	Tulsa	MEM
Louis Amundson	Colorado	UTAE
Jared Reiner	Sioux Falls	MIL
Von Wafer	Colorado	LAC
Mike Hall	Tulsa	WAS
Will Conroy	Tulsa	LAC
Jeremy Richardson	Fort Worth	POR
Louis Amundson	Colorado	PHI
Luke Schenscher	Fort Worth	POR
Alan Anderson	Tulsa	CHA
Luke Jackson	Idaho	TOR
Kevinn Pinkney	Bakersfield	BOS
Will Conroy	Tulsa	LAC
Randy Livingston	Idaho	SEA
Von Wafer	Colorado	DEN

#### 2004-05 (11 CALL-UPS, 9 PLAYERS) 2007-08 (29 CALL-UPS, 18 PLAYERS)

,	,	
PLAYER _	<b>D-LEAGUE</b>	<b>NBA</b>
Billy Thomas	Colorado	CLE
Bobby Jones	Sioux Falls	DEN
DerMarr Johnson	Austin	SA
Kasib Powell	Sioux Falls	MIA
Ronald Dupree	Tulsa	SEA
Bobby Jones	Sioux Falls	SA
Marcus Williams	Austin	LAC
Eddie Gill	Colorado	SEA
Kasib Powell	Sioux Falls	MIA
Blake Ahearn	Dakota	MIA
Stephane Lasme	LA D-Fenders	MIA
Lance Allred	Idaho	CLE
Bobby Jones	Sioux Falls	MIA
Andre Barrett	Austin	LAC
Bobby Jones	Sioux Falls	HOU
Kaniel Dickens	Colorado	CLE
Billy Thomas	Colorado	CLE
Jeremy Richardson	Fort Wayne	ATL
Jeremy Richardson	Fort Wayne	SA
C.J. Watson	Rio Grande V.	GS
Guillermo Diaz	Anaheim	LAC
DerMarr Johnson	Austin	SA
Keith Langford	Austin	SA
Marcus Williams	Austin	SA
Billy Thomas	Colorado	NJ
Jeremy Richardson	Fort Wayne	MEM
Luke Jackson	Idaho	MIA
Jelani McCoy	LA D-Fenders	DEN
Eddie Gill	Colorado	NJ

## 2008-09 (24 CALL-UPS, 20 PLAYERS)

PLAYER	<b>D-LEAGUE</b>	NBA
Chris Hunter	Fort Wayne	NY
DeMarcus Nelson	Austin	CHI
Mouhamed Sene	Albuquerque	NY
Jawad Williams	Rio Grande V.	CLE
Marcus Williams	Austin	SA
Shaun Livingston	Tulsa	OKC
Joe Crawford	LA D-Fenders	NY
Quincy Douby	Erie	TOR
Courtney Sims	Iowa	NY
Dontell Jefferson	Utah	CHA
Demetris Nichols	Iowa	NY
P. Mensah-Bonsu	Austin	TOR
James White	Anaheim	HOU
P. Mensah-Bonsu	Austin	SA
Trey Johnson	Bakersfield	CLE
Courtney Sims	Iowa	PHX
Eddie Gill	Colorado	MIL
Trey Johnson	Bakersfield	CLE
Cartier Martin	Iowa	CHA
Anthony Tolliver	Iowa	NO
Courtney Sims	Iowa	PHX
Jermareo Davidson	Idaho	GS
Malik Hairston	Austin	SA
Blake Ahearn	Dakota	SA

# ALL-TIME GATORADE CALL-UPS



#### 2009-10 (40 Call-Ups, 27 Players) 2010-11 (27 Call-Ups, 20 Players)

2007-10 (40 CALL-UPS, 27 FLATERS)		2010-11 (27 CALL-UPS, 20 FLATERS)			
PLAYER	D-LEAGUE	NBA	PLAYER	<b>D-LEAGUE</b>	NBA
Oliver Lafayette	Fort Wayne	BOS	Marqus Blakely	Iowa	HOU
Greg Stiemsma	Sioux Falls	MIN	Trey Johnson	Bakersfield	LAL
Brian Butch	Bakersfield	DEN	Magnum Rolle	Maine	ATL
Coby Karl	Idaho	DEN	Marcus Cousin	Austin	HOU
Alexander Johnson	Sioux Falls	HOU	Robert Vaden	Tulsa	OKC
Rob Kurz	Fort Wayne	CHI	Larry Owens	Tulsa	WAS
Dwayne Jones	Austin	PHX	Antonio Daniels	Texas	PHI
Earl Barron	Iowa	NY	Mario West	Maine	NJ
Cedric Jackson	Erie	WAS	Kyle Weaver	Austin	UTAH
Mustafa Shakur	Tulsa	OKC	Patrick Ewing Jr.	Sioux Falls	NO
Cartier Martin	Iowa	WAS	Othyus Jeffers	Iowa	WAS
Alonzo Gee	Austin	SA	Danny Green	Reno	SA
Alade Aminu	Bakersfield	MIA	Chris Johnson	Dakota	POR
Curtis Jerrells	Austin	SA	Marcus Cousin	Austin	UTAH
Mike Harris	Rio Grande V.	HOU	Jerel McNeal	Rio Grande V.	NO
Kenny Hasbrouck	Rio Grande V.	MIA	Garrett Temple	Erie	CHA
Mustafa Shakur	Tulsa	OKC	Othyus Jeffers	Iowa	SA
Garrett Temple	Rio Grande V.	SA	Jeff Adrien	Rio Grande V.	GS
Cedric Jackson	Erie	SA	Chris Johnson	Dakota	BOS
Alonzo Gee	Austin	WAS	Steve Novak	Reno	SA
Othyus Jeffers	Iowa	UTAH	Orien Greene	Utah	NJ
Garrett Temple	Rio Grande V.	SAC	Trey Johnson	Bakersfield	TOR
Chris Richard	Tulsa	CHI	Garrett Temple	Erie	MIL
Will Conroy	Rio Grande V.	HOU	Chris Johnson	Dakota	POR
Reggie Williams	Sioux Falls	GS	Mustafa Shakur	Rio Grande V.	WAS
Mike Harris	Rio Grande V.	WAS	Larry Owens	Tulsa	SA
Antonio Anderson	Rio Grande V.	OKC	Zabian Dowdell	Tulsa	PHX
Garrett Temple	Rio Grande V.	HOU			
Chris Richard	Tulsa	CHI			
Coby Karl	Idaho	GS			
Will Conroy	Rio Grande V.	HOU			
Cedric Jackson	Erie	CLE			
JamesOn Curry	Springfield	LAC			
Anthony Tolliver	Idaho	GS			
Mario West	Maine	ATL			
Cartier Martin	Iowa	GS			
Sundiata Gaines	Idaho	UTAH			
Mike Harris	Rio Grande V.	HOU			
Anthony Tolliver	Idaho	POR			
Chris Hunter	Fort Wayne	GS			



# ALL-TIME NBA ASSIGNMENTS

<b>2000 00 (2)</b> 12:112:10:12:010:12:2)			
PLAYER	<b>D-LEAGUE</b>	<b>NBA</b>	
Ha Seung-Jin	Fort Worth	POR	
Brandon Bass	Tulsa	NO	
Pavel Podkolzin	Fort Worth	DAL	
Gerald Fitch	Austin	HOU	
M. Andriuskevicius	Arkansas	CLE	
Von Wafer	Fort Worth	LAL	
Amir Johnson	Fayetteville	DET	
Josh Powell	Fort Worth	DAL	
Julius Hodge	Austin	DEN	
Alex Acker	Fayetteville	DET	
Lawrence Roberts	Arkansas	MEM	
Anthony Roberson	Arkansas	MEM	
Eddie Basden	Tulsa	CHI	
Sergei Monia	Fort Worth	POR	
Martell Webster	Fort Worth	POR	
Gerald Green	Florida	BOS	
Gerald Green	Fayetteville	BOS	
CJ Miles	Albuquerque	UTAH	
Earl Barron	Florida	MIA	
Dorell Wright	Florida	MIN	
Rawle Marshall	Fort Worth	DAL	
Andray Blatche	Roanoke	WAS	
Donta Smith	Arkansas	ATL	
Pape Sow	Arkansas	TOR	
Sean Banks	Tulsa	NO	
Peter John Ramos	Roanoke	WAS	
Ersan Ilyasova	Tulsa	MIL	
Dijon Thompson	Albuquerque	PHX	
Dwayne Jones	Florida	MIN	
Bracey Wright	Florida	MIN	

## 2006-07 (24 Players Assigned)

<u>PLAYER</u> Jordan Farmar	<u>D-LEAGUE</u> LA D-Fenders	<u>NBA</u> LAL
Dwayne Jones	Albuquerque	CLE
Shannon Brown	Albuquerque	CLE
Alex Johnson	Arkansas	MEM
Will Blalock	Sioux Falls	DET
Mile Ilic	Colorado	NJ
Allan Ray	Austin	BOS
Damir Markota	Tulsa	MIL
Jose Barea	Fort Worth	DAL
CJ Miles	Idaho	UTAH
Mouhamed Sene	Idaho	SEA
James Augustine	Anaheim	ORL
Marcus Vinicius	Tulsa	NO
Amir Johnson	Sioux Falls	DET
PJ Tucker	Colorado	TOR
Patrick O'Bryant	Bakersfield	GS
Maurice Ager	Fort Worth	DAL
James White	Austin	SA
M. Andriuskevicius	Dakota	CHI
P. Mensah-Bonsu	Fort Worth	DAL
Julius Hodge	Colorado	DEN
Louis Williams	Fort Worth	PHI
Bobby Jones	Fort Worth	PHI
Ryan Hollins	Fort Worth	CHA

## 2005-06 (29 Players Assigned) 2007-08 (31 Players Assigned) 2008-09 (32 Players Assigned)

`		_
PLAYER _	<b>D-LEAGUE</b>	<b>NBA</b>
Patrick O'Bryant	Bakersfield	GS
Joel Anthony	Iowa	MΙΑ
Daequan Cook	Iowa	MΙΑ
Josh McRoberts	Idaho	POR
Mickael Gelebale	Idaho	SEA
Chris Richard	Sioux Falls	MIN
Jermareo Davidson	Sioux Falls	CHA
David Noel	Tulsa	MIL
Shannon Brown	Rio Grande V.	CLE
Shannon Brown	Iowa	CHI
Cedric Simmons	Rio Grande V.	CLE
Cedric Simmons	Iowa	CHI
Mouhamed Sene	Idaho	SEA
Demetris Nichols	Iowa	CHI
DJ Strawberry	Albuquerque	PHX
Maurice Ager	Tulsa	DAL
Taurean Green	Idaho	POR
Taurean Green	Colorado	DEN
Cheikh Samb	Fort Wayne	DET
Morris Almond	Utah	UTAH
Aaron Brooks	Rio Grande V.	HOU
Darius Washington	Austin	SA
Alando Tucker	Albuquerque	PHX
Coby Karl	LA D-Fenders	LAL
Gabe Pruitt	Utah	BOS
Ian Mahinmi	Austin	SA
Marcin Gortat	Anaheim	ORL
Nick Fazekas	Tulsa	DAL
Kosta Perovic	Bakersfield	GS
JamesOn Curry	Iowa	CHI
Brandon Wallace	Utah	BOS
Steve Novak	Rio Grande V.	HOU
Kyrylo Fesenko	Utah	UTAH
Ramon Sessions	Tulsa	MIL

·		-
PLAYER	<b>D-LEAGUE</b>	<b>NBA</b>
Marcus Williams	Austin	SA
Kyle Weaver	Tulsa	OKC
Kosta Koufos	Utah	UTAH
DJ White	Tulsa	OKC
Alexis Ajinca	Sioux Falls	CHA
Sean Singletary	Sioux Falls	CHA
Morris Almond	Utah	UTAH
Sun Yue	LA D-Fenders	LAL
Nate Jawai	Idaho	TOR
Thomas Gardner	Anaheim	ATL
Othello Hunter	Anaheim	ATL
Courtney Sims	Iowa	PHX
Darnell Jackson	Erie	CLE
Donte Greene	Reno	SAC
Kyrylo Fesenko	Utah	UTAH
Walter Sharpe	Fort Wayne	DET
Alex Acker	Fort Wayne	DET
Sean Williams	Colorado	NJ
Joey Dorsey	Rio Grande V.	HOU
Malik Hairston	Austin	SA
Alando Tucker	Iowa	PHX
Cheikh Samb	Colorado	DEN
Sonny Weems	Colorado	DEN
Anthony Tolliver	Austin	SA
Blake Ahearn	Austin	SA
Hamed Haddadi	Dakota	MEM
Bill Walker	Utah	BOS
Steven Hill	Tulsa	OKC
JR Giddens	Utah	BOS
DeMarcus Nelson	Bakersfield	GS
Ian Mahinmi	Austin	SA
Richard Hendrix	Bakersfield	GS

# ALL-TIME NBA ASSIGNMENTS



#### 2009-10 (24 PLAYERS ASSIGNED)

## **2010-11** (*39 PLAYERS ASSIGNED*)

2007-10 (24 FLATERS ASSIGNED)			
<b>D-LEAGUE</b>	<b>NBA</b>		
Rio Grande V.	HOU		
Austin	SA		
Tulsa	OKC		
Austin	SA		
Iowa	PHX		
Maine	BOS		
Dakota	MEM		
Dakota	MEM		
Erie	CLE		
Erie	CLE		
Sioux Falls	MIN		
Rio Grande V.	HOU		
Utah	UTAH		
Maine	BOS		
Fort Wayne	MIL		
Austin	SA		
Idaho	POR		
Iowa	PHX		
Tulsa	OKC		
Maine	BOS		
Maine	CHA		
Tulsa	OKC		
Tulsa	OKC		
Maine	BOS		
Rio Grande V.	HOU		
	D-LEAGUE Rio Grande V. Austin Tulsa Austin Iowa Maine Dakota Erie Erie Sioux Falls Rio Grande V. Utah Maine Fort Wayne Austin Idaho Iowa Tulsa Maine Maine Tulsa Maine Tulsa Tulsa Maine Tulsa Tulsa Maine		

2010-11 ( <i>3)</i> 1 L	11 LAS ASSIGNE	ט
PLAYER	<b>D-LEAGUE</b>	<b>NBA</b>
Marcus Cousin	Rio Grande V.	HOU
Robert Vaden	Tulsa	OKC
Danny Green	Austin	SA
Derrick Caracter	Bakersfield	LAL
Da'Sean Butler	Austin	SA
Hasheem Thabeet	Rio Grande V.	HOU
Ben Uzoh	Springfield	NJ
Jeremy Evans	Utah	UTAH
Larry Sanders	Fort Wayne	MIL
Willie Warren	Bakersfield	LAC
James Johnson	Iowa	CHI
James Anderson	Austin	SA
Armon Johnson	Idaho	POR
Avery Bradley	Maine	BOS
Ishmael Smith	Rio Grande V.	HOU
Hamady Ndiaye	Dakota	WAS
Garret Siler	Iowa	PHX
Jeremy Lin	Reno	GS
Devin Ebanks	Bakersfield	LAL
Samardo Samuels	Erie	CLE
Pape Sy	Utah	ATL
DeMarre Carroll	Dakota	MEM
Byron Mullens	Tulsa	OKC
Sherron Collins	Maine	CHA
Luke Babbitt	Idaho	POR
Jonny Flynn	Sioux Falls	MIN
Daniel Orton	New Mexico	ORL
Rodrigue Beaubois	Texas	DAL
Dominique Jones	Texas	DAL
Craig Brackins	Springfield	PHI
Hassan Whiteside	Reno	SAC
Terrence Williams	Springfield	NJ
Dexter Pittman	Sioux Falls	MIA
Cole Aldrich	Tulsa	OKC
Ed Davis	Erie	TOR
Christian Eyenga	Erie	CLE
Gani Lawal	Iowa	PHX
Solomon Alabi	Erie	TOR
Patrick Patterson	Rio Grande V.	HOU



# ALL-TIME ALL D-LEAGUE TEAMS

<b>FIRST</b>	TEAM ALL D-L	<u>EAGUE</u>	SECON	D TEAM ALL D	-LEAGUE	SECON	D TEAM ALL I	)-LEAGUE
<u>YEAR</u> 2001-02	PLAYER Isaac Fontaine Tremaine Fowlkes Thomas Hamilton Ansu Sesay Billy Thomas	TEAM Mobile Columbus Roanoke Greenville Greenville	<u>YEAR</u> 2001-02	PLAYER Omar Cook Paul Grant Derek Hood Terrell McIntyre Sedric Webber	TEAM Fayetteville Asheville Mobile Fayetteville N. Charleston	<u>YEAR</u> 2010-11	PLAYER Jeff Adrien Marcus Cousin Orien Greene Othyus Jeffers Larry Owens	TEAM Rio Grande Rio Grande Utah Iowa Tulsa
2002-03	Devin Brown Tierre Brown Tang Hamilton Mikki Moore Jeff Trepagnier	Fayetteville N. Charleston Columbus Roanoke Asheville	2002-03	Cory Alexander Ernest Brown Derek Hood Nate Johnson Sedric Webber	Roanoke Mobile Mobile Columbus N. Charleston	<u>THIRD</u> <u>YEAR</u> 2007-08	PLAYER Morris Almond Jelani McCoy Carlos Powell	LEAGUE TEAM Utah D-Fenders Dakota
2003-04	Josh Asselin Tierre Brown Jason Collier Desmond Penigar Marque Perry	Roanoke Charleston Fayetteville Asheville Roanoke	2003-04	Omar Cook Britton Johnson Philip Ricci Junie Sanders Ime Udoka	Fayetteville Fayetteville Huntsville Fayetteville Charleston	2008-09	Billy Thomas Marcus Williams Lance Allred Ronald Dupree Eddie Gill	Colorado Austin Idaho Utah Colorado
2004-05	Cory Alexander Matt Carroll Hiram Fuller Kirk Haston Isiah Victor	Roanoke Roanoke Florida Florida Roanoke	(tie) (tie)	Damone Brown Omar Cook Ron Slay James Thomas David Young Derrick Zimmerman	Huntsville Fayetteville Asheville Roanoke Fayetteville	2009-10	Dontell Jefferson Cartier Martin Alade Aminu Antonio Anderson Earl Barron	Utah Iowa Bakersfield Rio Grande Iowa
2005-06	Andrew Barrett Will Bynum Marcus Fizer Anthony Grundy Ime Udoka	Florida Roanoke Austin Roanoke Fort Worth	2005-06	Erik Daniels John Lucas III Scott Merritt Luke Schenscher	Fayetteville Tulsa Austin Fort Worth	2010-11	Curtis Jerrells Larry Owens Antonio Daniels Patrick Ewing Jr. Jerel McNeal	Austin Tulsa Texas Reno Rio Grande
2006-07	Louis Amundson Elton Brown Randy Livingston Renaldo Major Von Wafer	Colorado Colorado Idaho Dakota Colorado	(tie) (tie) 2006-07	Jamar Smith Isiah Victor Will Conroy B.J. Elder Kevinn Pinkney	Austin Roanoke Tulsa Austin Bakersfield		DeShawn Sims Sean Williams	Maine Texas
2007-08	Sean Banks Eddie Gill Randy Livingston Ian Mahinmi Kasib Powell	D-Fenders Colorado Idaho Austin Sioux Falls	(tie) (tie) 2007-08	Jared Reiner Jeremy Richardson Jawad Williams  Blake Ahearn Lance Allred Andre Barrett	Sioux Falls Fort Worth Anaheim  Dakota Idaho Austin			
2008-09	Blake Ahearn Will Conroy Erik Daniels Courtney Sims Marcus Williams	Dakota Albuquerque Erie Iowa Austin	2008-09	Rod Benson Kaniel Dickens  Derrick Byars Josh Davis Chris Hunter	Dakota Colorado Bakersfield Colorado Fort Wayne			
2009-10	Mike Harris Dwayne Jones Cartier Martin Curtis Stinson Reggie Williams	Rio Grande Austin Iowa Iowa Sioux Falls	2009-10	Trey Johnson James White  Brian Butch Will Conroy	Bakersfield Anaheim Bakersfield Rio Grande			
2010-11	Joe Alexander Chris Johnson Ivan Johnson Trey Johnson Curtis Stinson	Texas Dakota Erie Bakersfield Iowa		Win Confoy Alonzo Gee Rob Kurz Mustafa Shakur	Austin Fort Wayne Tulsa			

## **ALL-TIME AWARD WINNERS**



#### MOST VALUABLE PLAYER

YEAR	PLAYER	<b>TEAM</b>
2001-02	Ansu Sesay	Greenville
2002-03	Devin Brown	Fayetteville
2003-04	Tierre Brown	Charleston
2004-05	Matt Carroll	Roanoke
2005-06	Marcus Fizer	Austin
2006-07	Randy Livingston	Idaho
2007-08	Kasib Powell	Sioux Falls
2008-09	Courtney Sims	Iowa
2009-10	Mike Harris	Rio Grande
2010-11	Curtis Stinson	Iowa

#### **ROOKIE OF THE YEAR**

YEAR	PLAYER	<b>TEAM</b>
2001-02	Fred House	N. Charleston
2002-03	Devin Brown	Fayetteville
2003-04	Desmond Penigar	Asheville
2004-05	James Thomas	Roanoke
2005-06	Will Bynum	Roanoke
2006-07	Louis Amundson	Colorado
2007-08	Blake Ahearn	Dakota
2008-09	Othyus Jeffers	Iowa
2009-10	Alonzo Gee	Austin
2010-11	DeShawn Sims	Maine

#### **DEFENSIVE PLAYER OF THE YEAR**

YEAR	PLAYER	<b>TEAM</b>
2001-02	Jeff Myers	Greenville
2002-03	Mikki Moore	Roanoke
2003-04	Karim Shabazz	Charleston
2004-05	D. Zimmerman	Columbus
2005-06	D. Zimmerman	Austin
2006-07	Renaldo Major	Dakota
2007-08	Stephane Lasme	D-Fenders
	Mouhamed Sene	Idaho
2008-09	Brent Petway	Idaho
2009-10	Greg Stiemsma	Sioux Falls
2010-11	Chris Johnson	Dakota

#### **DENNIS JOHNSON COACH OF THE YEAR**

YEAR	PLAYER	<b>TEAM</b>
2006-07	Bryan Gates	Idaho
2007-08	Bryan Gates	Idaho
2008-09	Quin Snyder	Austin
2009-10	Chris Finch	Rio Grande
2010-11	Nick Nurse	Iowa

#### IMPACT PLAYER OF THE YEAR

YEAR	<b>PLAYER</b>	<b>TEAM</b>
2007-08	Morris Almond	Utah
2008-09	Eddie Gill	Colorado
2009-10	Brian Butch	Bakersfield
2010-11	Jeff Adrien	Rio Grande

#### MOST IMPROVED

YEAR	PLAYER	<b>TEAM</b>
2009-10	Mildon Ambres	Idaho
2010-11	Dar Tucker	New Mexico

#### JASON COLLIER SPORTSMANSHIP AWARD

<b>YEAR</b>	PLAYER PLAYER	<b>TEAM</b>
2005-06	Ime Udoka	Fort Worth
2006-07	Roger Powell	Arkansas
2007-08	Bill Thomas	Colorado
2008-09	Will Conroy	Albuquerque
2009-10	Andre Ingram	Utah
2010-11	Larry Owens	Tulsa

#### ALL-STAR GAME MVP

YEAR	<u>PLAYER</u>	<b>TEAM</b>
2006-07	Pops Mensah-Bonsu	Fort Worth
2007-08	Jeremy Richardson	Fort Wayne
2008-09	Blake Ahearn	Dakota
	Courtney Sims	Iowa
2009-10	Brian Butch	Bakersfield
2010-11	Courtney Sims	Iowa



# **ALL-TIME CHAMPIONS / RECORDS**

## NBA DEVELOPMENT LEAGUE CHAMPIONS BY YEAR

YEAR .	<u>Champion</u>	<u>Scores</u>	RUNNER-UP
2001-02	Greenville Groove	81-63; 75-68	North Charleston Lowgators
2002-03	Mobile Revelers	92-82; 71-77; 75-72	Fayetteville Patriots
2003-04	Asheville Altitude	108-106 (OT)	Huntsville Flight
2004-05	Asheville Altitude	90-67	Columbus Riverdragons
2005-06	Albuquerque Thunderbirds	119-108	Fort Worth Flyers
2006-07	Dakota Wizards	129-121 (OT)	Colorado 14ers
2007-08	Idaho Stampede	89-95; 90-89; 108-101	Austin Toros
2008-09	Colorado 14ers	136-131; 123-104	Utah Flash
2009-10	Rio Grande Valley Vipers	136-131; 94-91	Tulsa 66ers
2010-11	Iowa Energy	123-106; 122-141; 119-111	Rio Grande Valley Vipers

For the 2001-02 and 2002-03 seasons, (and resuming with the 2007-08 season) the championship has been a best-of-three game series.

#### **ALL-TIME REGULAR SEASON RECORDS**

TEAM	WINS	Losses	Рст.	Теам	WINS	Losses	PCT.
Iowa	124	76	.620	Huntsville	99	101	.495
Colorado	91	59	.606	Tulsa	146	152	.490
Idaho	149	101	.596	Texas	24	26	.480
Charleston	89	63	.586	Maine	45	55	.450
Fort Worth	57	41	.582	Albuquerque/New Mexico	134	164	.450
Reno	87	63	.580	Roanoke	115	133	.450
Utah	112	88	.560	Los Angeles	90	110	.450
Dakota	137	113	.548	Florida	42	54	.438
Greenville	58	48	.547	Fayetteville	107	141	.431
Rio Grande Valley	109	91	.545	Fort Wayne	82	118	.410
Austin	161	137	.540	Arkansas	40	58	.408
Erie	80	70	.533	Bakersfield	102	148	.408
Mobile	56	50	.528	Anaheim	61	89	.407
Asheville	104	96	.520	Springfield	20	80	.200
Columbus	102	98	.510				
Sioux Falls	125	125	.500				

Records by location.

Relocated franchises: Austin/Columbus, Canton/New Mexico/Huntsville, Springfield/Anaheim, Tulsa/Asheville, Florida/Charleston, Texas/Colorado Defunct franchises: Arkansas, Fayetteville, Florida, Forth Worth, Greenville, Mobile, Roanoke, Utah

# ALL-TIME SINGLE-GAME RECORDS



MINUTES PLAYE	<u>D</u>		3-POINT FIELD (	GOALS ATTEMPTED	
62 - Curtis Stinson	Iowa vs. Fort Wayne	12/29/09	18 - Brian Chase	Los Angeles vs. Idaho	3/2/08
58 - Curtis Stinson	Iowa vs. Dakota	1/22/09	17 - Artie Griffin	Roanoke vs. Columbus	2/22/02
56 - Anthony Coleman	Bakersfield at Austin	2/2/07	17 - Billy Thomas	Greenville vs. Asheville	3/22/03
56 - Othyus Jeffers	Iowa vs. Dakota	1/22/09	17 - Clay Tucker	Arkansas at Tulsa	3/2/08
50 - Outyus Jeneis	iowa vs. Dakota	1/22/07	17 - Frank Williams	Sioux Falls at Iowa	2/26/09
<b>POINTS</b>			17 Traine Williams	oloux I allo at Iowa	2/20/07
53 - Morris Almond	Utah at Bakersfield	1/30/08	REBOUNDS		
53 - Will Conroy			28 - Rod Benson	Delvote et Cioux Felle	12/0/07
	Albuquerque at Colorado	4/8/09		Dakota at Sioux Falls	12/9/07
51 - Morris Almond	Utah vs. Austin	12/21/07	28 - Dwayne Jones	Austin at Rio Grande Valley	4/10/09
51 - Clay Tucker	Arkansas at Austin	3/3/07	27 - Dwayne Jones	Austin at Bakersfield	3/20/10
			26 - Rodney Bias	Huntsville at Florida	3/24/05
FIELD GOALS MA	ADE		26 - Dwayne Jones	Austin at Bakersfield	2/21/10
19 - Billy Thomas	Greenville vs. Asheville	3/22/03			
19 - Morris Almond	Utah at Bakersfield	1/30/08	<u>ASSISTS</u>		
19 - Matt Carroll	Roanoke vs. Florida	2/9/08	22 - Randy Livingston	Idaho vs. Bakersfield	12/26/07
18 - Juan Jose Barea	Fort Worth at Idaho	1/25/07	21 - Mateen Cleaves	Bakersfield vs. Iowa	3/9/08
18 - Clay Tucker	Arkansas at Austin	3/3/07	21 - Jared Jordan	Rio Grande V. vs. Fort Wayne	2/26/09
18 - Morris Almond	Utah vs. Austin	12/21/07	21 - Curtis Stinson	Iowa vs. Fort Wayne	12/29/09
18 - Desmon Farmer	Rio Grande V. vs. Albuquerque		21 - Curtis Stinson	Iowa vs. Dakota	3/17/10
18 - James White	Anaheim at Rio Grande V.	1/20/09	20 - Will Conroy	Tulsa at Sioux Falls	1/6/07
18 - Ryan Humphrey	Tulsa vs. Albuquerque	2/21/09	20 - Cedric Bozeman	Albuquerque at Anaheim	1/24/07
10 - Ryan Humpiney	ruisa vs. riibuquerque	2/21/07	20 - Randy Livingston	Idaho vs. Anaheim	3/3/07
EIELD COALS AT	TEMPTED		20 - Kandy Elvingston	idano vs. manemi	3/3/0/
FIELD GOALS AT			CTT AT O		
37 - Morris Almond	Utah vs. Los Angeles	12/15/07	<u>STEALS</u>		
35 - Morris Almond	Utah vs. Austin	12/21/07	9 - Avery Bradley	Maine vs. Tulsa	1/30/11
34 - Morris Almond	Utah at Bakersfield	1/30/08	9 - Omar Cook	Fayetteville at Huntsville	11/29/04
33 - Matt Carroll	Roanoke vs. Florida	2/9/05	8 - Jeff Myers	Greenville at Roanoke	1/16/02
33 - Morris Almond	Utah vs. Bakersfield	12/22/07	8 - Fred House	N. Charleston vs. Columbus	2/7/02
			8 - Brandon Robinson	Fort Worth at Albuquerque	12/26/05
FREE THROWS M	<b>I</b> ADE		8 - C.J. Watson	Rio Grande V. vs. Sioux Falls	12/1/07
22 - Scooter McFadgon	Bakersfield at Colorado	3/21/07	8 - Jeff Horner	Iowa at Austin	2/22/08
20 - Anthony Grundy	Roanoke at Fayetteville	3/3/06	8 - Carl Elliott	Sioux Falls at Reno	12/20/08
19 - Malik Hairston	Austin vs. Tulsa	11/29/08	8 - Russell Robinson	Reno at Idaho	2/21/09
19 - Chris Rodgers	Albuquerque at Anaheim	1/6/07	8 - Dominique Coleman	Colorado vs. Dakota	3/21/09
1) - Chilis Rougers	Anducique at Amaricini	1/0/0/	8 - Orien Greene	Utah at Los Angeles	12/1/09
EDDE Turbows A			8 - Russell Robinson	Maine at Springfield	1/31/10
FREE THROWS A					
25 - Keith McLeod	Albuquerque vs. Idaho	3/5/10	BLOCKS		
25 - Will Conroy	Albuquerque at Colorado	4/8/09	11 - Cheikh Samb	Fout Wayne at Court Falls	2/2/08
25 - Anthony Grundy	Roanoke at Fayetteville	3/3/06	11 - Cheikh Samb 11 - Kurt Looby	Fort Wayne at Sioux Falls Rio Grande Valley at Iowa	
23 - Marcus Fizer	Austin at Arkansas	3/25/06	-		4/5/09
22 - Scooter McFadgon	Bakersfield vs. Colorado	3/21/07	11 - Courtney Sims	Iowa at Sioux Falls	11/28/09
			10 - Ayudeji Akindele	Iowa at Sioux Falls	12/14/07
3-POINT FIELD (	GOALS MADE		10 - Keith Closs	Tulsa at Colorado	3/1/08
10 - Billy Thomas	Greenville vs. Asheville	3/22/03	10 - Greg Stiemsma	Sioux Falls at Springfield	12/27/09
10 - Kasib Powell	Sioux Falls at Fort Wayne	3/6/08	10 - Alexis Ajinca	Maine vs. Austin	1/22/10
10 - Kasib Fower 10 - Kevin Kruger	Utah at Idaho	3/29/08	10 - Kurt Looby	Albuquerque vs. Dakota	1/28/10
10 - Frank Williams	Sioux Falls at Iowa	2/26/09	10 - Kurt Looby	Maine vs. Erie	4/3/10
9 - Blake Ahearn	Dakota at Sioux Falls	1/9/09			
9 - Richie Frahm	Reno vs. Iowa	3/26/09			
9 - Riche Pfailill	Rio Grande V at Bakerefield	3/5/10			

9 - Ernest Scott

9 - Moses Ehambe

Austin vs. Texas

Rio Grande V. at Bakersfield

3/5/10

3/2/11



# ALL-TIME SINGLE-GAME RECORDS

POINTS		REBOUNDS	
165 - Idaho vs. Rio Grande Valley	3/31/10	71 - Idaho vs. Rio Grande Valley	3/14/09
155 - Colorado vs. Albuquerque	4/8/09	69 - Huntsville at Charleston	1/23/04
153 - Rio Grande Valley at Idaho	3/31/10	67 - Albuquerque at Bakersfield	3/18/07
147 - Colorado vs. Rio Grande Valley	3/10/09	67 - Roanoke vs. Fayetteville	3/20/05
146 - Rio Grande Valley vs. Bakersfield	2/28/10	66 - Idaho at Reno	2/22/09
FIELD GOALS MADE		Assists	
60 - Colorado vs. Albuquerque	4/8/09	42 - Bakersfield vs. Utah	12/6/08
58 - Colorado vs. Rio Grande Valley	3/10/09	41 - Colorado at Arkansas	3/17/07
58 - Fort Worth vs. Austin	4/7/07	41 - Sioux Falls at Bakersfield	4/2/10
57 - Rio Grande Valley vs. Idaho	3/31/10	40 - Reno vs. Iowa	3/26/09
57 - Sioux Falls vs. Colorado	3/31/07	39 - Arkansas vs. Fort Worth	2/11/07
	, ,	39 - Colorado at Rio Grande Valley	1/14/09
FIELD GOALS ATTEMPTED		39 - Florida vs. Roanoke	3/5/05
114 - Iowa vs. Dakota	1 /29 /00		
114 - Iowa vs. Dakota 113 - Utah vs. Los Angeles	1/28/09 12/15/07	<u>STEALS</u>	
112 - Iowa vs. Fort Wayne	12/13/07	23 - Charleston vs. Fayetteville	2/14/04
112 - Iowa vs. Fort wayne 112 - Iowa at Rio Grande Valley	2/01/11	23 - Colorado vs. Payetteville 23 - Colorado vs. Dakota	3/21/09
111 - Rio Grande Valley vs. Iowa	2/02/11	22 - Maine vs. Springfield	1/31/10
111 - Colorado at Reno	4/11/09	21 - Iowa vs. Albuquerque	1/17/10
111 - Idaho vs. Rio Grande Valley	3/31/10	20 - Iowa vs. Rio Grande Valley	1/29/11
111 Idano vs. Ido Stande Vaney	3/31/10	20 - Maine vs. Tulsa	1/30/11
EDEE THEOWS MADE		20 - Albuquerque vs. Arkansas	3/2/07
FREE THROWS MADE	10/01/05	20 - Arkansas vs. Tulsa	12/22/06
53 - Roanoke vs. Albuquerque	12/31/05	20 - Arkansas vs. Roanoke	12/9/09
47 - Idaho vs. Rio Grande Valley	3/31/10	20 - Bakersfield vs. Austin	1/17/07
45 - Anaheim vs. Albuquerque	1/6/07	20 - Charleston vs. Roanoke	2/19/04
<ul><li>45 - Roanoke vs. Huntsville</li><li>45 - Roanoke at Fayetteville</li></ul>	3/12/04 3/3/06	20 - Iowa vs. Dakota	12/11/09
+5 - Roanoke at Payettevine	3/3/00	Pr core	
FREE THROWS ATTEMPTED		BLOCKS	
63 - Roanoke vs. Albuquerque	12/31/05	20 - Fort Worth vs. Fayetteville	2/19/06
62 - Roanoke at Fayetteville	1/6/06	20 - Iowa vs. Sioux Falls	12/14/07
61 - Tulsa at Arkansas	1/13/06	17 - Colorado vs. Tulsa	1/2/09
60 - Roanoke at Arkansas	3/12/06	17 - Huntsville vs. Charleston	12/28/03
58 - Colorado vs. Rio Grande Valley	2/19/08	17 - Tulsa at Colorado	3/1/08
58 - Reno vs. Utah	11/21/10		
3-POINT FIELD GOALS MADE			
21 - Greenville vs. Asheville	3/22/03		
17 - Idaho vs. Maine	1/27/2010		
17 - Austin vs. Texas	3/02/11		
17 - Austri Vs. Texas 17 - Iowa vs. Erie	3/13/11		
17 - Rio Grande Valley vs. Iowa	2/02/11		
17 - Rio Grande Vaney Vs. 10wa 17 - Bakersfield vs. Texas	2/11/11		
17 Parcisier vs. Texas	2/11/11		
3-POINT FIELD GOALS ATTEM			
46 - Rio Grande Valley vs. Iowa	2/02/11		
46 - Tulsa at Roanoke	4/2/06		
41 - Idaho vs. Maine	1/27/10		
39 - Greenville vs. Asheville	3/22/03		
38 - Bakersfield vs. Iowa	1/08/11		
36 - Colorado vs. Tulsa	3/29/08		
36 - Idaho at Los Angeles	12/13/09		
36 - Iowa vs. Fort Wayne	12 /20 /00		
30 - 10wa vs. 1 oft wayne	12/29/09		

# the year in review







## 2010-11 STANDINGS & PLAYOFF RESULTS

#### 2010-11 FINAL STANDINGS

#### EASTERN CONFERENCE

	W-L	Рст	(HOME) W-L	(AWAY) W-L	Gв	LAST 5	STREAK
Iowa	37-13	.740	21-4	16-9	0.0	3-2	Won 2
Erie	32-18	.640	18-7	14-11	5.0	3-2	Won 3
Fort Wayne	24-26	.480	16-9	8-170	13.0	3-2	Won 1
Dakota	19-31	.380	11-14	8-17	18.0	2-3	Won 1
Maine	18-32	.360	14-11	4-21	19.0	2-3	Lost 1
Springfield	13-37	.260	7-18	6-19	24.0	1-4	Lost 4
Sioux Falls	10-40	.200	6-19	4-21	27.0	0-5	Lost 9

#### WESTERN CONFERENCE

	W-L	Рст	(HOME) W-L	(AWAY) W-L	Gв	Last 5	Streak
D	24.16		20.5	1411	0.0	======	W/ 0
Reno	34-16	.680	20-5	14-11	0.0	5-0	Won 8
Rio Grande Valley	33-17	.660	17-8	16-9	1.0	3-2	Won 2
Tulsa	33-17	.660	17-8	16-9	1.0	3-2	Won 2
Bakersfield	29-21	.580	17-8	12-13	5.0	2-3	Lost 2
Utah	28-22	.560	16-9	12-13	6.0	1-4	Lost 3
Idaho	24-26	.480	12-13	12-13	10.0	4-1	Won 2
Texas	24-26	.480	15-10	9-16	10.0	4-1	Won 1
Austin	22-28	.440	13-12	9-16	12.0	2-3	Lost 1
New Mexico	20-30	.400	13-12	7-18	14.0	2-3	Lost 3

#### 2010-11 PLAYOFF RESULTS

#### QUARTERFINALS

Iowa Energy 2, Utah Flash 1

Game 1 – Iowa 103, Utah 96

Game 2 – Utah 119, Iowa 118

Game 3 – Iowa 112, Utah 107

Tulsa 66ers 2, Texas Legends 0

Game 1 – Tulsa 94, Texas 83 Game 2 – Tulsa 104, Texas 89

Reno Bighorns 2, Erie BayHawks 1

Game 1 – Reno 106, Erie 101

Game 2 – Erie 114, Reno 111

Game 3 - Reno 99, Erie 87

Rio Grande Valley Vipers 2, Bakersfield Jam 1

Game 1 – Bakersfield 110, Rio Grande Valley 105

Game 2 – Rio Grande Valley 104, Bakersfield 92

Game 3 - Rio Grande Valley 112, Bakersfield 99

#### **SEMIFINALS**

Iowa Energy 2 Tulsa 66ers 0

Game 1 - Iowa 103, Tulsa 96

Game 2 – Iowa 107, Tulsa 94

Rio Grande Valley Vipers 2, Reno Bighorns 0

Game 1 - Rio Grande Valley 98, Reno 96, OT

Game 2 - Rio Grande Valley 134, Reno 126, OT

Iowa Energy 2, Rio Grande Valley Vipers 1

Game 1 – Iowa 123, Rio Grande Valley 106

Game 2 – Rio Grande Valley 141 – Iowa 122

Game 3 – Iowa 119 – Rio Grande Valley 111

# 2010-11 TEAM STATISTICS



## OFFENSIVE STATISTICS

ТЕАМ	FG	FGA	PCT.	3FG	3FGA	PCT.	FT	FTA	PCT.	OR	DR	REB	AST	$\mathbf{P}_{\mathbf{F}}$	To	Bs	ST	PTS	Avg.
Austin	1857	4104	.452	348	1019	.342	1131	1501	.753	681	1476	2157	915	390	211	826	1272	5193	103.9
Bakersfield	1939	4138	.469	430	1180	.364	1113	1480	.752	581	1591	2172	1100	413	316	822	1264	5421	108.4
Dakota	1811	4049	.447	191	619	.309	1190	1569	.758	655	1509	2164	967	431	335	838	1164	5003	100.1
Erie	2012	4120	.488	279	842	.331	1021	1331	.767	590	1491	2081	1165	494	231	873	1177	5324	106.5
Fort Wayne	1881	4204	.447	326	977	.334	1125	1467	.767	608	1394	2002	927	506	172	715	1102	5213	104.3
Idaho	1849	3989	.464	358	1071	.334	1098	1466	.749	638	1612	2250	1022	391	174	798	1119	5154	103.1
Iowa	2082	4323	.482	369	1013	.364	1154	1552	.744	680	1576	2256	1089	452	247	866	1147	5687	113.7
Maine	1863	4040	.461	399	1077	.370	899	1260	.713	527	1493	2020	998	437	261	890	1075	5024	100.5
New Mexico	1863	4036	.462	300	890	.337	1129	1545	.731	696	1399	2095	947	437	213	896	1232	5155	103.1
Reno	1903	4122	.462	294	821	.358	1070	1448	.739	624	1566	2190	1058	451	299	765	1104	5170	103.4
Rio Grande V.	1958	4078	.480	483	1364	.354	1077	1490	.723	660	1518	2178	1071	457	318	944	1205	5476	109.5
Sioux Falls	1862	4115	.452	279	813	.343	926	1251	.740	589	1466	2055	1055	392	236	842	1123	4929	98.6
Springfield	1814	4015	.452	333	970	.343	984	1302	.756	558	1439	1997	972	421	230	841	1180	4945	98.9
Texas	1970	4072	.484	333	896	.372	1186	1490	.796	582	1470	2052	1042	389	318	845	1171	5459	109.2
Tulsa	1888	4002	.472	288	834	.345	1086	1486	.731	632	1481	2113	1031	452	248	838	1165	5150	103.0
Utah	1791	3885	.461	336	932	.361	1133	1645	.689	587	1539	2126	994	432	254	808	1226	5051	101.0
League Avg.	1896	4081	.465	334	957	.349	1083	1455	.744	618	1501	2119	1022	434	254	838	1170	5210	104.2

## **DEFENSIVE STATISTICS**

ТЕАМ	FG	FGA	Pct.	3FG	3FGA	Pct.	FT	FTA	PCT.	OR	DR	REB	AST	$\mathbf{P}\mathbf{F}$	To	$\mathbf{B}\mathbf{s}$	ST	PTS	Avg.
Austin	1904	3975	.479	336	933	.360	1189	1600	.743	572	1517	2089	976	425	305	778	1177	5333	106.7
Bakersfield	1856	4160	.446	352	1026	.343	1162	1593	.729	642	1532	2174	1155	407	237	828	1167	5226	104.5
Dakota	1880	4119	.456	282	854	.330	1068	1420	.752	651	1529	2180	921	415	237	860	1223	5110	102.2
Erie	1831	3992	.459	348	986	.353	1102	1488	.741	595	1400	1995	979	470	263	935	1191	5112	102.2
Fort Wayne	1948	4004	.487	334	921	.363	1010	1331	.759	609	1598	2207	1033	376	253	945	1190	5240	104.8
Idaho	1820	3945	.461	381	1045	.365	1091	1448	.753	536	1495	2031	1014	433	270	733	1160	5112	102.2
Iowa	2009	4408	.456	332	1001	.332	1041	1371	.759	720	1492	2212	1198	445	263	888	1211	5391	107.8
Maine	1976	4219	.468	366	1059	.346	997	1326	.752	667	1566	2233	1040	477	260	802	1040	5315	106.3
New Mexico	1934	3966	.488	352	943	.373	1126	1549	.727	609	1444	2053	1096	411	292	865	1220	5346	106.9
Reno	1759	3995	.440	339	998	.340	1049	1435	.731	573	1512	2085	960	414	262	844	1197	4906	98.1
Rio Grande V.	1900	4110	.462	298	905	.329	1128	1504	.750	616	1370	1986	968	473	264	864	1196	5226	104.5
Sioux Falls	2011	4167	.483	311	878	.354	1018	1386	.734	619	1559	2178	1012	454	250	753	1030	5351	107.0
Springfield	1961	4115	.477	352	992	.355	1073	1429	.751	615	1543	2158	1103	452	234	764	1037	5347	106.9
Texas	1968	4211	.467	400	1087	.368	1098	1463	.751	655	1431	2086	1072	448	193	816	1236	5434	108.7
Tulsa	1790	3919	.457	288	853	.338	1073	1432	.749	581	1456	2037	985	439	250	903	1192	4941	98.8
Utah	1796	3987	.450	275	837	.329	1097	1508	.727	628	1576	2204	841	406	230	829	1259	4964	99.3
League Avg.	1896	4081	.465	334	957	.349	1083	1455	.744	618	1501	2119	1022	434	254	838	1170	5210	104.2



# 2010-11 D-LEAGUE LEADERS

SCORING AVERAGE	<u>GE</u>				<b>STEALS</b>				
PLAYER	ТЕАМ	G	PTS	Avg	PLAYER	ТЕАМ	G	STL	Avg
1. Ivan Johnson	Erie	49	1105	22.6	<ol> <li>Chris Lofton</li> </ol>	Iowa	34	73	2.1
<ol><li>DeShawn Sims</li></ol>	Maine	48	976	20.3	<ol><li>Cedric Jackson</li></ol>	ERI-IDA	50	104	2.1
3. Joe Alexander	Texas	47	951	20.2	<ol><li>Orien Greene</li></ol>	Utah	36	70	1.9
4. Jerel McNeal	Rio Grande Valley	47	911	19.4	<ol><li>Scottie Reynolds</li></ol>	Springfield	46	88	1.9
5. Curtis Stinson	Iowa	48	928	19.3	<ol><li>Chris Kramer</li></ol>	Fort Wayne	42	77	1.8
<ol><li>Justin Dentmon</li></ol>	Texas	50	953	19.1	<ol><li>Ivan Johnson</li></ol>	Erie	49	88	1.8
<ol><li>Patrick Ewing Jr.</li></ol>	REN-SFL	49	868	17.7	7. Brian Hamilton	Utah	50	86	1.7
8. Anthony Goods	FRT-DAK	39	691	17.7	8. Nate Linhart	Erie	47	80	1.7
<ol><li>Derrick Byars</li></ol>	Bakersfield	30	525	17.5					
10. Dar Tucker	NMX-TEX	50	860	17.2	BLOCKS				
<ol><li>Marcus Landry</li></ol>	Reno	49	840	17.1	PLAYER	ТЕАМ	G	BLK	Avg
12. Blake Ahearn	Erie	31	524	16.9	1. Sean Williams	Texas	<b>4</b> 9	143	2.9
<ol><li>Shane Edwards</li></ol>	New Mexico	45	750	16.7	Chris Johnson	Dakota	35	97	2.9
<ol><li>Courtney Sims</li></ol>	Iowa	42	700	16.7	J	Utah	35	81	2.3
<ol><li>Orien Greene</li></ol>	Utah	36	597	16.6	<ol> <li>Tony Gaffney</li> <li>Drew Naymick</li> </ol>	Bakersfield	48	106	2.2
<ol><li>Tasmin Mitchell</li></ol>	Erie	50	816	16.3	5. Patrick O'Bryant	Reno	31	57	1.8
					6. Vernon Goodridge	SPR-MAI	48	85	1.8
REBOUNDS					7. Raymond Sykes	Sioux Falls	49	86	1.8
PLAYER	Теам	G	REB	ATTO	Naymond Sykes     Mickell Gladness	RIO-DAK	36	55	1.5
				AVG	o. Mickell Gladiless	KIO-DIIK	50	33	1.5
Jermareo Davidson	Idaho	30	304	10.1	FIELD COAL DED	CENTRACE			
2. Courtney Sims	Iowa DENI CEL	42	403	9.6	FIELD GOAL PER	CENTAGE			
3. Patrick Ewing Jr.	REN-SFL	49	463	9.4	PLAYER	TEAM	FGM	<b>FGA</b>	PCT
4. Sean Williams	Texas	49	460	9.4	<ol> <li>Latavious Williams</li> </ol>	Tulsa	225	352	.639
5. Marvin Phillips	Fort Wayne	50	467	9.3	<ol><li>Marqus Blakely</li></ol>	BAK-IOW	287	459	.625
6. Chris Johnson	Dakota	35	322	9.2	<ol><li>Kyle Goldcamp</li></ol>	Erie	117	195	.600
7. Joe Alexander	Texas	47	419 396	8.9	4. Patrick Sullivan	Rio Grande Valley	199	332	.599
8. Marcus Cousin	Austin	46	390	8.6	<ol><li>Sean Williams</li></ol>	Texas	268	476	.563
Mariana					<ol><li>Courtney Sims</li></ol>	Iowa	255	456	.559
<u>MINUTES</u>					<ol><li>Shane Edwards</li></ol>	New Mexico	278	505	.550
PLAYER	ТЕАМ	G	MIN	Avg	<ol><li>Drew Naymick</li></ol>	Bakersfield	161	296	.544
1. Curtis Stinson	Iowa	48	2059	42.9					
2. Joe Alexander	Texas	47	1936	41.2	3-POINT FIELD C	GOAL PERCENTA	<b>\G</b> E		
3. Marcus Landry	Reno	49	1737	35.4	·			2E0.	Dom
4. Patrick Ewing Jr.	REN-SFL	49	1731	35.3	PLAYER 1. Moses Ehambe	TEAM	3FG	<b>3FGA</b> 101	
5. Kevin Kruger	Utah	35	1228	35.1		AUS-IOW	50		.495
6. Renaldo Major	Dakota	49	1719	35.1	2. Ryan Wittman	Fort Wayne	37	80	.463
7. Justin Dentmon	Texas	50	1753	35.1	3. Andre Ingram	Utah Iowa	101	222 34	.455
8. Orien Greene	Utah	36	1260	35.0	<ol> <li>Shy Ely</li> <li>Danny Green</li> </ol>	REN-AUS	15 41	93	.441 .441
					<ul><li>5. Danny Green</li><li>6. Jamar Smith</li></ul>	Maine	105	243	.432
<u>Assists</u>					7. Justin Dentmon	Texas	94	243	.432 .429
	75	_	<b>A</b>		8. D'Andre Bell	Bakersfield	20	47	.429
PLAYER	TEAM	G	AST	Avg	6. D'Andre Ben	Dakeisticid	20	47	.420
1. Curtis Stinson	Iowa	48	472	9.8	EDEE THEOM DE	DODN'T A OD			
2. Cedric Jackson	ERI-IDA	50	364	7.3	FREE THROW PE	RCENTAGE			
3. Carldell Johnson	Austin	46	274	6.0	PLAYER	ТЕАМ	FTM	FTA	PCT
4. Scottie Reynolds	Springfield	46	270	5.9	1. Blake Ahearn	Erie	150	156	.962
5. Blake Ahearn	Erie	31	179	5.8	2. Anthony Goods	FRT-DAK	162	183	.885
6. David Bailey	Sioux Falls	37	203	5.5	<ol><li>Booker Woodfox</li></ol>	Texas	92	104	.885
7. Jamar Smith	Maine	48	241	5.0	4. Chris McCray	Sioux Falls	100	114	.877
8. Orien Greene	Utah	36	180	5.0	5. Salim Stoudamire	IDA-REN	76	87	.874
					6. Andre Ingram	Utah	131	150	.873
					7. Luke Jackson	Idaho	82	96	.854
					8. Willie Jenkins	Idaho	87	102	.853

# records & history







# SEASON-BY-SEASON RECORD/LEADERS

## **SEASON-BY-SEASON RECORD**

(REGULAR SEASON)					(PLAYO	OFFS)			
YEAR	<u>COACH</u>	W-L	PCT.	<b>HOME</b>	ROAD	<u>Neutral</u>	W-L	<u>PCT.</u>	<u>ACHIEVEMENT</u>
2006-07	Dan Panaggio	23-27	.460	13-11	9-15	1-1	-	-	-
2007-08	Dan Panaggio	32-18	.640	18-6	12-12	2-0	1-1	.500	D-League Semifinals
2008-09	Dan Panaggio	19-31	.380	11-13	8-16	0-2	-	-	-
2009-10	Chucky Brown	16-34	.320	9-16	7-18	-	-	-	-

## **SEASON-BY-SEASON LEADERS**

<b>POINTS</b>					<b>BLOCKS</b>					
SEASON	PLAYER	G	PTS	Avg	SEASON	PLAYER	G	BLK	Avo	ř
2006-07	Brian Chase	46	746	16.2	2006-07	Andre Patterson	50	78	1.56	
2007-08	Sean Banks	49	1063	21.7	2007-08	Stephane Lasme	37	97	2.62	
2008-09	Dwayne Mitchell	49	909	18.6	2008-09	Gabriel Hughes	35	29	0.83	
2009-10	Ryan Forehan-Kelly	50	739	14.8	2009-10	Diamon Simpson	30	42	1.40	
REBOU	NDS				FIELD C	GOALS MADE				
SEASON	PLAYER	G	REB	Avg	Season	PLAYER	G	FGM	FGA	Рст
2006-07	Andre Patterson	50	360	7.2	2006-07	Brian Chase	46	276	624	.442
2007-08	Jelani McCoy	36	283	7.9	2007-08	Sean Banks	49	358	782	.458
2008-09	Dwayne Mitchell	49	338	6.9	2008-09	Ioe Crawford	43	325	684	.475
2009-10	Michael Fey	50	319	6.4	2009-10	Ryan Forehan-Kelly	50	277	528	.525
OFFENS	SIVE REBOUNDS				<u>3-Point</u>	FIELD GOALS M	ADE			
SEASON	PLAYER	G	OREB	Avg	SEASON	PLAYER	G	3FG	3FGA	Рст
2006-07	Andre Patterson	50	125	2.5	2006-07	Brian Chase	46	118	270	.437
2007-08	Stephane Lasme	37	118	3.2	2007-08	Brian Chase	36	81	218	.372
2008-09	Gabriel Hughes	35	98	2.8	2008-09	Joe Crawford	43	87	231	.377
2009-10	Dar Tucker	46	62	1.3	2009-10	Ryan Forehan-Kelly	50	82	173	.474
DEFENS	SIVE REBOUNDS				FIELD T	THROWS MADE				
SEASON	PLAYER	G	DREB	Avg	SEASON	PLAYER	G	FTM	FTA	Рст
2006-07	Andre Patterson	50	235	4.7	2006-07	Sean Banks	33	183	220	.832
2007-08	Jelani McCoy	36	208	5.8	2007-08	Sean Banks	49	277	373	.743
2008-09	Dwayne Mitchell	49	252	5.1	2008-09	Dwayne Mitchell	49	252	369	.683
2009-10	Michael Fey	50	302	6.0	2009-10	Joe Crawford	32	122	168	.726
ASSISTS					MINUTI	ES				
SEASON	PLAYER	G	Ast	Avg	SEASON	PLAYER	G	MIN	Avo	<b>:</b>
2006-07	Brian Chase	46	173	3.8	2006-07	Brian Chase	46	1613	35.1	
2007-08	Sean Banks	49	148	3.0	2007-08	Sean Banks	49	1707	34.8	
2007-00	Dwayne Mitchell	49	210	4.3	2007-08	Dwayne Mitchell	49	1929	39.4	
2009-10	Horace Wormely	43	165	3.8	2009-10	Ryan Forehan-Kelly	50	1599	32.0	
STEALS										
SEASON	PLAYER	G	STL	Avg			*	Leaders	based o	n totals
2006-07	Brian Chase	46	64	1.39						
2007-08	Errick Craven	40	63	1.58						
		40	93	1.58						
2008-09	Dwayne Mitchell									
2009-10	Frank Robinson	38	73	1.92						

<sup>38</sup> 

## **HONOR ROLL**



#### **DEFENSIVE PLAYER OF THE YEAR**

Stephane Lasme 2007-08

#### ALL D-LEAGUE FIRST TEAM

Sean Banks 2007-08

#### **ALL D-LEAGUE THIRD TEAM**

Jelani McCoy 2007-08

#### ALL D-LEAGUE HONORABLE MENTION

 Brian Chase
 2006-07

 Stephane Lasme
 2007-08

 Joe Crawford
 2008-09

#### **ALL-STAR GAME SELECTION**

 Brian Chase
 2006-07

 Sean Banks
 2007-08

 Jelani McCoy
 2007-08

 Joe Crawford
 2009-10

 Diamon Simpson
 2009-10

## ALL-STAR WEEKEND SLAM DUNK

#### **PARTICIPANTS**

Dar Tucker\* 2009-10

#### ALL-STAR WEEKEND H-O-R-S-E

#### **PARTICIPANTS**

Joe Crawford 2008-09

## ALL-STAR WEEKEND SHOOTING STARS

#### **PARTICIPANTS**

Diamon Simpson 2009-10

#### ALL-STAR GAME HEAD COACH

Dan Panaggio 2007-08

#### PERFORMER OF THE WEEK AWARD WINNERS

 Sean Banks
 2/11/08

 Brian Chase
 3/3/08

 Sean Banks
 4/7/08

 Joe Crawford
 2/2/09

#### **D-FENDERS & LAKERS EXPERIENCE**

Jordan Farmar Devin Green Coby Karl Jelani McCoy Sun Yue

#### ALL-TIME D-FENDER GATORADE CALL-UPS

Stephane Lasme 2007-08 Miami Joe Crawford 2008-09 New York

<sup>\*</sup> Champion



# INDIVIDUAL RECORDS (D-FENDERS)

MINUTES PLAYEI	`	
	<del>_</del>	4/44/05
48 - Daniel Horton 48 - Chet Mason	at Idaho	4/14/07
48 - Andre Patterson	at Idaho	4/14/07 1/20/07
46 - Allufe Patterson	at Albuquerque	1/20/07
<u>POINTS</u>		
44 - Joe Crawford	Utah	1/9/09
43 - Dwayne Mitchell	Colorado	2/9/09
42 - Sean Banks	at Idaho	2/9/08
41 - Cecil Brown	at Idaho	1/26/08
FIELD GOALS MA	<u>DE</u>	
15 - Dwayne Mitchell	Colorado	2/9/09
15 - Joe Crawford	Utah	1/9/09
14 - Brian Chase	Idaho	3/2/08
14 - Sean Banks	at Idaho	2/9/08
14 - Cecil Brown	at Idaho	1/26/08
14 - Andre Emmett	Anaheim	4/12/07
FIELD GOALS AT	<u> TEMPTED</u>	
28 - Brian Chase	Idaho	3/20/08
25 - Joe Crawford	Utah	1/9/09
24 - Ryan Forehan-Kelly	at Idaho	3/10/10
24 - Joe Crawford	Albuquerque	1/16/09
FREE THROWS M	ADE	
16 - Sean Banks	Bakersfield	1/28/07
15 - Dwayne Mitchell	Idaho	12/16/08
15 - Sean Banks	at Anaheim	4/5/08
FREE THROWS A	ГТЕМРТЕО	
18 - Dwayne Mitchell	Colorado	2/9/09
18 - Sean Banks	at Anaheim	4/5/08
18 - Sean Banks	at Idaho	1/24/08
3-POINT FIELD G	OALS MADE	
8 - Brian Chase	Albuquerque	4/3/07
7 - Brandon Heath	at Reno	1/11/09
7 - Brian Chase	Idaho	3/2/08
3-POINT FIELD G	OALS ATTEMPTE	<u>D</u>
18 - Brian Chase	Idaho	3/2/08
13 - Brian Chase	Fort Worth	3/18/07
13 - Brian Chase	Arkansas	2/21/07
REBOUNDS		
20 - Diamon Simpson	Bakersfield	12/22/09
19 - Marcus White	Anaheim	12/10/08
19 - Nick Vander Laan	at Idaho	1/7/07
17 - Earl Barron		
	Sioux Falls	
16 - Jelani McCoy	Sioux Falls Iowa	3/17/09 3/7/08

ASSISTS 11 - Horace Wormely	at Bakersfield	2/3/10
10 - Devin Green	Utah	1/29/08
10 - Duane Erwin	Colorado	2/9/09
STEALS		
7 - Frank Robinson	Bakersfield	3/2/10
6 - Diamon Simpson	at Dakota	1/24/10
6 - Dwayne Mitchell	at Idaho	1/31/09
6 - Dwayne Mitchell	Bakersfield	12/14/08
6 - Andre Emmett	Arkansas	2/21/07
6 - Brian Chase	at Austin	12/26/00
<b>BLOCKS</b>		
8 - Stephane Lasme	at Utah	12/15/07
7 - Brandon Wallace	Colorado	3/26/08

# INDIVIDUAL RECORDS (OPPONENT)



DOINTE		
POINTS	** 1	. / /
43 - Morris Almond	at Utah	4/12/08
42 - Alando Tucker	at Albuquerque	3/16/08
FIELD COALC M	ADE	
FIELD GOALS M		10/07/00
16 - Carlos Powell	Albuquerque	12/27/09
15 - Morris Almond	at Utah	4/12/08
15 - Alando Tucker	at Albuquerque	3/16/08
15 - Morris Almond	at Utah	12/15/07
FIELD GOALS A	<b>LLEMPLED</b>	
37 - Morris Almond	at Utah	12/15/07
26 - Desmond Farmer	at Reno	12/5/09
26 - Alando Tucker	at Albuquerque	3/16/08
26 - Guillermo Diaz	at Anaheim	2/1/08
26 - Elton Nesbitt	Sioux Falls	1/13/08
26 - Jawad Williams	at Anaheim	4/7/07
20 Jawaa Williams		1, 1, 01
FREE THROWS I	MADE	
17 - Othyus Jeffers	at Iowa	4/01/09
14 - Frank Williams	Sious Falls	3/17/09
13 - Alonzo Gee	Austin	2/18/10
13 - Randy Livingston	Idaho	11/27/07
13 - Randy Livingston	Idaho	12/15/06
FREE THROWS A	ATTEMPTED	
19 - Alonzo Gee	ATTEMPTED Austin	2/18/10
19 - Alonzo Gee 18 - Othyus Jeffers		2/18/10 4/1/09
19 - Alonzo Gee	Austin	
19 - Alonzo Gee 18 - Othyus Jeffers 18 - Frank Williams	Austin at Iowa Sioux Falls	4/1/09
19 - Alonzo Gee 18 - Othyus Jeffers 18 - Frank Williams <b>3-POINT FIELD</b>	Austin at Iowa Sioux Falls <b>GOALS MADE</b>	4/1/09 3/17/09
19 - Alonzo Gee 18 - Othyus Jeffers 18 - Frank Williams 3-POINT FIELD 7 - Ernest Scott	Austin at Iowa Sioux Falls  GOALS MADE at Rio Grande Valley	4/1/09 3/17/09 3/27/10
19 - Alonzo Gee 18 - Othyus Jeffers 18 - Frank Williams <b>3-POINT FIELD</b> 7 - Ernest Scott 7 - Richie Frahm	Austin at Iowa Sioux Falls  GOALS MADE at Rio Grande Valley Reno	4/1/09 3/17/09 3/27/10 3/23/10
19 - Alonzo Gee 18 - Othyus Jeffers 18 - Frank Williams 3-POINT FIELD 7 - Ernest Scott 7 - Richie Frahm 7 - Romel Beck	Austin at Iowa Sioux Falls  GOALS MADE at Rio Grande Valley Reno at Dakota	3/17/09 3/17/09 3/27/10 3/23/10 1/24/10
19 - Alonzo Gee 18 - Othyus Jeffers 18 - Frank Williams 3-POINT FIELD 7 - Ernest Scott 7 - Richie Frahm 7 - Romel Beck 7 - David Bell	Austin at Iowa Sioux Falls  GOALS MADE at Rio Grande Valley Reno at Dakota at Dakota	3/17/09 3/17/09 3/27/10 3/23/10 1/24/10 1/22/10
19 - Alonzo Gee 18 - Othyus Jeffers 18 - Frank Williams 3-POINT FIELD 7 - Ernest Scott 7 - Richie Frahm 7 - Romel Beck 7 - David Bell 7 - Billy Thomas	Austin at Iowa Sioux Falls  GOALS MADE at Rio Grande Valley Reno at Dakota at Dakota at Maine	3/17/09 3/17/09 3/27/10 3/23/10 1/24/10 1/22/10 1/4/10
19 - Alonzo Gee 18 - Othyus Jeffers 18 - Frank Williams 3-POINT FIELD 7 - Ernest Scott 7 - Richie Frahm 7 - Romel Beck 7 - David Bell	Austin at Iowa Sioux Falls  GOALS MADE at Rio Grande Valley Reno at Dakota at Dakota	3/17/09 3/17/09 3/27/10 3/23/10 1/24/10 1/22/10
19 - Alonzo Gee 18 - Othyus Jeffers 18 - Frank Williams  3-POINT FIELD 7 - Ernest Scott 7 - Richie Frahm 7 - Romel Beck 7 - David Bell 7 - Billy Thomas 7 - Mike Hall	Austin at Iowa Sioux Falls  GOALS MADE at Rio Grande Valley Reno at Dakota at Dakota at Maine Tulsa	4/1/09 3/17/09 3/27/10 3/23/10 1/24/10 1/22/10 1/4/10 2/15/07
19 - Alonzo Gee 18 - Othyus Jeffers 18 - Frank Williams  3-POINT FIELD 7 - Ernest Scott 7 - Richie Frahm 7 - Romel Beck 7 - David Bell 7 - Billy Thomas 7 - Mike Hall  3-POINT FIELD	Austin at Iowa Sioux Falls  GOALS MADE at Rio Grande Valley Reno at Dakota at Dakota at Maine Tulsa  GOALS ATTEMPT	4/1/09 3/17/09 3/27/10 3/23/10 1/24/10 1/22/10 1/4/10 2/15/07
19 - Alonzo Gee 18 - Othyus Jeffers 18 - Frank Williams  3-POINT FIELD 7 - Ernest Scott 7 - Richie Frahm 7 - Romel Beck 7 - David Bell 7 - Billy Thomas 7 - Mike Hall  3-POINT FIELD 14 - Elton Nesbitt	Austin at Iowa Sioux Falls  GOALS MADE at Rio Grande Valley Reno at Dakota at Dakota at Maine Tulsa  GOALS ATTEMPT Sioux Falls	4/1/09 3/17/09 3/27/10 3/23/10 1/24/10 1/22/10 1/4/10 2/15/07 ED 1/13/08
19 - Alonzo Gee 18 - Othyus Jeffers 18 - Frank Williams  3-POINT FIELD 7 - Ernest Scott 7 - Richie Frahm 7 - Romel Beck 7 - David Bell 7 - Billy Thomas 7 - Mike Hall  3-POINT FIELD 14 - Elton Nesbitt 12 - Mo Charlo	Austin at Iowa Sioux Falls  GOALS MADE at Rio Grande Valley Reno at Dakota at Dakota at Maine Tulsa  GOALS ATTEMPT Sioux Falls Anaheim	4/1/09 3/17/09 3/27/10 3/23/10 1/24/10 1/22/10 1/4/10 2/15/07 ED 1/13/08 4/5/08
19 - Alonzo Gee 18 - Othyus Jeffers 18 - Frank Williams  3-POINT FIELD 7 - Ernest Scott 7 - Richie Frahm 7 - Romel Beck 7 - David Bell 7 - Billy Thomas 7 - Mike Hall  3-POINT FIELD 14 - Elton Nesbitt 12 - Mo Charlo 12 - Kevin Pittsnogle	Austin at Iowa Sioux Falls  GOALS MADE at Rio Grande Valley Reno at Dakota at Dakota at Maine Tulsa  GOALS ATTEMPTI Sioux Falls Anaheim Albuquerque	4/1/09 3/17/09 3/27/10 3/23/10 1/24/10 1/22/10 1/4/10 2/15/07 ED 1/13/08 4/5/08 3/23/08
19 - Alonzo Gee 18 - Othyus Jeffers 18 - Frank Williams  3-POINT FIELD 7 - Ernest Scott 7 - Richie Frahm 7 - Romel Beck 7 - David Bell 7 - Billy Thomas 7 - Mike Hall  3-POINT FIELD 14 - Elton Nesbitt 12 - Mo Charlo 12 - Kevin Pittsnogle 12 - Desmon Farmer	Austin at Iowa Sioux Falls  GOALS MADE at Rio Grande Valley Reno at Dakota at Dakota at Maine Tulsa  GOALS ATTEMPT Sioux Falls Anaheim Albuquerque at Rio Grande Valley	4/1/09 3/17/09 3/27/10 3/23/10 1/24/10 1/22/10 1/4/10 2/15/07 ED 1/13/08 4/5/08 3/23/08 2/17/08
19 - Alonzo Gee 18 - Othyus Jeffers 18 - Frank Williams  3-POINT FIELD 7 - Ernest Scott 7 - Richie Frahm 7 - Romel Beck 7 - David Bell 7 - Billy Thomas 7 - Mike Hall  3-POINT FIELD 14 - Elton Nesbitt 12 - Mo Charlo 12 - Kevin Pittsnogle 12 - Desmon Farmer 12 - Randy Livingston	Austin at Iowa Sioux Falls  GOALS MADE at Rio Grande Valley Reno at Dakota at Dakota at Maine Tulsa  GOALS ATTEMPT Sioux Falls Anaheim Albuquerque at Rio Grande Valley at Idaho	4/1/09 3/17/09 3/27/10 3/23/10 1/24/10 1/22/10 1/4/10 2/15/07 ED 1/13/08 4/5/08 3/23/08 2/17/08 2/8/08
19 - Alonzo Gee 18 - Othyus Jeffers 18 - Frank Williams  3-POINT FIELD 7 - Ernest Scott 7 - Richie Frahm 7 - Romel Beck 7 - David Bell 7 - Billy Thomas 7 - Mike Hall  3-POINT FIELD 14 - Elton Nesbitt 12 - Mo Charlo 12 - Kevin Pittsnogle 12 - Desmon Farmer	Austin at Iowa Sioux Falls  GOALS MADE at Rio Grande Valley Reno at Dakota at Dakota at Maine Tulsa  GOALS ATTEMPT Sioux Falls Anaheim Albuquerque at Rio Grande Valley	4/1/09 3/17/09 3/27/10 3/23/10 1/24/10 1/22/10 1/4/10 2/15/07 ED 1/13/08 4/5/08 3/23/08 2/17/08
19 - Alonzo Gee 18 - Othyus Jeffers 18 - Frank Williams  3-POINT FIELD 7 - Ernest Scott 7 - Richie Frahm 7 - Romel Beck 7 - David Bell 7 - Billy Thomas 7 - Mike Hall  3-POINT FIELD 14 - Elton Nesbitt 12 - Mo Charlo 12 - Kevin Pittsnogle 12 - Desmon Farmer 12 - Randy Livingston 12 - Steve Novak	Austin at Iowa Sioux Falls  GOALS MADE at Rio Grande Valley Reno at Dakota at Dakota at Maine Tulsa  GOALS ATTEMPT Sioux Falls Anaheim Albuquerque at Rio Grande Valley at Idaho	4/1/09 3/17/09 3/27/10 3/23/10 1/24/10 1/22/10 1/4/10 2/15/07 ED 1/13/08 4/5/08 3/23/08 2/17/08 2/8/08
19 - Alonzo Gee 18 - Othyus Jeffers 18 - Frank Williams  3-POINT FIELD 7 - Ernest Scott 7 - Richie Frahm 7 - Romel Beck 7 - David Bell 7 - Billy Thomas 7 - Mike Hall  3-POINT FIELD 14 - Elton Nesbitt 12 - Mo Charlo 12 - Kevin Pittsnogle 12 - Desmon Farmer 12 - Randy Livingston 12 - Steve Novak  REBOUNDS	Austin at Iowa Sioux Falls  GOALS MADE at Rio Grande Valley Reno at Dakota at Dakota at Maine Tulsa  GOALS ATTEMPT Sioux Falls Anaheim Albuquerque at Rio Grande Valley at Idaho Rio Grande Valley	4/1/09 3/17/09 3/27/10 3/23/10 1/24/10 1/22/10 1/4/10 2/15/07 ED 1/13/08 4/5/08 3/23/08 2/17/08 2/8/08 11/29/07
19 - Alonzo Gee 18 - Othyus Jeffers 18 - Frank Williams  3-POINT FIELD 7 - Ernest Scott 7 - Richie Frahm 7 - Romel Beck 7 - David Bell 7 - Billy Thomas 7 - Mike Hall  3-POINT FIELD 14 - Elton Nesbitt 12 - Mo Charlo 12 - Kevin Pittsnogle 12 - Desmon Farmer 12 - Randy Livingston 12 - Steve Novak	Austin at Iowa Sioux Falls  GOALS MADE at Rio Grande Valley Reno at Dakota at Dakota at Maine Tulsa  GOALS ATTEMPT Sioux Falls Anaheim Albuquerque at Rio Grande Valley at Idaho	4/1/09 3/17/09 3/27/10 3/23/10 1/24/10 1/22/10 1/4/10 2/15/07 ED 1/13/08 4/5/08 3/23/08 2/17/08 2/8/08

at Fort Wayne

Bakersfield

Anaheim

3/5/10 3/2/10

3/09/08

Iowa	2/16/10
at Bakersfield	12/2/07
Bakersfield	12/13/07
Idaho	3/30/07
Tulsa	2/15/07
Idaho	1/7/07
Utah	12/1/09
at Colorado	3/15/09
Reno	11/30/08
Reno	12/4/09
Fort Worth	3/18/07
Reno	04/09/09
Idaho	1/27/09
at Tulsa	3/7/07
Utah	1/29/08
	at Bakersfield Bakersfield Idaho Tulsa Idaho  Utah at Colorado Reno  Reno Fort Worth Reno Idaho at Tulsa

21 - Sean Sonderleiter

20 - Marcus Campbell

20 - Brian Butch



## TEAM RECORDS (D-FENDERS)

**HIGHS** 

**POINTS** 

138 vs. Arkansas 2/21/07

FIELD GOALS MADE

54 vs. Dakota 1/4/08

FIELD GOALS ATTEMPTED

105 vs. Arkansas 1/15/07

FREE THROWS MADE

42 vs. Bakersfield 12/9/09

FREE THROWS ATTEMPTED

47 vs. Colorado

3-POINT FIELD GOALS MADE

15 at Idaho 2/9/08

3-POINT FIELD GOALS ATTEMPTED

32 at Utah 12/15/07

REBOUNDS

60 vs. Anaheim 3/20/07

**ASSISTS** 

36 at Bakersfield 2/3/10 36 at Iowa 4/1/09

**STEALS** 

18 at Idaho 1/31/09

**BLOCKS** 

16 vs. Anaheim 3/30/08
 16 at Rio Grande Valley 2/17/08

**TURNOVERS** 

29 vs. Utah 12/1/09

PERSONAL FOULS

42 vs. Anaheim 4/11/08

**LOWS** 

**POINTS** 

71 at Idaho 2/3/07

FIELD GOALS MADE

24 at Sioux Falls 2/10/07

FIELD GOALS ATTEMPTED

64 at Bakersfield 1/16/10

FREE THROWS MADE

7 vs. Dakota 1/4/08

FREE THROWS ATTEMPTED

vs. Reno 3/23/10

**3-POINT FIELD GOALS MADE** 

0 vs. Reno 12/4/09 0 vs. Idaho 1/7/07 0 vs. Colorado 12/10/06

3-POINT FIELD GOALS ATTEMPTED

2 at Bakersfield 11/26/06

REBOUNDS

28 at Austin 1/28/10 28 vs. Utah 1/9/09 28 at Bakersfield 2/20/07

**ASSISTS** 

7 at Idaho 2/2/07

**STEALS** 

1 vs. Erie 1/7/10 1 at Anaheim 4/7/07

BLOCKS

0 vs. Utah 2/26/10 0 at Rio Grande Valley 12/26/08 0 at Anaheim 4/7/07

**TURNOVERS** 

6 at Anaheim 2/21/09

PERSONAL FOULS

11 at Idaho 2/3/07

## TEAM RECORDS (OPPONENT)



**HIGHS** 

**POINTS** 

132 vs. Arkansas 2/21/07

FIELD GOALS MADE

 50
 at Fort Wayne
 3/5/10

 50
 vs. Fort Wayne
 3/3/09

 50
 vs. Arkansas
 2/21/07

FIELD GOALS ATTEMPTED

113 at Utah 12/15/07

FREE THROWS MADE

41 vs. Anaheim 4/11/08

FREE THROWS ATTEMPTED 57 vs. Anaheim 4/11/08

3-POINT FIELD GOALS MADE

15 vs. Tulsa 2/15/07

3-POINT FIELD GOALS ATTEMPTED

36 vs. Idaho 12/13/09

**REBOUNDS** 

62 at Idaho (OT) 3/12/10 61 at Idaho 4/3/10

**ASSISTS** 

36 at Bakersfield 1/9/10

**STEALS** 

20 at Arkansas 12/22/06

**BLOCKS** 

16 vs. Reno 12/4/09

**TURNOVERS** 

31 at Colorado 12/1/06

PERSONAL FOULS

38 vs. Bakersfield 12/9/09

**LOWS** 

**POINTS** 

71 vs. Utah 1/27/08

FIELD GOALS MADE

24 vs. Albuquerque 12/29/09

FIELD GOALS ATTEMPTED

62 at Austin 12/26/06

FREE THROWS MADE

5 vs. Bakersfield 12/14/08

FREE THROWS ATTEMPTED

7 vs. Bakersfield 12/14/08 7 at Idaho 2/3/07

3-POINT FIELD GOALS MADE

0 vs. Utah 1/9/09 0 at Bakersfield 3/12/08

3-POINT FIELD GOALS ATTEMPTED

3 vs. Bakersfield 3/25/07

**REBOUNDS** 

26 at Arkansas 12/22/06

<u>Assists</u>

9 at Bakersfield 1/5/09

**STEALS** 

1 at Rio Grande Valley 2/17/08

**BLOCKS** 

0 at Utah (OT) 2/27/10 0 at Sioux Falls 2/9/07

**TURNOVERS** 

6 at Rio Grande Valley 2/17/08

**PERSONAL FOULS** 

11 vs. Reno 3/23/10 11 vs. Reno 4/9/09



# SCORE MARGINS/STREAKS/OT RECORD

## LARGEST MARGIN OF VICTORY LARGEST MARGIN OF DEFEAT

DATE	OPPONENT	SCORE	MARGIN	DATE	OPPONENT	SCORE	MARGIN
1/4/08	Dakota	121-93	28	12/10/06	Colorado	84-113	29
3/27/07	Fort Worth	125-28	27	1/20/09	at Utah	85-113	28
1/24/08	Utah	95-71	24	11/28/08	Bakersfield	90-116	26
2/9/08	at Idaho	118-95	23	4/2/10	at Idaho	99-122	23
4/9/09	Reno	114-92	22	12/4/09	Reno	79-101	22
1/28/07	Bakersfield	119-97	22	1/7/07	Idaho	75-97	22
2/9/09	Colorado	125-104	21	3/19/10	Utah	107-128	21
1/29/08	Utah	106-85	21	3/5/10	at Fort Wayne	108-128	20
3/21/10	Utah	106-86	20	1/22/10	at Dakota	97-117	20

## **LONGEST WIN STREAK**

SEASON	DATES	GAMES
2007-08	12/8/07 - 12/22/07	6
2007-08	12/29/07 - 1/17/08	6
2007-08	3/2/08 - 3/14/08	6
2006-07	12/19/06 - 12/26/06	4

## **LONGEST HOME WIN STREAK**

SEASON	DATES	GAMES
2007-08	1/4/08 - 2/26/08	6
2006-07	1/28/07 - 3/2/07	5
2007-08	3/2/08 - 3/11/08	4

### LONGEST ROAD WIN STREAK

SEASON	DATES	GAMES
2007-08	12/8/07 - 1/17/08	7
2006-07	12/19/06 - 12/26/06	4

#### LONGEST LOSING STREAK

SEASON	DATES	GAMES
2009-10	3/23/10 - 4/3/10	7
2008-09	1/5/09 - 1/20/09	7
2006-07	3/3/07 - 3/25/07	7
2009-10	1/22/10 - 2/2/10	6
2009-10	1/3/10 - 1/15/10	5

## LONGEST HOME LOSING STREAK

SEASON	DATES	GAME
2009-10	1/3/10 - 2/16/10	6
2006-07	12/10/06 - 1/12/07	5

### LONGEST ROAD LOSING STREAK

SEASON	DATES	GAMES
2006-07	2/10/07 - 4/14/07	9
2008-09	12/26/08 - 1/30/09	7
2009-10	1/22/10 - 2/2/10	6
2009-10	3/26/10 - 4/3/10	5

<sup>\*</sup> home and road streaks do not include neutral court showcase games

## **ALL-TIME OT RECORDS**

Most Overtime Games (Season)	5	2009-10	Consecutive Overtime Games	2	2008-09
,	5	2008-09	Consecutive Overtime Wins	3	2008-10
Fewest Overtime Games (Season)	2	2007-08	Consecutive Overtime Losses	2	2009-10
		2006-07			2007-09
Most Overtime Wins (Season)	3	2009-10	Most Overtime Periods	2	12/15/07 at Utah
		2008-09		2	2/21/07 vs. Arkansas
Best Overtime Record (Season)	3-2	2009-10	Double Overtime Record	2-0	1.000
		2008-09	Overall Overtime Record	8-6	.571
Most Overtime Losses (Season)	2	2009-10	Home Overtime Record	4-2	.667
		2008-09	Road Overtime Record	4-4	.500

# SEASON-BY-SEASON STATISTICS



## **D-FENDERS OFFENSIVE STATISTICS**

YEAR	G	FG	FGA	PCT.	3FG	3FGA	PCT.	FT	FTA	PCT.	OR	DR	REB	AST	$\mathbf{P}_{\mathbf{F}}$	To	$\mathbf{B}\mathbf{s}$	ST	PTS	Avg.
2006-07	50	1836	4034	.455	227	652	.348	971	1301	.746	675	1381	2056	913	1109	880	255	420	4870	97.4
2007-08	50	1972	4058	.486	295	814	.362	994	1345	.739	636	1574	2210	1033	1104	837	371	388	5233	104.7
2008-09	50	1880	4033	.466	329	912	.361	928	1310	.708	615	1393	2008	1074	1089	786	221	430	5017	100.3
2009-10	50	1976	4185	.472	244	758	.322	1003	1385	.724	650	1421	2071	1016	1099	772	206	432	5199	104.0

## **D-FENDERS DEFENSIVE STATISTICS**

YEAR	G	FG	FGA	PCT.	3FG	3FGA	PCT.	FT	FTA	Pct.	OR	DR	REB	AST	$\mathbf{P}\mathbf{F}$	To	$\mathbf{B}\mathbf{s}$	ST	PTS	AVG.
2006-07	50	1857	3993	.465	258	776	.332	951	1230	.773	621	1349	1970	1073	1113	852	265	420	4923	98.5
2007-08	50	1862	4248	.438	318	928	.343	985	1344	.733	714	1386	2100	1055	1068	756	267	421	5027	100.5
2008-09	50	1887	4106	.460	270	844	.320	1057	1400	.755	707	1470	2177	1053	1057	785	242	405	5101	102.0
2009-10	50	1998	4127	.484	385	1019	.378	1015	1407	.721	675	1500	2175	1146	1137	832	292	420	5396	108.0



# ALL-TIME CAREER LEADERS

<b>POINTS</b>		REBOUNDS		<u>Games</u>	
Sean Banks	1673	Gabriel Hughes	416	Sean Banks	82
Joe Crawford		Sean Banks	405	Brian Chase	82 82
Brian Chase	1465 1341		378		81
		Ryan Forehan-Kelly		Ryan Forehan-Kelly	
Ryan Forehan-Kelly	1139	Andrew Patterson	360	Joe Crawford	75 63
Dwayne Mitchell Brandon Heath	909	Dwayne Mitchell	338	Gabriel Hughes	63
Devin Green	768 648	Brian Chase	319	Darren Cooper	58 50
	640	Michael Fey	319	Michael Fey Brandon Heath	50
Michael Fey		Joe Crawford	295		
Cecil Brown Dar Tucker	534	Diamon Simpson	289	Andre Patterson	50
Dar Tucker	529	Jelani McCoy	283	Dwayne Mitchell	49
FIELD GOALS M	[ADE	ASSISTS		<b>MINUTES</b>	
Sean Banks	551	Brian Chase	304	Joe Crawford	2804
Joe Crawford	527	Ryan Forehan-Kelly	254	Brian Chase	2797
Brian Chase		Sean Banks		Sean Banks	
	477		248		2699
Ryan Forehan-Kelly	431	Joe Crawford	215	Ryan Forehan-Kelly	2502
Dwayne Mitchell	321	Dwayne Mitchell	210	Dwayne Mitchell	1929
Brandon Heath	299	Brandon Heath	209	Brandon Heath	1644
Michael Fey	263	Devin Green	155	Andre Patterson	1612
Devin Green	231	Frank Robinson	141	Devin Green	1346
Andre Patterson	222	Darren Cooper	124	Jackie Manuel	1324
Dar Tucker	203	Jelani McCoy	118	Darren Cooper	1321
FREE THROWS	MADE	<b>STEALS</b>			
Sean Banks	460	Ryan Forehan-Kelly	118		
Joe Crawford	281	Brian Chase	97		
Dwayne Mitchell	252	Dwayne Mitchell	93		
Brian Chase	188	Ioe Crawford	74		
Devin Green	150	Frank Robinson	73		
Ryan Forehan-Kelly	149	Brandon Heath	70		
Gabriel Hughes	140	Errick Craven	63		
Diamon Simpson	116	Sean Banks	57		
Michael Fey	113	Diamon Simpson	54		
Stephane Lasme	113	Devin Green	49		
Stephane Lasine	113	Jackie Manuel	49		
2 Don't Eine	Cours Mapp	Andre Patterson	49		
3-POINT FIELD		Attered attersor	77		
Brian Chase	199	Dr o orro			
Joe Crawford	130	<b>BLOCKS</b>			
Ryan Forehan-Kelly	128	Stephane Lasme	97		
Sean Banks	111	Andre Patterson	78		
Brandon Heath	86	Jelani McCoy	74		
Darren Cooper	61	Brandon Wallace	54		
Cecil Brown	44	Sean Banks	49		
Coby Karl	44	Gabriel Hughes	46		
Devin Green	36	Diamon Simpson	42		
Frank Robinson	26	Abdoulaye N'Diaye	41		
		Ryan Forehan-Kelly	36		
		Michael Fey	35		



			LA - 6-					2007	DCT	DE	DPI 4	DCT	OB	DB	DED	A CPP	CTT			<u> 1 25,</u>	
ear	G	GS	MIN		FGA		3FG	3FGA		FT	FTA				REB	AST	STL	BLK	TO	PF	PT
006-07	24	23	670	92	217	.424	0	3	.000	60	83	.723	61	75	136	33	28	13	43	81	244
LOYS	IUS	ANA	GONYI	E - 6-	8, 260	) - M	ICHIG	AN ST	'ATE									FEBR	TJAR	y 10.	. 19
'ear	G	GS	MIN	FG	FGA		3FG			FT	FTA	PCT	OR	DR	REB	AST	STL	BLK	ТО	PF	PT
006-07	14	7	311	42	84	.500	0	0	-	23	36	.639	27	68	95	16	8	20	31	36	107
STEART I	D A N	TIZO	<i>C</i> 0 21	ο <b>λ</b>	(EMP	1110												LAND	TADS	, <b>20</b>	100
Zear	<u>dan</u> G	GS	<u>6-8, 21</u> Min		FGA		3FG	3FGA	DCT	FT	FTA	PCT	OP	DΒ	REB	AST	STL	JANU BLK		PF	PT
2006-07	33	29	992	193	440	.439	3FG 41	132	.311	183	220	.832	46	94	140	100	22	16	113	77	610
2007-08		48	1707	358	782	.458	70	209	.335	277	373	.743	76	189	265	148	35	33	144	115	100
ГОТ	82	77	2699	551	1222	.451	111	341	.326	460	593	.776	122	283	405	248	57	49	257	192	16
ZADI 1	Rad	DON	- 7-0.	245	MEN	<b>ADLIIC</b>												Δт	IGUS	т 14	10
ear	G G	GS	- 7-0, MIN	<del>243 -</del> FG	FGA		3FG	3FGA	DCT	ET	FTA	РСТ	OR	DR	REB	AST	STL	BLK		PF	<u>17</u> PT
2008-09			368	54	130	.415	0	1	.000	21	33	.636	38	55	93	31	7	9	30	45	129
_	_						_												_		
<u>CECIL</u> Tear	BR G	<u>OWN</u> GS	- <b>6-4,</b> MIN	<u>190 -</u> FG	FGA		<b>A BAR</b> 3FG	3FGA	РСТ	FT	FTA	РСТ	OR	DR	REB	AST	STL	BLK	July	<u>7 <b>27,</b></u> PF	198 PT
2007-08	_	15	1125	193	409	.472	44	103	.427		128	.813	15		116	81	35	6	58	62	534
			N - 6-7									D.CE	O.D.	D.D.	DED	L OFFI		OVEN			
ear	G	GS	MIN	FG	FGA		3FG			FT	FTA	PCT	OR		REB	AST	STL	BLK		PF	P7
008-09	14	/	395	49	105	.467	0	1	.000	24	35	.686	29	45	74	21	5	5	18	42	12
RASHI	D В	YRD	- 7-1 <b>,</b> 2	240 -	EAST	ERN (	OKLA	.НОМА	STA	<u>ге С</u>	С							SEPTE	MBE	ER18	, 19
ear	G	GS	MIN	FG	FGA	PCT	3FG	3FGA	PCT	FT	FTA		OR		REB	AST	STL	BLK	ТО	PF	PΤ
2008-09	19	0	297	41	100	.410	0	0	-	11	32	.344	32	38	70	6	5	20	28	55	93
ЗАВАС	AR	Сам	ARA - 6	5-11,	210 -	CAL S	STATE	E FULL	ERTO	ON								Ост	'OBE	R 15	, 19
ear ear	G	GS	MIN	FĠ	FGA	PCT	3FG	3FGA	PCT	FT	FTA	PCT	OR	DR	REB	AST	STL	BLK	ТО	PF	PΊ
2006-07	6	3	64	5	21	.238	0	0	-	0	1	.000	5	6	11	8	0	0	2	17	10
RDIANI	Cu	IASE	- 5-10,	170 -	Vipe	CINIIA	TECI	CT										Oc	тові	ED &	10
	<u> </u>	7131		170	A 1100	711 4177	ILCI	<u>.                                    </u>													, ı,
Zenr	G	GS		EC.	EC A	DCT	3EC	3EC A	DCT	ET	ETA	DCT	$\bigcirc R$	DB	RER	ACT	CTT		TO		DT
Year 2006-07	G 46	GS 45	MIN	FG 276	FGA 624		3FG 118	3FGA 270		FT 76	FTA 82				REB 183	AST 173	STL 64	BLK		PF	
2006-07	46	45	MIN 1613	276	624	.442	118	270	.437	76	82	.927	26	157	183	173	64	BLK 3	77	PF 93	74
006-07 007-08			MIN															BLK		PF	74 59
006-07 007-08 OT	46 36 82	45 25 70	MIN 1613 1184 2797	276 201 477	624 491 1115	.442 .409 .428	118 81 199	270 218	.437 .372	76 112	82 124	.927 .903	26 12	157 124	183 136	173 131	64 33	BLK 3 0	77 59 136	PF 93 44 137	74 59 13
2006-07 2007-08 FOT <b>XEITH</b>	46 36 82	45 25 70 <b>ARK</b> -	MIN 1613 1184 2797	276 201 477 <b>245 -</b>	624 491 1115 <b>OKLA</b>	.442 .409 .428	118 81 199	270 218 488	.437 .372 .408	76 112 188	82 124 206	.927 .903 .913	26 12 38	157 124 281	183 136 319	173 131 304	64 33 97	BLK 3 0 3	77 59 136 <b>JUL</b>	PF 93 44 137	74 59 13
2006-07 2007-08 FOT <b>XEITH</b> Year	46 36 82 82 G	45 25 70	MIN 1613 1184 2797	276 201 477	624 491 1115	.442 .409 .428	118 81 199	270 218	.437 .372 .408	76 112	82 124	.927 .903	26 12	157 124	183 136	173 131	64 33	BLK 3 0	77 59 136	PF 93 44 137	744 59 13 <b>19</b> PT
2006-07 2007-08 FOT <b>KEITH</b> Year 2009-10	46 36 82 <b>CL</b> G 21	45 25 70 <b>ARK</b> - GS 0	MIN 1613 1184 2797 - <b>6-8, 2</b> MIN 388	276 201 477 245 - FG 45	624 491 1115 <b>OKLA</b> FGA 85	.442 .409 .428 AHOM PCT .529	118 81 199 IA 3FG 3	270 218 488 3FGA 8	.437 .372 .408 PCT .375	76 112 188 FT 11	82 124 206 FTA	.927 .903 .913	26 12 38 OR	157 124 281 DR	183 136 319 REB	173 131 304 AST	64 33 97 STL	BLK 3 0 3 BLK 12	77 59 136 <b>JUL</b> TO 19	PF 93 44 137 <b>.Y 16</b> PF 63	74 59 13 , <b>19</b> PT 10
2006-07 2007-08 FOT <b>XEITH</b> Year 2009-10	46 36 82 (CL G 21	45 25 70 <b>ARK</b> - GS 0	MIN 1613 1184 2797 - <b>6-8, 2</b> MIN 388	276 201 477 245 - FG 45	624 491 1115 <b>OKLA</b> FGA 85 <b>11, 21</b> !	.442 .409 .428 <b>AHOM</b> PCT .529 <b>5 - LC</b>	118 81 199 IA 3FG 3	270 218 488 3FGA 8	.437 .372 .408 PCT .375	76 112 188 FT 11	82 124 206 FTA 23	.927 .903 .913	26 12 38 OR 34	157 124 281 DR 58	183 136 319 REB 92	173 131 304 AST 16	64 33 97 STL 11	BLK 3 0 3 BLK 12	77 59 136 JUL TO 19	PF 93 44 137 ••• 16 PF 63 ••• 63	74 59 13 <b>, 19</b> PT 10
2006-07 2007-08 FOT <b>KEITH</b> Year 2009-10	46 36 82 (CL G 21 ONY	45 25 70 <b>ARK</b> - GS 0	MIN 1613 1184 2797 - <b>6-8, 2</b> MIN 388	276 201 477 245 - FG 45	624 491 1115 <b>OKLA</b> FGA 85 <b>11, 21</b> !	.442 .409 .428 <b>AHOM</b> PCT .529 <b>5 - LC</b>	118 81 199 IA 3FG 3 DNG E	270 218 488 3FGA 8	.437 .372 .408 PCT .375	76 112 188 FT 11 FE FT	82 124 206 FTA 23	.927 .903 .913 PCT .478	26 12 38 OR 34	157 124 281 DR 58	183 136 319 REB 92	173 131 304 AST 16	64 33 97 STL 11	BLK 3 0 3 BLK 12	77 59 136 JUL TO 19	PF 93 44 137 ••• 16 PF 63 ••• 63	PT 10-
006-07 0007-08 COT <b>(EITH</b> (ear 009-10 <b>(ANTHO</b> (ear 008-09	46 36 82 <b>CL</b> G 21 <b>ONY</b> G	45 25 70 <b>ARK</b> • GS 0 <b>COI</b> GS 9	MIN 1613 1184 2797 - 6-8, 2 MIN 388 LEMAN MIN 283	276 201 477 245 - FG 45 I - 6- FG 25	624 491 1115 <b>OKLA</b> FGA 85 <b>11, 21</b> FGA 63	.442 .409 .428 <b>AHOM</b> PCT .529 <b>5 - LC</b> PCT .397	118 81 199 IA 3FG 3 DNG E 3FG 0	270 218 488 3FGA 8 <b>BEACH</b> 3FGA	.437 .372 .408 PCT .375	76 112 188 FT 11 FE FT	82 124 206 FTA 23	.927 .903 .913 PCT .478	26 12 38 OR 34	157 124 281 DR 58	183 136 319 REB 92	173 131 304 AST 16	64 33 97 STL 11	BLK 3 0 3 BLK 12 OCC BLK	77 59 136 <b>JUL</b> TO 19 <b>TOBI</b> TO 26	PF 93 44 137 <b>.Y 16</b> PF 63 <b>ER 6</b> PF 33	744 599 130 130 PT 100 PT 66
2006-07 2007-08 FOT KEITH Year 2009-10 ANTHO Year 2008-09 DARRI	46 36 82 1 <b>CL</b> G 21 ONY G 9	45 25 70 <b>ARK</b> - GS 0 <b>COOP</b> GS	MIN 1613 1184 2797 - 6-8, 2 MIN 388 LEMAN MIN 283 PER - 6 MIN	276 201 477 245 - FG 45 1 - 6- FG 25 FG	624 491 1115 <b>OKLA</b> FGA 85 <b>11, 21</b> FGA 63 <b>95 - P</b>	.442 .409 .428 AHOM PCT .529 5 - LC PCT .397 ORTL PCT	118 81 199 IA 3FG 3 DNG E 3FG 0	270 218 488 3FGA 8 <b>BEACH</b> 3FGA	.437 .372 .408 PCT .375 STA <sup>*</sup> PCT .000	76 112 188 FT 11 FE FT 16	82 124 206 FTA 23 FTA 26	.927 .903 .913 .913 .927 .478 .478 .615	26 12 38 OR 34 OR 13	157 124 281 DR 58 DR 36	REB 92 REB 49	173 131 304 AST 16 AST 16	64 33 97 STL 11	BLK 3 0 3 BLK 12 OCC BLK 14	77 59 136 <b>JUL</b> TO 19 <b>TOBI</b> TO 26	PF 93 44 137 <b>X 16</b> PF 63 <b>ER 6</b> PF 33 <b>LY 9</b> PF	744 599 134 134 PT 104 PT 66 PT
2006-07 2007-08 FOT KEITH Year 2009-10 ANTHO Year 2008-09 DARRE Year 2007-08	46 36 82 21 G 21 ONY G 9	45 25 70 <b>ARK</b> - GS 0 <b>COOP</b> GS 0	MIN 1613 1184 2797 - 6-8, 2 MIN 388 LEMAN MIN 283 PER - 6 MIN 302	276 201 477 245 - FG 45 FG 25 -3, 19 FG 35	624 491 1115 <b>OKLA</b> FGA 85 <b>11, 21</b> FGA 63 <b>95 - P</b> FGA 78	.442 .409 .428 AHOM PCT .529 5 - LC PCT .397 ORTL PCT .449	118 81 199 IA 3FG 3 DNG E 3FG 0 AND 3FG 12	270 218 488 3FGA 8 3FGA 6	.437 .372 .408 PCT .375 STAT .000	76 112 188 FT 11 FE FT 16	FTA 26	.927 .903 .913 .913 .927 .478 .478 .478 .615	26 12 38 OR 34 OR 13	157 124 281 DR 58 DR 36	REB 49 REB 43	173 131 304 AST 16 AST 16	64 33 97 STL 11 STL 4	BLK 3 0 3 BLK 12 OC' BLK 14	77 59 136 <b>JUL</b> TO 19 TOBI TO 26 <b>JU</b> TO 18	PF 93 44 137 <b>X 16</b> PF 63 <b>ER 6</b> PF 33 <b>LY 9</b> PF 25	744 599 13- 13- PT 10- PT 66 PT 10-
2006-07 2007-08 FOT KEITH Year 2009-10 ANTHO Year 2008-09 DARRE Year 2007-08 2008-09	46 36 82 1 <b>CL</b> G 21 ONY G 9 EN ( G 15 43	45 25 70 ARK - GS 0 (COOP GS 0 14	MIN 1613 1184 2797 - 6-8, 2 MIN 388 LEMAN MIN 283 PER - 6 MIN 302 1019	276 201 477 245 - FG 45 FG 25 -3, 19 FG 35 103	624 491 1115 <b>OKLA</b> FGA 85 <b>11, 21</b> FGA 63 <b>95 - P</b> FGA 78 257	.442 .409 .428 AHOM PCT .529 5 - LC PCT .397 ORTL PCT .449 .401	118 81 199 IA 3FG 3 ONG E 3FG 0 AND 3FG 12 49	270 218 488 3FGA 8 3EACH 3FGA 6 3FGA 26 118	.437 .372 .408 PCT .375 STAT PCT .000	76 112 188 FT 11 FE FT 16 FT 22 57	FTA 26  FTA 30 69	.927 .903 .913 .913 .927 .478 .478 .478 .615 .615	26 12 38 OR 34 OR 13	157 124 281 DR 58 DR 36	REB 49 REB 43 81	173 131 304 AST 16 AST 16 AST 22 102	64 33 97 STL 11 STL 4 STL 7 39	BLK 3 0 3 BLK 12 OC BLK 14	77 59 136 <b>JUL</b> TO 19 TO 26 <b>JU</b> TO 18 48	PF 93 44 137 <b>Y 16</b> PF 63 <b>ER 6</b> PF 33 <b>LY 9</b> PF 25 50	744 599 13- 13- 10- 10- 10- 10- 10- 31-
006-07 007-08 OT EITH Cear 009-10 NTHO (ear 008-09 DARRE Cear 007-08 008-09	46 36 82 1 <b>CL</b> G 21 ONY G 9 EN ( G 15 43	45 25 70 <b>ARK</b> - GS 0 <b>COOP</b> GS 0	MIN 1613 1184 2797 - 6-8, 2 MIN 388 LEMAN MIN 283 PER - 6 MIN 302	276 201 477 245 - FG 45 FG 25 -3, 19 FG 35 103	624 491 1115 <b>OKLA</b> FGA 85 <b>11, 21</b> FGA 63 <b>95 - P</b> FGA 78	.442 .409 .428 AHOM PCT .529 5 - LC PCT .397 ORTL PCT .449	118 81 199 IA 3FG 3 DNG E 3FG 0 AND 3FG 12	270 218 488 3FGA 8 3FGA 6	.437 .372 .408 PCT .375 STAT .000	76 112 188 FT 11 FE FT 16	FTA 26	.927 .903 .913 .913 .927 .478 .478 .478 .615	26 12 38 OR 34 OR 13	157 124 281 DR 58 DR 36	REB 49 REB 43	173 131 304 AST 16 AST 16	64 33 97 STL 11 STL 4	BLK 3 0 3 BLK 12 OC' BLK 14	77 59 136 <b>JUL</b> TO 19 TOBI TO 26 <b>JU</b> TO 18	PF 93 44 137 <b>X 16</b> PF 63 <b>ER 6</b> PF 33 <b>LY 9</b> PF 25	744 599 133 <b>, 19</b> PT 100 <b>, 19</b> PT 66 PT 100 311
CEITH  Cear  0008-09  COT  ANTHO  Cear  0008-09  DARRE  COT  COT  CERRIC	46 36 82 1 CL G 21 ONY G 9 EN ( G 15 43 58	45 25 70 ARK - GS 0 COOP GS 0 14 14	MIN 1613 1184 2797 - 6-8, 2 MIN 388 LEMAN MIN 283 PER - 6 MIN 302 1019 1321	276 201 477 245 - FG 45 1 - 6- FG 25 -3, 10 35 103 138	624 491 1115 <b>OKLA</b> FGA 85 <b>11, 21</b> FGA 63 <b>95 - P</b> FGA 78 257 335 <b>5 - US</b>	.442 .409 .428 <b>HOM</b> PCT .529 <b>5 - LC</b> PCT .397 <b>ORTL</b> PCT .449 .401 .412	118 81 199 IA 3FG 3 DNG F 3FG 0 AND 3FG 12 49 61	270 218 488 3FGA 8 3EACH 3FGA 6 3FGA 26 118 144	.437 .372 .408 PCT .375 STAT PCT .000 PCT .462 .415 .424	76 112 188 FT 11 TE FT 16 FT 22 57 79	FTA 23  FTA 26  FTA 30 69 99	.927 .903 .913 .913 .927 .478 .478 .478 .615 .733 .826 .798	OR 13 OR 5 12 17	DR 38 69 107	REB 49  REB 43  REB 43  REB 43	AST 16  AST 22 102 124	STL 11  STL 7 39 46	BLK 3 0 3 BLK 12 OC BLK 14	77 59 136 TO 19 TOBI TO 26 TO 18 48 66 JU	PF 93 44 137 Y 16 PF 63 ER 6 PF 33 PF 25 50 75 LY 4	744 599 133 719 PT 100 719 PT 100 311 410 410
2006-07 2007-08 FOT <b>KEITH</b> (ear 2009-10 <b>ANTH</b> (ear 2008-09 <b>DARRH</b> (ear 2007-08 2007-08 2008-09 FOT	46 36 82 1 CL G 21 ONY G 9 9 EN C 15 43 58	45 25 70 ARK: GS 0 (COOP GS 9 COOP GS 0 14 14 14	MIN 1613 1184 2797 - 6-8, 2 MIN 388 LEMAN MIN 283 PER - 6 MIN 302 1019 1321 EN - 6-2 MIN	276 201 477 245 - FG 45 FG 25 -3, 11 FG 35 103 138 FG FG 75 103 103 103 103 103	624 491 1115 <b>OKLA</b> FGA 85 <b>11, 21</b> FGA 63 <b>95 - P</b> FGA 78 257 335 <b>5 - US</b>	.442 .409 .428 <b>HOM</b> PCT .529 <b>5 - LC</b> PCT .397 <b>ORTL</b> PCT .449 .401 .412	118 81 199 IA 3FG 3 DNG E 3FG 0 AND 12 49 61	270 218 488 3FGA 8 3EACH 3FGA 6 3FGA 26 118 144	.437 .372 .408 PCT .375 STAT PCT .000 PCT .462 .415 .424	76 112 188 FT 11 11 FT 16 FT 22 57 79	FTA 23  FTA 26  FTA 30 69 99  FTA	.927 .903 .913 .913 .914 .478 .615 .733 .826 .798	26 12 38 OR 34 OR 13 OR 5 12 17	DR 38 69 107 DR	REB 49  REB 43 81 124  REB	AST 16  AST 22 102 124  AST	STL 11  STL 7 39 46  STL 7 31	BLK 3 0 3 BLK 12 OC BLK 14 BLK 2 5 7	77 59 136 <b>JUL</b> TO 19 TO 26 <b>JU</b> TO 18 48 66 <b>JU</b> TO	PF 93 44 137 Y 16 PF 63 ER 6 PF 33 PF 25 50 75 LY 4 PF	74 59 13 10 PT 66 PT 66 PT 10 31 41
006-07 007-08 'OT' (EITH Year 009-10 (MNTHO) Year 008-09 (OT) -08 008-09 (OT) -08 008-09 (OT) -08	46 36 82 1 CL G 21 ONY G 9 9 EN C 15 43 58	45 25 70 ARK: GS 0 (COOP GS 9 COOP GS 0 14 14 14	MIN 1613 1184 2797 - 6-8, 2 MIN 388 LEMAN MIN 283 PER - 6 MIN 302 1019 1321	276 201 477 245 - FG 45 FG 25 -3, 11 FG 35 103 138 FG FG 75 103 103 103 103 103	624 491 1115 <b>OKLA</b> FGA 85 <b>11, 21</b> FGA 63 <b>95 - P</b> FGA 78 257 335 <b>5 - US</b>	.442 .409 .428 <b>HOM</b> PCT .529 <b>5 - LC</b> PCT .397 <b>ORTL</b> PCT .449 .401 .412	118 81 199 IA 3FG 3 DNG E 3FG 0 AND 12 49 61	270 218 488 3FGA 8 3EACH 3FGA 6 3FGA 26 118 144	.437 .372 .408 PCT .375 STAT PCT .000 PCT .462 .415 .424	76 112 188 FT 11 11 FT 16 FT 22 57 79	FTA 23  FTA 26  FTA 30 69 99	.927 .903 .913 .913 .927 .478 .478 .478 .615 .733 .826 .798	OR 13 OR 5 12 17	DR 38 69 107	REB 49  REB 43  REB 43  REB 43	AST 16  AST 22 102 124	STL 11  STL 7 39 46	BLK 3 0 3 BLK 12 OC BLK 14	77 59 136 TO 19 TOBI TO 26 TO 18 48 66 JU	PF 93 44 137 Y 16 PF 63 ER 6 PF 33 PF 25 50 75 LY 4	72 59 13 11 10 10 10 10 10 10 10 10 11 10 11 10 11 10 11 10 11 10 10



JOE CI	RAW	FORI	- 6-5	207	- Kei	NTUC	KY												JUN	Е 17,	1986
Year	G	GS	MIN	FG	FGA	PCT	3FG	3FGA	PCT	FT	FTA	PCT	OR	DR	REB	AST	STL	BLK	ТО	PF	PTS
2008-09	43	42	1641	325	684	.475	87	231	.377	159	192	.828	65	131	196	117	45	7	109	99	896
<u>2009-10</u>		16	1163	202	468	.432	43	145	.297	122	168	.726	23	76	99	98	29	11	63	61	569
TOT	75	58	2804	527	1152	.457	130	376	.346	281	360	.781	88	207	295	215	74	18	172	160	1465
SASHA	CUI	IC - 6	-10, 25	3 <b>-</b> C	REG	on S	ГАТЕ										]	Nove	MBE	ER 3	, 1983
Year	G	GS	MIN	FG	FGA	PCT	3FG	3FGA	PCT	FT	FTA	PCT	OR	DR	REB	AST	STL	BLK	ТО	PF	PTS
2009-10	12	0	172	25	79	.316	6	23	.261	13	18	.722	7	17	24	4	7	1	11	38	69
T.I. Cu	JMN	IING!	s - 6-10	). 223	8 - U <i>C</i>	CLA												Αī	IGUS	т 31	. 1981
Year	G	GS	MIN	•	FGA		3FG	3FGA	PCT	FT	FTA	PCT	OR	DR	REB	AST	STL	BLK		PF	PTS
2006-07	16	7	409	89	184	.484	0	1	.000	22	27	.815	28	51	79	21	7	3	26	58	200
ROBER	кт Г	RYD	EN - 7	-1, 20	60 - G	EOR	GIA											Aus	GUST	г 26.	1978
Year	G	GS	MIN		FGA		3FG	3FGA	PCT	FT	FTA	PCT	OR	DR	REB	AST	STL	BLK			PTS
2006-07	2	0	31	4	9	.444	0	0	-	0	0	-	1	9	10	2	2	1	3	4	8
IOHNN	JV T	)IIKE	s <sub>-</sub> 6-8	225	- SAN	J Fra	NICIS	CO									•	SEPTE	MRE	7 <b>D S</b>	1984
Year		GS	MIN					3FGA	РСТ	FT	FТА	РСТ	OR	DR	REB	AST				PF	PTS
2008-09	2	2	26	2	11	.182	0	0	-	0	2	.000	2	2	4	3	1	0	2	7	4
Andri	εEN	MMET	гт - 6-	5, 23	0 - Tı	EXAS	TECH	ī										Αī	IGUS	т 22	. 1982
Year		GS	MIN		FGA		3FG	3FGA	РСТ	FT	FTA	PCT	OR	DR	REB	AST	STL	BLK			PTS
2006-07	29	1	844	171	354	.483	17	61	.279	92	136	.676	64	87	151	59	36	3	69	47	451
DUANI	E E1	RWIN	- 6-9,	250 -	- MEI	мрні	s											A	UGU	ST 1,	1982
Year	G	GS	MIN	FG	FGA	PCT	3FG	3FGA	PCT	FT	FTA	PCT	OR	DR	REB	AST	STL	BLK	ТО	PF	PTS
2006-07	9	3	138	8	29	.276	2	7	.286	9	13	.692	8	26	34	6	6	13	15	21	27
2008-09			334	41	93	.441	0	3	.000	17	28	.607	23	42	65	36	10	19	18	55	99
TOT	23	11	472	49	122	.402	2	10	.200	26	41	.634	31	68	99	42	16	32	33	76	126
JORDA	n F	ARM/	AR - 6-	2, 18	0 - U	CLA												JOVE	мвеі	R 30,	1986
Year	G	GS	MIN	FG	FGA		3FG	3FGA	PCT	FT	FTA	PCT	OR		REB			BLK		PF	PTS
2006-07	3	2	95	14	36	.389	2	12	.167	14	14	1.000	1	7	8	17	5	1	5	4	44
MICHA	EL	FEY	- 7-0, 2	270 -	UCL	Α													MA	y 29	, 1983
Year	G	GS	MIN	FG	FGA	PCT	3FG	3FGA	PCT	FT	FTA	PCT	OR	DR	REB	AST	STL	BLK			PTS
2009-10	50	47	1285	263	463	.568	1	2	.500	113	138	.819	17	302	319	67	25	35	86	143	640
RYAN	For	REHA	n-Kei	LY -	6-6, 1	95 - 0	CALIF	ORNIA	1									JAN	UAR	Y 14	, 1980
Year	G	GS	MIN	FG	FGA	PCT	3FG	3FGA	PCT	FT	FTA	PCT	OR	DR	REB	AST	STL	BLK	ТО	PF	PTS
2008-09	31	8	903	154	302	.510	46	96	.479	46	54	.852	29	111	140	100	53	18	32	91	400
2009-10	50	47	1599	277	528	.525	82	173	.474	103	128	.805	48	190	238	154	65	18	54	123	739
ТОТ	81	55	2502	431	830	.519	128	269	.465	149	182	.819	77	301	378	254	118	36	86	214	1139
CHEYN																					<u>, 1980</u>
Year		GS	MIN					3FGA													
2008-09	16	0	431	64	154	.416	12	35	.343	37	45	.822	8	29	37	40	13	1	49	24	177
MICKA	EL (	GELA	BALE	<u>- 6-</u> 7	, 215	- Fra	NCE												MA	<u> </u>	, 1983
Year		GS	MIN	FG	FGA	PCT	3FG	3FGA	PCT	FT	FTA	PCT	OR	DR	REB	AST	STL	BLK	ТО		PTS
2008-09	6	0	188	39	78	.500	8	19	.421	10	12	.833	9	17	26	10	6	1	6	20	96
John (	GIL	<u>CHR</u> I	<u>st - 6</u> -	2 <u>, 2</u> 0	1 - M	<u>ARY</u> L	AND												Jun	E 29.	, 1984
Year	G	GS	MIN	FG	FGA			3FGA	PCT	FT	FTA	PCT	OR	DR	REB	AST	STL	BLK	ТО	PF	PTS
2006-07	10	0	152	14	42	.333	2	10	.200	6	8	.750	3	12	15	12	9	0	12	6	36



CI GILES - 6-	11. 240 -	- Ori	EGON	STAT	ľE.										S	EPTE	MBE	R 25.	1985
Year G G			FGA			3FGA	РСТ	FΤ	FΤA	РСТ	OR	DR	REB	AST					PTS
2008-09 11 9	297	58	106	.547		2	.000		35	.629	29	62	91	9	7	23	18	50	138
2000 07 11 7		-	100			_	.000		00	.02)		~_	, ,	_	,		••		150
DEVIN GREE	N - 6-7	210 -	. Han	(PTO	NI .											Осто	BEI	25	1982
Year G G			FGA			3FGA	РСТ	FΤ	FΤA	РСТ	OR	DR	REB	AST	STT	BLK			PTS
2006-07 13 13		78	184	.424	16	39	.410	82	98	.837	13	49	62	54	21	12	52	37	254
2007-08 24 24		153		.489	20	60	.333	68	86	.791	38		153	101	28	14	69	60	394
TOT 37 37		231		.465	36	99	.364		184	.815	51		215	155	49	26	121	97	648
101 3/ 3/	1310	231	127	.105	50	,,	.501	150	101	.015	51	101	213	133	17	20	121	,,	010
Ioshua Gro	ss - 6-6.	185 -	UNO	C Gri	EENS	BORO									N	JOVEN	ивеі	R 25.	1983
Year G G			FGA			3FGA	РСТ	FT	FTA	РСТ	OR	DR	REB	AST					PTS
2006-07 14 3	201	30	68	.441		10	.400		26	.654		13	19	6	6	4	15	16	81
2000 07 11 3	201	00	00					- '		.001	Ü		.,	Ü		·	10		01
GARY HAMII	TON - 6	5-10, 2	265 - I	MIAM	II (FL	.)										A	UGU	ST 7.	1984
Year G G						3FGA	РСТ	FΤ	FTA	PCT	OR	DR	REB	AST	STL	BLK	ТО	PF	PTS
2006-07 9 8	217	17	44	.386	0	0	_	8	12	.667	19	28	47	18	14	5	18	39	42
OTHELLA H.	ARRING'	TON -	- 6-9,	235 -	GEO	RGETC	WN									JAN	UAR	Y 31	, 1974
Year G G			FGÁ			3FGA		FT	FTA	РСТ	OR	DR	REB	AST	STL	BLK	ТО	PF	PTS
2008-09 3 0	42	2	7	.286	0		_	2	3	.667	4	6	10	3	1	2	8	9	6
CHRIS HAYE	s - 6-8, 2																		1987
Year G G						3FGA	PCT	FT						AST		BLK	ТО	PF	PTS
2009-10 3 0	53	8	16	.500	0	1	.000	4	6	.667	1	6	7	6	1	1	8	3	20
<b>BRANDON H</b>	EATH -	6-3, 2	<u> 200 - 9</u>	SAN I	DIEGO	STAT	'E									N	<b>A</b> AR	<u>сн 1</u>	<u>, 1984</u>
Year G G	S MIN	FG	FGA	PCT	3FG	3FGA	PCT	FΤ	FTA	PCT	OR	DR	REB	AST	STL	BLK	ТО	PF	PTS
2008-09 50 41	1/11	200				255	227	0.4	440	750	4.4	1 5 5	199	200	70	_		0.0	770
2006-09 30 41	1644	299	674	.444	86	255	.337	84	112	.750	44	155	199	209	70	5	120	82	768
2006-09 30 41	1644	299	6/4	.444	86	255	.33/	84	112	./50	44	155	199	209	70	5	120	82	/68
Daniel Hoi	RTON - (	5-3, 1	90 - N	1існі	GAN											A	PRI	L 21,	1984
DANIEL HOI Year G G	RTON - (	6 <b>-3, 1</b> 9	<b>90 - N</b> FGA	<u>(IICHI</u> PCT	IGAN 3FG	3FGA	PCT	FT	FTA	PCT	OR	DR	REB	AST	STL	BLK	APRI TO	<b>L 21,</b> PF	<b>1984</b> PTS
Daniel Hoi	RTON - (	5-3, 1	90 - N	1існі	GAN											A	PRI	L 21,	1984
DANIEL HOI           Year         G         G           2006-07         14         4	RTON - ( S MIN 305	5-3, 19 FG 30	<b>90 - M</b> FGA 85	<b>IICHI</b> PCT .353	GAN 3FG 7	3FGA 30	PCT	FT	FTA	PCT	OR	DR	REB	AST	STL 14	BLK 3	TO 20	L <b>21,</b> PF 25	1984 PTS 80
DANIEL HOI Year G G 2006-07 14 4	RTON - (6) MIN 305	5-3, 19 FG 30 7-0, 2	90 - M FGA 85	IICHI PCT .353	IGAN 3FG 7	3FGA 30	PCT .233	FT 13	FTA 17	PCT .765	OR 3	DR 23	REB 26	AST 40	STL 14	BLK 3	APRI TO 20  MBE	L 21, PF 25	1984 PTS 80
Pear G G  GABRIEL HU  Year G G  GABRIEL HU  Year G G	RTON - (	FG 30 7-0, 2	90 - M FGA 85 240 - C	IICHI PCT .353 CALIE PCT	IGAN 3FG 7 FORNI 3FG	3FGA 30 [A 3FGA	PCT .233	FT 13	FTA 17	PCT .765	OR 3	DR 23	REB 26	AST 40	STL 14	BLK 3  DECE	TO 20  MBE	L 21, PF 25 R 16 PF	1984 PTS 80 1980 PTS
DANIEL HOI         Year       G       G         2006-07       14       4         GABRIEL HU         Year       G       G         2008-09       35       27	8TON - (6 MIN 305 GHES - 6 MIN 733	FG 30  7-0, 2  FG 112	90 - M FGA 85 240 - Q FGA 202	PCT .353  CALIF PCT .554	GAN 3FG 7 FORNI 3FG 0	3FGA 30 [A 3FGA 0	PCT .233	FT 13 FT 86	FTA 17 FTA 122	PCT .765	OR 3 OR 98	DR 23	REB 26 REB 253	AST 40 AST 34	STL 14  STL 10	BLK 3 DECE BLK 29	TO 20  MBE TO 64	PF 25 PF 133	1984 PTS 80 , 1980 PTS 310
DANIEL HOI         Year       G       G         2006-07       14       4         GABRIEL HU         Year       G       G         2008-09       35       27         2009-10       28       3	8 MIN 305 GHES - 8 MIN 733 467	FG 30  7-0, 2 FG 112 70	90 - M FGA 85 240 - C FGA 202 131	PCT .353  CALIF PCT .554 .534	3FG 7  5ORNI 3FG 0 0	3FGA 30 [A 3FGA 0 0	PCT .233	FT 13 FT 86 54	FTA 17  FTA 122 77	PCT .765  PCT .705 .701	OR 3 OR 98 76	DR 23  DR 155 87	REB 26  REB 253 163	AST 40  AST 34 16	STL 14  ] STL 10 14	BLK 3  DECE BLK 29 17	TO 20  MBE TO 64 32	PF 25 R 16 PF 133 85	1984 PTS 80 . 1980 PTS 310 194
DANIEL HOI         Year       G       G         2006-07       14       4         GABRIEL HU         Year       G       G         2008-09       35       27	8 MIN 305 GHES - 8 MIN 733 467	FG 30  7-0, 2 FG 112 70	90 - M FGA 85 240 - Q FGA 202	PCT .353  CALIF PCT .554	3FG 7  5ORNI 3FG 0 0	3FGA 30 [A 3FGA 0 0	PCT .233	FT 13 FT 86 54	FTA 17 FTA 122	PCT .765	OR 3 OR 98 76	DR 23	REB 26  REB 253 163	AST 40 AST 34	STL 14  STL 10	BLK 3  DECE BLK 29	TO 20  MBE TO 64	PF 25 R 16 PF 133 85	1984 PTS 80 , 1980 PTS 310
DANIEL HOI         Year       G       G         2006-07       14       4         GABRIEL HU         Year       G       G         2008-09       35       27         2009-10       28       3         TOT       63       30	RTON - (6 MIN 305)  GHES - 8 MIN 733 467 1200	5-3, 19 FG 30 7-0, 2 FG 112 70 182	90 - M FGA 85 240 - ( FGA 202 131 333	PCT .353  CALIF PCT .554 .534 .547	3FG 7  FORNI 3FG 0 0 0	3FGA 30 (A 3FGA 0 0 0	PCT .233	FT 13 FT 86 54	FTA 17  FTA 122 77	PCT .765  PCT .705 .701	OR 3 OR 98 76	DR 23  DR 155 87	REB 26  REB 253 163	AST 40  AST 34 16	STL 14  STL 10 14 24	BLK 3  DECE BLK 29 17 46	TO 20  MBE TO 64 32 96	PF 25 R 16 PF 133 85 218	1984 PTS 80 . 1980 PTS 310 194 504
DANIEL HOI         Year       G       G         2006-07       14       4         GABRIEL HU         Year       G       G         2008-09       35       27         2009-10       28       3         TOT       63       30         Boo Jackson	RTON - (8 MIN 305 SHIP) - (8 MIN 705 SHIP) - (8 MIN	FG 30  7-0, 2  FG 112  70  182	90 - M FGA 85 240 - C FGA 202 131 333	PCT .353  CALIF PCT .554 .534 .547	3FG 7  FORNI 3FG 0 0 0  MICH	3FGA 30 (A 3FGA 0 0 0	PCT .233	FT 13 FT 86 54 140	FTA 17 FTA 122 77 199	PCT .765 PCT .705 .701 .704	OR 3 OR 98 76 174	DR 23  DR 155 87 242	REB 26  REB 253 163 416	AST 40  AST 34 16 50	STL 14  STL 10 14 24	BLK 3  DECE BLK 29 17 46  DECE	TO 20  MBE TO 64 32 96	PF 25 R 16 PF 133 85 218 R 16	1984 PTS 80 1980 PTS 310 194 504
DANIEL HOI         Year       G       G         2006-07       14       4         GABRIEL HU         Year       G       G         2008-09       35       27         2009-10       28       3         TOT       63       30         BOO JACKSOT         Year       G       G	RTON - (8 MIN 305 SHIP) - (8 MIN 733 467 1200 SHIP) - (8 MIN 73 SHIP) - (8 MIN 73 SHIP) - (8 MIN 74 SH	FG 30  7-0, 2  FG 112  70  182  225 -	90 - M FGA 85 240 - ( FGA 202 131 333 EAST FGA	PCT .554 .547 .547 PCT	3FG 7  FORNI 3FG 0 0 0  MICH 3FG	3FGA 30 A 3FGA 0 0 0 0 HIGAN 3FGA	PCT .233 PCT PCT	FT 13  FT 86 54 140  FT	FTA 17  FTA 122 77 199  FTA	PCT .765  PCT .705 .701 .704	OR 3 OR 98 76 174	DR 23  DR 155 87 242	REB 26  REB 253 163 416	AST 40  AST 34 16 50  AST	STL 14  STL 10 14 24  STL	BLK 3  DECE BLK 29 17 46  DECE BLK	TO 20  MBE TO 64 32 96  MBE TO	PF 133 85 218 R 16 PF	1984 PTS 80 1980 PTS 310 194 504 1981 PTS
DANIEL HOI         Year       G       G         2006-07       14       4         GABRIEL HU         Year       G       G         2008-09       35       27         2009-10       28       3         TOT       63       30         Boo Jackson	RTON - (8 MIN 305 SHIP) - (8 MIN 705 SHIP) - (8 MIN	FG 30  7-0, 2  FG 112  70  182	90 - M FGA 85 240 - C FGA 202 131 333	PCT .353  CALIF PCT .554 .534 .547	3FG 7  FORNI 3FG 0 0 0  MICH	3FGA 30 IA 3FGA 0 0 0 0 HIGAN 3FGA	PCT .233	FT 13 FT 86 54 140	FTA 17 FTA 122 77 199	PCT .765 PCT .705 .701 .704	OR 3 OR 98 76 174	DR 23  DR 155 87 242	REB 26  REB 253 163 416	AST 40  AST 34 16 50	STL 14  STL 10 14 24	BLK 3  DECE BLK 29 17 46  DECE	TO 20  MBE TO 64 32 96	PF 25 R 16 PF 133 85 218 R 16	1984 PTS 80 1980 PTS 310 194 504
DANIEL HOI           Year         G         G           2006-07         14         4           GABRIEL HU           Year         G         G           2008-09         35         27           2009-10         28         3           TOT         63         30           BOO JACKSOI           Year         G         G           2009-10         8         0	RTON - 6 8 MIN 305 GHES - 8 MIN 733 467 1200 N - 6-9, 8 MIN 185	FG 30  7-0, 2  FG 112  70  182  225 -  FG 39	90 - N FGA 85 240 - C FGA 202 131 333 EAST FGA 69	PCT .554 .547 .547 PCT .565	GAN   3FG   7	3FGA 30 3FGA 0 0 0 0 0 0 HIGAN 3FGA 0	PCT .233 PCT PCT	FT 13  FT 86 54 140  FT	FTA 17  FTA 122 77 199  FTA	PCT .765  PCT .705 .701 .704	OR 3 OR 98 76 174	DR 23  DR 155 87 242	REB 26  REB 253 163 416	AST 40  AST 34 16 50  AST	STL 14  STL 10 14 24  STL	BLK 3  DECE BLK 29 17 46  DECE BLK 29	MBE TO 64 32 96  MBE TO 11	PF 133 85 218 PF 17	1984 PTS 80 .1980 PTS 310 194 504 .1981 PTS 95
DANIEL HOI           Year         G         G           2006-07         14         4           GABRIEL HU           Year         G         G           2008-09         35         27           2009-10         28         3           TOT         63         30           BOO JACKSOT           Year         G         G           2009-10         8         0           JASPER JOHN	RTON - 6 8 MIN 305 GHES - 8 MIN 733 467 1200 N - 6-9, 8 MIN 185	5-3, 19 FG 30 7-0, 2 FG 112 70 182 225 - FG 39	90 - N FGA 85 240 - C FGA 202 131 333 EAST FGA 69	MICHI PCT .353 CALIF PCT .554 .534 .547 ERN PCT .565	GAN   3FG   7     3FG   0   0     0       MICH   3FG   0	3FGA 30  (A 3FGA 0 0 0 0 0 0 0 0 0 0 0 0 0 0 0 0 0 0 0	PCT .233 PCT	FT 13  FT 86 54 140  FT 17	FTA 17  FTA 122 77 199  FTA 36	PCT .765  PCT .705 .701 .704  PCT .472	OR 3 OR 98 76 174 OR 19	DR 23  DR 155 87 242  DR 18	REB 253 163 416 REB 37	AST 40  AST 34 16 50  AST 6	STL 14  STL 10 14 24  STL 4	BLK 3  DECE BLK 29 17 46  DECE BLK 22	MBE TO 64 32 96 TO 11	PF 133 85 218 R 16 PF 17 Y 21	1984 PTS 80 .1980 PTS 310 194 504 .1981 PTS 95
DANIEL HOI           Year         G         G           2006-07         14         4           GABRIEL HU           Year         G         G           2008-09         35         27           2009-10         28         3           TOT         63         30           BOO JACKSOI           Year         G         G           2009-10         8         0           JASPER JOHN           Year         G         G           JASPER JOHN           Year         G         G           G         G         G	RTON - 6 8 MIN 305 GHES - 6 8 MIN 733 467 1200 N - 6-9, 8 MIN 185 SON - 6 6 MIN	FG 30  7-0, 2  FG 112  70  182  225 -  FG 39  FG FG	90 - N FGA 85 240 - Q FGA 202 131 333 EAST FGA 69	MICHI PCT .353  CALIF PCT .554 .534 .547  ERN PCT .565  ELTA PCT	GAN   3FG   7	3FGA 30 1A 3FGA 0 0 0 0 0 1 4HGAN 3FGA 0 0 0 7EE 3FGA	PCT PCT - PCT - PCT	FT 13  FT 86 54 140  FT 17	FTA 17  FTA 122 77 199  FTA 36	PCT .765  PCT .705 .701 .704  PCT .472	OR 3 OR 98 76 174 OR 19	DR 23  DR 1555 87 242  DR 18	REB 253 163 416 REB 37	AST 40  AST 34 16 50  AST 6	STL 14  STL 10 14 24  STL 4	BLK 3  DECE BLK 29 17 46  DECE BLK 2	MBE TO 64 32 96  MBE TO 11  MA	PF 133 85 218 RR 16 PF 17 PF 17	1984 PTS 80 .1980 PTS 310 194 504 .1981 PTS 95 .1983 PTS
DANIEL HOI           Year         G         G           2006-07         14         4           GABRIEL HU           Year         G         G           2008-09         35         27           2009-10         28         3           TOT         63         30           BOO JACKSOT           Year         G         G           2009-10         8         0           JASPER JOHN	RTON - 6 8 MIN 305 GHES - 6 8 MIN 733 467 1200 N - 6-9, 8 MIN 185 SON - 6 6 MIN	5-3, 19 FG 30 7-0, 2 FG 112 70 182 225 - FG 39	90 - N FGA 85 240 - C FGA 202 131 333 EAST FGA 69	MICHI PCT .353  CALIF PCT .554 .534 .547  ERN PCT .565  ELTA PCT	GAN   3FG   7     3FG   0   0     0       MICH   3FG   0	3FGA 30 1A 3FGA 0 0 0 0 0 1 4HGAN 3FGA 0 0 0 7EE 3FGA	PCT .233 PCT	FT 13  FT 86 54 140  FT 17	FTA 17  FTA 122 77 199  FTA 36	PCT .765  PCT .705 .701 .704  PCT .472	OR 3 OR 98 76 174 OR 19	DR 23  DR 1555 87 242  DR 18	REB 253 163 416 REB 37	AST 40  AST 34 16 50  AST 6	STL 14  STL 10 14 24  STL 4	BLK 3  DECE BLK 29 17 46  DECE BLK 22	MBE TO 64 32 96  MBE TO 11  MA	PF 133 85 218 R 16 PF 17 Y 21	1984 PTS 80 .1980 PTS 310 194 504 .1981 PTS 95 .1983 PTS
DANIEL HOI           Year         G         G           2006-07         14         4           GABRIEL HU           Year         G         G           2008-09         35         27           2009-10         28         3           TOT         63         30           BOO JACKSO!           Year         G         G           2009-10         8         0           JASPER JOHN           Year         G         G           2008-09         4         4	RTON - 6 8 MIN 305 GHES - 8 MIN 733 467 1200 N - 6-9, 8 MIN 185 SON - 6 8 MIN 185	FG 30 7-0, 2 FG 112 70 182 FG 39 FG 18	90 - N FGA 85 240 - C FGA 202 131 333 EAST FGA 69 FGA 51	MICHI .353  CALIF .554 .547  ERN PCT .565  ELTA PCT .353	GAN   3FG   7	3FGA 30 3FGA 0 0 0 0 0 0 0 0 0 0 0 0 0 0 0 0 0 0 0	PCT PCT .250	FT 13  FT 86 54 140  FT 17	FTA 17  FTA 122 77 199  FTA 36	PCT .765  PCT .705 .701 .704  PCT .472	OR 3 OR 98 76 174 OR 19	DR 23  DR 1555 87 242  DR 18	REB 253 163 416 REB 37	AST 40  AST 34 16 50  AST 6	STIL 14  1 STIL 10 14 24  1 STIL 4  STIL 9	BLK 3  DECE BLK 29 17 46  DECE BLK 2 BLK 3	MBE TO 64 32 96  MBE TO 11  MA	PF 133 85 218 PF 17 PF 16	1984 PTS 80 .1980 PTS 310 194 504 .1981 PTS 95 .1983 PTS 45
DANIEL HOI           Year         G         G           2006-07         14         4           GABRIEL HU           Year         G         G           2008-09         35         27           2009-10         28         3           TOT         63         30           BOO JACKSOI           Year         G         G           2009-10         8         0           JASPER JOHN           Year         G         G           2008-09         4         4           KEVIN JOHN	RTON - (6 MIN 305)  GHES - 6 MIN 733 467 1200  N - 6-9, 6 MIN 185  SON - 6 MIN 123	5-3, 1' FG 30	90 - M FGA 85 240 - Q FGA 202 131 333 EAST FGA 69 75 - D FGA 51	PCT .353  CALIF PCT .554 .534 .547  ERN PCT .565  ELTA PCT .353	STAT   3FG   2   2   2   2   2   3   3   4   3   4   3   4   4   4   4	3FGA 30  (A 3FGA 0 0 0 0 0 0 0 0 0 0 0 0 0 0 0 0 0 0 0	PCT PCT PCT - 250	FT 13  FT 86 54 140  FT 17	FTA 17 17 199 FTA 36 FTA 9	PCT .765  PCT .705 .701 .704  PCT .472  PCT .778	OR 3 OR 98 76 174 OR 19	DR 23  DR 155 87 242  DR 18	REB 253 163 416 REB 37 REB 24	AST 40  AST 34 16 50  AST 6	STIL 14  STIL 10 14 24  STIL 4  STIL 9	BLK 3  DECE BLK 29 17 46  DECE BLK 2  BLK 3	MBE TO 64 32 96 TO 11 MA TO 10	PF 133 85 218 PF 17 PF 16 PF 16 PF 16 PF 16 PF 16 PF 17 PF 16 PF 17 PF 16 PF 16 PF 17 PF 16 PF 1	1984 PTS 80 1980 PTS 310 194 504 1981 PTS 95 1983 PTS 45
DANIEL HOI           Year         G         G           2006-07         14         4           GABRIEL HU           Year         G         G           2008-09         35         27           2009-10         28         3           TOT         63         30           BOO JACKSO!           Year         G         G           2009-10         8         0           JASPER JOHN           Year         G         G           2008-09         4         4           KEVIN JOHN           Year         G         G           G         G         G	RTON - (6) S MIN 305  GHES - S MIN 733 467 1200  N - 6-9, S MIN 185  SON - 6 S MIN 123  SON - 6 MIN 123	6-3, 1' FG 30   7-0, 2 FG 112   70   182   225 - FG 39   -8, 27 FG 18   -8, 21 FG	90 - N FGA 85 240 - C FGA 202 131 333 EAST FGA 69 75 - D FGA 51	PCT .353  CALIF PCT .554 .534 .547  ERN PCT .565  ELTA PCT .353	GAN   3FG   7	3FGA 30 3FGA 0 0 0 0 0 0 0 0 0 0 0 0 0 0 0 0 0 0 0	PCT PCT .250	FT 13 FT 140 FT 7	FTA 17 199 FTA 36 FTA 9	PCT .765  PCT .705 .701 .704  PCT .472  PCT .778	OR 3 OR 98 76 174 OR 19 OR 8	DR 23  DR 155 87 242  DR 18  DR 16	REB 253 163 416 REB 37 REB 24 REB	AST 40  AST 34 16 50  AST 6  AST 13	STIL 14  STIL 10 14 24  STIL 4  STIL 9	BLK 3  DECE BLK 29 17 46  DECE BLK 2  BLK 3  FEBR BLK 3	MBE TO 20 MBE TO 32 96 MBE TO 11 MA TO 10	PF 16	1984 PTS 80 .1980 PTS 310 194 504 .1981 PTS 95 .1983 PTS 45 .1980 PTS
DANIEL HOI           Year         G         G           2006-07         14         4           GABRIEL HU           Year         G         G           2008-09         35         27           2009-10         28         3           TOT         63         30           BOO JACKSOI           Year         G         G           2009-10         8         0           JASPER JOHN           Year         G         G           2008-09         4         4           KEVIN JOHN	RTON - (6 MIN 305)  GHES - 6 MIN 733 467 1200  N - 6-9, 6 MIN 185  SON - 6 MIN 123	6-3, 1' FG 30   7-0, 2 FG 112   70   182   225 - FG 39   -8, 27 FG 18   -8, 21 FG	90 - M FGA 85 240 - Q FGA 202 131 333 EAST FGA 69 75 - D FGA 51	PCT .353  CALIF PCT .554 .534 .547  ERN PCT .565  ELTA PCT .353	STAT   3FG   2   2   2   2   2   3   3   4   3   4   3   4   4   4   4	3FGA 30 3FGA 0 0 0 0 0 0 0 0 0 0 0 0 0 0 0 0 0 0 0	PCT PCT .250	FT 13 FT 140 FT 7	FTA 17 17 199 FTA 36 FTA 9	PCT .765  PCT .705 .701 .704  PCT .472  PCT .778	OR 3 OR 98 76 174 OR 19 OR 8	DR 23  DR 155 87 242  DR 18	REB 253 163 416 REB 37 REB 24	AST 40  AST 34 16 50  AST 6	STIL 14  STIL 10 14 24  STIL 4  STIL 9	BLK 3  DECE BLK 29 17 46  DECE BLK 2  BLK 3	MBE TO 64 32 96 TO 11 MA TO 10	PF 16	1984 PTS 80 1980 PTS 310 194 504 1981 PTS 95 1983 PTS 45
DANIEL HOI           Year         G         G           2006-07         14         4           GABRIEL HU           Year         G         G           2008-09         35         27           2009-10         28         3           TOT         63         30           BOO JACKSO!           Year         G         G           2009-10         8         0           JASPER JOHN           Year         G         G           2008-09         4         4           KEVIN JOHN           Year         G         G           G         G         G	RTON - (	5-3, 1' FG 30 FG 112 70 182 225 - FG 39 -8, 27 FG 18 +8, 21 FG 44 , 185	90 - M FGA 85 240 - C FGA 202 131 333 EAST FGA 69 75 - D FGA 51 0 - UI FGA 85	## PCT .353  ERN PCT .353  ELTA PCT .353  **PCT .353  **PCT .353  **PCT .353  **PCT .353	GAN 3FG 7 FORNI 3FG 0 0 MICH 3FG 2 CHARI 3FG 3	3FGA 30  A 3FGA 0 0 0 0  HIGAN 3FGA 0 0  TE 3FGA 8  OTTE 3FGA 11	PCT PCT PCT - 273	FT 13  FT 86 54 140  FT 7  FT 43	FTA 17 FTA 36 FTA 58	PCT .765  PCT .705 .701 .704  PCT .472  PCT .778	OR 3 OR 98 76 174 OR 19 OR 8	DR 23  DR 155 87 242  DR 18  DR 16  DR 21	REB 253 163 416 REB 37 REB 24 REB 38	AST 40  AST 34 16 50  AST 6  AST 27	STIL 14  1 STIL 10 14 24  STIL 4  STIL 8	BLK 3  DECE BLK 29 17 46  DECE BLK 2  BLK 3  FEBR BLK 2	MBE TO 10 MBE TO 64 32 96 MBE TO 11 MA TO 10 CUAR TO 29 M	PF 133 85 218 PF 17 16 PF 16 PF 18 Y 21 PF 16 PF 18 Y 24 PF 39 PF 39	1984 PTS 80 1980 PTS 310 194 504 1981 PTS 95 1983 PTS 45 1980 PTS 134
DANIEL HOI           Year         G         G           2006-07         14         4           GABRIEL HU           Year         G         G           2008-09         35         27           2009-10         28         3           TOT         63         30           BOO JACKSO!           Year         G         G           2009-10         8         0           JASPER JOHN           Year         G         G           2008-09         4         4           KEVIN JOHN         Year         G         G           2006-07         16         3	RTON - (	5-3, 1' FG 30 FG 112 70 182 225 - FG 39 -8, 27 FG 18 +8, 21 FG 44 , 185	90 - M FGA 85 240 - C FGA 202 131 333 EAST FGA 69 75 - D FGA 51 0 - UI FGA 85	## PCT .353  ERN PCT .353  ELTA PCT .353  **PCT .353  **PCT .353  **PCT .353  **PCT .353	GAN 3FG 7 FORNI 3FG 0 0 MICH 3FG 2 CHARI 3FG 3	3FGA 30 3FGA 0 0 0 0 0 0 0 0 0 0 0 0 0 0 0 0 0 0 0	PCT PCT PCT - 273	FT 13  FT 86 54 140  FT 7  FT 43	FTA 17 FTA 36 FTA 58	PCT .765  PCT .705 .701 .704  PCT .472  PCT .778	OR 3 OR 98 76 174 OR 19 OR 8	DR 23  DR 155 87 242  DR 18  DR 16  DR 21	REB 253 163 416 REB 37 REB 24 REB 38	AST 40  AST 34 16 50  AST 6  AST 27	STIL 14  1 STIL 10 14 24  STIL 4  STIL 8	BLK 3  DECE BLK 29 17 46  DECE BLK 2  BLK 3  FEBR BLK 2	MBE TO 10 MBE TO 64 32 96 MBE TO 11 MA TO 10 CUAR TO 29 M	PF 133 85 218 PF 17 16 PF 16 PF 18 Y 21 PF 16 PF 18 Y 24 PF 39 PF 39	1984 PTS 80 1980 PTS 310 194 504 1981 PTS 95 1983 PTS 45 1980 PTS 134
DANIEL HOI           Year         G         G           2006-07         14         4           GABRIEL HU           Year         G         G           2008-09         35         27           2009-10         28         3           TOT         63         30           BOO JACKSO!           Year         G         G           2009-10         8         0           JASPER JOHN           Year         G         G           2008-09         4         4           KEVIN JOHN           Year         G         G           2006-07         16         3           ANDRE JOSE	RTON - (6) S MIN 305 GHES - 5 MIN 733 467 1200 N - 6-9, 5 MIN 185 GON - 6 5 MIN 123 SON - 6 6 MIN 291 PH - 6-3 6 MIN 291	5-3, 1' FG 30 7-0, 2 FG 112 70 182 225 - FG 39 -8, 27 FG 18 -8, 21 FG 44 , 185 FG	90 - M FGA 85 240 - C FGA 202 131 333 EAST FGA 69 75 - D FGA 51 0 - UI FGA 85	## PCT .554 .554 PCT .555 PCT .518 PCT .518 PCT .518	GAN 3FG 7 FORNI 3FG 0 0 MICH 3FG 2 CHARI 3FG 3	3FGA 30  A 3FGA 0 0 0 0 0 0 0 0 0 0 0 0 0 0 0 0 0 0 0	PCT PCT PCT - 273	FT 13 FT 17 FT 43 FT	FTA 17 17 199 FTA 36 FTA 58 FTA	PCT .765  PCT .705 .701 .704  PCT .472  PCT .778	OR 3 OR 98 76 174 OR 19 OR 8 OR 17	DR 23  DR 155 87 242  DR 18  DR 16  DR 16  DR 21	REB 253 163 416 REB 37 REB 24 REB 38	AST 40  AST 34 16 50  AST 6  AST 27	STIL 14  1 STIL 10 14 24  STIL 4  STIL 8	BLK 3  DECE BLK 29 17 46  DECE BLK 2  BLK 3  FEBR BLK 2	MBE TO 10 MBE TO 11 MA TO 10 UAR TO 29 M TO	PF 133 85 218 PF 17 16 PF 16 PF 18 Y 21 PF 16 PF 18 Y 24 PF 39 PF 39	1984 PTS 80 1980 PTS 310 194 504 1981 PTS 45 1983 PTS 45 1980 PTS 134



Coby Karl -	6-5, 215	5 - Bo	DISE S	TATE	Ξ											M	ARC	н 6,	1983
Year G GS	MIN	FG	FGA	PCT	3FG	3FGA	PCT	FT	FTA	PCT	OR	DR	REB	AST	STL	BLK	ТО	PF	PTS
2007-08 17 17	638	94	209	.450	44	107	.411	65	78	.833	13	80	93	72	18	6	48	48	297
STEPHANE L	ASME - (	6-8, 2	15 - N	AASS/	ACHU	SETTS									1	DECE	MBE	R 17	, 1982
Year G GS	MIN	FG	FGA	PCT	3FG	3FGA	PCT	FT	FTA	PCT	OR	DR	REB	AST	STL	BLK	ТО	PF	PTS
2007-08 37 14	1070	139	268	.519	0	0	-	113	149	.758	118	158	276	48	38	97	64	106	391
NICK LEWIS -	6-10, 2	<u> 35 - S</u>	SAN D	)IEGC	)											Α	PRI	L 20,	1983
Year G GS	MIN	FG	FGA	PCT	3FG	3FGA	PCT	FT	FTA	PCT	OR	DR	REB	AST	STL	BLK	TO	PF	PTS
2006-07 19 2	462	52	128	.406	5	19	.263	35	48	.729	34	61	95	16	5	12	29	51	144
LONGAR LON																			<u> 1983</u>
Year G GS						3FGA			FTA						STL	BLK		PF	PTS
2008-09 14 2	312	39	81	.481	0	0	-	31	49	.633	25	62	87	14	5	19	19	44	109
2009-10 7 3	144	20	48	.417		0	-	7 38	11	.636	12	28	40	3	1	9	9	17	<u>47</u>
TOT 21 5	456	59	129	.457	U	Ü	-	38	60	.633	37	90	127	17	6	28	28	61	156
JACKIE MANU	IEL - 6-4	5 190	) - No	) PTH	CARC	OI INIA										M	ARCE	1 20	1983
Year G GS						3FGA	РСТ	FT	FTA	РСТ	OR	DR	REB	AST	STL	BLK			PTS
2006-07 46 44			427	.417		25	.240	76	126	.603	45		176	84	49	18		127	
														•					
CHET MASON	N - 6-4, 1	184 -	MIAN	11 <b>(O</b> )	HIO)											A	PRI	L 25,	1981
Year G GS						3FGA	PCT	FΤ	FTA	PCT	OR	DR	REB	AST	STL	BLK	ТО	PF	PTS
2006-07 45 1	931	128	270	.474	2	12	.167	82	117	.701	77	86	163	72	35	12	66	83	340
JELANI MCC	OY - 6-10																EMBI	<u> ∃R 6,</u>	<u>, 1977</u>
Year G GS	MIN	EC.	EC A	DOT	arco	AEC A	DOT	CT	TOTAL A	DOT	0.0	DD	TOTAL	A COTT	CTT	DT IZ	TO	DE	DTC
						3FGA								AS1				PF	PTS
2007-08 36 25	1090		253	.688		3FGA 1		55	108	.509	75		283	AS1 118	27	74	92		403
	1090	174	253	.688	0	1									27	74	92	105	403
JEREMEE MO	1090	174 <b>- 6-1</b> 1	253 1 <b>, 215</b>	.688 - <b>Ho</b>	0 <b>USTO</b>	1 <b>N</b>	.000	55	108	.509	75	208	283	118	27 I	74 <b>Nove</b>	92 <b>MBE</b>	105 E <b>R 17</b>	403 <b>7, 1981</b>
<b>JEREMEE M</b> C Year G GS	1090 GUIRE MIN	174 <b>- 6-1</b> 1 FG	253 L <b>, 215</b> FGA	.688 - <b>Ho</b> PCT	0 <b>USTO</b> 3FG	1 <u>N</u> 3FGA	.000 PCT	55 FT	108 FTA	.509 PCT	75 OR	208 DR	283 REB	118 AST	27 STL	74 <b>Nove</b> Blk	92 <b>MBE</b> TO	105 E <b>R 17</b> PF	403 7 <b>, 1981</b> PTS
JEREMEE MO	1090	174 <b>- 6-1</b> 1	253 1 <b>, 215</b>	.688 - <b>Ho</b>	0 <b>USTO</b> 3FG	1 <b>N</b>	.000	55	108	.509	75	208	283	118	27 I	74 <b>Nove</b>	92 <b>MBE</b>	105 E <b>R 17</b>	403 <b>7, 1981</b>
JEREMEE         MC           Year         G         GS           2006-07         6         0	1090 GUIRE : MIN 49	174 - <b>6-1</b> 1 FG 4	253 1, 215 FGA 9	.688 - <b>HO</b> PCT .444	0 <u>USTO</u> 3FG 0	1 N 3FGA 0	.000 PCT -	55 FT	108 FTA	.509 PCT	75 OR	208 DR	283 REB	118 AST	27 STL	74 Nove BLK 3	92 MBE TO 6	105 E <b>R 17</b> PF 9	403 7, 1981 PTS 10
JEREMEE MO           Year         G         GS           2006-07         6         0   LAWRENCE M	1090  GUIRE  MIN  49  MCKENZ	174 - <b>6-1</b> 1 FG 4	253 <b>FGA</b> 9	.688 - <b>HO</b> PCT .444 <b>90 - N</b>	0 <u>USTO</u> 3FG 0 <u>MINN</u>	1 N 3FGA 0 ESOTA	.000 PCT -	55 FT 2	108 FTA 4	.509 PCT .500	75 OR 4	208 DR 10	283 REB 14	118 AST 3	27 STL 1	74 <b>Nove</b> BLK 3	92 MBE TO 6	105 ER 17 PF 9 L 29,	403 7, 1981 PTS 10 1985
JEREWE BOOK         Year       G       GS         2006-07       6       0         LAWRENCE N         Year       G       GS	1090  GUIRE  MIN  49  MCKENZ  MIN	174  - 6-11 FG 4  ZIE - FG	253 FGA 9 6-2, 1 FGA	.688 - <b>HO</b> PCT .444	0 <b>USTO</b> 3FG 0 <b>MINN</b> 3FG	1 N 3FGA 0 ESOTA 3FGA	PCT -	55 FT 2	108 FTA 4 FTA	.509 PCT .500 PCT	75 OR 4	208 DR 10 DR	REB 14	AST 3	27 STL 1 STL	74 NOVE BLK 3 BLK	92  MBE TO 6	105  ER 17  PF 9  L 29, PF	403  7, 1981  PTS 10  1985  PTS
JEREMEE MO           Year         G         GS           2006-07         6         0   LAWRENCE M	1090  GUIRE  MIN  49  MCKENZ	174 - <b>6-1</b> 1 FG 4	253 <b>FGA</b> 9	.688 - <b>HO</b> PCT .444 <b>90 - N</b>	0 <u>USTO</u> 3FG 0 <u>MINN</u>	1 N 3FGA 0 ESOTA	.000 PCT -	55 FT 2	108 FTA 4	.509 PCT .500	75 OR 4 OR 2	208 DR 10	283 REB 14	118 AST 3	27 STL 1	74 <b>Nove</b> BLK 3	92 MBE TO 6	105 ER 17 PF 9 L 29,	403 7, 1981 PTS 10 1985 PTS 35
JEREMEE MC         Year       G       GS         2006-07       6       0         LAWRENCE N         Year       G       GS         2008-09       10       1	1090  CGUIRE  MIN  49  MCKENZ  MIN  135	174  - 6-11 FG 4  ZIE - FG 14	253 FGA 9 6-2, 1 FGA 38	.688 - HO PCT .444  90 - N PCT .368	0 <b>USTO</b> 3FG 0 <b>MINN</b> 3FG 4	1 N 3FGA 0 ESOTA 3FGA 13	.000 PCT - PCT .308	55 FT 2 FT 3	108 FTA 4 FTA 6	.509 PCT .500 PCT .500	75 OR 4 OR 2	DR 10 DR 7	REB 14 REB 9	AST 3 AST 21	27 STL 1 STL 2	74 NOVE BLK 3 BLK 0	92  MBE TO 6  APRI TO 11	105 PF 9 L 29, PF 13	403 7, 1981 PTS 10 , 1985 PTS
JEREMEE MC         Year       G       GS         2006-07       6       0         LAWRENCE N         Year       G       GS         2008-09       10       1         2009-10       10       0	1090  GUIRE  MIN  49  MCKENZ  MIN  135  172	174  - 6-11 FG 4  ZIE - FG 14 16	253 FGA 9 6-2, 1 FGA 38 42	.688  - HO PCT .444  90 - N PCT .368 .381	0 <b>USTO</b> 3FG 0 <b>MINN</b> 3FG 4 7	1 N 3FGA 0 ESOTA 3FGA 13 17	.000 PCT - PCT .308 .412	55 FT 2 FT 3	FTA 4  FTA 6 4	.509 PCT .500 PCT .500 1.000	75 OR 4 OR 2 4	DR 10 DR 7 13	REB 14  REB 9 17	AST 3  AST 21 16	27 STL 1 STL 2 4	74  NOVE BLK 3  BLK 0 2	92  MBE TO 6  APRIL TO 11 18	105 PF 9 L <b>29,</b> PF 13	403 7, 1981 PTS 10 1985 PTS 35 43
JEREMEE MC         Year       G       GS         2006-07       6       0         LAWRENCE N         Year       G       GS         2008-09       10       1         2009-10       10       0	1090 EGUIRE 5 MIN 49 MCKENZ 6 MIN 135 172 307	174  - 6-11 FG 4  ZIE - FG 14 16 30  6-4, 2	253  1, 215  FGA 9  6-2, 1  FGA 38 42 80  10 - F	.688  - Ho PCT .444  90 - N PCT .368 .381 .375	0 USTO 3FG 0 MINN 3FG 4 7 11	1 N 3FGA 0 ESOTA 3FGA 13 17 30	PCT - 308 .412 .367	FT 2 FT 3 4 7	FTA 4  FTA 6 4 10	.509 PCT .500 PCT .500 1.000	75 OR 4 OR 2 4 6	DR 10  DR 7 13 20	REB 14  REB 9 17 26	AST 3  AST 21 16 37	27 STL 1 STL 2 4 6	74  NOVE BLK 3  BLK 0 2 2	92 MBE TO 6 APRII TO 11 18 29	105 PF 9 L 29, PF 13 11	403 7, 1981 PTS 10 1985 PTS 35 43
JEREMEE MC         Year       G       GS         2006-07       6       0         LAWRENCE M         Year       G       GS         2008-09       10       1         2009-10       10       0         TOT       20       1         JASON MCKR         Year       G       GS	1090 CGUIRE MIN 49 CKENZ MIN 135 172 307	174  - 6-11 FG 4  ZIE - FG 14 16 30  5-4, 2 FG	253  1, 215  FGA 9  6-2, 1  FGA 38 42 80  10 - F	.688  - HO PCT .444  90 - N PCT .368 .381 .375  RICE PCT	0 USTO 3FG 0 MINN 3FG 4 7 11	1 N 3FGA 0 ESOTA 3FGA 13 17	.000 PCT - PCT .308 .412 .367	55 FT 2 FT 3 4 7 FT	FTA 4  FTA 6 4 10	.509 PCT .500 PCT .500 1.000 .700	75 OR 4 OR 2 4 6	DR 10 DR 7 13 20 DR	REB 14  REB 9 17 26	AST 3  AST 21 16 37	27 STL 1 STL 2 4 6	PART PART PART PART PART PART PART PART	92  MBF TO 6  APRI TO 11 18 29  UGU: TO	105 PF 9 L 29, PF 13 11 24 ST 9,	403 <b>7, 1981</b> PTS 10 <b>1985</b> PTS 35 43 78
JEREMEE MC         Year       G       GS         2006-07       6       0         LAWRENCE N         Year       G       GS         2008-09       10       1         2009-10       10       0         TOT       20       1	1090 CGUIRE MIN 49 CKENZ MIN 135 172 307	174  - 6-11 FG 4  ZIE - FG 14 16 30  6-4, 2	253  1, 215  FGA 9  6-2, 1  FGA 38 42 80  10 - F	.688  - Ho PCT .444  90 - N PCT .368 .381 .375	0 USTO 3FG 0 MINN 3FG 4 7 11	1 N 3FGA 0 ESOTA 3FGA 13 17 30	PCT - 308 .412 .367	55 FT 2 FT 3 4 7 FT	FTA 4  FTA 6 4 10	.509 PCT .500 PCT .500 1.000	75 OR 4 OR 2 4 6	DR 10  DR 7 13 20	REB 14  REB 9 17 26	AST 3  AST 21 16 37	27 STL 1 STL 2 4 6	74  NOVE BLK 3  BLK 0 2 2	92  MBE TO 6  APRIL TO 11 18 29	105 PF 9 L 29, PF 13 11 24 ST 9,	403 <b>7, 1981</b> PTS 10 <b>1985</b> PTS 35 43 78
JEREMEE MC         Year       G       GS         2006-07       6       0         LAWRENCE N         Year       G       GS         2008-09       10       1         2009-10       10       0         TOT       20       1         JASON MCKR         Year       G       GS         2006-07       7       0	1090  GUIRE  MIN  49  MCKENZ  MIN  135  172  307  METH - C  MIN  94	174  - 6-11 FG 4  ZIE - FG 14 16 30  5-4, 2 FG 8	253 FGA 9 6-2, 1 FGA 38 42 80 10 - F FGA 23	.688  - HO PCT .444  90 - N PCT .368 .381 .375  RICE PCT .348	0 USTO 3FG 0 MINN 3FG 4 7 11	1 N 3FGA 0 ESOTA 3FGA 13 17 30	PCT - 308 .412 .367	55 FT 2 FT 3 4 7 FT 5	FTA 4 FTA 6 4 10 FTA	.509 PCT .500 PCT .500 1.000 .700	75 OR 4 OR 2 4 6	DR 10 DR 7 13 20 DR	283  REB 14  REB 9 17 26  REB	AST 3  AST 21 16 37  AST	27 STL 1 STL 2 4 6	74  NOVE BLK 3  BLK 0 2 2  BLK 2	92  MBE TO 6  APRIL 10 11 18 29  UGU: TO 7	105 PF 9 L 29, PF 13 11 24 ST 9, PF 7	403 <b>7, 1981</b> PTS 10 <b>1985</b> PTS 35 43 78 <b>1983</b> PTS 22
JEREMEE MC         Year       G       GS         2006-07       6       0         LAWRENCE M         Year       G       GS         2008-09       10       1         2009-10       10       0         TOT       20       1         JASON MCKR         Year       G       GS         2006-07       7       0	1090  GUIRE  MIN  49  MCKENZ  MIN  135  172  307  METH - C  MIN  94	FG 14 16 30 5-4, 2 FG 8	253 FGA 9 6-2, 1 FGA 38 42 80 10 - F FGA 23	.688 PCT .444 PCT .368 .381 .375 RICE PCT .348 - LOU	0 USTO 3FG 0 MINN 3FG 4 7 11 3FG 1	1 N 3FGA 0 ESOTA 3FGA 13 17 30	PCT - 308 412 .367 PCT .500	55 FT 2 FT 3 4 7 FT 5	FTA 4  FTA 6 4 10  FTA 5	.509 PCT .500 PCT .500 1.000 .700 PCT 1.000	75 OR 4 OR 2 4 6 OR 3	DR 10  DR 7 13 20  DR 12	REB 9 17 26 REB 15	AST 3  AST 21 16 37  AST 10	STL 1  STL 2 4 6	74  NOVE BLK 3  BLK 0 2 2  AT  BLK 2	92  MBE TO 6  APRIL 10 11 18 29  TO 7	105 PF 9  L 29, PF 13 11 24  ST 9, PF 7	403 7, 1981 PTS 10 1985 PTS 35 43 78 1983 PTS 22 , 1982
JEREMEE MC           Year         G         GS           2006-07         6         0           LAWRENCE M           Year         G         GS           2008-09         1         1         0           TOT         20         1         1           JASON MCKR         Year         G         GS           2006-07         7         0         0           DWAYNE MT         Year         G         GS           Year         G         GS         GS	1090  GUIRE  MIN  49  MCKENZ  MIN  135  172  307  METH - (  MIN  94  CCHELL  MIN	FG 14 16 30 FG 8 FG FG FG FG	253 I, 215 FGA 9 6-2, 1 FGA 38 42 80 IO - F FGA 23 , 210 FGA	.688 PCT .444 PCT .368 .381 .375 RICE PCT .348 - LOU	0 USTO 3FG 0 MINN 3FG 4 7 11 3FG 1 UISIAN 3FG	1 N 3FGA 0 ESOTA 3FGA 13 17 30 3FGA 2 NA-LAI 3FGA	PCT - 308 412 .367 PCT .500 PCT .500	FT 2 FT 5 FT 5 FT FT	FTA 4  FTA 6 4 10  FTA 5	.509 PCT .500 1.000 .700 PCT 1.000	75 OR 4 OR 2 4 6 OR 3	DR 7 13 20 DR 12 DR	REB 14  REB 9 17 26  REB 15	AST 3  AST 21 16 37  AST 10	27 STL 1 STL 2 4 6 STL 4	NOVE BLK BLK 0 2 2 BLK 2 BLK 2	92  MBE TO 6  APRIL 11 18 29  UGUS TO 7	105 ER 17 PF 9 L 29, PF 13 11 24 ST 9, PF 7	403 <b>7, 1981</b> PTS 10 <b>1985</b> PTS 35 43 78 <b>1983</b> PTS 22 <b>1982</b> PTS
JEREMEE MC         Year       G       GS         2006-07       6       0         LAWRENCE M         Year       G       GS         2008-09       10       1         2009-10       10       0         TOT       20       1         JASON MCKR         Year       G       GS         2006-07       7       0	1090  GUIRE  MIN  49  MCKENZ  MIN  135  172  307  METH - C  MIN  94	FG 14 16 30 FG 8 FG FG FG FG	253 I, 215 FGA 9 6-2, 1 FGA 38 42 80 IO - F FGA 23 , 210 FGA	.688 PCT .444 PCT .368 .381 .375 RICE PCT .348 - LOU	0 USTO 3FG 0 MINN 3FG 4 7 11 3FG 1 UISIAN 3FG	1 N 3FGA 0 ESOTA 3FGA 13 17 30	PCT - 308 412 .367 PCT .500 PCT .500	FT 2 FT 5 FT 5 FT FT	FTA 4  FTA 6 4 10  FTA 5	.509 PCT .500 1.000 .700 PCT 1.000	75 OR 4 OR 2 4 6 OR 3	DR 7 13 20 DR 12 DR	REB 14  REB 9 17 26  REB 15	AST 3  AST 21 16 37  AST 10	27 STL 1 STL 2 4 6 STL 4	NOVE BLK BLK 0 2 2 BLK 2 BLK 2	92  MBE TO 6  APRIL 11 18 29  UGUS TO 7	105 ER 17 PF 9 L 29, PF 13 11 24 ST 9, PF 7	403 <b>7, 1981</b> PTS 10 <b>1985</b> PTS 35 43 78 <b>1983</b> PTS 22 <b>1982</b> PTS
JEREMEE MC         Year       G       GS         2006-07       6       0         LAWRENCE M         Year       G       GS         2008-09       10       1         2009-10       10       0         TOT       20       1         JASON MCKR         Year       G       GS         2006-07       7       0         DWAYNE MC         Year       G       GS         2008-09       49       49	1090  GUIRE  MIN  49  MCKENZ  MIN  135  172  307  METH - C  MIN  94  CCHELL  MIN  1929	174  - 6-11 FG 4  - FG 14 - 16 - 30  - 6-4, 2 FG 8  - 6-5 FG 321	253 I, 215 FGA 9 6-2, 1 FGA 38 42 80 10 - F FGA 23 , 210 FGA 624	.688 - HO PCT .444 - 444 - 90 - N PCT .368 .381 .375 - 375 - CICE PCT .348 - LOU PCT .514	0 USTO 3FG 0 MINN 3FG 4 7 11 3FG 1 JISIAN 3FG 15	1 N 3FGA 0 ESOTA 3FGA 13 17 30 3FGA 2 NA-LAI 3FGA	PCT - 308 412 .367 PCT .500 PCT .500	FT 2 FT 5 FT 5 FT FT	FTA 4  FTA 6 4 10  FTA 5	.509 PCT .500 1.000 .700 PCT 1.000	75 OR 4 OR 2 4 6 OR 3	DR 7 13 20 DR 12 DR	REB 14  REB 9 17 26  REB 15	AST 3  AST 21 16 37  AST 10	27 STL 1 STL 2 4 6 STL 4	74  NOVE BLK 3  BLK 0 2 2  ABLK 2  BLK 16	92  MBE TO 6  APRI TO 11 18 29  TO 7  GGUS TO 135	105 ER 17. PF 9 PF 13. 11. 24 ST 9, PF 7 T 24. PF 130	403 <b>7, 1981</b> PTS 10 <b>1985</b> PTS 35 43 78 <b>1983</b> PTS 22 <b>1982</b> PTS 909
JEREMEE MC         Year       G       GS         2006-07       6       0         LAWRENCE M         Year       G       GS         2008-09       10       1         2009-10       10       0         TOT       20       1         JASON MCKR         Year       G       GS         2006-07       7       0         DWAYNE MIT         Year       G       GS         2008-09       49       49         BRIAN MORE	1090  GUIRE  MIN  49  MCKENZ  MIN  135  172  307  METH - (  MIN  94  CCHELL  MIN  1929	174  - 6-11 FG 4  FG 14 16 30  - 6-4, 2 FG 8  - 6-5 FG 321	253 I, 215 FGA 9 6-2, 1 FGA 38 42 80 IO - F FGA 23 , 210 FGA 624	.688 - HO PCT .444 - 444 - 90 - N PCT .368 .381 .375 - CO PCT .348 - LOU PCT .514	0 USTO 3FG 0 MINN 3FG 4 7 11 3FG 1 JISIAN 3FG 15	1 N 3FGA 0 ESOTA 3FGA 13 17 30 3FGA 2 NA-LAI 3FGA 63	PCT - 308 .412 .367 PCT .500 PCT .238	FT 2  FT 3 4 7  FT 5  FTE FT 252	FTA 4  FTA 6 4 10  FTA 5	.509 PCT .500 1.000 .700 PCT 1.000 PCT 1.083	75 OR 4 OR 2 4 6 OR 3 OR 86	DR 7 13 20 DR 12 DR 252	REB 14  REB 9 17 26  REB 15  REB 338	AST 3  AST 21 16 37  AST 10  AST 210	STL 2 4 6 STL 4 STL 93	74  NOVE BLK 3  BLK 0 2 2  ABLK 2  BLK 16	92  MBE TO 6  APRIL 11 18 29  TO 7  GGUS TO 135	105  ER 17. PF 9  L 29, PF 13 11 24  ST 9, PF 7  T 24, PF 130	403 <b>7, 1981</b> PTS 10 <b>1985</b> PTS 35 43 78 <b>1983</b> PTS 22 <b>1982</b> PTS 909
JEREMEE MC           Year         G         GS           2006-07         6         0           LAWRENCE M         Year         G         GS           2008-09         10         1         2009-10         10         0           TOT         20         1         1         0         0         1         0         0         1         0         0         0         1         0         0         0         1         0         0         0         1         0 <td>1090  GUIRE  MIN  49  MIN  135  172  307  IETH - (  MIN  94  FCHELL  MIN  1929  IISON - (  MIN  MIN</td> <td>174  - 6-11 FG 4  FG 14 16 30  6-4, 2 FG 8  - 6-5 FG 321 FG FG</td> <td>253  1, 215  FGA 9  6-2, 1  FGA 38 42 80  10 - F  FGA 23  - 210  FGA 624  92 - U  FGA</td> <td>.688 - HO PCT .444 - HO PCT .368 .381 .375 - LOU PCT .514 - LOU PCT .514</td> <td>0 USTO 3FG 0 MINN 3FG 4 7 11 3FG 1 JISIAN 3FG 15</td> <td>1 N 3FGA 0 ESOTA 3FGA 13 17 30 3FGA 2 NA-LAI 3FGA 63</td> <td>PCT - 308 .412 .367 - 500 PCT .238</td> <td>55 FT 2 FT 3 4 7 FT 5 FTE FT 252</td> <td>FTA 4  FTA 6 4 10  FTA 5  FTA 369</td> <td>PCT .500  PCT .500  1.000 .700  PCT 1.000  PCT .683</td> <td>75 OR 4 OR 2 4 6 OR 3 OR 86</td> <td>DR 10  DR 7 13 20  DR 12  DR 12  DR 12</td> <td>REB 14  REB 9 17 26  REB 15  REB 338</td> <td>AST 21 16 37 AST 210 AST 210</td> <td>27 STL 1 STL 2 4 6 STL 4 STL 93</td> <td>74  NOVE BLK 3  BLK 0 2 2  BLK 2  BLK 16  BLK</td> <td>92  MBE TO 6  APRI 11 18 29  TO 7  GGUS TO 135  JULX</td> <td>105  ER 17.  PF 9  L 29, PF 13 11 24  ST 9, PF 7  T 24, PF 130  Y 25, PF</td> <td>403 403 403 41981 PTS 10 1985 PTS 35 43 78 1983 PTS 22 1982 PTS 909</td>	1090  GUIRE  MIN  49  MIN  135  172  307  IETH - (  MIN  94  FCHELL  MIN  1929  IISON - (  MIN  MIN	174  - 6-11 FG 4  FG 14 16 30  6-4, 2 FG 8  - 6-5 FG 321 FG	253  1, 215  FGA 9  6-2, 1  FGA 38 42 80  10 - F  FGA 23  - 210  FGA 624  92 - U  FGA	.688 - HO PCT .444 - HO PCT .368 .381 .375 - LOU PCT .514 - LOU PCT .514	0 USTO 3FG 0 MINN 3FG 4 7 11 3FG 1 JISIAN 3FG 15	1 N 3FGA 0 ESOTA 3FGA 13 17 30 3FGA 2 NA-LAI 3FGA 63	PCT - 308 .412 .367 - 500 PCT .238	55 FT 2 FT 3 4 7 FT 5 FTE FT 252	FTA 4  FTA 6 4 10  FTA 5  FTA 369	PCT .500  PCT .500  1.000 .700  PCT 1.000  PCT .683	75 OR 4 OR 2 4 6 OR 3 OR 86	DR 10  DR 7 13 20  DR 12  DR 12  DR 12	REB 14  REB 9 17 26  REB 15  REB 338	AST 21 16 37 AST 210 AST 210	27 STL 1 STL 2 4 6 STL 4 STL 93	74  NOVE BLK 3  BLK 0 2 2  BLK 2  BLK 16  BLK	92  MBE TO 6  APRI 11 18 29  TO 7  GGUS TO 135  JULX	105  ER 17.  PF 9  L 29, PF 13 11 24  ST 9, PF 7  T 24, PF 130  Y 25, PF	403 403 403 41981 PTS 10 1985 PTS 35 43 78 1983 PTS 22 1982 PTS 909
JEREMEE MC         Year       G       GS         2006-07       6       0         LAWRENCE M         Year       G       GS         2008-09       10       1         2009-10       10       0         TOT       20       1         JASON MCKR         Year       G       GS         2006-07       7       0         DWAYNE MIT         Year       G       GS         2008-09       49       49         BRIAN MORE	1090  GUIRE  MIN  49  MCKENZ  MIN  135  172  307  METH - (  MIN  94  CCHELL  MIN  1929	174  - 6-11 FG 4  FG 14 16 30  - 6-4, 2 FG 8  - 6-5 FG 321	253 I, 215 FGA 9 6-2, 1 FGA 38 42 80 IO - F FGA 23 , 210 FGA 624	.688 - HO PCT .444 - 444 - 90 - N PCT .368 .381 .375 - CO PCT .348 - LOU PCT .514	0 USTO 3FG 0 MINN 3FG 4 7 11 3FG 1 JISIAN 3FG 15	1 N 3FGA 0 ESOTA 3FGA 13 17 30 3FGA 2 NA-LAI 3FGA 63	PCT - 308 .412 .367 PCT .500 PCT .238	FT 2  FT 3 4 7  FT 5  FTE FT 252	FTA 4  FTA 6 4 10  FTA 5	.509 PCT .500 1.000 .700 PCT 1.000 PCT 1.083	75 OR 4 OR 2 4 6 OR 3 OR 86	DR 7 13 20 DR 12 DR 252	REB 14  REB 9 17 26  REB 15  REB 338	AST 3  AST 21 16 37  AST 10  AST 210	STL 2 4 6 STL 4 STL 93	74  NOVE BLK 3  BLK 0 2 2  ABLK 2  BLK 16	92  MBE TO 6  APRIL 11 18 29  TO 7  GGUS TO 135	105  ER 17. PF 9  L 29, PF 13 11 24  ST 9, PF 7  T 24, PF 130	403 <b>7, 1981</b> PTS 10 <b>1985</b> PTS 35 43 78 <b>1983</b> PTS 22 <b>1982</b> PTS 909
Year   G   GS	1090  GUIRE  MIN  49  MCKENZ  MIN  135  172  307  MIN  94  CCHELL  MIN  1929  MIN  1929  MIN  287	174  - 6-11 FG 4  FG 14 16 30  - 6-4, 2 FG 321  FG 321  FG 45	253  1, 215  FGA 9  6-2, 1  FGA 38 42 80  10 - F  FGA 23  FGA 624  92 - U  FGA 117	.688 - HO PCT .444 - HO PCT .368 .381 .375 - LOU PCT .514 - LOU PCT .514 - LOU PCT .385	0 USTO 3FG 0 MINN 3FG 4 7 11 3FG 1 JISIAN 3FG 15	1 N 3FGA 0 ESOTA 3FGA 13 17 30 3FGA 2 NA-LAI 3FGA 63	PCT - 308 .412 .367 - 500 PCT .238	55 FT 2 FT 3 4 7 FT 5 FTE FT 252	FTA 4  FTA 6 4 10  FTA 5  FTA 369	PCT .500  PCT .500  1.000 .700  PCT 1.000  PCT .683	75 OR 4 OR 2 4 6 OR 3 OR 86	DR 10  DR 7 13 20  DR 12  DR 12  DR 12	REB 14  REB 9 17 26  REB 15  REB 338	AST 21 16 37 AST 210 AST 210	27 STL 1 STL 2 4 6 STL 4 STL 93	74  NOVE BLK 3  BLK 0 2 2  AU BLK 2  BLK 16	92  MBE TO 6  APRII TO 11 18 29  TO 7  GGUS TO 135  JULY TO 20	105  ER 17.  PF 9  L 29, PF 13 11 24  ST 9, PF 7  T 24, PF 130  Y 25, PF 32	403 403 403 403 403 403 403 403 403 403
Year   G   GS	1090  GUIRE  MIN  49  MCKENZ  MIN  135  172  307  MIN  94  FCHELL  MIN  1929  MIN  1929  MIN  287	174  - 6-11 FG 4  - FG 14 - 16 - 30  - 6-4, 2 FG 321  - FG 321  - FG 45	253  1, 215  FGA 9  6-2, 1  FGA 38 42 80  10 - F  FGA 23  , 210  FGA 624  92 - U  FGA 117	.688 - HO PCT .444 - 444 - 90 - N PCT .368 .381 .375 - 348 - LOU PCT .514 - LOU PCT .514 - S385 - LOU PCT .385	0 USTO 3FG 0  MINN 3FG 4 7 11  3FG 1  JISIAN 3FG 15	1 N 3FGA 0 ESOTA 3FGA 13 17 30 3FGA 2 NA-LAI 3FGA 63	PCT - 308 .412 .367 .500 PCT .238	FT 2  FT 5  FT 5  FT 10	FTA 4  FTA 6 4 10  FTA 5  FTA 369	PCT .500 1.000 1.000 PCT 1.683 PCT .667	75 OR 4 OR 2 4 6 OR 3 OR 86	DR 7 13 20 DR 12 DR 252 DR 24	REB 14  REB 9 17 26  REB 15  REB 338  REB 27	AST 21 16 37 AST 210 AST 210	STL 2 4 6 STL 4 STL 7	74  NOVE BLK 3  BLK 0 2 2  AU BLK 2  BLK 16  BLK 16	92  MBE TO 6  APRII TO 11 18 29  TO 7  GUS TO 135  JULY TO 20	105  ER 17.  PF 9  L 29, PF 13 11 24  ST 9, PF 7  T 24, PF 130  Y 25, PF 32	403 7, 1981 PTS 10 1985 PTS 35 43 78 1983 PTS 22 22 PTS 909 1982 PTS 116
Year   G   GS	1090  GUIRE  MIN  49  MCKENZ  MIN  135  172  307  MIN  94  CHELL  MIN  1929  LISON - (6)  MIN  287	174  - 6-11 FG 4  - FG 14 - 16 - 30  - 6-4, 2 FG 321  - FG 321  - FG 45	253  1, 215  FGA 9  6-2, 1  FGA 38 42 80  10 - F  FGA 23  , 210  FGA 624  92 - U  FGA 117	.688 - HO PCT .444 - HO PCT .368 .381 .375 - LOU PCT .514 - LOU PCT .514 - PCT .385	0 USTO 3FG 0  MINN 3FG 4 7 11  3FG 1  JISIAN 3FG 15	1 N 3FGA 0 ESOTA 3FGA 13 17 30 3FGA 2 NA-LAI 3FGA 63	PCT - 308 .412 .367 .500 PCT .238	FT 2  FT 5  FT 5  FT 10	FTA 4  FTA 6 4 10  FTA 5  FTA 369	PCT .500 1.000 1.000 PCT 1.683 PCT .667	75 OR 4 OR 2 4 6 OR 3 OR 86	DR 7 13 20 DR 12 DR 252 DR 24 DR	REB 14  REB 9 17 26  REB 15  REB 338  REB 27	AST 21 16 37 AST 210 AST 210	STL 2 4 6 STL 4 STL 7	74  NOVE BLK 3  BLK 0 2 2  AU BLK 2  BLK 16	92  MBE TO 6  APRII TO 11 18 29  TO 7  GUS TO 135  JULY TO 20	105  ER 17.  PF 9  L 29, PF 13 11 24  ST 9, PF 7  T 24, PF 130  ER 5, PF	403 403 403 403 403 403 403 403 403 403



CHARL	IE I	PARK	ER - 6	-4, 1 <u>9</u>	95 - M	ILLE	RSVII	LE UN	NIVE	RSITY	Z .							OC.	ГОВІ	ER 6	1985
Year	G	GS	MIN	FG	FGA	PCT	3FG	3FGA	PCT	FΤ	FTA	PCT	OR	DR	REB	AST	STL	BLK	ТО	PF	PTS
2008-09	32	12	596	83	172	.483	9	25	.360	41	69	.594	30	40	70	55	32	7	28	34	216
2009-10	3	0	42	4	9	.444	0	1	.000	0	0	-	1	3	4	2	1	0	1	3	8
TOT	35	12	638	87	181	.481	9	26	.346	41	69	.594	31	43	74	57	33	7	29	37	224
ANDRE	PA	TTE	RSON -	- 6-7,	210 -	TEN	NESS	EE											MA	y 12,	, 1983
Year	G	GS	MIN	FG	FGA	PCT	3FG	3FGA	РСТ	FT	FTA	PCT	OR	DR	REB	AST	STL	BLK	TO	PF	PTS
	50		1612		422	.526	1	7	.143	78	110	.709	125	235	360	99	49	78	81	134	523
IAMES I	Рет	ΓERS	- 6-9,	215 -	UNI	V													MA	y 24	. 1981
Year	G	GS	MIN	FG	FGA	РСТ	3FG	3FGA	РСТ	FT	FTA	PCT	OR	DR	REB	AST	STL	BLK	TO	PF	PTS
2009-10			361	71	134	.530	1	5	.200	35	50	.700	23	42	65	20	9	7	28	33	178
GABE P	PRIT	ITT -	. 6-4 1	70 - 1	USC													Δ	PRI	r 19	1986
Year		GS	MIN		FGA	DCT	3FG	3FGA	DCT	ĽТ	ЕΤΛ	РСТ	OP	DD	REB	AST	STL	BLK		PF	PTS
2009-10	_		361	37	91	.407	3	26	.115	37	52	.712	11	35	46	39	17	4	34	21	114
2009-10	10	9	301	31	91	.407	3	20	.113	37	32	./12	11	33	40	39	1 /	4	34	21	114
RAY RE						DOT	AEC.	AEG :	DOT	PE	DE 1	DOT	C.P.	DD	DEE	A CCC	OTT	FEBR			
Year	G	GS	MIN	FG	FGA		3FG				FTA					AST	STL	BLK			PTS
2009-10	3	1	85	7	22	.318	3	7	.429	1	2	.500	2	8	10	7	2	0	3	6	18
FRANK	Ro	BINS	<u> </u>																_		<u> 1984</u>
Year	G	GS	MIN	FG	FGA	PCT	3FG	3FGA		FT	FTA	PCT	OR	DR	REB	AST	STL	BLK	ТО	PF	PTS
2009-10	38	25	1170	172	400	.430	26	107	.243	101	146	.692	42	113	155	141	73	13	115	110	471
Domin	IQI	JE SO	CALES	- 6-9	, 230	- Eas	т Се	NTRAL											MA	y 23	, 1983
Year	G	GS	MIN	FG	FGA	РСТ	3FG	3FGA	РСТ	FT	FTA	РСТ	OR	DR	REB	AST	STL	BLK	TO	PF	PTS
2008-09	3	0	20	0	6	.000	0	0	-	2	4	.500	1	2	3	0	0	1	1	6	2
DIAMO	n S	IMPS	SON - 6	5-7, 2	30 - S	ът. М	ARY'S	<b>\</b>									9	SEPTE	MBF	ER 8.	1987
Year	G		MIN					3FGA	РСТ	FT	FTA	PCT	OR	DR	REB	AST	STL			PF	PTS
								51 011	101		1 111	1 0 1	OIL			1101					
2009-10	_	30	957		394	.444	0	1	.000	116	163	.712	13	2/6	289	65	54	42	45	89	466
2009-10	30		957	175		.444	0	1	.000	116	163	.712	13	2/6	289	65	54	42	45		
2009-10  Sun Yu	30 J <b>E -</b>	· 6-9 <u>,</u>	957 <b>205 -</b> 9	175 <b>CHI</b>	NA.													42 <b>Nov</b> i	45 E <b>MB</b> ]	ER 6	, 1985
2009-10	30 J <b>E -</b> G		957	175			0 3FG 8	1 3FGA 21				.712 PCT .714		DR 18	REB 20	65 AST 22	54 STL 8	42	45 E <b>MB</b> ]		
2009-10  SUN YU  Year 2008-09	30 J <b>E -</b> G 6	<b>- 6-9,</b> GS 6	957  205 - 0  MIN 200	175 <u>CHIN</u> FG 23	FGA 58	PCT .397	3FG	3FGA	PCT	FT	FTA	РСТ	OR	DR	REB	AST	STL	42 Novi BLK 14	45 EMB TO 12	ER 6 PF 18	<b>, 1985</b> PTS 59
2009-10  SUN YU  Year 2008-09  CURTIS	30 JE - G 6	- <b>6-9,</b> GS 6	957  205 - 9  MIN 200  - 6-5,	175  CHIN FG 23  205 -	<u>NA</u> FGA 58	PCT .397 L <b>V</b>	3FG 8	3FGA 21	PCT .381	FT 5	FTA 7	PCT .714	OR 2	DR 18	REB 20	AST 22	STL 8	42  Novi  BLK 14  AU	45 EMB TO 12	ER 6 PF 18 T 27	, 1985 PTS 59 , 1985
2009-10  SUN YU  Year 2008-09  CURTIS  Year	30 JE - G 6	GS 6 ERRY GS	957  205 - 0  MIN 200	175 <u>CHIN</u> FG 23	FGA 58	PCT .397 L <b>V</b>	3FG	3FGA	PCT .381	FT 5	FTA 7	РСТ	OR 2	DR	REB	AST	STL	42 Novi BLK 14	45 EMB TO 12	ER 6 PF 18 T 27	<b>, 1985</b> PTS 59
2009-10  SUN YU  Year 2008-09  CURTIS  Year	30 JE - G 6 TI	GS 6 ERRY GS	957  205 - 6  MIN 200  - 6-5,  MIN	175  CHIN FG 23  205 - FG	NA FGA 58 - UNI FGA	PCT .397  LV PCT	3FG 8	3FGA 21	PCT .381	FT 5	FTA 7	PCT .714	OR 2	DR 18	REB 20	AST 22	STL 8	MOVI BLK 14 AU BLK 0	45 TO 12 (GUS) TO 13	PF 18 T 27 PF 20	, <b>1985</b> PTS 59 , <b>1985</b> PTS 49
2009-10  SUN YU Year 2008-09  CURTIS Year 2008-09  DAR TU	30 JE - G 6 TE G 16	GS 6 ERRY GS 0	957  205 - 6  MIN 200  - 6-5,  MIN 212	175  CHIN FG 23  205 - FG 19  05 - 1	FGA 58  - UN FGA 59  DEPA	PCT .397  LV PCT .322	3FG 8	3FGA 21 3FGA 30	PCT .381 PCT .267	FT 5	FTA 7 FTA 5	PCT .714 PCT .600	OR 2	DR 18 DR 20	REB 20 REB 24	AST 22 AST 11	STL 8	42  Novi BLK 14  Au BLK 0	45 TO 12 TO 13 TO 13	PF 18 T 27 PF 20	, 1985 PTS 59 , 1985 PTS 49
2009-10  SUN YU Year 2008-09  CURTIS Year 2008-09	30 JE - G 6 TE G 16	GS 6  ERRY GS 0	957  205 - 0  MIN 200  - 6-5,  MIN 212	175  CHIN FG 23  205 - FG 19	FGA 58  - UN FGA 59  DEPA	PCT .397 <b>LV</b> PCT .322	3FG 8	3FGA 21	PCT .381 PCT .267	FT 5	FTA 7	PCT .600	OR 2	DR 18 DR 20	REB 20	AST 22	STL 8	MOVI BLK 14 AU BLK 0	45 TO 12 (GUS) TO 13	ER 6 PF 18 T 27 PF 20 L 11, PF	, <b>1985</b> PTS 59 , <b>1985</b> PTS 49
2009-10  SUN YU Year 2008-09  CURTIS Year 2008-09  DAR TU	30 JE - G 6 TE G 16 JCK	GS 6  ERRY GS 0  CER -	957  205 - 6  MIN 200  - 6-5,  MIN 212	175  CHIN FG 23  205 - FG 19  05 - 1 FG	FGA 58  - UN FGA 59  DEPA	PCT .397  LV PCT .322	3FG 8	3FGA 21 3FGA 30	PCT .381 PCT .267	FT 5	FTA 7 FTA 5	PCT .714 PCT .600	OR 2	DR 18 DR 20	REB 20 REB 24	AST 22 AST 11	STL 8	42  Novi BLK 14  Au BLK 0	45 TO 12 TO 13 TO 13	PF 18 T 27 PF 20	, 1985 PTS 59 , 1985 PTS 49
2009-10  SUN YU Year 2008-09  CURTIS Year 2008-09  DAR TU Year	30 G 6 TH G 16 G 46	GS 6  ERRY GS 0  CER - GS 12	957  205 - 9  MIN 200  - 6-5,  MIN 212  6-4, 20  MIN 982	175  CHIN FG 23  205 - FG 19  05 - 1 FG 203 - 6-1	FGA 59  DEPA 480  0, 265	PCT .397  LV  PCT .322  UL  PCT .423	3FG 8 3FG 8	3FGA 21 3FGA 30 3FGA 111	PCT .381  PCT .267  PCT .207	FT 3 FT 100	FTA 5 FTA 150	PCT .600 PCT .667	OR 2 OR 4	DR 18  DR 20  DR 119	REB 20 REB 24 REB 181	AST 22  AST 11  AST 78	STL 8 STL 1 STL 42	NOVI BLK 14 BLK 0 BLK 11	45  EMB TO 12  IGUS TO 13  APRI TO 70  DBEF	PF 18 T 27 PF 20 L 11, PF 79	, 1985 PTS 59 , 1985 PTS 49 1988 PTS 529
2009-10  SUN YU Year 2008-09  CURTIS Year 2008-09  DAR TU Year 2009-10  NICK V	30 JE - G 6 6 TE G 16 16 G 46 VAN	GS 6  ERRY GS 0  CER - GS 12	957  205 - 9  MIN 200  - 6-5,  MIN 212  6-4, 20  MIN 982	175  CHIN FG 23  205 - FG 19  05 - 1 FG 203 - 6-1	FGA 59  DEPA 480  0, 265	PCT .397  LV  PCT .322  UL  PCT .423	3FG 8 3FG 8	3FGA 21 3FGA 30 3FGA 111	PCT .381  PCT .267  PCT .207	FT 3 FT 100	FTA 5 FTA 150	PCT .600 PCT .667	OR 2 OR 4	DR 18  DR 20  DR 119	REB 20 REB 24 REB 181	AST 22  AST 11  AST 78	STL 8 STL 1 STL 42	NOVI BLK 14 BLK 0 BLK 11	45  EMB TO 12  IGUS TO 13  APRI TO 70  DBEF	PF 18 T 27 PF 20 L 11, PF 79	, 1985 PTS 59 , 1985 PTS 49 1988 PTS 529
2009-10  SUN YU Year 2008-09  CURTIS Year 2008-09  DAR TU Year 2009-10  NICK V	30  JE - G 6  TE G 16  G 46  (AN) G	GS 6  ERRY GS 0  ERRY GS 12  DER GS	957  205 - 9  MIN 200  - 6-5,  MIN 212  6-4, 20  MIN 982  LAAN	175  CHIN FG 23  205 - FG 19  05 - 1 FG 203 - 6-1	FGA 59  DEPA 480  0, 265	PCT .397  LV  PCT .322  UL  PCT .423	3FG 8 3FG 8 3FG 23 <b>DNCO</b> 3FG	3FGA 21 3FGA 30 3FGA 111 <b>RDIA (</b> 3FGA	PCT .381  PCT .267  PCT .207	FT 3 FT 100	FTA 5 FTA 150	PCT .600 PCT .667	OR 2 OR 4 OR 62 OR	DR 18  DR 20  DR 119	REB 20 REB 24 REB 181	AST 22  AST 11  AST 78	STL 8 STL 1 STL 42	NOVI BLK 14 BLK 0 BLK 11	45  EMB TO 12  IGUS TO 13  APRI TO 70  DBEF	PF 18 T 27 PF 20 L 11, PF 79	PTS 59 PTS 49 PTS 49 PTS 529 1979
2009-10  SUN YU Year 2008-09  CURTIS Year 2008-09  DAR TU Year 2009-10  NICK V Year 2006-07	30 G 6 TH G 16 16 YAN G 5	GS 6 6 6 6 6 6 6 6 6 6 6 6 6 6 6 6 6 6 6	957  205 - 6  MIN 200  - 6-5,  MIN 212  6-4, 20  MIN 982  LAAN  MIN 156	175  CHIN FG 23  205 - FG 19  FG 203  - 6-1 FG 25	FGA 59  DEPA 480  0, 265  FGA 42	PCT .397  LV  PCT .322  UL  PCT .423  5 - CC  PCT .595	3FG 8 3FG 8 3FG 23 <b>DNCO</b> 3FG 0	3FGA 21 3FGA 30 3FGA 111 <b>RDIA (</b> 3FGA 0	PCT .267  PCT .207  IRVIT	FT 3  FT 100  NE) FT	FTA 5 FTA 150	PCT .600  PCT .667	OR 2 OR 4 OR 62 OR	DR 18 DR 20 DR 119	REB 24  REB 181  REB	AST 22  AST 11  AST 78	STL 8 STL 1 STL 42	NOVI BLK 14 AU BLK 0 BLK 11 OCTO BLK 3	45 TO 12 TO 70 TO 15 TO 15	PF 20 L 11, PF 79 PF 24	, 1985 PTS 59 , 1985 PTS 49 1988 PTS 529 PTS 63
2009-10  SUN YU Year 2008-09  CURTIS Year 2008-09  DAR TU Year 2009-10  NICK V Year 2006-07  BRAND	30 JE - G 6 6 TH G 16 46 46 VAN G 5	GS 6 6 6 6 6 6 6 6 6 6 6 6 6 6 6 6 6 6 6	957  205 - 9  MIN 200  - 6-5,  MIN 212  6-4, 20  MIN 982  LAAN  MIN 156	175  CHIN FG 23  205 - FG 19  05 - 1 FG 203  - 6-1 FG 25	FGA 480 FGA 42 P, 203	PCT .397  LV  PCT .322  UL  PCT .423  5 - Co  PCT .595	3FG 8 3FG 8 3FG 23 <b>DNCO</b> 3FG 0	3FGA 21 3FGA 30 3FGA 111 <b>RDIA (</b> 3FGA 0	PCT .381  PCT .267  PCT .207  IRVIT -	FT 3  FT 100  NE) FT 13	FTA 5 FTA 150 FTA 18	PCT .600  PCT .667  PCT .722	OR 2 OR 4 OR 62 OR 20	DR 18  DR 20  DR 119  DR 42	REB 24  REB 181  REB 62	AST 22  AST 11  AST 78	STL 8 STL 1 STL 42 STL 42	NOVI BLK 14 BLK 0 BLK 11 OCTO BLK 3	EMB TO 12 IGUS TO 13 APRII TO 70 DBEF TO 15	PF 18 PF 20 PF 20 PF 24 PF 24	, 1985 PTS 59 , 1985 PTS 49 1988 PTS 529 PTS 63 1985
2009-10  SUN YU Year 2008-09  CURTIS Year 2008-09  DAR TU Year 2009-10  NICK V Year 2006-07	30 G G 6 TH G 16 16 VAN G 5 ON G	GS 6 6 6 6 6 6 6 6 6 6 6 6 6 6 6 6 6 6 6	957  205 - 6  MIN 200  - 6-5,  MIN 212  6-4, 20  MIN 982  LAAN  MIN 156	175  CHIN FG 23  205 - FG 19  05 - 1 FG 203  - 6-1 FG 25	FGA 480  O, 265  FGA 42  FGA 42  FGA 42	PCT .397  LV  PCT .322  UL  PCT .423  5 - Co  PCT .595	3FG 8 3FG 8 3FG 23 <b>DNCO</b> 3FG 0	3FGA 21 3FGA 30 3FGA 111 <b>RDIA (</b> 3FGA 0	PCT .381  PCT .267  PCT .207  IRVIT -	FT 5  FT 100  NE) FT 13	FTA 5 FTA 150 FTA 18	PCT .600  PCT .667  PCT .722	OR 2 OR 4 OR 62 OR 20	DR 18  DR 20  DR 119  DR 42	REB 24  REB 181  REB 62	AST 22  AST 11  AST 78	STL 8 STL 1 STL 42 STL 42	NOVI BLK 14 AU BLK 0 BLK 11 OCTO BLK 3	EMB TO 12 IGUS TO 13 APRII TO 70 DBEF TO 15	PF 18 PF 20 PF 20 PF 24 PF 24	, 1985 PTS 59 , 1985 PTS 49 1988 PTS 529 PTS 63
2009-10  SUN YU Year 2008-09  CURTIS Year 2008-09  DAR TU Year 2009-10  NICK V Year 2006-07  BRAND Year 2007-08	30 JE - G 6 6 TE G 16 16 JCK G 46 5 ON G 22	GS 6 6 6 6 6 6 6 6 6 6 6 6 6 6 6 6 6 6 6	957  205 - 6  MIN 200  - 6-5,  MIN 212  6-4, 20  MIN 982  LAAN MIN 156  LLACE MIN 648	175 CHIN FG 23 205 - FG 19 05 - 1 FG 203 - 6-1 FG 25 FG 72	FGA 480  0, 265 FGA 42  2, 203 FGA 161	PCT .397  LV  PCT .322  UL  PCT .423  55 - CC  - SOU  PCT .447	3FG 8 3FG 23 <b>DNCO</b> 3FG 0 <b>JTH (</b> 3FG 3	3FGA 21 3FGA 30 3FGA 111 RDIA ( 3FGA 0	PCT .267  PCT .207  PCT .207  INA  PCT .	FT 5  FT 100  NE) FT 13	FTA 5 FTA 150 FTA 18	PCT .600  PCT .667  PCT .722	OR 2 OR 4 OR 62 OR 20 OR	DR 18  DR 20  DR 119  DR 42  DR	REB 24  REB 181  REB 62  REB	AST 22  AST 11  AST 78  AST 7	STL 8  STL 1  STL 42  STL 4	BLK 11  OCTO BLK 3  BLK 54	45 TO 12 GGUS TO 13 APRIL TO 70 15 ARCH TO 30	PF 18 17 27 PF 20 PF 20 PF 24 PF 24 PF 58	, 1985 PTS 59 , 1985 PTS 49 1988 PTS 529 PTS 63 1985 PTS
2009-10  SUN YU Year 2008-09  CURTIS Year 2008-09  DAR TU Year 2009-10  NICK V Year 2006-07  BRAND Year 2007-08  DARRY	30  JE - G G 6 16 16  ZAN G 5  ON G 22	GS 6 6 GS 6 GS 6 GS 6 GS 12 GS 12 GS 4 GS 10 GS	957  205 - 6  MIN 200  - 6-5,  MIN 212  6-4, 20  MIN 982  LAAN MIN 156  LLACE MIN 648  INS - 6	175 CHIN FG 23 205 - FG 19 05 - 1 FG 203 - 6-1 FG 25 FG 72	FGA 480  0, 265 FGA 42  2, 203 FGA 161	PCT .397  LV  PCT .322  UL  PCT .423  5 - CC  PCT .595  - SOU  PCT .447	3FG 8 3FG 23 23 23 25 27 3FG 0 3FG 3 3FG 3FG 3CUSE	3FGA 21 3FGA 30 3FGA 111 <b>RDIA (</b> 3FGA 0 <b>CAROL</b> 3FGA 16	PCT .381  PCT .267  PCT .207  INA PCT .188	FT 5  FT 100  NE) FT 13	FTA 7  FTA 5  FTA 150  FTA 18	PCT .600  PCT .667  PCT .667	OR 2 OR 4 OR 62 OR 20 OR 46	DR 20  DR 119  DR 42  DR 42	REB 24  REB 181  REB 62  REB 141	AST 22  AST 11  AST 78  AST 65	STL 8  STL 1  STL 42  STL 4	## Novi	45  EMB! TO 12  GGUS TO 13  APR! TO 70  DBEE TO 15  ARCH TO 30	PF 18 17 27 PF 20 PF 24 PF 24 PF 58 PF 8	, 1985 PTS 59 , 1985 PTS 49 1988 PTS 529 PTS 63 1985 PTS 174
2009-10  SUN YU Year 2008-09  CURTIS Year 2008-09  DAR TU Year 2009-10  NICK V Year 2006-07  BRAND Year 2007-08	30  JE - G G 6 16 16  VAN G 5  ON G 22 G	GS 6 6 6 6 6 6 6 6 6 6 6 6 6 6 6 6 6 6 6	957  205 - 6  MIN 200  - 6-5,  MIN 212  6-4, 20  MIN 982  LAAN MIN 156  LLACE MIN 648	175 CHIN FG 23 205 - FG 19 05 - 1 FG 203 - 6-1 FG 25 FG 72	FGA 480  0, 265 FGA 42  2, 203 FGA 161	PCT .397  LV  PCT .322  UL  PCT .423  5 - CC  PCT .595  - SOU  PCT .447	3FG 8 3FG 23 23 23 20 3FG 0 3FG 3 3FG 3FG 3FG 3FG	3FGA 21 3FGA 30 3FGA 111 RDIA ( 3FGA 0	PCT .381  PCT .267  PCT .207  INA PCT .188	FT 5  FT 100  NE) FT 13	FTA 7  FTA 5  FTA 150  FTA 18	PCT .600  PCT .667  PCT .667	OR 2 OR 4 OR 62 OR 20 OR 46	DR 20  DR 119  DR 42  DR 42	REB 24  REB 181  REB 62  REB 141	AST 22  AST 11  AST 78  AST 65	STL 8  STL 1  STL 42  STL 4  STL 19	## Novi	45  EMB! TO 12  GGUS TO 13  APR! TO 70  DBEE TO 15  ARCH TO 30	PF 18 17 27 PF 20 PF 24 PF 24 PF 58 PF 8	, 1985 PTS 59 , 1985 PTS 49 1988 PTS 529 PTS 63 1985 PTS



DERON	۱ W	ASHI	NGTO	N - 6	-7, 21	5 - V	RGIN	та Те	СН								]	DECE	MBE	R 12	, 1985
Year	G	GS	MIN	FG	FGA	PCT	3FG	3FGA	PCT	FT	FTA	PCT	OR	DR	REB	AST	STL	BLK	TO	PF	PTS
2009-10	8	4	203	28	72	.389	2	9	.222	19	23	.826	7	31	38	11	1	5	22	30	77
RODNI	EY V	WEBB	s - 6-7 <b>,</b>	240	- FLC	RIDA	ATL	ANTIC										A	UGU	ST 5	1983
Year	G	GS	MIN	FG	FGA	PCT	3FG	3FGA	PCT	FT	FТА	PCT	OR	DR	REB	AST	STL	BLK	ТО	PF	PTS
2009-10	18	0	329	49	90	.544	0	1	.000	23	34	.676	27	55	82	12	12	12	19	36	121
ROBER	T V	VHAL	EY - 6	-10, 2	260 - <b>V</b>	WALS	Н											A	PRI	L 16,	1982
Year	G	GS	MIN	FG	FGA	PCT	3FG	3FGA	PCT	FT	FТА	PCT	OR	DR	REB	AST	STL	BLK	ТО	PF	PTS
2007-08	21	9	271	43	93	.462	0	0	_	3	7	.429	18	42	60	14	7	7	20	59	89
MARCU	J <b>s V</b>	VHIT	E <b>- 6-8</b>	, 214	- <b>P</b> U	RDUE	2										S	EPTE	MBE	R 27.	1983
Year	G	GS	MIN	FG	FGA	PCT	3FG	3FGA	PCT	FT	FTA	PCT	OR	DR	REB	AST	STL	BLK	ТО	PF	PTS
2007-08	1	0	14	0	2	.000	0	0	-	0	0	-	0	3	3	0	1	0	1	2	0
2008-09	9	3	180	22	50	.440	0	0	-	13	17	.765	23	34	57	6	10	3	8	26	57
TOT	10	3	194	22	52	.423	0	0	-	13	17	.765	23	37	60	6	11	3	9	28	57
WEND:	ELL	WHI	TE - 6	-6, 2	15 - U	CLA											9	SEPTE	ЕМВІ	ER 3,	1984
Year	G	GS	MIN	FG	FGA	PCT	3FG	3FGA	PCT	FT	FTA	PCT	OR	DR	REB	AST	STL	BLK	ТО	PF	PTS
2007-08	40	28	1122	209	403	.519	2	12	.167	52	80	.650	83	130	213	62	46	9	65	110	472
WESLE	ΥV	VILSO	N - 6-	11, 28	85 - G	EOR	GETO	WN										JANI	UARY	<u> 25,</u>	<u>1980</u>
Year	G	GS	MIN	FG	FGA	PCT	3FG	3FGA	PCT	FT	FTA	PCT	OR	DR	REB	AST	STL	BLK	ТО	PF	PTS
2006-07	27	10	561	106	192	.552	0	1	.000	32	42	.762	36	75	111	24	20	28	24	67	244
HORAG	CE V	Worn	IELY -	5-7,	160 -	VAN	GUAR	D										Осто	OBEI	₹ 22,	1984
Year	G	GS	MIN	FG	FGA	PCT	3FG	3FGA	PCT	FT	FTA	PCT	OR	DR	REB	AST	STL	BLK	TO	PF	PTS
2009-10	43	19	1232	97	233	.416	27	77	.351	75	92	.815	13	108	121	165	44	1	79	104	296
<b>JAMES</b>	WR	IGHT	- 6-1,	185 -	- Col	ORAI	00												Jun	E 26	, 1981
Year	G	GS	MIN	FG	FGA	PCT	3FG	3FGA	PCT	FT	FTA	PCT	OR	DR	REB	AST	STL	BLK	ТО	PF	PTS
2009-10	30	23	812	168	331	.508	17	44	.386	48	64	.750	8	36	44	90	16	3	45	27	401

# ALL-TIME COLLEGIATE ROSTER



<u>UCLA (6)</u>		COLORADO (1)		MINNESOTA (1)	
TJ Cummings	2006-07	James Wright	2009-10	Lawrence McKenzie	2008-10
Jordan Farmar	2006-07 *	CONCORDIA (IRVII	ME) (1)	NORTH CAROLINA	(1)
Michael Fey	2009-10	Nick Vander Laan	2006-07	Jackie Manuel	2006-07
Jelani McCoy	2007-08	Nick valider Laam	2000-07	Jackie Mailuei	2006-07
Brian Morrison	2007-08	DELTA STATE (1)		OKLAHOMA STATE	(1)
Wendell White	2007-08	Jasper Johnson	2008-09	Cheyne Gadson	2008-09
CAL STATE-FULLE	erton (3)	DETROIT (1)		OREGON (1)	
Jamaal Brown	2008-09	Chris Hayes	2009-10	Andre Joseph	2006-07
Babacar Camara	2006-07	Giiis Tiayes	2007 10	mare Joseph	2000 07
Frank Robinson	2009-10	EAST CENTRAL (1)	•	PORTLAND (1)	
		Dominique Scales	2008-09	Darren Cooper	2007-09
MEMPHIS (3)		T	40	<b>D</b> - (1)	
Earl Barron	2008-09	EASTERN KENTUC		PURDUE (1)	2007.00
Sean Banks	2006-08	John White	2008-09	Marcus White	2007-09
Duane Erwin	2006-07, 2008-09	EASTERN MICHIGA	AN (1)	RICE (1)	
NEVADA-LAS VEG	AC (2)	Boo Jackson	2009-10	Jason McKrieth	2006-07
	2009-10	Doo jackson	2009-10	Jason Mercheur	2000-07
James Peters		EASTERN OKLAHO	<u>ома СС (1)</u>	SAN DIEGO (1)	
Curtis Terry Wendell White	2008-09	Rashid Byrd	2008-09	Nick Lewis	2006-07
wendell white	2007-08	Er opro i Amir i simir	0.41	Car Drago Carrage	(4)
SOUTHERN CALIF	ORNIA (3)	FLORIDA ATLANTI		SAN DIEGO STATE	~
Errick Craven	2007-08	Rodney Webb	2009-10	Brandon Heath	2008-09
Abdoulaye N'Diaye	2007-08	GEORGIA (1)		UC SANTA BARBAR	RA (1)
Gabe Pruitt	2009-10	Robert Dryden	2006-07	Cecil Brown	2007-08
BOISE STATE (2)		LING CREENISPOR	0 (1)	CADE MARVO (1)	
Coby Karl	2007-08*	UNC-GREENSBOR		SAINT MARY'S (1)	2000 10
Seth Robinson	2008-09	Josh Gross	2006-07	Diamon Simpson	2009-10
Seul Robinson	2008-09	HAMPTON (1)		SOUTH CAROLINA	(1)
CALIFORNIA (2)		Devin Green	2006-08	Brandon Wallace	2007-08
Ryan Forehan-Kelly	2008-10				
Gabriel Hughes	2008-10	Houston (1)		SYRACUSE (1)	
· ·		Jeremee McGuire	2006-07	Darryl Watkins	2007-08
DEPAUL (2)		VENERUOIS (1)		Terripope (1)	
Keith Butler	2008-09	KENTUCKY (1)	2000 00	TENNESSEE (1)	2007.07
Dar Tucker	2009-10	Joe Crawford	2008-09	Andre Patterson	2006-07
GEORGETOWN (2)		LONG BEACH STAT	ге (1)	TEXAS TECH (1)	
Othella Harrington	2008-09	Anthony Coleman	2008-09	Andre Emmett	2006-07
Wesley Wilson	2006-09	,			
westey witsom	2000-07	LOUISIANA LAFAYI		<u>Tulsa (1)</u>	
OKLAHOMA (2)		Dwayne Mitchell	2008-09	Ray Reese	2009-10
Keith Clark	2009-10	MARYLAND (1)		VANCHARD (1)	
Longar Longar	2008-09	John Gilchrist	2006-07	VANGUARD (1) Horace Wormely	2009-10
		Joini Gilcinist	2000-07	riorace wonnery	2009-10
OREGON STATE (2	<del></del>	MASSACHUSETTS (	<u>1)</u>	WALSH (OHIO) (1)	
Sasha Cuic	2009-10	Stephane Lasme	2007-08	Robert Whaley	2007-08
C.J. Giles	2008-09	*		,	
SAN FRANCISCO (2	2)	MIAMI (1)	2007.07		
Johnny Dukes	2008-09	Gary Hamilton	2006-07		
Kenny Barnes	2008-09	MIAMI (OHIO) (1)			
- zeini, Danies		Chet Mason	2006-07		
VIRGINIA TECH (2	<u>)</u>	51100 1.140011			
Brian Chase	2006-08	MICHIGAN (1)			
Deron Washington	2009-10	Daniel Horton	2006-07		

MICHIGAN STATE (1)
Aloysius Anagonye 2006-07

2008-10

MILLERSVILLE (PA.) (1)

Charlie Parker

UNC-CHARLOTTE (1)

Kevin Johnson

CLEMSON (1)

Akin Akingbala

2006-07

2006-07



## **ALL-TIME NUMERICAL ROSTER**

#### 00

Michael Fey Jelani McCoy Robert Whaley

#### 2

Ryan Forehan-Kelly Lawrence McKenzie Ray Reese James Wright

#### 3

Othella Harrington Gabriel Hughes Longar Longar Robert Whaley

#### 4

Brian Chase

#### 5

Andre Joseph

#### <u>6</u>

Jackie Manuel

#### 7

Brian Chase

#### 9

Darren Cooper

#### <u>10</u>

Darren Cooper Errick Craven

#### 11

Cecil Brown Jordan Farmar \* John Gilchrist Devin Green Jason McKrieth

#### <u>12</u>

Brian Morrison

#### <u>13</u>

Brandon Heath

#### <u>14</u>

Joe Crawford

#### <u>15</u>

Sean Banks Ryan Forehan-Kelly Cheyne Gadson Charlie Parker Gabe Pruitt Horace Wormely

#### <u>17</u>

Devin Green Lawrence McKenzie James Wright

#### 18

Sean Banks

#### <u>19</u>

Brandon Wallace

#### <u>20</u>

Daniel Horton Kevin Johnson

#### 21

Aloysius Anagonye Anthony Coleman Longar Longar Dominique Scales Nick Vander Laan

#### <u>22</u>

Duane Erwin Coby Karl \* Dar Tucker Marcus White

#### 2.3

Christopher Hayes Chet Mason Darryl Watkins Robert Whaley Marcus White

#### <u>24</u>

Wendell White

#### <u>25</u>

TJ Cummings Nick Lewis

#### <u>28</u>

Duane Erwin Gary Hamilton Wesley Wilson

#### **30**

Andre Emmett Josh Gross

## <u>32</u>

Johnny Dukes Frank Robinson Sun Yue \*

#### 33

Ryan Forehan-Kelly Curtis Terry

#### <u>34</u>

Abdoulaye N'Diaye James Peters Diamon Simpson

#### <u>36</u>

Andre Patterson

#### 41

Jelani McCoy Stephane Lasme

#### <u>42</u>

Jamaal Brown Sasha Cuic Gabriel Hughes Boo Jackson

#### 44

Keith Clark Jasper Johnson Mickael Gelabale C.J. Giles Deron Washington Rodney Webb

#### <u>50</u>

Dwayne Mitchell

#### 51

Akin Akingbala Robert Dryden Jeremee McGuire

#### 99

Earl Barron Rashid Byrd Gabriel Hughes Longar Longar

# **ALL-TIME DRAFT CHOICES**



### <u>D-Fenders 2006 D-League Draft Choices</u> <u>D-Fenders 2009 D-League Draft Choices</u>

RD. (PICK)	NAME	HT.	WT.	COLLEGE				
1. (7)	Devin Green	6-7	210	Hampton				
2. (18)	Aloysius Anagonye	6-8	260	Michigan State				
3. (31)	Akin Akingbala	6-10	220	Clemson				
4. (42)	Travis Garrison	6-8	240	Maryland				
5. (55)	Nate Johnson	6-2	190	Nebraska				
6. (67)	Elton Nesbitt	5-9	165	Georgia Southern				
7. (79)	Wayne Arnold	6-3	200	Georgia				
8. (90)	Julius Lamptey	7-1	275	Garden City CC				
9. (103)	Jamar McKnight	6-5	190	Clemson				
10. (114)	Andre Joseph	6-3	185	Oregon				

#### D-FENDERS 2006 EXPANSION DRAFT CHOICES

RD. (PICK)	NAME	HT.	WT.	COLLEGE
1. (4)	Duane Erwin	6-9	250	Memphis
2. (5)	Hiram Fuller	6-9	240	Fresno State
3. (12)	Brian Chase	5-9	175	Virginia Tech
4. (13)	Butter Johnson	6-8	215	Charlotte
5. (20)	Josh Gross	6-6	185	UNC-Greensboro
6. (21)	Jackie Manuel	6-6	188	North Carolina
7. (28)	Erik Daniels	6-8	214	Kentucky
8. (29)	Isiah Victor	6-9	220	Tennessee
9. (36)	Reed Rawlings	6-7	225	Samford
10. (37)	Tremaine Fowlkes	6-8	220	Fresno State

#### **D-FENDERS 2007 D-LEAGUE DRAFT CHOICES**

RD. (PICK)	Name	Нт.	WT.	College
1. (8)	Jelani McCoy	6-10	245	UCLA
2. (21)	Robert Whaley	6-10	265	Walsh (Ohio)
3. (36)	Marcus White	6-8	215	Purdue
4. (49)	Abdoulaye N'Diaye	6-11	220	USC
5. (64)	Cecil Brown	6-4	190	UC-Santa Barbara
6. (77)	Darren Cooper	6-3	190	Portland
7. (92)	Martane Freeman	6-7	200	Colorado
8. (105)	Forrest Fisher	6-4	190	John Brown
9. (120)	Ivan Jenkins	5-11	160	Lambuth
10. (133)	Damond Williams	6-6	210	McNeese State

#### **D-FENDERS 2008 D-LEAGUE DRAFT CHOICES**

RD	. (РІСК)	NAME	HT.	WT.	College
1.	(13)	Jasper Johnson	6-8	275	Delta State
2.	(20)	Keith Butler	7-1	260	DePaul
3.	(45)	Dominique Scales	6-9	235	East Central
4.	(52)	Curtis Terry	6-5	205	UNLV
5.	(77)	Jamaal Brown	6-7	240	Cal St. Fullerton
6.	(84)	Terrance Whiters	6-0	185	Loyola (Illinois)
7.	(109)	Kenny Barnes	6-7	210	San Francisco
8.	(116)	Brandon Worthy	6-2	205	LMU
9.	(141)	Seth Robinson	6-6	210	Boise State
10.	(148)	John White	6-1	185	Eastern Kentucky

RD.	(PICK)	Name	HT.	WT.	COLLEGE
1.	(3)	Deron Washington	6-7	215	Virginia Tech
2.	(30)	Alan Wiggins	6-8	225	San Francisco
3.	(35)	Jeremy Wise	6-1	230	Southern Miss.
4.	(62)	Christopher Hayes	6-8	225	Detroit-Mercy
5.	(67)	Christopher Moore	6-8	235	Virginia Union
6.	(94)	Charlie Parker	6-3	195	Millersville
7.	(99)	Moustafa N'Doye	6-11	230	Senegal
8.	(126)	Travis Pinick	6-6	210	Yale

#### **D-Fenders 2011 D-League Draft Choices**

RD.	. (PICK)	NAME	Нт.	WT.	COLLEGE
1.	(1)	Jamaal Tinsley	6-3	185	Iowa State
2.	(31)	Anthony Gurley	6-3	185	Massachusetts
3.	(32)	Eniel Polynice	6-5	220	Seton Hall
4.	(63)	Brandon Rozzell	6-2	185	VCU
5.	(64)	Courtney Fortson	5-11	180	Arkansas
6.	(95)	Franklin Session	6-2	175	Cal State LA
7.	(96)	Robert Diggs	6-9	210	George Wash.
8.	(127)	Troy Payne	6-6	220	Santa Clara



April 12

# ALL-TIME PLAYER TRANSACTIONS

#### **D-FENDERS 2006-07 TRANSACTIONS**

April 3	Lakers assigned Jordan Farmar (G) to D-Fenders, Lakers recalled Jordan Farmar (G) from D-Fenders.
	Signed Nick Vander Laan (C); Waived Babacar Camara (C)
March 31	Lakers assigned Jordan Farmar (G) to D-Fenders, Lakers recalled Jordan Farmar (G) from D-Fenders.
March 14	Acquired Babacar Camara (C), Waived John Gilchrist (G)
February 19	Acquired Daniel Horton (G) and Nick Lewis (F)
February 8	Acquired John Gilchrist (G); Waived TJ Cummings (F)
January 28	Reacquired Aloysius Anagonye (F); Waived Gary Hamilton (F)
January 25	Acquired Wesley Wilson (C); Waived Jason McKrieth (G)
January 22	Acquired Jeremee McGuire (C/F); Announced Kevin Johnson (F) has left the team.
January 19	Acquired Andre Emmett (F); Announced Robert Dryden (C) has left the team.
January 13	Acquired Robert Dryden (C); Waived Aloysius Anagonye (F)
January 7	Acquired Sean Banks (F); Waived Josh Gross (F)
January 4	Acquired Gary Hamilton (F); Announced Akin Akingbala (C) has left the team.
December 29	Acquired Jason McKrieth (G); Announced Devin Green (G/F) has left the team.
December 13	Acquired TJ Cummings (F); Waived Duane Erwin (F)
November 27	Acquired Brian Chase (G); Waived Andre Joseph (G)
November 2	Acquired Sean Banks (F), Brian Chase (G), Devin Green (G/F) and Andre Patterson (F) as returning players; Errick Craven (G)
	and Brian Morrison (G) as allocation players; and Wendell White (G/F) as local try-out invitee.

Lakers assigned Jordan Farmar (G) to D-Fenders, Lakers recalled Jordan Farmar (G) from D-Fenders.

#### **D-FENDERS 2007-08 TRANSACTIONS**

April 5 March 21 March 13 March 4 March 2 February 28 February 26 February 19 February 14 February 8 February 7 January 4 December 24	Lakers assigned Coby Karl (G) to D-Fenders Miami Heat signed Stephane Lasme (F) from D-Fenders; Reacquired Cecil Brown (G) and Wendell White (F) Announced Brian Chase (G) has left the team. Reacquired Darren Cooper (G); Waived Wendell White (F) due to injury. Reacquired Brian Morrison (G); Waived Cecil Brown (G) due to injury. Reacquired Abdoulaye N'Diaye (C); Waived Brian Morrison (G) due to injury. Reacquired Wendell White (F); Waived Abdoulaye N'Diaye (C) due to injury. Lakers recall Coby Karl (G) from D-Fenders. Lakers assigned Coby Karl (G) to D-Fenders; Reacquired Robert Whaley (C); Waived Wendell White (F) due to injury. Acquired Briandon Wallace (F) from Iowa via trade in exchange for Darryl Watkins (C). Reacquired Brian Morrison (G); Announced Devin Green (G/F) has left the team. Reacquired Jelani McCoy (C); Waived Robert Whaley (C) due to injury Lakers recall Coby Karl (G) from D-Fenders. Acquired Darryl Watkins ©; Waived Brian Morrison (G)
2	
December 24	Lakers recall Coby Karl (G) from D-Fenders.
December 6	Reacquired Brian Morrison (G)
November 29 November 28 November 22	Denver Nuggets signed Jelani McCoy (C) from D-Fenders.  Lakers assigned Coby Karl (G) to D-Fenders; Acquired Stephane Lasme (F); Waived Marcus White (F) due to injury.  Waived Andre Patterson (F); Waived Brian Morrison (G) due to injury.
November 17 November 15 November 2	Waived Darren Cooper (G) Waived Forrest Fisher (G), Martane Freeman (F), Ivan Jenkins (G) and Damond Williams (F) Acquired Sean Banks (F), Brian Chase (G), Devin Green (G/F) and Andre Patterson (F) as returning players; Errick Craven (G) and Brian Morrison (G) as allocation players; and Wendell White (G/F) as local try-out invitee

# ALL-TIME PLAYER TRANSACTIONS



#### **D-FENDERS 2008-09 TRANSACTIONS**

April 4	Reacquired Duan Erwin (F); Waived Othella Harrington (F)
March 29	Acquired Othella Harrington (F); Waived Duane Erwin (F) due to injury.
March 27	New York Knicks signed Joe Crawford (G) from D-Fenders.
March 25	Acquired Mickael Gelabale (G)
March 19	Lakers re-assign Sun Yue (G) to D-Fenders.
March 16	Lakers recall Sun Yue (G) from D-Fenders.
March 12	Acquired Lawrence McKenzie (G); Waived Longar Longar (C) due to injury.
March 6	Lakers assigned Sun Yue (G) to D-Fenders.
March 5	Acquired Earl Barron (C) from Sioux Falls via trade in exchange for CJ Giles (F).
January 22	Reacquired Ryan Forehan-Kelly (F) and Marcus White (F); Waived Curtis Terry (F) and Rashid Byrd (C)
January 20	Acquired Longar Longar (F); Waived Anthony Coleman (F) due to injury.
January 11	Acquired Charlie Parker (G); Announced Cheyne Gadson (G) has left the team.
January 7	Acquired Gabriel Hughes (C); Waived Jamal Brown (F)
December 16	Acquired CJ Giles (F); Waived Marcus White (F) due to injury.
December 10	Acquired Darren Cooper (G); Acquired Cheyne Gadson (G) from Albuqerque via trade in exchange for Jasper Johnson;
	Waived Johnny Dukes (F)
December 9	Acquired Anthony Coleman (F); Waived Dominique Scales (F/C)
December 3	Acquired Marcus White (F); Waived Ryan Forehan-Kelly (F)
November 26	Waived Kenny Barnes (F); Waived Darren Cooper (G) due to injury.
November 20	Waived Terrence Whitters (G) and Keith Butler (C).
November 18	Waived Seth Robinson (F), Brandon Worthy (G) and John White (G).
November 11	Acquired Dwayne Mitchell (G) from Iowa via trade in exchange for Patrick Sanders (F).
October 1	Acquired Darren Cooper (G) as a returning player; Joe Crawford (G), Brandon Heath (G) and Patrick Sanders (G/F) as allocation
	players; and Johnny Dukes (F), Ryan Forehan-Kelly (G/F) and Rashid Byrd (C) as local try-out invitees.

#### **D-FENDERS 2009-10 TRANSACTIONS**

March 26	Acquired Ray Reese (F)
March 12	Waived Keith Clark (F)
March 10	Reacquired Keith Clark (F); Acquired James Peters (F)
March 7	Announced Diamon Simpson (F) has left the team.
February 27	Acquired Rodney Webb (F); Waived Keith Clark (F) due to injury;
February 2	Acquired Gabriel Hughes (C); Waived Sasha Cuic (F)
January 28	Acquired James Wright (G); Waived Lawrence McKenzie (G) due to injury.
January 14	Acquired Horace Wormely (G); Waived Gabe Pruitt (G)
December 23	Acquired Frank Robinson (G); Waived Terrance Gamble (F/C)
December 21	Acquired Terrance Gamble (F/C) from Bakersfield via trade in exchange for Longar Longar (C).
December 18	Acquired Keith Clark (F) from Tulsa via trade in exchange for Deron Washington (F/G).
December 16	Acquired Sasha Cuic (F) and Lawrence McKenzie (G); Waived Boo Jackson (F) and Horace Wormely (G)
December 3	Joe Crawford (G) returned to D-Fenders; Waived Chris Hayes (F)
December 2	Reacquired Gabe Pruitt (G); Waived Charlie Parker (G)
November 25	Waived Alan Wiggins Jr. (F)
November 17	Waived Gabe Pruitt (G) due to injury; Waived Christopher Moore (F), Moustapha N'Doye (C), Travis Pinick (G/F) and
	Jeremy Wise (G)
November 10	Joe Crawford (G) does not attend camp with D-Fenders.
November 6	Acquired Dar Tucker (G/F) from Idaho via trade in exchange for Earl Barron (C).
November 1	Acquired Earl Barron (C), Joe Crawford (G), Ryan Forehan-Kelly (G/F) and Longar Longar (C) as returning players;
	Gabe Pruitt (G) and Diamon Simpson (F) as allocation players; and Michael Fey (C), Boo Jackson (F) and Horace Wormely (G) as
	local try-out invitees.
	Total Lij vat III Itoto




# 2006-07 Los Angeles D-Fenders

#### Standing left to right:

Marco Nunez (trainer), Chucky Brown (assistant coach), Chet Mason, Jackie Manuel, Devin Green, Josh Gross, Brian Chase, Dan Panaggio (head coach), Thomas Archie (equipment manager)

<u>Seated left to right:</u> Andre Patterson, Aloysius Anagonye, Akin Akingbala, Duane Erwin, Kevin Johnson




				- Fiel	d Goal	ls -	- 3-]	Point F	G -	- Fre	e Thro	ws -	- Re	bound	ls -							
	G	Gs	MIN	FGM	FGA	PCT	3FG	3FGA	PCT	FTM	FTA	PCT	OR	$\mathbf{D}\mathbf{R}$	Тот	AST	$\mathbf{P}\mathbf{F}$	To	$\mathbf{B}\mathbf{s}$	ST	PTS	AVG
Devin Green	13	13	509	78	184	.424	16	39	.410	89	98	.837	13	49	62	54	37	52	12	21	254	19.5
Sean Banks	33	29	992	193	440	.439	41	132	.311	183	220	.832	46	94	140	100	77	113	16	22	610	18.5
Brian Chase	46	45	1613	276	624	.442	118	270	.437	76	82	.927	26	157	183	173	93	77	3	64	746	16.2
Andre Emmett	29	1	844	171	354	.483	17	61	.279	92	136	.676	64	87	151	59	47	69	3	36	451	15.6
Jordan Farmer	3	2	95	14	36	.389	2	12	.167	14	14	1.000	1	7	8	17	4	5	1	5	44	14.7
Nick Vander Laan	5	4	156	25	42	.595	0	0	.000	13	18	.722	20	42	62	7	24	15	3	4	63	12.6
T.J. Cummings	16	7	409	89	184	.484	0	1	.000	22	27	.815	28	51	79	21	58	26	3	7	200	12.5
Andre Patterson	50	36	1612	222	422	.526	1	7	.143	78	110	.709	125	235	360	99	134	81	78	49	523	10.5
Aloysius Anagonye	24	23	670	92	217	.424	0	3	.000	60	83	.723	61	75	136	33	81	43	13	28	244	10.2
Jackie Manuel	46	44	1324	178	427	.417	6	25	.240	76	126	.603	45	131	176	84	127	113	18	49	438	9.5
Wesley Wilson	27	10	561	106	192	.552	0	1	.000	32	42	.762	36	75	111	24	67	24	28	20	244	9.0
Kevin Johnson	16	3	291	44	85	.518	3	11	.273	43	58	.741	17	21	38	27	39	29	2	8	134	8.4
Akin Akingbala	14	7	311	42	84	.500	0	0	.000	23	36	.639	27	68	95	16	36	31	20	8	107	7.6
Nick Lewis	19	2	462	52	128	.406	5	19	.263	35	48	.729	34	61	95	16	51	29	12	5	144	7.6
Chet Mason	45	1	931	128	270	.474	2	12	.167	82	117	.701	77	86	163	72	83	66	12	35	340	7.6
Joshua Gross	14	3	201	30	68	.441	4	10	.400	17	26	.654	6	13	19	6	16	15	4	6	81	5.8
Daniel Horton	14	4	305	30	85	.353	7	30	.233	13	17	.765	3	23	26	40	25	20	3	14	80	5.7
Gary Hamilton	9	8	217	17	44	.386	0	0	.000	8	12	.667	19	28	47	18	39	18	5	14	42	4.7
Robert Dryden	2	0	31	4	9	.444	0	0	.000	0	0	.000	1	9	10	2	4	3	1	2	8	4.0
Andre Joseph	2	2	55	4	12	.333	0	0	.000	0	0	.000	0	1	1	5	5	7	0	2	8	4.0
John Gilchrist	10	0	152	14	42	.333	2	10	.200	6	8	.750	3	12	15	12	6	12	0	9	36	3.6
Jason McKrieth	7	0	94	8	23	.348	1	2	.500	5	5	1.000	3	12	15	10	7	7	2	4	22	3.1
Duane Erwin	9	3	138	8	29	.276	2	7	.286	9	13	.692	8	26	34	6	21	15	13	6	27	3.0
Babacar Camara	6	3	64	5	21	.238	0	0	.000	0	1	.000	5	6	11	8	17	2	0	0	10	1.7
Jeremee McGuire	6	0	49	4	9	.444	0	0	.000	2	4	.500	4	10	14	3	9	6	3	1	10	1.7

DATE	OPPONENT	W/L	RECORD	BOX SCORE	DATE	OPPONENT	W/L	RECORD	Box Score
Nov 24	at Anaheim	W	1-0	106-87	Feb 3	at Idaho	L	14-13	71-83
Nov 24 Nov 26	at Bakersfield	W	2-0	90-84	Feb 6	at Dakota	т.	14-13	96-105
Nov 28	Bakersfield	W	3-0	96-92	Feb 9	at Sioux Falls	W	15-14	104-94
Dec 1	at Colorado	т.	3-1	100-112	Feb 10	at Sioux Falls	T	15-14	74-91
Dec 2	at Fort Worth	L	3-2	95-113	Feb 15		W W	16-15	114-106
		W				Tulsa			
Dec 4	Sioux Falls	W	4-2	94-87	Feb 20	at Bakersfield	L	16-16	91-105
Dec 6	Sioux Falls	L	4-3	90-98	Feb 21	Arkansas	W	17-16	136-132 (20
Dec 8	Tulsa	W	5-3	90-77	Feb 23	Arkansas	W	18-16	111-101
Dec 10	Colorado	L	5-4	84-113	Mar 2	Anaheim	W	19-16	99-89
Dec 15	Idaho	L	5-5	86-96	Mar 3	at Albuquerque	L	19-17	100-108
Dec 19	at Dakota	W	6-5	96-91	Mar 7	at Tulsa	L	19-18	96-103
Dec 22	at Arkansas	W	7-5	92-86	Mar 9	at Colorado	L	19-19	103-114
Dec 23	at Austin	W	8-5	103-97	Mar 10	at Colorado	L	19-20	96-114
Dec 26	at Austin	W	9-5	105-87	Mar 16	Albuquerque	L	19-21	89-95
Dec 29	at Bakersfield	L	9-6	86-93	Mar 18	Fort Worth	L	19-22	93-96
Jan 5	Dakota	L	9-7	101-103	Mar 25	Bakersfield	L	19-23	92-103
Jan 7	Idaho	L	9-8	75-97	Mar 27	Fort Worth	W	20-23	125-98
Jan 12	Austin	Ĺ	9-9	97-108	Mar 30	Idaho	W	21-23	98-95
Jan 15	at Fort Worth*	W	10-9	111-103	Apr 1	Anaheim	L	21-24	109-101
Jan 16	Colorado*	Ĺ	10-10	85-103	Apr 3	Albuquerque	W	22-24	121-104
Jan 19	at Albuquerque	Ĺ	10-11	81-91	Apr 6	at Anaheim	Ľ	22-25	79-97
Jan 20	at Albuquerque	W	11-11	112-104	Apr 7	at Anaheim	Ĺ	22-26	111-113 (OT
Jan 22	Albuquerque	W	12-11	100-88	Apr 12	Anaheim	W	23-26	104-85
Jan 26	Colorado	Ľ	12-11	95-103	Apr 14	at Idaho	Ľ	23-27	83-90
Jan 28	Bakersfield	W	13-12	119-97	71pi 14	at Idano	L	4.5-41	03-70
Feb 2	at Idaho	W	14-12	94-83	*	Played in Sioux Falls, SI	2007 ND 4	D. I	)
red Z	at idano	W	14-12	24-03	· - Games	ruyeu in sioux raus, st	(2007 INDA)	D-League Snow	use)

# 2007-08 Los Angeles D-Fenders





#### Standing left to right:

Dan Panaggio (head coach), Rasheed Hazzard (assistant coach), Brian Chase, Errick Craven, Wendell White, Devin Green, Cecil Brown, Chucky Brown (assistant coach), Marco Nunez (trainer), Thomas Archie (equipment manager)

#### Seated left to right:

Stephane Lasme, Abdoulaye N'Diaye, Jelani McCoy, Darryl Watkins, Sean Banks

				- Fiel	d Goal	s -	- 3-1	Point F	'G -	- Free	e Thro	ws -	- Re	bound	ls -							
	G	Gs	MIN	FGM	FGA	Pct	3FG	3FGA	PCT	FTM	FTA	Pct	OR	DR	Тот	AST	$\mathbf{P}\mathbf{F}$	To	$\mathbf{B}\mathbf{s}$	ST	PTS	AVG
Sean Banks	49	48	1707	358	782	.458	70	209	.335	277	373	.743	76	189	265	148	115	144	33	35	1063	21.7
Coby Karl	17	17	638	94	209	.450	44	107	.411	65	78	.833	13	80	93	72	48	48	6	18	297	17.5
Brian Chase	36	25	1184	201	491	.409	81	218	.372	112	124	.903	12	124	136	131	44	59	0	33	595	16.5
Devin Green	24	24	837	153	313	.489	20	60	.333	68	86	.791	38	115	153	101	60	69	14	28	394	16.4
Cecil Brown	43	15	1125	193	409	.472	44	103	.427	104	128	.813	15	101	116	81	62	58	6	35	534	12.4
Wendell White	40	28	1122	209	403	.519	2	12	.167	52	80	.650	83	130	213	62	110	65	9	46	472	11.8
Jelani McCoy	36	25	1090	174	253	.688	0	1	.000	55	108	.509	75	208	283	118	105	92	74	27	403	11.2
Stephane Lasme	37	14	1070	139	268	.519	0	0	.000	113	149	.758	118	158	276	48	106	64	97	38	391	10.6
Errick Craven	40	17	773	133	261	.510	3	12	.250	49	66	.742	30	94	124	101	103	81	6	63	318	8.0
Brandon Wallace	22	10	648	72	161	.447	3	16	.188	27	44	.614	46	95	141	65	58	30	54	19	174	7.9
Darren Cooper	15	0	302	35	78	.449	12	26	.462	22	30	.733	5	38	43	22	25	18	2	7	104	6.9
Brian Morrison	23	2	287	45	117	.385	16	50	.320	10	15	.667	3	24	27	37	32	20	0	7	116	5.0
Darryl Watkins	18	16	356	35	72	.486	0	0	.000	19	27	.704	37	66	103	13	51	19	22	12	89	4.9
Abdoulaye N'Diaye	44	0	651	88	146	.603	0	0	.000	18	30	.600	67	107	174	20	124	49	41	12	194	4.4
Robert Whaley	21	9	271	43	93	.462	0	0	.000	3	7	.429	18	42	60	14	59	20	7	7	89	4.2
Marcus White	1	0	14	0	2	.000	0	0	.000	0	0	.000	0	3	3	0	2	1	0	1	0	0.0

DATE	OPPONENT	W/L	RECORD	BOX SCORE	DATE	OPPONENT	W/L	RECORD	BOX SCORE
Nov 25	Utah	W	1-0	109-92	Feb 8	at Idaho	L	18-9	90-104
Nov 27	Idaho	L	1-1	111-118	Feb 9	at Idaho	W	19-9	118-95
Nov 29	Rio Grande Valley	W	2-1	123-111	Feb 14	at Tulsa	W	20-9	113-99
Dec 1	at Anaheim	W	3-1	99-95	Feb 17	at Rio Grande Valley	L	20-10	109-116
Dec 2	at Bakersfield	L	3-2	110-121	Feb 19	Tulsa	W	21-10	104-100
Dec 7	at Utah	L	3-3	100-116	Feb 26	Anaheim	W	22-10	88-80
Dec 8	at Utah	W	4-3	107-94	Feb 28	Idaho	L	22-11	90-93
Dec 13	Bakersfield	W	5-3	115-105	Mar 2	Idaho	W	23-11	115-98
Dec 15	at Utah	W	6-3	130-126 (2OT)	Mar 7	Iowa	W	24-11	99-91
Dec 16	Bakersfield	W	7-3	117-101	Mar 9	Anaheim	W	25-11	98-91
Dec 20	at Iowa	W	8-3	104-96	Mar 11	Utah	W	26-11	96-87
Dec 22	at Sioux Falls	W	9-3	97-86	Mar 12	at Bakersfield	W	27-11	98-85
Dec 28	Bakersfield	L	9-4	119-121	Mar 14	at Colorado	W	28-11	99-96
Dec 29	at Bakersfield	W	10-4	114-110	Mar 16	at Albuquerque	L	28-12	100-116
Jan 4	Dakota	W	11-4	121-93	Mar 21	Bakersfield	L	28-13	97-105
Jan 11	at Anaheim	W	12-4	103-91	Mar 23	Albuquerque	W	29-13	112-107
Jan 13	Sioux Falls	W	13-4	98-94	Mar 26	Colorado	W	30-13	101-90
Jan 15	Fort Wayne *	W	14-4	110-97	Mar 28	Austin	L	30-14	108-115
Jan 17	at Austin *	W	15-4	97-88	Mar 30	Anaheim	W	31-14	111-110
Jan 20	at Fort Wayne	L	15-5	93-95	Apr 2	Idaho	W	32-14	105-100
Jan 22	at Dakota	L	15-6	96-98	Apr 5	at Anaheim	L	32-15	106-109(OT)
Jan 24	at Idaho	L	15-7	90-97	Apr 9	at Bakersfield	L	32-16	87-98
Jan 26	at Idaho	L	15-8	99-100	Apr 11	Anaheim	L	32-17	101-109
Jan 27	Utah	W	16-8	95-71	Apr 12	at Utah	L	32-18	118-130
Jan 29	Utah	W	17-8	106-85					
Feb 1	at Anaheim	W	18-8	107-102	* - Games	Played in Boise, ID (2008 N	BA D <b>-</b> Leag	gue Showcase)	




# 2008-09 Los Angeles D-Fenders

#### Standing left to right:

Dan Panaggio (head coach), Rasheed Hazzard (assistant coach), Charlie Parker, Dwayne Mitchell, Longar Longar, Duane Erwin, Chucky Brown (assistant coach), Thomas Archie (equipment manager), Nina Hsieh (trainer)

Seated left to right: Ryan Forehan-Kelly, Gabriel Hughes, Joe Crawford, Brandon Heath, Darren Cooper



						- Free Throws Rebounds -		ls -														
	G	Gs	MIN	FGM	FGA	PCT	3FG	3FGA	PCT	FTM	FTA	PCT	OR	DR	Тот	AST	$\mathbf{P}\mathbf{F}$	To	$\mathbf{B}\mathbf{s}$	ST	PTS	Avg
Joe Crawford	43	42	1641	325	684	.475	87	231	.377	159	192	.828	65	131	196	117	99	109	7	45	896	20.8
Dwayne Mitchell	49	49	1929	321	624	.514	15	63	.238	252	369	.683	86	252	338	210	130	135	16	93	909	18.6
Mickael Gelabale	6	0	188	39	78	.500	8	19	.421	10	12	.833	9	17	26	10	20	6	1	6	96	16.0
Brandon Heath	50	41	1644	299	674	.444	86	255	.337	84	112	.750	44	155	199	209	82	120	5	70	768	15.4
Ryan Forehan-Kelly	31	8	903	154	302	.510	46	96	.479	46	54	.852	29	111	140	100	91	32	18	53	400	12.9
CJ Giles	11	9	297	58	106	.547	0	2	.000	22	35	.629	29	62	91	9	50	18	23	7	138	12.5
Jasper Johnson	4	4	123	18	51	.353	2	8	.250	7	9	.778	8	16	24	13	16	10	3	9	45	11.3
Earl Barron	13	6	368	54	130	.415	0	1	.000	21	33	.636	38	55	93	31	45	30	9	7	129	9.9
Sun Yue	6	6	200	23	58	.397	8	21	.381	5	7	.714	2	18	20	22	18	12	14	8	59	9.8
Gabriel Hughes	35	27	733	112	202	.554	0	0	.000	86	122	.705	98	155	253	34	133	64	29	10	310	8.9
Cheyne Gadson	11	0	248	37	82	.451	7	20	.350	16	20	.800	7	18	25	25	11	22	1	7	97	8.8
Jamaal Brown	14	7	395	49	105	.467	0	1	.000	24	35	.686	29	45	74	21	42	18	5	5	122	8.7
Longar Longar	14	2	312	39	81	.481	0	0	.000	31	49	.633	25	62	87	14	44	19	19	5	109	7.8
Anthony Coleman	9	9	283	25	63	.397	0	6	.000	16	26	.615	13	36	49	16	33	26	14	4	66	7.3
Darren Cooper	43	14	1019	103	257	.401	49	118	.415	57	69	.826	12	69	81	102	50	48	5	39	312	7.3
Duane Erwin	14	8	334	41	93	.441	0	3	.000	17	28	.607	23	42	65	36	55	18	19	10	99	7.1
Charlie Parker	32	12	596	83	172	.483	9	25	.360	41	69	.594	30	40	70	55	34	28	7	32	216	6.8
Marcus White	9	3	180	22	50	.440	0	0	.000	13	17	.765	23	34	57	6	26	8	3	10	57	6.3
Rashid Byrd	19	0	297	41	100	.410	0	0	.000	11	32	.344	32	38	70	6	55	28	20	5	93	4.9
Lawrence McKenzie	10	1	135	14	38	.368	4	13	.308	3	6	.500	2	7	9	21	13	11	0	2	35	3.5
Curtis Terry	16	0	212	19	59	.322	8	30	.267	3	5	.600	4	20	24	11	20	13	0	1	49	3.1
Johnny Dukes	2	2	26	2	11	.182	0	0	.000	0	2	.000	2	2	4	3	7	2	0	1	4	2.0
Othella Harrington	3	0	42	2	7	.286	0	0	.000	2	3	.667	4	6	10	3	9	8	2	1	6	2.0
Dominique Scales	3	0	20	0	6	.000	0	0	.000	2	4	.500	1	2	3	0	6	1	1	0	2	0.7

DATE	OPPONENT	W/L	RECORD	BOX SCORE
Nov 28	Bakersfield	L	0-1	90-116
Nov 30	Reno	L	0-2	96-103
Dec 3	at Bakersfield	W	1-2	108-105
Dec 7	Tulsa	L	1-3	97-101 (OT)
Dec 10	Anaheim	W	2-3	90-76 ` ´
Dec 12	Idaho	L	2-4	93-100
Dec 14	Bakersfield	L	2-5	86-87
Dec 16	Idaho	L	2-6	81-92
Dec 19	at Sioux Falls	L	2-7	92-98
Dec 22	at Dakota	W	3-7	100-96
Dec 26	at Rio Grande Valley	L	3-8	96-102
Dec 27	at Austin	L	3-9	90-98
Jan 2	Dakota	W	4-9	106-101
Jan 5	at Bakersfield *	L	4-10	87-90
Jan 8	Utah *	L	4-11	78-92
Jan 9	Utah	L	4-12	100-110
Jan 11	at Reno	L	4-13	97-106
Jan 13	at Reno	L	4-14	114-119
Jan 16	Albuquerque	L	4-15	99-111
Jan 20	at Utah	L	4-16	85-113
Jan 22	Reno	W	5-16	119-109
Jan 24	at Anaheim	L	5-17	87-99
Jan 25	Anaheim	L	5-18	91-103
Jan 27	Idaho	W	6-18	106-103 (OT)
Jan 30	at Idaho	L	6-19	107-112
Jan 31	at Idaho	W	7-19	86-78

DATE	OPPONENT	W/L	RECORD	BOX SCORE
Feb 6	at Utah	Ĺ	7-20	105-113
Feb 7	at Albuquerque	L	7-21	97-107
Feb 9	Colorado	W	8-21	125-104
Feb 17	Austin	L	8-22	108-110
Feb 20	Rio Grande Valley	W	9-22	108-90
Feb 21	at Anaheim	W	10-22	116-104
Feb 26	Bakersfield	L	10-23	100-106
Feb 27	at Bakersfield	W	11-23	96-83
Mar 1	at Reno	L	11-24	115-125
Mar 3	Fort Wayne	W	12-24	123-116
Mar 6	Anaheim	W	13-24	108-103 (OT)
Mar 7	at Anaheim	L	13-25	95-97
Mar 13	at Idaho	L	13-26	100-111
Mar 15	at Colorado	W	14-26	111-107
Mar 17	Sioux Falls	L	14-27	89-92
Mar 19	Iowa	W	15-27	103-91
Mar 21	at Tulsa	Ĺ	15-28	97-98
Mar 26	at Fort Wayne	Ĺ	15-29	99-110
Mar 29	at Erie	Ĺ	15-30	94-97 (OT)
Apr 1	at Iowa	W	16-30	130-124 (OT)
Apr 3	Erie	Ë	16-31	83-93
Apr 5	Utah	W	17-31	102-91
Apr 7	at Utah	W	18-31	118-117
Apr 9	Reno	W	19-31	114-92
21p1 9	Keno	vv	17-31	117-74

<sup>\* -</sup> Games Played in Orem, UT (2009 NBA D-League Showcase)

# 2009-10 Los Angeles D-Fenders






Standing left to right:
Rasheed Hazzard (assistant coach), Chucky Brown (head coach), Keith Clark, Diamon Simpson, Michael Fey, Gabriel Hughes, Ryan Forehan-Kelly, Thomas Archie (equipment manager), Nina Hsieh (trainer)

Seated left to right: James Wright, Frank Robinson, Joe Crawford, Dar Tucker, Horace Wormely

				- Field Goals -		- 3-Point FG -		- Free Throws -				ls -										
	G	Gs	MIN	FGM	FGA	PCT	3FG	3FGA	PCT	FTM	FTA	PCT	OR	DR	Тот	AST	$\mathbf{P}\mathbf{F}$	To	$\mathbf{B}\mathbf{s}$	ST	PTS	AVG
Joe Crawford	32	16	1163	202	468	.432	43	145	.297	122	168	.726	23	76	99	98	61	63	11	29	569	17.8
Diamon Simpson	30	30	957	175	394	.444	0	1	.000	116	163	.712	113	176	289	65	89	45	42	54	466	15.5
Ryan Forehan-Kelly	50	47	1599	277	528	.525	82	173	.474	103	128	.805	48	190	238	154	123	54	18	65	739	14.8
James Peters	12	11	361	71	134	.530	1	5	.200	35	50	.700	23	42	65	20	33	28	7	9	178	14.8
James Wright	30	23	812	168	331	.508	17	44	.386	48	64	.750	8	36	44	90	27	45	3	16	401	13.4
Michael Fey	50	47	1285	263	463	.568	1	2	.500	113	138	.819	117	202	319	67	143	86	35	25	640	12.8
Frank Robinson	38	25	1170	172	400	.430	26	107	.243	101	146	.692	42	113	155	141	110	115	13	73	471	12.4
Boo Jackson	8	0	185	39	69	.565	0	0	.000	17	36	.472	19	18	37	6	17	11	2	4	95	11.9
Dar Tucker	46	12	982	203	480	.423	23	111	.207	100	150	.667	62	119	181	78	79	70	11	42	529	11.5
Gabe Pruitt	10	9	361	37	91	.407	3	26	.115	37	52	.712	11	35	46	39	21	34	4	17	114	11.4
Deron Washington	8	4	203	28	72	.389	2	9	.222	19	23	.826	7	31	38	11	30	22	5	1	77	9.6
Horace Wormely	43	19	1232	97	233	.416	27	77	.351	75	92	.815	13	108	121	165	104	79	14	4	296	6.9
Gabriel Hughes	28	3	467	70	131	.534	0	0	.000	54	77	.701	76	87	163	16	85	32	17	14	194	6.9
Chris Hayes	3	0	53	8	16	.500	0	1	.000	4	6	.667	1	6	7	6	3	8	1	1	20	6.7
Longar Longar	7	3	144	20	48	.417	0	0	.000	7	11	.636	12	28	40	3	17	9	9	1	47	6.7
Rodney Webb	18	0	329	49	90	.544	0	1	.000	23	34	.676	27	55	82	12	36	19	12	12	121	6.7
Ray Reese	3	1	85	7	22	.318	3	7	.429	1	2	.500	2	8	10	7	6	3	0	2	18	6.0
Sasha Cuic	12	0	172	25	79	.316	6	23	.261	13	18	.722	7	17	24	4	38	11	1	7	69	5.8
Keith Clark	21	0	388	45	85	.529	3	8	.375	11	23	.478	34	58	92	16	63	19	12	11	104	5.0
Lawrence McKenzie	10	0	172	16	42	.381	7	17	.412	4	4	1.000	4	13	17	16	11	18	2	4	43	4.3
Charlie Parker	3	0	42	4	9	.444	0	1	.000	0	0	.000	1	3	4	2	3	1	0	1	8	2.7

DATE	OPPONENT	W/L	RECORD	BOX SCORE	DATE	OPPONENT	W/L	RECORD	BOX SCORE
Nov 28	at New Mexico	W	1-0	103-99	Feb 16	Iowa	L	9-18	95-112
Nov 29	Bakersfield	W	2-0	87-82	Feb 18	Austin	W	10-18	111-107
Dec 1	Utah	L	2-1	84-85	Feb 20	at Idaho	L	10-19	103-106
Dec 4	Reno	L	2-2	79-101	Feb 21	New Mexico	L	10-20	95-101
Dec 5	at Reno	W	3-2	117-111 (OT)	Feb 26	Utah	L	10-21	110-118
Dec 9	Bakersfield	W	4-2 4-3	110-97	Feb 27	at Utah	L	10-22	124-126 (OT)
Dec 11	Idaho	L	4-3	95-105	Mar 2	Bakersfield	W	11-22	122-109 ` ′
Dec 13	Idaho	W	5-3	123-112	Mar 4	at Fort Wayne	W	12-22	112-103
Dec 22	Bakersfield	W	6-3	105-102 (OT)	Mar 5	at Fort Wayne	L	12-23	108-128
Dec 27	New Mexico	L	6-4	111-115 ` ´	Mar 7	at Dakota ´	L	12-24	102-104
Dec 29	New Mexico	W	7-4	91-80	Mar 9	Springfield	W	13-24	98-88
Jan 3	Rio Grande Valley	L	7-5	101-108 (OT)	Mar 10	at Idaho	L	13-25	119-125
Jan 4	at Maine	L	7-6	111-113	Mar 12	at Idaho	W	14-25	121-115 (OT)
Jan 7	Erie	L	7-7	89-102	Mar 13	at New Mexico	W	15-25	108-101
Jan 9	at Bakersfield	L	7-8	102-110	Mar 16	Bakersfield	L	15-26	112-117
Jan 15	Utah	L	7-9	97-102	Mar 19	Utah	L	15-27	107-128
Jan 16	at Bakersfield	W	8-9	103-96	Mar 21	Utah	W	16-27	106-86
Jan 22	at Dakota	L	8-10	97-117	Mar 23	Reno	L	16-28	101-114
Jan 24	at Dakota	L	8-11	95-114	Mar 24	Reno	L	16-29	100-117
Jan 28	at Austin	L	8-12	103-119	Mar 26	at Rio Grande Valley	L	16-30	95-110
Jan 29	at Austin	L	8-13	111-115	Mar 27	at Rio Grande Valley	L	16-31	117-120
Jan 31	at Rio Grande Valley	L	8-14	110-112	Mar 30	at Austin	L	16-32	94-101
Feb 2	at Bakersfield	L	8-15	100-102	Apr 2	at Idaho	L	16-33	99-122
Feb 3	at Bakersfield	W	9-15	125-122	Apr 3	at Idaho	L	16-34	101-114
Feb 8	Tulsa	L	9-16	100-101	-				
Feb 10	Tulsa	L	9-17	90-102					

# playoff records







# INDIVIDUAL PLAYOFF RECORDS

**OPPONENTS** 

## **D-FENDERS**

MINUTES PLAYE	7D		MINUTES PLAYE	יחי	
	at Idaho	4/10/00		Colorado	4/15/00
41 - Coby Karl 41 - Brandon Wallace	at idano Colorado	4/18/08 4/15/08	41 - Billy Thomas 39 - Randy Livingston	at Idaho	4/15/08 4/18/08
41 - Diandon Wanace	Colorado	4/13/08	39 - Kandy Livingston	at Idano	4/10/00
<b>POINTS</b>			POINTS		
23 - Jelani McCoy	at Idaho	4/18/08	20 - Luke Jackson	at Idaho	4/18/08
22 - Errick Craven	Colorado	4/15/08	20 - Billy Thomas	Colorado	4/15/08
			,		
FIELD GOALS M	ADE		FIELD GOALS M	<u>ADE</u>	
9 - Jelani McCoy	at Idaho	4/18/08	6 - Billy Thomas	Colorado	4/15/08
9 - Errick Craven	Colorado	4/15/08	5 - Randy Livingston	at Idaho	4/18/08
			5 - Cory Violette	at Idaho	4/18/08
FIELD GOALS AT	<u>l'TEMPTED</u>		5 - Taurean Green	Colorado	4/15/08
18 - Errick Craven	Colorado	4/15/08	5 - Roderick Riley	Colorado	4/15/08
16 - Brandon Wallace	Colorado	4/15/08	5 - John Thomas	Colorado	4/15/08
FREE THROWS I	MADE		FIELD GOALS AT	TEMPTED	
8 - Cecil Brown	Colorado	4/15/08	16 - Roberto Bergersen	at Idaho	4/18/08
7 - Coby Karl	at Idaho	4/18/08	16 - Cory Violette	at Idaho	4/18/08
, 300)		., -0, 00		_	
FREE THROWS A	ATTEMPTED		FREE THROWS N		
8 - Cecil Brown	Colorado	4/15/08	12 - Luke Jackson	at Idaho	4/18/08
7 - Coby Karl	at Idaho	4/18/08	8 - Mike Taylor	at Idaho	4/18/08
1 D	0		FREE THROWS A	TTEMPTED	
3-POINT FIELD			12 - Luke Jackson	at Idaho	4/18/08
3 - Coby Karl	at Idaho	4/18/08	12 - Mike Taylor	at Idaho at Idaho	4/18/08
3 - Brian Morrison	at Idaho	4/18/08	12 Mike Taylor	at Idano	1/ 10/ 00
3-POINT FIELD	GOALS ATTEMPT	ED	3-POINT FIELD	GOALS MADE	
10 - Coby Karl	at Idaho	4/18/08	3 - Taurean Green	Colorado	4/15/08
5 - Coby Karl	Colorado	4/15/08	2 - Roberto Bergersen	at Idaho	4/18/08
,			2 - Mike Taylor	at Idaho	4/18/08
REBOUNDS			2 - Kaniel Dickens	Colorado	4/15/08
15 - Brandon Wallace	at Idaho	4/18/08	2 - Eddie Gill	Colorado	4/15/08
12 - Brandon Wallace	Colorado	4/15/08	3-POINT FIELD	GOALS ATTEMPT	ED
			10 - Roberto Bergersen	at Idaho	4/18/08
<u>Assists</u>			8 - Billy Thomas	Colorado	4/15/08
8 - Errick Craven	Colorado	4/15/08	,		
6 - Coby Karl	at Idaho	4/18/08	<b>REBOUNDS</b>		
Correcto			13 - Cory Violette	at Idaho	4/18/08
<u>STEALS</u>		. / . 5 / 0 0	10 - John Thomas	Colorado	4/15/08
8 - Wendell White	Colorado	4/15/08			
4 - Coby Karl 4 - Errick Craven	at Idaho Colorado	4/18/08 4/15/08	<u>Assists</u>		
4 - Effick Clavell	Colorado	4/15/00	8 - Randy Livingston	at Idaho	4/18/08
<b>BLOCKS</b>			8 - Eddie Gill	Colorado	4/15/08
4 - Jelani McCoy	at Idaho	4/18/08	0		
3 - Brandon Wallace	at Idaho	4/18/08	<u>STEALS</u>		
3 - Brandon Wallace	Colorado	4/15/08	3 - Randy Livingston	at Idaho	4/18/08
			3 - Eddie Gill	Colorado	4/15/08
			<b>BLOCKS</b>		
			3 - Cory Violette	at Idaho	4/18/08
			1 - Multiple Times		., ., .,

## **TEAM PLAYOFF RECORDS**



#### **D-FENDERS HIGHS**

**POINTS** 

102 vs. Colorado 4/15/08

FIELD GOALS MADE

40 vs. Colorado 4/15/08

FIELD GOALS ATTEMPTED

86 vs. Colorado 4/15/08

FIELD GOALS %

.465 vs. Colorado 4/15/08

**FREE THROWS MADE** 

20 vs. Colorado 4/15/08

FREE THROWS ATTEMPTED

27 vs. Colorado 4/15/08

FREE THROW %

.813 at Idaho 4/18/08

3-POINT FIELD GOALS MADE

7 at Idaho 4/18/08

3-POINT FIELD GOALS ATTEMPTED

20 at Idaho 4/18/08

3-POINT FIELD GOAL %

.350 at Idaho 4/18/08

**REBOUNDS** 

44 vs. Colorado 4/15/08

**ASSISTS** 

25 vs. Colorado 4/15/08

<u>Steals</u>

14 vs. Colorado 4/15/08

**BLOCKS** 

7 at Idaho 4/18/08

**TURNOVERS** 

17 at Idaho 4/18/08

PERSONAL FOULS

26 at Idaho 4/18/08

**D-FENDERS LOWS** 

**POINTS** 

90 at Idaho 4/18/08

FIELD GOALS MADE

35 at Idaho 4/18/08

FIELD GOALS ATTEMPTED

84 at Idaho 4/18/08

FIELD GOALS %

.417 at Idaho 4/18/08

FREE THROWS MADE

13 at Idaho 4/18/08

FREE THROWS ATTEMPTED

6 at Idaho 4/18/08

FREE THROW %

.740 vs. Colorado 4/15/08

**3-POINT FIELD GOALS MADE** 

2 vs. Colorado 4/15/0

3-POINT FIELD GOALS ATTEMPTED

5 vs. Colorado 4/15/08

3-POINT FIELD GOAL %

.133 vs. Colorado 4/15/08

REBOUNDS

42 at Idaho 4/18/08

**ASSISTS** 

18 at Idaho 4/18/08

**STEALS** 

9 at Idaho 4/18/08

**BLOCKS** 

6 vs. Colorado 4/15/08

**TURNOVERS** 

6 vs. Colorado 4/15/08

PERSONAL FOULS

21 vs. Colorado 4/15/08



## PLAYOFF RESULTS

## L.A. D-FENDERS 102, COLORADO 95

April 15, 2008 Staples Center (Los Angeles, California) Officials: James Williams, Eric Dalen, Brent Barnaky

#### 2008 NBA D-LEAGUE QUARTERFINALS

	1	2	3	4	Final
Colorado	28	25	16	26	95
L.A. D-Fenders	28	19	24	31	102

#### Colorado 14ers

	Pos	Min	FGM-A	3PM-A	FTM-A	Off	Def	Reb	Ast	PF	Stl	TO	Blk	Pts
Kaniel Dickens	SF	33:28	4-13	2-7	3-4	0	7	7	5	2	1	2	1	13
John Thomas	PF	34:38	5-9	0-0	1-4	4	6	10	1	4	0	1	1	11
Roderick Riley	C	31:19	5-9	0-0	4-9	3	5	8	2	3	0	3	1	14
Billy Thomas	SG	41:09	6-15	1-8	7-8	2	4	6	0	4	0	4	0	20
Eddie Gill	PG	38:01	3-11	2-7	0-0	0	1	1	8	5	3	9	0	8
Taurean Green		20:08	5-8	3-3	3-4	1	2	3	1	3	1	3	0	16
Justin Cage		29:43	4-6	1-2	4-4	3	4	7	2	2	0	2	1	13
Eric Osmundson		11:34	0-2	0-1	0-0	0	1	1	0	1	0	1	0	0
Totals		240	32-73	9-28	22-33	13	30	43	19	24	5	25	4	95
			43.8%	32.1%	66.7%	Total	Reb:	43						

#### Los Angeles D-Fenders

	Pos	Min	FGM-A	3PM-A	FTM-A	Off	Def	Reb	Ast	PF	Stl	TO	Blk	Pts
Sean Banks	SF	21:54	5-10	0-1	1-2	2	2	4	2	2	0	4	0	11
Brandon Wallace	PF	40:35	7-16	1-3	1-2	3	9	12	1	1	1	2	3	16
Jelani McCoy	C	33:05	6-7	0-0	0-1	1	7	8	3	5	0	2	1	12
Coby Kar	SG	33:32	2-11	0-5	3-4	1	4	5	5	2	0	0	1	7
Errick Craven	PG	32:54	9-18	0-1	4-6	5	2	7	8	4	4	2	0	22
Cecil Brown		33:15	4-11	1-4	8-8	0	3	3	4	0	1	2	0	17
Wendell White		31:08	7-11	0-1	3-4	1	2	3	2	3	8	3	0	17
Darren Cooper		02:52	0-0	0-0	0-0	0	0	0	0	0	0	1	0	0
Abdoulaye N'Diaye		10:45	0-2	0-0	0-0	1	1	2	0	4	0	0	1	0
Totals		240	40-86	2-15	20-27	14	30	44	25	21	14	16	6	102
			46.5%	13.3%	74.1%	Tota	l Reb	: 44						

# PLAYOFF RESULTS



## IDAHO 97, L.A. D-FENDERS 90

April 18, 2008

CenturyLink Arena Boise (Boise, Idaho)

Officials: Curtis Blair, Haywoode Workman, Marat Kogut

#### 2008 NBA D-LEAGUE SEMIFINALS

1 2 3 4 Final L.A. D-Fenders 30 22 22 16 90 Idaho 29 27 19 22 97


#### **Los Angeles D-Fenders**

	Pos	Min	FGM-A	3PM-A	FTM-A	Off	Def	Reb	Ast	PF	Stl	TO	Blk	Pts
Wendell White	SF	30:43	4-12	0-1	0-0	3	4	7	3	4	1	1	0	8
Brandon Wallace	PF	33:12	4-9	0-0	0-0	2	13	15	2	2	0	3	3	8
Jelani McCoy	C	37:59	9-14	0-0	5-6	1	7	8	4	4	1	3	4	23
Coby Karl	SG	40:39	5-15	3-10	7-7	0	1	1	6	3	4	1	0	20
Errick Craven	PG	35:18	2-9	0-1	0-0	1	2	3	1	4	2	4	0	4
Cecil Brown		33:33	5-15	1-4	0-1	1	3	4	1	2	0	1	0	11
Brian Morrison		08:24	4-6	3-4	0-0	0	0	0	1	4	1	2	0	11
Darren Cooper		07:46	1-2	0-0	1-2	0	0	0	0	1	0	0	0	3
Abdoulaye N'Diaye		12:26	1-2	0-0	0-0	2	2	4	0	2	0	2	0	2
Totals		240	35-84	7-20	13-16	10	32	42	18	26	9	17	7	90
			41.7%	35.0%	81.3%	Total Reb: 42								

#### Idaho Stampede

	Pos	Min	FGM-A	3PM-A	FTM-A	Off	Def	Reb	Ast	PF	Stl	TO	Blk	Pts
Jason Ellis Starter	SF	34:47	4-9	0-0	2-2	8	1	9	1	3	1	1	1	10
Brent Petway	PF	23:46	2-3	0-1	2-2	0	1	1	0	0	1	1	1	6
Cory Violette	C	38:24	5-16	0-0	4-6	3	10	13	1	1	1	4	3	14
Roberto Bergersen	SG	22:41	4-16	2-10	4-4	0	3	3	2	2	2	1	0	14
Randy Livingston	PG	39:19	5-11	0-2	0-0	0	7	7	8	4	3	2	0	10
Luke Jackson		25:39	4-6	0-2	12-12	0	3	3	1	5	2	3	1	20
Mike Taylor		32:55	4-8	2-3	8-12	0	8	8	0	1	2	2	1	18
Josh McRoberts		22:29	2-5	0-0	1-2	2	7	9	2	0	1	2	0	5
Totals		240	30-74	4-18	33-40	13	40	53	15	16	13	16	7	97
			40.5%	22.2%	82.5%	Tota	1 Reb	53						

# the opponents







## **AUSTIN TOROS**

NBA AFFILIATION: SAN ANTONIO SPURS

#### **AUSTIN TOROS**

12885 N. Highway 183, Suite 207 Austin, TX 78750 Tel: (512) 236-8333; Fax: (512) 236-8444 Arena: Cedar Park Center Media Relations Contact: Perri Travillion (ptravillion@austintoros.com)

|--|

**D-FENDERS VS. TOROS** 1-3

 HOME
 AWAY
 NEUTRAL
 OVERALL

 1-3
 2-4
 1-0
 4-7

#### **CURRENT STREAK**

Lost 1

#### **LAST HOME LOSS**

2/17/09 (108-110)

## MOST POINTS ALLOWED 115 at Austin, 1/29/10

115 at Austin, 1/29/10 115 vs. Austin, 3/28/08

#### **CURRENT HOME STREAK**

Won 1

#### **LAST ROAD LOSS**

3/30/10 (94-101)

#### FEWEST POINTS SCORED

90 at Austin, 12/27/08

#### **CURRENT ROAD STREAK**

Lost 4

#### LARGEST WINNING MARGIN

18 at Austin (105-87), 12/26/06

#### FEWEST POINTS ALLOWED

87 at Austin, 12/26/06

#### LAST HOME WIN

2/18/10 (111-107)

#### LARGEST LOSING MARGIN

16 at Austin (103-119), 1/28/10

#### HIGH INDIV. GAME (D-FENDERS)

32, Joe Crawford vs. Austin, 2/17/09

#### LAST ROAD WIN

12/26/06 (105-87)

#### **MOST POINTS SCORED**

111 vs. Austin, 2/18/10 111 at Austin, 1/29/10

#### HIGH INDIV. GAME (TOROS)

30, Malik Hairston at Austin, 1/29/10

DATE	OPPONENT	W/L	BOX SCORE
12/23/06	at Austin	W	103-97
12/26/06	at Austin	W	105-87
1/12/07	Austin	L	97-108
1/17/08	at Austin *	W	97-88
3/28/08	Austin	L	108-115
12/27/08	at Austin	L	90-98
2/17/09	Austin	L	108-110
1/28/10	at Austin	L	103-119
1/29/10	at Austin	L	111-115
2/18/10	Austin	W	111-107
3/30/10	at Austin	L	94-101

<sup>\* -</sup> Game Played in Boise, ID (2008 NBA D-League Showcase)

## BAKERSFIELD JAM



NBA Affiliations: LA Clippers, Phoenix Suns, Toronto Raptors

#### **BAKERSFIELD JAM**

1400 Norris Road Bakersfield, CA 93308 Tel: (661) 615-6550; Fax: (661) 615-6555 Arena: Jam Events Center Media Relations Contacts: Natalya Pyatkovska (natalya@bakersfieldjam.com)

ALL-TIME WIN / LOSS	
	TT

OVERALL NEUTRAL AWAY D-FENDERS VS. JAM 7-6 0 - 115-14 8-7

**CURRENT STREAK** 

Lost 1

LAST HOME LOSS 3/16/10 (112-117)

MOST POINTS ALLOWED

122 at Bakersfield, 2/3/10

**CURRENT HOME STREAK** 

Lost 1

**LAST ROAD LOSS** 

2/2/10 (100-102)

**FEWEST POINTS SCORED** 

86 vs. Bakersfield, 12/14/08 86 at Bakersfield, 12/29/06

**CURRENT ROAD STREAK** 

Won 1

LARGEST WINNING MARGIN

22 vs. Bakersfield (119-97), 1/28/07

**FEWEST POINTS ALLOWED** 

82 vs. Bakersfield, 11/29/09

**LAST HOME WIN** 

3/2/10 (122-109)

**LARGEST LOSING MARGIN** 

**HIGH INDIV. GAME (D-FENDERS)** 

35, Scooter McFadgon vs. Bakersfield, 12/28/07

26 vs. Bakersfield (90-116), 11/28/08 32, Sean Banks at Bakersfield, 3/12/08

LAST ROAD WIN

2/3/10 (125-122)

MOST POINTS SCORED

125 at Bakersfield, 2/3/10

HIGH INDIV. GAME (JAM)

DATE	OPPONENT	W/L	BOX SCORE	DATE	OPPONENT	W/L	BOX SCORE
11/26/06 11/28/06 12/29/06 1/28/07 2/20/07 3/25/07	at Bakersfield Bakersfield at Bakersfield Bakersfield at Bakersfield Bakersfield	W W L W L L	90-84 96-92 86-93 119-97 91-105 92-103	11/28/08 12/3/08 12/14/08 1/5/09 2/26/09 2/27/09	Bakersfield at Bakersfield Bakersfield at Bakersfield * Bakersfield at Bakersfield	L W L L W	90-116 108-105 86-87 87-90 100-106 96-83
12/2/07 12/13/07 12/16/07 12/28/07 12/29/07 3/12/08 3/21/08 4/9/08	at Bakersfield Bakersfield Bakersfield Bakersfield at Bakersfield at Bakersfield Bakersfield at Bakersfield	L W W L W W L L	110-121 115-105 117-101 119-121 114-110 98-85 97-105 87-98	11/29/09 12/9/09 12/22/09 1/9/10 1/16/10 2/2 /10 2/3/10 3/2/10 3/16/10	Bakersfield Bakersfield Bakersfield at Bakersfield at Bakersfield at Bakersfield Bakersfield Bakersfield	W W W L W L W W L	87-82 110-97 105-102 (OT) 102-110 103-96 100-102 125-122 122-109 112-117

<sup>\* -</sup> Game Played in Orem, UT (2009 NBA D-League Showcase)



## **CANTON CHARGE**

NBA AFFILIATION: CLEVELAND CAVALIERS

### **CANTON CHARGE**

1101 Market Avenue North Canton, OH 44702 Tel: (330) 489-1701; Fax: (330) 489-1703 Arena: Canton Memorial Civic Center Media Relations Contact: Jeff Schaefer (jschaefer@cantoncharge.com)

ALL-TIME WIN / LOSS				
	Номе	AWAY	NEUTRAL	OVERALL
D-FENDERS VS. CANTON	-	-	-	-
ALL-TIME TOTALS	4-4	3-4	-	7-8

**CURRENT STREAK** 

Won 1

**LAST HOME LOSS** 2/21/10 (95-101)

MOST POINTS ALLOWED 116 vs. Albuquerque, 3/16/08

**CURRENT HOME STREAK** 

Lost 1

**LAST ROAD LOSS** 2/7/09 (97-107)

FEWEST POINTS SCORED 81 at Albuquerque, 1/19/07

**CURRENT ROAD STREAK** 

Won 2

**LARGEST WINNING MARGIN** 

17 vs. Albuquerque (1221-104), 4/3/07

FEWEST POINTS ALLOWED

80 vs. New Mexico, 12/29/09

LAST HOME WIN

12/29/09 (91-80)

**LARGEST LOSING MARGIN** 16 at Albuquerque (100-116), 3/16/08

HIGH INDIV. GAME (D-FENDERS)

33, Brian Chase vs. Albuquerque, 4/3/07

LAST ROAD WIN

3/13/10 (108-101)

**MOST POINTS SCORED** 

121 vs. Albuquerque, 4/3/07

HIGH INDIV. GAME (CHARGE)

42, Alando Tucker at New Mexico, 3/16/08

DATE	OPPONENT	W/L	BOX SCORE
1/19/07	at Albuquerque	L	81-91
1/20/07	at Albuquerque	W	112-104
1/22/07	Albuquerque	W	100-88
3/3/07	at Albuquerque	L	100-108
3/16/07	Albuquerque	L	89-95
4/3/07	Albuquerque	W	121-104
3/16/08	at Albuquerque	L	100-116
3/23/08	Albuquerque	W	112-107
1/16/09	Albuquerque	L	99-111
2/7/09	at Albuquerque	L	97-107

DATE	OPPONENT	W/L	Box Scor
11/28/09	at New Mexico	W	103-99
12/27/09	New Mexico	L	111-115
12/29/09	New Mexico	W	91-80
2/21/10	New Mexico	L	95-101
3/13/10	at New Mexico	W	108-101

## **DAKOTA WIZARDS**

**NBA AFFILIATION: GOLDEN STATE WARRIORS** 



**DAKOTA WIZARDS** 

315 South 5th St. Bismarck, ND 58504 Tel: (701) 258-2255; Fax: (701) 255-7967 Arena: Bismarck Civic Center Media Relations Contact: Scott Woodmansee (swoody@dakotawizards.com)

ALL-TIME	W/IN	1	I nee
ALL-TIME	WIIN	Ι.	LUSS

	Номе	AWAY	NEUTRAL	OVERALL
D-FENDERS VS. WIZARDS	2-1	2-5	-	4-6

**CURRENT STREAK** 

Lost 3

LAST HOME LOSS

1/5/07 (101-103)

**MOST POINTS ALLOWED** 

117 at Dakota, 1/22/10

**CURRENT HOME STREAK** 

Won 2

LAST ROAD LOSS

3/7/10 (102-104)

**FEWEST POINTS SCORED** 

95 at Dakota, 1/24/10

**CURRENT ROAD STREAK** 

Lost 3

LARGEST WINNING MARGIN

28 vs. Dakota (121-93), 1/4/08

**FEWEST POINTS ALLOWED** 

91 at Dakota, 12/19/06

**LAST HOME WIN** 

1/2/09 (106-101)

LARGEST LOSING MARGIN

20 at Dakota (97-117), 1/22/10

HIGH INDIV. GAME (D-FENDERS)

28, Devin Green vs. Dakota, 1/4/08

LAST ROAD WIN

12/22/08 (100-96)

MOST POINTS SCORED

121 vs. Dakota, 1/4/08

**HIGH INDIV. GAME (WIZARDS)** 

30, Romel Beck at Dakota, 1/24/10

DATE	OPPONENT	W/L	BOX SCORE
12/19/06	at Dakota	W	96-91
1/5/07	Dakota	L	101-103
2/6/07	at Dakota	L	96-105
1/4/08	Dakota	W	121-93
1/22/08	at Dakota	L	96-98
12/22/08	at Dakota	W	100-96
1/2/09	Dakota	W	106-101
1/22/10	at Dakota	L	97-117
1/24/10	at Dakota	L	95-114
3/7/10	at Dakota	L	102-104



## **ERIE BAYHAWKS**

NBA AFFILIATION: NEW YORK KNICKS

### ERIE BAYHAWKS

110 East 8th Street
Erie, PA 16501
Tel: (814) 790-5600; Fax: (814) 790-5608
Arena: Tullio Arena
Media Relations Contact: Matt Bresee
(matt.bresee@nbaerie.com)

|--|

	Номе	AWAY	NEUTRAL	OVERALL
D-FENDERS VS. BAYHAWKS	0-2	0-1	-	0-3

**CURRENT STREAK** 

Lost 3

**LAST HOME LOSS** 

1/7/10 (89-102)

MOST POINTS ALLOWED

102 vs. Erie, 1/7/10

**CURRENT HOME STREAK** 

Lost 2

LAST ROAD LOSS

3/29/09 (94-97 OT)

**FEWEST POINTS SCORED** 

83 vs. Erie, 4/3/09

**CURRENT ROAD STREAK** 

Lost 1

**LARGEST WINNING MARGIN** 

n/a

FEWEST POINTS ALLOWED

93 vs. Erie, 4/3/09

**LAST HOME WIN** 

n/a

**LARGEST LOSING MARGIN** 

13 vs. Erie (89-102), 1/7/10

HIGH INDIV. GAME (D-FENDERS)

28, Ryan Forehan-Kelly vs. Erie, 1/7/10

**LAST ROAD WIN** 

n/a

**MOST POINTS SCORED** 

94 at Erie, 3/29/09

**HIGH INDIV. GAME (BAYHAWKS)** 

30, Erik Daniels vs. Erie, 4/3/09

DATE	OPPONENT	W/L	BOX SCORE
3/29/09 4/3/09	at Erie Erie	L L	94-97 (OT) 83-93
1/7/10	Erie	L	89-102

## FORT WAYNE MAD ANTS

NBA AFFILIATIONS: DETROIT PISTONS, INDIANA PACERS, MILWAUKEE BUCKS



### FORT WAYNE MAD ANTS

1910 St. Joe Center Rd, Suite 61 Fort Wayne, IN 46825 Tel: (260) 469-4667; Fax: (260) 469-4674 Arena: Allen County War Memorial Coliseum Media Relations Contact: Heidi Busch (heidi@fortwaynehoops.com)

ALL-TIME	WIN	/ Loss

	Номе	AWAY	NEUTRAL	OVERALL
D-FENDERS VS. MAD ANTS	1-0	1-3	1-0	3-3

**CURRENT STREAK** 

Lost 1

**LAST HOME LOSS** 

n/a

**MOST POINTS ALLOWED** 

128 at Fort Wayne, 3/5/10

**CURRENT HOME STREAK** 

Won 1

LAST ROAD LOSS

3/5/10 (108-128)

**FEWEST POINTS SCORED** 

93 at Fort Wayne, 1/20/08

**CURRENT ROAD STREAK** 

Lost 1

**LARGEST WINNING MARGIN** 

13 vs. Fort Wayne (110-97), 1/15/08

FEWEST POINTS ALLOWED

95 at Fort Wayne, 1/20/08

LAST HOME WIN

3/3/09 (123-116)

LARGEST LOSING MARGIN

20 at Fort Wayne (108-128), 3/5/10

HIGH INDIV. GAME (D-FENDERS)

27, Dwayne Mitchell vs. Fort Wayne, 3/3/09

**LAST ROAD WIN** 

3/4/10 (112-103)

MOST POINTS SCORED

123 vs. Fort Wayne, 3/3/09

HIGH INDIV. GAME (MAD ANTS) 30, Oliver Lafayette at Fort Wayne, 3/5/10

DATE	OPPONENT	W/L	BOX SCORE	
1/15/08	Fort Wayne * at Fort Wayne	W	110-97	
1/20/08		L	93-95	
3/3/09	Fort Wayne	W	123-116	
3/26/09	at Fort Wayne	L	99-110	
3/4/10	at Fort Wayne	W	112-103	
3/5/10	at Fort Wayne	L	108-128	

<sup>\* -</sup> Game Played in Boise, ID (2008 NBA D-League Showcase)



### **IDAHO STAMPEDE**

NBA AFFILIATIONS: DENVER NUGGETS, PORTLAND TRAIL BLAZERS, UTAH JAZZ

### IDAHO STAMPEDE

233 South Capitol Blvd., Suite 100 Boise, ID 83702 Tel: (208) 388-4667; Fax: (208) 388-3845 Arena: Qwest Arena Media Relations Contact: Travis Tate (travis@idahostampede.com)

ALL-TIME	WIN	/ Loss

 HOME
 AWAY
 NEUTRAL
 OVERALL

 D-FENDERS VS. STAMPEDE
 5-7
 4-11
 9-18

**CURRENT STREAK** 

Lost 2

<u>Last Home Loss</u> 12/11/09 (95-105)

MOST POINTS ALLOWED

125 at Idaho, 3/10/10

**CURRENT HOME STREAK** 

Won 1

LAST ROAD LOSS

4/3/10 (101-114)

**FEWEST POINTS SCORED** 

71 at Idaho, 2/3/07

**CURRENT ROAD STREAK** 

Lost 2

LARGEST WINNING MARGIN

23 at Idaho (118-95), 2/9/08

FEWEST POINTS ALLOWED

78 at Idaho, 1/31/09

**LAST HOME WIN** 

12/13/09 (123-112)

<u>LARGEST LOSING MARGIN</u> 23 at Idaho (99-122), 4/2/10 HIGH INDIV. GAME (D-FENDERS) 42, Sean Banks at Idaho, 2/9/08

LAST ROAD WIN

3/12/10 (121-115 OT)

**MOST POINTS SCORED** 

123 vs. Idaho, 12/13/09

**HIGH INDIV. GAME (STAMPEDE)** 

31, Luke Jackson vs. Idaho, 1/27/09 31, Sundiata Gaines vs. Idaho, 12/11/09

DATE	OPPONENT	W/L	BOX SCORE	DATE	OPPONENT	W/L	BOX SCORE
12/15/06	Idaho	L	86-96	12/12/08	Idaho	L	93-100
1/7/07	Idaho	L	75-97	12/16/08	Idaho	L	81-92
2/2/07	at Idaho	W	94-83	1/27/09	Idaho	W	106-103 (OT)
2/3/07	at Idaho	Ĺ	71-83	1/30/09	at Idaho	Ĺ	107-112
3/30/07	Idaho	W	98-95	1/31/09	at Idaho	W	86-78
4/14/07	at Idaho	Ĺ	83-90	3/13/09	at Idaho	Ĺ	100-111
11/27/07	Idaho	L	111-118	12/11/09	Idaho	L	95-105
1/24/08	at Idaho	L	90-97	12/13/09	Idaho	W	123-112
1/26/08	at Idaho	L	99-100	2/20/10	at Idaho	L	103-106
2/8/08	at Idaho	L	90-104	3/10/10	at Idaho	L	119-125
2/9/08	at Idaho	W	118-95	3/12/10	at Idaho	W	121-115 (OT)
2/28/08	Idaho	L	90-93	4/2 /10	at Idaho	Ĺ	99-122
3/2/08	Idaho	W	115-98	4/3/10	at Idaho	L	101-114
4/2/08	Idaho	W	105-100	, - , -			

## **IOWA ENERGY**

NBA AFFILIATIONS: CHICAGO BULLS, NEW ORLEANS HORNETS, WASHINGTON WIZARDS



**IOWA ENERGY** 

730 3rd Street Des Moines, Iowa 50309 Tel: (515) 564-8550; Fax: (515) 564-8551 Arena: Wells Fargo Arena Media Relations Contacts: Chris Makris (cmakris@iowanba.com)

**ALL-TIME WIN / LOSS** 

OVERALL Номе NEUTRAL AWAY 2-1 4-1

D-FENDERS VS. ENERGY

2-0

**CURRENT STREAK** 

Lost 1

**LAST HOME LOSS** 

2/16/10 (95-112)

**LAST ROAD LOSS** 

**FEWEST POINTS SCORED** 

**MOST POINTS ALLOWED** 

95 vs. Iowa, 2/16/10

124 at Iowa (OT), 4/1/09 112 vs. Iowa, 2/16/10

**CURRENT ROAD STREAK** 

**CURRENT HOME STREAK** 

Won 2

Lost 1

**LARGEST WINNING MARGIN** 

12 vs. Iowa (103-91), 3/19/09

**FEWEST POINTS ALLOWED** 

91 vs. Iowa, 3/19/09 91 vs. Iowa, 3/7/08

**LAST HOME WIN** 

3/19/09 (103-91)

**LARGEST LOSING MARGIN** 

17 vs. Iowa (95-112), 2/16/10

**HIGH INDIV. GAME (D-FENDERS)** 

30, Brian Chase vs. Iowa, 3/7/08

**LAST ROAD WIN** 

4/1/09 (130-124 OT)

**MOST POINTS SCORED** 

130 at Iowa (OT), 4/1/09 104 at Iowa, 12/20/07

**HIGH INDIV. GAME (ENERGY)** 

37, Othyus Jeffers at Iowa, 4/1/09

DATE	OPPONENT	W/L	BOX SCORE
12/20/07	at Iowa	W	104-96
3/7/08	Iowa	W	99-91
3/19/09	Iowa	W	103-91
4/1/09	at Iowa	W	130-124 (OT)
2/16/10	Iowa	L	95-112



## MAINE RED CLAWS

NBA AFFILIATIONS: BOSTON CELTICS, CHARLOTTE BOBCATS, PHILADELPHIA 76ERS

### MAINE RED CLAWS

413 Congress Street
Portland, ME 04101
Tel: 207-210-6655; Fax: 207-210-6659
Arena: Portland Exposition Building
Media Relations Contact: Jana Spaulding
(jspaulding@maineredclaws.com)

ALL-TIME	WIN	<u>/ Loss</u>

	Номе	AWAY	NEUTRAL	OVERALL
D-FENDERS VS. RED CLAWS	-	0-1	-	0-1

**CURRENT STREAK** 

Lost 1

**LAST HOME LOSS** 

**LAST ROAD LOSS** 

1/4/10 (111-113)

n/a

MOST POINTS ALLOWED

113 at Maine, 1/4/10

**CURRENT HOME STREAK** 

n/a

FEWEST POINTS SCORED

111 at Maine, 1/4/10

**CURRENT ROAD STREAK** 

Lost

**LARGEST WINNING MARGIN** 

n/a

**FEWEST POINTS ALLOWED** 

113 at Maine, 1/4/10

**LAST HOME WIN** 

n/a

**LARGEST LOSING MARGIN** 

2 at Maine (111-113), 1/4/10

**HIGH INDIV. GAME (D-FENDERS)** 

22, Diamon Simpson at Maine, 1/4/10

**LAST ROAD WIN** 

n/a

**MOST POINTS SCORED** 

111 at Maine, 1/4/10

HIGH INDIV. GAME (RED CLAWS)

22, Billy Thomas at Maine, 1/4/10

DATE	OPPONENT	W/L	BOX SCORE
1/4/10	at Maine	L	111-113

## **RENO BIGHORNS**





### **RENO BIGHORNS**

250 Evans Avenue Reno, NV 89501 Tel: (775) 284-2622; Fax: (775) 284-8622 Arena: Reno Events Center Media Relations Contact: Zach O'Brien (zobrien@renobighorns.com)

	HOME	AWAY	NEUTRAL	Overall
D-FENDERS VS. BIGHORNS	2-4	1-3	-	3-7

**CURRENT STREAK** 

Lost 2

Lost 3

**LAST HOME LOSS** 

3/24/10 (100-117)

LAST ROAD LOSS

**CURRENT ROAD STREAK** 

**CURRENT HOME STREAK** 

**LAST HOME WIN** 

4/9/09 (114-92)

**LAST ROAD WIN** 

12/5/09 (117-111 OT)

3/1/09 (115-125)

**LARGEST WINNING MARGIN** 

22 vs. Reno (114-92), 4/9/09

LARGEST LOSING MARGIN

22 vs. Reno (79-101), 12/4/09

**MOST POINTS SCORED** 

119 vs. Reno, 1/22/09

**MOST POINTS ALLOWED** 

125 at Reno, 3/1/09

**FEWEST POINTS SCORED** 

79 vs. Reno, 12/4/09

**FEWEST POINTS ALLOWED** 

92 vs. Reno, 4/9/09

**HIGH INDIV. GAME (D-FENDERS)** 

38, Brandon Heath at Reno, 1/11/09

**HIGH INDIV. GAME (BIGHORNS)** 

35, Desmon Farmer at Reno, 12/5/09

DATE	OPPONENT	W/L	BOX SCORE
11/30/08 1/11/09 1/13/09 1/22/09 3/1/09 4/9/09	Reno at Reno at Reno Reno at Reno Reno	L L W L W	96-103 97-106 114-119 119-109 115-125 114-92
12/4/09 12/5/09 3/23/10 3/24/10	Reno at Reno Reno Reno	L W L L	79-101 117-111 (OT) 101-114 100-117



## RIO GRANDE VALLEY VIPERS

**NBA AFFILIATION: HOUSTON ROCKETS** 

### RIO GRANDE VALLEY VIPERS

4500 North 10th Street, Suite 315 McAllen, TX 78504 Tel: (956) 972-1144; Fax: (956) 972-1150 Arena: State Farm Arena Media Relations Contact: Bianca Cantu (bcantu@rgvipers.com)

ALL-TIME	WIN	/ Loss

 HOME
 AWAY
 NEUTRAL
 OVERALL

 D-FENDERS VS. VIPERS
 2-1
 0-5
 2-6

**CURRENT STREAK** 

Lost 4

CURRENT HOME STREAK

Lost 1

**CURRENT ROAD STREAK** 

Lost 5

**LAST HOME WIN** 

2/20/09 (108-90)

**LAST ROAD WIN** 

n/a

**LAST HOME LOSS** 

1/3/10 (101-108 OT)

**LAST ROAD LOSS** 

3/27/10 (117-120)

**LARGEST WINNING MARGIN** 

18 vs. Rio Grande Valley (108-90), 2/20/09

**LARGEST LOSING MARGIN** 

15 at Rio Grande Valley (95-110), 3/26/10

**MOST POINTS SCORED** 

123 vs. Rio Grande Valley, 11/29/07

**MOST POINTS ALLOWED** 

120 at Rio Grande Valley, 3/27/10

FEWEST POINTS SCORED

95 at Rio Grande Valley, 3/27/10

**FEWEST POINTS ALLOWED** 

90 vs. Rio Grande Valley, 2/20/09

**HIGH INDIV. GAME (D-FENDERS)** 

29, Sean Banks at Rio Grande Valley, 2/17/08

**HIGH INDIV. GAME (VIPERS)** 

39, Desmon Farmer at Rio Grande Valley, 2/17/08

DATE	OPPONENT	W/L	BOX SCORE
11/29/07	Rio Grande Valley	$_{ m L}^{ m W}$	123-111
2/17/08	at Rio Grande Valley		109-116
12/26/08	at Rio Grande Valley	L	96-102
2/20/09	Rio Grande Valley	W	108-90
1/3/10	Rio Grande Valley	L	101-108 (OT)
1/31/10	at Rio Grande Valley	L	110-112
3/26/10	at Rio Grande Valley	L	95-110
3/27/10	at Rio Grande Valley	L	117-120

## SIOUX FALLS SKYFORCE



NBA AFFILIATION: MIAMI HEAT, MINNESOTA TIMBERWOLVES, ORLANDO MAGIC

### SIOUX FALLS SKYFORCE

2131 South Minnesota Ave Sioux Falls, SD 57105 Tel: (605) 332-0605; Fax: (605) 332-2305 Arena: Sioux Falls Arena Media Relations Contact: Brett Hansen (brett@skyforceonline.com)

ALL-TIME	WIN	<u>/ Loss</u>

	<u>Home</u>	AWAY	NEUTRAL	OVERALL
D-FENDERS VS. SKYFORCE	2-2	2-2	-	4-4

**CURRENT STREAK** 

Lost 2

**LAST HOME LOSS** 

3/17/09 (89-92)

**CURRENT HOME STREAK** 

Lost 1

LAST ROAD LOSS

12/19/08 (92-98)

**CURRENT ROAD STREAK** 

Lost 1

17 at Sioux Falls (74-91), 2/10/07

**LAST ROAD WIN** 

LAST HOME WIN

12/22/07 (97-86)

1/13/08 (98-94)

**LARGEST WINNING MARGIN** 11 at Sioux Falls (97-86), 12/22/07

LARGEST LOSING MARGIN

MOST POINTS SCORED

104 at Sioux Falls, 2/9/07

**MOST POINTS ALLOWED** 

98 at Sioux Falls, 12/19/08 98 vs. Sioux Falls, 12/6/06

**FEWEST POINTS SCORED** 

74 at Sioux Falls, 2/10/07

**FEWEST POINTS ALLOWED** 

86 at Sioux Falls, 12/22/07

HIGH INDIV. GAME (D-FENDERS)

29, Sean Banks vs. Sioux Falls, 1/13/08

**HIGH INDIV. GAME (SKYFORCE)** 

30, Elton Nesbitt vs. Sioux Falls, 1/13/08 30, Frank Williams at Sioux Falls, 2/9/07

DATE	OPPONENT	W/L	BOX SCORE
12/4/06	Sioux Falls	W	94-87
12/6/06	Sioux Falls	L	90-98
2/9/07	at Sioux Falls	W	104-94
2/10/07	at Sioux Falls	L	74-91
12/22/07	at Sioux Falls	W	97-86
1/13/08	Sioux Falls	W	98-94
12/19/08	at Sioux Falls	L	92-98
3/17/09	Sioux Falls	L	89-92



## SPRINGFIELD ARMOR

**NBA AFFILIATION: NEW JERSEY NETS** 

### SPRINGFIELD ARMOR

1 Monarch Place, Suite 220 Springfield, MA 01144 Tel: (413) 746-3263; Fax: (413) 746-3262 Arena: MassMutual Center Media Relations Contact: Eli Pearlstein (epearlstein@armorhoops.com)

ALL-TIME	WIN	/ Loss

	HOME	AWAY	NEUIRAL	OVERAL
D-FENDERS VS. SPRINGFIELD	1-0	-	-	1-0
ALL-TIME TOTALS	8-3	5-5	-	13-8

**CURRENT STREAK** 

**CURRENT HOME STREAK** 

Won 1

Won 1

1/25/09 (91-103)

3/7/09 (95-97)

**CURRENT ROAD STREAK** 

Lost 1

**LAST HOME WIN** 

3/9/10 (98-88)

LAST ROAD WIN

2/21/09 (116-104)

**LAST HOME LOSS** 

**LAST ROAD LOSS** 

**LARGEST WINNING MARGIN** 

19 vs. Anaheim (104-85), 4/12/07 19 at Anaheim (106-87), 11/24/06

**LARGEST LOSING MARGIN** 

18 at Anaheim (79-97), 4/6/07

MOST POINTS SCORED

116 at Anaheim, 2/21/09

**MOST POINTS ALLOWED** 

113 at Anaheim (OT), 4/7/07 110 vs. Anaheim, 3/30/08

FEWEST POINTS SCORED

79 at Anaheim, 4/6/07

FEWEST POINTS ALLOWED

76 vs. Anaheim, 12/10/08

HIGH INDIV. GAME (D-FENDERS)

38, Sean Banks at Anaheim, 4/5/08

**HIGH INDIV. GAME (ARMOR)** 

33, James White at Anaheim, 2/21/09 33, Kendrick Brown at Anaheim, 3/7/09

DATE	OPPONENT	W/L	BOX SCORE
11/24/06 3/2/07 4/1/07 4/6/07 4/7/07 4/12/07	at Anaheim Anaheim Anaheim at Anaheim at Anaheim Anaheim	W W L L L W	106-87 99-89 109-101 79-97 111-113 (OT) 104-85
12/1/07 1/11/08 2/1/08 2/26/08 3/9/08 3/30/08 4/5/08 4/11/08	at Anaheim at Anaheim at Anaheim Anaheim Anaheim Anaheim at Anaheim Anaheim	W W W W W L L	99-95 103-91 107-102 88-80 98-91 111-110 106-109(OT) 101-109

DATE	OPPONENT	W/L	BOX SCORE
12/10/08 1/24/09 1/25/09 2/21/09 3/6/09 3/7/09	Anaheim at Anaheim Anaheim at Anaheim Anaheim at Anaheim	W L L W W L	90-76 87-99 91-103 116-104 108-103 (OT) 95-97
3/9/10	Springfield	W	98-88

## **TEXAS LEGENDS**

NBA AFFILIATION: DALLAS MAVERICKS



### **TEXAS LEGENDS**

2601 Avenue of the Stars, Suite 300 Frisco, TX 75215 Tel: (214) 469-0822; Fax: (214) 469-0823 Arena: Dr. Pepper Arena Media Relations Contact: Jay Martin (jmartin@texlegends.com)

ALL-TIME	WIN /	<u>Loss</u>

	HOME	AWAY	NEUTRAL	OVERALI
D-FENDERS VS. LEGENDS	-	-	-	-
ALL-TIME TOTALS	2-2	2-3	0-1	4-6

**CURRENT STREAK** 

**CURRENT HOME STREAK** 

Won 4

Won 2

Won 2

**LAST HOME LOSS** 

1/26/07 (95-103)

LAST ROAD LOSS

3/10/07 (96-114)

LAST ROAD LOSS

-, -, -, (--

CURRENT ROAD STREAK LARGEST WINNING MARGIN

21 vs. Colorado (125-104), 2/9/09

<u>LAST HOME WIN</u> <u>L</u>

2/9/09 (125-104)

LAST ROAD WIN

3/15/09 (111-107)

**LARGEST LOSING MARGIN** 

29 vs. Colorado (84-113), 12/10/06

**MOST POINTS SCORED** 

125 vs. Colorado, 2/9/09

MOST POINTS ALLOWED

114 at Colorado, 3/10/07 114 at Colorado, 3/9/07

**FEWEST POINTS SCORED** 

 $84\ vs.\ Colorado,\ 12/10/06$ 

**FEWEST POINTS ALLOWED** 

90 vs. Colorado, 3/26/08

HIGH INDIV. GAME (D-FENDERS)

43, Dwayne Mitchell vs. Colorado, 2/9/09

**HIGH INDIV. GAME (LEGENDS)** 

29, Von Wafer vs. Colorado, 12/10/06

DATE	OPPONENT	W/L	BOX SCORE
12/1/06	at Colorado	L	100-112
12/10/06	Colorado	L	84-113
1/16/07	Colorado*	L	85-103
1/26/07	Colorado	L	95-103
3/9/07	at Colorado	L	103-114
3/10/07	at Colorado	L	96-114
3/14/08	at Colorado	W	99-96
3/26/08	Colorado	W	101-90
2/9/09	Colorado	W	125-104
3/15/09	at Colorado	W	111-107

<sup>\* -</sup> Game Played in Sioux Falls, SD (2007 NBA D-League Showcase)



## Tulsa 66ers

NBA AFFILIATION: OKLAHOMA CITY

**TULSA 66ERS** 

2727 E. 21st St., Suite 500
Tulsa, OK 74114
Tel: (918) 585-8444; Fax: (918) 398-6930
Arena: Tulsa Convention Center
Media Relations Contact: Mitch Heckart
(mheckart@tulsa66ers.com)

ALL-TIME	WIN .	<u>/ Loss</u>

 HOME
 AWAY
 NEUTRAL
 OVERALL

 D-FENDERS vs. 66ers
 3-3
 1-2
 4-5

**CURRENT STREAK** 

Lost 4

<u>LAST HOME LOSS</u> 2/10/10 (90-102)

MOST POINTS ALLOWED

106 vs. Tulsa, 2/15/07

**CURRENT HOME STREAK** 

Lost 3

LAST ROAD LOSS

3/21/09 (97-98)

FEWEST POINTS SCORED

90 vs. Tulsa, 2/10/10 90 vs. Tulsa, 12/8/06

**CURRENT ROAD STREAK** 

Lost 1

**LARGEST WINNING MARGIN** 

14 at Tulsa (113-99), 2/15/07

**FEWEST POINTS ALLOWED** 

77 vs. Tulsa, 12/8/06

**LAST HOME WIN** 

2/19/08 (104-100)

**LARGEST LOSING MARGIN** 

12 vs. Tulsa (90-102), 2/10/10

**HIGH INDIV. GAME (D-FENDERS)** 

31, Sean Banks at Tulsa, 2/14/08

**LAST ROAD WIN** 

2/14/08 (113-99)

**MOST POINTS SCORED** 

114 vs. Tulsa, 2/15/07

HIGH INDIV. GAME (66ERS) 27, Desmon Farmer vs. Tulsa, 2/15/07

DATE	OPPONENT	W/L	BOX SCORE
12/8/06	Tulsa	W	90-77
2/15/07	Tulsa	W	114-106
3/7/07	at Tulsa	L	96-103
2/14/08	at Tulsa	W	113-99
2/19/08	Tulsa	W	104-100
12/7/08	Tulsa	L	97-101 (OT)
3/21/09	at Tulsa	L	97-98
2/8/10	Tulsa	L	100-101
2/10/10	Tulsa	L	90-102

# media & general info







## MEDIA GUIDELINES / GENERAL INFO

### **MEDIA CREDENTIALS**

All requests should be submitted in writing (on company letterhead) and faxed to the D-Fenders Public Relations Department (310) 426-6105 at least 24 HOURS PRIOR to the game you wish to cover (3:00pm on Friday for weekend games).

Please make certain all requests for credentials are confirmed by the PR department prior to arriving at Toyota Sports Center.

Credentials can be picked up at will call, located at the main entrance to the Toyota Sports Center, adjacent to the hockey rinks. Proper identification is required to pick up all media credentials. Credentials must be visibly worn at all times and are non-transferable.

### MEDIA PARKING

Media parking is available free of charge in the Toyota Sports Center general lot located at the front of the facility.

### **DIRECTIONS TO TOYOTA SPORTS CENTER**

From 405 Freeway: Take 105 Freeway West. Exit on Nash. Take Nash three blocks south of Imperial Hwy. to 555 N. Nash Street. Toyota Sports Center will be on the west (right) side of the street.

### PRE & POSTGAME INTERVIEWS

In accordance with NBA D-League policy, both the D-Fenders and visiting locker rooms will be open to media members for a 45 minute period prior to game time (5:30 - 6:15 for a 7:00 pm game) and after approximately 15 minutes following the conclusion of the game. Players and coaches are available for interviews at those times. Only working members of the media with valid credentials will be admitted to the locker rooms.

ABSOLUTELY NO AUTOGRAPHS ALLOWED DURING MEDIA ACCESS PERIOD.

### **GAME NOTES & STATISTICS**

Game notes, rosters, etc. are available in the press room 2  $\frac{1}{2}$  hours prior to game time. Statistics for each quarter and half will be available to the working media following each quarter and at half-time. Postgame statistics are distributed as quickly as possible following the game.

### **PHOTOGRAPHERS**

Limited space is available for still photographers along each baseline, with exact locations to be determined on game day.

ABSOLUTELY NO TRIPODS ALLOWED.

Photographers must stay in their designated areas, and are asked to be considerate of print media and fans directly in their viewing area.

### PRACTICE POLICY

The D-Fenders will conduct practices at Toyota Sports Center, located at 555 N. Nash Street in El Segundo, CA. Approximately the final 30 minutes of each practice will be open to the media, with players and coaches available for brief interviews immediately following each practice. Please contact the D-Fenders Public Relations Department to confirm practice times, sites and availability of players and coaches.

### **BROADCAST**

Fans can follow their favorite teams and prospects all season through NBA Futurecast, the NBA D-League's web-streaming platform, where they can watch every minute of 2011-12 NBA D-League action live online for free at www.nba.com/futurecast.

### **FINGERTIP INFORMATION**

### Mailing Address

Los Angeles D-Fenders 2151 East Grand Avenue Suite 100 El Segundo, Ca., 90245

#### Internet Address

www.d-fenders.com

### **Telephone**

(310) 426-6000

### Home Court

Toyota Sports Center (capacity: 365)

### **Team Colors**

Purple and Gold

### **Group & Season Tickets Contact**

Nima Behboodi

(310) 426-6043 or nbehboodi@d-fenders.com

## **TOYOTA SPORTS CENTER**





On April 28, 1999, the Los Angeles Lakers and the NHL's Los Angeles Kings officially "broke ground" on the new \$24 million Toyota Sports Center. Located at 555 N. Nash Street in El Segundo, the sports center is built on a six-acre site which is part of the Grand Avenue Corporate Center. The sports center includes a basketball court, a pro shop, three public ice rinks and a restaurant as well as locker rooms, training facilities and office spaces for the Lakers, D-Fenders and Kings.

The state-of-the-art training facilities at the disposal of the teams and support staff include a weight room that boasts over 10,000 pounds of equipment. The York performance series equipment is specifically designed and customized for use by larger athletes. Also contained within the weight room are Olympic lifting platforms, the latest balance training equipment and a vast array of cardiovascular equipment.

In addition to the main court and two side courts, the Lakers/D-Fenders basketball court boasts a plyometric area, the first of its kind built into the basketball floor to help enhance the jumping ability and explosiveness of team members.

Other amenities include a therapy pool for the rehabilitation of injuries as well as cardiovascular exercise, a steam room, a nutrition and supplement station and a theater-style viewing room which the players and coaching staff use to watch video and conduct meetings.

Designed by the Drezner group of Los Angeles, the facility became the home of the Lakers players and staff in February of 2000.



## Notes



Copyright © 2011 Los Angeles D-Fenders