# 2018-19

# SAN DIEGO GULLS MEDIA GUIDE

# CHUCKEY

22

HH





CLUB DIRECTORY	2
MEDIA INFORMATION	3
OWNERSHIP	6
FRONT OFFICE BIOGRAPHIES	7
COACHES	11
ANAHEIM DUCKS HOCKEY STAFF	16
GULLS IN THE COMMUNITY	18
BROADCASTING INFORMATION	22
ARENA & TICKET INFORMATION	24
SAN DIEGO GULLS HISTORY	28
PLAYER BIOGRAPHIES	33

PLAYER PERSONNEL	67
AHL TEAMS & AFFILIATES	67
TEAM HISTORY	69
FINAL STATS (YEAR-BY-YEAR)	86
2018-19 SCHEDULE	87
COACHES & CAPTAINS	93
ANAHEIM DUCKS DRAFT HISTORY	107
RECORDS	111
PLAYOFFS	112
OPPONENTS	130

#### SAN DIEGO GULLS 2018-19 MEDIA GUIDE

Chief Editor – Steve Brown | Writer – Steve Brown | Contributing Writers/Editorial Assistance – Steve Hoem, Joe Spurrier, Andrew Zilch | Photography – Andy Hayt, Jon Hayt, Robinson & Associates, Getty Images, Vince Rappleyea, Steve Sidell | Design – Dominique Chirinciuc | Printed by – PTS Marketing Group, Anaheim, Calif.

COPYRIGHT 2018 SAN DIEGO GULLS | The information contained in this publication was compiled by the San Diego Gulls and is provided as a courtesy to our fans and the media and may be used only for personal or editorial purposes. Any commercial use of this information is prohibited without the prior written consent of the San Diego Gulls Hockey Club, LLC and Anaheim Ducks Hockey Club, LLC.

EXECUTIVE MANAGEMENT	
Owners	Henry and Susan Samueli
Chief Executive Officer	Michael Schulman
President, Hockey Operations	Bob Murray
President, Business Operations	Matt Savant
General Manager	Bob Ferguson

#### COACHING STAFF

Head Coach	Dallas Eakins
Assistant Coach	Sylvain Lefebvre
Assistant Coach	Brett Ferguson
Assistant Coach	David Urquhart
Goaltending Coach	J.F. Labbe
Skating Consultant	Larry Barron

#### HOCKEY CLUB OPERATIONS

Director, Minor League Hockey Operations	Jillian Reddin
Manager, Team Services	Jeff Goduti
Head Equipment Manager	Joey Guilmet
Assistant Equipment Manager	Ryan Tall
Equipment Assistant	Alf Tejada
Head Athletic Trainer	Mike Ermatinger
Assistant Athletic Trainer	Ryan Ledwon
Strength and Conditioning Coach	Justin Roethlingshoefer
Strength and Conditioning Coach	Colin Reddin

#### COMMUNICATIONS & BROADCASTING

Director, Communications & Broadcasting	Steve Brown
Media & Communications Coordinator	Joe Spurrier
Play-by-Play Announcer	Andy Zilch
Color Analyst	BJ MacPherson

#### COMMUNITY RELATIONS

Director, Community Relations	Melissa Werman
Community Relations Coordinator	Justin Sawyer

#### CORPORATE PARTNERSHIPS

Director, Corporate Partnerships	Greg Zweig
Manager, Corporate Partnerships	Michael Tannenbaum
Sales Manager, Corporate Partnerships	Connor Mills
Activation Associate, Corporate Partnerships	Susanna Wiggins

#### FINANCE

Controller	Micah Porter
Accounting Clerk	Maggie Ledezma

#### HUMAN RESOURCES

Manager, Human Resources	Esther Shimizu
Human Resources Specialist	Lori Poncino

#### MARKETING

Director, Marketing	John Rozak
Manager, Marketing	Ryan Johnson
Manager, Merchandise	Rebekah Schieck
Manager, Game Operations	David DesRochers
Producer, Social and Digital Media	TJ Thornton
Graphic Designer	Dominique Chirinciuc
Host/Entertainment Coordinator	Emily Harlan

#### TICKETING

Director, Ticket Sales	Nate Beasley
Manager, Season Ticket Service and Retention	Derek Dawson
Manager, Group Sales	Casey Callahan
Account Service Executive, Season Ticket Sales	Rick Hague
Account Service Executive, Season Ticket Sales	Brandon Bentson
Account Executive, Season Ticket Sales	Nick Sciabarra
Account Executive, Group Sales	Cameron Fagundes
Account Executive, Group Sales	Acoya Gibbons
Account Executive, Group Sales	Jeremiah Tuhn
Account Executive, Group Sales	Aaron Jensen
Inside Sales Representative	Bill Foltz Jr.
Ticket Operations Coordinator	Tanner Franklin

#### THE RINKS - POWAY ICE

Vice President	Art Trottier
Hockey Director	Rick Hutchinson
General Manager	Sean Prince
Operations Supervisor	Myloe Esquivel
Skating School Lead	Michelle Lauerman
Youth Hockey Coordinator	Michael Koermer
Adult Hockey Coordinator	Austin McDonald

#### MISCELLANEOUS

Home Ice	San Diego Sports Arena (opened 1966)
Capacity	12,920
Club Colors	Orange, Blue, Black
PA Announcer	Callan McClurg
Founded	2015

#### FRONT OFFICE

7676 Hazard Center Drive, Suite 1075, San Diego, CA 92108 **PHONE** (619) 359-4700 **FAX** (619) 359-4701 SanDiegoGulls.com

#### ARENA

San Diego Sports Arena 3500 Sports Arena Blvd San Diego, CA 92110 (619) 224-4171 **CAPACITY** 12,920

#### PRACTICE FACILITY

**THE RINKS - Poway ICE** 12455 Kerran Street, #100 Poway, CA 92064 (858) 956-0045 The-Rinks.com

# **LETTER** To the media

n behalf of the San Diego Gulls, welcome to the 2018-19 American Hockey League (AHL) season. We hope to make your job covering the San Diego Gulls as easy and pleasant as possible. In order to help you achieve your goals in the most efficient manner, we have a few procedural guidelines of which you should be aware.

Media credentials are issued to working media only. All season and individual game credential holders should enter through the press entrance at the East Entrance of the San Diego Sports Arena. The press entrance and press will-call opens two-and-a-half hours prior to all games. Credentials are nontransferable, and unauthorized use will subject bearer to ejection from the arena and result in a loss of credential privileges.

Season media passes will be issued to major publications. television and established radio stations, as well as websites affiliated with major broadcast outlets. Requests for credentials must be made on a company letterhead. Credentials will be distributed on an individual basis. Season pass holders must notify the communications office of their intentions to cover a game in order to reserve press seating. Please note, press seating is limited and will be granted on a first-come, first-served basis.

Individual game credentials should be requested through the club's website by visiting www.sandiegogulls.com/credentials a minimum of 24 hours prior to game time or by 2:00 p.m. Friday for all Saturday or Sunday contests. Pre-arranged passes must be picked up at the press entrance located at the East Entrance of the arena a minimum of 20 minutes before game time (6:45 p.m. for a 7:05 p.m. game). Credentials will be issued on an availabilityonly basis. No admittance to the arena will be provided anywhere other than the East Entrance.

Credentials are good for admittance to the arena, press box, dining room and both locker rooms once they have been opened to media. We suggest attending the morning skate if you need an interview before the game, typically held by the Gulls at 10 a.m. and visiting team at 11:15 a.m. Both teams' locker rooms will open 10 minutes after the last player has left the ice, following the game's conclusion. Your cooperation is asked in maintaining a working atmosphere. ABSOLUTELY NO AUTOGRAPHS ALLOWED DURING MEDIA ACCESS PERIODS.

Interviews that need advanced preparation or special accommodation can be arranged by contacting the Gulls communications department. You can email requests to sbrown@sandiegogulls.com, or call (619) 359-4704. This includes all live television interviews for pre- and post-game.

Facsimile and photocopy services are available by contacting the Gulls communications department prior to the game.

Please contact the Gulls communications department if there is a question regarding either team's game-day practice schedule. ALL requests for in-between period interviews must be made by the time of the Gulls' skate that morning.

We hope this outline of procedures and guidelines will assist you in your coverage of the Gulls and the American Hockey League at San Diego Sports Arena for the 2018-19 season. Please don't hesitate to contact us if you need additional assistance. We look forward to working with you this season.

Even Brown

STEVE BROWN, DIRECTOR OF COMMUNICATIONS AND BROADCASTING, SAN DIEGO GULLS



# EALS EALS 2018 CONGRATULATIONS Wille O'Ree







# 2018-19 PROMOTIONS —— SCHEDULE ——

//////		
FRI	10/12	GULLS COWBELLS
FRI	10/19	GULLS LIGHT UP WRISTBANDS
SAT	10/27	<b>GULLS &amp; GOBLINS NIGHT/PRE-GAME JERSEYS</b>
FRI	11/9	MILITARY WEEKEND/CAMO HAT/ SPECIALTY JERSEYS
SAT	11/10	MILITARY WEEKEND/SPECIALTY JERSEYS
FRI	11/16	WILLIE O'REE NIGHT/BOBBLEHEAD/PRE-GAME JERSEYS
FRI	11/23	HOCKEY FIGHTS CANCER/ SPECIALTY JERSEYS
SAT	12/15	GULLIVER NUTCRACKER
SAT	1/19	STAR WARS NIGHT/PRE-GAME JERSEYS
FRI	2/1	DUCKS 25TH ANNIVERSARY CELEBRATION
SAT	2/2	PINK IN THE RINK/SPECIALTY JERSEYS
SAT	2/23	GULLS COWBOY HAT
FRI	3/8	SOCK TOSS
SAT	3/9	GULLIVER'S KIDS CLUB "RUN THE SHOW"
SAT	3/23	GULLS COOLER
SAT	3/30	FIRST RESPONDERS NIGHT
FRI	4/5	FAN APPRECIATION NIGHT

#### ALL FRIDAY HOME GAMES ARE \$2 BUD LIGHT NIGHTS

All promotions subject to change without notice. Visit SANDIEGOGULLS.COM for most up to date information



# SUSAN **Samueli**

Susan Samueli was born and raised in Los Angeles, CA. She earned a B.S. in Mathematics from UC Berkeley in 1972. From 1972 to 1985 she was with IBM Corporation, where she worked initially as a software programmer in the Federal Systems Division, Westlake Village, CA, and then as a Systems Engineer in the National Marketing Division, Los Angeles, CA, providing technical marketing and sales support for IBM's mid-range computer systems. In 1985, she left IBM and focused her energy on raising her children, at which time she developed a keen interest in alternative health care. She developed an active consulting practice in the areas of nutrition, homeopathy and Chinese herbs, and subsequently received a Ph.D. degree in nutrition from the American Holistic College of Nutrition in 1993 and a diploma in Homeopathy from the British Institute of Homeopathy in 1994.

# HENRY **SAMUELI**

Henry Samueli was born in Buffalo, NY and grew up in Los Angeles, CA. He earned a B.S., M.S. and Ph.D. in

Electrical Engineering from UCLA in 1975, 1976 and 1980, respectively. From 1980-1985, he worked in the defense industry and held various engineering and management positions in the Electronics and Technology Division of TRW Inc. in Redondo Beach, CA. Since 1985 Dr. Samueli has been a professor in the Electrical Engineering Department at UCLA, and since 2003 he has also served as a Distinguished Adjunct Professor in the Electrical Engineering and Computer Science Department at UC Irvine. In 1991 he co-founded Broadcom Corporation, a global leader in providing semiconductor solutions for wired and wireless communications and took a leave of absence from UCLA in 1995 to be at Broadcom full-time. In 2016 Broadcom Corporation was acquired by Avago Technologies Limited and renamed Broadcom Limited. Dr. Samueli continues to serve as Chief Technical Officer of Broadcom Limited. He was elected a Fellow of the Institute of Electrical and Electronics Engineers (IEEE) in 2000, a member of the National Academy of Engineering in 2003, and a Fellow of the American Academy of Arts and Sciences in 2004.

In December 2003 Susan and Henry purchased the management contract for the Honda Center sports and entertainment venue, creating Anaheim Arena Management, LLC, to oversee all operations of the arena, and in June 2005 they purchased the Anaheim Ducks National Hockey League club, Honda Center's largest tenant. In 2007 the Anaheim Ducks became the first California team ever to win the Stanley Cup championship. Henry serves on the Executive Committee of the NHL Board of Governors.

The success of Broadcom Corporation has also provided Susan and Henry the opportunity to support many worthwhile nonprofit organizations. After Broadcom's initial public offering in 1998 they created the Samueli Foundation, and to date have gifted over \$300 million primarily in the areas of Science, Technology, Engineering and Mathematics (STEM) Education, Integrative Health, Youth Services and Jewish Culture. In 2003 and 2004, Susan and Henry were listed among BusinessWeek's 50 Most Generous Philanthropists in the nation. In 2012, they joined the Giving Pledge, initiated by Warren Buffett and Bill and Melinda Gates, whose members pledge the majority of their wealth to philanthropy.

Since relocating to Orange County, CA in 1995, Susan and Henry have become very active in the community. Susan is on the Board of the Orangewood Children's Foundation and is a member of the Board of Trustees of the Samueli Academy, a public Charter High School in Santa Ana for community, underserved and foster teens. She serves on the Board of the Susan Samueli Center for Integrative Medicine at UC Irvine's College of Medicine, which she and Henry established in 2001. In 2000, Susan was honored with the UC Irvine Medal. In 2002, she received the Ellen Cooperman Angel Award from the John Wayne Cancer Institute. In 2005, she received the General William Lyon Crystal Vision Philanthropy Award from the Orangewood Children's Foundation, and in 2012 she was awarded an Honorary Doctorate in Humanities from the Southern California University of Health Sciences.

Henry serves on the Dean's Advisory Board of both the Henry Samueli School of Engineering and Applied Science at UCLA and the Henry Samueli School of Engineering at UC Irvine. In 2000 he was awarded the University of California Presidential Medal, the UC Irvine Medal, the UCLA School of Engineering and Applied Science Alumnus of the Year, and the IEEE Circuits and Systems Society Industrial Pioneer Award. In 2005 he was awarded an Honorary Doctor of Science degree from the Technion-Israel Institute of Technology and the Edward A. Dickson Alumnus of the Year, from UCLA. In 2006 he received the IEEE Communications Society Distinguished Industry Leaders Award. In 2010 he received the UCLA Medal. In 2011, he received the Global Semiconductor Alliance Dr. Morris Chang Exemplary Leadership Award, and in 2012, he was awarded the Marconi Society Prize and Fellowship.

## MICHAEL **Schulman**

#### Chairman of the Board, Anaheim Arena Management, LLC Chief Executive Officer, Anaheim Ducks Hockey Club, LLC Chief Executive Officer, San Diego Gulls Hockey Club, LLC Managing Director, H&S Ventures, LLC

Michael Schulman serves as Chairman of the Board of Anaheim Arena Management (AAM), Chief Executive Officer of Anaheim Ducks Hockey Club (ADHC), Chairman of the Board of the Anaheim Ducks Foundation and serves on the board of NHL Enterprises. He is also an Alternate Governor for the NHL Board of Governors.

Schulman is Chief Executive Officer of the San Diego Gulls Hockey Club (SDG) and the Alternate Governor for the AHL Board of Governors. In addition, he is Managing Director of H&S Ventures, the entity that manages the Samueli Family Office. Schulman reports directly to owners Dr. Henry Samueli and Susan Samueli, and is responsible for managing and long-term planning of their profit and nonprofit entities.

Schulman was the lead negotiator on behalf of the Samueli family in the acquisition of the Honda Center management agreement from the bankruptcy court and the City of Anaheim. He acts as liaison between the Samueli family and AAM management and supervises all financial, legal and charitable decisions of the arena. He also acts as liaison with the other partners of AAM and the City of Anaheim. In addition, Schulman oversees all long-term capital projects, including the 57 Freeway Marquee, two 360° LED rings, revamping of the video room, new scoreboard and sound system, and remodeling of the company offices and locker rooms.

Schulman also represented the Samueli family in purchase negotiations with Disney for the Anaheim Ducks, and in qualifying the Samueli family for the purchase of the team with the NHL.

Schulman was also involved with the family in changing the team name and logo, and forming the Anaheim Ducks Foundation. Schulman led the negotiation with the American Hockey League (AHL) in forming the new AHL Pacific Division along with four other NHL teams. He was the lead negotiator in purchasing the Norfolk AHL team and moving the team to San Diego. He also formed the San Diego Gulls Foundation.

He is responsible for developing additional ice and inline rinks in the Orange County area and was instrumental in the purchase of several ice and inline rinks, including Irvine, Corona and Huntington Beach inline rinks, and Westminster, Yorba Linda and Lakewood ice rinks. Schulman is the Chairman of THE RINKS Program and oversees its development, including the advancement of the Anaheim Ducks High School Hockey League, California State Championship and the Learn to Play Hockey Program. Schulman spent over 10 years working with the City of Irvine in developing the Irvine Ice & Sports Complex and forming the Irvine Ice Foundation, which will be responsible for the building of the complex.

Schulman's role at H&S Ventures is multi-faceted. He is the Managing Director of the family office, which oversees all of the family's profit and nonprofit operations. H&S Ventures serves as the manager of AAM, ADHC, SDG as well as a number of other business entities in which the Samuelis are involved. Schulman was a founding member, and is a past board member, of the Santa Clara Institute of Sports Law and Ethics and the USC Sports Business Institute (SBI) Advisory Council.

Schulman serves on the boards of AAM, ADHC, Anaheim Sports Holdings, Anaheim Ducks Foundation, HS Hockey Development, San Diego Gulls Hockey Club and ECH 2101. He is also a current member of the board of the Telluride Ski and Golf Company.

Schulman also serves on many nonprofit boards. He has been a member of the University of California, Irvine Foundation Board since 1991. He was one of the founding members and past chair of the UCI Planned Giving Leadership Council. Schulman serves on the boards of the Samueli Foundation, Samueli Institute, the Orange County Jewish Campus, Anaheim Ducks Foundation and San Diego Gulls Foundation.

After earning his Bachelor of Arts in Economics from University of California, Berkeley, Schulman went on to the University of Santa Clara Law School. In addition, Schulman studied economics for one year at the University of Leeds in England.

Following law school, he was hired as a full-time law professor at the University of Southern California, after which he was a practicing attorney for a number of years and a partner with the law firm of McDermott, Will & Emery.

A native of California, Michael and his wife, Sherry, reside in Laguna Beach and have four children: Annie, Danielle, Bryant and Natasha.

# BOB MURRAY

#### Executive Vice President and General Manager Anaheim Ducks Hockey Club, LLC

Bob Murray enters his 43rd consecutive year in the National Hockey League, his 10th as Executive Vice President and General Manager of the Anaheim Ducks. He won the NHL General Manager of the Year award in 2013-14 and has been a finalist for the honor in three of the last five seasons. He also served as an Assistant General Manager for Team Canada during the 2016 World Cup of Hockey. Murray played in 1,008 NHL games and has been a General Manager for an additional 875 games (188 with Chicago, 687 with Anaheim).

Under Murray's guidance, the Ducks have claimed five of the previous six Pacific Division titles, including four consecutive years with 100+ standings points. The 2016-17 Ducks were the seventh different team in NHL history to win five consecutive division titles and the only team to win the Pacific Division five consecutive years since its creation in 1993-94. Anaheim defeated Calgary and Edmonton in the first two rounds of the Stanley Cup Playoffs before falling to Nashville in the Conference Final. It was Anaheim's fourth trip to the Conference Final since Murray joined the team in 2006 (only Chicago, 5, and Pittsburgh, 4, have made as many appearances).

The 2015-16 club went 46-25-11 for 103 points, fourth in the Western Conference. In 2014-15, Anaheim finished with the best record in the Western Conference (51-24-7, 109 points), becoming the first team since 2011-12 (Vancouver) to post consecutive 50+ win seasons. Anaheim defeated Winnipeg and Calgary in the first two rounds of the postseason before falling in the Conference Final to Chicago (seven games). The 2013-14 team finished with a record of 54-20-8, the best mark in franchise history. Anaheim posted the top record in the Western Conference for the first time in club history that season, setting season records for standings points (116), wins (54) and win/points percentage (.707), while also leading the league in goals (263). The 2012-13 club finished the regular season with the third-best record in the NHL (30-12-6, second in the West).

Murray was named to his current position on Nov. 12, 2008 after spending the previous three-plus seasons as the club's Senior Vice President of Hockey Operations. In that role, much of Murray's work behind the scenes led directly to many successful trades and other player transactions by Anaheim. During that three-year period, the Ducks won a Stanley Cup (2007), a Pacific Division title (2007), and qualified for the playoffs each season. Murray was the General Manager of the Portland Pirates (Anaheim's AHL affiliate) from 2005-06 through 2007-08. The Pirates went to the Conference Finals twice (2006 & 2008), appearing in six playoff rounds. Between 2005 and 2008 (three seasons), Anaheim and Portland combined to win 10 and appear in 14 playoff rounds, both the most of any organization in hockey.

Prior to joining the Ducks in July 2005, Murray worked as a Professional Scout with the Vancouver Canucks from 1999-05. Murray's scouting expertise helped to build teams that recorded 100+ point seasons two years in a row (2002-03 and 2003-04) and advanced to the Stanley Cup Playoffs four seasons in a row (2001-04). Before his stint in Vancouver, he served as a Scouting Consultant for Anaheim during the 1998-99 season.

Murray was a member of the Chicago Blackhawks organization for 25 years, serving as General Manager from 1997-99. He was named the sixth General Manager in team history on July 3, 1997. He was promoted to the post after serving as Assistant General Manager under Bob Pulford for two seasons. Before joining upper-management, Murray was named the Director of Player Personnel in 1991 and was largely responsible for the club's NHL Entry Draft selections over eight seasons.

Drafted by the Blackhawks in 1974, Murray spent his entire 1,008-game, 15-year career in a Chicago uniform. He became just the fourth player in Blackhawks history to reach the 1,000-game plateau in 1989-90. In addition, he became the first defenseman in club history to appear in 100 postseason contests, reaching the mark during the 1990 Stanley Cup Playoffs. In all, Murray scored 132-382=514 points and currently ranks second in all-time points among Blackhawks defensemen (15th overall in club history). He was named to both the 1981 and 1983 NHL All-Star Games. Murray retired at the conclusion of the 1989-90 season. Known for his work ethic, intelligence and determination as a player, Murray remained with the organization as a Professional Scout following his retirement in 1990.

Bob and his wife, Betsy, have four children: Kevin, Amanda, Andrew and Katie; and four grandchildren: Mikayla, Aisley, Lily and Kaden.

## MATT SAVANT

#### President of Business Operations San Diego Gulls Hockey Club, LLC

Matt Savant is in his third season as President of Business Operations of the San Diego Gulls, the primary development affiliate of the National Hockey League's (NHL) Anaheim Ducks.

Savant is the primary liaison between the San Diego Gulls Hockey Club and the Anaheim Ducks, oversees all business operations in San Diego, including sales, marketing, communications, community relations, corporate partnerships, fan development and game day operations. He is also responsible for overseeing agreements for all television and radio rightsholders.

In his first season leading San Diego's business operations in 2016-17, the Gulls were named winners of the President's Award as the AHL Team of the Year, given to an AHL organization for overall excellence as voted on by all 30 AHL team presidents. The Gulls ranked third in the league in attendance during the regular season (8,876 avg.) and were named ticket sales department of the year and the Western Conference recipient for group-ticket sales growth.

Savant also oversaw the agreement and implementation of the first televised game for the Gulls, the highest level of San Diego hockey broadcast in the region on FOX 5 San Diego. The televised game was also the first in the newly-created AHL Pacific Division. He also spearheaded the addition of more televised games in 2017-18, with six Gulls games televised by FOX 5 San Diego. Entering the 2018-19 season, the Gulls will televise eight games with FOX 5 San Diego, and enter unchartered territory by televising a road content for the first time.

In 2017-18, the Gulls led the AHL in attendance (9,305 average) to become the first team in 12 seasons to usurp the Hershey Bears atop the league's attendance charts. For their efforts, the Gulls were named ticket sales department of the year for third consecutive season and honored for top revenue growth in overall ticket sales.

Savant serves on the board of directors for The Leukemia & Lymphoma Society San Diego and the San Diego Hall of Champions.

Prior to joining the Gulls, Savant spent 13 years in various marketing, fan development and brand management positions with the Anaheim Ducks. Savant started his professional sports career with the Ducks in 2003 as Marketing Manager where he was responsible for all advertising (placement and design) in addition to team branding, events and promotions.

In 2005, Savant took on a Director role and launched the Fan Development department for the Ducks, implementing grassroots marketing initiatives for the team. In 2014, Savant transitioned to Director of Marketing and Brand Management where he continued to oversee Fan Development as well as all team marketing elements, premium sales marketing and graphic design.

Savant earned a bachelor's degree in 1999 from Bowling Green State University, where he also played three years of hockey with the Falcons' club team in the Mid-American Conference (MAC).

Matt and his wife Jennifer, and their three children, Ainsley, Luca and Teagan, reside in San Marcos, Calif.

# BOB FERGUSON

#### **General Manager**

Bob Ferguson enters his 10th season with the Anaheim Ducks organization and fourth as General Manager of the San Diego Gulls. Ferguson is a hockey lifer, having been involved in either professional or amateur hockey for the past 38 years, as a player, coach, or member of a front office.

In his three previous seasons as a General Manager with the Gulls, Ferguson helped build teams that have a combined 118-71-10-5 record (.615 points percentage) along with a pair of appearances in the Pacific Division Finals in 2016 and 2017. San Diego's 118 wins since the club and division's inception in 2015 rank first among Pacific Division clubs.

The 2016-17 club went 43-20-3-2 for 91 points, second in the Western Conference and third in the American Hockey League (AHL), while defeating Ontario in the first round of the postseason before falling in the Pacific Division Finals to San Jose (five games). The Gulls were named winners of the 2016-17 President's Award as the AHL Team of the Year, given to an AHL organization for overall excellence as voted on by all 30 AHL team presidents. In the club's inaugural season in 2015-16, the team finished with a 39-23-4-2 record for 84 points, earning earned second place in the Pacific Division and the club's first berth in the Calder Cup Playoffs. Under Ferguson's guidance, San Diego won its first-ever playoff series over the Texas Stars, 3-1, prior to falling to Ontario in the second round (five games).

Ferguson was the Assistant General Manager of the Norfolk Admirals for the previous three seasons (2012-2015) and prior to that manned the same position for the Ducks' prior AHL affiliates, the Syracuse Crunch (2010-12) and Iowa Chops (2008-09). He also spent one season as a college/amateur scout for the Ducks in 2009-10.

Before joining the Ducks organization, Ferguson spent 26 seasons on the bench as a head coach in the professional and junior ranks. He had head coaching stints with Augusta (ECHL, 2005-08), Florida (ECHL, 1998-2001) and Indianapolis (IHL, 1995-98). In his nine seasons as a professional head coach, Ferguson's teams never missed the playoffs. He is a two-time John Brophy Award winner as ECHL Coach of the Year, winning the honor in consecutive seasons with the Florida Everblades in 1998-99 and 1999-2000.

Ferguson's illustrious 17-year career as a head coach in the United States Hockey League with Sioux City (1981-90) and Des Moines (1990-95, 2001-04) garnered 517 career wins, the third-most in league history. Ferguson guided Sioux City to a pair of Clark Cup championships and won three Clark Cups with Des Moines. He is a three-time Gold Cup winner (U.S. Junior 'A' National Champion), five-time USHL Coach of the Year and five-time USHL General Manager of the Year.

A native of Kingston, Ontario, Ferguson and his wife, Lisa, have two children: Brett and Kaylee. The family resides in San Diego. His son Brett serves as the Gulls' assistant coach.

## JILLIAN **Reddin**

#### **Director, Minor League Hockey Operations**

Jillian Reddin, daughter of Susan and Henry Samueli, enters her 10th season with the Anaheim Ducks organization, her fourth in San Diego. Primarily responsible for player contracts, transactions, immigration, travel and the Collective Bargaining Agreement, Reddin regularly coordinates with the Anaheim Ducks Hockey Operations department.

Reddin previously spent three seasons in the same role with the Norfolk Admirals (2012-14) and two with the Syracuse Crunch (2010-12). Prior to her stint with Anaheim's AHL affiliates, Reddin spent a year in the Ducks front office.

A native of Newport Beach, Calif., Reddin graduated from the Fashion Institute of Design & Merchandising (Los Angeles) in 2006, receiving a degree in Merchandise Marketing.

Reddin and her husband Colin reside in San Diego.

# DALLAS **EAKINS**

#### **Head Coach**

The only coach in San Diego Gulls history, Dallas Eakins is now in his fourth season as head coach of the Gulls. Named to his current post on June 26, 2015, Eakins led the Gulls to a 36-28-3-1 record last season. In his three seasons behind the bench in San Diego, Eakins has led San Diego to a 118-71-10-5 record (.615 points percentage) and a pair of appearances in the Pacific Division Finals in 2016 and 2017.

San Diego's 118 wins under Eakins since the club's inception in 2015 lead the Pacific Division, while the club's .615 points percentage is the second highest all-time by a head coach of an Anaheim Ducks primary affiliate and the 118 wins rank tied for second (also Moe Mantha from 1996-00) behind Kevin Dineen's 135 wins.

Under Eakins, San Diego has advanced to the Pacific Division Finals in each of the club's first two seasons, leading the club to a 3-2 series win over Ontario in in the opening round of the 2017 Calder Cup Playoffs before falling in the Division Final to San Jose (five games). In 2016, Eakins guided San Diego to the club's first postseason series victory with a 3-1 series win in the First Round over Texas before being eliminated in the Division Finals by Ontario (five games).

On Nov. 12, 2016, Eakins earned his 200th career AHL win as the Gulls defeated the Manitoba Moose, 6-3, while he also appeared in his 500th game behind an AHL bench on Mar. 6, 2018 vs. the Cleveland Monsters.

Eakins previously served as Head Coach of the NHL's Edmonton Oilers from 2013-14 (113 games) after spending eight years in the Toronto Maple Leafs organization.

Eakins was Head Coach of the Toronto Marlies (AHL) from 2009-13, leading the team to a 157-114-41 record in 312 games. The Marlies finished atop the North Division during Eakins' final two seasons behind the bench winning four of six playoff series. In 2012 and 2013, Eakins was named as one of two head coaches representing the Western Conference for the AHL All-Star Games. During the 2011-12 campaign, Eakins led the Marlies to a division-best 44-24-8 record and an appearance in the Calder Cup Final. Eakins has a career 275-185-25-31 record as Head Coach in the AHL.

Selected by Washington in the 10th round (208th overall) of the 1985 NHL Draft, Eakins appeared in 120 NHL contests with the Winnipeg Jets, Florida Panthers, St. Louis Blues, Phoenix Coyotes, New York Rangers, Toronto Maple Leafs, New York Islanders and Calgary Flames. The defenseman collected 0-9=9 points with a +6 rating and 208 PIM in his NHL career. Eakins also played in both the AHL and International Hockey League (IHL) during his professional career, winning both the Calder Cup (2002) and Turner Cup (2000). Eakins recorded his best season with the Chicago Wolves in 1999-00, recording 5-26=31 points in 68 contests. His final professional season was with the Manitoba Moose (AHL) before retiring on May 26, 2004.

Eakins, his wife Ingrid, and daughters Emerson and Cameron reside in Poway, Calif.

					RI	EGULAR	SEASO	Ν				PLAYO	FFS
SEASON	TEAM	LEAGUE	GP	W	L	OTL	SOL	PTS	PCT	GP	W	L	PCT
2009-10	TORONTO	AHL	80	33	35	6	6	78	0.488	-	-	-	-
2010-11	TORONTO	AHL	80	37	32	1	10	85	0.531	-	-	-	-
2011-12	TORONTO	AHL	76	44	24	5	3	96	0.632	17	11	6	0.647
2012-13	TORONTO	AHL	76	43	23	3	7	96	0.632	9	5	4	0.556
2013-14	EDMONTON	NHL	82	29	44	9	-	67	0.409	-	-	-	-
2014-15	EDMONTON	NHL	31	7	19	5	-	19	0.306	-	-	-	-
2015-16	SAN DIEGO	AHL	68	39	23	4	2	84	0.618	9	4	5	0.444
2016-17	SAN DIEGO	AHL	68	43	20	3	2	91	0.669	10	4	6	0.400
2017-18	SAN DIEGO	AHL	68	36	28	3	1	76	0.559	-	-	-	-
AHL TOTALS			516	275	185	25	31	606	0.587	45	24	21	0.533
NHL TOTALS			113	36	63	14	-	86	0.381	-	-	-	-
SAN DIEGO TO	TALS		204	118	71	10	5	251	0.615	19	8	11	0.421

#### **DALLAS EAKINS HEAD COACHING CAREER**

# SYLVAIN LEFEBVRE

#### Assistant Coach

Sylvain Lefebvre is in the midst of his first season as Assistant Coach with the Gulls. Lefebvre spent the previous six seasons as Head Coach of Montreal's primary AHL affiliate in Hamilton (2012-15), St. John's (2015-17) and Laval (2017-18). Prior to his AHL assignment with Montreal, he served as Assistant Coach with Colorado for three seasons (2009-12) after spending two years (2007-09) as Assistant Coach with the Avalanche's AHL affiliate in Lake Erie.

Lefebvre is a veteran of 945 career NHL games with Montreal, Toronto, Quebec/Colorado and the New York Rangers. He recorded 30-154=184 points with a +108 rating during his 14-year NHL career. Lefebvre was part of Colorado's first Stanley Cup championship team in 1996 and went on to appear in 129 career Stanley Cup Playoff games. Lefebvre also played parts of four AHL seasons with Sherbrooke (1987-89) and Hartford (2001-02), earning 18-61=79 points in 171 career regular-season games.

Sylvain and his wife, Marie Claire, have four children: Jade-Isis, Djan-Alexandre, Jordan and Alexanne. The family also has two grandchildren: Sky and Flynn.

# DAVID URQUHART

#### **Assistant Coach**

David Urquhart is in his first season as Assistant Coach for the Gulls. Urquhart joins the Anaheim organization after serving as Assistant Coach with McGill University in Montreal for four seasons from 2014-18. He also served as Head Coach for Team Serbia at the 2018 IIHF World Hockey Championship Division II. Urquhart appeared in 130 career AHL games from 2008-11, collecting 6-17=23 points with a +8 rating with Hartford and Hamilton. The Thorold, Ontario native also played three seasons in Italy from 2011-14, highlighted by a league championship victory in 2013-14.

Urquhart played four collegiate seasons with the McGill Redmen from 2004-08 and earned a Commerce Degree in 2008. Named to the 2006-07 All-Canadian Second Team, Urquhart recorded 23-84=107 points in 147 career games and led McGill to the Ontario University Athletics conference championship as captain in 2007-08. The three-time All-Star concluded his time at McGill tied with Mike Babcock as the eighth-highest scoring defenseman in Redmen history. Inducted into the McGill Sports Hall of Fame on Oct. 11, 2018, Urquhart is currently completing a master's degree in Sports Psychology at McGill.



# BRETT **FERGUSON**

#### Assistant Coach

Brett Ferguson is in his fourth season with the San Diego Gulls, and second as Assistant Coach after spending the two previous seasons as Video Coach with the club. He enters his ninth season as a coach for the Anaheim Ducks' AHL affiliate having previously served as Video Coach with both the Norfolk Admirals (2012-15) and the Syracuse Crunch (2010-12).

Ferguson has helped lead the Gulls to the most wins in the Pacific Division since its creation in 2015 (118), including back-to-back Calder Cup Playoff appearances in 2016 and 2017. In three seasons with the Gulls, Ferguson has helped San Diego to a 118-71-10-5 record, with two appearances in the Pacific Division Final in each of the club's first two seasons.

Prior to joining the Ducks organization, Ferguson was an assistant coach with the Des Moines Buccaneers of the United States Hockey League (USHL). Born in Sioux City, Iowa and raised in West Des Moines, Ferguson graduated from the University of South Carolina at Aiken in 2009 with a bachelor's degree in history. He was a three-time Iowa High School State champion as a member of the Des Moines Capitals.

Brett and his wife Amanda, and their son Caleb, reside in San Diego.

# J.F. **LABBE**

#### **Goaltending Coach**

J.F. Labbe is in his third season as goaltending coach for the San Diego Gulls. Labbe previously served as goaltending coach for the Sherbrooke Phoenix of the Quebec Major Junior Hockey League (QMJHL) in 2015-16.

A native of Sherbrooke, Quebec, Labbe posted a 3-6-0 record with a 3.44 GAA and .889 SV% in 15 career NHL games with the New York Rangers and Columbus Blue Jackets from 1999-03. He also played 10 seasons in the AHL from 1993-03, going 202-151-52 with a 2.77 GAA and .913 SV% in 420 career games. Labbe ranks 12th all-time in wins as well as eighth in shutouts (27). He is also fourth all-time in postseason contests by a goaltender (82), and his 46 playoff wins and seven playoff shutouts are both tied for second-most in AHL history. Labbe won the Calder Cup with Hershey in 1996-97 and Hartford in 1999-00. He was a four-time AHL-AII Star, the 1996-97 AHL MVP and was inducted into the AHL Hall of Fame in February 2016.

Labbe and his wife, Kathy, and their three children, twins Mya and Emily, and son Kyan, reside in Sherbrooke, Quebec.

Joey, his wife Michele, their son Oliver and daughter June, reside in Ocean Beach, Calif.



# JOEY GUILMET

#### **Head Equipment Manager**

Joey Guilmet is in his second season with the Gulls as Head Equipment Manager and his sixth season in the Anaheim Ducks organization. A native of Ocean Beach, Calif., Guilmet has 20-plus years of experience between the NHL and AHL. He most recently spent two seasons as equipment manager for Arizona State University's men's ice hockey program. He was named to ASU's staff prior to their inaugural NCAA Division I season in 2015-16.

Guilmet spent four seasons working as the equipment manager for Anaheim's primary AHL affiliate with the Norfolk Admirals (2012-15) and Syracuse Crunch (2010-12). He also served 12 seasons with the Atlanta Thrashers in the NHL. Additionally, Guilmet was an equipment manager at the 2007 NHL All-Star Game and the 1992 MLB All-Star Game.

Guilmet has represented Team USA on five occasions, serving as part of the staff at the 2006 Winter Olympic Games as well as three IIHF Men's World Championships (2001, 2008, 2009), and was the equipment manager for Team USA's gold medal team at the 2017 World Junior Championships.

Guilmet received a degree from Mesa College in San Diego, and Gwinnett Tech in Duluth, Ga. He earned his certification in the Athletic Equipment Managers Association (AEMA) in 1995. Additionally, he conducted a workshop demonstrating equipment repair for professional and college equipment managers at the 2006 AEMA Meetings and also hosted a workshop on carbon fiber/kydex skate guard protection at the 2008 Society of Professional Hockey Equipment Managers Meeting. Guilmet is currently working on his bachelor's degree in Organizational Leadership at Arizona State University.

Joey, his wife Michele, their son Oliver and daughter June, reside in Ocean Beach, Calif.

# RYAN TALL

#### Assistant Equipment Manager

Ryan Tall enters his third season as Assistant Equipment Manager of the San Diego Gulls where he handles the club's equipment needs under Joey Guilmet. Tall was named to his post in March 2017. He was most recently the Head Equipment Manager of the Utah Grizzlies in 2016-17, Anaheim's affiliate in the ECHL, and represented the club as an equipment manager at the 2017 ECHL All-Star Game. He also served as an intern in the equipment department with the Grizzlies from 2014-16.

A native of Centerville, Utah, currently resides in Mission Beach, Calif.

## JUSTIN ROETHLINGSHOEFER

#### Strength & Conditioning Coach

Justin Roethlingshoefer enters his second season as Strength and Conditioning Coach for the San Diego Gulls where he is responsible for all aspects of the club's strength and conditioning, nutrition and supplementation programs. He is also a licensed massage therapist.

Prior to joining the Gulls, Roethlingshoefer served as the Assistant Strength and Conditioning Coach for the Miami University (Ohio) hockey program from 2014-16. He spent one year at University of Louisville in 2013-14 as a sport performance graduate assistant with several Olympic sports teams.

Prior to his time at Louisville, Roethlingshoefer served strength and conditioning internships with the Columbus Blue Jackets (2011-13) and Edmonton Oilers (summer of 2012), the Springfield Falcons (2011-12) along with Castleton State College (2009-10), Quinnipiac (summer of 2011) and Louisville (2012-13) in the NCAA.

Roethlingshoefer earned a bachelor's degree in Movement Science from Westfield State University and a master's degree in Exercise Physiology from Louisville, and is a certified strength and conditioning coach by the Collegiate Strength and Conditioning Association and the National Strength and Conditioning Association. He is also Precision Nutrition certified, kinesiotape certified and possesses a U.S. Weightlifting level one certification.

He also played four years of men's hockey at Westfield State as a goaltender in addition to four years of Canadian Jr. A hockey. He served as team captain in 2009 and was named MVP of the Cornwall Colts while also winning the Canadian Junior Scholastic and Ability Player of the Year award. Justin resides in San Diego.

# COLIN **REDDIN**

#### Strength & Conditioning Coach

Colin Reddin enters his fourth season as a Strength and Conditioning Coach for the San Diego Gulls, working with Head Strength and Conditioning Coach Justin Roethlingshoefer to ensure the overall fitness, strength and conditioning, nutrition and supplementation programs of the club's players.

Reddin played professional hockey from 2011-13 with stints in the ECHL (Evansville, San Francisco and Las Vegas), earning 1-7=8 points in 23 games. He also appeared in 73 career Southern Professional Hockey League (SPHL) games with Huntsville and Mississippi, scoring 20-38=58 points with 84 PIM.

Reddin also played five seasons in the Western Hockey League (WHL), earning 33-68=101 points with 184 PIM in 232 games with Regina (2010-11), Prince Albert (2009-10) and Portland (2008-09). He began his hockey career with the U.S. National Under-18 Team in 2007-08 where he collected 3-1=4 points with 26 PIM in 22 contests with the development program.

A native of Corona Del Mar, Calif., Reddin and his wife Jillian reside in San Diego.

### MIKE ERMATINGER

#### **Head Athletic Trainer**

Mike Ermatinger enters his first season as Head Athletic Trainer of the San Diego Gulls. Ermatinger previously served as Assistant Athletic Trainer for the Arizona Coyotes hockey from 2011-17, assisting with the daily prevention, evaluation, treatment and rehabilitation of hockey players' injuries.

Ermatinger previously served as the Head Athletic Trainer/Strength and Conditioning Coach for the San Antonio Rampage from 2008-11. He also served in the same roles with the Mississippi SeaWolves (ECHL) for the 2007-08 season and the Youngstown Steelheads (CHL) from 2005-07. He was an intern in the strength and conditioning and athletic training departments for the Reading Phillies (2005) and the Saginaw Spirit of the OHL (2004-05).

A native of Cedar Springs, Mich., Ermatinger earned a bachelor's degree in Sports Medicine and Athletic Training Central Michigan University in addition to a master's in Sports Leadership from Northeastern University.

Ermatinger and his wife, Riann, reside in San Diego.

## RYAN **LEDWON**

#### Assistant Athletic Trainer

Ryan Ledwon is in his first season as Assistant Athletic Trainer for the San Diego Gulls. Ledwon joins San Diego following two seasons with the National Hockey League Department of Player Health Management as Athletic Trainer from 2016-18.

Ledwon previously served as the Head Athletic Trainer with the Dubuque Fighting Saints of the USHL and the Iowa Cubs as an Intern Athletic Trainer.

A native of Chicago, Ledwon earned a master's degree in Athletic Training from Western Michigan University and a bachelor's degree in Athletic Training from Illinois State University. Ryan now resides in San Diego.

#### HOCKEY CLUB OPERATIONS

Executive Vice President/General Manager	Bob Murray
Senior Vice President of Hockey Operations	
Consultant to General Manager	
Director of Player Personnel	
Director of Scouting, Professional & Amateu	
Director of Player Development	Todd Marchant
Director of Player Evaluation	
Player Development, Off-Ice	Scott Niedermayer
Scouting Staff	Dave Baseggio
Scouting Staff	Mike Stapleton
Scouting Staff	Jan-Åke Danielson
Scouting Staff	Glen Cochrane
Scouting Staff	
Scouting Staff	Kevin Murray
Scouting Staff	Stephane Pilotte
Scouting Staff	Steve Lyons
Director of Team Services	Ryan Lichtenfels
Hockey Operations Manager	Chase Flanigan
Team Services Manager	David Schenker
Strength & Conditioning Coach	Mark Fitzgerald
Assistant Strength & Conditioning Coach	
Head Athletic Trainer	Joe Huff
Assistant Athletic Trainer	Mike Hannegan
Massage Therapist	Mike Griebel
Physical Therapist	Kevin Taylor
Assistant Equipment Manager	
Assistant Equipment Manager	Matt Brayfield
Assistant Equipment Manager	Jeff Tyni
Medical Director, Orthopedic Surgeon	
Oral Surgeon	
Orthopedic Surgeon	
Foot/Ankle Surgeon	
•	Dr. David Hay
Internal Medicine	
Primary Care Physician	
Primary Care Physician	
	_ Dr. Josh Johnson
Team Performance Psychologist	Dr. Dana Sinclair

#### COACHING STAFF

Head Coach	Randy Carlyle
Assistant Coach	Marty Wilford
Assistant Coach	Rich Preston
Assistant Coach	Mark Morrison
Goaltending Coach	Sudarshan Maharaj
Video Coordinator	Joe Piscotty
Skating Consultant	Larry Barron

#### TEAM PHYSICIANS

Madical Director Orthonodia Currecon	Dr. Tal David
Medical Director, Orthopedic Surgeon	
Oral Surgeon/Dentist	
Head Team Physician	Dr. Andrew Saleh
Team Physician	Dr. Ken Anderson
Team Physician	
Team Neuropsychologist	Dr. Angela Eastvold
Oral Surgeon	Dr. Robert Gramins
Orthopedic PA	Dr. Kyle St. John
Orthopedic	Dr. Chris Sherman
Orthopedic	Dr. Lucius Pomerantz
Orthopedic	Dr. Eric Hofmeister
Orthopedic	Dr. Andy Grotting
Orthopedic	Dr. Matthew Griffin
Orthopedic	Dr. Luv Singh
Orthopedic	Dr. Neal Everson
Staff Athletic Trainer	Larry Roberts
Physical Therapist	





# A WHOLE NEW WAY TO WATCH



TheAHL.com/AHLTV

# san diego gulls COMMITMENT TO THE COMMUNITY

The San Diego Gulls take pride in serving the San Diego and Southern California community through a variety of charitable fundraisers, educational programs and outreach activities, as well as the San Diego Gulls Foundation. The San Diego Gulls strive to be actively involved in the local community. This commitment ranges from in-kind donations, charity tickets, recreational and educational programs, and the dedicated involvement of players, coaches, broadcasters, staff and mascot.



#### SAN DIEGO GULLS FOUNDATION

The San Diego Gulls Foundation serves as the team's main charitable beneficiary. The mission of the San Diego Gulls Foundation is to facilitate and support programs that produce positive change for children and families throughout San Diego by providing educational opportunities, broadening access to the sport of hockey and addressing the health and wellness needs of our community.

#### READING IS THE G.O.A.L.

In 2017-18 the San Diego Gulls launched their inaugural Reading is the Goal program, a free program to all fourthgrade students in San Diego. Reading is the Goal conveys the importance of reading as the foundation to success and to begin cultivating a love for reading amongst the participants in the program. The program, which launched with more than 550 students from six schools in San Diego Unified School District-Mira Mesa cluster, rewards students for their time spent reading per day within a 30-day period. Its goals are to convey the importance of reading as the foundation to success and to cultivate a life-long love for reading.

#### LEARN TO PLAY

The San Diego Gulls Learn to Play offers first-time hockey players the chance to get on the rink in full hockey equipment for free. Players receive instruction on the basics of hockey and skating. Participants in San Diego Gulls Learn to Play are provided with an equipment bag, helmet, shin guards, hockey pants, elbow pads, shoulder pads, gloves and a jersey to use for the four-week session in order to be fully protected on the rink. The program is designed for participants ages four to 12 years old. Rental skates will be available at the rink each week.

#### COMMUNITY INVOVEMENT

The use of full hockey equipment not only gives participants the feel of what it's like to be a hockey player but also enables them to get used to skating, wearing all of the hockey gear.

#### SAN DIEGO GULLS ANNUAL GOLF CLASSIC

The annual San Diego Gulls Golf Classic brought to you by San Diego Honda Dealers features Gulls players, coaches, broadcasters and other local celebrities to golf alongside fans and supporters to raise funds to benefit the San Diego Gulls Foundation. The San Diego Gulls Golf Classic brought to you by San Diego Honda Dealers offers on-course gifts and competitions, and use a rocket launcher in place of a driver, in addition to silent auctions and memorabilia raffles.

Launched in 2018, the San Diego Gulls annual

Bowling Night features Gulls players, coaches, broadcasters bowling alongside fans and supporters to raise funds to benefit the San Diego Gulls foundation. Each lane provided a group of bowlers the opportunity to bowl with a San Diego Gulls player, coach or VIP for the night. The signature night also included silent auctions and memorabilia raffles.

#### **STAFF VOLUNTEERING**

The San Diego Gulls are committed to making an impact in the community at all levels of the organization. The San

Diego Gulls and THE RINKS - Poway ICE employees are dedicated to volunteering their time to a variety of local nonprofit organizations. The group has participated in activities such as California Coastal Cleanup Day to beautify the San Diego coastline, ice skating parties, visiting the Wounded Warrior Project, numerous holiday visits to the Armed Services YMCA, preparing meals for the Meals on Wheels to deliver food to the homeless, Month





of A Million Meals fundraising phone bank, blood drives for the San Diego Blood Bank and participating in the Anaheim Ducks We Give Thanks Thanksgiving Dinner at Honda Center to help serve and host a Thanksgiving feast to the homeless and less fortunate.

#### VISITS AND Appearances

Each season, the San Diego Gulls appear at a variety of community events. The Gulls make regular visits to Rady Children's Hospital,

local schools as part of Reading is the Goal and street hockey clinics, local team practices, outdoor skating, youth hockey clinics and rinks outreach efforts, and appear at local youth organizations, special events, charitable fundraisers and much more.

The San Diego Gulls are dedicated to assisting charitable organizations throughout the community to raise funds by providing auction items for local

events. Organizations interested in requesting a donation must be a 501(c)(3) agency located in Southern California. Requests must be submitted at least eight weeks prior to the date of the event online through the Gulls website: www.SanDiegoGulls.com/ DonationRequests.

#### GAME NIGHT ACTIVITIES

San Diego Gulls games are a great opportunity to feature local nonprofit organizations and highlight the needs in the community. Each season, the Gulls host a variety of activities at home games, including awareness nights for the hockey club's initiatives Hockey Fights Cancer, Military Weekend, Pink in the Rink, Autism Awareness Night, Diversity Night, First Responders Night, Movember and USA Hockey's Hockey Weekend Across America. In addition, the Gulls hold food drives, toy drives and sock drives, as well as in-game Gulls memorabilia auctions to benefit the San Diego Gulls Foundation and numerous other nonprofits.

#### COMMITMENT TO THE MILITARY

The San Diego Gulls are committed to supporting our troops and being a part of the extensive military community in San Diego. The Gulls consistently honor those who have served, both past and present, and provide opportunities for service members and their families to enjoy Gulls hockey. Military Weekend was introduced by the San Diego Gulls in 2015-16 to provide corporate partners and season ticket holders the opportunity to work together to recognize and thank local military families by donating hundreds of tickets to Gulls games. More than 4,000 tickets are donated to local military organizations as part of the hockey club's annual Military Weekend. The Gulls also recognize former service members during the third period of each home game honoring a Military Hero of the Game.

#### **SPECIALTY JERSEY AUCTIONS**

Each season, the San Diego Gulls unveil a number of specialty jerseys in support of raising awareness for community and partner organizations. The Gulls wear specialty camouflage and pink jerseys each season in-game to honor Military Weekend and Pink in the Rink respectively, and wore a special green jersey last season on St. Patrick's Day. For the first time, the Gulls wore three specialty warmup jerseys in 2017-18 season on awareness nights or promotional nights, including Autism Awareness Night and Diversity Night, as well as a Star Wars themed jersey on Star Wars Night. The game-worn and warmup jerseys are signed by Gulls players and auctioned to raise money for the San Diego Gulls Foundation and to support and benefit community partners of the night.

#### SURPRISE PUCK FUNDRAISER

Each season, the San Diego Gulls Foundation sells a commemorative series Surprise Puck Set, featuring five limited edition pucks with proceeds benefiting the San Diego Gulls Foundation. Fans pick an individually wrapped puck at random and receive a Gulls player-autographed commemorative puck. A select number of pucks will include a unique Gulls prize.

#### SAN DIEGO GULLS CHARITY TICKET PROGRAM

Through the generous donations of San Diego Gulls corporate partners, players, management and fans, the Gulls are able to provide tickets throughout the season to 501(c)(3) charitable organizations in San Diego and surrounding areas. For more information on the San Diego Gulls Charity Ticket program, please call (844) GO GULLS.

#### DONATIONS

The San Diego Gulls are dedicated to assisting charitable organizations throughout the community to raise funds by providing auction items for local events. Organizations interested in requesting a donation must be a 501(c)(3) agency located in Southern California. Requests must be submitted at least eight weeks prior to the date of the event online through the Gulls website: www.SanDiegoGulls.com/ DonationRequests. well as in-game Gulls memorabilia auctions to benefit the San Diego Gulls Foundation and numerous other nonprofits.





# CONNECTED.

THEAHL.COM IS YOUR ONE-STOP SOURCE For all the latest highlights, news, stats, and live updates for all 31 teams



#### WATCH

Don't miss a minute of the action with live game streaming at TheAHL.com/AHLTV



#### TALK

Join the conversation and get behind-the-scenes access via AHL social media



CALOER CI

cotiaban

#### SHOP

Look like the pros with apparel and AHL memorabilia exclusively at AHLStore.com & AHLAuthentic.com

TheAHL.com



# THE DESTINATION FOR THE MOST COMPREHENSIVE COVERAGE OF THE SAN DIEGO GULLS.

In its second season as a telecast partner, FOX 5 San Diego features Andy Zilch as play-byplay announcer and BJ MacPherson as the Gulls analyst in the booth. FOX 5 Sports host Troy Hirsch joins the broadcast team as an in-game host with AJ Manderichio serving as reporter to offer in-game updates and reports throughout each telecast.

FOX 5 Sports Final returns prior to offer preand postgame coverage each telecast on FOX 5 San Diego. FOX 5 Sports Final brings fans closer to the team with player and coach interviews, game analysis and much more.

FOX 5 San Diego is the local FOX network TV station proudly serving San Diego television viewers and advertisers with high-quality news, entertainment, sports and more. Broadcasting locally in high definition on digital TV channel 69.1 and cable channels 705 and 5, the station is known by the call letters KSWB, and the signal began broadcasting in San Diego on Sept. 30, 1985. Over the years the station has seen many changes and improvements to its programming and technology. Today as a top rated FOX television network affiliate. FOX 5 San Diego produces 10.5 hours of local news every weekday, and another four hours each weekend, all of it in high definition. Additionally, the station carries programming on its digital sub channels and operates FOX 5 San Diego branded online, mobile and social platforms.

# BROADCAST COMPANY OF THE AMERICAS (BCA) IS IN ITS FOURTH SEASON AS THE FLAGSHIP BROADCAST PARTNER AND RADIO HOME OF THE SAN DIEGO GULLS.

BCA broadcasts all of the team's 68 regular-season games, both home and away, on The Mighty 1090-AM or ESPN 1700-AM. All Gulls games are streamed live at www. mighty1090.com or via the San Diego Gulls mobile app and website.

Pre- and post-game radio shows accompany all broadcasts, and regularly scheduled hockey-related programming will be part of BCA's lineup. All Saturday home games will see a live, 30-minute post-game radio show in the Stella Artois Lounge Radio coverage begins with the season opener on Oct. 6 and continues throughout the regular season and playoffs.

Founded in 2003, BCA Radio operates Mighty 1090-AM (Mighty1090.com), ESPN 1700-AM and 105.7 Max-FM (1057maxfm. com), and is the flagship broadcast partner of the San Diego Gulls. Mighty 1090-AM is a 50,000 watt signal that reaches all of Southern California.







## ANDY **ZILCH**

#### Play-by-Play

Andy Zilch enters his first season as the San Diego Gulls' play-by-play voice on FOX 5 San Diego and The Mighty 1090-AM/ESPN 1700-AM. Zilch joins the Gulls after spending the past six seasons calling professional hockey in the National Hockey League (NHL), AHL and ECHL. Zilch spent the past two seasons as the Utica Comets play-by-play broadcaster and Director of Communications for the AHL club. During the 2018 AHL All-Star Classic, Zilch was the radio play-by-play broadcaster for league's flagship event on SiriusXM NHL Network Radio.

He spent the 2014-15 and 2015-16 AHL seasons as the play-by-play broadcaster for the Springfield Falcons of the AHL in addition to serving as the club's Manager of Communications. Zilch was selected by the St. Louis Blue to fill in for radio play-by-play broadcaster Chris Kerber.

Prior to his AHL career, Zilch spent two seasons with the Greenville Road Warriors of the ECHL, serving as the voice of the hockey club and overseeing media relations.

He also served as a broadcast intern with both the St. Louis Blues (2010-12) and St. Louis Rams (2006-09). Earning a bachelor's degree in mass communications at Lindenwood University, Zilch served three years as the television and radio play-by-play announcer for men's and women's ice hockey, as well as men's roller hockey. He also called the 2006 Division I women's national championship game.

A native of St. Louis, Mo., Zilch earned a bachelor's degree in Mass Communications at Lindenwood University, while also serving three years as the television and radio play-by-play announcer for men's and women's ice hockey, as well as men's roller hockey. He also called the 2006 Division I women's national championship game.

Zilch now resides in San Diego.

## BJ **MACPHERSON**

#### **Color Analyst**

B.J. MacPherson enters his fourth season as the television and radio color analyst for the San Diego Gulls. He has called all 102 home games and numerous away games during the club's first three seasons, and also serves as co-host of the weekly podcast.

MacPherson played seven seasons of professional hockey from 1994-2001, appearing in a combined 774 games in the AHL, West Coast Hockey League (WCHL) and International Hockey League (IHL). He was a member of the WCHL San Diego Gulls from 1996-2001 (captain in 2000-01), earning 137-208=345 points with a =163 rating and 699 penalty minutes (PIM) in 309 games. He helped lead the Gulls to three Taylor Cup championships in 1997, 1998 and 2001, scoring 19-29=48 points with 115 PIM in 52 Taylor Cup games.

The Toronto, Ontario native appeared in 13 career AHL games with the Worcester IceCats (1995-96), earning 1-1=2 points with 18 PIM. In 133 ECHL contests, MacPherson collected 42-82=124 points with a +10 rating and 402 PIM with the Greensboro Monarchs (1994-95) and Toledo Storm (1994-96). He also appeared in 10 IHL games with the Long Beach Ice Dogs (1996-99) and Las Vegas Thunder (1996-97), collecting 2-2=4 points and 11 PIM.

MacPherson played four years in the Ontario Hockey League (OHL), earning 112-168=280 points with 409 PIM in 233 career games with the Oshawa Generals (1990-94) and North Bay Centennials (1994). He scored 1-1=2 points in three Memorial Cup Games with North Bay in 1994.

On May 4, 2001, MacPherson was injured on the ice during Game 3 of the Taylor Cup Finals in Boise, Idaho, suffering a broken neck. MacPherson was released from the hospital in Boise on the day of Game 7, flew to San Diego, and made a dramatic appearance in the Gulls' locker room prior to puck drop, helping inspire his tearmates to a 4-1 victory and the Taylor Cup championship.

MacPherson and his wife, Angela, have two daughters: Avery and Leyton.

#### SAN DIEGO SPORTS ARENA



# SPORTS ARENA

For over 50 years, San Diego Sports Arena has been San Diego's leading destination for sporting events, family shows, and live entertainment. Valley San Diego Sports Arena hosts 125 events and 750,000 visitors each year, and has hosted notable events in sports history as well as some of the biggest names in the music industry. Now, the arena and its first-ever sports tenet have come full circle, as professional hockey returned to San Diego in 2015.

CONSTRUCTION Nov. 18, 1965

COMPLETION Nov. 17, 1966 LOCATION 3500 Sports Arena Blvd, San Diego, CA 92110

PARKING 3,000 parking spaces on site

#### **OPENING DATE**

Nov. 17, 1966 San Diego Gulls vs. Seattle Totems

<mark>COST</mark> \$6.4 million

ARCHITECT Mark L. Faddis

CONTRACTOR Trepte Construction Company

<mark>OWNER</mark> Group 2000

MANAGEMENT AEG

# SEATING CAPACITY

HOCKEY | 12,920 BASKETBALL | 14,500 CONCERTS | 14,000



#### **MEDIA ENTRANCE**

Media parking for Gulls games is available in the East Lot, located behind Chili's Grill & Bar adjacent to the East Entrance. Media may enter the arena using the East Entrance.

#### SEASON TICKETING PRICING



SEASON TICKET PRICING	PER GAME	SEASON PRICE
RING OF HONOR	\$65	\$2,210
LIMITED EDITION (LOWER 12 ONLY)	\$40	\$1,360
LOWER BOWL CENTER ICE	\$30	\$1,020
LOWER BOWL ATTACK TWICE	\$27	\$918
LOWER BOWL ATTACK ONCE	\$22	\$748
LOWER BOWL CORNER	\$19	\$646
UPPER BOWL CENTER ICE	\$12	\$408
UPPER BOWL CENTER ICE STUDENTS & ACTIVE MILITARY/DEPENDENTS	\$10	\$340

Born out of the vision and commitment of San Diego sports legend Bob Breitbard, the San Diego Sports Arena (formerly Valley View Casino Center), was built in 1966 with the purpose of bringing professional sports to the San Diego region.

The arena opened its doors on Nov. 17, 1966 when the San Diego Gulls of the Western Hockey League won their home opener, 4-1, over the Seattle Totems in front of a crowd of 11,682 San Diego sports fans. Since then, the venue has housed professional basketball, hockey and indoor soccer, and will welcome professional lacrosse this fall. On Nov. 18, 2016, the newest iteration of the San Diego Gulls commemorated the 50-year anniversary of San Diego Sports Arena when they defeated the San Jose Barracuda, 3-2.

The San Diego Sports Arena has played host to some of the most memorable moments in sports history, including Ken Norton's split decision over Muhammad Ali in 1973, delivering boxing's world championship to Norton in a famous bout. Irish miler Eamonn Coghlan stunned the world of track and field not once, but twice at the Valley View Casino Center, shattering the world record for the indoor mile in both 1979 and 1981, setting a standard in 1981 that stood for sixteen years.

Among the illustrious musical acts to have performed at San Diego Sports Arena, the names and sold-out crowds' memories are too many to fully capture. Elvis Presley (1970), Jimi Hendrix (twice), The Rolling Stones (four times), Led Zeppelin (seven times), Pink Floyd and Elton John are but a few of the legends to have graced the arena. Today, modern blockbuster acts like Taylor Swift, Carrie Underwood, U2, Bruno Mars and Justin Bieber continue the tradition with a new generation of music fans.

Under the direction of AEG and the Hahn family, recent improvements have been made to San Diego Sports Arena, and the return of San Diego Gulls hockey has taken the arena a step higher from its already elite position as a multi-purpose facility. A brand-new scoreboard and LED ring greets Gulls fans as they enter the bowl of the arena, in addition to a \$5 million transformation the past five years which includes a new parking lot, new entrances, new bathrooms, new seating, the renovation and rebrand of the Stella Artois Lounge and the addition of the GMC Denali PIT, among many other improvements.



# HISTORY OF THE ANAHEIM DUCKS

The NHL made a second entrance into the Southern California region in December of 1992, when the Walt Disney Company was awarded the rights to an expansion NHL franchise, beginning play during the 1993 season. O n the heels of the hit movie "The Mighty Ducks", released on October 2, 1992, Disney announced their new team would be named the "Mighty Ducks of Anaheim". The franchise debuted on October 8, 1993 at home, a 7-2 loss to the Detroit Red Wings, and played to sellouts in 27 of its first 41 home games. The Mighty Ducks rose to reach the Stanley Cup Finals in 2002-03, losing a classic seven-game series to the New Jersey Devils. Goalie Jean-Sebastian Giguere was named the Conn Smythe Trophy winner as playoff MVP, only the fifth recipient to earn the honor as a member of the losing team.

In the spring of 2005, Henry and Susan Samueli entered into an agreement with the Walt Disney Company to purchase the Ducks franchise. In the Samueli's first year of ownership, the Ducks showed immediate success on the ice, setting a then-franchise record for wins [43] while winning two playoff series over Calgary and Colorado before eventually bowing in the 2006 Western Conference Finals to Edmonton.

On June 22, 2006, a new era began as the franchise was officially renamed the Anaheim Ducks. The team debuted a new logo and color scheme, featuring a color palette of black, gold and orange, with the orange accent a nod to the team's Orange County home. A stylized "D", echoing the image of a duck's foot or footprint, was incorporated into the team logo.

The Ducks debuted under their new name and logo in the 2006-07 season, and the conversion was as successful as any NHL team could dream or hope for, as the franchise advanced all the way to win its first Stanley Cup. Breaking team records for wins (48) and standings points (110), the Ducks won their first Pacific Division title in franchise history, leading the standings for the final 72 games of the regular season. The Ducks defeated the Minnesota Wild (4-to-1), Vancouver Canucks (4-to-1), Detroit Red Wings (4-to-2) and Ottawa Senators (4-to-1) on the road to the Stanley Cup. Defenseman Scott Niedermaver was named the franchise's second Conn Smythe Trophy award winner. It was the first Stanley Cup championship for a West Coast team since the Victoria Cougars in 1925, and the first for a U.S. West Coast team since the 1917 Seattle Metropolitans.

Under General Manager Bob Murray, who was named to his current post in 2008, the franchise has enjoyed a sustained run of success, winning consecutive Pacific Division titles from 2013-17 while qualifying for the playoffs for the sixth consecutive year, equaling the second-longest streak in the NHL. In 2017-18, with 101 points, Anaheim became the only NHL team to post 100plus points in each of the last five

Seasons, and since the start of the 2013-14 season, the Ducks co-lead the NHL in standings points (534 pts., 241-117-52) with Washington.

Anaheim 2018-19 regular-season is the club's 25th Anniversary season presented by UCI Health. The team will hold its home opener on Oct. 8 versus the Detroit Red Wings at Honda Center, 25 years to the day after Anaheim's inaugural game in 1993. The Ducks will retire the jerseys of Paul Kariya and Scott Niedermayer this coming season as part of the franchise's 25th anniversary celebrations and join Teemu Selanne's retired No. 8 jersey will be raised on Oct. 21 vs. Buffalo, with Niedermayer's No. 27 to follow on Feb. 17 vs. Washington.



#### MIGHTY DUCKS OF ANAHEIM LOGO, 1992

BONIS

# HISTORY OF THE SANDIEGO GULLS

On Jan. 29, 2015, the Anaheim Ducks announced that the National Hockey League (NHL) club would purchase the Norfolk Admirals American Hockey League (AHL) franchise and relocate it from Norfolk. Va., to San Diego. The Ducks joined affiliates from the Los Angeles Kings (Ontario, Calif.), San Jose Sharks (San Jose, Calif.), Calgary Flames (Stockton, Calif.) and Edmonton Oilers (Bakersfield, Calif.) in the newly created AHL Pacific Division.


The official logo and team colors of blue, orange and black were unveiled at a free event on Feb. 22, 2015. More than 8,500 eager hockey fans waited in a line, wrapping around the Valley View Casino Center for the opportunity to be a part of hockey's return to San Diego.

Dallas Eakins was named Head Coach of the Gulls on June 26, 2015. Eakins, who appeared in 120 NHL contests with Winnipeg, Florida, St. Louis, Phoenix, NY Rangers, Toronto, NY Islanders and Calgary, has coached at the AHL and NHL levels for the past 13 seasons and spent nearly 20 seasons prior as a player professionally.

The San Diego Gulls took the ice on Oct. 10, 2015 to open their inaugural AHL season in front of a sellout crowd of 12,920 at Valley View Casino Center. Nick Ritchie, selected by Anaheim in the first round (10th overall) of the 2014 NHL Draft, scored the first AHL goal in Gulls history en route to a 4-2 victory over the Grand Rapids Griffins.

San Diego concluded the 2015-16 regular season with a record of 39-23-4-2, earning second place in the Pacific Division and fifth in the Western Conference. The Gulls made their first appearance in the Calder Cup Playoffs on April 21, 2016 at the Texas Stars and won their first-ever playoff series (3-1) after a 6-2 seriesclinching victory vs. Texas on April 29, 2016. The Gulls advanced to the Pacific Division Finals, eventually falling to the Ontario Reign in five games (4-1).

#### **HISTORY OF THE SAN DIEGO GULLS**



In the inaugural season, San Diego ranked second among league leaders in average attendance (8,675), bringing nearly 300,000 fans to watch Gulls hockey at Valley View Casino Center.

San Diego's second season in the AHL improved on their successful launch in year one, finishing with a 43-20-3-2 record and 91 points. The Gulls ranked second in the Western Conference and third overall in the AHL. For the second consecutive season, the Gulls advanced to the Calder Cup Playoffs, facing division rival Ontario in the First Round that went the maximum five games, San Diego defeated Ontario in Game 5 (4-1). The Gulls again progressed to the Pacific Division Finals, where the club eventually fell to the San Jose Sharks in five games (4-1).

One of the highlights of 2016-17 was the introduction of Gulls hockey to the masses, as the club televised the first AHL game on Feb. 12, 2017 (a 4-0 win vs. Bakersfield), the highest level of San Diego hockey broadcast in the region on FOX 5 San Diego. The televised game was also the first TV broadcast by a club in the newly-created AHL Pacific Division.

Off the ice, the Gulls were recognized as winners of the President's Award as the AHL Team of the Year, given to an AHL organization for overall excellence as voted on by all 30 AHL team presidents. The Gulls continued to excel in year two, leading the Pacific Division and ranking third in the league in attendance during the regular season (8,876 avg.), with more than 301,000 total attendance, including three sellouts.

San Diego finished its 2017-18 season with a 36-28-3-1 record and 76 points, tied for fourth in the Pacific Division. The Gulls lost a tiebreaker scenario with San Jose due to head-to-head points in the eight-game season series and missed the playoffs for the first time in club history.

Off the ice, the Gulls led the AHL in attendance (9,305 avg.) in 2017-18, setting new club marks for a third consecutive season in average and overall attendance (316,368), in addition to a franchise record six sellouts. San Diego became the first team in 12 seasons to usurp the Hershey Bears atop the league's attendance charts. For a third consecutive season, San Diego was named the AHL's ticket sales department of the year.

In three seasons, San Diego has a 118-71-10-5 record and 251 points (.615 points percentage). San Diego's 118 wins since the club's inception in 2015 lead the Pacific Division.

# SAN DIEGO HOCKEY HISTORY

rofessional hockey in San Diego has a rich history, dating to the San Diego Skyhawks of the Pacific Coast Hockey League in 1944. San Diego has been home to several professional hockey teams and leagues through the years, including the aforementioned Skyhawks (1944-50), Gulls of the Western Hockey League (1966-74), Mariners of the World Hockey Association (1974-77) and Pacific Hockey League (1977-78), Hawks of the PHL (1978-79), and Gulls of the International Hockey League (1990-95), West Coast Hockey League (1995-03) and ECHL (2003-06). San Diego hockey teams have won six championships, including the 1948-49 PCHL Championship (Skyhawks), and WCHL Championships in 1995-96, 1996-97, 1997-98, 2000-01 and 2002-03 (Gulls).

The San Diego Skyhawks won the 1948-49 President's Cup with Morden "Ducky" Skinner behind the bench. In their six seasons playing in the downtown San Diego Glacier Gardens, the Skyhawks posted a combined record of 156-151-17. Glacier Gardens was located at Harbor Drive and Eighth Avenue, adjacent to the present-day PETCO Park.

In 1966, San Diego was awarded a Western Hockey League franchise after the completion of the San Diego Sports Arena. Following a write-in contest for the team name, the Gulls and mascot Sandy Gull were born. The WHL Gulls played eight seasons at the Sports Arena from 1966-74, led by General Manager/Head Coach Max McNab for the first six seasons and Head Coach Jack Evans for the final two campaigns. McNab, father to



current Anaheim Ducks Senior Vice President of Hockey Operations David McNab, served as Gulls General Manager for all eight seasons. The Gulls drew more than 315,000 fans for their inaugural season in 1966-67 as one of the top draws in the city of San Diego. They debuted on Nov. 17, 1966 with a 4-1 victory over the Seattle Totems in front of a sellout crowd at the San Diego Sports Arena.

Perhaps the most prolific player in the history of San Diego hockey was forward Willie O'Ree, who played seven of the Gulls' eight WHL seasons from 1967-73. O'Ree, who had broken the NHL's color barrier as a member of the Boston Bruins, scored 153-161=314 points in 407 career games with the Gulls. He also made seven consecutive trips to the WHL Playoffs with the Gulls from 1968-74, collecting 19-17=36 points in 40 postseason games. Wearing No. 20, O'Ree scored a careertying 38 goals and won the WHL scoring title with 38-41=79 points in his second season with the Gulls in 1968-69.

In 1974, hockey returned to San Diego with a World Hockey Association team, the San Diego Mariners. The Mariners played three seasons at



the Sports Arena from 1974-77, posting a record of 119-106-14 over their three seasons in the WHA, which disbanded following the 1976-77 campaign. Hockey remained in San Diego the following two seasons as a Pacific Hockey League affiliate, first as the Mariners (in 1977-78) and later as the San Diego Hawks (1978-79). O'Ree returned to San Diego as a member of the Hawks in his final professional season in 1978-79, collecting 21-25=46 points in 53 games.

The Southern California expansion of the International Hockey League in the 1990s returned hockey and the Gulls nickname to San Diego. The Gulls played five IHL seasons at the Sports Arena from 1990-95, going 216-149-44 and qualifying for the playoffs in four of five years. The IHL Gulls set a professional hockey record for most wins in a single season, going 62-12-8 en route to the Fred A. Huber Trophy with an IHLrecord 132 standings points in 1992-93.


In 1995, San Diego's IHL franchise was relocated to Los Angeles, but the Gulls remained as a member of the newly created West Coast Hockey League. The WCHL Gulls won five league championships in 1996, 1997, 1998, 2001 and 2003 before joining the ECHL for three seasons from 2003-06. San Diego's final season of professional hockey came in 2005-06 with the ECHL's Gulls.

On Jan. 29, 2015, the Anaheim Ducks announced that the club would purchase the Norfolk Admirals American Hockey League franchise and relocate it from Norfolk, Va., to San Diego, Calif. The Ducks joined affiliates from the Los Angeles Kings (Ontario Reign), San Jose Sharks (San Jose Barracuda), Calgary Flames (Stockton Heat) and Edmonton Oilers (Bakersfield Condors) as well as existing affiliates from the Dallas Stars (Texas Stars) and Colorado Avalanche (San Antonio Rampage) in the newly created AHL Pacific Division.

# 2018-19 MEDIA GUIDE



# TERRANCE **AMOROSA** DEFENSEMAN



BORN: November 13, 1994 (23); Kirkland, Quebec ACQUIRED: Signed as a free agent, Aug. 21, 2018

**HEIGHT 6-2** 

DRAFTED: By Philadelphia in the fifth round (132nd overall) of the 2013 NHL Draft

#### 2017-18

SHOOTS | FFT

Completed his senior season at Clarkson University, setting career highs in points (7-20=27), goals, assists, plus/minus (+22), PIM (30) and games played (40).

WFIGHT 205 I BS

- > Led Clarkson in power-play goals (7), plus/minus and team defensemen in goals.
- > Was named the ECAC Hockey Player of the Month (October) and ECAC Hockey Player of the Week (Oct. 9).
- > Was named to the ECAC Second All-Star Team.


#### CAREER

- > Signed by San Diego to a one-year contract through the 2018-19 AHL season.
- > Recorded 15-49=64 points with a +45 rating and 78 PIM in 115 games with Clarkson University of the ECAC.
- > Posted a team-high plus/minus in each of his final three seasons.
- > Was named to the ECAC All-Academic team in 2014-15, 2016-17 and 2017-18.
- > Earned 2-12=14 points with a +26 rating and 10 PIM with Sioux City of the USHL during the 2013-14 season.

			REGULAR SEASON							PLAYOFFS				
SEASON	TEAM	LEAGUE	GP	G	Α	PTS	PIM	+/-	GP	G	А	PTS	PIM	
2013-14	Sioux City	USHL	50	2	12	14	10	+26	6	0	0	0	2	
2014-15	Clarkson	ECAC	18	1	4	5	10	+2	-	-	-	-	-	
2015-16	Clarkson	ECAC	27	4	12	16	14	+9	-	-	-	-	-	
2016-17	Clarkson	ECAC	30	3	13	16	24	+12	-	-	-	-	-	
2017-18	Clarkson	ECAC	40	7	20	27	30	+22	-	-	-	-	-	
NCAA TOT	ALS		115	15	49	64	78	+45	-	-	-	-	-	

# SIMON BENOIT DEFENSEMAN





BORN: May 8, 1996 (22); Laval, Quebec ACQUIRED: Signed as a free agent, Sept. 27, 2018 DRAFTED: Not drafted

#### 2017-18

SHOOTS LEFT


- Set career highs in points (5-23=28), goals, assists and PIM (67) in 63 games with the Shawinigan Cataractes of the QMJHL.
- Led all Shawinigan defensemen in points, assists, PIM and games played, and ranked tied for second among club blueliners in goals.

#### CAREER

- > Signed to a one-year contract through the 2018-19 season, Sept. 27, 2018.
- > Collected 8-35=43 points with 136 PIM in 182 career games with the Shawinigan Cataractes of the QMJHL.
- > Appeared in eight QMJHL playoff contests from 2016-17, going scoreless.

			REGULAR SEASON								PLAYOFFS				
SEASON	TEAM	LEAGUE	GP	G	Α	PTS	PIM	+/-	GP	G	А	PTS	PIM		
2015-16	Shawinigan	QMJHL	55	1	2	3	22	1	2	0	0	0	0		
2016-17	Shawinigan	QMJHL	64	2	10	12	47	4	6	0	0	0	0		
2017-18	Shawinigan	QMJHL	63	5	23	28	67	-37	-	-	-	-	-		
QMJHL TOTALS			182	8	35	43	136	-32	8	0	0	0	0		

### JOSEPH BLANDISI CENTER



BORN: July 18, 1994 (24); Markham, Ontario

ACQUIRED: From New Jersey with Adam Henrique and a 2018 third-round draft pick in exchange for Sami Vatanen and a conditional draft pick, Nov. 30, 2017

WEIGHT 187 LBS

DRAFTED: By Colorado in the sixth round (162nd overall) of the 2012 NHL Draft

**HEIGHT 5-II** 

#### 2017-18


SHOOTS LEFT

- Split his third professional season between the Anaheim Ducks and New Jersey Devils organizations...combined for 8-21=29 points with 64 PIM in 46 games with San Diego and Albany Devils.
- Following his acquisition by Anaheim on Nov. 30, 2017, went scoreless in three NHL games with Anaheim... scored 5-10=15 points with a +2 rating and 40 PIM with the Gulls.
- > Recorded seven multi-point games, including a season-high 1-2=3 points on Jan. 6, 2018 @ Tucson.
- > Appeared in his 100th career AHL contest on Mar. 16, 2018 vs. Milwaukee.

- Was acquired by Anaheim from New Jersey with Adam Henrique and a 2018 third-round draft pick in exchange for defenseman Sami Vatanen and a conditional draft pick, Nov. 30, 2017.
- > Has appeared in 71 NHL games with Anaheim and New Jersey, earning 8-18=26 points with 62 PIM.
- Made his NHL debut with New Jersey on Dec. 11, 2015 vs. Detroit...scored his first NHL goal on Jan. 21, 2016 vs. Ottawa.
- Scored 108-136=244 points with 388 PIM in 246 career OHL games with Barrie, Ottawa and Owen Sound from 2011-15.
- Was named the 2015 OHL Overage Player of the Year after leading the league with 52 goals and ranking fourth with 112 points in 68 games with the Barrie Colts.

					REGUL	AR SEAS	SON				PL	AYOFFS	
SEASON	TEAM	LEAGUE	GP	G	A	PTS	PIM	+/-	GP	G	A	PTS	PIM
2011-12	Owen Sound	OHL	68	17	14	31	72	4	5	0	1	1	8
2012-13	Owen Sound	OHL	37	7	18	25	49	10	-	-	-	-	-
	Ottawa	OHL	26	8	18	26	68	-14	-	-	-	-	-
2013-14	Ottawa	OHL	37	21	16	37	57	-14	-	-	-	-	-
	Barrie	OHL	10	3	10	13	16	-3	-	-	-	-	-
2014-15	Barrie	OHL	68	52	60	112	126	18	9	6	8	14	22
2015-16	NEW JERSEY	NHL	41	5	12	17	34	-14	-	-	-	-	-
	Albany	AHL	27	9	14	23	49	0	11	2	1	3	14
2016-17	NEW JERSEY	NHL	W27	3	6	9	26	-10	-	-	-	-	-
	Albany	AHL	31	8	17	25	60	-2	2	0	0	0	6
2017-18	Binghamton	AHL	19	3	11	14	24	-1	-	-	-	-	-
	ANAHEIM	NHL	3	0	0	0	2	2	-	-	-	-	-
	San Diego	AHL	27	5	10	15	40	2	-	-	-	-	-
NHL TOTAL	s		71	8	18	26	62	-22	-	-	-	-	-
AHL TOTAL	S		104	25	52	77	173	-1	13	2	1	3	20

### KEVIN BOYLE GOALTENDER



BORN: May 30, 1992 (26); Manalapan, New Jersey ACQUIRED: Signed as a free agent, March 30, 2016 DRAFTED: Not drafted

**HEIGHT 6-I** 

#### 2017-18

**CATCHES LEFT** 

Recorded a 19-13-2 record with one shutout, a 2.66 GAA and .921 SV% in 35 games in his second professional season with San Diego...established career highs in wins, minutes (2,052) and appearances.


WEIGHT 197 LBS

- Ranked 10th among league leaders in save percentage...among rookie goaltenders, ranked second in save percentage, fifth in wins and sixth in goals-against average.
- Set a new franchise record for appearances (35) in a single season and tied a franchise record for most wins in a season with 19 (also Anton Khudobin).
- Stopped a club record 53 shots and set a new club record for most shots faced (55), Feb. 17 vs. ONT...the 53 saves were tied for most saves in a an AHL game in 2017-18.
- Had a career-high six-game win streak from Jan. 27-Feb. 17, 2018, posting a 1.32 GAA and .965 SV% over that span...also had a five-game win streak from Dec. 13, 2017-Jan. 6, 2018 with a 2.11 GAA and .939 SV%.

- Originally signed a one-year entry-level contract with Anaheim, Mar. 30, 2016...signed a two-year, two-way contract extension with Anaheim through the 2019-20 season, June 18, 2018.
- Made his professional debut with the Gulls in 2016-17, posting a 10-5-4 record with one shutout, a 2.27 GAA and .924 SV% in 19 appearances...among AHL rookie goaltenders, ranked tied for second in goals-against average and save percentage.
- > Went 58-36-17 with 11 shutouts, a 2.36 GAA and .915 SV% in 114 career Hockey East games from 2011-16.
- Named Hockey East Goaltender of the Year and Hockey East Co-Player of the Year in 2015-16 after ranking tied for fourth in the nation in GAA, tied for fifth in wins, seventh in SV%, tied for third in shutouts and starts (39), and second in minutes played (2363:34)...established a single-season school record in shutouts and minutes played.
- Was the first player in Hockey East history to win conference Player of the Year honors as a Second-Team All-Conference selection...one of five finalists for the Richter Award, awarded to the NCAA's top goaltender.

					REG	ULAR	SEASON					PLAY	OFFS	1	
SEASON	TEAM	LEAGUE	GP	MIN	GA	SO	GAA	W-L-T	SV%	GP	MIN	GA	SO	GAA	W-L
2010-11	Westside	BCHL	39	2205	111	1	3.02	20-16-1	.901	12	700	35	1	3.00	6-6
2011-12	UMass-Amherst	H-East	21	1140	57	0	3.00	8-7-4	.895	-	-	-	-	-	-
2012-13	UMass-Amherst	H-East	20	1185	54	1	2.73	8-10-2	.897	-	-	-	-	-	-
2014-15	UMass-Lowell	H-East	34	1961	79	3	2.42	18-9-6	.915	-	-	-	-	-	-
2015-16	UMass-Lowell	H-East	39	2363	72	7	1.83	24-10-5	.934	-	-	-	-	-	-
2016-17	Utah	ECHL	16	967	44	0	2.73	9-6-0	.908	5	289	16	0	3.32	1-4
	San Diego	AHL	19	1111	42	1	2.27	10-5-4	.924	-	-	-	-	-	-
2017-18	San Diego	AHL	35	2052	91	1	2.66	19-13-2	.921	-	-	-	-	-	-
AHL TOT	ALS		54	3163	133	2	2.52	29-18-6	.922	-	-	-	-	-	-

### SAM CARRICK GENTER



#### BORN: February 4, 1992 (26); Markham, Ontario

ACQUIRED: From Chicago with Spencer Abbott in exchange for Kenton Helgesen and a seventh-round selection in the 2019 NHL Draft, Mar. 1, 2017

WEIGHT 204 LBS

DRAFTED: By Toronto in the fifth round (144th overall) of the 2010 NHL Draft

**HEIGHT 6-0** 

#### 2017-18


SHOOTS RIGHT

- Appeared in his sixth professional season and second with San Diego, earning 13-28=41 points with a +2 rating and 83 PIM.
- > Had a season-high six-game point streak from Feb. 14-Mar. 2, 2018 (4-6=10).
- Tied a career high with a three-game goal streak from Jan. 5-10, 2018 (3-0=3), his longest goal streak since Mar. 5-10, 2017 (3-1=4).
- > Earned his first multi-point game of the season with two assists (0-2=2), Nov. 17, 2017 vs. Tucson.
- Earned his 100th AHL assist with two assists on Feb. 10, 2018 @ San Jose...appeared in his 300th career AHL contest, Jan. 19, 2018 vs. San Jose.

- > Signed a two-year, two-way contract extension with Anaheim through the 2018-19 season on June 6, 2017.
- Has collected 1-1=2 points with 13 PIM in 19 career NHL games with Toronto from 2014-16...made his NHL debut on Nov. 1, 2014 vs. Chicago and scored his first career NHL goal against Roberto Luongo on Mar. 26, 2015 vs. Florida.
- Following his acquisition by Anaheim from Chicago on Mar. 1, 2017, collected 3-8=11 points in 15 regular-season games with the Gulls...also appeared in 10 Calder Cup Playoff games with San Diego, ranking second on the team in postseason scoring (4-3=7) and co-leading in goals.
- > Set a career-high eight-game point streak with Toronto (AHL) from Mar. 13-Apr. 13, 2016 (5-4=9).
- Helped lead the Toronto Marlies to the Western Conference Finals of the 2014 Calder Cup Playoffs with 5-4=9 points in 14 postseason games.
- His brother Trevor is a member of the Charlotte Checkers after being selected by Carolina in the fourth round (115th overall) of the 2012 NHL Draft.

					REGUL	AR SEAS	SON				PL/	AYOFFS	
SEASON	TEAM	LEAGUE	GP	G	Α	PTS	PIM	+/-	GP	G	Α	PTS	PIM
2008-09	Brampton	OHL	61	10	11	21	47	-2	21	1	0	1	16
2009-10	Brampton	OHL	66	21	21	42	96	0	8	2	2	4	8
2010-11	Brampton	OHL	59	16	23	39	74	-15	4	0	1	1	4
2011-12	Brampton	OHL	68	37	30	67	104	+9	8	4	4	8	16
2012-13	Idaho	ECHL	50	16	21	37	70	+15	-		-	-	-
	Toronto	AHL	19	2	2	4	18	-2	5	0	0	0	0
2013-14	Toronto	AHL	62	14	21	35	115	+17	14	5	4	9	10
2014-15	Toronto	AHL	59	9	18	27	112	-1	5	1	2	3	4
	TORONTO	NHL	16	1	1	2	9	+1	-	-	-	-	-
2015-16	Toronto	AHL	52	16	18	34	90	+11	12	0	5	5	19
	TORONTO	NHL	3	0	0	0	4	-2	-	-		-	-
2016-17	Rockford	AHL	57	11	17	28	85	-14	-	-	-	-	-
	San Diego	AHL	15	3	8	11	20	+3	10	4	3	7	14
2017-18	San Diego	AHL	67	13	28	41	83	+2	-	-	-	-	-
NHL TOTAL	S		19	1	1	2	13	-1	-	-	-	-	-
AHL TOTAL	S		331	68	112	180	523	+16	46	10	14	24	47

### JARED COREAU GOALTENDER



BORN: November 5, 1991 (26); Perth, Ontario ACQUIRED: Signed by Anaheim as a free agent, July 1, 2018 DRAFTED: Not drafted

#### 2017-18

**CATCHES LEFT** 

Appeared in seven NHL games with Detroit (0-5-1) while posting a 21-10-5 record with two shutouts, a 2.52 GAA and .913 SV% in 38 AHL contests with Grand Rapids.

WEIGHT 214 LBS


- Had a 10-game AHL unbeaten streak (7-0-3), posting two shutouts, a 1.96 GAA and .931 SV% from Jan. 20-Apr. 14, 2018...also had a six-game unbeaten streak (5-0-1), posting a 2.27 GAA and .922 SV% from Dec. 22, 2017-Jan. 5, 2018.
- > Had an AHL career high 145:34 shutout streak from Feb. 10-Apr. 11, 2018 (spanning four games).
- > Also went 1-2 in three Calder Cup Playoff contests, recording a 1.92 GAA and .924 SV%.

**HEIGHT 6-5** 

- > Signed a one-year, two-way contract with Anaheim through the 2018-19 season, July 1, 2018.
- > Has appeared in 21 career NHL games with Detroit from 2016-18, posting a 5-9-4 record and two shutouts.
- > Made his NHL debut with Detroit on Dec. 3, 2016 in a 5-3 loss to Pittsburgh.
- Helped lead Grand Rapids to a Calder Cup Championship in 2017 after going 15-4 with a 2.84 GAA and .909 SV% in 19 playoff games.
- > Owns an 85-48-11 record with 13 shutouts, a 2.44 GAA and .918 SV% in 148 career AHL games with Grand Rapids.
- Set a Grand Rapids club record with a 12-game home winning streak and a 12-game home unbeaten streak from Oct. 21, 2015-Jan. 15, 2016.
- > Posted an AHL career high 11-game win streak with one shutout, a 2.00 GAA and .938 SV% from Nov. 18-Dec. 26, 2015.
- Has reached the Calder Cup Playoffs in four of his five AHL seasons, going 18-8 with one shutout, a 2.66 GAA and .915 SV% in 26 career postseason games...ranked second among the Griffins' all-time postseason leaders in wins.

					RE	GULA	RSEASO	N				PLAY	OFFS	8	
SEASON	TEAM	LEAGUE	GP	MIN	GA	SO	GAA	W-L-T	SV%	GP	MIN	GA	SO	GAA	W-L
2010-11	Northern Michigan	CCHA	15	662	41	0	3.71	5-5-2	.909	-	-	-	-	-	-
2011-12	Northern Michigan	CCHA	23	1244	46	1	2.22	12-7-2	.928	-	-	-	-	-	-
2012-13	Northern Michigan	CCHA	38	2181	98	1	2.70	15-19-4	.919	-	-	-	-	-	-
2013-14	Grand Rapids	AHL	5	205	15	0	4.39	0-4-0	.873	-	-	-	-	-	-
	Toledo	ECHL	20	1147	77	0	4.03	1-12-3	.879	-	-	-	-	-	-
2014-15	Grand Rapids	AHL	25	1475	54	3	2.20	16-8-1	.927	1	58	3	0	3.10	0-1
	Toledo	ECHL	8	439	22	0	3.01	5-2-0	.897	-	-	-	-	-	-
2015-16	Grand Rapids	AHL	47	2742	111	6	2.43	29-15-2	.922	3	159	5	0	1.89	2-1
2016-17	DETROIT	NHL	14	712	41	2	3.46	5-4-3	.887	-	-	-	-	-	-
	Grand Rapids	AHL	33	1979	77	2	2.33	19-11-3	.917	19	1141	54	0	2.84	15-4
2017-18	DETROIT	NHL	7	380	27	0	4.26	0-5-1	.867	-	-	-	-	-	-
	Grand Rapids	AHL	38	2214	93	2	2.52	21-10-5	.913	3	156	5	1	1.92	1-2
NHL TOT	ALS		21	1092	68	2	3.74	5-9-4	.880	-	-	-	-	-	-
AHL TOT	ALS		148	8615	350	13	2.44	85-48-11	.918	26	1514	67	1	2.66	18-8

### CHASE DE LEO GENTER



BORN: October 25, 1995 (22); La Mirada, California ACQUIRED: From Winnipeg in exchange for Nic Kerdiles, June 30, 2018. DRAFTED: By Winnipeg in the fourth round (99th overall) of the 2014 NHL Draft

**HEIGHT 5-9** 

#### 2017-18

SHOOTS LEFT

> Scored 12-23=35 points in his third season with Manitoba, setting a career high in assists and plus/minus (+7).


WEIGHT 180 LBS

- > Registered a career-high four game-winning goals.
- Appeared in nine Calder Cup Playoff contests, earning 2-6=8 points with a +4 rating to lead the Moose in scoring and assists.

- > Signed a one-year, two-way contract with Anaheim, July 13, 2018.
- > Has appeared in two career NHL games with Winnipeg, collecting a +1 rating.
- > Made his NHL debut with Winnipeg on Mar. 20, 2016 vs. Anaheim, going scoreless in 10:03 TOI.
- Has earned 45-62=107 points with 77 PIM in 211 career AHL games with Manitoba...has also recorded 2-6=8 points with a +4 rating in nine Calder Cup Playoff games in 2018, leading the club in scoring and assists.
- Represented Team USA at the 2015 World Junior Championship and helped the Portland Winter Hawks (WHL) to a WHL Championship and an appearance in the Memorial Cup final in 2013.
- > In four seasons with Portland, earned 110-141=251 points with a +111 rating in 115 career WHL games from 2011-15.

					REGUL	AR SEAS	SON				PL/	AYOFFS	
SEASON	TEAM	LEAGUE	GP	G	А	PTS	PIM	+/-	GP	G	A	PTS	PIM
2011-12	Portland	WHL	69	14	16	30	25	+12	22	0	1	1	2
2012-13	Portland	WHL	71	18	38	56	24	+28	21	5	12	17	15
2013-14	Portland	WHL	72	39	42	81	36	+49	21	10	9	19	6
2014-15	Portland	WHL	67	39	45	84	30	+22	17	7	12	19	10
2015-16	WINNIPEG	NHL	2	0	0	0	0	+1	-	-	-	-	-
	Manitoba	AHL	73	19	21	40	34	-27	-	-	-	-	-
2016-17	Manitoba	AHL	69	14	18	32	12	-22	-	-	-	-	-
2017-18	Manitoba	AHL	69	12	23	35	31	+7	9	2	6	8	0
NHL TOTAL	S		2	0	0	0	0	+1	-	-	-	-	-
AHL TOTAL	S		211	45	62	107	77	-42	9	2	6	8	0

### ALEX DOSTIE CENTER



BORN: April 13, 1997 (21); Drummondville, Quebec

DRAFTED: By Anaheim in the fourth round (115th overall) of the 2016 NHL Draft

**HEIGHT 5-10** 

#### 2017-18

SHOOTS LEFT

- > Appeared in his first professional season with San Diego...collected 3-7=10 points with 10 PIM in 41 games.
- > Scored his first professional goal in his AHL regular-season debut (Mike McKenna), Oct. 14 vs. Texas.
- > Recorded his first professional assist, Oct. 25 vs. Stockton.
- > Had a career high three-game point streak from Oct. 25-28 (1-2=3)
- > Scored five points (2-3=5) in five games with Utah (ECHL).

#### CAREER

- > Signed a two-year entry-level contract with Anaheim through the 2018-19 season, July 8, 2017.
- Made his professional debut with San Diego in Game 4 of the second round of the Calder Cup Playoffs on May 12 vs. San Jose.

WEIGHT 174 LBS

- Collected 86-137=223 points with a +55 rating and 58 PIM in 233 career QMJHL games with Gatineau and Charlottetown...also appeared in 34 career QMJHL Playoff games, earning 14-14=28 points with 23 PIM.
- Surpassed 20 goals in each of his last three seasons with Gatineau and Charlottetown...scored 30 goals for the first time in his career, setting a new career high in goals in 2016-17.
- Was Gatineau's third-leading scorer during the 2016 QMJHL Playoffs, averaging a point per game (1.00; 6-4=10 in 10 games).

- <u></u>					REGUI	LAR SEA	SON				PL	AYOFFS	
SEASON	TEAM	LEAGUE	GP	G	А	PTS	PIM	+/-	GP	G	А	PTS	PIM
2013-14	Gatineau	QMJHL	48	9	16	25	18	+12	-	-	-	-	-
2014-15	Gatineau	QMJHL	68	22	32	54	16	+2	11	0	2	2	6
2015-16	Gatineau	QMJHL	54	25	48	73	10	+31	10	6	4	10	4
2016-17	Gatineau	QMJHL	32	15	21	36	12	-12	-	-	-	-	-
	Charlottetown	QMJHL	31	15	20	35	2	+22	13	8	8	16	13
	San Diego	AHL	-	-	-	-	-	-	1	0	0	0	0
2017-18	San Diego	AHL	41	3	7	10	10	-16	-	-	-	-	-
	Utah	ECHL	5	2	3	5	0	-3	-	-	-	-	
AHL TOTAL	.s		41	3	7	10	10	-16	-	-	-	-	-
ECHL TOTA	LS		5	2	3	5	0	-3	-	-	-	-	-

# GIOVANNI FICRE LEFT WING SHOOTS LEFT HEIGHT 6-1 WEIGHT 188 LBS

BORN: August 13, 1996 (22); Laval, Quebec ACQUIRED: Signed by Anaheim as a free agent, April 18, 2017 DRAFTED: Not drafted


#### 2017-18

- Began the season with Anaheim in the NHL, appearing in one game...made his NHL debut with the Ducks on Oct. 7, 2017 vs. Philadelphia, going scoreless in 7:53 TOI.
- > Appeared in his first professional season with San Diego...scored 18-12=30 points with 21 PIM in 65 games.
- Led club rookies in points, goals, shots and games played...ranked second among club leaders in goals and games played, and led the team in shootout goals (3).
- Set a new club rookie record for goals, passing the previous records of 16 set by Kevin Roy (2016-17) and Nick Ritchie (2015-16).
- Scored his first career AHL hat trick, the second natural hat trick in Gulls history, with three consecutive third period goals in a span of 7:27, Jan. 17, 2018 @ Tucson to lead San Diego to a 5-3 comeback win.
- Had a career-high five-game point streak to start his AHL career from Oct. 13-25 (2-3=5) to become the first Gulls rookie to record points in his first five career games.

- > Signed by Anaheim as a free agent on April 18, 2017.
- Collected 114-110=224 points with a +45 rating and 153 PIM in 281 career QMJHL games with Cape Breton, Shawinigan, Drummondville and Acadie-Bathurst.
- Scored 52-38=90 points with a +36 rating in 61 games with the Cape Breton Screaming Eagles (QMJHL) in 2016-17 to set career highs in goals, assists, points and plus/minus...led the QMJHL in goals, co-led in PPG, ranked tied for fifth in scoring, seventh in plus/minus and tied for seventh in points per game (1.48).
- Was one of seven CHL players (QMJHL, WHL and OHL) to score 50 or more goals in 2016-17, which marked the second 50-goal season in Cape Breton franchise history...was also named to the QMJHL First All-Star Team.

					REGUL <i>I</i>	AR SEASI	NC				PLAY	/OFFS	
SEASON	TEAM	LEAGUE	GP	G	А	PTS	PIM	+/-	GP	G	А	PTS	PIM
2012-13	ACADIE-BATHURST	QMJHL	3	0	1	- 1	0	-	-	-	-	-	-
	Drummondville	QMJHL	26	1	1	2	6	-11	3	0	0	0	0
2013-14	Drummondville	QMJHL	34	4	8	12	19	+8	-	-	-	-	-
	Shawinigan	QMJHL	27	6	7	13	4	-16	4	0	0	0	2
2014-15	Shawinigan	QMJHL	65	23	21	44	46	+5	7	2	3	5	4
2015-16	Shawinigan	QMJHL	39	13	17	30	28	+5	-	-	-	-	-
	Cape Breton	QMJHL	26	15	17	32	8	+19	13	8	7	15	8
2016-17	Cape Breton	QMJHL	61	52	38	90	42	+36	11	8	4	12	10
2017-18	ANAHEIM	NHL	1	0	0	0	0	-1	-	-	-	-	-
	San Diego	AHL	65	18	12	30	-4	21	-	-	-	-	-
NHL TOTA	LS		1	0	0	0	0	-1	-	-	-	-	-
AHL TOTAI	LS		65	18	12	30	-4	21	-	-	-	-	-

### CHRIS FORNEY DEFENSEMAN



BORN: November 20, 1994 (23); Thief River Falls, Minnesota ACQUIRED: Signed as a free agent, July 12, 2018 DRAFTED: Not drafted

#### 2017-18

SHOOTS LEFT

Made his professional debut with San Diego (AHL) on Apr. 4, 2018 @ San Jose... went scoreless in three games after signing an Amateur Tryout Agreement (ATO) on Mar. 14, 2018.

WEIGHT 200 LBS

Completed his senior season at the University of Massachusetts Lowell (Hockey East), recording 7-13=20 points in 35 games to set new career highs in goals and scoring.

#### CAREER


> Signed to a one-year contract by San Diego through the 2018-19 season on July 12, 2018.

**HEIGHT 6-2** 

- Collected 14-35=49 points with a +34 rating and 62 PIM in 135 career games over four seasons at the University of Massachusetts Lowell.
- Helped lead UMass-Lowell to the 2016-17 Hockey East Conference Championship after earning 4-11=15 points, including a goal in the Hockey East Championship Game on Mar. 18 vs. Boston College at TD Garden.

					REGULAI	R SEASOI	N				PLA	YOFFS	
SEASON	TEAM	LEAGUE	GP	G	A	PTS	PIM	+/-	GP	G	A	PTS	PIM
2013-14	Langley Rivermen	BCHL	55	4	26	30	53	-	12	2	0	2	2
2014-15	UMass-Lowell	Hockey East	24	1	3	4	8	3	-	-	-	-	-
2015-16	UMass-Lowell	Hockey East	38	2	8	10	12	15	-	-	-	-	-
2016-17	UMass-Lowell	Hockey East	38	4	11	15	20	15	-	-	-	-	-
2017-18	UMass-Lowell	Hockey East	35	7	13	20	22	1	-	-	-	-	-
	San Diego	AHL	3	0	0	0	0	-2	-	-	-	-	-
AHL TOTAL	HL TOTALS			0	0	0	0	-2	-	-	-	-	-
HOCKEY E	AST TOTALS		135	14	35	49	62	34	-	-	-	-	-

### MITCH HULTS GENTER



BORN: November 13, 1994 (23); Stoughton, Wisconsin ACQUIRED: Signed by Anaheim as a free agent, March 20, 2017 DRAFTED: Not drafted

**HEIGHT 6-2** 

#### 2017-18

SHOOTS LEFT

Appeared in his first professional season, split with San Diego and Utah (ECHL)...recorded 10-14=24 points with eight PIM in 53 games with San Diego...tallied 2-5=7 points with 10 PIM in five games with Utah.


WEIGHT 207 LBS

- > Co-led San Diego rookies in assists and ranked second among club newcomers in goals and points.
- > Set a career high for points in a single game (1-2=3) on Nov. 17 vs. Tucson.

- > Signed as a free agent by Anaheim through the 2018-19 season, Mar. 20, 2017.
- > Made his professional debut with San Diego on Mar. 24, 2017 at Bakersfield.
- Recorded his first professional point and multi-point game (two assists) on Apr. 1, 2017 at Tucson...scored his first professional goal on Apr. 14, 2017 at Ontario.
- Collected 20-34=54 points with 98 PIM in two seasons (76 games) with Lake Superior State from 2015-17...was named to the All-WCHA Second Team in 2016-17 after leading in conference in assists (23) and ranking third in points (34)... was also named WCHA Player of the Month for October after earning 4-7=11 points in six games.
- Earned 23-35=58 points with 112 PIM in 119 USHL games with Indiana (2012-14) and Madison (2014-15)...helped Indiana win the Clark Cup in 2013-14, scoring five goals (0-5=5) in eight postseason contests.

				F	REGULAR	R SEASO	N				PLAY	/OFFS	
SEASON	TEAM	LEAGUE	GP	G	А	PTS	PIM	+/-	GP	G	А	PTS	PIM
2012-13	Indiana	USHL	28	5	8	13	8	-10	-	-	-	-	-
2013-14	Indiana	USHL	36	5	6	11	14	4	8	5	0	5	2
2014-15	Madison	USHL	55	13	21	34	90	-11	-	-	-	-	-
2015-16	Lake Superior State	WCHA	40	9	11	20	56	-13	-	-	-	-	-
2016-17	Lake Superior State	WCHA	36	11	23	34	42	1	-	-	-	-	-
	San Diego	AHL	6	1	3	4	0	2	2	1	0	1	0
2017-18	San Diego	AHL	53	10	14	24	8	-10	-	-	-	-	-
	Utah	ECHL	5	2	5	7	10	-2	-	-	-	-	-
NHL TOTAL	S		59	11	17	28	8	-8	2	1	0	1	0
AHL TOTAL	.S		5	2	5	7	10	-2	-	-	-	-	-

### MAX JONES LEFT WING



BORN: February 17, 1998 (20); Rochester, Michigan

DRAFTED: By Anaheim in the first round (24th overall) of the 2016 NHL Draft

**HEIGHT 6-3** 

#### 2017-18

SHOOTS LEFT

Combined for 19-5=24 points and 36 PIM in 31 games with London and Kingston of the OHL...began the season with London before being acquired by Kingston on Jan. 8, 2018.


WEIGHT 220 LBS

- Appeared in nine OHL playoff games with Kingston, collecting 3-1=4 points with 28 PIM...registered points in three straight playoff games with the Frontenacs from Apr. 12-18 (2-1=3).
- > Scored his third career hat trick on Oct. 20, 2017 w/ London at Kitchener.
- Helped lead Team USA to a bronze medal at the 2018 World Junior Championships in Buffalo, N.Y., earning 1-1=2 points in seven games.

- > Signed a three-year entry-level contract with Anaheim through the 2020-21 season, Aug. 26, 2016.
- > Made his professional debut with San Diego during the 2017 Calder Cup Playoffs, collecting 1-1=2 points in nine games.
- Recorded 64-48=112 points with a +47 rating and 207 PIM in 127 career OHL games with London (2015-18) and Kingston (2018).
- Helped lead London to Memorial Cup and OHL championships in 2016 after scoring 7-5=12 points in 14 postseason games.
- > Won silver with Team USA at the 2014 World U-17 Hockey Challenge, where he led the tournament with seven goals (7-4=11 in six games).
- His father, Brad, played 148 career NHL games with Winnipeg, Los Angeles and Philadelphia, while his mother, Mary, was a two-time NCAA champion and three-time Big 10 champion diver at the University of Michigan.

					REGULAI	R SEASOI	N				PLAY	YOFFS	
SEASON	TEAM	LEAGUE	GP	G	Α	PTS	PIM	+/-	GP	G	A	PTS	PIM
2014-15	USNTDP	U-17	38	18	10	28	189	-	-	-	-	-	-
	USNTDP	U-18	2	0	0	0	0	-	-	-	-	-	-
2015-16	London	OHL	63	28	24	52	106	30	6	1	1	2	23
2016-17	London	OHL	33	17	19	36	65	24	14	7	5	12	24
	San Diego	AHL	-	-	-	-	-	-	9	1	1	2	6
2017-18	London	OHL	25	18	3	21	34	-7	-	-	-	-	-
	Kingston	OHL	6	1	2	3	2	1	9	3	1	4	28
AHL TOTA	LS		-	-	-	-	-	-	9	1	1	2	6
OHL TOTA	LS		127	64	48	112	207	47	29	11	7	18	75

### JACK **KOPACKA** LEFT WING



BORN: March 5, 1998 (20); Lapeer, Michigan

DRAFTED: By Anaheim in the fourth round (93rd overall) of the 2016 NHL Draft

**HEIGHT 6-2** 

#### 2017-18

SHOOTS LEFT

Appeared in his fourth OHL season with the Sault Ste. Marie Greyhounds, scoring 31-32=63 points with a +28 rating and 28 PIM...set career highs in goals, points, assists and plus/minus.

WEIGHT 197 LBS

- Helped lead Sault Ste. Marie to the OHL Championship final against Hamilton, collecting 13-8=21 points in 24 playoff games...tallied 4-2=6 points in six OHL Championship contests.
- Scored the game-winning goal in double overtime of Game 7 of the OHL Semi-Final against Kitchener to send the Greyhounds to the OHL Championship for the first time since 1993...recorded a hat trick (3-1=4) in Game 5 of the OHL Semi-Final against Kitchener on Apr. 27, 2018 to give the Greyhounds a 3-2 series lead.
- > Recorded a career high 10-game point streak from Feb. 10-Mar. 4, 2018 (6-10=16).

- > Signed a three-year entry-level contract with Anaheim through the 2020-21 season, Apr. 23, 2017.
- > Made his professional debut in 2016-17, appearing in three Calder Cup Playoff games with San Diego (AHL).
- > Collected 81-75=156 points with a +32 rating and 56 PIM in 202 career OHL games with Sault Ste. Marie from 2014-18.
- Was the recipient of the Greyhounds Most Gentlemanly Player Award (2016-17) and Scholastic Player of the Year Award (2015-16).
- > Participated in the 2016 CHL/NHL Top Prospects Game for Team Orr, recording an assist.

					REGULA	R SEASOI	N				PLAY	OFFS	
SEASON	TEAM	LEAGUE	GP	G	А	PTS	PIM	+/-	GP	G	А	PTS	PIM
2014-15	Sault Ste. Marie	OHL	4	0	1	1	0	1	-	-	-	-	-
2015-16	Sault Ste. Marie	OHL	67	20	23	43	12	-5	12	2	2	4	2
2016-17	Sault Ste. Marie	OHL	65	30	19	49	16	8	11	5	6	11	2
	San Diego	AHL	-	-	-	-	-	-	3	0	0	0	0
2017-18	Sault Ste. Marie	OHL	66	31	32	63	28	28	24	13	8	21	8
AHL TOTAI	LS		-	-	-	-	-	-	3	0	0	0	0
OHL TOTAI	LS		202	81	75	156	56	32	47	20	16	36	12

### KALLE KOSSILA CENTER



SHOOTS LEFT	HEIGHT 5-II	WEIGHT 185 LBS	

BORN: April 14, 1993 (25); Neuilly-sur-Seine, France ACQUIRED: Signed by Anaheim as a free agent, March 30, 2016 DRAFTED: Not drafted

#### 2017-18

- Appeared in 10 games with Anaheim, scoring 1-1=2 points...spent the majority of the season with San Diego, recording 21-33=54 points with a +2 rating and 26 PIM in 55 games...set career highs in goals and points.
- Led San Diego in scoring, assists and goals, marking the second consecutive season to lead the Gulls in points and assists... finished with the highest single season points-per game (.98) in club history (minimum 20 games).
- Set a new single-game AHL career high in points and assists (0-4=4) to set a new club record for assists in a game on Jan. 3 @ Texas...the four points also tied a club record for most points in a game (also Andy Welinski (3-1=4, Mar. 30, 2017) and Brandon Montour (1-3=4, Dec. 26, 16 vs. Tucson; 2-2=4, Nov. 11, 15 vs. Bakersfield)).
- > Had a season-high seven-game point streak (4-8=12) from Dec. 9-30, the second-longest point streak of his career
- Scored his first NHL goal on Oct. 26, 2017 vs. Florida and recorded his first NHL assist, Oct. 24, 2017 vs. Philadelphia in his season debut with the Ducks.
- Scored his 100th career AHL point for San Diego with a goal on Apr. 6 @ Ontario to become the second Gull to reach the milestone (also Corey Tropp).
- > Was named the CCM/AHL Player of the Week on Jan. 7, 2018 after scoring seven points (1-6=7) in three games.

- Originally signed a two-year entry-level contract with Anaheim, Mar. 30, 2016...signed a one-year, two-way contract extension with Anaheim, July 17, 2018.
- Has appeared in 11 NHL games with Anaheim, scoring 1-1=2 points...made his NHL debut with Anaheim on Jan. 25 vs. Edmonton, going scoreless with one shot on goal.
- Leads San Diego with 69 career assists, ranks second all-time with 106 points (37-69=106) and tied for second with 37 goals.
- Scored 14-34=48 points with a +19 rating in 65 games in 2016-17 during his rookie season, ranking in the top-10 among league rookies in assists (fourth), plus/minus (tied fifth) and points (sixth)...led San Diego in assists, ranked second in plus/minus and third in points.
- > Was named to the 2017 AHL All-Star Classic in Lehigh Valley (did not appear).
- > Set a career high with an eight-game point streak from Dec. 29, 2016 Jan. 20, 2017 (4-8=12).
- Accumulated 48-105=153 points in four seasons (157 games) at St. Cloud State, finishing his college career tied for second in assists and sixth in scoring among St. Cloud State all-time leaders.
- Helped the Huskies to the NCHC Frozen Faceoff Championship in 2015-16...was also a NCHC Second Team All-Conference selection.

					REGU	LAR SEA			PL	AYOFFS			
SEASON	TEAM	LEAGUE	GP	G	Α	PTS	PIM	+/-	GP	G	А	PTS	PIM
2012-13	St. Cloud State	NCHC	40	15	18	33	12	17	-	-	-	-	-
2013-14	St. Cloud State	NCHC	38	13	27	40	16	7	-	-	-	-	-
2014-15	St. Cloud State	NCHC	38	6	20	26	29	-10	-	-	-	-	-
2015-16	St. Cloud State	NCHC	41	14	40	54	14	29	-	-	-	-	-
	San Diego	AHL	6	2	2	4	0	-3	7	2	0	2	2
2016-17	ANAHEIM	NHL	1	0	0	0	0	0	-	-	-	-	-
	San Diego	AHL	65	14	34	48	8	19	10	2	4	6	2
2017-18	San Diego	AHL	55	21	33	54	2	26	-	-	-	-	-
	ANAHEIM	NHL	10	1	1	2	-4	0	-	-	-	-	-
NHL TOTAL	S		41	3	7	10	10	-16	-	-	-	-	-
AHL TOTAL	S		5	2	3	5	0	-3	-	-	-	-	-

### JACOB LARSSON DEFENSEMAN SHOOTS LEFT HEIGHT 6-2 WEIGHT 197 LBS

BORN: April 29, 1997 (21); Ljungby, Sweden

DRAFTED: By Anaheim in the first round (27th overall) of the 2015 NHL Draft


#### 2017-18

- Appeared in his first full professional season with San Diego, earning 3-13=16 points with a +12 rating and 20 PIM in 50 games.
- Led San Diego in plus/minus and ranked tied for third among team defensemen in scoring, assists and points-per-game (0.32).
- Tallied his first AHL goal on Oct. 21, 2017 @ Stockton... Earned his first game-winning goal with an overtime tally on Mar. 2, 2018 vs. Ontario.
- > Had a career-high four-game point/assist streak (1-4=5) from Feb. 27-Mar. 6.

- > Signed a three-year entry-level contract with Anaheim through the 2019-20 season, May 20, 2016.
- Made his NHL debut with Anaheim on Oct. 13, 2016 @ Dallas...appeared in four games with the Ducks from Oct. 13-18, 2016.
- > Made his North American debut with San Diego in Game 2 of the Pacific Division Finals on May 7, 2016 vs. Ontario.
- Helped lead Frolunda to the Swedish Hockey League championship in 2015-16, scoring 0-3=3 points in 16 postseason games...also helped lead Frolunda to the Champions Hockey League title each of the past two seasons (2015-17).
- Has represented Sweden in numerous international tournaments, including the 2017 World Junior Championship in Canada, 2016 World Junior Championship in Finland, scoring 1-2=3 points in six tournament games, 2015 Under-18 World Junior Championship in Switzerland (winning silver) and the 2014 Ivan Hlinka Memorial.
- > Was named the Top Defenseman in Sweden's Under-18 league in 2013-14 after scoring 4-8=12 points in 17 games.

					REGULA	R SEASO	N				PLA	YOFFS	
SEASON	TEAM	LEAGUE	GP	G	А	PTS	PIM	+/-	GP	G	A	PTS	PIM
2013-14	Frolunda Jr.	Sweden Jr.	13	0	0	0	0	+1	3	0	0	0	0
2014-15	Frolunda Jr.	Sweden Jr.	30	8	11	19	49	+7	8	0	4	4	6
	Frolunda	SHL	20	1	2	3	6	+4	-	-	-	-	-
2015-16	Frolunda Jr.	Sweden Jr.	1	0	0	0	0	+3	-	-	-	-	-
	Frolunda	SHL	47	5	9	14	10	+11	16	0	3	3	0
	San Diego	AHL	-	-	-	-	-	-	1	0	0	0	0
2016-17	ANAHEIM	NHL	4	0	0	0	2	-1	-	-	-	-	-
	San Diego	AHL	4	0	2	2	2	-6	-	-	-	-	-
	Frolunda	SHL	29	1	4	5	16	-7	7	1	2	3	0
2017-18	San Diego	AHL	50	3	13	16	12	20	-	-	-	-	-
NHL TOTA AHL TOTA SWEDISH		TOTALS	4 54 96	0 3 7	0 15 15	0 18 22	2 22 38	-1 6 8	- 1 23	- 0 1	- 0 5	- 0 6	- 0 0

### JOSH **MAHURA** DEFENSEMAN



SHOOTS LEFT

BORN: May 5, 1998 (20): St. Albert, Alberta

DRAFTED: By Anaheim in the third round (85th overall) of the 2016 NHL Draft

**HEIGHT 6-0** 

#### 2017-18

Appeared in his final WHL season with the Regina Pats, scoring 22-47=69 points with a +36 rating and 42 PIM...also earned five assists in seven WHL Playoff games...was named to the WHL (East) Second All-Star Team.

WEIGHT 192 LBS

Was named to the CHL Memorial Cup All-Star Team after ranking tied for third among Memorial Cup leaders in points (2-5=7) and assists (5), while also co-leading tournament defensemen in scoring.

- > Signed a three-year entry-level contract with Anaheim through the 2020-21 season, May 17, 2017.
- > Scored 41-90=131 points with a +44 rating and 119 PIM in 186 career WHL games with Red Deer and Regina.
- Combined for 17-36=53 points with a +17 rating and 57 PIM in 73 WHL games with Red Deer and Regina in 2016-17... ranked sixth among WHL defensemen in goals and tied for fourth in PPG (8)...began the season with Red Deer before being acquired by Regina and joining fellow Ducks prospect Sam Steel on Jan. 10, 2017.
- Helped lead Regina to the WHL Championship final against Seattle, collecting 8-13=21 points in 23 playoff games... finished the postseason leading league defensemen in goals, while ranking third in scoring, assists and PPG (3).
- Was limited to two regular-season games with Red Deer in 2015-16 due injury...returned for the WHL Playoffs, where he scored 2-2=4 points in 17 games as Red Deer advanced to the Eastern Conference Final and later participated in the 2016 Memorial Cup.
- Helped Canada win gold at the 2015 Ivan Hlinka Memorial, scoring one goal (1-0=1) with a +2 rating in four tournament games.

					REGU	LAR SEA			PL	AYOFFS			
SEASON	TEAM	LEAGUE	GP	G	A	PTS	PIM	+/-	GP	G	А	PTS	PIM
2014-15	Red Deer	WHL	51	2	6	8	20	-10	5	0	1	1	2
2015-16	Red Deer	WHL	2	0	1	1	0	+1	17	2	2	4	6
2016-17	Red Deer	WHL	39	9	24	33	35	-1	-	-	-	-	-
	Regina	WHL	34	8	12	20	22	+18	23	8	13	21	16
2017-18	Regina	WHL	60	22	47	69	42	+36	7	0	5	5	8
OHL TOTAL	S		186	41	90	131	119	+44	52	10	21	31	32

JAYCOB			
<b>MEG</b> Defenseman	A		
SHOOTS LEFT	HEIGHT 6-6	WEIGHT 225 LBS	

BORN: December 10, 1992 (25); Fort Lauderdale, Florida

DRAFTED: By Anaheim in the seventh round (210th overall) of the 2012 NHL Draft

#### 2017-18


- Began the season with Anaheim, appearing in 14 games with the Ducks while collecting one assists (0-1=1) with two PIM...spent the majority of the season with San Diego, scoring 2-10=12 points with 25 PIM in 49 AHL games.
- > Recorded his first NHL point (assist) along with a career-high +3 rating on Oct. 20 vs. Montreal.
- Scored the fastest goal in Gulls history 17 seconds into the game in his 200th career AHL contest, Mar. 17 vs. Bakersfield.
- Earned first career three-assist game (0-3=3), Jan. 17 @ Tucson to tie a career high set twice previously on Dec. 16, 2016 vs. Stockton (1-2=3) and Dec. 26, 2016 vs. Tucson (1-2=3).

- > Signed a two-year, two-way contract extension with Anaheim through the 2018-19 season, June 29, 2017.
- > Has appeared in 15 career NHL games with Anaheim, collecting one assists and two PIM.
- > Made his NHL debut with Anaheim, going scoreless with a +1 rating in 15:20 TOI on Apr. 6, 2017 vs. Chicago.
- Led the AHL in plus/minus with a +33 rating in 2016-17 after setting career highs in points (5-22=37), goals, assists and plus/minus in 62 games.
- > Recorded his first career AHL point (assist), Feb. 28, 2015 vs. Providence (with Norfolk).
- Played three seasons with Nebraska-Omaha (WCHA and NCHC) from 2011-14), earning 4-18=22 points with a +12 rating and 40 PIM in 105 games...earned 2013-14 NCHC Academic All-Conference Honors.

					REGULA	RSEASO	N				PLA	/OFFS	
SEASON	TEAM	LEAGUE	GP	G	А	PTS	PIM	+/-	GP	G	A	PTS	PIM
2011-12	Nebraska-Omaha	WCHA	35	2	3	5	8	-1	-	-	-	-	-
2012-13	Nebraska-Omaha	WCHA	38	2	5	7	14	21	-	-	-	-	-
2013-14	Nebraska-Omaha	NCHC	32	0	10	10	18	-8	-	-	-	-	-
	Norfolk	AHL	2	0	0	0	2	0	-	-	-	-	-
2014-15	Norfolk	AHL	32	1	4	5	4	-1	-	-	-	-	-
2015-16	San Diego	AHL	67	0	12	12	14	23	9	1	0	1	0
2016-17	San Diego	AHL	62	5	22	27	37	33	10	0	4	4	8
	ANAHEIM	NHL	1	0	0	0	0	1	-	-	-	-	-
2017-18	ANAHEIM	NHL	14	0	1	1	2	-4	-	-	-	-	-
	San Diego	AHL	49	2	10	12	25	-2	-	-	-	-	-
	NHL TOTALS			0	1	1	2	-3	-	-	-	-	-
AHL TOTAI	LS	212	8	48	56	82	53	19	1	4	5	8	

### SCOTT MOLDENHAUER DEFENSEMAN

**HEIGHT 6-4** 



BORN: May 9, 1994 (24); Oak Ridge, North Carolina ACQUIRED: Signed as a free agent, July 12, 2018 DRAFTED: Not drafted

#### 2017-18

SHOOTS RIGHT

Appeared in his fourth season with Western Michigan (NCHC), earning 1-9=10 points with 30 PIM in 32 games...served as Captain of the Broncos in his senior season.

WEIGHT 225 LBS

Scored his lone goal and added an assists for his second multi-point game of the season in a 3-2 win over Colorado College on Jan. 19, 2018.

- > Signed a one-year contract with San Diego through the 2018-19 season, July 12, 2018.
- Helped lead Western Michigan to a berth in the 2017 NCAA Tournament after recording 4-12=16 points with 22 PIM in 36 games, setting career highs in goals, points and assists.
- > Over four seasons with Western Michigan, recorded 7-26=33 points with 101 PIM in 140 NCHC games with the Broncos.
- Was a four-time Academic All-NCHC selection and a three-time NCHC Distinguished Scholar, and was named a finalist for the NCHC Senior Scholar Athlete Award in 2017-18.
- > Appeared in 108 career games with Cedar Rapids of the USHL, earning 4-14=18 points with 176 PIM.

					REGU	LAR SEA			PL	AYOFFS			
SEASON	TEAM	LEAGUE	GP	G	A	PTS	PIM	+/-	GP	G	А	PTS	PIM
2012-13	Cedar Rapids	USHL	62	3	10	13	108	-13	-	-	-	-	-
2013-14	Cedar Rapids	USHL	46	1	4	5	68	-5	4	0	1	1	6
2014-15	Western Michigan	NCHC	37	0	4	4	12	2	-	-	-	-	-
2015-16	Western Michigan	NCHC	35	2	1	3	37	-8	-	-	-	-	-
2016-17	Western Michigan	NCHC	36	4	12	16	22	-1	-	-	-	-	-
2017-18	Western Michigan	NCHC	32	1	9	10	30	-3	-	-	-	-	-
NCAA TO	ICAA TOTALS		140	7	26	33	101	-10	-	-	-	-	-

### STEVEN OLEKSY DEFENSEMAN



BORN: February 4, 1986 (32); Chesterfield, Michigan

ACQUIRED: Signed by Anaheim as a free agent, July 2, 2017

**DRAFTED:** Not drafted

SHOOTS RIGHT

#### 2017-18

In his ninth professional season and first with San Diego, scored 7-13=20 points with a +4 rating and 66 PIM in 54 games...set AHL career highs in goals and points.

WEIGHT 188 LBS

- Ranked second among San Diego defensemen in goals and points...ranked third among AHL defensemen with a 13.2 shooting percentage (7 goals/52 shots).
- Set a AHL career-high with his fifth goal on Dec. 22, 2017 vs Ontario to surpass his previous high of four with Wilkes-Barre/ Scranton (2016-17), and Toronto/Hershey (2014-15).
- Earned his 100th career AHL point (assist) on Feb. 6, 2018 vs. lowa...scored his first goal as a Gull in his San Diego debut on Oct. 7 @ Tucson.
- > Missed 11 games due to an upper-body injury from Dec. 30-Jan. 20, 2018.

#### CAREER


> Signed a two-year, one-way contract with Anaheim through the 2018-19 season, July 2, 2017.

**HEIGHT 5-II** 

- Has collected 3-17=20 points with a +17 rating and 110 PIM in 73 career NHL contests with Washington (2012-15) and Pittsburgh (2016-17)...has also appeared in seven Stanley Cup Playoff games with the Capitals, earning one assist with four PIM.
- Had a day with the Stanley Cup in Michigan on Aug. 15, 2016 after skating with Pittsburgh in the final two rounds of the 2016 Stanley Cup Playoffs.
- In 373 career AHL games with San Diego (2017-18), Toronto (2016-17), Wilkes-Barre/Scranton (2015-17), Hershey (2012-15) and Bridgeport (2011-12), has earned 20-87=107 points with a +51 rating and 718 PIM...also collected 1-7=8 points with 64 PIM in 34 Calder Cup Playoff games.

			REGULAR SEASON									YOFFS	
SEASON	TEAM	LEAGUE	GP	G	A	PTS	PIM	+/-	GP	G	A	PTS	PIM
2006-07	Lake Superior State	CCHA	39	2	2	4	24	-	-	-	-	-	-
2007-08	Lake Superior State	CCHA	36	1	6	7	36	-	-	-	-	-	-
2008-09	Lake Superior State	CCHA	38	0	9	9	50	-	-	-	-	-	-
	Las Vegas	ECHL	2	0	0	0	0	1	-	-	-	-	-
2009-10	Toledo	ECHL	3	0	0	0	2	1	-	-	-	-	-
	Port Huron	IHL	28	1	1	2	35	-4	-	-	-	-	-
	Idaho	ECHL	33	1	8	9	72	4	8	0	0	0	25
2010-11	Idaho	ECHL	55	7	14	21	134	6	-	-	-	-	-
	Lake Erie	AHL	17	0	4	4	39	0	3	0	1	1	2
2011-12	Idaho	ECHL	14	1	7	8	47	-9	-	-	-	-	-
	Bridgeport	AHL	50	1	14	15	98	16	3	0	0	0	2
2012-13	Hershey	AHL	55	2	12	14	151	5	-	-	-	-	-
	WASHINGTON	NHL	28	1	8	9	33	9	7	0	1	1	4
2013-14	WASHINGTON	NHL	33	2	8	10	53	7	-	-	-	-	-
	Hershey	AHL	30	0	6	6	39	-2	-	-	-	-	-
2014-15	Hershey	AHL	68	4	11	15	147	13	8	0	3	3	8
	WASHINGTON	NHL	1	0	0	0	0	-1	-	-	-	-	-
2015-16	W-B/Scranton	AHL	63	2	17	19	123	8	9	0	1	1	38
2016-17	W-B/Scranton	AHL	16	1	4	5	16	4	-	-	-	-	-
	PITTSBURGH	NHL	11	0	1	1	24	2	-	-	-	-	-
	Toronto	AHL	20	3	6	9	39	3	11	1	2	3	14
2017-18	San Diego	AHL	54		13	20	66	4	-	-	-	-	-
NHL TOTA Ahl tota			73 373	3 20	17 87	20 107	110 718	17 51	7 34	0 1	1 7	1 8	4 64

### MARCUS **PETTERSSON** DEFENSEMAN



BORN: May 8, 1996 (22); Skelleftea, Sweden

DRAFTED: By Anaheim in the second round (38th overall) of the 2014 NHL Draft

**HEIGHT 6-3** 

#### 2017-18

**SHOOTS LEFT** 

Appeared in his first professional North American season, split between Anaheim and San Diego...scored 1-3=4 points with a +5 rating and six PIM in 22 games with the Ducks...Anaheim posted a 17-3-2 (.810) record in his 22 games in the lineup.

WEIGHT 177 LBS

- Made his NHL debut and earned a +2 rating, Feb. 15 @ Chicago....became the fifth Anaheim skater (second defenseman) in franchise history to record a +2 rating or higher in his NHL debut (last: Alexei Smirnov on Oct. 10, 2002; 1-1=2, +2).
- Scored his first career NHL goal (Forsberg), Mar. 4, 2018 vs. Chicago...recorded his first career NHL assist, Mar. 18, 2018 vs. New Jersey.
- Began the season with San Diego, earning 14 points (all assists) with a +7 rating and 22 PIM in 44 games...at the time of his recall to Anaheim on Feb. 13, 2018, ranked second among San Diego defensemen in scoring (0-14=14) and assists.
- > Recorded two assists and his first multi-point game in his AHL debut, Oct. 7, 2017 @ Tucson.

- > Signed by Anaheim to a three-year entry-level contract on June 13, 2015.
- > Recorded 4-12=16 points in 111 SHL games over four seasons with Skelleftea AIK from 2013-17.
- Helped lead Skelleftea AIK to the best record in the SHL in 2015-16, compiling 2-5=7 points with a +17 rating in 46 games...helped the club to the 2016 SHL Final, which was won by Frolunda.
- Has represented Sweden in several international tournaments, including the 2016 World Junior Championship (winning silver), 2014 U-18 World Championship and the 2013 World U-17 Hockey Challenge (winning gold).
- His father, Daniel, spent 14 seasons with Skelleftea AIK, including five as captain, recording 79-138=217 points in 232 regular season games and 9-13=22 points in 31 postseason contests.

				F	REGULA			PL	AYOFFS				
SEASON	TEAM	LEAGUE	GP	G	A	PTS	PIM	+/-	GP	G	А	PTS	PIM
2012-13	Skelleftea AIK Jr.	Sweden Jr.	37	4	8	12	16	+4	2	0	0	0	0
2013-14	Skelleftea AIK Jr.	Sweden Jr.	38	4	14	18	38	+4	2	0	0	0	2
	Skelleftea AIK	SHL	10	0	0	0	2	+2	-	-	-	-	-
2014-15	Skelleftea AIK Jr.	Sweden Jr.	20	2	8	10	20	-4	1	0	0	0	2
	Skelleftea AIK	SHL	14	0	0	0	0	-1	-	-	-	-	-
	Vita Hasten	Sweden-2	10	2	2	4	16	+5	9	1	2	3	8
2015-16	Skelleftea AIK Jr.	Sweden Jr.	3	1	3	4	4	+4	-	-	-	-	-
	Skelleftea AIK	SHL	46	2	5	7	10	+17	8	0	0	0	0
2016-17	Skelleftea AIK	SHL	41	2	7	9	49	-3	-	-	-	-	-
2017-18	San Diego	AHL	44	0	14	14	22	+7	-	-	-	-	-
	ANAHEIM	NHL	22	1	3	4	6	+5	4	0	0	0	2
NHL TOTA	LS		22	1	3	4	6	5	4	0	0	0	2
AHL TOTA	LS		44	0	14	14	22	7	-	-	-	-	-
SHL TOTA	LS		111	4	12	16	61	15	8	0	0	0	0

### ANGUS **REDMOND** GOALTENDER



BORN: October 3, 1987 (22); Langley, British Columbia ACQUIRED: Signed by Anaheim as a free agent, Mar. 31, 2017 DRAFTED: Not drafted

**HEIGHT 6-2** 

#### 2017-18

SHOOTS LEFT

Appeared in his first professional season split between Utah and Toledo of the ECHL...combined for a 4-9-2-1 record with a 3.93 GAA and .876 SV%.


WEIGHT 197 LBS

- Went 2-1-0 for Toledo in three games, including stopping 38-of-39 shots in his Walleye debut, a 2-1 shootout win on Mar. 4, 2018 at Brampton.
- > Won his first professional game, backstopping Utah to a 4-3 overtime win with 28 saves on Oct. 20, 2017 at Idaho.

- > Signed by Anaheim as a free agent, Mar. 31, 2017.
- Appeared in his first season with Michigan Tech (WCHA), posting a 22-10-5 record with a 1.85 GAA and .917 SV% and four shutouts in 38 appearances...ranked third in the nation in GAA and tied for ninth in wins, which set a Michigan Tech record for wins by a freshman goaltender.
- Led Michigan Tech to a WCHA championship and earned WCHA All-Rookie Team honors...was also named WCHA Rookie of the Month for November and earned WCHA Rookie of the Week honors on four occasions.
- Posted a shutout in his first career start on Oct. 28 vs. Northern Michigan and went on to win 12 of his first 15 starts (12-2-1).
- Appeared in 132 career games with the Salmon Arm SilverBacks of the British Columbia Hockey League (BCHL) from 2012-2016, posting a 59-61-7 record, 2.94 GAA, .906 SV% and eight shutouts.

			REGULAR SEASON									PLAY	OFFS/	6	
SEASON	TEAM	LEAGUE	GP	MIN	GA	SO	GAA	W-L-T	SV%	GP	MIN	GA	SO	GAA	W-L
2012-13	Salmon Arm	BCHL	9	486	21	0	2.59	4-3-1	.911	3	137	6	0	2.62	0-2
2013-14	Salmon Arm	BCHL	32	1768	96	0	3.26	10-18-1	.901	-	-	-	-	-	-
2014-15	Salmon Arm	BCHL	50	2959	134	5	2.72	24-23-2	.910	-	-	-	-	-	-
2015-16	Salmon Arm	BCHL	41	2324	118	3	3.05	21-17-3	.904	6	354	21	0	3.56	2-4
2016-17	Michigan Tech	WCHA	38	2272	70	4	1.85	22-10-5	.917	-	-	-	-	-	-
2017-18	Utah	ECHL	18	855	58	0	4.07	2-8-3	.870	-	-	-	-	-	-
	Toledo	ECHL	3	152	8	0	3.17	2-1-0	.910	-	-	-	-	-	-
ECHL TO	ECHL TOTALS		21	1007	66	0	0.393	4/9/2003	0.876	-	-	-	-	-	-
WCHA TO	WCHA TOTALS		38	2273	70	4	1.85	22-10-5	0.917	-	-	-	-	-	-

### KEVIN ROY LEFT WING



BORN: May 20, 1993 (25); Greenfield Park, Quebec

DRAFTED: By Anaheim in the fourth round (97th overall) of the 2012 NHL Draft

**HEIGHT 5-9** 

#### 2017-18

SHOOTS LEFT

Made his NHL debut with Anaheim, collecting 6-1=7 points with a +3 rating and six PIM in 25 games...also appeared in 45 contests with San Diego, scoring 14-23=37 points with a +4 rating and 14 PIM.

WEIGHT 170 LBS

- Became the second rookie in Ducks history to score two goals in less than three minutes (2:45) and led Anaheim to a 3-1 win on Dec. 14, 2017 @ St. Louis.
- Made his NHL debut with Anaheim, Nov. 9, 2017 vs. Vancouver and scored his first NHL on Nov. 15, 2017 vs. Boston (Tuukka Rask).
- > Recorded an AHL career-high six-game point streak from Nov. 4, 2017-Jan. 19, 2018 (4-5=9).
- > Appeared in his 100th career AHL game on Mar. 9, 2018 @ Ontario.

- Originally signed a two-year entry-level contract with Anaheim through the 2017-18 season, Apr. 8, 2016...signed a one-year, two-way contract with Anaheim, July 17, 2018.
- In his first full professional season with San Diego in 2016-17, registered 16-30=46 points with 16 PIM in 67 games... tallied 2-3=5 points while appearing in all 10 of San Diego's Calder Cup Playoff games.
- Scored the first overtime goal in Gulls postseason history (also his first career playoff goal) 38 seconds into OT in Game 1 of the Pacific Division Final on May 5, 2017 @ San Jose.
- > Made his professional debut with San Diego on Apr. 15, 2016 vs. Ontario.
- > Scored 65-85=150 points in 130 career games with Northeastern...captained the Huskies his senior season
- Helped lead Northeastern (Hockey East) to a 2015-16 conference championship and a trip to the NCAA tournament... was a Hockey East First Team All-Star in 2014-15, a Hockey East Second Team All-Star in 2013-14 and one of three unanimous selections to the 2012-13 Hockey East All-Rookie Team.
- Was named the 2011-12 USHL Player of the Year after becoming the first player in the league's current format (since 2002) to score 50 goals...led the USHL in scoring for Lincoln (54-50=104) and plus/minus (+44), and ranked second in PPG (14) and GWG (7).

					REGULAI			PLA	YOFFS				
SEASON	TEAM	LEAGUE	GP	G	A	PTS	PIM	+/-	GP	G	A	PTS	PIM
2011-12	Lincoln	USHL	59	54	50	104	50	44	8	7	3	10	4
2012-13	Northeastern	Hockey East	29	17	17	34	24	-9	-	-	-	-	-
2013-14	Northeastern	Hockey East	37	19	27	46	30	2	-	-	-	-	-
2014-15	Northeastern	Hockey East	35	19	25	44	28	12	-	-	-	-	-
2015-16	Northeastern	Hockey East	29	10	16	26	10	-1	-	-	-	-	-
	San Diego	AHL	2	0	0	0	0	0	-	-	-	-	-
2016-17	San Diego	AHL	67	16	30	46	16	0	10	2	3	5	0
2017-18	San Diego	AHL	45	14	23	37	14	4	-	-	-	-	-
	ANAHEIM	NHL	25	6	1	7	6	3	-	-	-	-	-
NHL TOTA	LS		25	6	1	7	6	3	-	-	-	-	-
AHL TOTAI	AHL TOTALS			30	53	83	30	4	10	2	3	5	0

LOGAN			
SHAW CENTER	ſ		
SHOOTS RIGHT	HEIGHT 6-3	WEIGHT 208 LBS	

BORN: October 5, 1992 (26); Glace Bay, Nova Scotia

ACQUIRED: Signed as a free agent, Oct. 5, 2018

DRAFTED: By Florida in the third round (76th overall) of the 2011 NHL Draft


#### 2017-18

- > Split the season between Anaheim and Montreal in the NHL...scored a combined 4-10=14 points with 12 PIM.
- > Was claimed by Montreal from Anaheim on Jan. 15 after earning 2-6=8 points and four PIM with Anaheim.
- >

- > Signed a one-year contract with San Diego through the 2018-19 AHL season on Oct. 5, 2018.
- > Has appeared in 180 career NHL games with Florida, Anaheim and Montreal, earning 12-19=31 points with 35 PIM.
- In 149 career AHL games with San Diego (2016-17), Springfield (2016-17), Portland (2015-16) and San Antonio (2013-15), has recorded 29-24=53 points with 55 PIM.
- > Made his NHL debut with Florida in 2015-16, collecting 5-2=7 points with 13 PIM in 53 games.
- Scored his first career NHL goal (Craig Anderson) on Dec. 8, 2015 vs. OTT...made his NHL debut with Florida on Oct. 30 vs. Boston.
- Following his acquisition by Anaheim from Florida in exchange for Michael Sgarbossa on Nov. 16, 2016, appeared in two games with San Diego prior to joining Anaheim for the remainder of the 2016-17 season.

			REGULAR SEASON								PL	AYOFFS	
SEASON	TEAM	LEAGUE	GP	G	А	PTS	PIM	+/-	GP	G	A	PTS	PIM
2008-09	Cape Breton	QMJHL	49	5	3	8	22	-5	8	0	0	0	0
2009-10	Cape Breton	QMJHL	67	9	15	24	31	+11	5	0	0	0	4
2010-11	Cape Breton	QMJHL	68	26	20	46	37	-18	4	0	1	1	4
2011-12	Cape Breton	QMJHL	37	14	12	26	27	-18	-	-	-	-	-
	Quebec	QMJHL	23	6	9	15	19	-5	11	6	5	11	12
2012-13	Quebec	QMJHL	67	26	42	68	37	+30	11	3	5	8	8
2013-14	San Antonio	AHL	46	1	7	8	24	-9	-	-	-	-	-
	Cincinnati	ECHL	20	8	10	18	8	+5	24	5	1	6	4
2014-15	San Antonio	AHL	69	13	12	25	25	+3	2	0	0	0	0
2015-16	Portland	AHL	19	11	3	14	4	0	3	0	0	0	0
	FLORIDA	NHL	53	5	2	7	13	-7	3	0	0	0	0
2016-17	Springfield	AHL	13	4	2	6	2	-1	-	-	-	-	-
	San Diego	AHL	2	0	0	0	0	0	-	-	-	-	-
	ANAHEIM	NHL	55	3	7	10	10	+3	9	0	0	0	4
2017-18	ANAHEIM	NHL	42	2	6	8	4	-1	-	-	-	-	-
	MONTREAL	NHL	30	2	4	6	8	-5	-	-	-	-	-
NHL TOTALS	S		180	12	19	31	35	-10	12	0	0	0	4
AHL TOTAL	S		149	29	24	53	55	-7	5	0	0	0	0

### KIEFER SHERWOOD RIGHT WING



BORN: March, 31, 1995 (23); Columbus, Ohio

ACQUIRED: Signed by Anaheim to a two-year entry-level contract on Mar. 20, 2018

**HEIGHT 6-0** 

**DRAFTED:** Not drafted

SHOOTS RIGHT

#### 2017-18

- > Made his professional debut with San Diego in 2017-18, scoring two goals (2-0=2) in 11 games.
- Scored the overtime-winning goal in his professional debut, his first professional goal on Mar. 24, 2018 @ Cleveland.


WEIGHT 186 LBS

Began the season with Miami of Ohio University (NCHC), recording 9-21=30 points with 24 PIM in 36 games in his junior season with the RedHawks...led Miami in assists and ranked tied for second in points.

- > Signed a two-year entry-level contract with Anaheim through the 2019-20 season, Mar. 20, 2018.
- Collected 34-52=86 points and 52 PIM in 106 career NCAA games over three seasons from 2015-18 with the Miami RedHawks.
- > Was named to the NCHC Scholar Athlete and Academic All-Conference Teams during the 2016-17 season.
- Played three seasons with the Youngstown Phantoms of the USHL prior to his collegiate career, earning 42-48=90 points with 61 PIM in 126 games.

					REGU	LAR SEA	SON				PL	AYOFFS	
SEASON	TEAM	LEAGUE	GP	G	А	PTS	PIM	+/-	GP	G	А	PTS	PIM
2012-13	USNTDP Jr.	USHL	2	0	0	0	0	-	-	-	-	-	-
	USNTDP	U-18	4	0	0	0	0	-	-	-	-	-	-
	Youngstown	USHL	9	0	2	2	4	-6	-	-	-	-	-
2013-14	Youngstown	USHL	55	13	19	32	31	-22	-	-	-	-	-
2014-15	Youngstown	USHL	60	29	27	56	26	4	4	1	1	2	14
2015-16	Miami (OH)	NCHC	34	11	7	18	8	-9	-	-	-	-	-
2016-17	Miami (OH)	NCHC	36	14	24	38	20	-3	-	-	-	-	-
2017-18	Miami (OH)	NCHC	36	9	21	30	24	-8	-	-	-	-	-
	San Diego	AHL	11	2	0	2	0	-7	-	-	-	-	-
AHL TOTAL	s		11	2	0	2	0	-7	-	-	-	-	-
NCAA TOTA	LS		106	34	52	86	52	-20					

### DEVEN SIDEROFF RIGHT WING



BORN: April 14, 1997 (21); Kamloops, British Columbia

DRAFTED: By Anaheim in the third round (84th overall) of the 2015 NHL Draft

**HEIGHT 6-0** 

#### 2017-18

SHOOTS RIGHT

- > Appeared in his first professional season with San Diego...collected 4-4=8 points with 38 PIM in 47 games.
- > Scored his first career professional goal on Oct. 28 @ San Antonio.
- > Collected points in back-to-back games for the first time in his career with a goal on Oct. 27 @ Texas and an assist on Oct. 28 @ San Antonio.

WEIGHT 175 LBS

- > Signed by Anaheim to a three-year entry-level contract on Aug. 5, 2016.
- > Made his professional debut with San Diego on Apr. 16, 2016 vs. Ontario, becoming the youngest player (19 years, 3 days) in franchise history to appear in a game...recorded three shots on goal in a 3-2 Gulls win.
- > Recorded his first professional point (assist) with San Diego on Apr. 12, 2017 vs. Bakersfield.
- Appeared in 208 career WHL games with Kamloops from 2012-17, scoring 75-112=187 points with a +48 rating and 108 PIM.
- > Won bronze with Team Canada at the 2015 IIHF U-18 World Junior Championship, scoring 3-1=4 points with 12 PIM.

					REGULAF	R SEASON	N				PLAY	/OFFS	
SEASON	TEAM	LEAGUE	GP	G	А	PTS	PIM	+/-	GP	G	А	PTS	PIM
2012-13	Kamloops	WHL	2	1	1	2	0	3	-	-	-	-	-
2013-14	Kamloops	WHL	12	2	4	6	6	-3	-	-	-	-	-
2014-15	Kamloops	WHL	64	17	25	42	25	18	-	-	-	-	-
2015-16	Kamloops	WHL	63	19	40	59	28	4	7	0	3	3	4
	San Diego	AHL	1	0	0	0	0	0	-	-	-	-	-
2016-17	Kamloops	WHL	67	36	42	78	49	26	6	0	1	1	2
	San Diego	AHL	3	0	1	1	4	1	-	-	-	-	-
2017-18	San Diego	AHL	47	4	4	8	38	-17	-	-	-	-	-
AHL TOTAL			51	4	5	9	42	-16	-	-	-	-	-
WHL TOTA	LS		208	75	112	187	108	+48	13	0	4	4	6

### TYLER SOY CENTER



BORN: February 10, 1997 (21); Richmond, British Columbia

ACQUIRED: Signed by San Diego as a free agent, Sept. 4, 2018

DRAFTED: By Anaheim in the seventh round (205th overall) of the 2016 NHL Draft

**HEIGHT 5-II** 

#### 2017-18

SHOOTS LEFT

Completed his final junior season with the Victoria Royals of the WHL posting career-high 36-56=92 points with a +15 rating and 42 PIM in 66 games...helped Victoria into the WHL playoffs for the sixth straight season.

WEIGHT 172 LBS

- > Ranked second on the Royals in goals, assists, points and PPG (12), and tied for second in games played.
- > Set Victoria Royals club records for career goals (151), assists (176), points (327) and games played (323).
- Was named the WHL Player of the Week on two occasions, including the week of Feb. 5 (4-4=8 points in three games) and Oct. 9 (3-9=12 points in four games)...recorded 28 multi-point games, including 14 multi-assist contests.
- Appeared in one WHL Playoff game, netting a hat trick in his lone playoff game on Mar. 29 at Vancouver...missed the rest of the series with an injury.

- > Signed by San Diego to a one-year contract through the 2018-19 AHL season, Sept. 4, 2018.
- > Registered 151-176=327 points with a +99 rating and 128 PIM in six seasons with the Victoria Royals from 2012-18.
- > Made his professional debut with San Diego in 2016-17, appearing in two games from Apr. 8-14, 2017 @ Ontario.
- Ranked second in goals among WHL leaders (46) in 2015-16, and set a then Royals' record for most goals scored in a season.
- > Was named to the WHL (West) Second All-Star Team and the league's Most Sportsmanlike Player in 2015-16.
- > With Team Canada, won gold at the 2014 Hlinka Memorial and bronze at the 2015 U-18 World Championship

					REGUL	AR SEA	SON				PL	AYOFFS	
SEASON	TEAM	LEAGUE	GP	G	А	PTS	PIM	+/-	GP	G	А	PTS	PIM
2012-13	Victoria	WHL	7	1	1	2	0	1	6	1	1	2	
2013-14	Victoria	WHL	65	15	15	30	15	1	9	2	1	3	
2014-15	Victoria	WHL	69	28	35	63	29	22	10	2	5	7	
2015-16	Victoria	WHL	72	46	39	85	27	34	13	7	5	12	
2016-17	Victoria	WHL	44	25	30	55	15	26	6	2	2	4	
	San Diego	AHL	2	0	0	0	0	0	-	-	-	-	
2017-18	Victoria	WHL	66	36	56	92	42	15	1	3	0	3	
AHL TOTAL	s		2	0	0	0	0	0	-	-	-	-	-
WHL TOTAL	.s		323	151	176	327	128	99	45	17	14	31	18

SAM			JAMA -
STEE	L		
CENTER			
SHOOTS LEFT	HEIGHT 5-11	WEIGHT 186 LBS	

BORN: February 3, 1998 (20); Edmonton, Alberta

DRAFTED: By Anaheim in the first round (30th overall) of the 2016 NHL Draft


#### 2017-18

- Was named Memorial Cup MVP after leading all skaters in points (2-11=13) and assists in five games with Regina... his five assists (all primary) on May 23, 2018 vs. Swift Current tied a Memorial Cup record for assists in a single game, held by Jonathan Drouin (Halifax Moosehead – May 26, 2013) and Dan Hodgson (Prince Albert – May 14, 1985)...also scored the GWG in a 4-2 Semi-Final win on May 27 vs. Hamilton.
- Appeared in his final WHL season with the Regina Pats, scoring 33-50=83 points with a +27 rating and 18 PIM... completed the WHL regular season riding a career-high 13-game point streak dating to Feb. 14, 2018 (12-10=22).
- Scored 1-10=11 points in seven WHL playoff games in the First Round vs. Swift Current...collected 10 assists in the seven-game series and led all Pats skaters in assists and points in the postseason...also recorded four straight games with multiple assists (1-8=9) from Game 3-7 (Mar. 28-Apr. 2).
- Helped Canada to the gold medal at the 2018 World Junior Championship, scoring 4-5=9 points with a +3 rating in seven tournament games...ranked second in goals and tied for second in assists among Canada leaders.

- > Signed a three-year entry-level contract with Anaheim through the 2020-21 season, Dec. 20, 2016.
- Scored 123-215=338 points with a +78 rating and 98 PIM in 258 career games with the Regina Pats of the WHL (2014-18)...also recorded 18-39=57 points in 44 WHL Playoff contests.
- Was named WHL Player of the Year and won the Bob Clarke Trophy as the WHL's top scorer after earning 50-81=131 points with a +49 rating in 66 games with Regina in 2016-17...led all Canadian Hockey League players with his 131 points, the most in the CHL by a player age 19-or-younger since Patrick Kane (145, London) and John Tavares (134, Oshawa) in 2006-07...also recorded the highest points per game average (1.98) of any WHL player age 19-or-under since Jarome Iginla (2.16) of Kamloops in 1995-96...added 11-19=30 points in 23 WHL Playoff games, ranking second in points and tied for second in assists as Regina advanced to the WHL Championship series vs. Seattle.
- Has helped lead Canada to a gold medal in several international tournaments, including the 2018 World Junior Championship and the 2015 Ivan Hlinka Memorial, scoring 1-2=3 points in four tournament games.

				I	REGULA	R SEASOI	N				PLAY	JFFS	
SEASON	TEAM	LEAGUE	GP	G	А	PTS	PIM	+/-	GP	G	А	PTS	PIM
2013-14	Regina	WHL	5	0	0	0	0	0	2	0	0	0	0
2014-15	Regina	WHL	61	17	37	54	16	+10	-	-	-	-	-
2015-16	Regina	WHL	72	23	47	70	24	-8	12	6	10	16	4
2016-17	Regina	WHL	66	50	81	131	40	+49	23	11	19	30	8
2017-18	Regina	WHL	54	33	50	83	18	+27	7	1	10	11	2
OHL TOT/	ALS		258	123	215	338	98	+78	44	18	39	57	14

### BEN STREET GENTER



BORN: February 13, 1986 (31	). Coquitlam British Colun	nhia
Donal 1 condary 10, 1000 (01	, ooquittain, british oolun	ibiu
ACQUIRED: Signed by Anahei	m as a free agent. July 2, 2	018

**HEIGHT 6-0** 

DRAFTED: Not drafted

#### 2017-18

SHOOTS LEFT

Led Grand Rapids (AHL) in scoring with 21-44=65 points, a +9 rating and 22 PIM in 73 games in his eighth professional season and second with the Detroit Red Wings organization...set AHL career highs in points, assists and games played.

WEIGHT 190 LBS

- Among AHL leaders, ranked tied for fifth in points, tied for eighth in assists and was one of only five players to score 20 goals and earn 40 assists.
- > Recorded 18 multi-point games, including three multi-goal and seven multi-assist efforts.
- Led the Griffins in postseason scoring (4-4=8), goals and assists in five Calder Cup Playoff contests in a First Round series against Manitoba.

- > Signed a one-year contract with Anaheim through the 2018-19 season, July 2, 2018.
- > Has earned three assists in 35 career NHL games with Calgary (2012-14), Colorado (2014-16) and Detroit (2016-17).
- Made his NHL debut with Calgary on Feb. 9, 2013 @ Vancouver...scored his first NHL point (assist) on Apr. 26, 2013 w/ Calgary @ Chicago.
- Helped Grand Rapids to a Calder Cup Championship in 2017...ranked second on the Griffins in points (8-13=21), goals and assists in 19 postseason games.
- Was selected to the AHL All-Star Classic in 2013-14 with Abbottsford...was named San Antonio's IOA/American Specialty Man of the Year in 2015-16 for his community involvement.
- Was a member of Wisconsin's 2006 NCAA national championship team and played five seasons with the Badgers from 2005-10.

2005-10.					REGULA	AR SEASC	NC				PLA	/OFFS	
SEASON	TEAM	LEAGUE	GP	G	A	PTS	PIM	+/-	GP	G	А	PTS	PIM
2005-06	Wisconsin	WCHA	41	9	5	14	0	9	-	-	-	-	-
2006-07	Wisconsin	WCHA	41	10	7	17	16	-3	-	-	-	-	-
2007-08	Wisconsin	WCHA	40	13	17	30	36	-3	-	-	-	-	-
2008-09	Wisconsin	WCHA	4	1	0	1	8	0	-	-	-	-	-
2009-10	Wisconsin	WCHA	43	14	16	30	30	9	-	-	-	-	-
2010-11	Wilkes-Barre/Scranton	AHL	36	12	11	23	8	9	8	0	1	1	0
	Wheeling	ECHL	38	24	27	51	10	21	-	-	-	-	-
2011-12	Wilkes-Barre/Scranton	AHL	71	27	30	57	24	14	12	1	2	3	2
2012-13	CALGARY	NHL	6	0	1	1	0	-1	-	-	-	-	-
	Abbotsford	AHL	69	15	22	37	22	-8	-	-	-	-	-
2013-14	CALGARY	NHL	13	0	1	1	4	-2	-	-	-	-	-
	Abbotsford	AHL	58	28	32	60	24	-10	4	0	1	1	2
2014-15	COLORADO	NHL	3	0	0	0	0	0	-	-	-	-	-
	Lake Erie	AHL	44	9	30	39	10	-1	-	-	-	-	-
2015-16	COLORADO	NHL	7	0	0	0	4	-1	-	-	-	-	-
	San Antonio	AHL	15	7	14	21	4	16	-	-	-	-	-
2016-17	DETROIT	NHL	6	0	1	1	0	1	-	-	-	-	-
	Grand Rapids	AHL	62	25	30	55	16	4	19	8	13	21	2
2017-18	Grand Rapids	AHL	73	21	44	65	22	9	5	4	4	8	6
NHL TOTAI	S		35	0	3	3	8	-3	-	-	-	-	-
AHL TOTAL	S		428	144	213	357	130	35	48	13	21	34	12

TROY			
TERR	Y		and a state of the
<b>RIGHT WING</b>			
SHOOTS RIGHT	HEIGHT 6-I	WEIGHT 178 LBS	

BORN: September 10, 1997 (21); Denver, Colorado

DRAFTED: By Anaheim in the fifth round (148th overall) of the 2015 NHL Draft

#### 2017-18

- > Made his NHL debut with Anaheim on Mar. 27, 2018 @ Vancouver, going scoreless with one shot in 7:55 TOI.
- Completed his junior season with the University of Denver (NCHC) and Team USA (2018 Winter Olympics), registering 14-34=48 points in 39 games to lead the Pioneers in scoring.
- Helped lead the Pioneers to their second straight NCHC Conference Championship, as they became the first two-time winner in the history of the tournament...during the NCHC tournament, finished with 2-5=7 points in five playoff games.
- Was nominated as a candidate for the 2018 Hobey Baker Award, presented to a college player "who best demonstrates strength of character both on and off the ice, contributes to the integrity of his team and displays outstanding skills in all phases of the game"...was named to the NCAA First All-American Team in 2017-18.
- Was named to the 2018 U.S. Men's Olympic Hockey Team...recorded five assists (0-5=5) in five games...ranked fifth among skaters in the Olympics in assists and second on Team USA in points.

- > Signed a three-year entry-level contract with Anaheim through the 2019-20 season, Mar. 26, 2018.
- Helped lead Team USA to gold at the 2017 World Junior Championship and Denver (NCHC) to the 2017 NCAA National Championship...went 4-for-4 in shootouts with game-deciding goals against Canada (Final) and Russia (Semifinals) during the World Juniors.
- Scored 45-70=115 points with a +56 rating in 115 games with Denver...led the Pioneers in scoring with 22-23=45 points in 35 games and earned All-NCHC Honorable Mention honors in 2016-17...was named to the All-Frozen Four Team after collecting four assists (0-4=4) in victories against Minnesota-Duluth (Championship) and Notre Dame (Semifinals).
- > Helped lead Denver to the 2016 Frozen Four with 9-13=22 points in 41 games during his collegiate debut in 2015-16.
- Won gold with Team USA at the 2015 U-18 World Championship with 3-2=5 points in seven games...contributed 4-1=5 points to help the U.S. to bronze at the 2014 U-18 Ivan Hlinka Memorial Cup...won the U-17 Five Nations Tournament in Slovakia as a member of the U.S. U-17 Select Team.

					REGULA	R SEASOI	N				PLA	YOFFS	
SEASON	TEAM	LEAGUE	GP	G	А	PTS	PIM	+/-	GP	G	A	PTS	PIM
2013-14	Indiana	USHL	1	0	0	0	0	0	-	-	-	-	-
2014-15	USNTDP	U-18	66	19	25	44	8	-	-	-	-	-	-
2015-16	Denver	NCHC	41	9	13	22	8	4	-	-	-	-	-
2016-17	Denver	NCHC	35	22	23	45	22	31	-	-	-	-	-
2017-18	Denver	NCHC	39	14	34	48	6	21	-	-	-	-	-
	USA	Olympics	5	0	5	5	4	2	-	-	-	-	-
	ANAHEIM	NHL	2	0	0	0	0	0	-	-	-	-	-
NHL TOTAL	LS		2	0	0	0	0	0	-	-	-	-	-
NCAA TOT	ALS		115	45	70	115	36	56	-	-	-	-	-

### KEATON THOMPSON DEFENSEMAN



BORN: September 14, 1995 (23); Devils Lake, North Dakota

DRAFTED: By Anaheim in the third round (87th overall) of the 2013 NHL Draft

**HEIGHT 6-0** 

#### 2017-18

SHOOTS LEFT

> Appeared in his second professional season with San Diego...recorded 5-11=16 points with 29 PIM in 64 games.


WEIGHT 197 LBS

- > Set career highs in goals and games played, and tied his career high in points.
- > Appeared in his 100th career AHL contest on Mar. 4, 2018 @ Stockton.

- > Signed a three-year entry-level contract with Anaheim through the 2018-19 season, Apr. 19, 2016.
- Made his AHL debut in 2016-17, collecting 4-12=16 points with a +1 rating and 29 PIM in 52 games...made his AHL debut with San Diego on Nov. 19, 2016 vs. San Jose.
- Scored his first professional goal on Dec. 17, 2016 vs. Stockton after earning his first professional point (assist) on Dec. 6 vs. Bakersfield.
- Led North Dakota (NCHC) to the 2015-16 NCAA National Championship after scoring 2-15=17 points with a +21 rating and 36 PIM in 43 games.
- Helped guide North Dakota to three consecutive appearances in the NCAA Frozen Four in his three seasons with the Fighting Hawks, earning 8-28=36 points with a +43 rating in 105 games.

					REGUI	LAR SEA	SON				PL	AYOFFS	
SEASON	TEAM	LEAGUE	GP	G	A	PTS	PIM	+/-	GP	G	A	PTS	PIM
2010-11	Fargo	USHL	13	0	0	0	4	0	2	0	0	0	5
2011-12	USNTDP	U-17	54	5	17	22	33	-5	-	-	-	-	-
2012-13	USNTDP	U-18	67	4	18	22	40	-2	-	-	-	-	-
2013-14	North Dakota	NCHC	26	3	5	8	12	+14	-	-	-	-	-
2014-15	North Dakota	NCHC	36	3	8	11	14	+8	-	-	-	-	-
2015-16	North Dakota	NCHC	43	2	15	17	36	+21	-	-	-	-	-
2016-17	Utah	ECHL	4	0	0	0	0	-7	-	-	-	-	-
	San Diego	AHL	52	4	12	16	29	+1	10	2	1	3	4
2017-18	San Diego	AHL	64	5	11	16	29	-12	-	-	-	-	-
AHL TOTAL	s		116	9	23	32	58	-11	10	2	1	3	4
ECHL TOTA	LS		4	0	0	0	0	-7	-	-	-	-	-

### BEN THOMSON LEFT WING



BORN: January 16, 1993 (25); Brampton, Ontario

ACQUIRED: Signed by San Diego as a free agent, Sept. 5, 2018

DRAFTED: By New Jersey in the fourth round (96th overall) of the 2012 NHL Draft

**HEIGHT 6-3** 

#### 2017-18

SHOOTS LEFT

Appeared in his fourth professional season and first with Binghamton, recording 5-8=13 points with 119 PIM in 64 games.


WEIGHT 215 LBS

- > Led the Devils and set a new career high with 119 PIM.
- > Registered four points (2-2=4) in six games to start the month of January.

- > Signed by San Diego to a one-year contract through the 2018-19 AHL season on Sept. 5, 2018.
- Has appeared in three NHL games with New Jersey, going scoreless with four PIM...made his NHL debut on Apr. 4, 2017 vs. Philadelphia, going scoreless with two shots in 9:31 TOI.
- Has scored 25-32=57 points with 415 PIM in 276 AHL games with Albany and Binghamton...made 13 Calder Cup Playoff appearances with the Devils, earning three goals (3-0=3) with 16 PIM.
- Appeared in five OHL seasons with Kitchener (2009-13) and North Bay (2013-14), collecting 65-85=150 points with a +28 rating and 483 PIM in 303 games...helped North Bay reach the OHL Finals, earning 5-9=14 points in 22 postseason games.

					REGULA	R SEASO	N				PLA	YOFFS	
SEASON	TEAM	LEAGUE	GP	G	А	PTS	PIM	+/-	GP	G	A	PTS	PIM
2009-10	Kitchener	OHL	46	6	6	12	30	+2	11	0	1	1	6
2010-11	Kitchener	OHL	68	6	13	19	107	-7	7	0	1	1	0
2011-12	Kitchener	OHL	67	11	31	42	137	+21	16	5	5	10	36
2012-13	Kitchener	OHL	67	15	17	32	119	-3	10	1	2	3	18
2013-14	Kitchener	OHL	12	3	3	6	34	-5	-	-	-	-	-
	North Bay	OHL	43	24	15	39	56	+20	22	5	9	14	64
2014-15	Albany	AHL	67	8	8	16	97	-2	-	-	-	-	-
2015-16	Albany	AHL	73	6	12	18	109	+2	9	2	0	2	10
2016-17	NEW JERSEY	NHL	3	0	0	0	4	-4	-	-	-	-	-
	Albany	AHL	72	6	4	10	90	-12	4	1	0	1	6
2017-18	Binghamton	AHL	64	5	8	13	119	-17	-	-	-	-	-
NHL TOTA			3	0	0	0	4	-4	-	-	-	-	-
AHL TOTA	LS		276	25	32	57	415	-29	13	3	0	3	16

### COREY TROPP RIGHT WING



SHOOTS RIGHT	HEIGHT 6-0	WEIGHT 185 LBS

BORN: July 25, 1989 (29); Grosse Pointe Woods, Michigan

ACQUIRED: From Chicago in exchange for Tim Jackman and a seventh-round selection in the 2017 NHL Draft, Feb. 29, 2016

DRAFTED: By Buffalo in the third round (89th overall) of the 2007 NHL Draft

#### 2017-18

- > Appeared in his eighth professional season and third with San Diego, collecting 17-26=43 points with 119 PIM in 50 games.
- > Tied the Gulls club record and led the team with 11 PPG, matching his career high mark set in 2016-17...led San Diego in PIM, ranked second in scoring and third in goals and assists.
- Tied the all-time Gulls record with a career high nine-game point streak from Dec. 9, 2017-Jan. 3, 2018 (8-6=14) to match the record set by Nic Kerdiles from Feb. 26-Mar. 18, 2016 (7-9=16).
- > Scored a goal to pass Brandon Montour for the franchise's all-time scoring record with his 90th point, Feb. 3, 2018 vs. Tucson.
- > Scored the first natural hat trick in club history with three PPG in a span of 3:32, Jan. 3, 2018 @ Texas.
- Scored his 100th point (goal) as a Gull to become the first player to reach the 100-point milestone in a San Diego sweater, Mar. 24, 2018 @ Cleveland.
- > Collected his 200th career AHL point (75-125=200) with an assist, Apr. 7, 2018 vs. Ontario.

- Originally acquired by Anaheim from Chicago in exchange for Tim Jackman and a seventh-round selection in the 2017 NHL Draft, Feb. 29, 2016. Signed a one-year contract with San Diego through the 2018-19 season, July 23, 2018.
- Has appeared in 149 NHL contests with Anaheim, Columbus and Buffalo, collecting 6-21=27 points with 133 PIM...also appeared in two Stanley Cup Playoff contests with Columbus in 2014.
- > Leads San Diego in all-time points (43-65=108), goals and PPG (23), and ranks second in franchise games played (127).
- Led San Diego in scoring (21-33=52) and PPG (11), and co-led the team in goals in 62 games during 2016-17...his 21 goals are tied for the single-season club record (also Kalle Kossila, 2017-18, and Antoine Laganiere, 2016-17).
- > Made his NHL debut with Buffalo on Nov. 4, 2011vs. Calgary...scored his first career NHL goal on Nov. 8, 2011 vs. Winnipeg.

			REGULAR SEASON							PLAYOFFS				
SEASON	TEAM	LEAGUE	GP	G	А	PTS	PIM	+/-	GP	G	A	PTS	PIM	
2005-06	Sioux Falls	USHL	46	7	8	15	21	+7	14	2	3	5	8	
2006-07	Sioux Falls	USHL	54	26	36	62	76	-3	8	4	9	13	0	
2007-08	Michigan State	CCHA	42	6	11	17	16	-	-	-	-	-	-	
2008-09	Michigan State	CCHA	21	3	8	11	45	-	-	-	-	-	-	
2009-10	Michigan State	CCHA	37	20	22	42	50	-	-	-	-	-	-	
2010-11	Portland	AHL	76	10	30	40	113	-5	12	2	5	7	12	
2011-12	Rochester	AHL	27	9	13	22	46	+1	3	0	0	0	8	
	BUFFALO	NHL	34	3	5	8	20	0	-	-	-	-	-	
2012-13	Rochester	AHL	6	2	2	4	7	-1	-	-	-	-	-	
2013-14	BUFFALO	NHL	9	0	1	1	0	-8	-	-	-	-	-	
	COLUMBUS	NHL	44	2	8	10	37	+11	2	0	0	0	0	
2014-15	COLUMBUS	NHL	61	1	7	8	76	-14	-	-	-	-	-	
2015-16	Albany	AHL	51	11	17	28	61	+2	-	-	-	-	-	
	San Diego	AHL	15	5	6	11	16	+10	8	1	1	2	20	
2016-17	ANAHEIM	NHL	1	0	0	0	0	-1	-	-	-	-	-	
	San Diego	AHL	62	21	33	54	48	+1	1	0	0	0	0	
2017-18	San Diego	AHL	50	17	26	43	119	-6	-	-	-	-	-	
NHL TOTALS			149 287	6 75	21 127	27 202	133 410	-12 +2	2 24	0 3	0 6	0 9	0 40	

### ANDY WELINSKI DEFENSEMAN



BORN: April 27, 1993 (25); Duluth, Minnesota

DRAFTED: By Anaheim in the third round (83rd overall) of the 2011 NHL Draft

**HEIGHT 6-I** 

#### 2017-18

SHOOTS RIGHT

Made his NHL debut with Anaheim, collecting two points (0-2=2) in seven games...also appeared in his second AHL season with San Diego, scoring 10-24=34 points with 22 PIM in 51 games.

WEIGHT 201 LBS

- Led San Diego defensemen in points, goals and assists, setting new AHL career highs in those categories...In addition, he ranked second on the club in PPG (7).
- > Made his NHL debut and earned his first career NHL point (assist), Dec. 11, 2017 vs. Carolina.
- Collected an assist in each of his first two NHL games to become the first Ducks rookie to record a point in his first two career games since Alex Grant (Nov. 30-Dec. 11, 2013), Dec. 11-14, 2018.
- Became the seventh player drafted by Anaheim in 2011 NHL Draft to play in at least one NHL game...the other players were Rickard Rakell (first round, 30th), John Gibson (second round, 39th), William Karlsson (second round, 53rd), Joseph Cramarossa (third round, 65th), Max Friberg (fifth round, 143rd) and Josh Manson (sixth round, 160th).
- > Was named to his first AHL All-Star Game as the lone representative of the Gulls...scored one goal for the Pacific Division.
- > Appeared in three Stanley Cup Playoff contests with the Ducks, going scoreless.

- Originally signed a two-year entry-level contract with Anaheim, Apr. 4, 2016...signed a one-year, two-way contract with Anaheim, July 17, 2018.
- In his first professional season with San Diego, collected 6-23=29 points with a +4 rating and 16 PIM in 63 games to lead club defensemen in assists, and ranked second in goals and points.
- > Scored the first hat trick in Gulls history, and tied the club record for points in a game (3-1=4), Mar. 31, 2017 @ Tucson.
- > Concluded his collegiate career at Minnesota-Duluth (NCHC/WCHA) with 24-53=77 points and 144 PIM in 154 games.
- > Scored 21-30=51 points with a +45 rating and 51 PIM in 105 games with the Green Bay Gamblers (USHL).
- Won the Clark Cup with the Green Bay in 2011-12, scoring 2-2=4 points in 12 postseason contests, including 1-1=2 points in the Final...was named USA Hockey Junior Player of the Year, USHL Defenseman of the Year, and the First All-Star Team in 2011-12.

			REGULAR SEASON								PLAYOFFS			
SEASON	TEAM	LEAGUE	GP	G	А	PTS	PIM	+/-	GP	G	А	PTS	PIM	
2010-11	Green Bay	USHL	51	6	8	14	14	+10	11	2	0	2	4	
2011-12	Green Bay	USHL	54	15	22	37	37	+35	12	2	2	4	14	
2012-13	Minnesota-Duluth	WCHA	38	4	14	18	24	-15	-	-	-	-	-	
2013-14	Minnesota-Duluth	NCHC	36	5	14	19	51	-4	-	-	-	-	-	
2014-15	Minnesota-Duluth	Minnesota-Duluth NCHC				21	24	+2	-	-	-	-	-	
2015-16	Minnesota-Duluth	Minnesota-Duluth NCHC				19	45	+13	-	-	-	-	-	
	San Diego	AHL	5	0	1	1	2	0	8	0	2	2	4	
2016-17	San Diego	AHL	63	6	23	29	16	+4	10	0	3	3	0	
2017-18	San Diego	AHL	51	10	24	34	-11	22	-	-	-	-	-	
	ANAHEIM	NHL	7	0	2	2	-1	0	3	0	0	0	0	
NHL TOTAL	7	0	2	2	-1	0	3	0	0	0	0			
AHL TOTAL	.S	119	16	48	64	-7	40	18	0	5	5	4		

#### **FORWARDS**

NAME	HT	WT F	POS	s	BIRTHPLACE	D.O.B	2017-18 CLUB
Joseph Blandisi	5-11	187 (		L	Markham, Ontario	7/18/94	Binghamton (AHL)/Anaheim (NHL)/ San Diego (AHL)
Sam Carrick	6-0	204 0	С	R	Markham, Ontario	2/4/92	San Diego (AHL)
Chase De Leo	5-9	180 0	С	L	La Mirada, California	10/25/95	Manitoba (AHL)
Alex Dostie	5-10	174 0	С	L	Drummondville, Quebec	4/13/97	San Diego (AHL)/Utah (ECHL)
Giovanni Fiore	6-1	188 L	LW	L	Laval, Quebec	8/13/96	San Diego (AHL)/Anaheim (NHL)
Mitch Hults	6-2	207 0	С	L	Madison, Wisconsin	11/13/94	San Diego (AHL)/Utah (ECHL)
Max Jones	6-3	220 L	LW	L	Rochester, Michigan	2/17/98	London (OHL)/Kingston (OHL)
Jack Kopacka	6-2	197 L	LW	L	Lapeer, Michigan	3/5/98	Sault Ste. Marie (OHL)
Kalle Kossila	5-10	185 L	LW	L	Neuilly-sur-Seine, France	4/14/93	San Diego (AHL)/Anaheim (NHL)
Kevin Roy	5-9	170 L	LW	L	Greenfield Park, Quebec	5/20/93	San Diego (AHL)/Anaheim (NHL)
Logan Shaw	6-3	215 0	С	R	Glace Bay, Nova Scotia	10/5/92	Anaheim (NHL)/Montreal (NHL)
Kiefer Sherwood	6-0	194 0	С	R	Columbus, Ohio	3/21/95	Miami Ohio (NCHC)/San Diego (AHL)
Deven Sideroff	6-0	175 F	RW	R	Kamloops, British Columbia	4/14/97	San Diego (AHL)
Tyler Soy	5-11	172 0	С	L	Richmond, British Columbia	2/10/97	Victoria (WHL)
Sam Steel	5-11	186 0	С	L	Edmonton, Alberta	2/3/98	Regina (WHL)
Ben Street	6-0	190 0	С	L	Coquitlam, British Columbia	2/13/87	Grand Rapids (AHL)
Troy Terry	6-1	178 F	RW	R	Denver, Colorado	9/10/97	Denver (NCHC)/Anaheim (NHL)
Ben Thomson	6-3	215 L	LW	L	Brampton, Ontario	1/16/93	Binghamton (AHL)
Corey Tropp	6-0	185 F	RW	R	Grosse Pointe Woods, Michigan	7/25/89	San Diego (AHL)

#### **DEFENSEMEN**

NAME	HT	WT POS	S S	BIRTHPLACE	D.O.B	2017-18 CLUB
Terrance Amorosa	6-2	205 D	L	Kirkland, Quebec	11/13/94	Clarkson University (ECAC)
Simon Benoit	6-4	180 D	L	Laval, Quebec	9/19/89	Shawinigan (QMJHL)
Chris Forney	6-2	200 D	L	Thief River Falls, Minnesota	11/20/94	U-Mass Amherst (Hockey East)
Jacob Larsson	6-2	197 D	L	Ljungby, Sweden	4/29/97	San Diego (AHL)
Josh Mahura	6-0	192 D	L	St. Albert, Alberta	5/5/98	Regina (WHL)
Jaycob Megna	6-6	221 D	L	Fort Lauderdale, Florida	12/10/92	San Diego (AHL)/Anaheim (NHL)
Scott Moldenhauer	6-4	225 D	R	Oak Ridge, North Carolina	5/9/94	Western Michigan (NCHC)
Steven Oleksy	5-11	188 D	R	Chesterfield, Michigan	2/4/86	San Diego (AHL)
Marcus Pettersson	6-3	177 D	L	Skelleftea, Sweden	5/8/96	San Diego (AHL)/Anaheim (NHL)
Keaton Thompson	6-0	197 D	L	Devils Lake, North Dakota	9/14/95	San Diego (AHL)
Andy Welinski	6-1	201 D	R	Duluth, Minnesota	4/27/93	San Diego (AHL)/Anaheim (NHL)

#### **GOALTENDERS**

NAME	HT	WT PO	S S	BIRTHPLACE	D.O.B	2017-18 CLUB
Kevin Boyle	6-1	197 G	L	Manalapan, New Jersey	5/ 30/92	San Diego (AHL)
Jared Coreau	6-5	214 G	L	Perth, Ontario	11/5/91	Grand Rapids (AHL)/Detroit (NHL)
Angus Redmond	6-2	197 G	L	Langley, British Columbia	10/3/95	Utah (ECHL)/Toledo (ECHL)

### **2018-19 AHL TEAM LANDSCAPE**






Bakersfield Condors • Belleville Senators • Binghamton Devils • Bridgeport Sound Tigers • Charlotte Checkers Chicago Wolves • Cleveland Monsters • Colorado Eagles • Grand Rapids Griffins • Hartford Wolf Pack Hershey Bears • Iowa Wild • Laval Rocket • Lehigh Valley Phantoms • Manitoba Moose • Milwaukee Admirals Ontario Reign • Providence Bruins • Rochester Americans • Rockford IceHogs • San Antonio Rampage San Diego Gulls • San Jose Barracuda • Springfield Thunderbirds • Stockton Heat • Syracuse Crunch Texas Stars • Toronto Marlies • Tucson Roadrunners • Utica Comets • Wilkes-Barre/Scranton Penguins 2018-19 MEDIA GUIDE

## HISTORY



#### 2017-18 SAN DIEGO GULLS



BACK ROW (L-R): Giovanni Fiore, Julius Nattinen, Stu Bickel, Scott Sabourin, Jacob Larsson, Mitch Hults, Kiefer Sherwood MIDDLE ROW: Dr. Andrew Saleh, Ryan Tall, Kate Allgood, Alf Tejada, Joey Guilmet, Mike Liambas, Kevin Roy, Brian Cooper, Joe Blandisi, Nic Kerdiles, Keaton Thompson, Corey Tropp, Chris Forney, Kalle Kossila, Deven Sideroff, Alex Dostie, Austin Ortega, Chad Walker, Brett Biedermann, Colin Reddin, Justin Roethlingshoefer **FRONT ROW**: Reto Berra, J.F. Labbe, Brett Ferguson, Marty Wilford, Dallas Eakins, Sam Carrick, Jeff Schultz, Jaycob Megna, Steven Oleksy, Bob Ferguson, Matt Savant, Jillian Reddin, Jeff Goduti, Kevin Boyle, Leland Irving

#### THE 2017-18 SEASON

San Diego finished 2017-18 with a 36-28-3-1 record and 76 points, tied for fourth in the Pacific Division. The Gulls lost a tiebreaker scenario with San Jose due to head-to-head points in the eight-game season series and missed the playoffs for the first time in club history.

#### **GULLS TOP ATTENDANCE CHARTS**

The Gulls led the AHL in attendance (9,305 avg.) in 2017-18, setting new club marks for a third consecutive season in average and overall attendance (316,368), in addition to a record six sellouts. San Diego became the first team in 12 seasons to usurp the Hershey Bears atop the league's attendance charts.

#### **POWER SURGE**

The Gulls 21.9 percent mark on the man advantage ranked first in the AHL, with the 62 power-play goals in games leading the league in power-play goals per game. San Diego's 23.7% mark at home led the Western Conference (second in AHL). The 62 power-play goals also marked a single-season club record, while Corey Tropp tied his 2016-17 club record for single-season power-play goals with 11 on the man advantage.

#### SECOND HALF STRENGTH

The Gulls had a strong second half of the regular season (Games 35-68) and have done so dating to 2015-16. San Diego finished 17-14-2-1 this season in the second half to rank second in AHL win percentage (.673%, 64-30-6-2) during the three-year span. In three seasons, the Gulls have ranked second among AHL clubs in second half wins (64) and the second-fewest second half losses (30) since 2015-16.

#### **CALL IT A COMEBACK**

The Gulls recorded 15 come-from-behind wins during 2017-18 to set a new single-season record, including 10 from one-goal deficits, four from two-goals and one from a three-goal deficit. On Jan. 17, San Diego trailed 3-0 at 9:35 of the second period but scored five consecutive goals to match the largest deficit overcome in a win in club history. The two previous deficits of three goals overcome were on Jan. 3, 2016 at San Antonio (trailed 3-0 at 4:17 of the third period to win 4-3) and Apr. 6, 2016 vs. Bakersfield (trailed 3-0 at 2:58 of second period and 5-2 of the second period at 15:52 to win 6-5 in overtime).

#### GOING STREAKING

San Diego won a club record-tying eight straight games from Jan. 26-Feb. 17, tied for the all-time club record for consecutive wins (also Nov. 11-Dec. 2, 2016). San Diego won five straight games from Dec. 9-23 and won four consecutive from Jan. 3-10. The Gulls won five straight road games from Jan. 3-Feb. 18, tied for the longest road win streak in Gulls history (also Jan. 25-Feb. 7, 2017). The Gulls won a season-high six straight home games from Feb. 3-Mar. 2, the second longest home win streak in club history (three other times; last: Jan. 7-Feb. 14, 2017).

#### **RECORD BREAKERS**

On Feb. 3, Corey Tropp passed current Anaheim Ducks defenseman and former Gull Brandon Montour for the franchise's all-time scoring record when he tallied his 90th point for San Diego. Corey Tropp scored his 38th career goal (shorthanded goal) for San Diego on Feb. 25 to set the all-time club record for goals to pass Antoine Laganiere (37). Tropp earned his 38th goal in 107 games with San Diego, setting the franchise goal record in 14 fewer contests than Laganiere's 121. Kalle Kossila scored his 100th career point on Apr. 6 to become the second Gull to reach the 100-point milestone following Tropp's 100 points, while the Finnish center also recorded his 65th assist with the club on Mar. 24 to pass Montour's 64 career assists with San Diego.

#### **ROOKIE SCORER**

Giovanni Fiore set a new club rookie record for goals in a season to surpass the previous record of 16 set by Kevin Roy (2016-17) and Nick Ritchie (2015-16). Fiore scored his 17th goal of the season on Mar. 13 to pass the two previous leaders, marking his record tally in his 56th game on Mar. 25. Fiore began his San Diego tenure with a career high five-game point streak to start his AHL career from Oct. 13-Oct. 25 (2-3=5) to become the first Gulls rookie to record a point in his first five career games.

#### NATURAL HAT TRICK HEROES

Corey Tropp scored the second hat trick and first natural hat trick (three consecutive goals in a game) in club history to lead the Gulls to a 4-3 win at the Texas Stars on Jan. 3 at H-E-B Center. Tropp scored all three goals on the power play in a span of 3:32 in the second period (7:39, 8:15 and 11:11). Giovanni Fiore scored his first career hat trick with three consecutive goals in the third period in a span of 7:33 (goals at 5:01, 7:07 and 12:28) to lead San Diego to a 5-3 comeback win over the Tucson Roadrunners at Tucson Convention Center Arena. Fiore's hat trick was the third in Gulls history the second natural hat trick in a seven-game, 14-day span.

#### **GETTING THE CALL**

Four players to appear with the Gulls in 2018-19 made their NHL debut with the Anaheim Ducks, pushing the mark to 14 in three years since the club's inception. Giovanni Fiore made his NHL debut on Oct. 7 vs. the Philadelphia Flyers, going scoreless in 7:53 TOI. Kevin Roy made his Ducks debut on Nov. 9 vs. Vancouver, scoring his first NHL on Nov. 15 vs. Boston (Tuukka Rask). Andy Welinski debut came on Dec. 11 vs. Carolina, with the defenseman earning his first career point (assist) on the game-winning goal. Marcus Pettersson made his debut on the road Feb. 15 @ Chicago, going scoreless with a +2 rating in 13:28 TOI. Pettersson scored first NHL goal Mar. 4 vs. Chicago (Anton Forsberg).



								* = OVERTIME, ** = SHOOTOUT, * = SELLOUT				
#	DATE	TEAM	W-L-OT	RECORD	GF-GA	SCORERS	W GOAL	. PP	PK	SF-SA	W-L GLTDR	. ATTEND.
1	10/07/2017	@ Tucson Roadrunners	W	1-0-0-0	7-6	9p,25,7,3p,9p,17,19	19	3-7	6-8	27-36	33/33	5,711
2	10/13/2017	Texas Stars	L	1-1-0-0	1-3	16p	16	1-5	1-2	28-24	29/33	12,920+
3	10/14/2017	Texas Stars	W	2-1-0-0	5-1	10,7,32s,9,13p	7	1-5	3-3	29-20	33/29	7,109
4	10/20/2017	@ Stockton Heat	L	2-2-0-0	2-4	14p,14p	17	2-8	4-7	30-34	32 / 33	2,152
5	10/21/2017	@ Stockton Heat	L	2-3-0-0	3-6	11,11p, 34	5	1-7	6-6	29-40	32 / 31	2,578
6	10/25/2017	Stockton Heat	W**	3-3-0-0	4-3	13, 19p, 19	13**	1-7	1-1	25-28	33/32	6,072
7	10/27/2017	@ Texas Stars	OTL*	3-3-1-0	4-5	23,10,19p,42	2*	1-5	5-5	20-33	29/33	4,782
8	10/28/2017	@ San Antonio Rampage	W	4-3-1-0	5-3	23,9,25p,18,3p	18	2-7	7-8	20-30	31 / 30	5,220
9	11/03/2017	Ontario Reign	L	4-4-1-0	0-1		16	0-3	3-4	27-42	40/31	10,591
10	11/04/2017	@ Ontario Reign	W**	5-4-1-0	4-3	22,3p,18p	11**	2-6	7-8	27-41	1/1	8,238
11	11/08/2017	Texas Stars	L	5-5-1-0	2-6	3p,13p	16	2-5	3-6	15-35	35/33	7,138
12	11/10/2017	Stockton Heat	L	5-6-1-0	3-6	25,7,23p	18	1-4	4-6	26-39	39/31	12,920+
13	11/11/2017	Ontario Reign	L	5-7-1-0	1-4	4p	10	1-5	4-4	12-38	40 / 33	11,125
14	11/17/2017	Tucson Roadrunners	W	6-7-1-0	8-3	19,32,21,38,11p,3p,21p,11p	38	4-9	4-6	36-34	33 / 33	9,049
15	11/18/2017	Tucson Roadrunners	W**	7-7-1-0	3-2	3,11	14**	0-3	2-4	37-38	33/30	10,002
16	11/22/2017	@ Tucson Roadrunners	L	7-8-1-0	0-5		38	0-4	3-5	29-37	33/33	3,617
17	11/24/2017	Bakersfield Condors	L	7-9-1-0	1-4	11p	19	1-5	4-6	42-24	34/1	8,275
18	11/26/2017	@ San Jose Barracuda	L	7-10-1-0	3-5	23,16,13	46	0-2	1-2	22-39	34/1	6,998
19	12/01/2017	@ Ontario Reign	W	8-10-1-0	3-2	15,13p,13	13	1-4	2-3	31-37	1 / 40	7,874
20	12/05/2017	@ Milwaukee Admirals	W	9-10-1-0	5-2	23,25p,14,21,4	14	1-4	1-3	37-34	1/39	2,500
21	12/06/2017	@ Chicago Wolves	L	9-11-1-0	1-3	15	14	0-1	4-4	16-31	31 / 33	3,414
22	12/09/2017	@ Iowa Wild	W*	10-11-1-0	4-3	21,21,14,27	27*	0-3	1-2	34-21	1/35	6,922
23	12/13/2017	Stockton Heat	W	11-11-1-0	5-3	27,4p,12p,19p,25	19	3-7	4-5	33-26	33 / 32	6,427
24	12/16/2017	Stockton Heat	W	12-11-1-0	4-1	19p,21p,14p,25	21	3-4	2-2	44-29	33 / 31	8,863
25	12/22/2017	Ontario Reign	W*	13-11-1-0	4-3	17,7,18,21	21*	0-8	7-8	35-33	33 / 1	9,274
26	12/23/2017	@ Ontario Reign	W	14-11-1-0	4-3	17,12p,15,14	14	1-3	3-3	34-33	1/40	7,115
27	12/27/2017	Tucson Roadrunners	L	14-12-1-0	1-4	12p	27	1-6	4-5	26-34	33 / 1	8,317
28	12/30/2017	@ Texas Stars	W	15-12-1-0	6-3	14p,21,17,21p,18,39	21	2-3	6-7	34-36	33/35	6,421
29	12/31/2017	@ San Antonio Rampage	L	15-13-1-0	1-2	12	5	0-4	3-3	28-31	1/35	4,937
30	01/03/2018	@ Texas Stars	W	16-13-1-0	4-3	17,12p,12p,12p	12	3-4	4-4	31-25	1/29	3,334
31	01/05/2018	San Jose Barracuda	W	17-13-1-0	5-0	40, 14p, 11p, 21p, 25p	40	4-5	6-6	26-46	1/33	12,171
32	01/06/2018	San Jose Barracuda	W	18-13-1-0	3-2	21p,11p,25	25	2-3	2-2	33-48	33 / 1	9,015
33	01/10/2018	Chicago Wolves	W	19-13-1-0	2-1	25,9	9	0-3	4-5	29-31	1/33	6,948
34	01/13/2018	Tucson Roadrunners	L	19-14-1-0	2-4	11,12	91	0-7	2-4	34-30	33/1	9,190
35	01/15/2018	@ Tucson Roadrunners	L	19-15-1-0	3-5	13,9p,17	67	1-6	3-4	23-30	35 / 33	3,085
36	01/17/2018	@ Tucson Roadrunners	W	20-15-1-0	5-3	21,13,13,13,11	13	0-1	4-4	26-37	1/33	6,521
37	01/19/2018	San Jose Barracuda	L	20-16-1-0	2-3	9,9p	53	1-5	3-3	29-46	34/1	12,920+
38	01/20/2018	San Jose Barracuda	L	20-17-1-0	1-2	39	63	0-3	4-5	29-33	34/33	8,554
39	01/26/2018	@ Bakersfield Condors	W**	21-17-1-0	3-2	12,17	17**	0-4	3-3	31-31	1/31	4,583
40	01/27/2018	@ Bakersfield Condors	W	22-17-0-0	4-2	27,13,21,17	21	0-1	2-2	34-36	33 / 31	7,227
41	02/03/2018	Tucson Roadrunners	W	23-17-1-0	4-1	14,10p,14s,25s	12	1-4	4-4	36-26	33 / 35	10,003
42	02/06/2018	Iowa Wild	W	24-17-1-0	5-1	14,11,24,13,7	11	0-1	1-1	29-33	33 / 35	6,267
43	02/10/2018	@ San Jose Barracuda	W*	25-17-1-0	3-2	9,21,39	39*	0-4	4-4	24-39	33 / 1	3,162
44	02/11/2018	@ San Jose Barracuda	W	26-17-1-0	4-1	17,14,39,21	14	0-4	6-6	28-34	1/34	3,863
45	02/14/2018	Bakersfield Condors	W	27-17-1-0	6-0	21,25s,19p,15,25,17p	21	2-4	4-4	27-37	33/31	6,210
46	02/17/2018	Ontario Reign	W	28-17-1-0	5-2	25,13,4,3,21p	4	1-5	1-3	32-55	33 / 1	12,920+
47	02/18/2018	@ Ontario Reign	L	28-18-1-0	2-5	19,7	26	0-2	4-4	24-39	40 / 1	9,126
48	02/25/2018	@ Stockton Heat	L	28-19-1-0	2-4	10,12s	18	0-5	3-3	26-33	39/33	3,370
49	02/27/2018	San Antonio Rampage	W	29-19-1-0	3-0	12p,14,9	12	1-5	4-4	18-26	1/35	6,908
50	03/2/2018	Ontario Reign	W*	30-19-1-0	5-4	25,32,3p,3,34	34*	1-3	4-4	24-45	1/31	12,920+
51	03/04/2018	@ Stockton Heat	L**	30-19-1-1	4-5	9,3p,13,13	16**	1-4	4-5	28-45	39 / 33	3,523
52	03/06/2018	Cleveland Monsters	L*	30-19-2-1	1-2	16	24*	0-4	4-4	24-34	35/1	6,259
53	03/09/2018	@ Ontario Reign	L	30-20-2-1	0-3		21	0-3	4-5	24-37	40 / 1	8,486
54	03/10/2018	@ Bakersfield Condors	L*	30-20-3-1	2-3	17,12	17*	0-3	2-2	40-37	31 / 1	5,204
55	03/13/2018	San Antonio Rampage	W	31-20-3-1	2-1	13p,17	17	1-3	5-6	25-34	1/35	6,362
56	03/16/2018	Milwaukee Admirals	W	32-20-3-1	2-0	32,14	32	0-4	3-3		1/39	10,257
57	03/17/2018	Bakersfield Condors	L	32-21-3-1	2-5	24,14	36	0-4	2-2		31 / 33	11,180
58	03/24/2018	@ Cleveland Monsters	W*	33-21-3-1	4-3	16,12p,34,39	39	1-3	1-1	41-33	1/35	15,290
59	03/25/2018	@ Cleveland Monsters	W	34-21-3-1	2-1	13,17	17	0-3	2-2	28-28	33/37	11,735
60	03/28/2018	Bakersfield Condors	L	34-22-3-1	2-3	19,39p	19	1-4	3-3	31-40	34/1	7,015
61	03/30/2018	Cleveland Monsters	W	35-22-3-1	3-1	19,14,4	14	0-0	1-2	23-45	33 / 37	10,961
62	03/31/2018	@ Bakersfield Condors	L	35-23-3-1	1-2	9p	13	1-3	4-4	23-36	31 / 1	5,057
63	04/04/2018	@ San Jose Barracuda	L	35-24-3-1	0-4		55	0-2	4-5	27-33	34 / 33	3,395
64	04/06/2018	@ Ontario Reign	L	35-25-3-1	2-3	12p,14p	9	2-6	6-8	27-30	1/33	8,720
65	04/07/2018	Ontario Reign	W	36-25-3-1	3-2	12p,14p,9	9	2-6	5-5	47-30	33/31	12,920+
66	04/11/2018	Tucson Roadrunners	L	36-26-3-1	0-4		8	0-4	4-4	36-39	33 / 1	9,306
67	04/13/2018	@ Tucson Roadrunners	L	36-27-3-1	2-3	17p, 9	20	1-1	1-2	26-28	33/33	4,311
68	04/14/2018	@ Tucson Roadrunners	L	36-28-3-1	3-6	17,14,14	39	0-4	2-3	26-25	35 / 1	6,092

### 2017-18 FINAL STATS

POS.	NO.	PLAYER	GP	G	A	PTS	+/-	PIM	PP	SH	GW	S	<b>S</b> %
С	14	Kalle Kossila	55	21	33	54	2	26	7	1	4	154	13.6
RW	12	Corey Tropp	50	17	26	43	-6	119	11	1	3	94	18.1
С	25	Sam Carrick	67	13	28	41	2	83	3	2	1	163	8.0
LW	9	Kevin Roy	45	14	23	37	4	14	5	0	2	116	12.1
LW	17	Nic Kerdiles	49	15	19	34	0	34	2	0	2	115	13.0
D	3	Andy Welinski	51	10	24	34	-11	22	7	0	0	116	8.6
LW	13	*Giovanni Fiore	65	18	12	30	-4	21	4	0	2	164	11.0
С	21	^Eric Fehr	34	17	11	28	6	33	6	0	5	71	23.9
С	19	*Mitch Hults	53	10	14	24	-10	8	5	0	2	82	12.2
D	7	Steve Oleksy	54	7	13	20	4	66	0	0	1	53	13.2
RW	11	Spencer Abbott	17	6	14	20	0	2	4	0	0	29	20.7
D	4	Keaton Thompson	64	5	11	16	-12	29	2	0	1	79	6.3
RW	16	*Austin Ortega	29	3	13	16	0	17	1	0	0	65	4.6
D	34	*Jacob Larsson	50	3	13	16	12	20	0	0	1	48	6.3
С	11	^Joe Blandisi	27	5	10	15	2	40	2	0	1	65	12.8
D	5	*Marcus Pettersson	44	0	14	14	7	22	0	0	0	78	0.0
С	23	*Julius Nattinen	55	4	8	12	-1	10	1	0	0	59	6.8
D	24	Jaycob Megna	49	2	10	12	-2	25	0	0	0	68	2.9
С	39	Dennis Rasmussen	17	4	6	10	-1	4	0	0	1	31	12.9
С	10	*Alex Dostie	41	3	7	10	-16	10	0	0	0	27	11.1
RW	27	^Ryan White	21	3	6	9	4	52	0	0	1	30	10.0
D	6	Brian Cooper	40	0	9	9	-7	21	0	0	0	49	0.0
RW	18	*Deven Sideroff	47	4	4	8	-17	38	1	0	1	44	9.1
LW	32	Mike Liambas	40	4	3	7	-5	104	0	1	1	31	12.9
RW	15	Scott Sabourin	44	4	3	7	-10	80	0	0	0	54	7.4
D	22	Jeff Schultz	36	1	5	6	-7	12	0	0	0	14	7.1
RW	40	Jared Boll	15	1	2	3	1	19	0	0	1	6	16.7
RW	39	*Kiefer Sherwood	11	2	0	2	-7	0	1	0	1	21	9.5
RW	38	Kyle Thomas	7	1	1	2	1	0	0	0	1	8	12.5
LW	42	Jordan Samuels-Thomas	18	1	1	2	-9	18	0	0	0	29	3.4
D	27	Korbinian Holzer	9	0	2	2	0	14	0	0	0	12	0.0
LW	36	Ondrej Kase	1	0	0	0	0	0	0	0	0	0	0.0
D	36	*Chris Forney	3	0	0	0	-2	0	0	0	0	1	0.0
D	2	Stu Bickel	4	0	0	0	0	47	0	0	0	0	0.0
LW	36	Greger Hanson	4	0	0	0	0	4	0	0	0	4	0.0
D	28	James Melindy	8	0	0	0	-5	33	0	0	0	2	0.0
тот	ALS		1224	198	345	543	-87	1047	62	5	32	1982	

NO.	PLAYER	GP	MIN	GAA	W	L	OT	SO	GA	SA	SV%	G	A	PIM
33	*Kevin Boyle	35	2051:48	2.66	19	13	2	1	91	1153	.921	0	0	2
1	Reto Berra	32	1778:48	2.66	16	12	2	3	79	1015	.922	0	0	2
31	Leland Irving	6	259:40	3.47	1	3	0	0	15	165	.909	0	0	0
SD GOAL	TENDING TOTALS		4125:22	2.85	36	28	3	4	196	2344	.916	0	0	4

\* ROOKIE ^ ACQUIRED MIDSEASON

#### GOALS BY PERIOD - HIGHS AND LOWS

GULLS	3		
	1st	2nd	3rd
High	4 (Oct. 28 @ SA)	4 (Oct. 7 @ TUC)	4, twice (last: Jan. 17 @ TUC)
Low	0, 32 times (last: Apr. 14 @ TUC)	0, 32 times (last: Apr. 11 vs. TUC)	0, 28 times (last: Apr. 13 @ TUC)
OPPOI	NENTS		
	1st	2nd	3rd
High	3, three times (last: Mar. 9 @ ONT)	3 (Feb. 18 @ ONT)	3 (Nov. 26 @ SJ)
	o, three three (last: mail 5 @ off)	- (	- (
Low	0, 25 times (last: Apr. 11 vs. TUC)	0, 29 times (last: Apr. 7 vs. ONT)	0, 20 times (last: Apr. 6 @ C

#### SHOTS BY PERIOD - HIGHS AND LOWS

1st	2nd	3rd	ot
20 (last: Feb. 3 vs. TUC)	19 (Jan. 3 @ TEX)	18 (Nov. 24 vs. BAK)	6 (Dec. 22 vs. ONT)
3, four times (last: Apr. 14 @ TUC)	0 (Nov. 11 vs. ONT)	0 (Oct. 28 @ SA)	0, four times (last: Mar. 6 vs. CLE)
ENTS			
1st	2nd	3rd	
19 (Nov. 4 @ ONT)	23 (Feb. 17 vs. ONT)	21 (Jan. 5 vs. SJ)	7 (Feb. 10 @ SJ)
2 (Dec. 9 @ IA)	4, twice (last: Jan. 15 @ TUC)	3 ( Oct. 13 vs. TEX)	0, twice (last: Mar. 2 vs. ONT)
	20 (last: Feb. 3 vs. TUC) 3, four times (last: Apr. 14 @ TUC) ENTS Ist 19 (Nov. 4 @ ONT)	20 (last: Feb. 3 vs. TUC)         19 (Jan. 3 @ TEX)           3, four times (last: Apr. 14 @ TUC)         0 (Nov. 11 vs. ONT)           ENTS         1st         2nd           19 (Nov. 4 @ ONT)         23 (Feb. 17 vs. ONT)	20 (last: Feb. 3 vs. TUC)         19 (Jan. 3 @ TEX)         18 (Nov. 24 vs. BAK)           3, four times (last: Apr. 14 @ TUC)         0 (Nov. 11 vs. ONT)         0 (Oct. 28 @ SA)           ENTS         1st         2nd         3rd           19 (Nov. 4 @ ONT)         23 (Feb. 17 vs. ONT)         21 (Jan. 5 vs. SJ)

2017-18 GULLS RECORD BY DAYS OF THE WEEK												
MON. 0-1-0-0	TUES. 4-0-1-0	WED. 6-7-0-0	THURS. 0-0-0-0	FRI.8-9-1-0	SAT. 16-7-1-0	SUN. 2-4-0-1						

GULLS RECORD THIS SEASON WHEN:										
Scoring no goals:	0-5-0-0	Allowing no goals:	4-0-0-0							
Scoring one goal:	0-8-1-0	Allowing one goal:	7-1-0-0							
Scoring two goals:	4-10-1-0	Allowing two goals:	10-3-1-0							
Scoring three goals:	7-5-0-0	Allowing three goals:	17-7-1-0							
Scoring four goals:	12-0-1-1	Allowing four goals:	1-8-0-0							
Scoring five goals or more:	13-0-0-0	Allowing five goals or more:	1-9-1-1							
Overall	36-28-3-1	Overall	36-28-3-1							
	GULLS MISCE	LLANEOUS RECORDS:								
When scoring a PP goal:	23-16-1-1	When not scoring a PP goal:	13-12-2-0							
Not allowing a PP goal:	21-10-3-0	Allowing a PP goal:	15-18-0-1							
Day Games (before 5 p.m.)	5-3-0-0	Night Games	31-25-3-1							
Scoring first:	23-5-2-1	Not scoring first:	13-22-1-0							
First Game of back-to-back:	11-8-1-0	Second Game of back-to-back:	10-9-1-0							

	BREAKDOWN OF GULLS RESULTS - 2017-18													
			RECORD			GOALS			POWER PLAY			PENALTY KILLING		
	W	L	OT	SO	PTS	GF	GA	PPG	ATT	%	PPGA	TSH	%	
GAMES 1-10:	5	4	1	0	11	33	35	14	60	23.3	9	52	82.7	
GAMES 11-20:	4	6	0	0	8	28	39	11	44	25.0	17	45	62.2	
GAMES 21-30	7	3	0	0	14	34	28	13	43	30.2	5	43	88.4	
GAMES 31-40	6	4	0	0	12	29	24	8	38	21.1	5	38	86.8	
GAMES 41-50	8	2	0	0	16	39	20	6	38	15.8	2	37	94.6	
GAMES 51-60	4	3	2	1	11	21	25	4	35	11.4	3	33	90.9	
GAMES 61-68	2	6	0	0	2	14	25	6	25	24.0	5	33	84.8	
OVERALL	36	28	3	1	76	198	196	62	283	21.9	46	281	83.6	

DATE	OPP.	BICKEL	WELINSKI	THOMPSON	PETTERSSON	COOPER	OLEKSY	ROY	DOSTIE
00T -	0.7.10	#2	#3	#4	#5	#6	#7	#9	#10
OCT 7	@ TUC	DNP	1-0, 1/-1	0-0, 1/-2	0-2, 0/0	DNP	1-0, 1/0	2-1, 3/-1	DNP
OCT 13	VS. TEX	DNP	0-1, 0/-1	0-0, 0/-1	0-0, 3/0	0-0, 2/0	0-0, 0/0	0-0, 1/-1	DNP
OCT 14	VS. TEX	DNP	0-1, 2/0	0-0, 1/0	0-0, 1/2	0-0, 0/1	1-1(W), 1/2	1-0, 3/1	1-0, 1/0
OCT 20	@ STK	0-0, 0/0	0-2, 1/0	0-0,0/0	0-0, 3/-1	DNP	0-0, 3/0	0-0, 2/0	0-0, 0/0
OCT 21	@ STK	DNP	0-0, 6/-4	0-0, 0/-2	0-0, 0/1	0-1, 1/1	INJ	0-0, 3/-1	DNP
OCT 25	VS. STK	0-0, 0/-1	0-0, 3/0	DNP	0-1, 0/0	0-0, 2/-2	1-1, 3/0	0-0, 2/0	0-1, 0/-1
OCT 27	@ TEX	0-0, 0/1	0-1, 1/1	0-0, 1/-1	0-0, 3/-2	0-0, 0/-2	ANA	0-1, 3/1	1-0, 2/-1
OCT 28	@ SA	SUSP	1-0, 1/1	0-0, 0/0	0-1, 1/1	0-0, 1/-1	DNP	1-2, 4/1	0-1, 0/0
NOV 3	VS. ONT		0-0, 3/0	0-0, 2/0	0-0, 1/0	0-0, 0/0	0-0, 0/0	0-0, 2/0	0-0, 0/0
NOV 4	@ ONT	SUSP	1-0, 2/-2	0-0, 2/-1	0-0,1/1	0-0, 0/0	0-0, 1/-1	0-3, 3/0	0-0, 2/0
NOV 8	VS. TEX	SUSP	1-0, 2/-3	0-0, 0/0	0-1,01/0	INJ	0-0, 0/-1	ANA	0-0, 0/-1
NOV 10	VS. STK	SUSP	0-2, 1/1	0-0, 0/-2	0-0, 0/-2	INJ	1-0, 2/0	ANA	0-0, 2/-2
NOV 11	VS. ONT	0-0, 0/0	0-0, 1/-1	1-0, 1/-3	0-0, 1/-3	INJ	0-0, 0/-2	ANA	0-0, 0/0
NOV 17	VS. TUC	DNP	1-2, 2/1	0-1, 0/3	0-1, 3/-1	INJ	0-0, 0/-1	ANA	DNP
NOV 18	VS. TUC	DNP	1-0, 3/1	0-0, 2/1	0-0, 1/0	INJ	0-0, 2/0	ANA	DNP
NOV 22	@ TUC	DNP	0-0, 3/0	0-0, 2/-2	0-0, 1/-1	INJ	0-0, 3/-1	ANA	0-0, 0/-2
NOV 24	VS. BAK	DNP	0-0, 6/-2	0-0, 1/0	0-0, 5/0	INJ	0-0, 0/0	ANA	0-0, 0/0
NOV 26	@ SJ	DNP	0-1, 5/0	0-0, 2/-1	0-0, 0/-1	INJ	0-0, 1/-1	ANA	0-0, 0/-3
DEC 1	@ ONT	DNP	0-1, 2/-1	0-0, 4/0	0-0, 1/1	INJ	0-1, 2/2	ANA	0-0, 0/0
DEC 5	@ MIL	DNP	0-1, 5/1	1-0, 3/1	0-0, 2/0	0-0, 2/0	0-0, 0/0	ANA	0-1, 0/1
DEC 6	@ CHI	DNP	0-0, 2/-2	0-0, 1/-1	0-0, 0/1	0-0, 0/-1	0-0, 0/1	ANA	0-0, 0/-1
DEC 9	@ IA	DNP	DNP	0-0, 1/1	0-0, 3/1	0-0, 2/2	0-1, 1/1	ANA	0-1, 2/1
DEC 13	VS. STK	DNP	ANA	1-0, 3/-1	0-0, 2/0	0-0, 0/1	0-0, 1/0	ANA	0-0, 0/0
DEC 16	VS. STK	DNP	ANA	0-1, 2/0	0-1, 4/-1	0-1, 1/1	0-0, 2/-1	ANA	DNP
DEC 22	VS. ONT	DNP	ANA	0-0, 2/0	0-1, 6/3	0-1, 0/-1	1-0, 1/1	ANA	0-1, 1/0
DEC 23	@ ONT	DNP	ANA	0-1, 4/0	0-1, 0/2	0-0, 3/1	0-0, 1/1	ANA	0-0, 1/-1
DEC 27	VS. TUC	DNP	ANA	0-0, 0/0	0-0, 2/-2	0-0, 0/0	0-0, 0/-2	ANA	0-0, 1/0
DEC 30	@ TEX	DNP	0-2, 2/1	0-0, 1/2	0-0, 2/1	0-1, 4/3	INJ	ANA	DNP
DEC 31	@ SA	DNP	0-0, 3/0	0-1, 0/1	0-0, 1/-2	0-0, 3/0	INJ	ANA	DNP
JAN 3	@ TEX	DNP	0-2, 1/-1	0-0, 3/-2	0-0, 0/-1	0-0, 1/-2	INJ	ANA	0-0, 1/-1
JAN 5	VS. SJ	DNP	0-1, 2/0	0-0, 1/0	0-1, 1/0	0-0, 0/0	INJ	ANA	DNP
JAN 6	VS. SJ	DNP	0-0, 2/0	0-0, 1/-1	0-2, 2/1	0-0, 0/-1	INJ	ANA	0-0, 0/-1
JAN 10	VS. CHI	DNP	0-0, 3/1	0-0, 1/0	0-0, 4/0	0-1, 3/1	INJ	1-0(W), 3/2	0-0, 2/0
JAN 13	VS. TUC	DNP	0-0, 6/-1	0-0, 0/0	0-1, 5/1	0-0, 1/-1	INJ	0-1, 1/0	0-0, 0/0
JAN 15	@ TUC	DNP	0-0, 2/-1	0-0, 0/-1	0-1, 3/1	0-0, 0/-1	INJ	1-0, 4/-2	DNP
JAN 17	@ TUC	DNP	0-0, 0/-1	DNP	0-0, 3/0	0-0, 0/0	INJ	0-1, 1/0	DNP
JAN 19	VS. SJ	DNP	0-0, 3/0	0-0, 1/0	0-0, 1/-1	0-0, 2/-2	INJ	2-0, 4/-1	DNP
JAN 20	VS. SJ	DNP	0-0, 5/1	0-0, 2/-1	0-0, 0/1	DNP	INJ	0-0, 0/0	0-0, 0/0
JAN 26	@ BAK	DNP	0-0, 2/0	0-1, 0/1	0-0, 2/0	DNP	0-1, 0/1	0-0, 3/0	0-0, 1/-1
JAN 27	@ BAK	DNP	0-1, 1/0	DNP	0-0, 1/1	0-0, 0/2	0-2, 1/2	0-0, 2/0	0-0, 3/-1
FEB 3	VS. TUC	DNP	0-1, 4/0	0-0, 0/0	0-0, 4/1	DNP	0-0, 2/1	0-0, 5/0	UTAH
FEB 6	VS. IA	DNP	0-1, 1/1	0-0, 0/0	0-0, 1/2	DNP	1-1, 2/1	0-1, 0/3	UTAH
FEB 10	@ SJ	DNP	0-0, 0/2	0-1, 3/0	0-0, 1/1	DNP	0-0, 0/0	1-0, 4/2	UTAH
FEB 11	@ SJ	DNP	0-1, 0/1	0-2, 2/2	0-0, 2/1	DNP	0-2, 1/3	0-1, 3/1	UTAH
FEB 14	VS. BAK	DNP	0-2, 2/4	0-0, 2/0	ANA	DNP	0-0, 1/0	0-2, 4/3	DNP
FEB 17	VS. ONT	DNP	1-1, 5/2	1-1(W), 2/2	ANA	DNP	0-0, 2/2	0-1, 3/2	DNP
FEB 18	@ ONT	DNP	0-0, 1/-1	0-0, 4/-1	ANA	DNP	1-0, 2/-1	0-0, 1/-2	DNP
FEB 25	@ STK	DNP	0-0, 6/-1	0-1, 1-0	ANA	DNP	0-1, 2/0	0-0, 3/0	1-0, 2/1
FEB 27	VS. SA	DNP	0-1, 2/0	0-0, 0/1	ANA	DNP	0-0, 0/0	1-0, 4/1	0-0, 0/0
MAR 2	VS. ONT	DNP	2-0, 2/-2	0-0, 0/0	ANA	0-0, 0/-3	0-0, 0/0	0-3, 2/1	0-0, 1/-1
MAR 4	@ STK	DNP	1-0, 2/0	0-0, 0/-1	ANA	DNP	0-0, 2/0	1-1, 2/-1	0-1, 0/1
MAR 6	VS. CLE	DNP	0-0, 2/-1	0-0, 1/0	ANA	DNP	0-0, 0/0	0-0, 2/0	0-0, 1/0
MAR 9	@ ONT	DNP	0-0, 1/0	0-0, 0/-1	ANA	DNP	0-0, 1/-1	0-0, 2/0	0-0, 0/-1
MAR 10	@ BAK	DNP	0-0, 2/-3	0-1, 0/1	ANA	DNP	0-0, 2/2	0-1, 6/-2	DNP
MAR 13	VS. SA	DNP	0-0, 0/0	0-0, 2/0	ANA	DNP	0-0, 1/0	0-0, 0/0	DNP
MAR 16	VS. MIL	DNP	0-0, 1/1	0-0,2/0	ANA	DNP	0-0,1/0	0-0,1/0	DNP
MAR 17			0-0, 1/-3	DNP	ANA	0-0,2/1	0-1, 2/1	0-1,2/-1	0-0, 0/0
	@ CLE	DNP	ANA	0-0, 0/0	ANA	0-1, 2/1	0-0, 2/-1	0-1, 3/1	DNP
MAR 25	@ CLE	DNP	ANA	0-0, 1/0	ANA	0-0,1/0	0-0, 0/0	0-0, 3/0	DNP
MAR 28	VS. BAK		ANA	0-0, 0/-1	ANA	0-0,1/-1	0-0, 0/-1	0-1, 3/0	DNP
<b>MAR 30</b>	VS. CLE	DNP	ANA	1-0, 2/1	ANA	0-1, 2/1	0-0, 0/1	0-1, 0/1	DNP
MAR 31	@ BAK	DNP	ANA	0-0, 0/0	ANA	0-0, 0/-1	0-0, 1/-2	1-0, 3/0	DNP
APRIL 4		DNP	ANA	0-0, 2/-1	ANA	0-0, 4/-1	0-0, 0/0	0-0, 1/-1	DNP
APRIL 6	<u> </u>	DNP	ANA	0-0, 0/-2	ANA	0-0, 1/0	0-1, 0/-1	DNP	0-0, 3/-2
	VS. ONT	DNP	ANA	0-0, 3/0	ANA	0-0, 1/0 0-1, 2/-2	0-1, 1/0	1-0(W), 1/0	0-0, 3/-2
	VS. TUC	DNP	ANA	0-0, 3/0	ANA	0-1, 2/-2 0-0, 1/-1	0-0, 2/0	0-0, 3/-3	0-0, 1/0
APRIL 13		DNP	ANA	0-0, 1/-1	ANA	0-1, 3/-1	0-0, 2/0	1-0, 4/+1	0-0, 1/0
	4 @ TUC	DNP	ANA	0-0, 1/-1	ANA	0-1, 3/-1 0-0, 2/0	0-0, 0/0	0-0, 4/9	0-0, 1/0
					ANA	U-U. Z/U	U-U, U/-Z	U-U. 4/U	

SKATERS: GOALS-ASSISTS (GAME WINNING), SHOTS / (\*/-)

DATE	OPP.	BLANDISI	TROPP	FIORE	KOSSILA	SABOURIN	ORTEGA	KERDILES	SIDEROFF
		#11	# 12	# 13	# 14	#15	#16	# 17	# 18
OCT 7	@ TUC		0-2, 2/0	ANA	0-1, 3/1	0-0, 0/0	0-1, 2/2	1-2, 4/2	0-0,0/-1
OCT 13	VS. TEX		0-0, 2/-2	0-1, 3/0	0-0, 4/-1	0-0, 1/0	1-0, 5/0	ANA	0-0, 0/0
0CT 14	VS. TEX		0-1, 2/0	1-0, 3/1	0-2, 1/3	0-0, 0/0	0-0, 4/1	ANA	0-1, 2/1
OCT 20	@ STK		0-0, 1/0	0-1, 6/-1	2-0, 4/-1	DNP	0-1, 1/-1	0-0, 4/-1	0-0, 2/0
OCT 21	@ STK		0-0, 2/-1	0-1, 6/-2	0-1, 2/-2	0-0, 1/0	DNP	0-0, 0/-2	DNP
OCT 25	VS. STK		INJ	1-0, 3/1	ANA	DNP	0-1, 0/0	0-0, 1/-1	0-0, 0/-2
OCT 27	@ TEX		INJ	0-0, 2/-1	ANA	0-0, 0/-1	0-0, 0/-3	INJ	0-1, 0/2
OCT 28	@ SA		INJ	0-1, 0/0	DNP	0-0, 0/0	0-1, 0/3	INJ	1-0 (W), 1/-1
NOV 3	VS. ONT		INJ	0-0, 2/0	ANA	0-0, 1/0	0-0, 4/0	INJ	0-0, 3/0
NOV 4	@ ONT		INJ	0-0, 3/-1	ANA	0-0, 0/0	0-1, 2/0	INJ	1-0, 1/-1
NOV 8	VS. TEX		INJ	1-0, 5/0	ANA	0-0, 0/0	0-0, 2/0	INJ	0-0, 2/-3
NOV 10	VS. STK		INJ	0-2, 3/1	ANA	0-0, 0/0	0-1, 2/-1	INJ	0-0, 0/-3
NOV 11	VS. ONT		INJ	0-0, 0/-2	ANA	0-0, 1/-1	0-1, 2/-2	INJ	DNP
NOV 17	VS. TUC		INJ	0-1, 5/0	ANA	SUSP	0-0, 1/0	INJ	0-1, 3/0
NOV 18	VS. TUC		INJ	0-0, 0/1	0-0, 0/0	SUSP	DNP	INJ	0-0, 2/0
NOV 22	@ TUC		INJ	0-0, 5/-1	0-0, 2/0	0-0, 0/-1	DNP	INJ	0-0, 0/-2
NOV 24	VS. BAK		INJ	0-0, 2/0	0-1, 5/-1	0-0, 2/-1	0-0, 1/0	INJ	0-0, 1/0
NOV 26	@ SJ		INJ	1-1, 2/2	ANA	0-0, 1/-1	1-0, 3/1	INJ	0-0, 0/-1
DEC 1	@ ONT		INJ	2/0(W), 7/1	ANA	1-0, 1/0	0-1, 1/0	INJ	DNP
DEC 5	@ MIL		INJ	0-0, 0/0	2-1(W), 3/3	0-1, 3/1	DNP	INJ	0-0, 2/0
DEC 6	@ CHI		0-0, 1/-1	0-0, 3/-2	0-0, 2/-2	1-0, 3/0	DNP	INJ	0-0, 1/0
DEC 9	@ IA		0-1,1/1	0-0, 4/1	1-0, 2/1	0-1, 0/0	0-0, 3/0	INJ	0-0, 0/0
DEC 13	VS. STK		1-0, 1/1	0-1, 5/0	0-1, 6/-1	0-0, 1/0	DNP	0-1, 1/0	0-0, 0/0
DEC 16	VS. STK		1-1, 2/1	0-0, 1/0	1-0, 8/1	0-0, 2/0	DNP	0-2, 4/0	0-0, 2/-1
DEC 22	VS. ONT	0-1, 1/1	0-1, 1/0	0-0, 6/0	0-2, 1/0	0-0, 1/-1	DNP	1-0, 2/0	1-0, 2/1
DEC 23	@ ONT	INJ	1-1, 1/1	0-0, 4/0	1-2(W), 2/1	1-0, 6/0	DNP	1-0, 4/1	0-0, 0/-1
DEC 27	VS. TUC	INJ	1-0, 1/-1	0-0, 0/-1	0-1, 4/-1	0-0, 1/0	DNP	0-0, 4/-2	0-0, 1/0
DEC 30	@ TEX	0-0, 0/-2	0-2, 0/1	0-1, 1/1	1-2, 4/1	DNP	DNP	1-0, 3/1	1-0, 3/1
DEC 31	@ SA	0-0, 3/1	1-0, 4/1	0-0, 3/0	0-0, 2/0	0-0, 1/0	DNP	0-0, 2/0	DNP
JAN 3	@ TEX	0-0, 1/-1	3-0(W), 5/1	DNP	0-4, 3/0	0-0, 2/-1	DNP	1-1, 2/1	0-0, 0/-1
JAN 5	VS. SJ	1/0, 4/0	0-0, 1/0	0-0, 2/0	1-1, 2/0	DNP	DNP	0-1, 0-0	0-0, 1/0
JAN 6	VS. SJ	1-1, 2/1	0-1, 1/0	0-0, 2/-1	0-1, 3/0	DNP	UTAH	0-0, 5/0	0-0, 2/-1
JAN 10	VS. CHI	0-0, 3/1	INJ	0-0, 1/1	0-0, 0/0	DNP	UTAH	0-0, 3/0	0-0, 1/0
JAN 13	VS. TUC	1-0, 2/1	1/0, 3/0	DNP	0-0, 1/0	DNP	UTAH	0-1, 2/0	0-0, 1/-1
JAN 15	@ TUC	0-1, 0/-2	0-1, 2/-2	1/0, 2/0	INJ	0-0, 0/0	UTAH	1-0, 3/0	0-0, 0/-1
JAN 17	@ TUC	1-2, 3/3	0-0, 1/-1	3-0(W), 5/2	0-0, 0/-1	DNP	UTAH	0-0, 0/0	DNP
JAN 19	VS. SJ	0-0, 0/-2	0-1, 2/0	0-0, 3/-2	0-1, 2/0	DNP	UTAH	0-0, 1/-1	DNP
JAN 20	VS. SJ	0-0, 1/-1	0-0, 3/0	0-0, 2/-1	0-0, 3/0	DNP	UTAH	0-0, 1/1	0-1, 1/1
JAN 26	@ BAK	DNP	1-1, 3/1	0-0, 2/0	0-0, 6/1	DNP	UTAH	1-0, 3/1	0-0, 1/-1
JAN 27	@ BAK	DNP	0-1, 3/0	1-0, 3/1	0-0, 0/1	DNP	UTAH	1-1, 4/2	0-0, 1/0
FEB 3	VS. TUC	0-0, 1/0	1-0(W), 3/0	0-0, 1/0	2-0, 4/1	DNP	UTAH	0-2, 5/1	0-0, 0/0
FEB 6	VS. IA	1-0(W), 2/2	0-1, 1/2	1-0, 3/2	1-1, 3/3	DNP	UTAH	ANA	0-0, 1/-1
FEB 10	@ SJ	0-0, 0/0	0-0, 3/-1	0-0, 0/0	0-0, 1/-1	DNP	UTAH	0-0, 1/-1	DNP
FEB 11	@ SJ	DNP	DNP	0-0, 3/0	1-1(W), 3/1	DNP	UTAH	1-1, 2/1	0-0, 1/-1
FEB 14	VS. BAK	DNP	DNP	0-1, 1/1	0-0, 2/0	1-0, 1/1	UTAH	1-1, 3/2	0-0, 0/0
FEB 17	VS. ONT	DNP	0-2, 0/2	1-0, 3/2	0-2, 3/2	DNP	UTAH	0-1, 1/2	0-0, 1/0
FEB 18	@ ONT	DNP	0-0, 0/-1	0-0, 2/-1	0-0, 1/-1	DNP	UTAH	0-0, 2/0	0-0, 2/0
FEB 25	@ STK	DNP	1-0, 3/-1	0-0, 2/-1	ANA	0-0, 1/-1	UTAH	0-0, 1/-1	0-0, 0/0
FEB 27	VS. SA	0-0, 1/1	1-1, 2/1	0-0, 1/0	1-0, 1/1	DNP	UTAH	0-2, 2/1	0-0, 1/0
MAR 2	VS. ONT	0-1, 1/0	0-0, 1/-1	0-0, 1/0	0-1, 0/-1	DNP	UTAH	0-1, 2/-1	0-0, 1/0
MAR 4	@ STK	0-1, 0/0	0-0, 1/0	2-0, 5/1	0-1, 1/0	0-0, 2/-1	UTAH	0-0, 4/0	DNP
MAR 6	VS. CLE	0-0, 0/-1	0-0, 0/-1	1-0, 2/1	0-0, 4/-2	DNP	UTAH	0-0, 0/0	0-0, 0/0
MAR 9	@ ONT	0-0, 2/0	0-0, 2/0	0-0, 1/-2	0-0, 2/0	DNP	UTAH	0-0, 0/0	0-0, 0/0
MAR 10	@ BAK	0-1, 5/1	1-0, 4/1	0-0, 5/0	0-0, 1/-1	0-0, 2/0	UTAH	1-0, 4/-1	0-0, 0/0
MAR 13	VS. SA	0-0, 1/0	0-1, 4/1	1-0, 2/0	0-1, 2/0	0-0, 0/0	0-0, 1/0	1-0, 3/1	DNP
MAR 16	VS. MIL	0-0, 0/0	0-0, 0/0	0-0, 2/1	1-0, 4/1	0-1, 1/1	0-0, 2/0	0-0, 4/1	DNP
MAR 17	VS. BAK	DNP	0-1, 2/-2	0-1, 2/-2	1-0, 5/-4	0-0, 2/0	0-0, 2/-1	0-0, 3/1	DNP
MAR 24	@ CLE	DNP	1-0, 4/-2	0-0, 5/-2	0-1, 4/-2	0-0, 2/1	1-1, 5/1	0-0, 2/-1	DNP
MAR 25	@ CLE	DNP	0-1, 1/1	1-0, 4/1	0-1, 5/1	0-0, 2/0	0-0, 2/0	1-0, 2/0	DNP
MAR 28	VS. BAK	DNP	0-0, 1/0	0-0, 2/0	0-0, 4/0	0-0, 1/0	0-1, 1/0	0-1, 2/-2	DNP
MAR 30	VS. CLE	DNP	0-0, 4/1	0-1, 1/1	1-0, 2/1	0-0, 0/0	0-1, 3/1	0-1, 1/1	DNP
MAR 31	@ BAK	DNP	0-1, 2/-1	0-0, 3/-1	0-0, 3/-1	0-0, 2/-1	0-0, 3/0	0-0, 0/0	DNP
APRIL 4	-	0-0, 0/0	0-0, 2/0	0-0, 4/-1	0-0, 4/0	0-0, 2/-1	DNP	0-0, 3/-2	DNP
APRIL 6		0-1, 1/0	1-0, 3/-1	0-0, 0/0	1-0, 3/0	0-0, 1/-1	0-2, 5/0	0-0, 2/-1	0-0, 1/0
APRIL 7	VS. ONT		1-1, 4/0	0-0, 1/0	1-2, 6/-1	0-0, 1/0	0-0, 5/0	0-0, 3/0	DNP
	VS. TUC		0-0, 3/-2	0-0, 2/-1	0-0, 4/-3	0-0, 4/0	0-0, 2/0	0-0, 2/-1	DNP
APRIL 13		DNP	0-2, 1/0	0-0, 0/-1	0-0, 1/1	0-0, 1/0	0-0, 1/-1	1-0, 4/-1	DNP
	0 TUC	0-1, 1/-1	0-0, 1/-1	0-0, 0/0	2-1, 5/3	0-0, 1/-2	DNP	1-0, 4/1	DNP
APRIL 14									

DATE	OPP.	HULTS	SCHULTZ	NATTINEN	MEGNA	CARRICK	HOLZER	MELINDY	LIAMBAS
		#19	# 22	# 23	# 24	#25	#27	#28	# 32
OCT 7	@ TUC	1-1, 4/0	0-1, 0/0	DNP	ANA	1-0, 3/0	ANA	DNP	0-0, 0/-1
OCT 13	VS. TEX	0-0, 0/-1	0-0, 0/-1	0-0, 0/-1	ANA	0-0, 3/-1	ANA	UTAH	0-0, 1/-1
OCT 14	VS. TEX	0-0, 2/0	DNP	0-0, 1/0	ANA	0-1, 3/0	ANA	UTAH	1-0, 1/1
OCT 20	@ STK	DNP	0-0, 2/0	0-0, 1/0	ANA	0-0, 0/0	ANA	UTAH	DNP
OCT 21 OCT 25	@ STK VS. STK	0-0, 0/-1	0-1, 0/-2	0-0, 2/-1	ANA	0-0, 2/-2	ANA	UTAH UTAH	0-0, 0/0 DNP
OCT 25	@ TEX	1-0, 1/0 1-0, 1/0	0-0, 0/0 0-0, 1/0	0-0, 3/0 1-0, 1/0	ANA ANA	0-1, 1/-1 0-0, 3/0	ANA ANA	UTAH	0-1, 0/0
OCT 28	@ SA	0-0, 2/0	0-1, 0/0	1-0, 1/2	ANA	1-0, 7/0	ANA	0-0, 0/0	0-0, 0/0
NOV 3		0-0, 1/0	DNP	0-0, 2/0	ANA	0-0, 3/0	ANA	UTAH	0-0, 1/-1
NOV 4	@ ONT	0-1, 2/0	1-0, 1/1	0-0, 1/0	ANA	0-0, 3/0	ANA	UTAH	0-0, 2/-1
NOV 8		0-1, 1/-2	0-0, 0/-2	0-0, 0/-1	ANA	0-0, 0/0	ANA	DNP	0-1, 0/-1
NOV 10	VS. STK		0-0, 0/-1	1-0, 3/0	ANA	1-0, 3/1	ANA	0-0, 0/-1	0-0, 0/0
NOV 11		0-0, 0/-1	0-0, 1/-1	0-0, 0/-1	ANA	0-0, 1/-2	ANA	DNP	0-0, 0/-1
NOV 17 NOV 18	VS. TUC VS. TUC		0-0, 0/1	0-0, 2/0 0-0, 5/0	ANA ANA	0-2, 3/0 0-1, 1/1	ANA ANA	DNP DNP	1-1, 1/3 DNP
NOV 18	@ TUC	0-0, 3/1	0-0, 0/1 0-0, 0/0	0-0, 3/0	ANA	0-1, 1/1	ANA	DNP	ANA
NOV 22	-	0-0, 3/-2	DNP	0-0, 0/0	0-0, 3/-1	0-0, 2/-1	ANA	UTAH	ANA
NOV 26	@ SJ	0-0, 2/-3	DNP	1-1, 1/2	0-0, 2/1	0-1, 1/1	ANA	UTAH	ANA
DEC 1	@ ONT	0-0, 1/0	0-0, 0/0	0-0, 1/0	0-0, 1/0	0-1, 4/1	ANA	UTAH	ANA
DEC 5	@ MIL	0-0, 3/0	0-0, 1/1	0-1, 4/2	ANA	1-1, 2/1	ANA	UTAH	ANA
DEC 6	@ CHI	0-1, 0/1	0-0, 1/-2	0-0, 1/0	ANA	0-0, 0/0	ANA	UTAH	ANA
DEC 9	@ IA	0-1, 0/0	0-0, 1/-1	0-0, 2/0	ANA	0-0, 2/0	ANA	0-0, 2/-1	ANA
DEC 13		1-0(W), 2/0	DNP	DNP	0-0, 2/0	1-2(W), 4/1	ANA	0-0, 0/0	ANA
DEC 16		1-0, 4/-1	0-0, 0/0	0-0, 1/0	0-0, 0/1	0-1, 7/0	ANA	0-0, 0/0	ANA
DEC 22 DEC 23	VS. ONT @ ONT	0-0, 3/1 0-0, 2/-1	DNP DNP	0-0, 1/0 0-1, 0/0	0-0, 1/0 0-0, 1/-2	0-1, 1/1 0-0, 2/0	ANA ANA	0-0, 0/0 0-0, 0/-2	ANA ANA
DEC 23	VS. TUC	0-0, 3/0	DNP	0-0, 3/0	0-1, 2/-1	0-0, 3/-2	ANA	0-0, 0/-1	ANA
DEC 30	@ TEX	DNP	DNP	0-1, 3/1	0-0, 0/-2	0-0, 2/-2	ANA	DNP	ANA
DEC 31	@ SA	0-0, 1/0	DNP	DNP	0-0, 1/-2	0-1, 2/0	ANA	DNP	ANA
JAN 3	@ TEX	INJ	DNP	0-0, 0/-1	0-0, 3/1	0-0, 3/-1	ANA	DNP	ANA
JAN 5	VS. SJ	INJ	DNP	0-0, 2/0	0-0, 0/1	1-0, 2/0	ANA	DNP	ANA
JAN 6	VS. SJ	INJ	DNP	DNP	0-0, 3/0	1-0(W), 5/1	ANA	UTAH	ANA
JAN 10	VS. CHI	INJ	DNP	DNP	0-0, 0/1	1-0, 2/1	ANA	UTAH	ANA
JAN 13 JAN 15	VS. TUC @ TUC	INJ 0-1, 2/1	DNP 0-0, 0/-2	0-0, 1/0 DNP	0-0, 0/1 0-0, 0/-1	0-0, 3/1 INJ	ANA ANA	UTAH UTAH	ANA ANA
JAN 17	@ TUC	0-0, 0/-1	0-0, 0/1	0-0, 1/0	0-3, 4/2	0-1, 0/3	ANA	UTAH	ANA
JAN 19	VS. SJ	0-0, 1/0	DNP	0-1, 0/1	0-0, 1/0	0-0, 4/-2	ANA	UTAH	ANA
JAN 20	VS. SJ	DNP	0-0, 0/-1	DNP	0-0, 2/0	0-0, 1/-1	ANA	UTAH	ANA
JAN 26	@ BAK	UTAH	DNP	0-0, 0/0	0-0, 0/-1	0-0, 4/0	ANA	UTAH	ANA
JAN 27	@ BAK	UTAH	DNP	0-0, 0/-1	0-0, 1/0	0-0, 4/2	ANA	UTAH	ANA
FEB 3	VS. TUC	UTAH	DNP	0-0, 0/0	0-1, 2/1	1/0, 2/1	ANA	UTAH	SUSP
FEB 6	VS. IA	0-1, 1/0	DNP	DNP	1-1, 2/2	0-1, 3/1	ANA	UTAH	0-0, 1/-1
FEB 10	@SJ	DNP	DNP	0-0, 1/0	0-0, 0/-1	0-2, 2/2	ANA	UTAH	0-0, 0/0
FEB 11 FEB 14	@SJ	0-0, 1/0 1-0, 1/1	DNP 0-1, 1/4	0-0, 1/1 0-0, 1/0	0-0, 0/0 0-1, 1/0	0-0, 3/1 2-1, 4/2	ANA DNP	UTAH UTAH	0-0, 1/0 0-0, 1/0
FEB 17		0-0, 1/0	DNP	0-0, 0/0	0-0, 2/0	1-1, 2/2	0-1, 2/2	UTAH	0-0, 1/0
FEB 18	@ 0NT	1-0, 2/1	DNP	0-0, 2/-1	0-0, 1/-2	0-1, 1/-2	0-0, 1/-1	UTAH	0-0, 2/0
FEB 25	@ STK	0-0, 2/-3	DNP	0-0, 0/-1	0-0, 0/-1	0-1, 3/0	0-0, 0/0	UTAH	0-0, 0/0
FEB 27	VS. SA	0-0, 0/0	DNP	0-0, 0/0	0-0, 2/2	0-1, 1/1	0-0, 1/0	UTAH	0-0, 0/0
MAR 2		0-0, 2/0	DNP	0-0, 0/0	0-0, 3/1	1-1, 5/1	SUSP	UTAH	1-0, 2/1
MAR 4	@ STK	0-1, 3/1	DNP	0-0, 0/-1	0-1, 1/0	0-0, 3/0	0-1, 1/0	UTAH	0-0, 0/0
MAR 6	VS. CLE	0-1, 2/0	DNP	0-0, 2/0	0-0, 2/1	0-0, 2/0	0-0, 2/0	UTAH	0-0, 2/0
MAR 9 MAR 10	@ ONT @ BAK	0-0, 3/-2 0-1, 1/1	DNP DNP	0-0, 1/0 0-0, 0/0	0-0, 3/-1 0-0, 2/0	0-0, 2/0 0-0, 2/-1	0-0, 1/0 0-0, 3/-2	UTAH UTAH	0-0, 0/-1 0-0, 1/0
MAR 13	VS. SA	0-0, 1/0	DNP	0-0, 0/0	0-0, 2/0	0-1, 4/1	0-0, 2/1	UTAH	0-0, 2/0
	VS. MIL	0-0, 0/0	0-1, 1/2	0-1, 2/1	0-0, 1/0	0-0, 0/0	ANA	UTAH	1-0, 1/1
MAR 17	VS. BAK	0-0, 3/0	0-0, 0/-1	0-0, 0/0	1-0, 3/-1	0-1, 3/-1	ANA	UTAH	0-0, 1/0
	@ CLE	0-0, 0/0	0-0, 2/0	0-1, 1/1	0-0, 1/-1	0-0, 4/1	ANA	UTAH	0-0, 1/1
MAR 25	@ CLE	0-0, 1/0	0-0, 0/0	0-0, 1/0	0-1, 2/1	0-1, 3/0	ANA	UTAH	0-0, 0/0
MAR 28		1-0, 2/0	0-0, 0/-1	0-0, 1/0	0-0, 1/0	0-1, 4/-2	ANA	UTAH	0-0, 0/0
MAR 30			0-0, 0/1	0-0,0/0	0-0, 1/1	0-0, 0/1	ANA	UTAH	0-0, 1/0
MAR 31	@ BAK	0-0, 1/-1	0-0,0/0	0-0, 0/0 0-0, 1/-2	0-0, 1/-1	0-1, 1/0	ANA	UTAH	0-0, 0/-1
APRIL 4 APRIL 6		0-0, 0/-1 DNP	0-0, 0/-1 0-0, 1/0	0-0, 1/-2 DNP	0-0, 0/-1 0-0, 0/0	0-0, 1/0 0-0, 2/0	ANA ANA	UTAH UTAH	0-0, 2/-1 0-0, 0/-1
	VS. ONT		0-0, 1/0	DNP	0-0, 0/0	0-0, 2/0	ANA	UTAH	0-0, 4/0
		0-0, 3/0	0-0, 0/-1	DNP	0-0, 1/-1	0-0, 4/-2	ANA	UTAH	0-0, 0/0
APRIL 13		DNP	0-0, 1/0	DNP	0-0, 5/0	0-0, 1/-1	ANA	UTAH	0-0, 0/0
APRIL 14	4 @ TUC	0-0, 0/0	0-0, 0/-1	DNP	0-0, 0/-1	0-0, 1/-3	ANA	UTAH	0-0, 1/0
SKATERS: 0	OALS-ASSIST	IS (GAME WINNING),	SHOTS / (+/-)			G	OALIES: GOALS ALLO	WED/SHOTS, DECISI	DN, MINUTES PLAYED

DATE	OPP.	LARSSON	FORNEY	THOMAS	SHERWOOD	BOLL	BERRA	IRVING	BOYLE
		#34	#36	#38	# 39	#40	#1	# 31	# 33
OCT 7	@ TUC	0-1, 1/2		UTAH		ANA	ANA	DNP	6/36 W 60:00
OCT 13	VS. TEX	DNP		UTAH		ANA	ANA	DNP	2/23 L 58:22
0CT 14	VS. TEX	0-2, 1/1		UTAH		ANA	ANA	DNP	1/20 W 60:00
OCT 20	@ STK	0-0, 0/0		UTAH		ANA	ANA	0/14 ND 18:48	3/19 L 39:58
OCT 21 OCT 25	@ STK	1-0, 2/-1		UTAH		ANA	ANA	5/39 L 58:47	DNP
		INJ		UTAH		ANA	ANA	DNP	3/28 W 64:35
OCT 27 OCT 28	@ TEX @ SA	INJ INJ		UTAH UTAH		ANA	ANA ANA	1/1 ND 3:54 3/30 W 59:57	5/32 OTL 61:06 DNP
NOV 3	WS. ONT			UTAH		ANA	ANA	1/42 L 58:14	DNP
NOV 3	@ ONT	DNP		UTAH		ANA	3/41 W 65:00	DNP	DNP
NOV 8	VS. TEX			UTAH		ANA	ANA	DNP	6/35 L 60:00
NOV 10	VS. STK	DNP		0-0, 2/1		ANA	ANA	6/39 L 60:00	DNP
NOV 11	VS. ONT			0-0, 1/0		ANA	ANA	DNP	3/37 L 58:47
NOV 17	VS. TUC	0-0, 0/3		1-0(W), 2/3		ANA	ANA	DNP	3/34 W 60:00
NOV 18	VS. TUC			0-1, 2/1		ANA	ANA	DNP	2/38 W 65:00
NOV 22	@ TUC	0-0, 2/-2		DNP		ANA	ANA	DNP	5/37 L 60:00
NOV 24	VS. BAK			DNP		ANA	3/23 L 58:15	DNP	DNP
NOV 26	@ SJ	0-0, 0/0		0-0, 0/-3		ANA	5/39 L 60:00	DNP	DNP
DEC 1	@ ONT	INJ		0-0, 0/0		ANA	2/37 W 60:00	DNP	DNP
DEC 5	@ MIL	INJ		DNP		ANA	2/34 W 60:00	DNP	DNP
DEC 6	@ CHI	INJ		DNP		ANA	DNP	DNP	3/31 L 59:04
DEC 9	@ IA	INJ		DNP		ANA	3/21 W 61:27	DNP	DNP
DEC 13	VS. STK	INJ		UTAH		0-0, 0/0	2/9 ND 20:00	DNP	1/17 W 39:54
DEC 16	VS. STK	INJ		UTAH		0-0, 0/0	DNP	DNP	1/29 W 60:00
DEC 22	VS. ONT	INJ		UTAH		DNP	DNP	DNP	3/30 W 62:52
DEC 23	@ ONT	INJ		UTAH		DNP	3/30 W 60:00	DNP	DNP
DEC 27	VS. TUC	INJ		UTAH		DNP	4/34 L 60:00	DNP	DNP
DEC 30	@ TEX	0-1, 1/-1		UTAH		0-0, 1/1	DNP	DNP	3/36 W 60:00
DEC 31	@ SA	0-0, 0/1		UTAH		0-0, 0/-1	2/31 L 60:00	DNP	DNP
JAN 3	@ TEX	0-0, 1/1		UTAH		DNP	3/25 W 60:00	DNP	DNP
JAN 5	VS. SJ	0-0, 2/1		UTAH		1-0(W), 1/1	0/46 W 60:00	DNP	DNP
JAN 6	VS. SJ	0-0, 0/-1		UTAH		0-0, 1/-1	DNP	DNP	2/48 W 60:00
<b>JAN 10</b>	VS. CHI	0-0, 0/1		UTAH		0-1, 0/1	1/31 W 59:33	DNP	DNP
JAN 13	VS. TUC	0-1, 3/0		UTAH		ANA	3/29 L 58:23	DNP	DNP
JAN 15	@ TUC	0-0, 1/0		UTAH		ANA	DNP	DNP	4/29 L 58:07
JAN 17	@ TUC	0-0, 1/2		UTAH		ANA	3/37 W 60:00	DNP	DNP
JAN 19	VS. SJ	0-0, 0/1		UTAH		ANA	3/46 L 57:54	DNP	DNP
JAN 20	VS. SJ	0-0, 1/0		UTAH		ANA	DNP	DNP	2/33 L 58:22
JAN 26	@ BAK	0-0, 1/-1		UTAH		ANA	2/31 W 63:57	DNP	DNP
JAN 27	@ BAK	0-0, 1/-1		UTAH		ANA	DNP	DNP	2/36 W 60:00
FEB 3		0-0, 0/1		UTAH		0-0, 1/0	ANA	DNP	1/26 W 60:00
FEB 6	VS. IA	0-0, 2/2		UTAH		0-0, 1/0	ANA	DNP	1/33 W 60:00
FEB 10	@ SJ	0-0, 1/-1		UTAH		0-0, 0/-1	DNP	DNP	2/39 W 62:41
FEB 11	@ SJ	0-0, 0/0		UTAH		0-0, 1/1	1/34 W 60:00	DNP	DNP
FEB 14	VS. BAK			UTAH		0-0, 0/0	DNP	DNP	0/37 W 59:16
FEB 17	VS. ONT			UTAH		0-0, 0/0	DNP	DNP	2/55 W 60:00
FEB 18	@ ONT	0-0, 0/0		UTAH		0-1, 0/0	5/39 L 60:00	DNP	DNP
FEB 25	@ STK	0-0, 0/-2		UTAH		0-0, 0/0	ANA	DNP	4/33 L 57:34
FEB 27	VS. SA	0-1, 0/1		UTAH		DNP	0/26 W 60:00	DNP	DNP
MAR 2	VS. ONT			UTAH		DNP	4/45 W 60:32	DNP	DNP
MAR 4	@ STK	0-1, 1/1		UTAH		DNP	DNP	DNP	4/44 SOL 64:56
MAR 6		0-1,0/0		UTAH		DNP	2/34 OTL 60:03		DNP
MAR 9	@ ONT	0-0, 3/-1		UTAH		DNP	3/6 L 6:14	DNP	0/31 ND 52:09
MAR 10 MAR 13	@ BAK VS. SA	0-0, 0/1 0-0, 0/0		UTAH UTAH		DNP DNP	3/37 OTL 63:17 1/34 W 60:00	DNP	DNP DNP
MAR 13 MAR 16	VS. SA VS. MIL	0-0, 0/0 0-0, 0/1		UTAH		DNP	0/37 W 60:00	DNP	DNP
	VS. MIL VS. BAK			UTAH		DNP	0/5 ND 7:50	DNP	3/30 L 51:17
MAR 17 MAR 24		0-0, 2/-2 1-2, 1/0		UTAH	1-0, 2/0	DNP	3/33 W 62:57	DNP	DNP
MAR 24 MAR 25	@ CLE @ CLE	0-0, 0/1		UTAH	0-0, 0/0	DNP	5/33 W 02.57 DNP	DNP	1/28 W 60:00
	WS. BAK			UTAH	1-0, 6/-2	DNP	3/40 L 58:27	DNP	DNP
	VS. DAK VS. CLE			UTAH	0-0, 2/1	DNP	5/40 L 56.27 DNP	DNP	1/44 W 60:00
MAR 30 MAR 31	@ BAK	0-0, 2/1 0-0, 1/0		UTAH	0-0, 2/1	DNP	2/36 L 59:10	DNP	DNP
APRIL 4	-	INJ	0-0, 1/-2	UTAH	0-0, 2/0	DNP	ANA	DNP	4/33 L 60:00
APRIL 4		INJ	0-0, 1/-2	UTAH	0-0, 3/0	DNP	ANA	DNP	3/30 L 58:36
	VS. ONT		0-0, 0/0	UTAH	0-0/3/-1	DNP	ANA	DNP	2/30 W 60:00
	VS. TUC		DNP	DNP	0-0, 0/-3	DNP	3/35 L 58:31	DNP	DNP
APRIL 13		0-0, 0/0	DNP	0-0, 1/-1	0-0, 0/0	DNP	DNP	DNP	3/28 L 59:13
APRIL 14		0-1, 3/1	DNP	DNP	0-0, 3/-2	DNP	5/24 L 57:18	DNP	DNP
		TS (GAME WINNING)							ON MINIITES PLAYED

SKATERS: GOALS-ASSISTS (GAME WINNING), SHOTS / (+/-)

GOALIES: GOALS ALLOWED/SHOTS, DECISION, MINUTES PLAYED


DATE	TRANSACTION
Sept. 23, 2017	Anaheim Ducks assigned RW Stu Bickel, C Alex Dostie, LW Nic Kerdiles, C Julius Nattinen, RW Austin Ortega,
	LW Kevin Roy, RW Zach Saar, RW Deven Sideroff, C Tyler Soy, D Jeff Schultz, D Keaton Thompson and G Angus
	Redmond to San Diego.
Sept. 28, 2017	Anaheim Ducks assigned C Sam Carrick, D, Brian Cooper, C Mitch Hults, LW Mike Liambas, D Steve Oleksy, D
	Marcus Pettersson, RW Scott Sabourin, RW Corey Tropp and D Andy Welinski to San Diego.
Sept. 29, 2017	Released D Nelson Armstrong, LW Grant Besse, D Justin Hamonic, LW Erik Higby, D Mitch Jones, C Brad Navin
0000012012011	and D Taylor Richart from their professional tryouts.
Sept. 30, 2017	Anaheim Ducks recalled RW Scott Sabourin, assigned G Kevin Boyle to San Diego.
Oct. 2, 2017	Anaheim Ducks assigned D Jacob Larsson, C Kalle Kossila, LW Giovanni Fiore and RW Scott Sabourin to San Diego.
000.2/2011	Assigned G Kevin Carr and D Bobby Shea to Utah (ECHL).
Oct. 5, 2017	wAnaheim Ducks recalled LW Giovanni Fiore from San Diego.
Oct. 9, 2017	Ducks traded G Dustin Tokarski to Philadelphia in exchange for future considerations. Acquired G Leland Irving from
	Lehigh Valley for future considerations.
Oct. 11, 2017	Assigned D <b>James Melindy</b> to Utah (ECHL).
Oct. 12, 2017	Assigned G Angus Redmond to Utah (ECHL).
Oct. 13, 2017	Anaheim Ducks recalled LW Nic Kerdiles and reassigned LW Giovanni Fiore to San Diego.
Oct. 18, 2017	Anaheim Ducks reassigned LW Nic Kerdiles to San Diego.
Oct. 23, 2017	Anaheim Ducks recalled C Kalle Kossila from San Diego.
Oct. 26, 2017	Anaheim Ducks recalled D Steve Oleksy from San Diego. Recalled D James Melindy from Utah (ECHL).
Oct. 28, 2017	Anaheim Ducks reassigned C Kalle Kossila and D Steve Oleksy to San Diego. Recalled LW Greger Hanson from Utah
000.20,2011	(ECHL).
Oct. 31, 2017	Anaheim Ducks recalled C Kalle Kossila from San Diego.
Nov. 3, 2017	Reassigned D James Melindy to Utah (ECHL).
Nov. 4, 2017	Anaheim Ducks assigned G Reto Berra to San Diego.
Nov. 7, 2017	Recalled D James Melindy from Utah (ECHL).
Nov. 9, 2017	Anaheim Ducks recalled G <b>Reto Berra</b> and LW <b>Kevin Roy</b> from San Diego.
Nov. 10, 2017	Recalled RW Kyle Thomas from Utah (ECHL).
Nov. 17, 2017	Signed C Ryan White to a professional tryout (PTO). Toronto Maple Leafs loaned C Eric Fehr to San Diego. Assigned
	LW Greger Hanson to Utah (ECHL).
Nov. 18, 2017	Anaheim Ducks reassigned C Kalle Kossila to San Diego.
Nov. 19, 2017	Anaheim Ducks recalled LW Mike Liambas from San Diego.
Nov. 24, 2017	Anaheim Ducks reassigned G Reto Berra and D Jaycob Megna to San Diego. Reassigned D James Melindy to Utah
	(ECHL).
Nov. 25, 2017	Anaheim Ducks recalled C Kalle Kossila from San Diego.
Dec. 4, 2017	Anaheim Ducks reassigned C Kalle Kossila to San Diego.
Dec. 5, 2017	Anaheim Ducks recalled D Jaycob Megna from San Diego.
Dec. 8, 2017	Traded RW Spencer Abbott to Binghamton in exchange for future considerations.
Dec. 11, 2017	Anaheim Ducks recalled D Andy Welinski from San Diego and assigned RW Jared Boll, D Jaycob Megna and LW
	Kevin Roy to San Diego.
Dec. 12, 2017	Anaheim Ducks recalled LW Kevin Roy from San Diego. Assigned RW Kyle Thomas to Utah (ECHL).
Dec. 20, 2017	Anaheim Ducks assigned C Joseph Blandisi to San Diego.
Dec. 29, 2017	Anaheim Ducks assigned C Dennis Rasmussen to San Diego.
Dec. 30, 2017	Anaheim Ducks assigned D Andy Welinski to San Diego. Released LW Jordan Samuels-Thomas from his SPC.
Jan. 1, 2018	Released LW Greger Hanson from his SPC.
Jan. 6, 2018	Assigned RW Austin Ortega and D James Melindy to Utah (ECHL).
Jan. 9, 2018	Anaheim Ducks assigned LW Ondrej Kase and LW Kevin Roy to San Diego.
Jan. 12, 2018	Anaheim Ducks recalled RW Ondrej Kase and RW Jared Boll from San Diego.
Jan. 26, 2018	Assigned C Mitch Hults to Utah (ECHL).
Feb. 1, 2018	Anaheim Ducks recalled G Reto Berra and reassigned RW Jared Boll to San Diego.
Feb. 2, 2018	Anaheim Ducks assigned LW Mike Liambas to San Diego. Assigned LW Alex Dostie to Utah (ECHL).
Feb. 4, 2018	Recalled C Mitch Hults from Utah (ECHL).
Feb. 6, 2018	Anaheim Ducks recalled LW Nic Kerdiles from San Diego.
Feb. 8, 2018	Released RW Ryan White from a professional tryout (PTO).
Feb. 9, 2018	Anaheim Ducks reassigned G Reto Berra and LW Nic Kerdiles to San Diego.
Feb. 13, 2018	Anaheim Ducks recalled D Marcus Pettersson from San Diego. Recalled LW Alex Dostie from Utah (ECHL).
Feb. 14, 2018	Anaheim Ducks assigned D Korbinian Holzer to San Diego.
Feb. 20, 2018	Toronto Maple Leafs traded C <b>Eric Fehr</b> to San Jose, ending loan to San Diego.

DATE	TRANSACTION
Feb. 21, 2018	Anaheim Ducks recalled G Reto Berra from San Diego.
Feb. 24, 2018	Anaheim Ducks recalled C Kalle Kossila from San Diego.
Feb. 27, 2018	Anaheim Ducks reassigned C Kalle Kossila and G Reto Berra to San Diego.
Mar. 13, 2018	Recalled RW Austin Ortega from Utah (ECHL).
Mar. 14, 2018	Signed D Chris Forney to an amateur tryout agreement (ATO).
Mar. 20, 2018	Anaheim Ducks recalled D <b>Andy Welinski</b> . Anaheim Ducks signed C <b>Kiefer Sherwood</b> to a two-year entry-level contract. Signed Sherwood to an amateur tryout agreement (ATO).
Apr. 3, 2018	Anaheim Ducks recalled G Reto Berra from San Diego.
Apr. 7, 2018	Anaheim Ducks signed G Olle Eriksson Ek to a three-year entry-level contract.
Apr. 9, 2018	San Diego recalled RW Kyle Thomas from Utah (ECHL).

Apr. 11, 2018 Anaheim Ducks reassigned G Reto Berra to San Diego.



### 2016-17 SAN DIEGO GULLS



BACK ROW: Shea Theodore, Nick Tarnasky, Antoine Laganiere, Jordan Samuels-Thomas, Stu Bickel, Scott Sabourin, Max Gortz, Nick Sorensen, Zac Larraza, Mitch Hults MIDDLE ROW: Alf Tejada, Ryan Tall, Matt Brayfield, Tyler Morley, Kalle Kossila, Andy Welinski, Emerson Etem, Sam Carrick, Corey Tropp, SpencerAbbott, Kyle MacKinnon, Nic Kerdiles, Keaton Thompson, Austin Ortega, Brian Cooper, Kevin Roy, Colin Reddin, Chris Martin, Ian Burns FRONT ROW: Kevin Boyle, J.F. Labbe, Brett Ferguson, Marty Wilford, Dallas Eakins, Jaycob Megna, Nate Guenin, Jeff Schultz, Bob Ferguson, Matt Savant, Jillian Reddin, Jeff Goduti, Dustin Tokarski, Matt Hackett

# **POSTSEASON NOTES** IN PLAYOFF SECTION

#### THE 2016-17 SEASON

The San Diego Gulls finished the 2016-17 season with a 43-20-3-2 record and 91 points, good for second in the Western Conference and Pacific Division, and third in the AHL. It marked the second consecutive season The Gulls climbed six spots in the Pacific Division to finish second after falling to last in the division on Nov. 10, .500 percentage points behind then-leader Tucson (.830 Tucson win % to .330 win % San Diego). After the holiday break, San Diego sat 11 points behind thendivision leader Stockton, surpassing four teams (Stockton, Tucson, Ontario and Texas) and earning the joint-most points in the league since Dec. 26 (68 points, also Chicago) despite playing three fewer games than the Wolves.

#### STRONG FINISH

The Gulls closed out the 2016-17 on a three-game win streak, posted a 9-5-0-0 record in their final 14 games and a 15-6-1-0 mark in the last 22 games overall. Dating back to the midway point of the season, San Diego recorded wins in 25 of their last 34 contests (25-8-1-0) and 32 of the last 43 overall (32-9-1-1). San Diego also earned standings points in 20 of the last 28 (18-8-1-0), as well as points in 36 of 45 contests since Dec. 26 (32-9-2-2).

#### AT HOME STRENGTH

San Diego's 23-9-1-1 record and 48 points at Valley View Casino Center ranked fourth in the Western Conference and sixth in the AHL. The Gulls outscored opponents by a 122-88 margin on home ice and boasted the fifth-best home power-play in the AHL with a 23.7% success rate. Additionally, San Diego won nine of its final 11 games at Valley View Casino Center to close out the regular season and posted a 15-3-0 record on home ice dating back to Jan. 7.

### **ROAD WARRIORS**

San Diego won 20 road games to lead the Pacific Division in wins away from home, and the club ranked tied for third in the Western Conference with a .632 road win percentage (20-11-2-1) and allowed the second-fewest road goals against in the AHL (90). The Gulls set a club record 10-game road standings point streak (9-0-0-1) from Dec. 29 to Feb. 7 (19 of a possible 20 points), surpassing the previous mark of seven consecutive road wins set from Feb. 12 to Mar. 19, 2016. The Gulls won 12 consecutive road games outside of California to conclude their 2016-17 out-of-state schedule with wins over Tucson (5), Texas (2), San Antonio (2), Rockford (1) and Iowa (1). The only two losses (one regulation, one overtime) outside of California came in Canada at Manitoba on Oct. 28-29.

### NIFTY 50

Throughout the 2016-17 regular season, 50 different players appeared in a game for San Diego, tied for the most players to appear in a game for a single team this season (also San Antonio). Of the 50 players, 14 were rookies that contributed 70-134=204 points in a combined 403 games (70 goals were 32% of team's 221 goals).

### ON THE LEADERBOARD

The Gulls ranked seventh among AHL teams in goals scored per game (3.25) and goals against per game (2.62), allowed the third-fewest goals in the league (178), and ranked fifth in shots for per game (32.4). San Diego also boasted the eighth-best power-play in the AHL (20.1%) and the seventh-best road penalty-kill at 83.1%.

### LEADING SITUATIONS

When leading after the first period the Gulls posted a 28-0-1 record and a 31-1-2 mark when leading after two periods. San Diego also earned a 28-2-2-1 mark when scoring the game's first goal, ranking second in the AHL in win percentage when scoring first (.894). The club also had a 39-6-1-1 record when scoring three goals or more in a game.

### SEASON STREAKS

San Diego set a club record 12-game point streak from Jan. 7 to Feb. 7 (11-0-1-0), the Gulls' longest standings point streak in franchise history, surpassing an 11-game point streak from Feb. 19 to Mar. 16, 2016 (9-0-1-1). The Gulls won a franchisebest eight consecutive games from Nov. 11 to Dec. 2 (8-0-0), the longest winning streak in club history (previous: four games, set three times in 2015-16; last: Mar. 8-16, 2016) and tied for the second longest win streak in the AHL this season. San Diego had three win streaks of five games or more this season: 8 games; Nov. 11-Dec. 2, 6 games; Jan. 25-Feb. 7 and 5 games; Jan.7-20. San Diego also won a club record seven consecutive home games from Feb. 24 to Mar. 22, surpassing the previous record of six set on three previous occasions (Jan. 7 to Feb. 14, Nov. 11 to Dec. 6, 2016 and Oct. 10 to Nov. 11, 2015). San Diego's 10-game road point streak from Dec. 29 to Feb. 7 was also tied for the secondlongest in the AHL.

### **DEFENSIVE PRESENCE**

The Gulls allowed 178 goals, the third-fewest goals against in the AHL, and allowed the second-fewest road goals in the league (90). The club boasted the seventh-best goals-against per game in the league (2.62) and allowed the second-fewest first period goals in the AHL (48), along with the fourth-fewest second period goals (59). San Diego allowed two goals or fewer in 22 of its final 38 games (84 goals, 2.21 GAA) and allowed three goals or fewer in 50 of their final 60 contests (141 goals, 2.35 GAA).

### NET GAINS

Jhonas Enroth (16-5-0) led all AHL goaltenders with a 1.91 GAA and .931 SV% (minimum 21 games). He posted a 14-4-0 record with two shutouts, a 1.73 GAA and .936 SV% in 18 games with San Diego after being acquired by the Anaheim Ducks from Toronto on Jan. 10. Enroth finished the season with a 9-2-0 road record with a 1.63 GAA and .939 SV% in 11 starts away from home. Dustin Tokarski (17-8-1) started the season winning his first six home starts from Oct. 14-Dec. 6 (6-0-0) and finished with a 10-3-1 record at Valley View Casino Center this season. Tokarski posted a 7-2-0 record with one shutout, a 2.63 GAA and .903 SV% in his last 10 appearances to close out the regular season. Kevin Boyle earned a 10-3-3 record in his last 16 AHL games with one shutout, a 2.14 GAA, a .927 SV%, ranking tied for fourth among AHL rookie goaltenders in GAA and SV%s (minimum 19 games).

### **RECORD SETTER**

Corey Tropp led the Gulls in scoring (21-33=54), goals (21) and PPG (11), and ranked second in assists (33). Tropp set the club record for goals in a single season on Mar. 18 at San Antonio with his 21st of the season, surpassing Chris Mueller's 20 goals in 2015-16, and also became the third player in club history to record 50 points in a season, joining 2015-16 Gulls leaders Mueller (20-37=57) and Brandon Montour (12-45=57). Tropp finished the campaign with eight goals in his last 18 games (8-6=14), points in 9-8=17 his last 20 games, 13-15=28 points over his last 31 games and 33 points in the last 38 games overall (15-18=33).

### STEADY MEGS

Jaycob Megna led the AHL with a +34 rating this season and ranked second among active Gulls defensemen in goals (5), assists (22) and points (27). Megna set career highs in all of those categories, surpassing last year's previous career high of 0-12=12 points. Over his last 41 games he earned 5-19=24 points and also earned a plus or even rating in 31 of his final 35 games (+30). The 24-year-old also ranked second in the league in shorthanded points (5) and assists (4).

### ANAHEIM CONNECTION

Nineteen (19) players that appeared in a game with San Diego in 2016-17 also appeared in a game with the Anaheim Ducks in the National Hockey League (NHL). Players that appeared with the Gulls this season scored 28-42=70 points in 368 NHL games this season. In addition, eight Gulls players made their NHL debut with Anaheim this season (Joseph Cramarossa, Ondrej Kase, Nic Kerdiles, Kalle Kossila, Jacob Larsson, Jaycob Megna, Brandon Montour, Nick Sorensen) and four scored their first NHL goal with the Ducks (Cramarossa, Kase, Stefan Noesen, Montour).



								* =	OVERT	IMF ** = 9	SHOOTOUT, + =	SFLLOUT
#	DATE	TEAM	W-L-OT	RECORD	GF-GA	SCORERS	W GOAL		PK	SF-SA	W-L GLTDR.	
1	10/14/2016	Tucson Roadrunners	W	1-0-0-0	5-3	12,18,14p,28p,28	28	2-6		43-32	39/35	10,727
2	10/15/2016	Ontario Reign	L	1-1-0-0	0-2		17	0-6	4-6	36-27	31/1	7,017
3	10/22/2016	Texas Stars	W	2-1-0-0	5-4	9p,26,29,28,2	2	1-5	2-4	38-29	39/30	8,391
4	10/26/2016	Stockton Heat	L	2-2-0-0	5-7	13p,13p,5,12,26	18	2-5	1-2	37-28	31 / 32	5,634
5	10/28/2016	@ Manitoba Moose	OTL*	2-2-10	2-3	11,12p	24	1-3	3-4	29-30	1/33	4,718
6	10/29/2016	@ Manitoba Moose	L	2-3-1-0	4-5	15,16,29,3	13	0-4	3-3	41-27	31 / 39	4,148
7	11/04/2016	@ Stockton Heat	L	2-4-1-0	1-6	20	17	1-9	6-7	23-32	32/39	4,101
8	11/05/2016	@ Stockton Heat	L	2-5-1-0	3-7	9,9,37	26	0-4		28-30	30/31	5,052
9	11/11/2016	Manitoba Moose	W	3-5-1-0	3-2	42,9,26p	26	1-5		37-23	39/1	10,044
10	11/12/2016	Manitoba Moose	W	4-5-1-0	6-3	29,26,42s,12p,37,9p	12	2-6		34-42	31/31	11.024
11	11/18/2016	San Jose Barracuda	W**	5-5-1-0	3-2	2,13	11	0-2		37-24	39/1	8,077
12	11/19/2016	San Jose Barracuda	W	6-5-1-0	4-0	37,12,43,14p	37	1-1		25-37	31/1	7,931
13	11/26/2016	@ Bakersfield Condors	W* W	7-5-1-0	3-2	16,9,12p	12	1-3		41-36	39/34	7,855
14 15	11/27/2016 11/30/2016	@ Ontario Reign	W	8-5-1-0 9-5-1-0	4-3 5-1	34,9,28,14	14 9	0-3 2-4		23-27 29-20	39 / 36 39 / 33	8,380
15	12/02/2016	Tucson Roadrunners @ Stockton Heat	w W**	9-5-1-0 10-5-1-0	3-2	15,9p,28,14p 43,11s	9 16	2-4 0-2		32-43	39/33	5,555 4,336
17	12/03/2016	@ Stockton Heat	L	10-6-1-0	0-4	40,113	18	0-4		37-39	39/32	4,842
18	12/06/2016	Bakersfield	W*	11-6-1-0	4-3	14,26p,11,21	21	1-3		24-32	39/33	5,556
19	12/10/2016	@ San Jose	L	11-7-1-0	0-3	14,200,11,21	72	0-5	1-1	15-34	1/39	4,152
20	12/11/2016	@ San Jose	L	11-8-1-0	0-3		60	0-3		26-43	1/33	4,322
21	12/13/2016	Ontario Reign	L	11-9-1-0		21s,16	16	0-1		20-32	39/1	6,112
22	12/16/2016	Stockton Heat	L	11-10-1-0	3-5	9,24s,34	32	0-7	5-7	47-25	32/39	8,091
23	12/17/2016	Stockton Heat	L	11-11-1-0	1-3	4	18	0-4	2-3	49-25	32/33	9,440
24	12/26/2016	Tucson Roadrunners	SOL**	11-11-1-1	4-5	24,18s,9,26	19	1-6	3-5	27-28	35/39	7,521
25	12/27/2016	Ontario Reign	OTL*	11-11-2-1	1-2	26p	6	1-6	4-5	39-28	31 / 33	8,717
26	12/29/2016	@ Texas Stars	W	12-11-2-1	4-0	3,11,42s,14	3	0-1	3-3	28-22	33 / 35	6,538
27	12/31/2016	@ Texas Stars	W	13-11-2-1	3-1	21,11p,4p	11	2-7		23-38	33 / 33	4,569
28	01/06/2017	San Antonio Rampage	L	13-12-2-1		5,42,28,27p	10	1-3		39-23	30/33	9,044
29	01/07/2017	San Antonio Rampage	W	14-12-2-1		29,11,12p	12	1-5		29-28	33 / 40	8,634
30	01/11/2017	Stockton Heat	W	15-12-2-1		34p,26,12p,18s,14	18	2-9		38-22	33/32	6,026
31	01/13/2017	@ Rockford Ice Hogs	W*	16-12-2-1		26,16,26	26	0-1		33-34	33/35	3,727
32	01/16/2017	@ lowa Wild	W W	17-12-2-1		28,28p,26	28	1-3		32-23	1/34	4,248
33 34	01/20/2017	San Jose Barracuda	w SOL**	18-12-2-1 18-12-2-2		42,15,16p,14,14	15 22	1-6 0-4		35-31 32-29	1/1	12,920+
34 35	01/22/2017 01/25/2017	@ Ontario Reign @ Tucson Roadrunners	SUL** W	10-12-2-2		37,12 12,15,28,19,12,23,42s,6	15	0-4		32-29	33 / 1 1 / 35	8,523 2,437
36	01/27/2017	@ Tucson Roadrunners	W	20-12-2-2		21,21p	21	1-3		39-26	1/33	5,102
37	01/28/2017	@ Tucson Roadrunners	w	21-12-2-2		21p,28p,12	21	2-5		30-22	1/33	6,521
38	02/03/2017	@ Ontario Reign	W*	22-12-2-2		42,17,9,26	26	0-2		30-22	1/31	9,491
39	02/04/2017	Ontario Reign	w	23-12-2-2		28p,28	28	1-6		29-25	1/1	12,275
40	02/07/2017	@ Bakersfield	W	24-12-2-2		28p,14p,28,18	28	1-5		36-20	1/34	3,383
41	02/08/2017	@ San Jose	L	24-13-2-2		21s	53	0-1	1-1	39-28	1/1	3,954
42	02/10/2017	@ Ontario	W	25-13-2-2	4-1	10,24,42,18	24	0-2	0-1	38-27	1/1	8,858
43	02/12/2017	Bakersfield Condors	W	26-13-2-2	2 4-0	16p,28p,42,21	16	2-7	4-4	45-22	39/34	9,827
44	02/14/2017	Iowa Wild	W	27-13-2-2	5-1	42,3p,24,15,23p	3	2-4	1-1	39-21	1/34	6,764
45	02/17/2017	@ Bakersfield Condors	W	28-13-2-2	2 3-2	27p,21p,17	17	2-3	2-2	24-26	39 / 1	5,308
46	02/18/2017	Tucson Roadrunners	L	28-14-2-2		17,17	20	0-5		38-26	33 / 1	12,920+
47	02/24/2017	Texas Stars	W	29-14-2-2		12p,21,9p,28p,16,21s	9	3-5		31-27	39/33	10,216
48	02/25/2017	Rockford Ice Hogs	W	30-14-2-2		26,24,23	23	0-5		31-32	33 / 30	10,077
49	02/28/2017	@ Tucson Roadrunners	W	31-14-2-2		28,12p,42,15,14	15	1-4		29-19	39/33	2,610
50	03/03/2017	Tucson Roadrunners	W	32-14-2-2		4,16,6,14	16	1-5		36-28	33/30	8,755
51 52	03/05/2017	@ San Jose Barracuda	OTL* W*	32-14-3-2		12p,27,25	65	1-4		29-29	1/33 33/33	3,916
52 53	03/08/2017 03/10/2017	San Jose Barracuda Tucson Roadrunners	W^	33-14-3-2 34-14-3-2		16p,28p,25,12,28,17p,23	23 25	3-7 2-5		38-34 35-40	33/33 33/33	5,842 12,006
53 54	03/10/2017	@ San Jose Barracuda	L	34-14-3-2		12p,25p	25 65	2-5 0-5		26-25	33/33 1/33	4,394
55	03/12/2017	Stockton Heat	W	35-15-3-2		19,12,12p	12	1-3		33-36	39/39	4,394 5,567
56	03/17/2017	@ San Antonio Rampage	W*	36-15-3-2		28,9	9	0-3		30-27	39/39	7,033
57	03/18/2017		W**	37-15-3-2		19p,12p,11	11	2-5		37-32	33/30	9,846
58		San Jose Barracuda	W	38-15-3-2		6,27p,27,15,14	27	1-4		27-37	39/1	6,555
59	03/24/2017	@ Bakersfield Condors	Ľ	38-16-3-2		13	18	0-4		31-17	1/39	5,536
60	03/25/2017	Bakersfield Condors	L	38-17-3-2		17	17	0-2		45-29	1/33	12,449
61	03/31/2017	@ Tucson Roadrunners	W	39-17-3-2		19,7,9,3,42,14,3,3	9	0-0		32-26	1/30	4,741
62	04/01/2017	Tucson Roadrunners	W	40-17-3-2		17,13,11,11	13	0-5		41-31	1/33	6,022
63	04/05/2017	@ Stockton Heat	L	40-18-3-2	2 3-5	36,15,14p	17	1-2	4-5	19-33	39/1	2,717
64	04/07/2017	Ontario Reign	L	40-19-3-2	2 0-4		25	0-3	5-7	30-32	1/1	12,071
65	04/08/2017	@ Ontario Reign	L	40-20-3-2		36	8	0-5		28-27	1/39	9,491
66	04/12/2017	Bakersfield Condors	W	41-20-3-2		4,16,9,28,23	16	0-0		25-36	1/34	7,271
67	04/14/2017	@ Ontario Reign	W**	42-20-3-2		34,36,15	36	0-2		16-35	39/37	9,491
68	04/15/2017	Ontario Reign	W	43-20-3-2	2 5-3	9,13p,37,6,36p	6	2-5	4-6	33-22	1/1	12,920+

### 2015-16 SAN DIEGO GULLS



BACK ROW (L-R): Stefan Noesen, Andy Welisnki, Shea Theodore, Shane O'Brien, Antoine Laganiere, Stu Bickel, Jaycob Megna, Andrew O'Brien, Martin Gernat, Tim Jackman, Nick Ritchie, Brandon Montour, Nic Kerdiles MIDDLE ROW: Chris Martin, Colin Reddin, Ian Burns, Brian Cooper, Kyle MacKinnon, Harry Zolnierczyk, Michael Sgarbossa, Corey Tropp, Matt Bailey, Joseph Cramarossa, Kenny Ryan, Ondrej Kase, Kalle Kossila, Tyler Morley, Matt Brayfield, Ben Calkins FRONT ROW: Matt Hackett, Sudarshan Maharaj, Brett Ferguson, Marty Wilford, Dallas Eakins, Chris Mueller, Joe Piskula, Brian McGrattan, Bob Ferguson, Jillian Reddin, Jeff Goduti, Ari Segal, Dustin Tokarski, Ryan Faragher

## **POSTSEASON NOTES** IN PLAYOFF SECTION

#### THE 2016-17 SEASON

San Diego Gulls completed the 2015-16 inaugural season with a record of 39-23-4-2, earning second place in the newly-created Pacific Division and fifth in the Western Conference. The Gulls won their first-ever AHL game with a 4-2 victory over the Grand Rapids on Oct. 10, 2015 Griffins in front of a sellout crowd (12,920) at Valley View Casino Center.

San Diego went 6-2-2-0 in the last 10 games and 16-3-3-1 in the past 23 games, clinching their first-ever spot in the postseason on April 6, 2016. The Gulls made their first appearance in the Calder Cup Playoffs on April 21, 2016 at the Texas Stars and won their first playoff series three-games-to-one with a 6-2 victory over the Stars on April 29, 2016. San Diego advanced to the Pacific Division Finals, eventually falling to the Ontario Reign four-games-to-one.

#### THE TURNSTILE

In the inaugural season, San Diego ranked second among league leaders in average attendance (8,675), bringing nearly 300,000 fans to watch Gulls hockey at Valley View Casino Center. In hockey's return to San Diego Opening Night as the team hosted Grand Rapids, Gulls fans packed the Valley View Casino Center with a sellout crowd of 12,920.

#### LEADING THE WAY

Veteran center Chris Mueller (20-37=57) and rookie defensemen Brandon Montour (12-45=57) co-led the club in scoring during the club's inaugural season, while defenseman Jaycob Megna paced all skaters with a +23 rating. Montour also led the team in appearances, playing the full 68-game schedule.

### ALL-LEAGUE

Montour was named both to the AHL All-Rookie Team and as an AHL First Team All-Star defenseman, and was ranked tied for 12th in the AHL in total scoring and tied for third in the league in assists (45), while he co-led in power play assists (24) and ranked second in power play points (30). The rookie blueliner ranked third among league rookies in scoring while pacing the group in assists.

### **ROOKIE ALL-STARS**

Rookie's Montour and Nick Ritchie participated in the 2016 AHL All-Star Challenge in Syracuse, N.Y. Representing the Pacific Division team, Ritchie netted a pair of goals (2-0=2) and Montour added an emptynet goal (1-0=1) during the three mini-games played against the other three divisional All-Star teams. The Pacific Division went 1-2 in their three contests, falling short of the championship round. Montour (6-26=32) and Ritchie (15-11=26) led the Gulls in scoring at the All-Star break.

### **ROTATING ROSTER**

There were 14 different players who saw the ice for both the Ducks and the Gulls during the 2015-16 season and nine players who dressed for San Diego on Opening Night made appearances with the big club. Anaheim Ducks first round draft picks Shea Theodore (2013) and Ritchie (2014) both made their NHL debuts after successful starts in San Diego. Theodore added 9-28=37 points in 50 games with San Diego in addition to his 3-5=8 points with a +7 rating in 19 games with Anaheim. Ritchie notched 16-14=30 points in just 38 AHL games and collected 2-2=4 points with 37 PIM in 33 games with the Ducks.

### **STAR NETMINDER**

San Diego's Opening Night goaltender, John Gibson, posted the Gulls' first-ever shutout with 23 saves in a 3-0 win Oct. 23 at San Jose. Gibson appeared in 13 contests with San Diego before his eventual recall to Anaheim where he went on to be named an NHL All-Star and claim the William M. Jennings Trophy along with Frederik Andersen as the NHL's goaltenders who play a minimum of 25 games for the club allowing the fewest goals. Gibson appeared in 40 games with Anaheim ranking second in the NHL with a 2.07 goals-against average, and paced all rookie netminders with four shutouts and co-led rookies in wins (21).

### LEADING SITUATIONS

When the San Diego Gulls scored the game's first goal, they were 28-1-2-1 on the season (.922 points percentage). San Diego had not lost in regulation all season when scoring first, until Ontario's 4-2 win over the Gulls during the season's final weekend. When leading after the first period, the Gulls went 18-2-0-1 on the season. That trend was even more pronounced after two periods where San Diego posted a 31-0-0-0 record when leading after 40 minutes. San Diego was the only team in the AHL to finish with a perfect record when leading after two periods.



### 2015-16 GAME-BY-GAME

									SD/OPP	POWER PLAY	
GM	DAY	DATE	OPPONENT	SCORE	RECORD	PT	SD GOALIE	GW GOAL	SHOTS	SD/OPP	ATTD
1	Sat.	Oct. 10	vs. Grand Rapids	4-2 W	1-0-0-0	2					12,920
2	Fri.	Oct. 16	vs. Bakersfield	6-5 W	2-0-0-0	4	Gibson (W)	Kase	41/39	0-2/2-2	8,788
3 4	Wed. Fri.	Oct. 21 Oct. 23	@ San Jose	3-2 W 3-0 W	3-0-0-0	6 8	Gibson (W)	Ritchie	32/27	2-5/0-2	3,027
4 5	Sat.	Oct. 23	@ San Jose @ Bakersfield	0-3 L	4-0-0-0 4-1-0-0	о 8	Gibson (W) Hackett (L)	Wagner	34/23 24/21	1-3/0-5 0-6/1-9	3,156 4,787
6	Fri.	Oct. 24	vs. Stockton	3-2 W	5-1-0-0	10	Gibson/ Hackett (W)	Sgarbossa	27/33	2-4/0-7	7,152
7	Sat.	Oct. 31	vs. Stockton	3-2 W	6-1-0-0	12	Hackett (W)	Friberg	36/36	1-4/1-6	5,015
8	Tue.	Nov. 3	vs. San Antonio	3-2 W	7-1-0-0	14	Gibson (W)	Ritchie	37/33	1-4/0-5	5,378
9	Thur.	Nov. 5	@ Ontario	1-4 L	7-2-0-0	14	Gibson (L)		21/25	0-5/2-4	6,212
10	Sat.	Nov. 7	@ San Jose	3-2 W	8-2-0-0	16	Gibson (W)	Cramarossa	28/33	0-2/0-3	4,053
11		Nov. 11	vs. Bakersfield	6-1 W	9-2-0-0	18	Gibson (W)	Montour	23/31	3-3/0-8	6,642
12 13	Fri. Sat.	Nov. 13 Nov. 14	vs. San Jose vs. San Jose	3-4 SOL 3-4 L	. 9-2-0-1 9-3-0-1	19 19	Gibson (L)		30/30	2-7/1-5	10,010 11,396
13		Nov. 14	@ Stockton	0-4 L	9-3-0-1 9-4-0-1	19	Hackett (L) Gibson (L)		35/26 21/40	1-4/1-3 0-3/0-4	3,113
14	Fri.	Nov. 10	@ Grand Rapids	4-7 L	9-4-0-1	19	Gibson (L)		35/40	2-5/4-9	8,240
16	Sat.	Nov. 21	@ Milwaukee	1-3 L	9-6-0-1	19	Gibson (L)		30/37	1-5/0-2	3,764
17	Wed.	Nov. 25	vs. Texas	3-5 L	9-7-0-1	19	Hackett (L)		20/35	0-1/1-3	6,406
18	Fri.	Nov. 27	vs. Ontario	3-2 W	10-7-0-1	21	Hackett (W)	Theodore	31/25	1-6/2-7	9,251
19	Sat.	Nov. 28	@ Ontario	3-1 W	11-7-0-1	23	Faragher (W)	Kerdiles	26/25	1-5/0-7	9,491
20	Fri.	Dec. 4	@ Bakersfield	4-6 L	11-8-0-1	23	Faragher/Lerg		45/32	2-4/1-3	4,733
21	Sat.	Dec. 5	@ Stockton	2-4 L	11-9-0-1	23	Faragher (L)		25/44	0-5/2-7	5,076
22 23	Fri. Sat.	Dec. 11 Dec. 12	@ Bakersfield	0-3 L 5-0 W	11-10-0-1 12-10-0-1	23 25	Faragher (L)	Friborg	31/26	0-5/0-1	5,561
23 24	Sat. Fri.	Dec. 12 Dec. 18	@ San Jose vs. San Jose	3-2 W	12-10-0-1	25	Hackett (W) Khudobin (W)	Friberg Noesen	26/32 31/32	1-1/0-2 2-7/0-4	4,178 9,421
25	Sat.	Dec. 10 Dec. 19	@ Ontario	3-2 W	14-10-0-1	29	Khudobin (W)	Ritchie	24/29	1-6/0-6	8,535
26	Sat.	Dec. 26	vs. Ontario	4-1 W	15-10-0-1	31	Khudobin (W)	Mueller	21/30	1-5/0-6	11,078
27	Sun.	Dec. 27	@ Bakersfield	1-4 L	15-11-0-1	31	Hackett (L)		28/27	0-5/1-8	4,233
28	Thur.	Dec. 31	@ Texas	1-6 L	15-12-0-1	31	Khudobin (L)/ Hackett		27/44	1-4/1-7	4,387
29	Fri.	Jan. 1	@ San Antonio	3-1 W	16-12-0-1	33	Khudobin (W)	Ritchie	35/25	1-5/1-3	6,286
30	Sun.	Jan. 3	@ San Antonio	4-3 W	17-12-0-1	35	Hackett (W)	McGrattan	32/23	1-2/0-1	3,955
31	Fri.	Jan. 8	vs. Charlotte	1-3 L	17-13-0-1	35	Khudobin (L)		30/29	1-5/2-5	8,522
32 33	Sat. Wod	Jan. 9 Jan. 13	vs. Charlotte vs. San Jose	2-4 L 1-2 OTI	17-14-0-1 17-14-1-1	35 36	Khudobin (L) Khudobin (L)		39/26 25/23	1-5/2-5 0-2/0-2	10,036 6,023
34	Fri.	Jan. 15	@ Ontario	0-5 L	17-15-1-1	36	Khudobin (L)		27/34	0-4/1-6	9,491
35	Sat.	Jan. 16	vs. Texas	3-5 L	17-16-1-1	36	Tokarski (L)		20/19	1-4/1-6	10,491
36	Tue.	Jan. 19	@ San Antonio	2-1 W	18-16-1-1	38	Tokarski (W)	Ryan	22/41	0-5/0-6	2,982
37	Fri.	Jan. 22	@ Texas	3-2 W	19-16-1-1	40	Hackett (W)	Noesen	26/21	1-2/1-3	4,220
38	Sat.	Jan. 23	@ Texas	2-5 L	19-17-1-1	40	Khudobin (L)		31/25	1-6/1-4	5,460
39	Fri.	Jan. 29	vs. Ontario	0-2 L	19-18-1-1	40	Hackett (L)	0.010.1	21/30	0-3/1-4	11,583
40	Fri.	Feb. 5	vs. Stockton	4-2 W	20-18-1-1	42	Khudobin (W)	S. O'Brien	21/18	0-2/1-3	7,236
41 42	Sat. Wod	Feb. 6 Feb. 10	vs. Milwaukee vs. Bakersfield	4-1 W 2-4 L	21-18-1-1 21-19-1-1	44 44	Khudobin (W) Khudobin (L)	Mueller	31/24 30/44	0-2/1-3 0-4/0-5	8,560 5,543
42	Fri.	Feb. 10	@ Charlotte	3-2 W	22-19-1-1	44	Hackett (W)	Sgarbossa	24/28	0-4/0-3	6,629
44	Sat.	Feb. 13	@ Charlotte	5-4 W	23-19-1-1	48	Khudobin (W)	Laganiere	28/27	2-4/1-4	8,320
45	Wed.	Feb. 17	vs. Texas	3-6 L	23-20-1-1	48	Hackett (L)	j.	45/35	0-5/1-3	5,947
46	Fri.	Feb. 19	@ Bakersfield	3-2 W	24-20-1-1	50	Khudobin (W)	Cramarossa	25/27	0-2/0-3	5,041
47	Sat.	Feb. 20	vs. Ontario	4-2 W	25-20-1-1	52	Khudobin (W)	Berry	30/32	0-4/0-4	10,897
48		Feb. 24	@ Stockton		25-20-1-2	53	Khudobin (L)		50/34	0-2/0-5	2,607
49	Fri.	Feb. 26	vs. San Antonio	5-1 W	26-20-1-2	55	Khudobin (W)	Mueller	38/37	2-3/0-3	9,585
50 51	Sat. Fri.	Feb. 27 Mar. 4	vs. San Jose vs. Stockton	5-2 W 3-1 W	27-20-1-2 28-20-1-2	57 59	Khudobin (W) Khudobin (W)	Kerdiles Theodore	43/26 34/22	1-2/1-4 2-4/1-5	9,678 6,370
51	Sat.	Mar. 5	vs. Stockton		28-20-1-2	59 60	Hackett/ Khudobin(L)	Theodore	34/22 45/30	2-4/1-5 0-3/0-1	0,370 7,399
53	Tue.	Mar. 8	@ Bakersfield	4-3 W	29-20-2-2	62	Khudobin (W)	Noesen	29/29	1-4/0-3	8,000
54	Fri.	Mar. 11	vs. Bakersfield	6-5 W	30-20-2-2	64	Khudobin (W)	Wagner	36/35	1-3/0-4	11,168
55	Sat.	Mar. 12	@ Ontario	2-1 W	31-20-2-2	66	Khudobin (W)	Sgarbossa	20/36	0-2/0-4	9,491
56	Wed.	Mar. 16	vs. San Antonio	6-2 W	32-20-2-2	68	Khudobin (W)	Montour	33/37	1-4/1-3	5,934
57	Fri.		vs. Bakersfield	5-7 L	32-21-2-2	68	Khudobin/ Hackett (L)		34/32	1-4/0-2	9,250
58	Sat.	Mar. 19		4-1 W	33-21-2-2	70	Khudobin (W)	Kase	28/23	0-3/0-3	9,169
59	Sat.	Mar. 26	@ San Jose	0-3L	33-22-2-2	70 72	Khudobin (L)	Logonioro	26/27	0-6/2-5	6,731
60 61		Mar. 27 Mar. 30		3-1 W 4-2 W	34-22-2-2 35-22-2-2	72	Khudobin (W) Khudobin (W)	Laganiere Ryan	18/35 38/40	0-0/1-6 1-4/0-3	3,939 2,902
62		Apr. 2	@ Stockton vs. San Jose	4-2 W 5-3 W	35-22-2-2	74 76	Hackett (W)	Montour	38/40 24/25	1-4/0-3	2,902 9,651
63		Apr. 2 Apr. 3	vs. Stockton		36-22-2-2	77	Hakcett (L)	Montour	30/33	1-5/0-2	8,566
64		Apr. 6	vs. Bakersfield	6-5 W	37-22-3-2	79	Faragher (W)	Tropp	50/42	2-4/2-3	6,097
65		Apr. 9	@ Stockton	6-2 W	38-22-3-2	81	Hackett (W)	Cramarossa	27/32	1-3/1-8	5,907
66		Apr. 10	@ Stockton		38-22-4-2	82	Hackett (L)		26/35	2-5/1-6	5,092
67	Fri.	Apr. 15	vs. Ontario	2-4 L	38-23-4-2	82	Khudobin (L)		34/42	0-6/1-5	11,264
68	Sat.	Apr. 16	vs. Ontario	3-2 W	39-23-4-2	84	Hakcett (W)	McGrattan	43/19	1-5/0-4	11,705

### **SKATERS**

#	NAME	POS	GP	G	A	PTS	+/-	PIM	PPG	SHG	PT/G	PIM/G
14	Kalle Kossila	С	55	21	33	54	2	26	7	1	0.98	0.47
12	Corey Tropp	RW	50	17	26	43	-6	119	11	1	0.86	2.38
25	Sam Carrick	С	67	13	28	41	2	83	3	2	0.61	1.24
9	Kevin Roy	LW	45	14	23	37	4	14	5	0	0.82	0.31
17	Nic Kerdiles	LW	49	15	19	34	0	34	2	0	0.69	0.69
3	Andy Welinski	D	51	10	24	34	-11	22	7	0	0.67	0.43
*13	Giovanni Fiore	LW	65	18	12	30	-4	21	4	0	0.46	0.32
21	Eric Fehr	С	34	17	11	28	6	33	6	0	0.82	0.97
*19	Mitch Hults	С	53	10	14	24	-10	8	5	0	0.45	0.15
7	Steve Oleksy	D	54	7	13	20	4	66	0	0	0.37	1.22
11	Spencer Abbott	RW	17	6	14	20	0	2	4	0	1.18	0.12
4	Keaton Thompson	D	64	5	11	16	-12	29	2	0	0.25	0.45
*16	Austin Ortega	RW	29	3	13	16	0	17	1	0	0.55	0.59
*34	Jacob Larsson	D	50	3	13	16	12	20	0	0	0.32	0.40
11	Joe Blandisi	С	27	5	10	15	2	40	2	0	0.56	1.48
*5	Marcus Pettersson	D	44	0	14	14	7	22	0	0	0.32	0.50
*23	Julius Nattinen	С	55	4	8	12	-1	10	1	0	0.22	0.18
24	Jaycob Megna	D	49	2	10	12	-2	25	0	0	0.24	0.51
39	Dennis Rasmussen	С	17	4	6	10	-1	4	0	0	0.59	0.24
*10	Alex Dostie	С	41	3	7	10	-16	10	0	0	0.24	0.24
27	Ryan White	RW	21	3	6	9	4	52	0	0	0.43	2.48
6	Brian Cooper	D	40	0	9	9	-7	21	0	0	0.23	0.53
*18	Deven Sideroff	RW	47	4	4	8	-17	38	1	0	0.17	0.81
32	Mike Liambas	LW	40	4	3	7	-5	104	0	1	0.18	2.60
15	Scott Sabourin	RW	44	4	3	7	-10	80	0	0	0.16	1.82
22	Jeff Schultz	D	36	1	5	6	-7	12	0	0	0.17	0.33
40	Jared Boll	RW	15	1	2	3	1	19	0	0	0.20	1.27
*39	Kiefer Sherwood	RW	11	2	0	2	-7	0	1	0	0.18	0.00
38	Kyle Thomas	RW	7	1	1	2	1	0	0	0	0.29	0.00
42	Jordan Samuels-Thomas	LW	18	1	1	2	-9	18	0	0	0.11	1.00
27	Korbinian Holzer	D	9	0	2	2	0	14	0	0	0.22	1.56
36	Ondrej Kase	LW	1	0	0	0	0	0	0	0	0.00	0.00
*36	,	D	3	0	0	0	-2	0	0	0	0.00	0.00
2	Stu Bickel	D	4	0	0	0	0	47	0	0	0.00	11.75
36	Greger Hanson	LW	4	0	0	0	0	4	0	0	0.00	1.00
28	James Melindy	D	8	0	0	0	-5	33	0	0	0.00	4.13

### **GOALIES**

#	NAME	GP	MIN	GA	SO	GAA	W	L	OT	SA	SVS	SAV%
33	*Kevin Boyle	35	2051:48	91	1	2.66	19	13	2	1153	1062	.921
1	Reto Berra	32	1778:48	79	3	2.66	16	12	2	1015	936	.922
31	Leland Irving	6	259:40	15	0	3.47	1	3	0	165	150	.909
31	Matt Hackett	7	339:48	19	1	3.35	2	3	0	168	187	0.898

### SAN DIEGO GULLS IN THE NHL



2015-16	2016-17	2017-18
MAX FRIBERG	JOSEPH CRAMAROSSA	RETO BERRA
JOHN GIBSON	EMERSON ETEM	JOSEPH BLANDISI
KORBINIAN HOLZER	RYAN GARBUTT	JARED BOLL
TIM JACKMAN	ONDREJ KASE	GIOVANNI FIORE
STEFAN NOESEN	NIC KERDILES	NIC KERDILES
NICK RITCHIE	KALLE KOSSILA	KALLE KOSSILA
JIRI SEKAC	JACOB LARSSON	MIKE LIAMBAS
MICHAEL SGARBOSSA	JAYCOB MEGNA	MARCUS PETTERSSON
SHEA THEODORE	BRANDON MONTOUR	DENNIS RASMUSSEN
CHRIS WAGNER	STEFAN NOESEN	KEVIN ROY
HARRY ZOLNIERCYZK	MICHAEL SGARBOSSA	ANDY WELINSKI
	LOGAN SHAW	
	NICK SORENSEN	ß
	SHEA THEODORE	B
	DUSTIN TOKARSKI	
	COREY TROPP	
	CHRIS WAGNER	

### **SKATERS**

#	NAME	POS	GP	G	A	PTS	+/-	PIM	PPG	SHG	PT/G	PIM/G
12	Corey Tropp	RW	62	21	33	54	1	48	11	0	0.87	0.77
*14	,	LW	65	14	34	48	19	8	4	0	0.74	0.12
*9	Kevin Rov	LW	67	16	30	46	0	16	5	0	0.69	0.24
28	Antoine Laganiere	LW	64	21	16	37	-1	30	9	0	0.58	0.47
26	Brandon Montour	D	36	13	19	32	17	34	3	0	0.89	0.94
*3	Andrew Welinski	D	63	6	23	29	4	16	1	0	0.46	0.25
24	Jaycob Megna	D	62	5	22	27	33	37	0	1	0.44	0.6
42	Jordan Samuels-Thomas	LW	56	12	12	24	13	17	0	3	0.43	0.3
*16		RW	48	10	12	22	-3	38	3	0	0.46	0.79
27	Shea Theodore	D	26	5	15	20	11	12	3	0	0.77	0.46
19	Max Gortz	BW	28	4	15	19	8	21	1	0	0.68	0.75
21	Chris Wagner	С	30	12	7	19	10	18	3	3	0.63	0.6
15	Scott Sabourin	RW	54	8	9	17	7	147	0	1	0.31	2.72
23	Tyler Morley	С	48	5	12	17	1	14	1	0	0.35	0.29
*4	Keaton Thompson	D	52	4	12	16	1	29	2	0	0.31	0.56
17	Nic Kerdiles	LW	27	7	8	15	1	25	1	0	0.56	0.93
11	Stefan Noesen	RW	22	6	9	15	2	40	1	1	0.68	1.82
22	Jeff Schultz	D	65	0	15	15	6	18	0	0	0.23	0.28
11	Spencer Abbott	BW	13	3	11	14	2	2	0	0	0.88	0.13
	Ondrej Kase	BW	14	6	6	12	13	4	3	0	0.86	0.29
5	Nate Guenin	D	56	2	10	12	4	28	0	0	0.21	0.5
25	Sam Carrick	C	15	3	8	11	3	20	1	0	0.73	1.33
18	Ryan Garbutt	LW	28	4	6	10	8	45	0	2	0.36	1.61
*6	Brian Cooper	D	37	4	6	10	5	10	0	0	0.27	0.27
*37		LW	17	5	4	9	7	2	0	0	0.53	0.12
29	Nick Tarnasky	LW	32	4	5	9	-8	53	0	0	0.28	1.66
10	Kyle MacKinnon	C	21	2	4	6	4	10	0	0	0.20	0.48
2	Stu Bickel	D	26	2	4	6	-2	148	0	0	0.23	5.69
	Austin Ortega	RW	6	4	1	5	-3	6	1	0	0.23	1
43	Austen Brassard	BW	20	2	2	4	1	13	0	0	0.2	0.65
*34		C	6	1	3	4	2	0	0	0	0.2	0.05
34	Kenny Ryan	RW	8	2	1	3	-2	2	0	0	0.38	0.25
34	Greger Hanson	RW	5	1	2	3	2	2	1	0	0.50	0.23
*43	2	D	4	0	2	2	-6	2	0	0	0.5	0.4
25	Andrew O'Brien	LW	10	0	2	2	-2	4	0	0	0.2	0.4
20	Emerson Etem	RW	1	1	0	1	-2	0	1	0	1	0.4
18	Mike Sgarbossa	C	2	1	0	1	1	0	0	0	0.5	0
7	Clayton Stoner	D	3	1	0	1	2	12	0	0	0.33	4
7	James Melindy	D	3	0	1	1	0	27	0	0	0.33	9
	Deven Sideroff	RW	3	0	1	1	1	4	0	0	0.33	1.33
44	Nate Thompson	C	3	0	1	1	2	2	0	0	0.33	0.67
44	Jhonas Enroth	G	3 1	0	1	1	2	2	0	0	0.06	0.07
1 19	Joseph Cramarossa	C	2	0	0	0	0	2	0	0	0.00	4
19	Logan Shaw	RW	2	0	0	0	0	0	0	0	0	4
43	Brandon McNally	LW	2	0	0	0	0	0	0	0	0	0
43 *32		C	2	0	0	0	0	0	0	0	0	0
^3Z 41	Nick Sorkin	RW	2	0	0	0	-3	0	0	0	0	0
41	NICK OUTNII	n w	J	U	U	U	-0	U	U	U	U	J

### **GOALIES**

#	NAME	GP	MIN	GA	SO	GAA	W	L	OT	SA	SVS	SAV%
1	Jhonas Enroth	18	1076:34	31	2	1.73	14	4	0	452	483	0.936
*33	Kevin Boyle	19	1111:26	42	1	2.27	10	5	4	512	554	0.924
39	Dustin Tokarski	27	1577:47	77	1	2.93	17	8	1	675	752	0.898
31	Matt Hackett	7	339:48	19	1	3.35	2	3	0	168	187	0.898



SEASON SCHEDULE







				JAI	NUA	RY
SUN	MON	TUE	WED	THU	FRI	SAT
		1	BAK 27:00P	3	۶J	5
ONT 3:00P	1	8	STK 7:00P	10		MIL 5:00P
13	IA 5:00P	15	TEX	0	18	BAK
20	TV 21 ONT 3:00P	22	23	24	SA 5:30P	TEX 5:00P
27	28	29	30	31		

		ſ <i>ſĬĬĬĬĬ</i>	1	FEB.	RUA	RY
SUN	MON	TUE	WED	THU	FRI	SAT
					ONT	<sup>TV</sup> IA <sup>2</sup>
3	4	5	ONT	1	ONT 8 7:00P	BAK 9 7:00P
10	"	COL 6:05P	COL 6:05P	М	15	SJ 1:15P
0	SJ 1:15P	19	TUC®	21	22	SA <sup>23</sup>
21	25	26	21	28		





FOR TICKETS / SANDIEGOGULLS.COM / 844.GO.GULLS

### PROMOTIONS

FRI	10/12	GULLS COWBELLS
FRI	10/19	GULLS LIGHT UP WRISTBANDS
SAT	10/27	GULLS & GOBLINS NIGHT
FRI	11/9	MILITARY WEEKEND/CAMO HAT
SAT	11/10	MILITARY WEEKEND
FRI	11/16	WILLIE O'REE NIGHT/BOBBLEHEAD
FRI	11/23	HOCKEY FIGHTS CANCER
SAT	12/15	GULLIVER NUTCRACKER
SAT	1/19	STAR WARS NIGHT
FRI	2/1	DUCKS 25TH ANNIVERSARY CELEBRATION
SAT	2/2	PINK IN THE RINK
SAT	2/23	GULLS COWBOY HAT
FRI	3/8	SOCK TOSS
SAT	3/9	GULLIVER'S KIDS CLUB "RUN THE SHOW"
SAT	3/23	GULLS COOLER
SAT	3/30	FIRST RESPONDERS NIGHT
	4/5	FAN APPRECIATION NIGHT

ALL DATES, TIME, OPPONENTS, AND PROMOTIONS SUBJECT TO CHANGE WITHOUT NOTICE.

### 2015-16 FINAL STATISTICS

### **SKATERS**

#	NAME	POS	GP	G	A	PTS	+/-	PIM	PPG	SHG	PT/G	PIM/G	SOG
15	Chris Mueller	С	63	20	37	57	-10	50	8	0	0.90	0.79	163
*26	Brandon Montour	D	68	12	45	57	0	42	6	0	0.84	0.62	165
18	Mike Sgarbossa	С	62	17	27	44	-3	48	4	0	0.71	0.77	148
*27	Shea Theodore	D	50	9	28	37	-3	34	4	0	0.74	0.68	112
28	Antoine Laganiere	С	57	16	16	32	0	36	1	1	0.56	0.63	118
11	Stefan Noesen	RW	65	10	22	32	-5	56	4	1	0.49	0.86	123
20	Nick Ritchie	LW	38	16	14	30	-3	59	8	0	0.79	1.55	103
17	Nic Kerdiles	LW	45	15	12	27	-8	70	7	1	0.60	1.56	82
22	Matt Bailey	RW	51	6	13	19	+14	34	0	2	0.37	0.67	74
19	Joseph Cramarossa	С	61	11	6	17	-13	68	0	1	0.28	1.11	81
16	Brian McGrattan	RW	58	9	8	17	-17	144	0	0	0.29	2.48	96
12	Max Friberg	LW	25	5	12	17	-4	2	2	1	0.68	0.08	59
5	Shane O'Brien	D	57	1	16	17	-8	81	0	0	0.30	1.42	45
*13	Ondrej Kase	F	25	8	6	14	-3	6	1	0	0.56	0.24	49
25	Andrew O'Brien	D	59	6	8	14	+3	54	1	0	0.24	0.92	120
24	Jaycob Megna	D	67	0	12	12	+23	14	0	0	0.18	0.21	56
12	Corey Tropp	RW	15	5	6	11	+10	16	1	0	0.73	1.07	21
21	Chris Wagner	С	15	6	4	10	+1	22	1	0	0.67	1.47	30
29	Kenny Ryan	RW	41	6	4	10	+3	10	1	2	0.24	0.24	30
4	Kyle Bonis	LW	32	4	6	10	+6	6	0	1	0.31	0.19	49
9	Harry Zolnierczyk	LW	24	6	3	9	-3	31	3	0	0.38	1.29	51
23	Bryan Moore	RW	29	2	5	7	0	35	0	0	0.24	1.21	20
2	Stu Bickel	D	59	1	6	7	-13	210	0	0	0.12	3.56	56
10	Kyle MacKinnon	С	11	3	3	6	+7	0	0	0	0.55	0.00	13
7	Joe Piskula	D	43	0	5	5	+1	30	0	0	0.12	0.70	35
*32	Matt Berry	RW	15	3	1	4	0	4	0	0	0.27	0.27	18
14*	Kalle Kossila	F	6	2	2	4	-3	0	2	0	0.67	0.00	12
*37	Zac Larraza	LW	12	1	3	4	-5	4	0	0	0.33	0.33	11
1	Korbinian Holzer	D	9	0	3	3	+2	0	0	0	0.33	0.00	20
38	Tyler Morley	С	2	1	1	2	+1	0	0	0	1.00	0.00	5
5	Simon Despres	D	4	1	1	2	-4	6	1	0	0.50	1.50	10
34	Tim Jackman	RW	22	1	1	2	-3	33	0	1	0.09	1.50	26
21	Jiri Sekac	LW	1	1	0	1	+1	0	0	0	1.00	0.00	2
6	Brian Cooper	D	5	0	1	1	-1	4	0	0	0.20	0.80	5
37	Andrew Welinski	D	5	0	1	1	0	2	0	0	0.20	0.40	8
12	Rocco Carzo	F	1	0	0	0	-1	0	0	0	0.00	0.00	1
33	Michael Pelech	С	1	0	0	0	0	2	0	0	0.00	2.00	3
42	Deven Sideroff	RW	1	0	0	0	0	0	0	0	0.00	0.00	3
37	Ryan Walters	F	1	0	0	0	-2	0	0	0	0.00	0.00	2
41	Kevin Roy	LW	2	0	0	0	0	0	0	0	0.00	0.00	3
21	Nate Thompson	С	2	0	0	0	0	0	0	0	0.00	0.00	1
*38	Shayne Taker	D	3	0	0	0	+1	0	0	0	0.00	0.00	0
21	Robert Czarnik	С	3	0	0	0	-3	0	0	0	0.00	0.00	6
33	Eric Knodel	D	4	0	0	0	-3	0	0	0	0.00	0.00	1
3	Martin Gernat	D	5	0	0	0	+2	2	0	0	0.00	0.40	3

### **GOALIES**

#	NAME	GP	MIN	GA	S0	GAA	W	L	OT	SA	SVS	SAV%
1	Jeff Lerg	1	25:10	0	0	0.00	0	0	0	11	11	1.000
35	Anton Khudobin	31	1807:00	74	0	2.46	19	8	3	934	860	0.921
39	Dustin Tokarski	2	102:15	4	0	2.35	1	1	0	50	46	0.920
36	John Gibson	13	774:43	34	1	2.63	7	4	1	408	374	0.917
31	Matt Hackett	22	1129:07	57	1	3.03	10	7	2	542	485	0.895
30	Ryan Faragher	5	275:11	17	0	3.71	2	3	0	156	139	0.891

\*Indicates Rookie

ATTENDANCE 12,920 (SELLOUT)

### SAN DIEGO 4 | GRAND RAPIDS 2

OCT. 10, 2015

VS. THE GRAND RAPIDS GRIFFINS

AT VALLEY VIEW CASINO CENTER

**COACHES:** Head Coach Dallas Eakins, Asst. Coach Marty Wilford, Video Coach Brett Ferguson and Goaltending Consultant Sudarshan Maharaj

GOALTENDER - John Gibson || DEFENSEMAN -Jaycob Megna || DEFENSEMAN - Shea Theodore CENTER - Michael Sgarbossa || RIGHT WING -Max Friberg || LEFT WING - Nick Ritchie



### **GULLS FIRSTS**

FIRST GOAL: Nick Ritchie (1st period, 15:01 - power play)

FIRST ASSISTS: Michael Sgarbossa and Shea Theodore.

FIRST PENALTY: Ondrej Kase, Tripping (First period, 5:56)

FIRST FIGHTING MAJOR: Harry Zolnierczyk (Second period, 19:28)

FIRST SHOT: Nick Ritchie (First period, 0:18)

FIRST VICTORY: Oct. 10, 2015 vs. Grand Rapids, 4-2, at Valley View Casino Center

FIRST ROAD WIN: Oct. 21, 2015 @ San Jose, 3-2, at SAP Center (first-ever road game)

FIRST OVERTIME GAME: Oct. 16, 2015 vs. Bakersfield, 6-5 SO Win, at Valley View Casino Center

FIRST OVERTIME VICTORY: Nov. 3, 2015 vs. San Antonio, 3-2, at Valley View Casino Center, Nick Ritchie - game winner

FIRST SHOOTOUT GAME: Oct. 16, 2015 vs. Bakersfield, 6-5 Win, at Valley View Casino Center

FIRST SHOOTOUT VICTORY: Oct. 16, 2015 vs. Bakersfield, 6-5 Win, at Valley View Casino Center

FIRST SHUTOUT: Oct. 23, 2015 @ San Jose, 3-0, John Gibson in goal (stopped all 23 shots)

FIRST HAT TRICK: Mar. 31, 2017 @ TUC (8-2 win) by Andrew Welinski (3-1=4) in 43:55

FIRST HAT TRICK AGAINST: Nov. 5, 2015 @ Ontario (4-1 loss) by Adrian Kempe (3-0=3)

FIRST SHORTHANDED GOAL: Oct. 31, 2015 vs. Stockton (3-2 win) by Max Friberg (17:35 of the third period)

FIRST POWER-PLAY GOAL: Oct. 10, 2015 vs. Grand Rapids (4-2 win) by Nick Ritchie (15:01 of the first period)

FIRST GAME-WINNING GOAL: Oct. 10, 2015 vs. Grand Rapids (4-2 win) by Nick Ritchie (6:40 of the third period)

FIRST GAME-TYING GOAL: Oct. 16, 2015 vs. Bakersfield (6-5 SO Win) by Ondrej Kase (18:41 of the first period) FIRST EMPTY-NET GOAL: Oct. 10, 2015 vs. Grand Rapids (4-2 win) by Antoine Laganiere (19:29 of the third period) FIRST 40+ SAVES GAME: Dec. 5, 2014 @ Stockton (4-2 loss) by Ryan Faragher (40 saves)

FIRST 40+ SHOTS GAME: Oct. 16, 2015 vs. Bakersfield (6-5 SO Win), 41 shots

FIRST 20+ SAVES PERIOD: Feb. 10, 2016 vs. Bakersfield (4-2 loss) by Anton Khudobin (third period; 20 saves)

FIRST 20+ SHOTS PERIOD: Nov. 14, 2015 vs. San Jose (4-3 loss), 21 shots in the third period

FIRST 20-GOAL SCORER: Chris Mueller (reached 20 goals on Apr. 10, 2016 @ Stockton)

FIRST 30-GOAL SCORER:

FIRST 40-GOAL SCORER:

FIRST 50-POINT SCORER: Brandon Montour (reached 50 points on Mar. 27, 2016 @ San Jose)

FIRST 75-POINT SCORER:

FIRST PLAYOFF GAME: Apr. 21, 2016 @ Texas; 3-1 win..

FIRST PLAYOFF GOAL: Antoine Laganiere (1st period, 15:00)

FIRST PLAYOFF SERIES WIN: 3 games to 1 over Texas, 2016 1st Round

FIRST TEAM CAPTAIN: D Joe Piskula 2015-16

FIRST TEAM ALTERNATES: LW Max Friberg and RW Brian McGrattan

FIRST PLAYER IN ALL-STAR GAME: D Brandon Montour and LW Nick Ritchie


FIRST PLAYER OF THE MONTH:

FIRST ROOKIE OF THE MONTH: D Brandon Montour, November 2015

FIRST GOALTENDER OF THE MONTH: Jhonas Enroth, January 2017

FIRST GOALTENDER ASSIST: Feb. 3, 2017 @ ONT (4-3 win) by Jhonas Enroth

SEASON	CAPTAIN	ALTERNATE CAPTAINS
2015-16	Joe Piskula	Stu Bickel, Max Friberg, Brian McGrattan, Jaycob Megna, Chris Mueller, Mike Sgarbossa, Corey Tropp, Chris Wagner, Harry Zolnierczyk
2016-17	None	Nate Guenin, Jaycob Megna, Scott Sabourin, Jordan Sam- uels-Thomas, Jeff Schultz, Corey Tropp, Chris Wagner
2017-18	NONE	Stu Bickel, Sam Carrick, Eric Fehr, Kalle Kossila, Mike Liambas, Jaycob Megna, Steve Oleksy, Jordan Samu- els-Thomas, Jeff Schultz, Corey Tropp
SEASON	HEAD COACH	ASSISTANT COACHES
2015-16	Dallas Eakins	Marty Wilford, Brett Ferguson, Sudarshan Maharaj
2016-17	Dallas Eakins	Marty Wilford, Brett Ferguson, J.F. Labbe
2017-18	Dallas Eakins	Marty Wilford, Brett Ferguson, J.F. Labbe



GAMES PLAYED		
17-18	Sam Carrick	67
16-17	Kevin Roy	67
15-16	Brandon Montour	68
POINTS		
17-18	KALLE KOSSILA	21-33=54
16-17	Corey Tropp	21-33-54
15-16	Chris Mueller	20-37=57
15-10	Brandon Montour	12-45=57
	Brandon Montour	12-40-01
GOALS		
17-18	Kalle Kossila	21
16-17	Corey Tropp, Antoine Laganiere	21
15-16	Chris Mueller	20
10 10	onno macher	20
ASSISTS		
17-18	Kalle Kossila	33
16-17	Kalle Kossila	34
15-16	Brandon Montour	45
DEFENSIVE SCOR	ING	
17-18	Andy Welinski	10-24=34
16-17	Brandon Montour	13-19=32
15-16	Brandon Montour	12-45=57
10 10	Brandon Montour	12 10 01
PLUS/MINUS (+/	-1	
17-18	Jacob Larsson	+12
16-17	Jaycob Megna	+33*
15-16	Jaycob Megna	+23
10 10	ouycob megna	.20
PENALTY MINUTI	FS	
17-18	Corey Tropp	119
16-17	Stu Bickel	148
15-16	Stu Bickel	210
10 10	ota bicker	210
SHOTS		
17-18	Giovanni Fiore	164
16-17	Kalle Kossila, Kevin Roy	163
15-16	Brandon Montour	165
15 10	Brandon Montour	105
SHOOTING PERCI	ENTAGE	
17-18	Eric Fehr	23.9%
16-17	Zac Larraza	35.7%
15-16	Kenny Ryan	20.0%
10 10	itemiy ityan	20.0.0
POWER PLAY GO	ALS	
17-18	Corey Tropp	11
16-17	Corey Tropp	11
15-16	C. Mueller, N. Ritchie	8
<b>POWER PLAY ASS</b>	BISTS	
17-18	Kalle Kossila	18
16-17	Kalle Kossila	18
15-16	Brandon Montour	24*
SHORTHANDED G	OALS	
17-18	Sam Carrick	2
16-17	J. Samuels-Thomas, C. Wagner	
15-16	M. Bailey, K. Ryan	2
<b>OVERTIME GOAL</b>	S	
17-18	J. Larson, E. Fehr, R. White,	1
	D. Rasmussen, K. Sherwood	
16-17	Brandon Montour	2
15-16	M. Sgarbossa, S. Noesen	2
	, <u>,</u> , or motocom	
HAT TRICKS		
17-18	C. Tropp, G. Fiore	1
16-17	Andrew Welinski	i
15-16	None Recorded	
16-17	Kevin Roy	2
15-16	M. Sgarbossa, N. Ritchie	2
	J	

#### SAVE PERCENTAGE (MIN. 10 GAMES)

17-18	RETO BERRA	0.922
16-17	JHONAS ENROTH	0.931
15-16	ANTON KHUDOBIN	0.921
GOALS-AGAI	NST AVERAGE (MIN. 10 GAMES)	
17-18	R. BERRA, K. BOYLE	2.66
16-17	JHONAS ENROTH	1.91
15-16	ANTON KHUDOBIN 2.46	
WINS		
17-18	KEVIN BOYLE	19
16-17	DUSTIN TOKARSKI	17
15-16	ANTON KHUDOBIN	19
SHUTOUTS		
17-18	RETO BERRA	3
16-17	JHONAS ENROTH	2

#### ALL-TIME IO FASTEST GOALS SCORED BY SAN DIEGO (FROM THE START OF A GAME)

TIME	DATE	OPPONENT	GOAL
0:17	3/17/18	vs. BAK	J. Megna (K. Roy, S. Carrick)
0:23	10/16/15	vs. BAK	N. Ritchie (M. Sgarbossa, M. Friberg)
0:26	3/17/18	vs. BAK	K. Kossila (S. Oleksy, C. Tropp)
0:31	3/17/17	@ SJ	A. Laganiere (K. Kossila, C. Tropp)
0:33	1/27/18	@ BAK	R. White (N. Kerdiles)
0:33	12/12/15	@ SJ	M. Friberg (unassisted)
0:56	3/5/16	vs. STK	C. Mueller (C. Tropp, S. O'Brien)
0:54	10/28/17	@ SA	J. Nattinen (J. Schultz, A. Dostie)
0:58	3/5/17	@ SJ	C. Tropp (S. Theodore, K. Roy)
0:59	3/4/18	@ STK	K. Roy (J. Blandisi, K. Holzer)

#### ALL-TIME IO FASTEST GOALS SCORED BY SAN DIEGO OPPONENTS (FROM THE START OF A GAME)

TIME	DATE	OPPONENT	GOAL
0:21	2/24/16	vs. STK	F. Hamilton (K. Agostino, A. Johnson)
0:24	2/11/18	@ SJ	J. Middleton (A. Helewka)
0:27	11/10/17	vs. STK	B. Findlay (A. Mangiapane, T. Wotherspoon)
0:46	2/3/17	@ ONT	T. Hensick (S. Backman, A. Kempe)
0:54	2/10/16	vs. BAK	B. Hunt (A. Miller, J. Khaira)
1:00	1/20/18	vs. SJ	N. DeSimone (J. Middleton, B. Mashinter)
1:01	10/29/16	@ MB	J. Melchiore (A. Copp, J. Lipon)
1:06	1/9/16	vs. CHA	Z. Boychuk (R. Murphy, S. Tolchnisky)
1:19	12/4/15	@ BAK	M. Roy (D. Simpson, B. Hunt)
1:23	4/6/18	@ ONT	B. Sutter (T. Hensick, S. Walker)

#### ALL PLAYERS WHO HAVE APPEARED IN AT LEAST ONE GAME ENTERING 18-19, INCLUDING WHICH SEASON THEY PLAYED IN

- 1 Jeff Lerg, 15-16 Jhonas Enroth, 16-17 Reto Berra, 17-18
- 2 Stu Bickel, 15-18
- 3 Martin Gernat, 15-16 Andy Welinski, 16-18
- 4 Korbinian Holzer, 15-16 Keaton Thompson, 16-18
- 5 Shane O'Brien, 15-16 Nate Guenin, 16-17 Marcus Pettersson, 17-18
- 6 Simon Despres 15-16 Brian Cooper, 15-18
- 7 Joe Piskula, 15-16 Clayton Stoner, 16-17 James Melindy, 16-17 Steven Oleksy, 17-18
- 8 Retired (Teemu Selanne)
- 9 Harry Zolnierczyk, 15-16 Kevin Roy, 16-18
- 10 Kyle MacKinnon, 15-17 Alex Dostie, 17-18
- 11 Stefan Noesen, 15-17 Spencer Abbott, 16-17 Joseph Blandisi, 17-18
- 12 Max Friberg, 15-16 Rocco Carzo, 15-16 Corey Tropp, 15-18
- 13 Ondrej Kase, 15-17 Giovanni Fiore, 17-18
- 14 Kyle Bonis, 15-16 Kalle Kossila, 15-18
- 15 Chris Mueller, 15-16 Scott Sabourin, 16-18
- 16 Brian McGrattan, 15-16 Nick Sorensen, 16-17 Austin Ortega, 17-18

- 17 Nic Kerdiles, 15-18
- 18 Michael Sgarbossa, 15-16 Ryan Garbutt, 16-17 Logan Shaw, 16-17 Deven Sideroff, 17-18
- 19 Joseph Cramarossa, 15-17 Max Gortz, 16-17 Mitch Hults, 17-18
- 20 Nick Ritchie, 15-16 Emerson Etem, 16-17
- 21 Robert Czarnik 15-16 Nate Thompson, 15-16 Jiri Sekac 15-16 Chris Wagner, 15-17 Eric Fehr, 17-18
- 22 Matt Bailey, 15-16 Jeff Schultz, 16-18
- 23 Bryan Moore, 15-16 Tyler Morley, 16-17 Julius Nattinen, 17-18
- 24 Jaycob Megna, 15-1825 Andrew O'Brien, 15-17
- Sam Carrick, 16-18 Brandon Montour. 15-7
- 26 Brandon Montour, 15-17 27 Shea Theodore, 15-17
- Ryan White, 17-18 Korbinian Holzer, 17-18
- 28 Antoine Laganiere, 15-17 James Melindy, 17-18
- 29 Kenny Ryan, 15-16 Nick Tarnasky, 16-17
- 30 Ryan Faragher, 15-16
   31 Matt Hackett, 15-17
- Leland Irving, 17-18
- 32 Matt Berry, 15-16 Tyler Soy, 16-17 Mike Liambas, 17-18

- 33 Eric Knodel, 15-16 Michael Pelech, 15-16
- Kevin Boyle, 16-18 34 Tim Jackman, 15-16 Brandon McNally, 16-17 Kenny Ryan, 16-17 Gregor Hanson, 16-17 Mitch Hults, 16-17 Jacob Larsson. 17-18
- 35 Anton Khudobin, 15-16
- 36 John Gibson, 15-16 Austin Ortega, 16-17 Greger Hanson, 17-18 Ondrej Kase, 17-18 Chris Forney. 17-18
- 37 Ryan Walter, 15-16 Andy Welinski, 15-16 Zac Larraza, 15-17
- 38 Shayne Taker, 15-16 Tyler Morley, 15-16 Deven Sideroff, 16-17 Kyle Thomas, 17-18
- 39 Dustin Tokarski, 15-17 Dennis Rasmussen, 17-18 Kiefer Sherwood, 17-18
- 40 Jared Boll, 17-18
- 41 Kevin Roy, 15-16 Nick Sorkin, 16-17 Max Jones, 16-17
- 42 Deven Sideroff, 15-16 Jordan Samuels-Thomas, 16-18
- 43 Jacob Larsson, 15-17 Austen Brassard, 16-17
- 44 Nate Thompson, 16-17 Jack Kopacka, 16-17
- 45 Alex Dostie, 16-17



#### YOUNGEST GULLS TO APPEAR IN A GAME

PLAYER	BORN	FIRST GAME AS A GULL	AGE
Devin Sideroff	4/14/97	4/16/16 vs. Ontario	19 years, 3 days
Jacob Larsson	4/29/97	5/7/16 vs. Ontario	19 years, 9 days
Jack Kopacka	3/5/98	5/1/17 @ Ontario	19 years, 1 month, 27 days
Max Jones	2/17/98	4/22/17 @ Ontario, Game 2 PDSF	19 years, 2 months, 6 days
Nick Ritchie	12/5/95	10/10/15 vs. Grand Rapids	19 years, 10 months, 6 days
Ondrej Kase	11/8/95	10/10/15 vs. Grand Rapids	19 years, 11 months, 3 days
Alex Dostie	4/13/97	5/12/17 vs. San Jose, Game 4 PDF	20 years, 1 month
Shea Theodore	8/3/95	10/10/15 vs. Grand Rapids	20 years, 2 months, 8 days
Julius Nattinen	1/14/97	10/13/17 vs. Texas	20 years, 9 months
Nic Kerdiles	11/1/94	10/10/15 vs. Grand Rapids	20 years, 11 months, 10 days

#### OLDEST GULLS TO APPEAR IN A GAME

PLAYER	BORN	LAST GULLS APPEARANCE	AGE
Brian McGrattan	9/2/81	5/7/16 vs. Ontario, Game 2 PDF	34 years, 8 months, 6 days
Nate Guenin	12/10/82	5/13/17 vs. San Jose, Game 5 PDF	34 years, 5 months, 4 days
Tim Jackman	11/14/81	1/9/16 vs. Charlotte	34 years, 1 month, 27 days
Shane O'Brien	8/9/83	4/6/16 vs. Bakersfield	32 years, 7 months, 29 days
Eric Fehr	9/7/85	2/18/18 @ Ontario	32 years, 5 months, 12 days
Nick Tarnasky	11/25/84	4/14/17 @ Ontario	32 years, 4 months, 21 days
Nate Thompson	10/5/84	1/28/17 @ Tucson	32 years, 3 months, 24 days
Steve Oleksy	2/4/86	4/14/18 @ Tucson	32 years, 2 months, 11 days
Clayton Stoner	2/19/85	3/31/17 @ Tucson	32 years, 1 month, 13 days
Joe Piskula	7/5/84	5/14/16 @ Ontario, Game 5 PDF	31 years, 10 months, 10 days

### ATTENDANCE

The San Diego Gulls have recorded 10 sellouts at San Diego Sports Arena since the inaugural AHL season in 2015-16...In 2017-18, San Diego led the AHL in attendance (9,305 avg.) to become the first team in 12 seasons to usurp the Hershey Bears atop the league attendance charts...San Diego has led the newly-created Pacific Division in attendance in each of the three seasons since its inception in 2015, averaging (8,876), (8,952) and (9,305) respectively in the three seasons...the club sold out six games during the 2017-18 season, doubling the three capacity crowds in 2016-17...the Gulls have had crowds of 10,000-or-more- fans on 37 occasions all-time. The Gulls also sold out their inaugural game with 12,920 in attendance on Oct. 10, 2015.

		HOME GAMES				ROAD GAMES	
SEASON	GAMES	TOTAL ATTENDANCE (AVG.)	PERCENT	SELLOUTS	GAMES	TOTAL ATTENDANCE (AVG.)	SELLOUTS
2015-16	34	294,962 (8,675)	67.1%	1	34	188,668 (5,549)	4
2016-17	34	301,776 (8,876)	68.7%	3	34	190,362 (5,599)	5
2017-18	34	316,368 (9,305)	72.0%	6	34	194,563 (5,722)	2
2017-18	34	316,368 (9,305)	72.0%	b	34	194,563 (5,722)	2



### **GULLS SEASON TOTALS**

GULLS Y	GULLS YEAR-BY-YEAR FINISH											
SEASON	RECORD	PCTG.	GF	GA	STANDINGS	POWER PLAY	PENALTY KILL	GAA	HOME	ROAD	OT	
2015-16	39-23-4-2, 84 PTS.	0.618	208	200	2ND PAC./5TH WEST	55-265 (20.8)	47-295 (84.1)	2.90	20-10-3-1	19-13-1-1	7-4-2	
2016-17	43-20-3-2, 91 PTS.	0.669	217	176	2ND PAC./2nd WEST	55-274 (20.1)	50-257 (80.5)	2.62	23-9-1-1	20-11-2-1	10-3-2	
2017-18	36-28-3-1, 76 PTS.	0.559	198	196	5TH PAC./9TH WEST	62-283 (21.9)	46-281 (83.6)	2.90	20-13-1-0	16-15-2-1	9-3-1	
TOTALS	118-71-10-5, 251 PTS	0.615	623	572		172-822 (20.9)	143-833 (82.8)	2.80	63-32-5-2	55-39-5-3	26-10-5	
*DOES NO	T INCLUDE 'TEAM' GOALS A	WARDED	FOR SH	ΟΟΤΟΙΙ	TWINS							

ALL-TIME GULLS RECORD BY MONTH										
SEASON	OCTOBER	NOVEMBER	DECEMBER	JANUARY	FEBRUARY	MARCH	APRIL			
2015-16	6-1-0-0	5-6-0-1	4-5-0-0	4-6-1-0	8-2-0-1	8-2-1-0	4-1-2-0			
2016-17	2-3-1-0	7-2-0-0	4-6-1-1	8-1-0-1	10-2-0-0	8-3-1-0	4-3-0-0			
2017-18	4-3-1-0	3-7-0-0	8-3-0-0	7-4-0-0	7-2-0-0	6-4-2-1	1-5-0-0			
TOTALS	12-7-2-0	15-15-0-1	16-14-1-1	19-11-1-1	25-6-0-1	22-9-4-1	9-9-2-0			

ALL-TIME RECORDS AT THE ALL-STAR BREAK AND AT THE HALFWAY POINT						
SEASON	DATE OF ALL-STAR Game (Host team)	RECORD BEFORE	RECORD After	FIRST HALF OF SEASON	SECOND HALF Of Season	OVERALL Record
2015-16	FEB. 1 (SYR)	19-18-1-1	20-5-3-1	17-15-1-1	22-8-3-1	39-23-4-2
2016-17	JAN. 30 (LV)	21-12-2-2	22-8-1-0	18-12-2-2	25-8-1-0	43-20-3-2
2017-18	JAN. 29 (UTIC)	22-17-1-0	14-11-2-1	19-14-1-0	17-14-2-1	36-28-3-1
TOTALS		62-47-4-3	56-24-6-2	54-31-4-3	64-30-6-2	118-71-10-5

ALL-TIME GULLS RECORD BY DAY OF THE WEEK							
SEASON	SUNDAY	MONDAY	TUESDAY	WEDNESDAY	THURSDAY	FRIDAY	SATURDAY
2015-16	2-1-2-0		3-0-0-0	5-4-1-1	0-2-0-0	13-8-0-1	16-8-1-0
2016-17	2-2-1-1	1-0-0-1	4-1-1-0	7-3-0-0	1-0-0-0	16-5-1-0	12-9-0-0
2017-18	2-4-0-1	0-1-0-0	4-0-1-0	6-7-0-0		8-9-1-0	16-7-1-0
TOTALS	6-7-2-2	1-1-0-1	11-1-2-0	18-14-1-1	1-2-0-0	37-22-2-1	44-24-2-0

ALL-TIME GL	ALL-TIME GULLS RECORD BY DIVISION/CONFERENCE						
SEASON	PACIFIC	CENTRAL	ATLANTIC	NORTH	OVERALL		
2015-16	35-19-4-2	4-4-0-0			39-23-4-2		
2016-17	37-19-2-2	6-1-1-0			43-20-3-2		
2017-18	28-27-2-1	8-1-1-0			36-28-3-1		
TOTALS	100-65-8-5	18-6-2-0			118-71-10-5		

#### ALL-TIME DUCKS RECORD VS. GOALS SCORED & ALLOWED

							WHI	EN ALLOWIN	G			
SEASON	O GOALS	I GOAL	2 GOALS	3 GOALS	4 GOALS	5+ GOALS	O GOALS	I GOAL	2 GOALS	3 GOALS	4 GOALS	5+ GOALS
2015-16	0-6-0-0	0-5-2-0	3-5-0-0	16-4-0-2	9-2-2-0	11-1-0-0	2-0-0-0	11-0-0-0	19-1-2-0	3-5-0-2	1-8-0-0	3-9-2-0
2016-17	0-6-0-0	0-6-1-0	4-2-1-1	12-3-1-0	12-2-0-1	15-1-0-0	5-0-0-0	14-0-0-0	12-2-1-0	10-7-1-1	1-2-1-0	1-9-0-1
2017-18	0-5-0-0	0-8-1-0	4-10-1-0	7-5-0-0	12-0-1-1	13-0-0-0	4-0-0-0	7-1-0-0	10-3-1-0	17-7-1-0	1-8-0-0	1-9-1-1
TOTALS	0-17-0-0	0-19-4-0	11-17-2-1	35-12-1-2	33-4-3-2	39-2-0-0	11-0-0-0	32-1-0-0	41-6-4-0	30-19-2-3	3-18-1-0	5-27-3-2

BACK-TO-BACK SITUATIONS			ALL-TIME OVERTIME RECORDS				
SEASON	FIRST GAME	SECOND GAME	SEASON	OT GAMES	HOME	ROAD	TOTAL
2015-16	14-9-0-1	13-8-3-0	2015-16	13	6-3-1	5-1-1	11-4-2
2016-17	13-6-1-1	10-10-1-0	2016-17	15	3-1-1	7-2-1	10-3-2
2017-18	11-8-1-0	10-9-1-0	2017-18	13	4-1-0	5-2-1	9-3-1
TOTALS	38-23-2-2	33-27-5-0	TOTALS (W-OTL-SOL)	28	9-4-2	12-3-2	30-10-5

### **RECORD STREAKS**

WINNING STREAKS		
LONGEST WINNING STREAKS	LONGEST HOME WINNING STREAKS	LONGEST ROAD WINNING STREAKS
8 games (Jan. 26-Feb. 17, 2018)	7 games (Feb. 24-Mar. 22, 2017)	5 games (Jan. 17-Feb. 11, 2018)
8 games (Nov. 11-Dec. 2, 2016)	6 games (Feb. 3-Mar. 2, 2018)	5 games (Jan. 25-Feb. 7, 2017)
5 games (Dec. 9-23, 2017)	6 games (Jan. 7-Feb. 14, 2017)	4 games (Dec. 29, 2016-Jan. 16, 2017
5 games (Jan. 7-20, 2017)	6 games (Nov. 11-Dec. 6, 2016)	3 games (Feb. 10-28, 2017)
4 games (Jan. 26-Feb. 6, 2018)	6 games (Oct. 10-Nov. 11, 2015)	3 games (Nov. 26-Dec. 2, 2016)
4 games (Jan. 3-10, 2018)	4 games (Mar. 15-22, 2017)	3 games (Mar. 27-Apr. 9, 2016)
4 games (Feb. 24-Mar. 3, 2017)	4 games (Feb. 20-Mar. 4, 2016)	3 games (Mar. 8-Mar. 19, 2016)
4 games (Mar. 8-16, 2016)	3 games (Dec. 13-22, 2017)	3 games (Feb. 12-19, 2016)
4 games (Dec. 12-26, 2015)	3 games (Oct. 30-Nov. 3, 2015)	
4 games (Oct. 10-23, 2015)	3 games (Nov. 27-Dec. 26, 2015)	

LOSING STREAKS		
LONGEST LOSING STREAKS	LONGEST HOME LOSING STREAKS	LONGEST ROAD LOSING STREAKS
5 games (Dec. 10-17, 2016; 0-5-0-0)	4 games (Nov. 3-11, 2017; 0-4-0-0)	5 games (Mar. 31-Apr. 14, 2018; 0-5-0-0)
5 games (Nov. 14-25, 2015; 0-5-0-0)	3 games (Jan. 13-20, 2018; 0-3-0-0)	3 games (Dec. 4-11, 2015; 0-3-0-0)
3 games (Nov. 22-26, 2017; 0-3-0)	3 games (Dec. 13-17, 2016; 0-3-0-0)	3 games (Oct. 29-Nov. 5, 2016; 0-3-0-0)
3 games (Apr. 5-8, 2017; 0-3-0-0)	2 games (Mar. 25-Apr. 7, 2017; 0-2-0-0)	3 games (Nov. 18-21, 2015; 0-3-0-0)
3 games (Dec. 4-11, 2015; 0-3-0-0)	2 games (Feb. 10-17, 2016; 0-2-0-0)	
	2 games (Jan. 8-9, 2016; 0-2-0-0)	
	2 games (Nov. 14-25, 2015; 0-2-0-0)	

UNBEATEN STREAKS		
LONGEST UNBEATEN STREAKS	LONGEST HOME UNBEATEN STREAKS	LONGEST ROAD UNBEATEN STREAKS
12 games (Jan. 7-Feb. 7, 2017; 11-0-0-1)	7 games (Feb. 3-Mar. 16, 2018; 8-0-1-0)	10 games (Dec. 29, 2016-Feb. 7, 2017; 9-0-0-1)
11 games (Feb. 19-Mar. 16, 2016; 9-0-1-1)	7 games (Feb. 20-Mar. 16, 2016; 6-0-1-0)	7 games (Feb. 12-Mar. 19, 2016; 7-0-0-1)
8 games (Jan. 26-Feb. 17, 2018; 8-0-0-0)	7 games (Oct. 10-Nov. 13, 2015; 6-0-0-1)	5 games (Jan. 17-Feb. 11, 2018; 5-0-0-)
7 games (Feb. 24-Mar. 10, 2017; 6-0-1-0)	3 games (Apr. 2-6, 2016; 2-0-1-0)	4 games (Feb. 10-Mar. 5, 2017; 3-0-1-0)
7 games (Mar. 27-Apr. 10, 2016; 5-0-2-0)		4 games (Mar. 27-Apr. 10, 2016; 3-0-1-0)

WINLESS STREAKS		
LONGEST WINLESS STREAKS	LONGEST HOME WINLESS STREAKS	LONGEST ROAD WINLESS STREAKS
7 games (Dec. 10-27, 2016; 0-5-1-1)	6 games (Dec. 13, 2016-Jan. 6, 2017; 0-4-1-1)	5 games (Mar. 31-Apr. 14, 2018; 0-5-0-0)
6 games (Nov. 13-25, 2015; 0-5-0-1)	5 games (Jan. 8-29, 2016; 0-4-1-0)	5 games (Feb. 18-Mar. 10, 2018; 0-3-1-1)
5 games (Oct. 26-Nov. 5, 2016; 0-4-1-0)	3 games (Dec. 13-17, 2016; 0-3-0-0)	4 games (Oct. 28-Nov. 5, 2016; 0-3-1-0)
5 games (Jan. 8-16, 2016; 0-4-1-0)	3 games (Nov. 13-25, 2015; 0-2-0-1)	3 games (Oct. 20-27, 2017; 0-2-1-0)
		3 games (Dec. 4-11, 2015; 0-3-0-0)
		3 games (Nov. 18-21, 2015; 0-3-0-0)

SEASON-BY	EASON-BY-SEASON STREAKS					
SEASON	LONGEST WINNING STREAK	LONGEST LOSING STREAK	LONGEST UNBEATEN STREAK	LONGEST WINLESS STREAK		
2015-16	4 games (four times)	5 games (Nov. 14-25, 2015; 0-5-0-0)	11 games (Feb. 19-Mar. 16, 2016; 9-0-1-1)	6 games (Nov. 13-25, 2015; 0-5-0-1)		
2016-17	8 games (Nov. 11-Dec. 2, 2016)	5 games (Dec. 10-17, 2016; 0-5-0-0)	12 games (Jan. 7-Feb. 7, 2017; 11-0-0-1)	7 games (Dec. 10-27, 2016; 0-5-1-1)		
2017-18	8 games (Jan. 26-Feb. 17, 2017)	3 games (four times)	8 games (Jan. 26-Feb. 17, 2018; 8-0-0-0)	4 games (Mar. 4-10, 2018; 0-1-2-1)		

#### ALL-TIME HAT TRICKS:

FOR (3):	AGAINS
Andy Welinski; SD @ TUC, Mar. 31, 2017 (Langhammer/Hill), 3-1=4 pts.	Adrian
Corey Tropp; SD @ TEX, Jan. 3, 2018 (McKenna), 3-0=3 pts.	Tomas
Giovanni Fiore, SD @ TUC, Jan. 17, 2018 (Hill), 3-0=3 pts.	Brenda

#### GAINST (5):

Adrian Kempe; SD @ ONT, Nov. 5, 2015 (Gibson), 3-0=3 pts.

Tomas Jurco; SD @ GR, Nov. 20, 2015 (Gibson), 3-1=4 pts.

Brendan Ranford; SD vs. TEX, Jan. 16, 2016 (Tokarski), 3-1=4 pts.

Hunter Shinkaruk; SD @ STK, Apr. 5, 2017 (Enroth), 3-0=3 pts.

Curtis McKenzie; SD vs. TEX, Nov. 8, 2017 (Boyle), 3-2=5 pts.

FOR (9):	AGAINST (4):	
"Brandon Montour vs. Troy Grosenick; no goal Nov. 13, 2015 vs. SJ"	"Andrew Miller vs. John Gibson; no goal Oct. 16, 2015 vs. BAK"	
"Joe Cramarossa vs. Martin Spencer; no goal Jan. 3, 2016 vs. SA"	"Barclay Goodrow vs. Dustin Tokarski; goal Dec. 10, 2016 @ SJ"	
"Kyle Bonis vs. Troy Grosenick; no goal Jan. 13, 2016 vs. SJ"	"Caleb Herbert vs. Kevin Boyle; no goal Dec. 31, 2016 @ TEX"	
"Kenny Ryan vs. Roman Will; goal Jan. 19, 2016 vs. SA"	"Sam Herr vs. Reto Berra; no goal Mar. 2, 2018 vs. ONT"	
"Harry Zolnierczyk vs. Maxime Legace; no goal Jan. 23, 2016 vs. TEX"		
"Ondrej Kase vs. Peter Budaj; no goal Mar. 12, 2016 vs. ONT"		
"Jordan Samuels-Thomas vs. Landon Bow; goal Dec. 29, 2016 @ TEX"		
"Corey Tropp vs. Ville Husso; no goal Mar. 13, 2018 vs. SA"		
"Corey Tropp vs. Jeff Zatkoff; no goal Mar. 30, 2018 vs. CLE"		

ALL-TIME SHUTOUTS	
BY THE GULLS (II)	BY THE OPPONENTS (IG)
Oct. 23, 2015 @ San Jose, 3-0 (John Gibson - 23 saves)	Oct. 24, 2015 @ Bakersfield, 3-0 (Laurent Brossoit - 24 saves)
Dec. 12, 2015 @ San Jose, 5-0 (Matt Hackett - 32 saves)	Nov. 18, 2015 @ Stockton, 4-0 (Kevin Poulin - 21 saves)

#### ALL-TIME TOP GAMES BY GULLS REGULAR SEASON

FOUR-OR-MORE POINTS	FOUF	₹-0R-	MORE	POINT	S
---------------------	------	-------	------	-------	---

PLAYER	DATE	OPPONENT	GOALS	ASSISTS	POINTS	+/-
Brandon Montour	11/11/15	vs. Bakersfield	2	2	4	+2
Brandon Montour	12/26/16	vs. Tucson	1	3	4	+2
Andy Welinski	3/31/17	@ Tucson	3	1	4	+3
Spencer Abbott	11/17/17	vs. Tucson	2	2	4	0
Kalle Kossila	1/3/18	@ Texas	0	4	4	0

#### **THREE-OR-MORE GOALS**

PLAYER	DATE	OPPONENT	GOALS
Andy Welinski	3/31/17	@ Tucson	3
*Corey Tropp	1/3/18	@ Texas	3
*Giovanni Fiore	1/17/18	@ Tucson	3
*Natural Hat Trick			

FOUR-OR-MORE AS	SISTS		
PLAYER	DATE	OPPONENT	ASSISTS
KALLE KOSSILA	1/3/18	@ TEXAS	4

#### **40-OR-MORE SAVES**

GOALTENDER	DATE	OPPONENT	SAVES	SHOTS FACED	FINAL SCORE
Kevin Boyle	2/17/18	vs. Ontario	55	53	5-2 win
Reto Berra	1/5/18	vs. San Jose	46	46	5-0 win
Kevin Boyle	3/30/18	vs. Cleveland	44	45	3-1 win
Reto Berra	1/19/18	vs. San Jose	43	46	3-2 loss
Reto Berra	3/2/18	vs. Ontario	41	45	5-4 win
Leland Irving	11/3/17	vs. Ontario	41	42	1-0 loss
Dustin Tokarski	12/2/16	@ Stockton	41	43	3-2 win
Anton Khudobin	2/27/16	vs. San Jose	41	43	5-2 win
Kevin Boyle	3/4/18	@ Stockton	40	44	5-4 loss
Kevin Boyle	12/11/16	@ San Jose	40	43	3-0 loss
Anton Khudobin	2/10/16	vs. Bakersfield	40	43	4-2 loss
Ryan Faragher	12/5/15	@ Stockton	40	43	4-2 loss

#### ALL-TIME TOP INDIVIDUAL SCORING STREAKS BY DUCKS

POINT STREAKS	GOAL STREAKS	ASSIST STREAKS
C. Tropp – 9 games (12/9/17-1/3/18), 8-6=14 pts.	B. Montour - 5 games (12/26/16-1/16/17), 6 goals	S. Carrick - 4 games (3/24/17-4/1/17), 5 assists
N. Kerdiles - 9 games (2/26/16-3/18/16), 7-9=16 pts.	C. Mueller – 4 games (3/4/16-3/11/16), 6 goals	
K. Kossila – 8 games (12/29/16-1/20/17), 4-8=12 pts.	S. Noesen – 3 games (12/6/16-12/31/16), 3 goals	
K. Kossila – 7 games (12/9/17-12/30/17, 4=8=12 pts.	N. Kerdiles – 3 games (3/12/18-3/18/16), 3 goals	
C. Tropp – 7 games (2/24/17-3/10/17), 6-6=12 pts.	N. Kerdiles – 3 games (11/27/15-12/4/15), 3 goals	
B. Montour - 7 games (12/26/16-1/22/17), 6-6=12 pts.		
C. Tropp – 7 games (11/5/16-11/27/16), 3-7=10 pts.		
S. Noesen – 7 games (12/12/15-1/1/16), 3-5=8 pts.		

S. Carrick – 6 games (2/14/18-3/2/18), 4-6=10 pts. K. Roy – 6 games (11/4/17-1/19/18), 4-5=9 pts.

S. Theodore – 6 games (3/16/16-4/6/16), 1-8=9 pts. C. Mueller – 6 games (2/26/16-3/11/16), 7-6=13 pts.

B. Montour – 6 games (11/20/15-12/4/15), 2-5=7 pts.

K. Kossila - 5 games (3/13/18-3/25/18), 2-3=5 pts.

K. Roy - 5 games (2/6/18-2/17/18), 1-5-6 pts.

G. Fiore – 5 games (10/13/17-10/25/17), 2-3=5 pts.

N. Kerdiles - 5 games (2/10/17-2/18/17), 3-4=7 pts.

### **ALL-TIME TOP GAMES**



#### ALL-TIME TOP GAMES BY OPPONENTS

#### FOUR-OR-MORE POINTS

PLAYER	DATE	OPPONENT	GOALS	ASSISTS	POINTS	+/-
Tomas Jurco	11/20/15	at Grand Rapids	3	1	4	0
Brendan Ranford	1/16/16	vs. Texas	3	1	4	+1
Brett Ritchie	2/17/16	vs. Texas	1	3	4	+3
Matt Frattin	11/5/16	@ Stockton	2	2	4	0
Morgan Klimchuk	10/26/16	vs. Stockton	2	2	4	+4
Daniel Pribyl	10/26/16	vs. Stockton	1	3	4	+3
Curtis McKenzie	11/8/17	vs. Texas	3	2	5	+2
Travis Morin	11/8/17	vs. Texas	0	4	4	0
Dylan Strome	11/22/17	@ Tucson	2	2	4	+2

#### THREE-OR-MORE GOALS

PLAYER	DATE	OPPONENT	GOALS
Adrian Kempe	11/5/15	@ Ontario	3
Tomas Jurco	11/20/15	@ Grand Rapids	3
Brendan Ranford	1/16/16	vs. Texas	3
Hunter Shinkaruk	4/5/17	@ Stockton	3
Curtis McKenzie	11/8/17	vs. Texas	3

#### 40-OR-MORE SAVES

GOALTENDER	DATE	OPPONENT	SAVES	SHOTS FACED	FINAL SCORE
Laurent Brossoit	12/4/15	@ Bakersfield	41	45	6-4 loss
Maxime Lagace	2/17/16	vs. Texas	42	45	6-3 loss
Kevin Poulin	2/24/16	@ Stockton	47	50	4-3 loss
Eetu Laurikainen	4/6/16	vs. Bakersfield	44	50	6-5 win
Michael Houser	4/16/16	vs. Ontario	40	43	3-2 win
Jon Gillies	12/16/16	vs. Stockton	44	47	5-3 loss
Jon Gillies	12/17/16	vs. Stockton	48	49	3-1 loss
Nick Ellis	2/12/17	vs. Bakersfield	41	45	4-0 win
Jonas Gustavsson	3/25/17	vs. Bakersfield	44	45	3-1 loss
Nick Ellis	11/24/17	vs. Bakersfield	41	42	4-1 loss
Eddie Lack	12/16/17	vs. Stockton	40	43	4-1 win
Scott Wedgewood	4/7/18	vs. Ontario	44	47	3-2 win

### **GULLS ALL-TIME LEADERS**

POINTS			
	G	Α	PTS.
Corey Tropp	43	65	108
Kalle Kossila	37	69	106
Brandon Montour	25	64	89
Kevin Roy	30	53	83
Nic Kerdiles	37	39	76
Antoine Laganiere	37	32	69
Andy Welinski	16	48	64
Chris Mueller	20	37	57
Shea Theodore	14	43	57
Sam Carrick	16	36	52
Jaycob Megna	7	44	51
Stefan Noesen	16	31	47

#### GOALS Corey Tropp 43 Kalle Kossila 37 Nic Kerdiles 37 Antoine Laganiere 37 Kevin Roy 30 Brandon Montour 25 **Chris Mueller** 20 18 Giovanni Fiore Mike Sgarbossa 18 Chris Wagner 18 Eric Fehr 17 Stefan Noesen 16 Nick Ritchie 16

#### ASSISTS

Kelle Kerelle	60
Kalle Kossila	69
Corey Tropp	65
Brandon Montour	64
Kevin Roy	53
Andy Welinski	48
Jaycob Megna	44
Shea Theodore	43
Nic Kerdiles	39
Chris Mueller	37
Sam Carrick	37
Antoine Laganiere	32
Stefan Noesen	31
Mike Sgarbossa	27

#### GAMES PLAYED

Jaycob Megna	178
Corey Tropp	127
Kalle Kossila	126
Nic Kerdiles	121
Antoine Laganiere	121
Andy Welinski	119
Keaton Thompson	116
Kevin Roy	114
Brandon Montour	104
Jeff Schultz	101
Scott Sabourin	98
Stu Bickel	89

#### PLUS-MINUS

Jaycob Megna	54	
Kalle Kossila	18	
Brandon Montour	17	
Matt Bailey	14	
Jacob Larsson	12	
Chris Wagner	11	
Kyle MacKinnon	11	
Ondrej Kase	10	
Shea Theodore	8	
Max Gortz	8	
Marcus Pettersson	7	

#### PENALTY MINUTES

Stu Bickel	405
Scott Sabourin	227
Corey Tropp	183
Brian McGrattan	144
Nic Kerdiles	129
Mike Liambas	104
Sam Carrick	103
Stefan Noesen	96
Shane O'Brien	81
Joseph Cramarossa	76
Jaycob Megna	76
Brandon Montour	76

#### POWER PLAY GOALS

Corey Tropp	23	
Kalle Kossila	13	
Nic Kerdiles	10	
Antoine Laganiere	10	
Kevin Roy	10	
Brandon Montour	9	
Andy Welinski	8	
Nick Ritchie	8	
Chris Mueller	8	
Shea Theodore	7	
Eric Fehr	6	
Mitch Hults	5	
Stefan Noesen	5	

#### POWER PLAY POINTS

	G	Α	PTS
Kalle Kossila	13	36	49
Corey Tropp	23	22	45
Brandon Montour	9	32	41
Andy Welisnki	8	25	33
Shea Theodore	7	23	30
Kevin Roy	10	18	28
Chris Mueller	8	18	26
Nicolas Kerdiles	10	14	24
Antoine Laganiere	10	12	22
Stefan Noesen	5	12	17
Spencer Abbott	4	13	17
Sam Carrick	4	10	14
Giovanni Fiore	4	8	12
Nick Ritchie	8	3	11
Eric Fehr	6	5	11

#### SHORTHANDED GOALS

Jordan Samuels-Thor	nas 3	
Chris Wagner	3	
Matt Bailey	2	
Ryan Garbutt	2	
Stefan Noesen	2	
Kyle Bonis	1	
Joseph Cramarossa	1	
Max Friberg	1	
Tim Jackman	1	
Nicolas Kerdiles	1	
Kalle Kossila	1	
Antoine Laganiere	1	
Mike Liambas	1	
Jaycob Megna	1	
Scott Sabourin	1	
Corey Tropp	1	

#### SHORTHANDED ASISTS

Jaycob Megna	4
Antoine Laganiere	2
Andrew Welinski	2
Jeff Schultz	2
Corey Tropp	2
Kyle MacKinnon	2
Matt Bailey	1
Stu Bickel	1
Sam Carrick	1
Korbinian Holzer	1
Kalle Kossila	1
Zac Larraza	1
Brandon Montour	1
Tyler Morley	1
Chris Mueller	1
Stefan Noesen	1
Shane O'Brien	1
Steve Oleksy	1
Nick Ritchie	1
J. Samuels-Thomas	1
Mike Sgarbossa	1
Shea Theodore	1

#### SHORTHANDED POINTS

	G	Α	PTS.
Jaycob Megna	1	4	5
J. Samuels-Thomas	3	1	4
Antoine Laganiere	1	2	3
Chris Wagner	3	0	3
Matt Bailey	2	1	3
Stefan Noesen	2	0	2
Ryan Garbutt	2	0	2
Kyle MacKinnon	0	2	2
Kalle Kossila	1	1	2
Jeff Schultz	0	2	2
Andrew Welinski	0	2	2
Corey Tropp	0	2	2

### **GULLS ALL-TIME LEADERS / GULLS HONOR ROLL**

GAME-WINNING GOALS		
Corey Tropp	8	
Antoine Laganiere	6	
Brandon Montour	6	
Kevin Roy	6	
Eric Fehr	5	
Nicolas Kerdiles	5	
Kalle Kossila	5	
Chris Wagner	5	
Stefan Noesen	4	

SHOTS	
Kalle Kossila	329
Brandon Montour	313
Kevin Roy	282
Nicolas Kerdiles	280
Antoine Laganiere	273
Corey Tropp	224
Shea Theodore	202
Jaycob Megna	194
Stefan Noesen	178
Giovanni Fiore	164

#### OVERTIME GOALS

OTENTINE CONEC	
Brandon Montour	2
Tyler Morley	2
Stefan Noesen	2
Mike Sgarbossa	2
Corey Tropp	2
Chris Wagner	2
Jacob Larsson	1
Eric Fehr	1
Dennis Rasmussen	1
Nick Ritchie	1
Kevin Roy	1
Kiefer Sherwood	1
Ryan White	1
Kevin Roy	1

# GULLS HONOR ROLL

### **ALL-STAR GAME**

NICK RITCHIE – 2016 (Syracuse)

BRANDON MONTOUR – 2016 (Syracuse)

BRANDON MONTOUR – 2017 (Lehigh Valley)

ANDY WELINSKI – 2018 (UTICA) FIRST TEAM AHL ALL-STAR Brandon Montour - 2015-16

AHL ALL-ROOKIE TEAM BRANDON MONTOUR - 2015-16

AHL GOALTENDER OF THE MONTH JHONAS ENROTH - JANUARY 2017

#### AHL ROOKIE OF THE MONTH BRANDON MONTOUR - NOVEMBER 2015

AHL PLAYER OF THE WEEK KALLE KOSSILA - JANUARY 7, 2018

PLAYER		ME WITH SAN DIEG						
	SEASONS	POS-NO.	GP	G	A	PTS	PIM	+/-
pencer Abbott cquired by Anaheim from Chicag xchange for future consideratior		RW - 11 n exchange for Kent	33 ton Helgesen and a	9 seventh-round sel	25 ection in the 2019	<b>34</b> NHL Draft, Mar. 1, 20	4 17. Traded to Bin	<b>+2</b> ghamton i
<b>latt Bailey</b> igned as a free agent, Mar. 26, 20	2015-16 D15. Became a free a	<b>RW - 22</b> gent, July 1, 2016.	51	6	13	19	34	+14
<b>fatt Berry</b> Signed as a free agent, July 8, 201	2015-16 I5. Became a free ag	<b>RW - 32</b> ent, July 1, 2016.	15	3	1	4	4	0
<b>Stu Bickel</b> Signed as a free agent, Oct. 9, 201	<b>2015-17</b> 5. Signed as a free a	<b>RW/D - 2</b> gent, Sept. 8, 2016.	<b>85</b> Signed as a free ag	<b>3</b> ent, July 1, 2018.	10	13	358	-15
<b>Jared Boll</b> Signed by Anaheim as a free agen	<b>2017-18</b> t, July 5, 2016. Beca	RW - 40 me a free agent, Jul	<b>15</b> y 1, 2018.	1	2	3	19	+1
<b>Kyle Bonis</b> Signed to a professional tryout a	<b>2015-16</b> greement (PTO), Nov	LW - 14 . 24, 2015. Released	<b>32</b> I from PTO, Mar. 2, 2	<b>4</b> 2016.	6	10	6	+6
<b>Austen Brassard</b> Signed to a professional tryout ag	<b>2016-17</b> preement (PTO), Nov.	<b>RW - 43</b> 5, 2016. Signed as	<b>20</b> a free agent, Nov. 29	<b>2</b> 9, 2016. Became a	<b>2</b> free agent, July 1,	<b>4</b> 2017.	13	+1
Rocco Carzo Signed a professional tryout agre	<b>2015-16</b> ement (PTO), Jan. 15	<b>LW - 12</b> , 2016.	1	0	0	0	0	-1
<b>Brian Cooper</b> Selected by Anaheim in the fifth r	2015-18 ound (127th overall)	<b>D - 6</b> of the 2012 NHL Dra	<b>82</b> aft. Signed as a free	<b>4</b> agent, Sept. 8, 20	16 16. Became a free	<b>20</b> agent, July 1, 2018.	35	-3
Joseph Cramarossa Selected by Anaheim in the third i	2015-17 round (65th overall)	LW - 19 of the 2011 NHL Ent	63 try Draft. Claimed o	11 ff waivers by Vand	6 couver, Mar. 1, 201	17 7.	76	-13
Robert Czarnik Signed to a professional tryout ag	2015-16 greement (PTO), Jan	C - 21 . 12, 2016. Released	3 I from PTO, Jan. 22,	0 , 2016.	0	0	0	-3
Simon Despres Acquired by Anaheim from Pittsb	2015-16 urgh in exchange for	D - 6 Ben Lovejoy, Mar. 2	4 2, 2015. Became a fi	1 ree agent, June 16	1 5, 2017.	2	6	-4
Emerson Etem Claimed by Anaheim off waivers f	2016-17 rom Vancouver, Oct.	RW - 20 13, 2016. Became a	1 a free agent, July 1,	1 2017.	0	1	0	-2
Eric Fehr Loaned by Toronto to San Diego, I	2017-18 Nov. 17, 2018. Tradeo	C - 21 I by Toronto to San	34 Jose, ending loan to	17 5 San Diego, Feb. 1	11 20, 2018.	28	33	+6
Chris Forney Signed to an amateur tryout agree	2017-18 ement (PTO), Mar. 14	D - 36 , 2018.	3	0	0	0	0	-2
					10		•	-4
	2015-16 ound (143rd overall)	RW - 12 of the 2011 NHL Dr	25 aft. Traded by Anah	5 eim to Montreal i	12 n exchange for Dus	17 tin Tokarski, Jan. 7,	2 2016.	-4
Max Friberg Selected by Anaheim in the fifth r Ryan Garbutt Acquired by Anaheim from Chicaç	ound (143rd overall) 2016-17	of the 2011 NHL Dr LW - 18	aft. Traded by Anah 28	eim to Montreal i	n exchange for Dus 6			-4 +8
Selected by Anaheim in the fifth r Ryan Garbutt Acquired by Anaheim from Chicaç Martin Gernat	ound (143rd overall) 2016-17 go in exchange for Ji 2015-16	of the 2011 NHL Dr LW - 18 ri Sekac, Jan. 21, 20 D - 3	raft. Traded by Anah 28 016. Became a free a 5	eim to Montreal in 4 agent, July 1, 201 0	n exchange for Dus 6 7. 0	tin Tokarski, Jan. 7, 10 0	2016. 45 2	-
Selected by Anaheim in the fifth r Ryan Garbutt Acquired by Anaheim from Chicag Martin Gernat Acquired from Edmonton with a fo Max Gortz	ound (143rd overall) 2016-17 Jo in exchange for Ji 2015-16 Durth-round selectio 2016-17	of the 2011 NHL Dr LW - 18 ri Sekac, Jan. 21, 20 D - 3 n in the 2016 NHL D RW - 19	aft. Traded by Anah 28 016. Became a free a 5 traft in exchange fo 28	eim to Montreal i 4 agent, July 1, 201 0 r Patrick Maroon, 4	n exchange for Dus 6 7. 0 Feb. 29, 2016. Bec 15	tin Tokarski, Jan. 7, 10 0 ame a free agent, Ju 19	2016. 45 2	+8
Selected by Anaheim in the fifth r Ryan Garbutt Acquired by Anaheim from Chicaq Martin Gernat Acquired from Edmonton with a fo Max Gortz Acquired by Anaheim from Nashv Nate Guenin	ound (143rd overall) 2016-17 go in exchange for Ji 2015-16 ourth-round selectio 2016-17 ille in exchange for I 2016-17	of the 2011 NHL Dr LW - 18 ri Sekac, Jan. 21, 20 D - 3 n in the 2016 NHL D RW - 19 eft wing Andrew O'E D - 5	aft. Traded by Anah 28 016. Became a free : 5 braft in exchange fo 28 Brien, Jan. 19, 2017. 56	eim to Montreal i 4 agent, July 1, 201 0 r Patrick Maroon, 4	n exchange for Dus 6 7. 0 Feb. 29, 2016. Bec 15	tin Tokarski, Jan. 7, 10 0 ame a free agent, Ju 19	2016. 45 2 Ily 1, 2016.	+8 +2
Selected by Anaheim in the fifth r Ryan Garbutt Acquired by Anaheim from Chicaq Martin Gernat Acquired from Edmonton with a fo Max Gortz Acquired by Anaheim from Nashv Nate Guenin Signed by Anaheim as a free agen Greger Hanson	ound (143rd overall) 2016-17 30 in exchange for Ji 2015-16 0urth-round selectio 2016-17 ille in exchange for I 2016-17 tt, July 2, 2016. Beca 2015-17	of the 2011 NHL Dr LW - 18 ri Sekac, Jan. 21, 2( D - 3 n in the 2016 NHL D RW - 19 eft wing Andrew O'E D - 5 me a free agent, Ju LW - 34	aft. Traded by Anah 28 016. Became a free of 5 braft in exchange fo 28 3rien, Jan. 19, 2017. 56 ly 1, 2017. 9	eim to Montreal i 4 agent, July 1, 201 0 r Patrick Maroon, 4 Became a restric 2 1	n exchange for Dus 6 7. 0 Feb. 29, 2016. Bec 15 ted free agent, Jul 10 2	tin Tokarski, Jan. 7, 10 0 ame a free agent, Ju 19 y 1, 2017. 12 3	2016. 45 2 1/y 1, 2016. 21 28 6	+8 +2 +8
Selected by Anaheim in the fifth r Ryan Garbutt Acquired by Anaheim from Chicaq Martin Gernat Acquired from Edmonton with a fo Max Gortz Acquired by Anaheim from Nashv Nate Guenin Signed by Anaheim as a free agen Greger Hanson Signed to a professional tryout ag Fim Jackman Acquired from Calgary in exchang	ound (143rd overall) 2016-17 30 in exchange for Ji 2015-16 2016-17 ille in exchange for I 2016-17 it, July 2, 2016. Beca 2015-17 greement (PTO), Jan 2015-16 ge for a sixth-round s	of the 2011 NHL Dr LW - 18 ri Sekac, Jan. 21, 2( D - 3 n in the 2016 NHL D RW - 19 eft wing Andrew O'E D - 5 me a free agent, Ju LW - 34 11, 2017. Signed a: RW - 34	aft. Traded by Anah 28 016. Became a free : 5 braft in exchange fo 28 Brien, Jan. 19, 2017. 56 ly 1, 2017. 9 s a free agent, Aug. 22	eim to Montreal i 4 agent, July 1, 201 0 r Patrick Maroon, 4 Became a restric 2 1 22, 2017. Release 1	exchange for Dus 6 7. 0 Feb. 29, 2016. Bec 15 ted free agent, Jul 10 2 d from Standard P 1	tin Tokarski, Jan. 7, 10 0 ame a free agent, Ju 19 y 1, 2017. 12 3 ayer Contract, Jan. 2	2016. 45 2 1/y 1, 2016. 21 28 6 1, 2018. 33	+8 +2 +8 +4 +2 -3
Selected by Anaheim in the fifth r Ryan Garbutt	ound (143rd overall) 2016-17 30 in exchange for Ji 2015-16 2016-17 ille in exchange for I 2016-17 it, July 2, 2016. Beca 2015-17 greement (PTO), Jan 2015-16 9 for a sixth-round i 1, Feb. 29, 2016.	of the 2011 NHL Dr LW - 18 ri Sekac, Jan. 21, 20 D - 3 n in the 2016 NHL D RW - 19 eft wing Andrew O'E D - 5 me a free agent, Ju LW - 34 .11, 2017. Signed a: RW - 34 LW - 34 LW - 13/36	aft. Traded by Anah 28 016. Became a free : 5 braft in exchange fo 28 brien, Jan. 19, 2017. 56 by 1, 2017. 9 s a free agent, Aug. 22 4 NHL Draft, Nov. 27	eim to Montreal i 4 agent, July 1, 201 0 r Patrick Maroon, 4 Became a restric 2 1 22, 2017. Release 1	exchange for Dus 6 7. 0 Feb. 29, 2016. Bec 15 ted free agent, Jul 10 2 d from Standard P 1	tin Tokarski, Jan. 7, 10 0 ame a free agent, Ju 19 y 1, 2017. 12 3 ayer Contract, Jan. 2	2016. 45 2 1/y 1, 2016. 21 28 6 1, 2018. 33	+8 +2 +8 +4 +2 -3

PLAYER								
	SEASONS	POS-NO.	GP	G	Α	PTS	PIM	+/-
Antoine Laganiere Signed as a free agent, July 1, 2	2015-17 2015. Signed as a fi	LW - 28 ree agent, Sept. 8.	121 2016. Became a fre	37 e agent, July 1, 2	32 017.	69	66	-1
ac Larraza	2015-17	LW - 37	29	6	7	13	6	+2
igned to a professional tryout				•	-		v	
Aike Liambas Signed by Anaheim as a free ag	2017-18 ent, July 2, 2017. E	LW - 32 Became a free agen	40 t, July 1, 2018.	4	3	7	104	-5
Kyle MacKinnon	2015-17	C - 10	32	5	7	12	10	+11
igned as a free agent, July 1,	2015. Became a fre	e agent, July 1, 20	17.					
Brian McGrattan	2015-16	RW - 16	58	9	8	17	144	-17
Signed by Anaheim as a free ag	ent, July 10, 2015.	Became a free age	nt, July 1, 2016.					
Brandon McNally Signed to a professional tryout	2016-17 agreement (PTO),	RW - 34 Nov. 5, 2016. Relea	2 ased from PTO, Nov	0 . 5, 2016.	0	0	0	0
James Melindy	2016-18	D - 7/28	11	0	1	1	60	-5
Signed to a professional tryout				uly 31, 2017. Bec				·
Brandon Montour	2015-17	D - 26	104	25	64	89	76	+17
Gelected by Anaheim in the sec				-			-	
aryan Moore	2015-16	RW - 23	29	2	5	7	35	0
Signed by Anaheim as a free ag					-			
yler Morley	2016-17	C - 38/23	50	6	13	19	14	+2
igned to an amateur tryout ag			as a free agent, Se	pt. 8, 2016. Beca	me a free agent, Ju			
Chris Mueller	2015-16	C - 15	63	20	37	57	50	-10
igned by Anaheim as a free ag	ent, July 1, 2015. E	Became a free agen	t, July 1, 2016.					
itefan Noesen	2015-17	RW/C - 11	87	16	31	47	96	-3
cquired from Ottawa with Jak an. 25, 2017.	ob Silfverberg and	a first-round selec	tion in the 2014 NH	IL Entry Draft in e	xchange for Bobby	r Ryan, July 5, 2013	. Claimed off waiv	ers by New Jer
u du u O'Dui u								
Andrew O'Brien	2015-17	D/LW - 25	69	6	10	16	58	+1
Gelected by Anaheim in the fou								+1
								+1 -8
Selected by Anaheim in the fou	rth round (108th or 2015-16	verall) of the 2012 D - 5	NHL Draft. Traded b 57	oy Anaheim to Na	shville in exchange	e for Max Gortz, Jar	. 19, 2017.	
Gelected by Anaheim in the fou Shane O'Brien	rth round (108th or 2015-16	verall) of the 2012 D - 5	NHL Draft. Traded b 57	oy Anaheim to Na	shville in exchange	e for Max Gortz, Jar	. 19, 2017.	
Selected by Anaheim in the fou Shane O'Brien Signed by Anaheim as a free ag	rth round (108th or 2015-16 ent, July 16, 2015. 2016-18	verall) of the 2012 D - 5 Became a free age RW - 36	NHL Draft. Traded b 57 nt, July 1, 2016. 35	by Anaheim to Na 1	shville in exchange 16	e for Max Gortz, Jar 17	n. 19, 2017. 81	-8
Selected by Anaheim in the fou Shane O'Brien Signed by Anaheim as a free ag Austin Ortega	rth round (108th or 2015-16 ent, July 16, 2015. 2016-18	verall) of the 2012 D - 5 Became a free age RW - 36	NHL Draft. Traded b 57 nt, July 1, 2016. 35	by Anaheim to Na 1	shville in exchange 16	e for Max Gortz, Jar 17	n. 19, 2017. 81	-8
Selected by Anaheim in the fou Shane O'Brien Signed by Anaheim as a free ag Austin Ortega Signed as a free agent, Mar. 20	rth round (108th or 2015-16 ent, July 16, 2015. 2016-18 , 2017. Became a fr 2015-16	verall) of the 2012 D - 5 Became a free age RW - 36 ree agent, July 1, 20 D - 7	NHL Draft. Traded b 57 nt, July 1, 2016. 35 018. 43	by Anaheim to Na 1 7	shville in exchange 16 14	e for Max Gortz, Jan 17 21	n. 19, 2017. 81 23	-8 -3
Selected by Anaheim in the fou Shane O'Brien Signed by Anaheim as a free ag Austin Ortega Signed as a free agent, Mar. 20 Joe Piskula	rth round (108th or 2015-16 ent, July 16, 2015. 2016-18 , 2017. Became a fr 2015-16 ent, July 1, 2015. E 2015-16	verall) of the 2012 D - 5 Became a free age RW - 36 ree agent, July 1, 20 D - 7 Became a free agen C - 33	NHL Draft. Traded b 57 nt, July 1, 2016. 35 018. 43 t, July 1, 2016. 1	oy Anaheim to Na 1 7 0 0	shville in exchange 16 14	e for Max Gortz, Jan 17 21	n. 19, 2017. 81 23	-8 -3
Selected by Anaheim in the fou Shane O'Brien Signed by Anaheim as a free ag Austin Ortega Signed as a free agent, Mar. 20 Joe Piskula Signed by Anaheim as a free ag Alichael Pelech Signed to a professional tryout	rth round (108th or 2015-16 ent, July 16, 2015. 2016-18 ,2017. Became a fr 2015-16 ent, July 1, 2015. E 2015-16 agreement (PTO),	verall) of the 2012 D - 5 Became a free age RW - 36 ree agent, July 1, 20 D - 7 Became a free agen C - 33	NHL Draft. Traded b 57 nt, July 1, 2016. 35 018. 43 t, July 1, 2016. 1	oy Anaheim to Na 1 7 0 0	shville in exchange 16 14 5	e for Max Gortz, Jan 17 21 5	n. 19, 2017. 81 23 30	-8 -3 +1
Selected by Anaheim in the fou Shane O'Brien Signed by Anaheim as a free ag Austin Ortega Signed as a free agent, Mar. 20 Joe Piskula Signed by Anaheim as a free ag Aichael Pelech	rth round (108th or 2015-16 ent, July 16, 2015. 2016-18 ,2017. Became a fr 2015-16 ent, July 1, 2015. E 2015-16 agreement (PTO), 2017-18	verall) of the 2012 D - 5 Became a free age RW - 36 ee agent, July 1, 20 D - 7 Became a free agen C - 33 Feb. 13, 2016. Rele C - 39	NHL Draft. Traded t 57 nt, July 1, 2016. 35 018. 43 t, July 1, 2016. 1 1 eased from PTO, Fel 17	oy Anaheim to Na 1 7 0 b. 16, 2016.	shville in exchange 16 14 5 0	e for Max Gortz, Jar 17 21 5 0	1. 19, 2017. 81 23 30 2	-8 -3 +1 0
elected by Anaheim in the fou ihane O'Brien igned by Anaheim as a free ag ustin Ortega igned as a free agent, Mar. 20 ioe Piskula igned by Anaheim as a free ag lichael Pelech igned to a professional tryout lennis Rasmussen igned by Anaheim as a free ag	rth round (108th or 2015-16 ent, July 16, 2015. 2016-18 ,2017. Became a fr 2015-16 ent, July 1, 2015. E 2015-16 agreement (PTO), 2017-18	verall) of the 2012 D - 5 Became a free age RW - 36 ee agent, July 1, 20 D - 7 Became a free agen C - 33 Feb. 13, 2016. Rele C - 39	NHL Draft. Traded t 57 nt, July 1, 2016. 35 018. 43 t, July 1, 2016. 1 1 eased from PTO, Fel 17	oy Anaheim to Na 1 7 0 b. 16, 2016.	shville in exchange 16 14 5 0	e for Max Gortz, Jar 17 21 5 0	1. 19, 2017. 81 23 30 2	-8 -3 +1 0
elected by Anaheim in the fou ihane O'Brien igned by Anaheim as a free ag ustin Ortega igned as a free agent, Mar. 20 loe Piskula igned by Anaheim as a free ag Nichael Pelech igned to a professional tryout lennis Rasmussen igned by Anaheim as a free ag lick Ritchie	rth round (108th o 2015-16 ent, July 16, 2015. 2016-18 , 2017. Became a fr 2015-16 ent, July 1, 2015. E 2015-16 agreement (PTO), 2017-18 ent, July 7, 2017. V 2015-16	verall) of the 2012 D - 5 Became a free age RW - 36 ree agent, July 1, 21 D - 7 Became a free agen C - 33 Feb. 13, 2016. Refe C - 39 Vaived by Anaheim LW - 20	NHL Draft. Traded b 57 nt, July 1, 2016. 35 018. 43 t, July 1, 2016. 1 sased from PTO, Fel 17 , Feb. 12, 2018. 38	y Anaheim to Na 1 7 0 b. 16, 2016. 4	shville in exchange 16 14 5 0 6	e for Max Gortz, Jar 17 21 5 0 10	1. 19, 2017. 81 23 30 2 4	-8 -3 +1 0 -1
elected by Anaheim in the fou hane O'Brien igned by Anaheim as a free ag ustin Ortega igned as a free agent, Mar. 20 oe Piskula igned by Anaheim as a free ag lichael Pelech igned to a professional tryout ennis Rasmussen igned by Anaheim as a free ag ick Ritchie elected by Anaheim in the firs	rth round (108th o 2015-16 ent, July 16, 2015. 2016-18 , 2017. Became a fr 2015-16 ent, July 1, 2015. E 2015-16 agreement (PTO), 2017-18 ent, July 7, 2017. V 2015-16	verall) of the 2012 D - 5 Became a free age RW - 36 ree agent, July 1, 21 D - 7 Became a free agen C - 33 Feb. 13, 2016. Refe C - 39 Vaived by Anaheim LW - 20	NHL Draft. Traded b 57 nt, July 1, 2016. 35 018. 43 t, July 1, 2016. 1 sased from PTO, Fel 17 , Feb. 12, 2018. 38	y Anaheim to Na 1 7 0 b. 16, 2016. 4	shville in exchange 16 14 5 0 6	e for Max Gortz, Jar 17 21 5 0 10	1. 19, 2017. 81 23 30 2 4	-8 -3 +1 0 -1
Selected by Anaheim in the fou Shane O'Brien Signed by Anaheim as a free ag Austin Ortega Signed as a free agent, Mar. 20 Joe Piskula Signed by Anaheim as a free ag Michael Pelech Signed to a professional tryout Dennis Rasmussen	rth round (108th or 2015-16 ent, July 16, 2015. 2016-18 2017. Became a fr 2015-16 ent, July 1, 2015. E 2015-16 agreement (PTO), 2017-18 ent, July 7, 2017. V 2015-16 t round (10th overs 2015-16	verall) of the 2012 D - 5 Became a free age RW - 36 ee agent, July 1, 21 D - 7 Became a free agen C - 33 Feb. 13, 2016. Reld C - 39 Vaived by Anaheim LW - 20 all) of the 2014 NHI RW - 29/34	NHL Draft. Traded t 57 nt, July 1, 2016. 35 018. 43 t, July 1, 2016. 1 tased from PTO, Fel 17 , Feb. 12, 2018. 38 L Draft. 49	y Anaheim to Na 1 7 0 b. 16, 2016. 4 16 8	shville in exchange 16 14 5 0 6 14 5	e for Max Gortz, Jar 17 21 5 0 10 30 13	1. 19, 2017. 81 23 30 2 4 59	-8 -3 +1 0 -1 -3
elected by Anaheim in the fou ihane O'Brien igned by Anaheim as a free ag ustin Ortega igned as a free agent, Mar. 20 oe Piskula igned by Anaheim as a free ag lichael Pelech igned to a professional tryout lennis Rasmussen igned by Anaheim as a free ag lick Ritchie elected by Anaheim in the firs cenny Ryan igned as a free agent, July 1, :	rth round (108th or 2015-16 ent, July 16, 2015. 2016-18 2017. Became a fr 2015-16 ent, July 1, 2015. E 2015-16 agreement (PTO), 2017-18 ent, July 7, 2017. V 2015-16 t round (10th overs 2015-16	verall) of the 2012 D - 5 Became a free age RW - 36 ee agent, July 1, 21 D - 7 Became a free agen C - 33 Feb. 13, 2016. Reld C - 39 Vaived by Anaheim LW - 20 all) of the 2014 NHI RW - 29/34	NHL Draft. Traded t 57 nt, July 1, 2016. 35 018. 43 t, July 1, 2016. 1 tased from PTO, Fel 17 , Feb. 12, 2018. 38 L Draft. 49	y Anaheim to Na 1 7 0 b. 16, 2016. 4 16 8	shville in exchange 16 14 5 0 6 14 5	e for Max Gortz, Jar 17 21 5 0 10 30 13	1. 19, 2017. 81 23 30 2 4 59	-8 -3 +1 0 -1 -3
elected by Anaheim in the fou ihane O'Brien igned by Anaheim as a free ag ustin Ortega igned as a free agent, Mar. 20 ice Piskula igned by Anaheim as a free ag fichael Pelech igned to a professional tryout lennis Rasmussen igned by Anaheim as a free ag lick Ritchie elected by Anaheim in the firs fenny Ryan igned as a free agent, July 1, 1	rth round (108th o 2015-16 ent, July 16, 2015. 2016-18 2017. Became a fr 2015-16 ent, July 1, 2015. E 2015-16 agreement (PTO), 2017-18 ent, July 7, 2017. V 2015-16 t round (10th overs 2015-16 2015. Signed to a p 2016-18	verall) of the 2012 D - 5 Became a free age RW - 36 ee agent, July 1, 20 D - 7 Became a free agen C - 33 Feb. 13, 2016. Reld C - 39 Vaived by Anaheim LW - 20 all) of the 2014 NHI RW - 29/34 rofessional tryout RW - 15	NHL Draft. Traded k 57 nt, July 1, 2016. 35 018. 43 t, July 1, 2016. 1 1 xased from PTO, Fel 17 r, Feb. 12, 2018. 38 L. Draft. 49 agreement (PTO), N 98	oy Anaheim to Na 1 7 0 b. 16, 2016. 4 16 8 kov. 30, 2016. Rel 12	shville in exchange 16 14 5 0 6 14 5 eased from PTO, D 12	e for Max Gortz, Jar 17 21 5 0 10 30 13 iec. 18, 2016.	1. 19, 2017. 81 23 30 2 4 59 12	-8 -3 +1 0 -1 -3 +1
elected by Anaheim in the fou hane O'Brien igned by Anaheim as a free ag ustin Ortega igned as a free agent, Mar. 20 oe Piskula igned by Anaheim as a free ag lichael Pelech igned to a professional tryout ennis Rasmussen igned by Anaheim as a free ag ick Ritchie elected by Anaheim in the firs enny Ryan igned as a free agent, July 1, cott Sabourin igned as a free agent, Sept. 8,	rth round (108th o 2015-16 ent, July 16, 2015. 2016-18 2017. Became a fr 2015-16 ent, July 1, 2015. E 2015-16 agreement (PTO), 2017-18 ent, July 7, 2017. V 2015-16 t round (10th overs 2015-16 2015. Signed to a p 2016-18	verall) of the 2012 D - 5 Became a free age RW - 36 ee agent, July 1, 20 D - 7 Became a free agen C - 33 Feb. 13, 2016. Reld C - 39 Vaived by Anaheim LW - 20 all) of the 2014 NHI RW - 29/34 rofessional tryout RW - 15	NHL Draft. Traded k 57 nt, July 1, 2016. 35 018. 43 t, July 1, 2016. 1 1 xased from PTO, Fel 17 r, Feb. 12, 2018. 38 L. Draft. 49 agreement (PTO), N 98	oy Anaheim to Na 1 7 0 b. 16, 2016. 4 16 8 kov. 30, 2016. Rel 12	shville in exchange 16 14 5 0 6 14 5 eased from PTO, D 12	e for Max Gortz, Jar 17 21 5 0 10 30 13 iec. 18, 2016.	1. 19, 2017. 81 23 30 2 4 59 12	-8 -3 +1 0 -1 -3 +1
elected by Anaheim in the fou ihane O'Brien igned by Anaheim as a free ag ustin Ortega igned as a free agent, Mar. 20 ioe Piskula igned by Anaheim as a free ag lichael Pelech igned to a professional tryout lennis Rasmussen igned by Anaheim as a free ag lick Ritchie elected by Anaheim in the firs icott Sabourin igned as a free agent, Suly 1, ; icott Sabourin igned as a free agent, Sept. 8, ordan Samuels-Thomas igned to a professional tryout	rth round (108th o 2015-16 ent, July 16, 2015. 2016-18 2017. Became a fr 2015-16 agreement (PTO), 2015-16 agreement (PTO), 2015-16 t round (10th overa 2015-16 2015. Signed to a p 2016-18 2016. Signed by A 2016-17	verall) of the 2012 D - 5 Became a free age RW - 36 ee agent, July 1, 20 D - 7 Became a free agen C - 33 Feb. 13, 2016. Rele C - 39 Vaived by Anaheim LW - 20 all) of the 2014 NHI RW - 29/34 rofessional tryout RW - 15 naheim as a free ag LW - 42	NHL Draft. Traded t 57 nt, July 1, 2016. 35 018. 43 t, July 1, 2016. 1 t, July 1, 2016. 1 t, July 1, 2016. 1 t, July 2, 2017. E 98 gent, July 2, 2017. E 74	oy Anaheim to Na 1 7 0 b. 16, 2016. 4 16 8 kov. 30, 2016. Rel 12 Became a free ago 13	shville in exchang 16 14 5 0 6 14 5 eased from PTO, D 12 ent, July 1, 2018. 13	e for Max Gortz, Jar 17 21 5 0 10 30 10 30 10 24 26	n. 19, 2017. 81 23 30 2 4 59 12 227 35	-8 -3 +1 0 -1 -3 +1 -3 +4
elected by Anaheim in the fou ihane O'Brien igned by Anaheim as a free ag ustin Ortega igned as a free agent, Mar. 20 ioe Piskula igned by Anaheim as a free ag lichael Pelech igned to a professional tryout Jennis Rasmussen igned by Anaheim as a free ag lick Ritchie elected by Anaheim in the firs ienty Ryan igned as a free agent, July 1, 1 iccott Sabourin igned as a free agent, Sept. 8, ordan Samuels-Thomas igned to a professional tryout iontract, Dec. 30, 2017.	rth round (108th o 2015-16 ent, July 16, 2015. 2016-18 2017. Became a fr 2015-16 agreement (PTO), 2015-16 agreement (PTO), 2015-16 t round (10th overa 2015-16 2015. Signed to a p 2016-18 2016. Signed by A 2016-17	verall) of the 2012 D - 5 Became a free age RW - 36 ee agent, July 1, 20 D - 7 Became a free agen C - 33 Feb. 13, 2016. Rele C - 39 Vaived by Anaheim LW - 20 all) of the 2014 NHI RW - 29/34 rofessional tryout RW - 15 naheim as a free ag LW - 42	NHL Draft. Traded t 57 nt, July 1, 2016. 35 018. 43 t, July 1, 2016. 1 t, July 1, 2016. 1 t, July 1, 2016. 1 t, July 2, 2017. E 98 gent, July 2, 2017. E 74	oy Anaheim to Na 1 7 0 b. 16, 2016. 4 16 8 kov. 30, 2016. Rel 12 Became a free ago 13	shville in exchang 16 14 5 0 6 14 5 eased from PTO, D 12 ent, July 1, 2018. 13	e for Max Gortz, Jar 17 21 5 0 10 30 10 30 10 24 26	n. 19, 2017. 81 23 30 2 4 59 12 227 35	-8 -3 +1 0 -1 -3 +1 -3 +4
selected by Anaheim in the fou shane O'Brien signed by Anaheim as a free ag westin Ortega signed as a free agent, Mar. 20 Joe Piskula signed by Anaheim as a free ag Aichael Pelech signed to a professional tryout Jennis Rasmussen signed by Anaheim as a free ag Nick Ritchie selected by Anaheim in the firs feend as a free agent, July 1, siccett Sabourin signed as a free agent, Sept. 8, Jordan Samuels-Thomas igned to a professional tryout contract, Dec. 30, 2017. Leff Schultz	rth round (108th or 2015-16 ent, July 16, 2015. 2016-18 , 2017. Became a fr 2015-16 ent, July 1, 2015. E 2015-16 agreement (PTO), 2017-18 ent, July 7, 2017. V 2015-16 t round (10th overa 2015-16 2015. Signed to a p 2016-17 agreement (PTO), 2016-18	verall) of the 2012 D - 5 Became a free age RW - 36 ee agent, July 1, 21 D - 7 Became a free agen C - 33 Feb. 13, 2016. Relo C - 39 Vaived by Anaheim LW - 20 all) of the 2014 NHI RW - 29/34 rofessional tryout RW - 15 naheim as a free ag LW - 42 Nov. 10, 2016. Sigu	NHL Draft. Traded k 57 nt, July 1, 2016. 35 018. 43 t, July 1, 2016. 1 assed from PTO, Fel 17 , Feb. 12, 2018. 38 LD raft. 49 agreement (PTO), N 98 yent, July 2, 2017. E 74 red as a free agent, 101	y Anaheim to Na 1 7 0 b. 16, 2016. 4 16 12 3ecame a free agu 13 Nov. 25, 2016. Si 1	shville in exchange 16 14 5 0 6 14 6 14 eased from PTO, D 12 ent, July 1, 2018. 13 igned as a free age 20	e for Max Gortz, Jar 17 21 5 0 10 30 10 30 10 10 30 10 24 mt, July 25, 2017. R	n. 19, 2017. 81 23 30 2 4 59 12 227 35 eleased from Stan	-8 -3 +1 0 -1 -3 +1 -3 +4 dard Player
elected by Anaheim in the fou ihane O'Brien igned by Anaheim as a free ag ustin Ortega igned as a free agent, Mar. 20 ioe Piskula igned by Anaheim as a free ag lichael Pelech igned to a professional tryout ennis Rasmussen igned by Anaheim as a free ag lick Ritchie elected by Anaheim in the firs centy Ryan igned as a free agent, July 1, ; icott Sabourin igned as a free agent, Sept. 8, ordan Samuels-Thomas igned to a professional tryout iontract, Dec. 30, 2017. leff Schultz igned by Anaheim as a free ag	rth round (108th or 2015-16 ent, July 16, 2015. 2016-18 , 2017. Became a fr 2015-16 ent, July 1, 2015. E 2015-16 agreement (PTO), 2017-18 ent, July 7, 2017. V 2015-16 t round (10th overa 2015-16 2015. Signed to a p 2016-17 agreement (PTO), 2016-18	verall) of the 2012 D - 5 Became a free age RW - 36 ee agent, July 1, 21 D - 7 Became a free agen C - 33 Feb. 13, 2016. Relo C - 39 Vaived by Anaheim LW - 20 all) of the 2014 NHI RW - 29/34 rofessional tryout RW - 15 naheim as a free ag LW - 42 Nov. 10, 2016. Sigu	NHL Draft. Traded k 57 nt, July 1, 2016. 35 018. 43 t, July 1, 2016. 1 assed from PTO, Fel 17 , Feb. 12, 2018. 38 LD raft. 49 agreement (PTO), N 98 yent, July 2, 2017. E 74 red as a free agent, 101	y Anaheim to Na 1 7 0 b. 16, 2016. 4 16 12 3ecame a free agu 13 Nov. 25, 2016. Si 1	shville in exchange 16 14 5 0 6 14 6 14 eased from PTO, D 12 ent, July 1, 2018. 13 igned as a free age 20	e for Max Gortz, Jar 17 21 5 0 10 30 10 30 10 10 30 10 24 mt, July 25, 2017. R	n. 19, 2017. 81 23 30 2 4 59 12 227 35 eleased from Stan	-8 -3 +1 0 -1 -3 +1 -3 +4 dard Player
selected by Anaheim in the fou shane O'Brien signed by Anaheim as a free ag lustin Ortega signed as a free agent, Mar. 20 loe Piskula signed by Anaheim as a free ag Aichael Pelech signed to a professional tryout Jennis Rasmussen signed by Anaheim as a free ag lick Ritchie selected by Anaheim in the firs Cenny Ryan	rth round (108th or 2015-16 ent, July 16, 2015. 2016-18 2017. Became a fr 2015-16 ent, July 1, 2015. E 2015-16 dround (10th overa 2015-16 t round (10th overa 2015-16 2015. Signed to a p 2016-18 2016. Signed by A 2016-17 agreement (PT0), 2016-18 ent, July 2, 2016. S 2015-17	verall) of the 2012 D - 5 Became a free age RW - 36 ee agent, July 1, 21 D - 7 Became a free agen C - 33 Feb. 13, 2016. Reld C - 39 Vaived by Anaheim LW - 20 all) of the 2014 NHI RW - 29/34 rofessional tryout RW - 15 naheim as a free ag LW - 42 Nov. 10, 2016. Sigu D - 22 Signed as a free ag C - 18	NHL Draft. Traded ł 57 nt, July 1, 2016. 35 018. 43 t, July 1, 2016. 1 1 cased from PTO, Fel 17 , Feb. 12, 2018. 38 L Draft. 49 agreement (PTO), N 98 gent, July 2, 2017. I 74 ret a sa free agent, 101 ent, July 26, 2017. I	y Anaheim to Na 1 7 0 b. 16, 2016. 4 16 8 Nov. 30, 2016. Rel 12 3 Became a free ago 13 Nov. 25, 2016. Si 1 Became a free ago 18	shville in exchang 16 14 5 0 6 14 5 eased from PTO, D 12 ent, July 1, 2018. 13 gned as a free age 20 ent, July 1, 2018. 27	e for Max Gortz, Jar 17 21 5 0 10 30 45 24 45	n. 19, 2017. 81 23 30 2 4 59 12 227 eleased from Stan 30 48	-8 -3 +1 0 -1 -3 +1 -3 +4 dard Player -1
selected by Anaheim in the fou shane O'Brien signed by Anaheim as a free ag lustin Ortega signed as a free agent, Mar. 20 loe Piskula signed by Anaheim as a free ag Aichael Pelech signed to a professional tryout Dennis Rasmussen signed by Anaheim as a free ag lick Ritchie selected by Anaheim as a free ag lick Ritchie selected by Anaheim in the firs (conty Ryan signed as a free agent, July 1, : Scott Sabourin Signed as a free agent, Sept. 8, Iordan Samuels-Thomas signed to a professional tryout Jourtact, Dec. 30, 2017. Leff Schultz signed by Anaheim as a free ag Aichael Sgarbossa	rth round (108th or 2015-16 ent, July 16, 2015. 2016-18 2017. Became a fr 2015-16 ent, July 1, 2015. E 2015-16 dround (10th overa 2015-16 t round (10th overa 2015-16 2015. Signed to a p 2016-18 2016. Signed by A 2016-17 agreement (PT0), 2016-18 ent, July 2, 2016. S 2015-17	verall) of the 2012 D - 5 Became a free age RW - 36 ee agent, July 1, 21 D - 7 Became a free agen C - 33 Feb. 13, 2016. Reld C - 39 Vaived by Anaheim LW - 20 all) of the 2014 NHI RW - 29/34 rofessional tryout RW - 15 naheim as a free ag LW - 42 Nov. 10, 2016. Sigu D - 22 Signed as a free ag C - 18	NHL Draft. Traded ł 57 nt, July 1, 2016. 35 018. 43 t, July 1, 2016. 1 1 cased from PTO, Fel 17 , Feb. 12, 2018. 38 L Draft. 49 agreement (PTO), N 98 gent, July 2, 2017. I 74 ret a sa free agent, 101 ent, July 26, 2017. I	y Anaheim to Na 1 7 0 b. 16, 2016. 4 16 8 Nov. 30, 2016. Rel 12 3 Became a free ago 13 Nov. 25, 2016. Si 1 Became a free ago 18	shville in exchang 16 14 5 0 6 14 5 eased from PTO, D 12 ent, July 1, 2018. 13 gned as a free age 20 ent, July 1, 2018. 27	e for Max Gortz, Jar 17 21 5 0 10 30 45 24 45	n. 19, 2017. 81 23 30 2 4 59 12 227 eleased from Stan 30 48	-8 -3 +1 0 -1 -3 +1 -3 +4 dard Player -1

### **STATISTICS OF FORMER GULLS**

PLAYER	SEASONS	POS-NO.	GP	G	Α	PTS	PIM	+/-
liri Sekac	2015-16	LW - 21	1	1	0	1	0	+1
cquired by Anaheim from M	ontreal in exchange f	or Devante Smith-P	elly, Feb. 24, 20	15. Traded by Anal	eim to Chicago in	exchange for Jiri S	ekac, Jan. 21, 2016	i.
lick Sorensen	2016-17	RW - 16	48	10	12	22	38	-3
Selected by Anaheim in the s	econd round (45th ov	verall) of the 2013 N	HL Draft. Becan	ne a restricted free	agent, July 1, 20	17.		
lick Sorkin	2016-17	LW - 41	5	0	0	0	0	-3
igned to a professional tryo	<b>3</b> ( ),		sed from PTO, D	ec. 18, 2016.				
yler Soy	2016-17	C - 32	2	0	0	0	0	0
elected by Anaheim in the se	eventh round (205th o	verall) of the 2016 l	NHL Draft.					
layton Stoner	2016-17	D - 7	3	1	0	1	12	+2
igned by Anaheim as a free a xchange for the Golden Knig					y Conditioning Lo	an, Mar. 24, 2017. Ti	aded to Vegas with	Shea Theodore in
hayne Taker	2015-16	D - 38	3	0	0	0	0	+1
igned a professional tryout a	agreement (PTO), Dec	. 29, 2015. Release	d from PTO, Jan.	8, 2016.				
lick Tarnasky	2016-17	LW - 29	32	4	5	9	53	-8
igned as a free agent, Sept.	8, 2016. Became a fre	e agent, July 1, 201	7.					
ihea Theodore	2015-17	D - 27	76	14	43	57	46	+8
elected by Anaheim in the fi he 2017 NHL Expansion Draf		l) of the 2013 NHL [	)raft. Traded to	/egas in exchange	for the Golden Kn	ights' agreement to	select defensemar	Clayton Stoner i
yle Thomas	2017-18	RW - 38	7	1	1	2	0	+1
, igned as a free agent, Aug. 2	2, 2017. Became a fre	e agent, July 1, 201	8.					
late Thompson	2015-17	C - 44/21	5	0	1	1	2	+2
cquired by Anaheim from Ta onditioning Loan, Nov. 27, 21								Long-Term Injury
hris Wagner	2015-17	C - 21	45	18	11	29	40	+11
elected by Anaheim in the fil wo-year contract extension v			. Draft. Claimed	off waivers by Colo	orado, Nov. 15, 201	5. Claimed off waiv	ers by Anaheim, Ap	r. 1, 2016. Signed
lyan Walters	2015-16	LW - 37	1	0	0	0	0	-2
igned to a professional tryo	ut agreement (PTO), N	lov. 24, 2015. Relea	sed from PTO, N	ov. 29, 2015.				
lyan White	2017-18	RW - 27	21	3	6	9	52	+4
			LAND DTO F	L 0 2010				
igned to a professional tryo	ut agreement (PTO), N	lov. 17, 2017. Releas	sed from PTU, Fe	20. 0, 2010.				
igned to a professional tryou Iarry Zolnierczyk	ut agreement (PTO), N 2015-16	lov. 17, 2017. Releas LW - 9	24	6	3	9	31	-3

#### GOALTENDERS

PLAYER	SEASONS	NO.	GP	MIN	GA	GAA	RECORD	SV%
Reto Berra	2017-18	G - 1	32	1779	79	2.66	16-12-2	.922
Signed by Anaheim as a free	agent, July 5, 2017. Be	ecame a free agen	t, July 1, 2018.					
Jhonas Enroth	2016-17	G - 1	21	1255	40	1.91	16-5-0	.931
Acquired by Anaheim from To	pronto in exchange for	a seventh-round	selection in the 20	18 NHL Draft, Jan.	10, 2017. Became	a free agent, July 1,	2017.	
Ryan Faragher	2015-16	G - 30	5	275	17	3.71	2-3-0	.891
Signed as a free agent, July 1	I, 2015. Signed to an a	mateur tryout agr	eement (ATO), Dec	. 29, 2017.				
John Gibson	2015-16	G - 36	13	775	34	2.63	7-4-1	.917
Selected by Anaheim in the s	econd round (39th ove	erall) of the 2011 M	IHL Draft.					
Matt Hackett	2015-17	G - 31	29	1469	76	3.10	12-10-2	.896
Signed by Anaheim as a free	agent, July 1, 2015. Be	ecame a free agen	t, July 1, 2017.					
Leland Irving	2017-18	G - 31	6	260	15	3.47	1-3-0	.909
Acquired from Lehigh Valley	in exchange for future	considerations, C	ict. 9, 2017. Becam	ne a free agent, Jul	/ 1, 2018.			
Anton Khudobin	2015-16	G - 35	31	1807	74	2.46	19-8-3	.921
Acquired by Anaheim from Ca	arolina in exchange fo	r James Wisniews	ki, June 27, 2015.	Became a free ager	ıt, July 1, 2016.			
Jeff Lerg	2015-16	G - 1	1	25	0	0.00	0-0-0	1.000
Signed to a professional tryo	ut agreement (PTO), D	ec. 4, 2015. Relea	sed from PTO, Dec	. 8, 2018.				
Dustin Tokarski	2015-17	G - 39	29	1680	81	2.89	18-9-1	.899



#### ALL-TIME ANAHEIM DUCKS DRAFT PICKS

2018 NHL	2018 NHL ENTRY DRAFT (DALLAS, TEXAS)				
ROUND	OVERALL	PLAYER	POS	AMATEUR LEAGUE	AMATEUR TEAM
1	23	Isac Lundestrom	С	SWEDEN	Lulea HF
2	54	Benoit-Olivier Groulx	С	QMJHL	Halifax
3	79	Blake McLaughlin	LW	USHL	Chicago
3	85	Lukas Dostal	G	CZECH	Trebic
4	116	Jackson Perbix	RW	HIGH-MN	Elk River
5	147	Roman Durny	G	USHL	Des Moines
6	178	Hunter Drew	D	QMJHL	Charlottetown

ROUND         OVERALL         PLAYER         POS         AMATEUR LEAGUE         AMATEUR           2         50         Max Comtois         L         QMJHL         Victoriavi           2         60         Antoine Morand         C         OMJHL         Acadie-Bactione-Ba	2017 NHL ENTRY DRAFT (CHICAGO, ILLINOIS)				
	TEAM				
2 60 Antoine Marand C OM IIII Acadia Br	lla				
Z 00 Altone Moralio C QMJHL Acadie-ba	athurst				
3 91 Jack Badini C USHL Chicago					
4 122 Kyle Olson R WHL Tri-City					
5 153 Olle Eriksson Ek G SWEDEN-JR. Farjestad	Jr.				

2016 NHL ENTRY DRAFT (BUFFALO, NEW YORK)					
ROUND	OVERALL	PLAYER	POS	AMATEUR LEAGUE	AMATEUR TEAM
1	24	Max Jones	L	OHL	London
1	30	Sam Steel	С	WHL	Regina
3	85	Josh Mahura	D	WHL	Red Deer
4	93	Jack Kopacka	L	OHL	Sault. St. Marie
4	115	Alex Dostie	С	QMJHL	Gatineau
7	205	Tyler Soy	С	WHL	Victoria

2015 NHL ENTRY DRAFT (SUNRISE, FLORIDA)					
ROUND	OVERALL	PLAYER	POS	AMATEUR LEAGUE	AMATEUR TEAM
1	27	Jacob Larsson	D	SWEDEN-JR.	Frolunda Jr.
2	59	Julius Nattinen	С	FINLAND-2	JYP 2
3	80	Brent Gates Jr.	С	USHL	Green Bay
3	84	Deven Sideroff	R	WHL	Kamloops
5	148	Troy Terry	C/RW	USHL	USA U-18
6	178	Steven Ruggiero	D	USHL	USA U-18
6	179	Garrett Metcalf	G	USHL	Madison

2014 NHL ENTRY DRAFT (PHILADELPHIA, PENNSYLVANIA)					
ROUND	OVERALL	PLAYER	POS	AMATEUR LEAGUE	AMATEUR TEAM
1	10	Nick Ritchie	L	OHL	Peterborough
2	38	Marcus Pettersson	D	SWEDEN-JR.	Skelleftea Jr.
2	55	Brandon Montour	D	USHL	Waterloo
5	123	Matthew Berkovitz	D	HIGH-WI	Ashwaubenon
7	205	Ondrej Kase	R	CZREP	Chomutov

2013 NHL	. ENTRY DRAFT (NE	WARK, NEW JERSEY)			
ROUND	OVERALL	PLAYER	POS	AMATEUR LEAGUE	AMATEUR TEAM
1	26	Shea Theodore	D	WHL	Seattle
2	45	Nick Sorensen	R	QMJHL	Quebec
3	87	Keaton Thompson	D	USHL	USA U-18
5	147	Grant Besse	R	HIGH-MN	Benilde-St. Margaret's
6	177	Miro Aaltonen	С	FINLAND	Blues
2012 NHL	. ENTRY DRAFT (PI	ITSBURGH, PENNSYLVANIA)			
ROUND	OVERALL	PLAYER	POS	AMATEUR LEAGUE	AMATEUR TEAM
1	6	Hampus Lindholm	D	SWEDEN	Rogle. Jr.
2	36	Nicolas Kerdiles	L	USHL	USA U-18
3	87	Frederik Andersen	G	SWEDEN	Frolunda
4	97	Kevin Roy	С	USHL	Lincoln
4	108	Andrew O'Brien	D	QMJHL	Chicoutimi
5	127	Brian Cooper	D	USHL	Fargo
7	187	Kenton Helgesen	D	WHL	Calgary
7	210	Jaycob Megna	D	WCHA	Nebraska-Omaha

2011 NHI	L ENTRY DRAFT (S	ST. PAUL, MINNESOTA)			
ROUND	OVERALL	PLAYER	POS	AMATEUR LEAGUE	AMATEUR TEAM
1	30	Rickard Rakell	R	OHL	Plymouth
2	39	John Gibson	G	USHL	USA U-18
2	53	William Karlsson	С	SWE-JR.	Vasteras Jr.
3	65	Joseph Cramarossa	С	OHL	Mississauga
3	83	Andy Welinski	D	USHL	Green Bay
5	143	Max Friberg	L	SWEDEN-3	Skovde
6	160	Josh Manson	D	BCHL	Salmon Arm

2010 NHI	L ENTRY DRAFT (LO	S ANGELES, CALIFORNIA)			
ROUND	OVERALL	PLAYER	POS	AMATEUR LEAGUE	AMATEUR TEAM
1	12	Cam Fowler	D	OHL	Windsor
1	29	Emerson Etem	R	WHL	Medicine Hat
2	42	Devante Smith-Pelly	R	OHL	Mississauga
5	122	Chris Wagner	R	EJHL	South Shore
5	132	Tim Heed	D	SWEDEN	Sodertalje
6	161	Andreas Dahlstrom	C/W	SWEDEN-2	AIK
6	177	Kevin Lind	D	USHL	Chicago
7	192	Brett Perlini	R	CCHA	Michigan State

2009 NHL ENTRY DRAFT (MONTREAL, QUEBEC)					
ROUND	OVERALL	PLAYER	POS	AMATEUR LEAGUE	AMATEUR TEAM
1	15	Peter Holland	С	OHL	Guelph
1	26	Kyle Palmieri	F	USDP	USA U-18
2	37	Mat Clark	D	OHL	Brampton
3	76	Igor Bobkov	G	RUSSIA-3	Magnitorsk 2
4	106	Sami Vatanen	D	FINLAND-JR.	JYP Jr.
5	136	Radoslav Illo	С	USHL	Tri-City
6	166	Scott Valentine	D	OHL	Oshawa



# 2018-19 MEDIA GUIDE

AHI

-ter

# RECORDS

## SAN DIEGO GULLS INDIVIDUAL RECORDS

Corey Tropp, 2015-16 through 2017-18

Kalle Kossila (2017-18), Corey Tropp, Antoine Laganiere (2016-17) Kalle Kossila (2017-18), Corey Tropp, Antoine Laganiere (2016-17)

#### MOST GOALS

Career	43
Season	21
by a Forward	21
by a Defenseman	13
Game	3
by a Forward	3
by a Defenseman	3
Period	3

Game	3	Andy Welinski, Mar. 31, 2017 @ TUC
by a Forward	3	Three times: Andy Welinski, Mar. 31, 2017 @ TUC; Corey Tropp, Jan. 3, 2018 @ TEX; Giovanni Fiore, Jan. 17, 2018 @ TUC
by a Defenseman	3	Andy Welinski, Mar. 31, 2017 @ TUC
Period	3	Twice: Corey Tropp, Jan. 3, 2018 @ TEX (second); Giovanni Fiore, Jan. 17,
		2018 @ TUC (third)
MOSTASSISTS		
Career	69	Kalle Kossila, 2015-16 through 2017-18
Season	45	Brandon Montour, 2015-16
by a Forward	37	Chris Mueller, 2015-16
hy a Defenseman	45	Brandon Montour, 2015-16

Brandon Montour, 2016-17

by a Defenseman	45	Brandon Montour, 2015-16
Game	4	Kalle Kossila, Jan. 3, 2018 @ TEX
by a Forward	4	Kalle Kossila, Jan. 3, 2018 @ TEX
by a Defenseman	3	Four times: S. Theodore, Apr. 2, 2016 vs. SJ; B. Montour, Dec. 26, 2016 vs. TUC; A. Welinski, Feb. 24, 2017 vs. TEX; J. Menga, Jan. 17, 2018 @ TUC
Period	3	Three times: Chris Mueller, Feb. 13, 2016 @ CHA (second); Kalle Kossila,
		Jan. 3, 2018 @ TEX (second); Jacob Menga, Jan. 17, 2018 @ TUC (third)

#### MOST POINTS Career 108 Corey Tropp, 2015-16 through 2017-18 (43-65=108) Season 57 Brandon Montour, 2015-16 (12-45=57); Chris Mueller, 2015-16 (20-37=57) by a Forward 57 Chris Mueller, 2015-16 (20-37=57) 57 Brandon Montour, 2015-16 (12-45=57) by a Defenseman Game 4 Five times, last: Kalle Kossila, Jan. 3, 2018 @ TEX (0-4=4) 4 Spencer Abbott, Nov. 17, 2017 vs. TUC (2-2=4) & Kalle Kossila, Jan. 3, 2018 by a Forward @ TEX (0-4=4) by a Defenseman 4 B. Montour (twice), Nov. 11, 2015 vs. BAK (2-2=4) & Dec. 26, 2016 vs. TUC (1-3=4); A. Welinski, Mar. 31, 2017 @ TUC (3-1=4) Period Nine times, last: Joe Blandisi (1-2=3); Giovanni Fiore (3-0=0); Jaycob 3 Megna (0-3=3) all @ TUC, Jan. 17, 2018 (third)

MOST POWER PLAY GOALS		
Career	23	Corey Tropp, 2015-16 through 2016-18
Season	11	Corey Tropp (twice), 2016-17 and 2017-18
Game	3	Corey Tropp, Jan. 3, 2018 @ TEX
Period	3	Corey Tropp, Jan. 3, 2018 @ TEX (second)

MOST POWER PLAY ASSISTS		
Career	36	Kalle Kossila, 2015-16 through 2017-18
Season	24	Brandon Montour, 2015-16

MUST PUWER PLAY PUINTS		
Career	49	Kalle Kossila, 2015-16 through 2017-18
Season	30	Brandon Montour, 2015-16

MOST SHORTHANDED GOALS		
Career	3	Chris Wagner, 2015-16 through 2016-17 & Jordan Samuels-Thomas, 2016- 17 through 2017-18
Season	3	Twice: Chris Wagner, 2015-16 through 2016-17 & Jordan Samuels-Thomas, 2016-17 through 2017-18
MOST SHOTS		
Career	329	Kalle Kossila, 2015-16 through 2017-18
Season	165	Brandon Montour, 2015-16
Game	12	Brandon Montour, Oct. 26, 2016 vs. STK
MOST PENALTY MINUTES		
Career	405	Stu Bickel, 2015-16 through 2017-18
Season	210	Stu Bickel, 2015-16
Game	40	Stu Bickel, Oct. 27, 2017 @ TEX
MOST GAMES PLAYED Career	178	lavesh Magne 2015 16 through 2017 10
Season	68	Jaycob Megna, 2015-16 through 2017-18 Brandon Montour, 2015-16
Season	00	
HIGHEST PLUS/MINUS (+/-)	.54	
Career	+54	Jaycob Megna, 2015-16 through 2017-18
Season Game	+33	Jaycob Megna, 2016-17 32 times, last: Kalle Kossila Apr. 14, 2018 @ TUC
Game		52 times, last. Kalle Kossila Apr. 14, 2010 @ 100
HIGHEST SHOOTING PERCENT Career (min. 15 goals)	23.9%	Eric Fehr, 2017-18
Season (min. 7 goals)	23.9%	Eric Fehr, 2017-18
	20.5%	
MOST GAME WINNING GOALS		
Career	8	Corey Tropp, 2015-16 through 2017-18
Season	5	Eric Fehr, 2017-18
MOST OVERTIME GOALS		
Career	2	M. Sgarbossa, S. Noesen, B. Montour, C. Wagner (2015-16 through 2016- 17)
Season	2	M. Sgarbossa, S. Noesen (2015-16); B. Montour (2016-17)
LONGEST SCORING STREAK		
Point Streak		Nic Kerdiles, Feb. 26-Mar. 18, 2016 (7-9=16); Corey Tropp, Dec. 9, 2017- Jan. 3, 2018 (8-6=14)
Goal Streak		Brandon Montour, Dec. 26, 2016-Jan. 16, 2017 (6-4=10)
Assist Streak		Sam Carrick, Feb. 14-Mar. 2, 2018 (4-6=10)

## SAN DIEGO GULLS GOALTENDER RECORDS

MOST GAMES PLAYED		
Career	54	Kevin Boyle, 2016-17 through 2017-18
Season	35	Kevin Boyle, 2017-18
MOST WINS		
Career	29	Kevin Boyle, 2016-17 through 2017-18
Season	19	Kevin Boyle, 2017-18; Anton Khudobin, 2015-16
MOST LOSSES		
Career	18	Kevin Boyle, 2016-17 through 2017-18
Season	13	Kevin Boyle, 2017-18
MOST OT/SO LOSSES		
Career	6	Kevin Boyle, 2016-17 through 2017-18
Season	4	Kevin Boyle, 2016-17
MOST SHUTOUTS		
Career	3	Reto Berra, 2017-18
Season	3	Reto Berra, 2017-18
MOST SAVES		
Career	1,574	Kevin Boyle, 2016-17 through 2017-18
Season	1,062	Kevin Boyle, 2017-18
Game	53	Kevin Boyle, Feb. 17, 2018 vs. ONT (53-of-55)
Period	21	Kevin Boyle, Feb. 17, 2018 vs. ONT (second, 21-of-23)
Overtime	7	Kevin Boyle, Feb. 10, 2018 @ SJ (7-of-7)
MOST SHOTS FACED		
Career	1,707	Kevin Boyle, 2016-17 through 2017-18
Season	1,153	Kevin Boyle, 2017-18
Game	55	Kevin Boyle, Feb. 17, 2018 vs. ONT (53-of-55)
Period	23	Kevin Boyle, Feb. 17, 2018 vs. ONT (second, 21-of-23)
Overtime	7	Kevin Boyle, Feb. 10, 2018 @ SJ (7-of-7)
MOST GOALS ALLOWED		
Career	133	Kevin Boyle, 2016-17 through 2017-18
Season	91	Kevin Boyle, 2017-18
Game	7	Twice: John Gibson, Nov. 20, 2015 @ GR; Matt Hackett, Nov. 5, 2016 @ STK
Period	4	Three times: J.Gibson, Nov. 20, 2015 @ GR (first); A. Khudobin, Mar. 11, 2016 vs. BAK (first); R. Berra, Nov. 26, 2017 @ SJ (third)
FEWEST GOALS ALLOWED		
Career (min. 25 games)	74	Anton Khudobin, 2015-16
(······ guines)		
Season (min. 15 GP)	31	Jhonas Enroth, 2016-17

Career (min. 25 games)	2.46	Anton Khudobin, 2015-16
Season (min. 15 GP)	1.73	Jhonas Enroth, 2016-17
HIGHEST GOALS AGAINST AVERAGE		
Career (min. 25 games)	3.10	Matt Hackett, 2015-16 through 2016-17
Season (min. 15 GP)	3.35	Matt Hackett, 2016-17
HIGHEST SAVE PERCENTAGE		
Career (min. 25 games)	0.922	Reto Berra, 2017-18
Season (min. 15 GP)	0.936	Jhonas Enroth, 2016-17
GOALTENDING STREAKS		
Most consecutive games played	16	Anton Khudobin, Feb. 19-30, 2016 (12-1-2)
Most consecutive starts	9	Anton Khudobin, Mar. 8-30, 2016 (7-1-0)
Most consecutive shutouts	-	N/A
Longest winning streak	9	Jhonas Enroth, Jan. 4-Feb. 7, 2017 (9-0-0)
Longest unbeaten streak (in regulation)	14	Anton Khudobin, Feb. 13-Mar. 19, 2016 (11-0-2)
Longest losing streak	4	Reto Berra, Mar. 28-Apr. 14, 2018 (0-4-0)
	5	Anton Khudobin, Jan. 8-23, 2016 (0-4-1)
Longest winless streak	5	Anton Khuuubhi, Jan. 0-23, 2010 (0-4-1)

## **SAN DIEGO GULLS ROOKIE RECORDS**

MOST GOALS		
Season	18	Giovanni Fiore, 2017-18
Game	3	Giovanni Fiore, Jan. 17, 2018 @ TUC (3-0=3)
MOST ASSISTS		
Season	45	Brandon Montour, 2015-16
Game	3	Shea Theodore (0-3=3), Apr. 2, 2016 vs. SJ; Andy Welinski, Feb. 24, 2017 vs. TEX (0-3=3)
MOST POINTS		
Season	57	Brandon Montour, 2015-16 (12-45=57)
Game	4	B. Montour, Nov. 11, 2015 vs. BAK (2-2=4); A. Welinski, Mar. 31, 2017 @ TUC (3-1=4)
MOST POWER PLAY GOALS		
Season	8	Nick Ritchie, 2015-16
MOST POWER PLAY ASSISTS		
Season	24	Brandon Montour, 2015-16
MOST POWER PLAY POINTS		
Season	30	Brandon Montour, 2015-16
MOST SHORTHANDED GOALS		
Season	-	N/A

MOSTSHOTS		
Season	164	Giovanni Fiore, 2017-18
MOST PENALTY MINUTES		
Season	59	Nick Ritchie, 2015-16
Game	17	Nick Ritchie, Dec. 31, 2015 @ TEX
MOST GAMES PLAYED		
Season	68	Brandon Montour, 2015-16
HIGHEST PLUS/MINUS (+/-)		
Season	+19	Kalle Kossila, 2016-17
Game	+3	Six times, last: Jacob Larsson, Mar. 2, 2018 vs. TUC
Jame	10	51x times, last. 54666 Euroson, mar. 2, 2010 vs. 100
MOST GAME WINNING GOALS Season	4	Kevin Roy, 2016-17
Season	4	Keviii Roy, 2010-17
MOST OVERTIME GOALS		
Season	1	N. Ritchie, 2015-16; K. Roy, 2016-17; J. Larsson & K. Sherwood, 2017-18
Most Games Played (goaltenders):		
Season	35	Kevin Boyle, 2017-18
MOST WINS (GOALTENDERS)		
Season	19	Kevin Boyle, 2017-18
MOST SAVES (GOALTENDERS)		
Season	1,062	Kevin Boyle, 2017-18
MOST SHOTS FACED(GOALTENDERS)		
Season	1,153	Kevin Boyle, 2017-18
	1,100	

## **SAN DIEGO TEAM HIGHS**

Season	217	2016-17, (3.19 per-game avg., not including goals awarded for shootout wins)
Game	8	Three times: Jan. 25, 2017 at TUC; Mar. 31, 2017 at TUC; Nov. 17, 2017 vs. TUC
First Period	6	March 31, 2017 @ TUC
Second Period	4	Twice: Feb. 13, 2016 @ CHA; Oct. 7, 2017 @ TUC
Third Period	5	Jan. 25, 2017 @ TUC

MOSTASSISTS		
Season	384	2016-17
Game	16	Mar. 31, 2017 @ TUC
Period	12	Mar. 31, 2017 @ TUC (first)

## RECORDS

MOST POINTS (GOALS + ASSISTS)		
Season	601	2016-17 (217-384=601)
Game	24	Mar. 25, 2017 @ TUC (8-16=24)
Period	18	Mar. 25, 2017 @ TUC (first, 6-12=18)
MOST SHOTS		
Season	2,195	2016-17 (3.28 per-game average)
Game	50	Twice: Feb. 24, 2016 @ STK; Apr. 6, 2016 vs. BAK
First Period	22	Jan. 25, 2017 @ TUC
Second Period	19	Jan. 3, 2018 @ TEXC
Third Period	25	Dec. 17, 2016 vs. STK
Overtime	6	Mar. 5, 2016 vs. STK; Mar. 8, 2017 vs. SJ; Dec. 22, 2017
MOST POWER PLAY GOALS		
Season	62	2017-18 (62-283, 21.9%)
Game	4	Twice: Nov. 17, 2017 vs. TUC (4-9) & Jan. 5, 2018 vs. SJ (4-5)
Period	3	Three times: Mar. 8, 2017 vs. SJ (first); Nov. 17, 2017 vs. TUC (third); Jan. 3, 2018 @ TEX (second)
MOST POWER PLAY OPPORTUNITIES Season	283	2017-18 (62-283, 21.9%)
Game	203	Twice: Nov. 4, 2016 @ STK (1-9) & Nov. 17, 2017 vs. TUC (4-9)
ounc		Thice. Not. 4, 2010 @ 517 (1.5) & Not. 11, 2011 V3. 100 (4.5)
MOST SHORTHANDED GOALS	11	2015 16, 2016 17
Season Game	11	2015-16; 2016-17 Feb. 3, 2018 vs. TUC
Period	2	-
renou	Ζ	Feb. 3, 2018 vs. TUC (third; Kalle Kossila & Sam Carrick)
MOST PENALTY MINUTES	1 000	0015 16 (10.00
Season	1,239	2015-16 (18.22 per-game average)
Game	85	Oct. 24, 2015 @ BAK
Period	71	Oct. 24, 2015 @ BAK (third)
MOST STANDING POINTS		
Season	91	2016-17 (43-20-3-2)
Month	20	Feb. 2017 (10-2-0-0)
MOST WINS		
Season	43	2016-17 (43-20-3-2)
Month	10	Feb. 2017 (10-2-0-0)
MOSTLOSSES		
Season	28	2017-18 (36-28-3-1)
Month	7	Nov. 2017 (3-7-0-0)
MOST OVERTIME LOSSES		
Season Month	4	2015-16 (39-23-4-2) Twice: Apr. 2016 (4-1-2-0) & Mar. 2018 (6-4-2-1)

MOST SHUTOUT LOSSES	
Season	2 2015-16 (39-23-4-2); 2016-17 (43-20-3-2)
Month	1 Five times: Nov. 2015 (5-6-0-1); Feb. 2016 (8-2-0-1); Dec. 2016 (4-6-1-1);
	Jan. 2017 (8-1-0-1); Mar. 2018 (6-4-2-1)

## SAN DIEGO TEAM LOWS

FEWEST GOALS		
Season	198	2017-18, (2.91 per-game avg., not including goals awarded for shootout wins)
		wiisj
FEWEST ASSISTS		
Season	338	2015-16
FEWEST POINTS (GOALS + ASSISTS)		
Season	542	2015-16 (204-338=542)
FEWEST SHOTS		
Season	1,956	2017-18 (28.76 per-game average)
Game	12	Nov. 11, 2017 vs. ONT
First Period	3	Five times, last: Apr. 14, 2018 @ TUC
Second Period	0	Nov. 11, 2017 vs. ONT
Third Period	0	Oct. 28, 2017 @ SA
Overtime	0	Seven times, last: Mar. 6, 2018 vs. CLE
FEWEST POWER PLAY GOALS		
Season	55	2015-16; 2016-17
FEWEST POWER PLAY OPPORTUNITIES		
Season	265	2015-16
Game	0	Three times: Mar. 27, 2016 @ SJ; Apr. 12, 2017 vs. BAK; Mar. 30, 2018 vs. CLE
		GLE
FEWEST SHORTHANDED GOALS		
Season	5	2017-18
ocuson		2011 10
FEWEST PENALTY MINUTS		
Season	974	2016-17 (14.32 per-game average)
Game	2	Twice: Feb. 6, 2018 vs. IA; Mar. 24, 2018 @ CLE
	_	
FEWEST WINS		
Season	36	2017-18 (36-28-3-1)
Month (minimum 5 GP)	1	Apr. 2018 (1-5-0-0)
. ,		/
FEWEST REGULATION LOSSES		
Season	20	2016-17
Month (minimum 5 GP)	1	Twice: Oct. 2015 (6-1-0-0); Apr. 2016 (4-1-2-0); Jan. 2017 (8-1-0-1)
. ,		

## RECORDS

FEWEST OVERTIME LOSSES		
Season	3	2016-17; 2017-18
Month	0	13 times
FEWEST SHOOTOUT LOSSES		

FEWEST SHOOTOUT LOSSES			
Season	1	2017-18	
Month	0	16 times	

## SINGLE GAME

FEWEST EARLIEST GOALS SCORED		
Earliest goals scored from the start of a game	0:17	Jaycob Megna, Mar. 17, 2018 vs. BAK
Earliest two goals scored from the start of a game	0:26	J. Megna (0:17), K. Kossila (0:26), Mar. 17, 2018 vs. BAK
Earliest three goals scored from the start of a game	5:42	M. Friberg (0:33), B. McGrattan (2:19), & M. Sgarbossa (5:42), Dec. 12, 2015 @ SJ
Earliest four goals scored from the start of a game	20:36	K. Roy (9:25), S. Carrick (15:27), S. Oleksy (16:35), A. Welinski (20:36), Oct. 7, 2017 @ TUC
Earliest five goals scored from the start of a game	24:03	N. Ritchie (0:23), M. Friberg (18:24), O. Kase (18:41), A. Laganiere (31:16), & H. Zolnierczyk (34:03), Oct. 16, 2015
Earliest goal scored from the start of a 2nd period	0:29	Sam Carrick, Nov. 10, 2017 vs. STK
Earliest goal scored from the start of a 3rd period	0:14	Chris Mueller, Mar. 5, 2016 vs. STK
Earliest goal scored from the start of an overtime	1:20	Jacob Larsson, Mar. 2, 2018 vs. ONT

EARLIEST GOALS GIVEN UP		
Earliest goal against from the start of a game	0:21	Freddie Hamilton, Feb. 24, 2016 @ STK
Earliest two goals against from the start of a game	1:54	F. Hamilton (0:21), T. Elson (1:54), Feb. 24, 2016 @ STK
Earliest three goals against from the start of a game	6:14	A. Crescenzi (2:06), A. Wagner (5:31), T. Hensick (6:14), Mar 9, 2018 @ ONT
Earliest four goals against from the start of a game	17:21	R. Sproul (2:14), T. Jurco (7:33), M. Callahan (8:24), & A. Althanasiou (17:21), Nov. 20, 2015 @ GR
Earliest five goals against from the start of a game	30:13	B. Yakimov (2:09), J. Currie (9:01), Z. Boychuk (12:46), M. Ford (26:03), P. McRae (13:01), Mar. 18, 2016 vs. BAK
Earliest goal against from the start of a 2nd period	0:43	Jim O'Brien , Jan. 6, 2017 vs. SA
Earliest goal against from the start of a 3rd period	0:13	Brett Sutter, Dec. 22, 2018 vs. ONT
Earliest goal against from the start of an overtime	0:12	Kenny Agostino, Apr. 3, 2016 vs. STK

SHOOTING PERCENTAGE						
	26.7%	Mar. 31, 2017 @ TUC (8 goals on 30 shots)				
Highest shooting percentage						
Opponent's highest shooting percentage	29.4%	Mar. 24, 2017 @ BAK (5 goals on 17 shots)				
POWER PLAY PERCENTAGE						
Highest power play percentage	100%	Three times (most: Nov. 11, 2015 vs. BAK (3-for-3)				
Lowest power play percentage	0%	Several times (most chances w/o a PPG: 8, Dec. 22, 2017 vs. ONT)				
Opponent's highest power play percentage	100%	Oct. 16, 2015 vs. BAK (2-for-2)				
Opponent's lowest power play percentage	0%	Several times (most chances w/o a PPG: 8, Nov. 11, 2015 vs. BAK)				
MARGIN OF VICTORY/DEFEAT	7	Jan. 25, 2017 @ TUC (8-1)				
Largest Margin of Victory						
Largest Margin of Defeat	5	Three times: Dec. 31, 2015 @ TEX (6-1); Jan. 15, 2016 @ ONT (5-0); Nov. 22, 2017 @ TUC (5-0)				
BIGGEST DIFFERENCES IN SHOTS/GOALS WITH WIN	S/LOSSES					
Most shots in a loss	50	Feb. 24, 2016 @ STK (lost 4-3 in SO)				
Fewest shots in a win	14	Apr. 14, 2017 @ ONT (4-3)				
Most goals in a loss	5	Twice: Mar. 18, 2016 vs. BAK (lost 7-5); Oct. 26, 2016 vs. STK (lost 7-5				
Fewst goals in a win 2		Eight times, last: Mar. 25, 2018 @ CLE (won 2-1)				
LARGEST DEFICITS/LEADS OVERCOME						
	3	Three times: Ian 3 2016 $\oslash$ SA (trailed 3-0 at 4:17 of the third won				
Largest deficit overcome in a win	3	Three times: Jan. 3, 2016 @ SA (trailed 3-0 at 4:17 of the third, won 4-3); Apr. 6, 2016 (trailed 3-0 at 2:58 of the second, won 6-5 in OT); Jan. 17, 2018 @ TUC (trailed 3-0 at 9:35 of the second, won 5-3)				
	3 3	4-3); Apr. 6, 2016 (trailed 3-0 at 2:58 of the second, won 6-5 in OT);				
Largest deficit overcome in a win Largest lead relinquished in a loss		4-3); Apr. 6, 2016 (trailed 3-0 at 2:58 of the second, won 6-5 in OT); Jan. 17, 2018 @ TUC (trailed 3-0 at 9:35 of the second, won 5-3)				
Largest deficit overcome in a win		<ul> <li>4-3); Apr. 6, 2016 (trailed 3-0 at 2:58 of the second, won 6-5 in OT); Jan. 17, 2018 @ TUC (trailed 3-0 at 9:35 of the second, won 5-3)</li> <li>Mar. 4, 2018 (led 3-0 at 10:53 of the first period, lost 5-4 in shootout)</li> </ul>				
Largest deficit overcome in a win Largest lead relinquished in a loss FEWEST SHOTS ALLOWED	3	4-3); Apr. 6, 2016 (trailed 3-0 at 2:58 of the second, won 6-5 in OT); Jan. 17, 2018 @ TUC (trailed 3-0 at 9:35 of the second, won 5-3) Mar. 4, 2018 (led 3-0 at 10:53 of the first period, lost 5-4 in shootout) Mar. 24, 2017 @ BAK				
Largest deficit overcome in a win Largest lead relinquished in a loss FEWEST SHOTS ALLOWED Game	3	<ul> <li>4-3); Apr. 6, 2016 (trailed 3-0 at 2:58 of the second, won 6-5 in OT); Jan. 17, 2018 @ TUC (trailed 3-0 at 9:35 of the second, won 5-3)</li> <li>Mar. 4, 2018 (led 3-0 at 10:53 of the first period, lost 5-4 in shootout)</li> </ul>				
Largest deficit overcome in a win Largest lead relinquished in a loss FEWEST SHOTS ALLOWED Game	3	<ul> <li>4-3); Apr. 6, 2016 (trailed 3-0 at 2:58 of the second, won 6-5 in OT); Jan. 17, 2018 @ TUC (trailed 3-0 at 9:35 of the second, won 5-3)</li> <li>Mar. 4, 2018 (led 3-0 at 10:53 of the first period, lost 5-4 in shootout)</li> <li>Mar. 24, 2017 @ BAK</li> <li>Three times: Feb. 7, 2017 @ BAK; Mar. 24, 2017 @ BAK; Dec. 9, 2017</li> </ul>				
Largest deficit overcome in a win Largest lead relinquished in a loss FEWEST SHOTS ALLOWED Game First Period	3 17 2	<ul> <li>4-3); Apr. 6, 2016 (trailed 3-0 at 2:58 of the second, won 6-5 in OT); Jan. 17, 2018 @ TUC (trailed 3-0 at 9:35 of the second, won 5-3)</li> <li>Mar. 4, 2018 (led 3-0 at 10:53 of the first period, lost 5-4 in shootout)</li> <li>Mar. 24, 2017 @ BAK</li> <li>Three times: Feb. 7, 2017 @ BAK; Mar. 24, 2017 @ BAK; Dec. 9, 2017 @ IA</li> </ul>				
Largest deficit overcome in a win Largest lead relinquished in a loss FEWEST SHOTS ALLOWED Game First Period Second Period	3 17 2 3	<ul> <li>4-3); Apr. 6, 2016 (trailed 3-0 at 2:58 of the second, won 6-5 in OT); Jan. 17, 2018 @ TUC (trailed 3-0 at 9:35 of the second, won 5-3)</li> <li>Mar. 4, 2018 (led 3-0 at 10:53 of the first period, lost 5-4 in shootout)</li> <li>Mar. 24, 2017 @ BAK</li> <li>Three times: Feb. 7, 2017 @ BAK; Mar. 24, 2017 @ BAK; Dec. 9, 2017 @ IA</li> <li>Jan. 20, 2017 vs. SJ</li> </ul>				
Largest deficit overcome in a win Largest lead relinquished in a loss FEWEST SHOTS ALLOWED Game First Period Second Period	3 17 2 3 3 3	<ul> <li>4-3); Apr. 6, 2016 (trailed 3-0 at 2:58 of the second, won 6-5 in OT); Jan. 17, 2018 @ TUC (trailed 3-0 at 9:35 of the second, won 5-3)</li> <li>Mar. 4, 2018 (led 3-0 at 10:53 of the first period, lost 5-4 in shootout)</li> <li>Mar. 24, 2017 @ BAK</li> <li>Three times: Feb. 7, 2017 @ BAK; Mar. 24, 2017 @ BAK; Dec. 9, 2017 @ IA</li> <li>Jan. 20, 2017 vs. SJ</li> </ul>				
Largest deficit overcome in a win Largest lead relinquished in a loss FEWEST SHOTS ALLOWED Game First Period Second Period Third Period	3 17 2 3 3 3 \$/LOSSES	<ul> <li>4-3); Apr. 6, 2016 (trailed 3-0 at 2:58 of the second, won 6-5 in OT); Jan. 17, 2018 @ TUC (trailed 3-0 at 9:35 of the second, won 5-3)</li> <li>Mar. 4, 2018 (led 3-0 at 10:53 of the first period, lost 5-4 in shootout)</li> <li>Mar. 24, 2017 @ BAK</li> <li>Three times: Feb. 7, 2017 @ BAK; Mar. 24, 2017 @ BAK; Dec. 9, 2017 @ IA</li> <li>Jan. 20, 2017 vs. SJ</li> </ul>				
Largest deficit overcome in a win Largest lead relinquished in a loss FEWEST SHOTS ALLOWED Game First Period Second Period Third Period BIGGEST DIFFERENGES IN SHOTS/GOALS WITH WIN	3 17 2 3 3 3 S/LOSSES me	<ul> <li>4-3); Apr. 6, 2016 (trailed 3-0 at 2:58 of the second, won 6-5 in OT); Jan. 17, 2018 @ TUC (trailed 3-0 at 9:35 of the second, won 5-3)</li> <li>Mar. 4, 2018 (led 3-0 at 10:53 of the first period, lost 5-4 in shootout)</li> <li>Mar. 24, 2017 @ BAK</li> <li>Three times: Feb. 7, 2017 @ BAK; Mar. 24, 2017 @ BAK; Dec. 9, 2017 @ IA</li> <li>Jan. 20, 2017 vs. SJ</li> <li>Four times, last: October 13, 2017 vs. TEX</li> </ul>				
Largest deficit overcome in a win Largest lead relinquished in a loss FEWEST SHOTS ALLOWED Game First Period Second Period Third Period BIGGEST DIFFERENCES IN SHOTS/GOALS WITH WIN Most players with at least one point in a gam	3 17 2 3 3 3 \$/LOSSES me	<ul> <li>4-3); Apr. 6, 2016 (trailed 3-0 at 2:58 of the second, won 6-5 in OT); Jan. 17, 2018 @ TUC (trailed 3-0 at 9:35 of the second, won 5-3)</li> <li>Mar. 4, 2018 (led 3-0 at 10:53 of the first period, lost 5-4 in shootout)</li> <li>Mar. 24, 2017 @ BAK</li> <li>Three times: Feb. 7, 2017 @ BAK; Mar. 24, 2017 @ BAK; Dec. 9, 2017</li> <li>@ IA</li> <li>Jan. 20, 2017 vs. SJ</li> <li>Four times, last: October 13, 2017 vs. TEX</li> <li>13 Oct. 7, 2017@ TUC</li> <li>6 Four times, last: Mar. 31, 2017 @ TUC (Welinski-4, Abbott-3,</li> </ul>				

## RECORDS


MOST GOALS ALLOWED		
Game	7	Four times, last: Nov. 5, 2016 @ STK
First Period	4	Twice: Nov. 20, 2015 @ GR; Mar. 11, 2016 vs. BAK
Second Period	3	Five times, last: Feb. 18, 2018 @ ONT
Third Period	4	Three times: Dec. 3, 2016 at STK; Feb. 18, 2017 vs. TUC; Nov. 26, 2017
		at SJ

MOST POWER PLAY GOALS ALLOWED		
Game	4	Twice: Nov. 20, 2015 @ GR (4-for-9); Nov. 5, 2016 @ STK (4-for-8)
Period	2	11 times, last: Feb. 17, 2018 vs. ONT (2-for-2 in the second period)

MOST SHORTHANDED GOALS ALLOWED		
Game	1	24 times, last: Apr. 11, 2018 vs. TUC
Period	1	24 times, last: Apr. 11, 2018 vs. TUC



# 2018-19 MEDIA GUIDE



## **2017 PLAYOFF STATS**

NO.	PLAYERS	GP	G	A		PTS	PTS/PG	<b>SO</b>	PM	PPG	PPA	SH	GW	+/-
17	Nic Kerdiles	8	4	4		8	1.00	0	6	2	1	1	1	-1
25	Sam Carrick	10	4	3		7	0.70	0	14	0	1	0	0	-2
14	*Kalle Kossila	10	2	4		6	0.60	0	2	2	0	0	0	0
11	Spencer Abbott	8	1	5		6	0.75	0	0	0	2	0	0	1
9	*Kevin Roy	10	2	3		5	0.50	0	0	0	3	0	1	0
16	Nick Sorensen	8	2	2		4	0.50	0	8	1	1	0	1	-1
24	Jaycob Megna	10	0	4		4	0.40	0	8	0	0	0	0	1
4	*Keaton Thompson	10	2	1		3	0.30	0	4	1	0	0	1	-2
28	Antoine Laganiere	10	1	2		3	0.30	0	2	0	0	0	0	0
3	*Andrew Welinski	10	0	3		3	0.30	0	0	0	2	0	0	-4
41	*Max Jones	9	1	1		2	0.22	0	6	0	0	0	0	-1
5	Nate Guenin	10	1	1		2	0.20	0	0	0	1	0	0	-1
19	Max Gortz	8	0	2		2	0.25	0	0	0	0	0	0	-3
6	*Brian Cooper	10	0	2		2	0.20	0	0	0	1	0	0	-2
34	*Mitch Hults	2	1	0		1	0.50	0	0	0	0	0	0	1
42	Jordan Samuels-Thomas	10	1	0		1	0.10	0	2	0	0	0	0	-2
2	Stu Bickel	3	0	1		1	0.33	0	2	0	0	0	0	1
13	Ondrej Kase	3	0	1		1	0.33	0	0	0	0	0	0	-1
23	*Tyler Morley	4	0	1		1	0.25	0	6	0	0	0	0	1
22	Jeff Schultz	10	0	1		1	0.10	0	2	0	0	0	0	-2
45	*Alex Dostie	1	0	0		0	0.00	0	0	0	0	0	0	0
12	Corey Tropp	1	0	0		0	0.00	0	0	0	0	0	0	0
37	*Zac Larraza	2	0	0		0	0.00	0	4	0	0	0	0	0
36	*Austin Ortega	2	0	0		0	0.00	0	0	0	0	0	0	1
44	*Jack Kopacka	3	0	0		0	0.00	0	0	0	0	0	0	0
15	Scott Sabourin	8	0	0		0	0.00	0	10	0	0	0	0	0
NO.	PLAYER	GPI	MP	(	BA	EN	SO	SVS	GAA	PCT	W	L	OTL	SL
1	Jhonas Enroth	10	580:29:00	2	6	1	0	315	2.69	0.924	4	6	0	0
39	Dustin Tokarski	2	30:28:00	(	)	0	0	14	0	1.00	0	0	0	0
	SD GOALTENDING TOTALS	12	618:18:00	2	27	1	0	329	2.62	0.924	4	6	0	0

<sup>\*</sup> ROOKIE

The San Diego Gulls entered the 2017 Calder Cup Playoffs as the second seed in the Western Conference having finished their second season with a 43-20-3-2 record and 91 points. The Gulls set records for standings points (91), wins (43), win percentage (.669), goals (217; excluding shootout tallies) and goals against (178). San Diego faced Ontario in the First Round of the Calder Cup Playoffs for the second time in the past two seasons...The Gulls defeated the Reign, 3-2, in the best-of-five series, the club's first deciding game win in its short history. In the Pacific Division Final, San Diego and San Jose met for the first ever postseason series between the two teams. The Gulls eventually fell on May 13 at Valley View Casino Center in Game 5. **Nic Kerdiles** led the team in playoff scoring (4-4=8) and co-led in goals despite missing two games while with the Anaheim Ducks in the Stanley Cup Playoffs. **Sam Carrick** co-led the team in goals (4) with Kerdiles, while **Spencer Abbott** led the team in assists (5). Among AHL rookies, **Kalle Kossila** ranked tied for ninth in assists (4). **Jhonas Enroth** ranked fourth among postseason leaders with a .924 SV% and was tied for ninth with a 2.69 GAA.

#### WESTERN CONFERENCE FIRST ROUND

#### GAME I (APRIL 21, 2017) SAN DIEGO 2 VS. ONTARIO 3

Jonny Brodzinski tallied two goals and scored the game-winning goal with 11.7 seconds remaining in the third period to seal the victory at Valley View Casino Center. **Sam Carrick** scored his first playoff goal as a Gull and **Nic Kerdiles** scored the second shorthanded goal in Gulls playoff history (also Joseph Cramarossa, Apr. 29, 2016 vs. Texas). **Andy Welinski, Spencer Abbott** and **Kalle Kossila** each recorded goals for San Diego while **Jhonas Enroth** stopped 27-of-30 shots. **PP:** 0-2 **PK:** 3-3 **SF:** 34 **SA:** 30 **Three Stars: 1.** J. Brodzinski **2.** N. Kerdiles **3.** S. Herr

#### GAME 2 (APRIL 22, 2017) SAN DIEGO 2 @ ONTARIO 1

The Gulls tied their First Round series, 1-1, against the Ontario Reign with a 2-1 win at Citizens Business Bank Arena. **Nick Sorensen** scored two goals in a span of 31 seconds early in the first period and **Jhonas Enroth** made 23 saves en route to his first win of the series. Sorensen set the club record for rookie goals in a game (2) and became the fourth Gull to score two goals in a playoff game. The last multi-goal performance by a Gull was Chris Mueller (Game 4 vs. ONT, Division Finals). **Spencer Abbott, Nic Kerdiles, Antoine Laganiere** and **Kalle Kossila** each added assists.

PP: 1-3 PK: 3-3 SF: 24 SA: 24 Three Stars: 1. N. Sorensen 2. J. Enroth 3. M. Amadio

#### GAME 3 (APRIL 28, 2017) SAN DIEGO 3 VS. ONTARIO I

Nic Kerdiles scored the game-winning goal with 1:33 left in regulation to propel the Gulls a 3-1 victory over the Ontario Reign and a 2-1 series lead at Valley View Casino Center. Kalle Kossila opened the scoring with his first goal of the postseason at 6:00 of the first period while Nick Sorensen recorded his second consecutive multi-point effort to lead the Gulls in Game 3. Jhonas Enroth made 38 saves en route to his second consecutive win, Antoine Laganiere added an empty-net goal to seal the victory, and Andy Welisnki, Jaycob Megna, Ondrej Kase and Jeff Schultz each recorded assists.

#### GAME 4 (MAY 1, 2017) SAN DIEGO I @ ONTARIO 4

The Reign pushed the series to a deciding Game 5 with a 4-1 win at Citizens Business Bank Arena on Monday night. Justin Auger (2-1=3) and T.J. Hensick both recorded three point nights for the Reign, while goaltender Jack Campbell made 21 saves to even the series, 2-2. **Keaton Thompson** scored his first career postseason goals (PPG), while **Spencer Abbott** recorded an assist and **Kevin Roy** recorded his first career playoff point (assist).

PP: 1-2 PK: 2-2 SF: 22 SA: 35 Three Stars: 1. J. Auger 2. T. Hensick 3. P. LaDue

#### GAME 5 (MAY 2, 2017) SAN DIEGO 4 VS. ONTARIO I

The Gulls eliminated the Ontario Reign in Game 5 of the Pacific Division Semifinals with a 4-1 victory at Valley View Casino Center. San Diego scored three first period goals, with **Nic Kerdiles** (1-2=3) factoring in all three, tallying the most points by a Gulls player in a single playoff period. Kerdiles scored the game's first goal (PPG), while he assisted on **Keaton Thompson** (1-0=1) and **Kevin Roy's** (1-0=1) goals. San Diego's three goals in the first period tied a Gulls playoff record for goals in a period (two previous occasions), and also set a record for goals in a first period (last: second period; Game 4 on Apr. 29 vs. Texas). The three goals in the first 11:40 of the first period set a Gulls postseason record for the three earliest goals scored, while they also were scored in a span of 2:37, the fastest three goals scored in San Diego's playoff history. **Jordan Samuels-Thomas** (1-0=1) sealed the victory in the third period with his first goal of the playoffs, **Jhonas Enroth** stopped 37-of-38 shots in his third victory of the postseason.

PP: 1-3 PK: 4-4 SF: 26 SA: 38 Three Stars: 1. J. Enroth 2. N. Kerdiles 3. K. Thompson

#### WESTERN CONFERENCE SECOND ROUND

#### GAME I (MAY 5, 2017) SAN DIEGO 3 @ SAN JOSE 2 OT

The Gulls erased two one-goal deficits to force overtime and **Kevin Roy** scored the game-winning goal 38 seconds into the extra session to give San Diego a 1-0 series lead. **Jhonas Enroth** stopped 36-of-38 shots en route to his second consecutive postseason win and first of the Second Round. **Nate Guenin** tied the game with 3:56 remaining in regulation to extend the game to overtime. **Kalle Kossila** scored his second goal of the postseason and earned an assist on Guenin's goal for his first career postseason multi-point game. Roy also registered an assist to earn his second consecutive multi-point game of the postseason. **Sam Carrick** recorded an assist and **Tyler Morley's** game-winning assist marked the first postseason point of his career.

PP: 1-4 PK: 3-4 SF: 16 SA: 38 Three Stars: 1. K. Roy 2. R. Carpenter 3. N. Guenin

#### GAME 2 (MAY 6, 2017) SAN DIEGO I @ SAN JOSE 5

The Gulls fell 5-1 to the Barracuda in Game 2 on Saturday evening at SAP Center, tying the of the Pacific Division Finals series at 1-1. Five different San Jose players scored goals, while Ryan Carpenter, Timo Meier, Julius Bergman and Tim Heed each recorded multi-point games. Troy Grosenick stopped 31-of-32 shots in his first win of the series and fourth of the postseason. **Jhonas Enroth** made 30 saves in 46:46 TOI and was replaced midway through the third period by **Dustin Tokarski** who stopped all seven shots faced in 13:14 of action. **Sam Carrick** (1-0=1) scored the lone goal of the game and his second of the postseason. **Keaton Thompson** and **Max Gortz** each recorded assists on Carrick's goal. **PP:** 0-3 **PK:** 2-4 **SF:** 32 **SA:** 42 **Three Stars: 1.** R. Carpenter **2.** T. Grosenick **3.** T. Meier

#### GAME 3 (MAY 10, 2017) SAN DIEGO 3 VS. SAN JOSE 4

San Jose took a 2-1 series lead after overcoming three one-goal deficits and Timo Meier score 17:40 into overtime for the 4-3 victory. The 77:40 marked the longest playoff game in Gulls history, surpassing the previous mark of 71:55 in Game 2 vs. Ontario in the Pacific Division Finals on May 7, 2016 (2-1 Ontario win). **Spencer Abbott** scored at 16:40 of the third period, and assisted on San Diego's two previous goals, but Daniel O'Regan's game-tying goal with 1:01 remaining in regulation canceled out Abbott's second of the playoffs to force overtime. **Max Jones** scored his first professional goal in his seventh postseason game, and added his first assist on Abbott's late third period goal. **Jhonas Enroth** made a postseason career high 45 saves, while **Jaycob Megna** and **Antoine Laganiere** also recorded assists.

PP: 0-2 PK: 2-2 SF: 35 SA: 49 Three Stars: 1. T. Meier 2. S. Abbott 3. D. O'Regan

#### GAME 4 (MAY 12, 2017) SAN DIEGO 3 VS. SAN JOSE 4

San Jose took a 3-1 series lead after a 4-3 win at Valley View Casino Center. San Jose held two three-goals leads, but the Gulls pushed back with two goals in the third period but couldn't overcome an early deficit in their third straight loss of the series. Barclay Goodrow, Ryan Carpenter and Joakim Ryan led the Barracuda while Troy Grosenick stopped 29 shots in his third consecutive win of the series. **Sam Carrick** and **Nic Kerdiles** each registered multi-point games, while **Mitch Hults** scored his first postseason goal in his Calder Cup Playoffs debut. **Jhonas Enroth** stopped 15 shots in 40 minutes of action, picking up the loss, while **Dustin Tokarski** made seven saves in 17:14 of relief.

PP: 1-5 PK: 1-4 SF: 32 SA: 26 Three Stars: 1. B. Goodrow 2. R. Carpenter 3. J. Ryan

#### GAME 5 (MAY 13, 2017) SAN DIEGO O VS. SAN JOSE 2

The Gulls were eliminated from the Calder Cup Playoffs with a 2-0 loss to San Jose in Game 5 of the Second Round. **Jhonas Enroth** stopped 33-of-35 shots for the Gulls, but Troy Grosenick stopped all 34 shots to earn his second shutout of the postseason. Barclay Goodrow and Adam Helewka tallied goals in the win.

PP: 0-3 PK: 1-3 SF: 34 SA: 35 Three Stars: 1. T. Grosenick 2. B. Goodrow 3. A. Helewka

## **2017 GULLS PLAYOFF STATS**

NO.	PLAYER	POS	GP	G	A	PTS	+/-	PIM	PP	SHG	SOG	SH%
15	Chris Mueller	С	9	4	7	11	4	6	1	0	14	28.6
20	Nick Ritchie	LW	9	5	3	8	4	20	1	0	21	23.8
11	Stefan Noesen	RW	9	2	5	7	1	2	1	0	11	18.2
27	Shea Theodore	D	7	2	3	5	2	4	1	0	22	9.1
18	Mike Sgarbossa	C	5	1	4	5	1	2	1	0	15	6.7
26	Brandon Montour	D	9	0	5	5	3	8	0	0	29	0.0
21	Chris Wagner	C	7	2	2	4	-2	4	0	0	15	13.3
28	Antoine Laganiere	C	9	2	2	4	1	4	1	0	20	10.0
13	Ondrej Kase	F	9	1	3	4	-4	0	1	0	13	7.7
19	Joseph Cramarossa	С	9	3	0	3	1	6	0	1	6	50.0
22	Matt Bailey	RW	8	1	2	3	1	8	0	0	10	10.0
14	Kalle Kossila	F	7	2	0	2	-1	2	0	0	4	50.0
12	Corey Tropp	RW	8	1	1	2	-1	20	0	0	9	11.1
37	Andrew Welinski	D	8	0	2	2	2	4	0	0	9	0.0
10	Kyle MacKinnon	С	9	0	2	2	1	0	0	0	14	0.0
24	Jaycob Megna	D	9	1	0	1	2	0	0	0	10	10.0
35	Anton Khudobin	G	4	0	1	1	0	0	0	0	0	0.0
6	Brian Cooper	D	8	0	1	1	2	4	0	0	4	0.0
43	Jacob Larsson	D	1	0	0	0	-1	0	0	0	2	0.0
25	Andrew O'Brien	D	2	0	0	0	-1	0	0	0	4	0.0
29	Kenny Ryan	RW	2	0	0	0	-1	0	0	0	1	0.0
16	Brian McGrattan	RW	3	0	0	0	-2	2	0	0	2	0.0
9	Harry Zolnierczyk	LW	4	0	0	0	1	0	0	0	4	0.0
7	Joe Piskula	D	5	0	0	0	-2	4	0	0	2	0.0
2	Stu Bickel	D	6	0	0	0	-3	6	0	0	2	0.0
	TOTALS		9	27	43	70	8	108	7	1	243	0.111
NO.	PLAYER	GP	MINS	W	ι	SOL	SO	GA	GAA	SVS	SV%	
35	Anton Khudobin	4	185:28	2	1	0	0	7	2.26	99	0.934	
31	Matt Hackett	6	369:33	2	4	0	1	14	2.27	173	0.925	
	Totals	9	558:24	4	5	0	1	22	2.36	272	0.925	

The San Diego Gulls made their first ever trip to the Calder Cup Playoffs in their first season in the newly-created Pacific Division. San Diego faced Texas in the First Round, a best-of-five series, and eliminated the Stars in Game 4 at Valley View Casino Center. San Diego won its inaugural playoff game on April 21, a 4-1 victory at H-E-B Center, and left Texas with the series tied, 1-1, after the first two games. After solidifying home-ice advantage in the series with a 39-23-4-2 record, finishing second in the Pacific Division. The Gulls won both Game 3 (6-1) and Game 4 (6-2) to clinch the club's first postseason series victory. In the Second Round, San Diego and Southern California rival Ontario met in the Pacific Division Final, where the Reign pulled out a 4-1 series win. Two of Ontario's victories came in overtime. **Chris Mueller** (4-7=11) led the Gulls in postseason scoring and assist (7), and co-led the club with a +4 rating. **Nick Ritchie** paced the team in goals (5).

#### WESTERN CONFERENCE FIRST ROUND

#### GAME I (APRIL 21, 2016) SAN DIEGO 4 @ TEXAS I

The San Diego Gulls received goals from **Antoine Laganiere**, **Nick Ritchie** and **Chris Mueller** en route to a 3-1 victory over the Texas Stars, as the two AHL Pacific Division teams began their best-of-five series to open up the Calder Cup Playoffs. **Anton Khudobin** earned the game's top star designation, saving 28 of the 29 shots he faced from a Stars team that ended the regular season second in the league in goals per game (3.64). San Diego killed all four penalties they faced and withstood extended third period defensive zone pressure from the Stars. After finishing the regular season as the only AHL team with a perfect record when leading after forty minutes (31-0-0), the Gulls moved to 1-0 in the playoffs in the same circumstance.

PP: 0-2 PK: 4-4 SF: 17 SA: 29 Three Stars: 1. A. Khudobin 2. J. Dowling 3. N. Ritchie

#### GAME 2 (APRIL 23, 2016) SAN DIEGO I @ TEXAS 5

The Texas Stars scored four unanswered goals over the final two periods, beating the San Diego Gulls 5-1 on Saturday night at HEB Center at Cedar Park. The first round Calder Cup Playoffs division semi-final best-of-five series is now tied 1-1 heading back to San Diego for Games 3, 4 and 5 if necessary. Esa Lindell earned top star honors for the Stars (1-1) with a goal and assist. Texas benefited from eight power plays on the night, as the Gulls were goaded into ten minor penalties. **Nick Ritchie** scored the lone goal of the game for San Diego and has netted a goal in each of the first two games of the playoffs.

PP: 0-5 PK: 6-8 SF: 26 SA: 42 Three Stars: 1. E. Lindell 2. M. Mangene 3. B. Ritchie

#### GAME 3 (APRIL 28, 2016) SAN DIEGO 6 VS. TEXAS I

The San Diego Gulls made their first-ever American Hockey League home game in the Calder Cup Playoffs one to remember, storming past the Texas Stars 6-1 in front of a boisterous crowd of 6,571 at Valley View Casino Center. San Diego has a 2-games-to-1 series lead with Game Four scheduled for Friday night. **Chris Wagner** (goal, two assists), **Mike Sgarbossa** (goal, two assists) and **Shea Theodore** (three assists) each paced the Gulls offense, as San Diego (2-1) set a postseason high and matched their best regular season mark with six goals scored. **Anton Khudobin** stopped 28 of 29 shots in net and earned the game's stop star, as the Gulls moved within one win of a series victory in the best-of-five contest.

PP: 2-6 PK: 4-4 SF: 48 SA: 29 Three Stars: 1. A. Khudobin 2. C. Wagner 3. S. Theodore

#### GAME 4 (APRIL 29, 2016) SAN DIEGO 6 VS. TEXAS 2

The San Diego Gulls clinched their first-ever Calder Cup Playoff series win (3-game-to-1) with a 6-2 victory over the Texas Stars in front of 7,509 fans at Valley View Casino Center to advance to the Pacific Division Final. **Chris Mueller** collected three points (1-2=3) while **Joseph Cramarossa** netted two goals (2-0=2) for San Diego. **Shea Theodore** opened the scoring at 6:45 of the opening frame with **Ondrej Kase** and **Antoine Laganiere** tallying a third period goal to put the game to bed for the Gulls. **Matt Hackett** stopped 21-of-23 shots earning the win after replacing **Anton Khudobin** 5:54 into the first period. Brett Ritchie and Brendan Ranford registered goals for Texas. After losing five of six regular season contests, the Gulls came back to outscore the Stars 16-9 in the four-game series.

PP: 3-7 PK: 5-5 SF: 37 SA: 29 Three Stars: 1. M. Hackett 2. J. Cramarossa 3. C. Mueller

#### WESTERN CONFERENCE SECOND ROUND

#### GAME I (MAY 5, 2016) SAN DIEGO 3 @ ONTARIO 5

Michael Mersch had two goals and an assist as the host Ontario Reign captured Game One of the AHL Pacific Division Finals, dealing the San Diego Gulls a 5-3 defeat in front of 4,387 at Citizens Business Bank Arena. Jeff Schultz added a goal and assist for the Reign. **Kalle Kossila, Matt Bailey** and **Corey Tropp** netted goals for San Diego, who rallied from a 2-0 first period deficit to tie the score 2-2 early in the second. Joel Lowry's go-ahead goal at 14:37 allowed the Reign to regain the lead for good.

PP: 0-3 PK: 3-4 SF: 19 SA: 29 Three Stars: 1. M. Mersch 2. J. Schultz 3. K. Raine

#### GAME 2 (MAY 7, 2016) SAN DIEGO I VS. ONTARIO 2 (OT)

Justin Auger's goal 11:55 into sudden death overtime gave the Ontario Reign a 2-1 victory over the San Diego Gulls at Valley View Casino Center. Auger brought the game to an end and sent a crowd of 7,621 to the exits with his rebound goal in the mid-slot, deflecting home a Kevin Gravel shot after Adrian Kempe won the offensive zone draw at the right circle. His second goal of the playoffs ended the first OT game for the Gulls in their AHL Calder Cup history. **Matt Hackett** made 42 saves in a spectacular performance in net for the Gulls (3-3 playoffs), single-handedly powering San Diego into extra time by making multiple bonus saves.

PP: 0-4 PK: 4-5 SF: 27 SA: 44 Three Stars: 1. J. Auger 2. K. Newbury 3. M. Hackett

#### GAME 3 (MAY 8, 2016) SAN DIEGO 3 @ ONTARIO O

After dropping the first two games of the Pacific Division Finals to the Reign, the Gulls stormed back with a 3-0 victory at Citizens Business Bank Arena. **Matt Hackett** stopped all 29 shots he faced for his second career AHL playoff shutout, and first since 2011 with the Houston Aeros. **Nick Ritchie** scored a power play goal for San Diego, with **Kalle Kossila** and **Jaycob Megna** (empty net) also netting goals for the Gulls.

PP: 1-4 PK: 3-3 SF: 25 SA: 29 Three Stars: 1. M. Hackett 2. N. Ritchie 3. K. Kossila

#### GAME 4 (MAY 13, 2016) SAN DIEGO 3 VS. ONTARIO 4 (OT)

For the second straight home game, the San Diego Gulls fell to the Ontario Reign in sudden death overtime as Mike Amadio score 6:29 into the extra period to give Ontario a 4-3 win. Ontario received two goals from Adrian Kempe and a tally from Nic Dowd in the third period to take the lead. **Chris Mueller** added two third period goals, none bigger than the tying goal at 14:06 of the third to extend the game to overtime. **Shea Theodore** scored his second goal of the playoffs at 7:21 of the second frame, while **Matt Hackett** stopped 33-of-37 shots.

PP: 1-5 PK: 1-1 SF: 28 SA: 37 Three Stars: 1. A. Kempe 2. N. Dowd 3. C. Mueller

#### GAME 5 (MAY 14, 2016) SAN DIEGO I @ ONTARIO 2

The San Diego Gulls were eliminated from the Calder Cup Playoffs (4-games-to-1) after a 2-1 defeat to the Ontario Reign at Citizens Business Bank Arena. **Chris Wagner** scored the lone goal for San Diego at 8:31 of the second period after Joel Lowry opened the scoring early in the frame. Justin Auger's goal at 8:56 of the second period proved to be the game winner and series clincher for the Reign in front of 7,230 fans in Ontario. **Matt Hackett** was steady in net, stopping 24-of-26 shots faced. San Diego finished the Calder Cup Playoffs with a 4-5 record in their first postseason as a club.

PP: 0-4 PK: 3-3 SF: 16 SA: 26 Three Stars: 1. J. Auger 2. J. Lowry 3. M. Amadio


2016 SAN DIEGO GULLS PLAYOFF GAME-BY-GAME SUMMARY											
DATE	TEAM	W-L-OT	RECORD	GF-GA	SCORERS	W GOAL	PP	PK	SF-SA	W-L GLTDR.	ATTEND
04/21/2016	@ TEXAS	W	1-0	3-1	25,17s	20	0-2	4-4	17-29	35-33	9,075
04/23/2016	@ TEXAS	L	1-1	1-5	16,16	3	0-5	6-8	26-42	1-35	9,491
04/28/2016	TEXAS	W	2-1	6-1	14p,17,28	20	2-6	4-4	48-29	35-1	10,391
04/29/2016	TEXAS	W	3-1	6-2	4p	28	3-7	5-5	37-29	31-1	7,612
05/05/2016	@ ONTARIO	L	3-2	3-5	17p,4,9,42	27	0-3	3-4	19-29	31-31	5,634
05/07/2016	ONTARIO	L*	3-3	1-2	14p,5,9	39	0-4	4-5	44-27	31-31	4,207
05/08/2016	@ ONTARIO	W	4-3	3-0	25	14	1-4	3-3	25-29	31-31	5,911
05/13/2016	ONTARIO	L*	4-4	3-4	41,25,11	10	1-5	1-1	28-37	31-31	6,171
05/14/2016	@ ONTARIO	L	4-5	1-2	34,17p,25	39	0-4	3-3	16-26	31-31	10,617

### 2017 SAN DIEGO GULLS PLAYOFF GAME-BY-GAME SUMMARY

DATE	TEAM	W-L-OT	RECORD	GF-GA	SCORERS	W GOAL	PP	PK	SF-SA	W-L GLTDR.	ATTEND.
04/21/2017	ONTARIO	L	0-1	2-3	25,17s	22	0-2	3-3	34-30	1-1	9,075
04/22/2017	@ ONTARIO	W	1-1	2-1	16,16	16	1-3	3-3	24-24	1-1	9,491
04/28/2017	ONTARIO	W	2-1	3-1	14p,17,28	17	1-5	3-4	27-39	1-1	10,391
05/01/2017	@ ONTARIO	L	2-2	1-4	4p	6	1-2	2-2	22-35	1-1	7,612
05/02/2017	ONTARIO	W	3-2	4-1	17p,4,9,42	4	1-3	4-4	26-38	1-36	5,634
05/05/2017	@ SAN JOSE	W*	4-2	3-2	14p,5,9	9	1-4	3-4	16-38	1-1	4,207
05/06/2017	@ SAN JOSE	L	4-3	1-5	25	40	0-3	2-4	32-42	1-1	5,911
05/10/2017	SAN JOSE	L*	4-4	3-4	41,25,11	28	0-2	2-2	35-49	1-1	6,171
05/12/2017	SAN JOSE	L	4-5	3-4	34,17p,25	72	1-5	1-4	32-26	1-1	10,617
05/132017	SAN JOSE	L	4-6	0-2	23,52p	23	0-2	2-3	34-35	1-1	7,368



# 2018-19 MEDIA GUIDE



	ALL-TIME SERIES SUMMARY								
SEASON	SERIES RESULTS	GF	GA	SF	SA	POWER PLAY	PENALTY KILLING		
2015-16	6-6-0-0 (4-2-0-0 in SD)	42 (3.5)	49 (4.0)	396 (33.0)	385 (32.1)	10-46 (21.7)	47-52 (90.4)		
2016-17	6-2-0-0 (3-1-0-0 in SD)	25 (3.1)	18 (2.3)	271 (33.9)	218 (27.3)	8-27 (29.6)	24-29 (82.8)		
2017-18	3-4-1-0 (1-3-0-0 in SD)	21 (2.6)	21 (2.6)	263 (32.9)	278 (34.8)	5-28 (17.9)	24-26 (92.3)		
Totals	14-13-1-0 (8-6-0-0 in SD)	88 (3.1)	88 (3.1)	930 (33.2)	881 (31.5)	23-101 (22.8)	95-107 (88.8)		

**BAKERSFIELD CONDORS** 

	ALL-TIME S	ERIES FACTS		
	OVERALL	@ SAN DIEGO	@ BAKERSFIELD	
All-Time Series:	14- <mark>13-1-0</mark>	8-5-0-0	7-6-1-0	
Current Streak:	Four Bakersfield wins	Two Bakersfield wins	Two Bakersfield wins	
Last Win by San Diego:	Feb. 14, 2018 (6-0)	Feb. 14, 2018 (6-0)	Jan. 27, 2018 (4-2)	
Last Win by Bakersfield:	Mar. 31, 2018 (2-1)	Mar. 28, 2018 (3-2)	Mar. 31, 2018 (2-1)	
Last 10 games:	4-5-1-0	5-5-0-0	7-3-0-0	
Overtime Record:	6-0-2-0	4-0-0-0	3-0-1-0	
Longest Winnin <mark>g Str</mark> eak:	Five games	Three games	Three games	
	Apr. 6, 2016-Feb. 17, 2017	Apr. <mark>6, 2016-</mark> Feb. 12, 2017	Nov. 26, 2016-Feb. 17, 2017	
Longest Losing <mark>Stre</mark> ak:	Fou <mark>r game</mark> s	Two games	Four games	
	Dec <mark>. 4</mark> , 2 <mark>01</mark> 5-F <mark>eb</mark> . 10 <mark>, 2</mark> 016	Mar.17, 201 <mark>8-</mark> Mar. 30, 2018	Oct. <mark>24-</mark> Dec. 27, 2015	
Last Shutout by <mark>San</mark> Diego:	Feb. 14, 2018 (6-0)	Feb. 14, 2018 (6-0)	N/A	
Last Shutout by <mark>Bake</mark> rsfield:	Dec. 11, 2015 (3-0)	N/A	Dec. <mark>11, 2</mark> 015 (3-0)	
Biggest San Dieg <mark>o Win:</mark>	Feb. 14, 2018 (6-0)	Feb. 14, 2018 (6-0)	Feb. 7, 2017 (4-2)	
Biggest Bakersfield Win:	Mar. 24, 2017 (5-1)	Three wins by two goals	Mar. 24, 2017 (5-1)	

	ALL-TIME SERIES SUMMARY								
SEASON	SERIES RESULTS	GF	GA	SF	SA	POWER PLAY	PENALTY KILLING		
2015-16 2016-17 2017-18	2-2-0-0 (0-2-0-0 in SD) Did not play Did not play	11 (2.8)	13 (3.3)	121 (30.3)	110 (27.5)	4-17 (23.5)	11-17 (64.7)		
Totals	2-2-0-0 (0-2-0-0 in SD)	11 (2.8)	13 (3.3)	121 (30.3)	110 (27.5)	4-17 (23.5)	11-17 (64.7)		

**ALL-TIME SERIES FACTS** OVERALL **@ SAN DIEGO © CHARLOTTE** All-Time Series: 2-2-0-0 0-2-0-0 2-0-0-0 Current Streak: Two San Diego wins Two Charlotte wins Two San Diego wins Last Win by San Diego: Feb. 13, 2016 (5-4) None Feb. 13, 2016 (5-4) Last Win by Charlotte: Jan. 9, 2016 (4-2) Jan. 9, 2016 (4-2) None 2-0-0-0 Last 10 games: 2-2-0-0 0-2-0-0 Overtime Record: 1-0-0-0 None 1-0-0-0 Longest Winning Streak: Two games None Two games Feb. 12-13, 2016 Feb. 12-13, 2016 Longest Losing Streak: Two games None Two games Jan. 8-9, 2016 Jan. 8-9, 2016 Last Shutout by San Diego: None None None None Last Shutout by Charlotte: None None Feb. 13, 2016 (5-4) Feb. 13, 2016 (5-4) Biggest San Diego Win: None Jan. 9, 2016 (4-2) Jan. 9, 2016 (4-2) Biggest Charlotte Win: None

ALL-TIME SERIES SUMMARY								
SEASON	SERIES RESULTS	GF	GA	SF	SA	<b>POWER PLAY</b>	PENALTY KILLING	
2015-16 2016-17 2017-18	Did not play Did not play 1-1-0-0 (1-0-0-0 in SD)	3 (1.5)	4 (2.0)	45 (22.5)	62 (31.0)	0-4 (0.0)	8-9 (89.0)	
Totals	1-1-0-0 (1-0-0-0 in SD)	3 (1.5)	4 (2.0)	45 (22.5)	62 (31.0)	0-4 (0.0)	8-9 (88.9)	

CHICAGO WOLVES

	ALL-TI	ME SERIES FACTS	
	OVERALL	@ SAN DIEGO	@ CHICAGO
All-Time Series:	1-1-0-0	1-0-0-0	0-1-0-0
Current Streak:	One San Diego win	One San Diego win	One Chicago win
Last Win by San Diego:	Jan. 10, 2018 (2-1)	Jan. 10, 2018 (2-1)	N/A
Last Win by Chicago:	Dec. 6, 2017 (3-1)	N/A	Dec. 6, 2017 (3-1)
Last 10 games:	1-1-0-0	21-1-0-0	1-1-0-0
Overtime Record:	N/A	N/A	N/A
Longest Winning Streak:	One game	One game	N/A
Longest Losing Streak:	One game	N/A	One game
Last Shutout by San Diego:	None	None	None
Last Shutout by Chicago:	None	None	None
Biggest San Diego Win:	Jan. 10, 2018 (2-1)	Jan. 10, 2018 (2-1)	N/A
Biggest Chicago Win:	Dec. 6, 2017 (3-1)	N/A	Dec. 6, 2017 (3-1)

	ALL-TIME SERIES SUMMARY								
SEASON	SERIES RESULTS	GF	GA	SF	SA	POWER PLAY	PENALTY KILLING		
2015-16 2016-17 2017-18	Did not play Did not play 3-0-1-0 (1-0-1-0 in SD)	10 (2.5)	7 (1.8)	116 (29.0)	149 (35.0)	1-10 (10.0)	8-9 (88.9)		
Totals	3-0-1-0 (1-0-1-0 in SD)	10 (2.5)	7 (1.8)	116 (29.0)	149 (35.0)	1-10 (10.0)	8-9 (88.9)		

**CLEVELAND MONSTERS** 

ALL-TIME SERIES FACTS								
	OVERALL	@ SAN DIEGO	@ CLEVELAND					
All-Time Series:	3-0-1-0	1-0-1-0	2-0-0-0					
Current Streak:	Three San Diego wins	One San Diego Win	Two San Diego wins					
Last Win by San Diego:	Mar. 30, 2018	Mar. 30, 2018	Mar. 25, 2018					
Last Win by Cleveland:	Mar. 6, 2018	Mar. 6, 2018	N/A					
Last 10 games:	3-0-1-0 -	1-0-1-0 CLE	2-0-0-0 7M					
Overtime Record:	1-0-1-0	0-0-1-0	1-0-0-0					
Longest Winning Streak:	Three wins	One game	Two wins					
	Mar. 24, 2018-present	Mar. 30, 2018	Mar. 24, 2018-present					
Longest Losing Streak:	One OT loss	None	Two Cleveland losses					
	Mar. 6, 2018	Mar. 6, 2018						
Last Shutout by San Diego:	None	None	None					
Last Shutout by Cleveland:	None	None	None					
Biggest San Diego Win:	Mar. 30, 2018 (3-1)	Mar. 30, 2018 (3-1)	Mar. 25, 2018 (4-3)					
Biggest Cleveland Win:	Mar. 6, 2018 (2-1)	Mar. 6, 2018 (2-1)	N/A					

	ALL-TIME SERIES SUMMARY								
SEASON	SERIES RESULTS	GF	GA	SF	SA	POWER PLAY	PENALTY KILLING		
2015-16 2016-17 2017-18	1-1-0-0 Did not play Did not play	8 (4.0)	9 (4.5)	65 (32.5)	74 (37)	4-10 (40.0)	7-12 (58.3)		
Totals	2-2-0-0 (0-2-0-0 in SD)	11 (2.8)	13 (3.3)	121 (30.3)	110 (27.5)	4-17 (23.5)	11-17 (64.7)		

**GRAND RAPIDS GRIFFINS** 

	ALL-TIME	SERIES FACTS	
	OVERALL	@ SAN DIEGO	@ GRAND RAPIDS
All-Time Series:	1-1-0-0	1-0-0-0	0-1-0-0
Current Streak:	One Grand Rapids win	One San Diego win	One Grand Rapids win
Last Win by San Diego:	Oct. 10, 2015 (4-2)	Oct. 10, 2015 (4-2)	N/A
Last Win by Grand Rapids:	Nov. 20, 2015 (7-4)	N/A	Nov. 20, 2015 (7-4)
Last 10 games:	1-1-0-0	1-0-0-0	0-1-0-0
Overtime Record:	N/A (200)	N/A	N/A
Longest Winning Streak:	One game	One game	One game
Longest Losing Stre <mark>ak</mark> :	One game	One game	One game
Last Shutout by San Diego:	None	None	None
Last Shutout by Grand Rapids:	None	None	None
Biggest San Diego Win:	Oct. 10, 2015 (4-2)	Oct. 10, 2015 (4-2)	N/A
Biggest Grand Rapids Win:	Nov. 20, 2015 (7-4)	N/A	Nov. 20, 2015 (7-4)

	ALL-TIME SERIES SUMMARY								
SEASON	SERIES RESULTS	GF	GA	SF	SA	POWER PLAY	PENALTY KILLING		
2015-16	Did not play								
2016-17	2-0-0-0 (1-0-0-0 in SD)	8 (4.0)	2 (1.0)	71 (35.5)	44 (22.0)	3-7 (42.9)	4-4 (100.0)		
2017-18	2-0-0-0 (1-0-0-0 in SD)	9 (4.5)	4 (2.0)	63 (31.5)	54 (27.0)	0-4 (0.0)	2-3 (66.7)		
Totals	2-2-0-0 (0-2-0-0 in SD)	11 (2.8)	13 (3.3)	121 (30.3)	110 (27.5)	4-17 (23.5)	11-17 (64.7)		

ALL-TIME SERIES FACTS								
	OVERALL	@ SAN DIEGO	@ IOWA					
All-Time Series:	4-0-0-0	2-0-0-0	2-0-0-0					
Current Streak:	Four San Diego <mark>w</mark> ins	Two San Diego wins	Two San Diego wins					
Last Win by San Diego:	Feb. 6, 2018 (5- <mark>1</mark> )	Feb. 6, 2018 (5-1)	Dec. 9, 2017 (4-3)					
Last Win by Iowa:	None	None	None					
Last 10 games:	4-0-0-0	2-0-0-0	2-0-0-0					
Overtime Record:	1-0-0-0	N/A	1-0-0-0					
Longest Winning Streak:	Four wins	Two wins	Two wins					
	Jan. 16, 2017-present	Feb. 14, 2017-present	Jan. 16, 2017-present					
Longest Losing Streak:	None	None	None					
Last Shutout by San Diego:	None	None	None					
Last Shutout by Iowa:	None	None	None					
Biggest San Diego Win:	Two wins by four goals	Two wins by four goals	Jan. 16, 2017 (3-1)					
Biggest Iowa Win:	N/A	N/A	N/A					

	ALL-TIME SERIES SUMMARY									
SEASON	SERIES RESULTS	GF	GA	SF	SA	POWER PLAY	PENALTY KILLING			
2015-16 2016-17 2017-18	Did not play 2-1-1-0 (2-0-0-0 in SD) Did not play	15 (3.8)	13 (3.3)	141 (35.3)	122 (30.5)	4-18 (22.2)	14-16 (87.5)			
Totals	2-1-1-0 (2-0-0-0 in SD)	15 (7.5)	13 (6.5)	141 (35.3)	122 (30.5)	4-18 (22.2)	14-16 (87.5)			

MANITOBA MOOSE

	ALL-TIMI	E SERIES FACTS	
	OVERALL	@ SAN DIEGO	@ MANITOBA
All-Time Series:	2-1-1-0	2-0-0-0	0-1-1-0
Current Streak:	Two San Diego wins	Two San Diego wins	Two Manitoba wins
Last Win by San Diego:	Nov. 12, 2016 (6-3)	Nov. 12, 2016 (6-3)	None
Last Win by Manitoba:	Oct. 29, 2016 (5-4)	N/A	Oct. 29, 2016 (5-4)
Last 10 games:	2-1-1-0	2-0-0-0	0-1-1-0
Overtime Record:	0-0-1-0	NANITOB	0-0-1-0
Longest Winning Streak:	Two games	Two games	N/A
	Nov. 11, 2016-present	Nov. 11, 2016-present	N/A
Longest Losing Streak:	Two games	N/A/	Two games
	Oct. 28-present	Nov. 11, 2016-present	Oct. 28, 2016-present
Last Shutout by San Diego:	None	None	None
Last Shutout by Manitoba:	None	None	None
Biggest San Diego Win:	Nov. 12, 2016 (6-3)	Nov. 12, 2016 (6-3)	N/A
Biggest Manitoba Win:	Oct. 29, 2016 (5-4)	N/A	Oct. 29, 2016 (5-4)

	ALL-TIME SERIES SUMMARY									
SEASON	SERIES RESULTS	GF	GA	SF	SA	POWER PLAY	PENALTY KILLING			
2015-16 2016-17	1-1-0-0 (1-0-0-0 in SD) Did not play	5 (2.5)	4 (2)	54 (27)	68 (34)	1-7 (14.3)	4-5 (80.0)			
2017-18	2-0-0-0 (1-0-0-0 in SD)	7 (3.5)	2 (1.0)	60 (30.0)	71 (35.5)	1-8 (12.5)	4-6 (66.7)			
Totals	3-1-0-0 (2-0-0-0 in SD)	12 (3.0)	6 (2.0)	114 (27.0)	139 (34.0)	2-15 (13.3)	8-11 (72.7)			

MILWAUKEE ADMIRALS

	ALL-TIME S	ERIES FACTS	
	OVERALL	@ SAN DIEGO	@ MILWAUKEE
All-Time Series:	3-1-0-0	2-0-0-0	1-1-0-0
Current Streak:	Three San Diego wins	Two San Diego wins	One San Diego win
Last Win by San Diego:	Mar. 16, 2018	Mar. 16, 2018	Dec. 5, 2017
Last Win by Milwaukee:	Nov. 21, 2015	LN/AKEE /////	Nov. 21, 2015
Last 10 games:	3-1-0-0	2-0-0-0	1-1-0-0
Overtime Record:	N/A	N/A	N/A
Longest Winning Streak:	Three games	Two games	One game
	Feb. 6, 2016-present	Feb. 6, 2016-present	Dec. 5, 2017
Longest Losing Streak:	N/A	N/a	One game
			Nov. 21, 2015
Last Shutout by San Diego:	Mar. 16, 2018 (2-0)	Mar. 16, 2018 (2-0)	None
Last Shutout by Milwaukee:	None	None	None
Biggest San Diego Win:	Dec. 5, 2017 (5-2)	Feb. 6, 2016 (4-1)	Dec. 5, 2017 (5-2)
Biggest Milwaukee Win:	Nov. 21, 2015 (3-1)	N/A	Nov. 21, 2015 (3-1)

	ALL-TIME SERIES SUMMARY									
SEASON	SERIES RESULTS	GF	GA	SF	SA	POWER PLAY	PENALTY KILLING			
2015-16	8-4-0-0 (4-2-0-0 in SD)	29 (2.4)	27 (2.3)	326 (27.2)	350 (29.2)	5-54 (9.3)	54-61 (88.5)			
2016-17	6-4-1-1 (2-3-1-0 in SD)	29 (2.4)	30 (2.5)	354 (29.5)	339 (28.3)	4-45 (8.9)	42-53 (79.2)			
2017-18	7-5-0-0 (4-2-0-0 in SD)	33 (2.8)	35 (2.9)	343 (28.6)	460 (38.3)	11-54 (20.4)	51-59 (86.4)			
Totals	21-13-1-1 (10-7-1-0 in SD)	91 (2.5)	92 (2.6)	1023 (28.4)	1149 (31.9)	18-39 (12.9)	137-164 (83.5)			

**ONTARIO REIGN** 

ALL-TIME SERIES FAGIS							
	OVERALL	@ SAN DIEGO	@ ONTARIO				
All-Time Series:	21-13-1-1	10-7-1-0	11-6-0-1				
Current Streak:	One San Diego win	Four San Diego wins	Three Ontario wins				
Last Win by San Diego:	Apr. 7, 2018 (3-2)	Apr. 7, 2018 (3-2)	Dec. 23, 2017 (4-3)				
Last Win by Ontario: 💦 👘	Apr. 6, 2018 (3-2)	Nov. 11, 2017 (4-1)	Mar. 9, 2018 (3-0)				
Last 10 games:	6-4-0-0	6-3-1-0	6-4-0-0				
Overtime Record:	7-0-1-1	2-0-1-0	5-0-0-1				
Longest Winning Streak:	Four games, two times	Four games	Four games				
Apr. 14 , 2017-Dec. 23, 2017	Last: Dec. 1, 2017-Feb. 17, 2	2018	Dec. 22, 2017-present				
Longest Losing Streak:	Three games	Three games	Three games				
	Dec. 13, 2016-Jan. 22, 2017	7 Dec. 13-27, 2016	Feb. 18, 2018-present				
Last Shutout by San Diego:	Feb. 4, 2017 (2-0)	Feb. 4, 2017 (2-0)	None				
Last Shutout by Ontario:	Mar. 9, 2018 (3-0)	Nov. 3, 2017 (1-0)	Mar. 9, 2018 (3-0)				
Biggest San Diego Win:	Feb. 17, 2018 (5-2)	Feb. 17, 2018 (5-2)	Mar. 19, 2016 (4-1)				
Biggest Ontario Win:	Jan. 15, 2016 (5-0)	Apr. 7, 2017 (4-0)	Jan. 15, 2016 (5-0)				

	ALL-TIME SERIES SUMMARY								
SEASON	SERIES RESULTS	GF	GA	SF	SA	<b>POWER PLAY</b>	PENALTY KILLING		
2015-16 2016-17 2017-18	Did not play 2-0-0-0 (1-0-0-0 in SD) Did not play	6 (3.0)	4 (2.0)	64 (32.0)	66 (33.0)	0-6 (0.0)	8-10 (80.0)		
Totals	2-0-0-0 (1-0-0-0 in SD)	6 (3.0)	4 (2.0)	64 (32.0)	66 (33.0)	0-6 (0.0)	8-10 (80.0)		

	ALL-TIME	SERIES FACTS	
	OVERALL	@ SAN DIEGO	@ ROCKFORD
All-Time Series:	2-0-0-0	1-0-0-0	1-0-0-0
Current Streak:	Two San Diego wins	One win	One win
Last Win by San Diego:	Feb. 25, 2017 (3-2)	Feb. 25, 2017 (3-2)	Jan. 13, 2017 (3-2)
Last Win by Rockford:	N/A	N/A	N/A
Last 10 games:	2-0-0-0	1-0-0-0	1-0-0-0
Overtime Record:	1-0-0-0	N/A	1-0-0-0
Longest Winning Streak:	Two games	None	None
	Jan. 13, 2017-present		
Longest Losing Streak:	None	None	None
Last Shutout by San Diego:	None	None	None TM
Biggest San Diego Win:	Two wins by three goals	Feb. 25, 2017 (3-2)	Jan. 13, 2017 (3-2)
Biggest Rockford Win:	N/A	N/A	N/A

	ALL-TIME SERIES SUMMARY									
SEASON	SERIES RESULTS	GF	GA	SF	SA	POWER PLAY	PENALTY KILLING			
2015-16	6-0-0-0 (3-0-0-0 in SD)	23 (3.8)	10 (1.7)	197 (32.8)	196 (32.7)	6-22 (27.3)	19-21 (90.0)			
2016-17	3-1-0-0 (1-1-0-0 in SD)	13 (3.3)	11 (2.8)	135 (33.8)	110 (27.5)	4-16 (25.0)	9-13 (69.2)			
2017-18	2-1-0-0 (2-0-0-0 in SD)	12 (3.0)	5 (1.3)	91 (22.8)	121 (30.3)	4-19 (21.1)	19-21 (90.5)			
Totals	11-2-0-0 (6-1-0-0 in SD)	48 (3.4)	26 (1.9)	423 (30.2)	427 (30.5)	14-57 (24.6)	48-56 (85.7)			

SAN ANTONIO RAMPAGE

ALL-TIME SERIES FACTS							
	OVERALL	@ SAN DIEGO	@SAN ANTONIO				
All-Time Series:	11-2-0-0	5-1-0-0	6-1-0-0				
Current Streak:	One San Diego win	Two San Diego wins	One San Antonio win				
Last Win by San Diego:	Feb. 27, 2018 (3-0)	Feb. 27, 2018 (3-0)	Oct. 28, 2017 (5-3)				
Last Win by San Antonio:	Dec. 31, 2017 (2-1)	Jan. 6, 2017 (5-4)	Dec. 31, 2017 (2-1)				
Last 10 games:	8-2-0-0	5-1-0-0	6-1-0-0				
Overtime Record:	3-0-0-0	1-0-0-0	2-0-0-0				
Longest Winning Streak:	Six games	Three games, two times	Six games				
	Nov. 5, 2015-Mar. 16, 2016	Last: Jan. 7, 2017-present	Jan. 1, 2016-Oct. 28, 2017				
Longest Losing Streak:	One game, two times	One game	One game				
	Last: Dec. 31, 2017 (2-1)	Jan. 6, 2017 (5-4)	Dec. 31, 2017 (2-1)				
Last Shutout by San Diego:	Feb. 27, 2018 (3-0)	Feb. 27, 2018 (3-0)	None				
Last Shutout by San Antonio:	None	None	None				
Biggest San Diego Win:	Mar. 16, 2016 (6-2)	Mar. 16, 2016 (6-2)	Oct. 28, 2017 (5-3)				
Biggest San Antonio Win:	Jan. 6, 2017 (5-4)	Jan. 6, 2017 (5-4)	Dec. 31, 2017 (2-1)				

	ALL-TIME SERIES SUMMARY								
SEASON	SERIES RESULTS	GF	GA	SF	SA	POWER PLAY	PENALTY KILLING		
2015-16 2016-17	8-2-1-1 (3-1-1-1 SD) 5-4-1-0 (5-0-0-0 in SD)	37 (3.0) 28 (2.8)	25 (2.0) 25 (2.5)	358 (29.8) 296 (29.6)	337 (28.1) 323 (32.3)	11-42 (26.2) 8-37 ( <mark>21.</mark> 6)	38-44 (86.4) 20-23 (87.0)		
2017-18	4-4-0-0 (2-2-0-0 in SD)	21 (2.6)	19 (2.4)	218 (27.3)	318 (39.8)	7-28 (25.0)	30-33 (90.9)		
Totals	17-10-2-1 (10-3-1-1 in SD)	86 (2.9)	69 (2.3)	872 (29.1)	978 (32.6)	26-107 (24.3)	88-100 (88.0)		

SAN JOSE BARRAGUDA

ALL-TIME SERIES FACTS							
	OVERALL	@ SAN DIEGO	@ SAN JOSE				
All-Time Series:	15-10-2-1	10-3-1-1	5-7-1-0				
Current Streak:	One San Jose Win	Two San Jose wins	One San Jose Win				
Last Win by San Diego:	Feb. 11, 2018 (4-1)	Jan. 6, 2018 (3-2)	Feb. 11, 2018 (4-1)				
Last Win by San Jose:	Apr. 4, 2018 (4-0)	Jan. 20, 2018 (2-1)	Apr. 4, 2018 (4-0)				
Last 10 games:	5-5-0-0	8-2-0-0	6-3-1-0				
Overtime Record:	5-0-2-1	3-0-1-1	2-0-1-0				
Longest Winning Streak:	Four games	Nine games	Three games				
	Mar. 27, 2016-Nov. 19, 2016	Dec. 18, 2015-Jan. 6, 2018	Oct. 21, 2015-Nov. 7, 2015				
Longest Losing Streak:	Two games, four times	Two games, two times	Six games				
	Last: Jan. 19-20, 2018	Last: Jan. 19-20, 2018	Dec. 10, 2016-Nov. 26, 2017				
Last Shutout by San Diego:	Jan. 5, 2018 (5-0)	Jan. 5, 2018 (5-0)	Dec. 12, 2015 (5-0)				
Last Shutout by San Jose:	Apr. 4, 2018 (4-0)	None	Apr. 4, 2018 (4-0)				
Biggest San Diego Win:	Jan. 5, 2018 (5-0)	Jan. 5, 2018 (5-0)	Dec. 12, 2015 (5-0)				
Biggest San Jose Win:	Apr. 4, 2018 (4-0)	Five wins by one goal	Apr. 4, 2018 (4-0)				

	ALL-TIME SERIES SUMMARY						
SEASON	SERIES RESULTS	GF	GA	SF	SA	POWER PLAY	PENALTY KILLING
2015-16	6-2-3-1 (4-0-2-0 in SD)	37 (3.1)	35 (2.9)	380 (31.7)	397 (33.1)	10-44 (22.7)	50-57 (87.7)
2016-17	3-7-0-0 (2-3-0-0 in SD)	27 (2.7)	44 (4.4)	343 (34.3)	313 (31.3)	7-49 (14.3)	35-45 (77.8)
2017-18	3-4-0-1 (3-1-0-0 in SD)	27 (3.4)	32 (4.0)	242 (30.3)	274 (34.3)	12-45 (26.7)	28-35 (80.0)
Totals	12-13-3-2 (9-4-2-0 in SD)	91 (3.0)	111 (3.7)	965 (32.2)	984 (32.8)	29-138 (21.0)	113-137 (82.5)

© STOCKTON 3-9-1-2 Six Stockton wins

Dec. 2, 2016 (3-2)

Mar. 4, 2018 (5-4) 1-7-2-0 1-0-2-1

One win, three times

Dec. 3, 2016-present

Dec. 3, 2016 (4-0)

Apr. 9, 2016 (6-2)

Nov. 4, 2016 (6-1)

None

Last: Dec. 2, 2016 <mark>Six</mark> games

		ALL-TIME SERIES FACTS					
:		OVERALL	@ SAN DIEGO				
	All-Time Series:	12-13-3-2	9-4-2-0				
	Current Streak:	Two Stockton wins	Two San Diego wins				
	Last Win by San <mark>Di</mark> ego:	D <mark>ec. 16, 201</mark> 7 (4-1)	Dec. 16, 2017 (4-1)				
	Last Win by Sto <mark>ckt</mark> on:	Mar. 4, 2018 (5-4)	Nov. 10, 201 <mark>7 (6-3)</mark>				
5	Last 10 games:	4-5-0-1	5-4-1-0				
5	Overtime Record:	3-0-3-2	2-0-1-1				
	Longest Winning <mark>Stre</mark> ak:	Two games	Two gam <mark>es</mark>				
		Dec. 13-16, 2017	Dec. 13- <mark>16, 2017</mark>				
	Longest Losing Strea <mark>k:</mark>	Three games, two times	Five games				
		Last: Dec. 3-17, 2016	Mar. 5, 2016-Dec. 17, 20116				
	Last Shutout by San Diego:	None	None				
	Last Shutout by Stockton:	Dec. 3, 2016 (4-0)	None				

Apr. 9, 2016 (6-2) Nov. 4, 2016 (6-1)

	ALL-TIME SERIES SUMMARY						
SEASON	SERIES RESULTS	GF	GA	SF	SA	POWER PLAY	PENALTY KILLING
2015-16 2016-17 2017-18	1-5-0-0 (0-3-0-0 in SD) 4-0-0-0 (2-0-0-0 in SD) 3-2-1-0 (1-2-0-0 in SD)	15 (2.5) 18 (4.5) 22 (3.7)	27 (4.5) 7 (1.8) 21 (3.5)	169 (28.2) 118 (29.5) 157 (26.2)	179 (29.8) 116 (29.0) 173 (28.8)	4-22 (18.2) 6-18 (33.3) 10-27 (37.0)	20-26 (76.9) 14-16 (87.5) 22-27 (81.5)
Totals	8-7-1-0 (3-5-0-0 in SD)	55 (3.4)	57 (3.6)	444 (27.8)	468 (29.3)	20-67 (29.9)	56-69 (81.2)

Jan. 11, 2017 (5-3)

Nov. 10, 2017 (6-3)

ALL-TIME SERIES FACTS						
	OVERALL	@ SAN DIEGO	@ TEXAS			
All-Time Series:	8-7-1-0	3-5-0-0	5-2-1-0			
Current Streak:	Two San Diego wins	One Texas win	Two San Diego wins			
Last Win by San Diego:	Jan. 3, 2018 (4-3)	Oct. 14, 2017 (5-1)	Jan. 3, 2018 (4-3)			
Last Win by Texas:	Nov. 8, 2017 (6-2)	Nov. 8, 2017 (6-2)	Oct. 27, 2017 (5-4)			
Last 10 games:	7-2-1-0	3-5-0-0	5-2-1-0			
Overtime Record:	0-0-1-0	N/A	0-0-1-0			
Longest Winning Streak:	Four games	Two games	Two games, two times			
	Oct. 22, 2016-Feb. 24, 2017	Oct. 22, 2016-Feb. 24, 2017	Last: Dec. 30, 2017-present			
Longest Losing Streak:	Three games	Three games	One game, three teims			
	Nov. 25, 2015-Jan. 16, 2016	Nov. 25, 2016-Feb. 17, 2016	Last: Oct. 27, 2017			
Last Shutout by San Diego:	Dec. 29, 2016 (4-0)	None	Dec. 29, 2016 (4-0)			
Last Shutout by Texas:	None	None	None			
Biggest San Diego Win:	Feb. 24, 2017 (6-2)	Feb. 24, 2017 (6-2)	Dec. 29, 2016 (4-0)			
Biggest Texas Win:	Dec. 31, 2015 (6-1)	Feb. 17, 2016 (6-3)	Dec. 31, 2015 (6-1)			

Biggest San Diego Win:

**Biggest Stockton Win:** 

	ALL-TIME SERIES SUMMARY						
SEASON	SERIES RESULTS	GF	GA	SF	SA	POWER PLAY	PENALTY KILLING
2016-17	10-1-0-1 (4-1-0-1 in SD)	52	24	416	326	12-50	34-42
2017-18	5-7-0-0 (3-3-0-0 in SD)	38	46	362	394	11-56	39-53
Totals	8-7-1-0 (3-5-0-0 in SD)	55 (3.4)	57 (3.6)	444 (27.8)	468 (29.3)	20-67 (29.9)	56-69 (81.2)

**TUCSON ROADRUNNERS** 

ALL-TIME SERIES FACTS							
	OVERALL	@ SAN DIEGO	@TUCSON				
All-Time Series:	15-8-0-1	7-4-0-1	8-4-0-0				
Current Streak:	Three Tucson wins	One Tucson win	Two Tucson wins				
Last Win by San Diego:	Feb. 3, 2018 (4-1)	Feb. 3, 2018 (4-1)	Jan. 17, 2018 (5-3)				
Last Win by Tucson:	Apr. 14, 2018 (6-3)	Apr. 11, 2018 (4-0)	Apr. 14, 2018 (6-3)				
Last 10 games:	3-7-0-0	5-4-0-1	6-4-0-0				
Overtime Record:	1-0-0-1	1-0-0-1	N/A				
Longest Winning Streak:	Eight games	Four games	Seven games				
	Feb. 28, 2017-Oct. 7, 2017	Mar. 3, 2017-Nov. 18, 2017	Jan. 25, 2017-Oct. 7, 2017				
Longest Losing Streak:	Four games	Two games	Two games, two times				
	Nov. 22, 2017-Jan. 15, 2018	Dec. 27, 2017-Jan. 15, 2018	Last: Apr.13, 2018-present				
Last Shutout by San Diego:	Jan. 28, 2017 (3-0)	None	Jan. 28, 2017 (3-0)				
Last Shutout by Tucson:	Apr. 11, 2018 (4-0)	Apr. 11, 2018 (4-0)	Nov. 22, 2017 (5-0)				
Biggest San Diego Win: 🔍	Jan. 25, 2017 (8-1)	Nov. 17, 2017 (8-3)	Jan. 25, 2017 (8-1)				
Biggest Tucson Win:	Nov. 22, 2017 (5-0)	Feb. 18, 2017 (5-2)	Nov. 22, 2017 (5-0)				





# SANDIEGOGULLS.COM