

MANITOBA MOOSE 3 2018-19 MEDIA GUIDE





TABLE OF CONTENTS

	TNSE Mission Statement	3
	Communications Staff + Media Guidelines	
	Regular Season Schedule	6
	TNSE Staff Directory	7-8
	Manitoba Moose Staff	9-12
	A second of the second of t	
	THE PLAYERS	
	2018-19 Opening Night Roster	14
	Ken Appleby	15-16
	Mason Appleton	17-18
	Charles-David Beaudoin	
	Mikhail Berdin	
	Jacob Cederholm	23-24
	Eric Comrie	
	Alexis D'Aoust	27-28
	Dennis Everberg	29-30
	Felix Girard	
	Luke Green	
	Seth Griffith	35-36
	Jansen Harkins	37-38
	Tanner Jaillet	
	Nic Kerdiles	41-42
	Kale Kessy	43-44
١	JC Lipon	45-46
	Cam Maclise	47-48
	Tye McGinn	49-50
	Skyler McKenzie	
	Sami Niku	53-54
	Nelson Nogier	55-56
	Emile Poirier	
	Tucker Poolman	59-60
	Joey Ratelle	61-62
	Kristian Reichel	63-64
	Cameron Schilling	65-66
	Michael Spacek	67-68
	Logan Stanley	
	Peter Stoykewych	71-72
	C.J. Suess	73-74
	Matt Ustaski	
	Justin Woods	77-78

TEAM HISTORY	
All-Time Records	80-82
Single-Season Team Records	83
Single-Game Team Records	84
Single-Period Team Records	85
Individual Records	
Season Summaries	87-108
Roster by Number	109-111
All-Time Roster	
All-Time Record by Opponent	
All-Time Leaders - Skaters	116
All-Time Leaders - Goalies	117
All-Time Leaders - Rookies	118
Leaders by Season	119-120
Scoring Records by Position	121
Player Streaks	121
Team Streaks	122
Multi-Point Games	122
Hat-Tricks	123
Shutouts	124-125
All-Time Overtime ResultsAll-Time Penalty Shots	126-127
All-Time Penalty Shots	127
Attendance	128
PLAYOFF HISTORY	
All-Time Playoff Records	130-133
Team Playoff Records	134-136
Individual Playoff Records	137
Gnaltender Playoff Records	. 138

All-Time Series Results

LEAGUE INFORMATION AHL League Directory	
AHL Team Map	147
COMMUNITY INVOLVEMENT	. 45
Commitment to the Community/Events	149
True North Youth Foundation	
Project 11	150
Camp Manitou	151
Major Fundraisers	151
Winnipeg Jets Hockey Academy	
Learn to Play	
t'	
FACILITIES	
Bell MTS Place	154-155
Bell MTS Iceplex	156
Burton Cummings Theatre	157
True North Square	

2018-19 MANITOBA MOOSE MEDIA GUIDE

Executive Editor: Scott Brown

Content & Layout: Daniel Fink, Scott Unger, Greger Buer, Colin Peterson

Photography: Jonathan Kozub, Getty Images

Moose Team Photographer: Jonathan Kozub, Darcy Finley

WE ARE TRUE NORTH.

WE ARE GUIDED IN OUR DAY TO DAY UNDER THE DIRECTION OF OUR VISION AND MISSION.

VISTON

True North endeavours to be recognized as a preeminent organization within the National Hockey League, the American Hockey League, and the North American entertainment industry. We further strive to establish ourselves as an integral asset to the City of Winnipeg and Province of Manitoba, and to be a consistent source of pride for our entire community.

MISSION

We are relentless in our pursuit of providing a superior patron experience in all of our facilities, developing championship caliber hockey teams, nurturing and providing opportunities for our colleagues, and collectively making a meaningful and consistent contribution to our community.

WE HOLD OUR VALUES AS INARGUABLE TRUTHS.







COMMUNICATIONS DEPARTMENT



DANIEL FINK
Manager,
Hockey Communications
Office: 204-926-5769
Cell: 204-599-9453
dfink@moosehockey.com



COLIN PETERSON
Coordinator,
Communications & Multimedia
cpeterson@moosehockey.com



MITCH PEACOCK Play-by-Play Announcer mpeacock@moosehockey.com

MEDIA GUIDELINES

TNSE MEDIA POLICY STATEMENT

True North Sports + Entertainment (TNSE) and the Winnipeg Jets Hockey Club endeavor to provide members of the media with appropriate access and proper resources for the effective performance of their services and to cultivate an environment of mutual cooperation and respect. TNSE expects all members of the media to act honestly and with integrity, to engage in factual and accurate reporting and to comply at all times with the policies and procedures set out in these guidelines or otherwise communicated by the Jets communications department. Members of the media should be aware they will be held to the same standards of conduct whether providing services for accredited organizations, acting individually, or on behalf of unaccredited organizations, performing services for traditional media outlets or emerging media outlets and social networks.

TINSE RESERVES THE RIGHT TO ENFORCE THESE MEDIA GUIDELINES BY REVOKING CREDENTIALS OR OTHERWISE RESTRICTING AND/OR
DENYING ACCESS BY ANY PERSON TO BELL MTS PLACE EITHER TEMPORARILY OR PERMANENTLY.

MEDIA INQUIRIES

For all media inquiries, please contact Daniel Fink. (C: 204.599.9453, dfink@moosehockey.com)

CREDENTIAL PROCEDURE

Winnipeg Jets media season passes are valid for entry to 2018 Manitoba Moose playoff games. Notice of attendance 24 hours prior to the game is appreciated.

Single-game credentials can be requested by completing the form at moosehockey.com/media at least 24 hours prior to the game. Credentials are distributed two hours prior to game time at the Media Entrance, located at Gate 4 on Hargrave Street just south of Portage Ave. Parking passes are not available on an individual-game basis. Due to the professional working environment of the press box, all members of the media are requested to abide by a "working/business" dress code.

PHOTOGRAPHERS

Photographers on assignment from accredited newspapers, magazines and wire services may apply for single game photo passes by completing the form at moosehockey.com/media at least 24 hours prior to the game they are assigned to shoot.

GAME DAY INFORMATION (NEW**)**

New for this season, the True North Sports + Entertainment communications department has endeavored to move toward a more environmentally friendly, or "green", press box and Matt Frost Media Centre. As a result, we will no longer be printing the following items for games or practices:

- Game notes packages
- League statistical packages
- · Pre-game line-up sheets
- Game reports and intermission summaries

All of these materials are accessible through the Winnipeg Jets Media App, which is available on all iOS and Android devices through the App Store or Google Play. Moose related information is accessed through the 'Moose Media Site' option on the home screen menu. All materials are also available at moosehockey.com/media.

If you do not possess a tablet or device, the hockey club supplies a limited number of team-issued tablets to be signed out for your use. It is asked these tablets are returned to the communications team immediately upon completion of the game.

We understand this is a major change in procedure during a game and appreciate your cooperation and patience.

MEDIA GUIDELINES CONT.

MEDIA ENTRANCE

All media must access Bell MTS Place for Manitoba Moose games through Gate 4 located at the northwest corner of the building (corner of Portage & Hargrave). Please check in at the media credential station located inside Gate 4. After checking in for games, media can access the press box elevators at the northwest corner of Bell MTS Place.

DRESSING ROOMS

The dressing rooms for both the home and visiting teams are located at event level of Bell MTS Place. Both the Moose and visiting dressing rooms are located on the south end of the building. We ask media to avoid passing through the loading dock as much as possible to access the locker rooms due to an increase in vehicle traffic.

FOOD & DRINK SERVICE

A media meal is available for purchase on game nights in the media lounge located at the press box level at a cost of \$15/person. Media are asked to refrain from consuming these meals at their work stations in the press box area. Complimentary soft drinks, coffee, and water are available to everyone in the press box. Media are also invited to purchase food from the various concessions located on the public concourses at Bell MTS Place. Alcoholic beverages are prohibited in the press box for members of the media.

WWW.MOOSEHOCKEY.COM/MEDIA

The Manitoba Moose communications department maintains a media information section of their website that contains credential request forms, game notes, statistic packages, line charts, game recaps, practice schedules, team media guides, and other relevant details.

VIDEO AND AUDIO RECORDING POLICY

- Manitoba Moose video and audio related content is defined as, but not limited to; interviews, news conferences, practices, and community related events.
 Games fall under the NHL's broadcast policies.
- Content does not extend to the use of editorial text on the internet or text alerts sent to PDA's or cell phones.
- Up to 60 seconds maximum per day of video and audio may be used on the Internet by news organizations credentialed by the Jets.
- An additional 60 seconds of game highlights may also be used for up to 24 hours following the conclusion of a game.
- No video or audio may be streamed live without the expressed permission of the Manitoba Moose Hockey Club.
- All material must link back to the team website (example: "For more information, go to www. moosehockey.com"). www.moosehockey.com is permitted to link to such posted material.
- All video and audio content is restricted to use on media websites and may not be "pushed" to other platforms (including but not limited to cell phones).
- Video and audio content cannot be marketed or sold on a subscription basis.
- Video and audio content may be used only in editorial context (such as in links that illustrate stories or in multimedia news sections) and may not be featured in stand-alone multimedia entertainment sections of third-party websites.
- Video and audio content must adhere to the AHL's broadcast policies.
- There is to be no sponsorship or advertising associated with or connected to the content. Footage may appear with banners and contextual ads, but the ads may not be specifically related to Jets content.
- There is no limitation on "talking head" video or audio of reporters at Jets facilities that does not include team/interview/press conference content.
- Reporters and photographers using a still camera or mini-cam for video purposes must inform the player or coach and inform the Jets communications department beforehand.



REGULAR SEASON SCHEDULE

	DATE	OPPONENT	TIME	1	DATE	OPPONENT	TIME
į	OCTOBER			¥	Saturday, Jan. 19	San Antonio	2:00 PM
	Friday, Oct. 5	@ Iowa	7:00 PM		Sunday, Jan. 20	San Antonio	2:00 PM
	Sunday, Oct. 7	@ Iowa	3:00 PM	8	Wednesday, Jan. 23	@ Grand Rapids	6:00 PM
ı	Friday, Oct. 12	Belleville	7:00 PM		Friday, Jan. 25	@ Rockford	7:00 PM
٠	Saturday, Oct. 13	Belleville	6:00 PM		Saturday, Jan. 26	@ Milwaukee	1:00 PM
ı	Friday, Oct. 19	San Antonio	7:00 PM		FEBRUARY		
ı	Sunday, Oct. 21	San Antonio	2:00 PM		Friday, Feb. 1	@ Milwaukee	7:00 PM
	Saturday, Oct. 27	@ Milwaukee	6:00 PM		Saturday, Feb. 2	@ Chicago	7:00 PM
	Sunday, Oct. 28	@ Rockford	4:00 PM		Wednesday, Feb. 6	@ Grand Rapids	6:00 PM
	Tuesday, Oct. 30	@ Milwaukee	7:00 PM		Saturday, Feb. 9	Texas	6:00 PM
	NOVEMBER			*	Sunday, Feb 10	Texas	2:00 PM
	Friday, Nov. 2	Chicago	7:00 PM	1.	Wednesday, Feb. 13	Chicago	7:00 PM
١	Saturday, Nov. 3	Chicago	6:00 PM		Friday, Feb. 15	Chicago	7:00 PM
	Thursday, Nov. 8	Grand Rapids	7:00 PM	5.45	Sunday, Feb. 17	Milwaukee	2:00 PM
Ì	Saturday, Nov. 10	Grand Rapids	6:00 PM		Monday, Feb. 18	Milwaukee	2:00 PM
	Tuesday, Nov. 13	@ San Antonio	10:30 AM		Wednesday, Feb. 20	@ Toronto	10:00 AM
	Wednesday, Nov. 14	@ Texas	7:00 PM		Friday, Feb. 22	@ Laval	6:30 PM
	Saturday, Nov. 17	@ Grand Rapids	6:00 PM		Saturday, Feb. 23	@ Laval	2:00 PM
	Sunday, Nov. 18	@ Chicago	3:00 PM		Wednesday, Feb. 27	@ Toronto	10:00 AM
ŝ	Friday, Nov. 23	Iowa	7:00 PM		MARCH		
	Saturday, Nov. 24	Iowa	2:00 PM		Friday, March 1	@ Belleville	6:00 PM
	Wednesday, Nov. 28	@ San Diego	9:00 PM		Saturday, March 2	@ Belleville	6:00 PM
à	Friday, Nov. 30	@ San Diego	9:00 PM		Saturday, March 9	Rockford	6:00 PM
S	DECEMBER		en de la companya de Na companya de la co		Sunday, March 10	Rockford	2:00 PM
	Saturday, Dec. 1	@ Bakersfield	9:00 PM		Wednesday, March 13	Texas	7:00 PM
ģ	Wednesday, Dec. 5	@ Bakersfield	8:30 PM		Friday, March 15	Texas	7:00 PM
	Friday, Dec. 7	@ Stockton	9:00 PM		Sunday, March 17	San Diego	2:00 PM
	Saturday, Dec. 8	@ Stockton	8:00 PM	•,	Tuesday, March 19	San Diego	7:00 PM
	Friday, Dec. 14	Toronto	7:00 PM		Friday, March 22	@ Colorado	8:05 PM
	Saturday, Dec. 15	Toronto	6:00 PM		Saturday, March 23	@ Colorado	8:05 PM
	Friday, Dec. 21	Grand Rapids	7:00 PM		Wednesday, March 27	@ Texas	7:00 PM
ı	Saturday, Dec. 22	Grand Rapids	2:00 PM		Friday, March 29	@ San Antonio	7:30 PM
ı	Sunday, Dec. 30	Colorado	2:00 PM		Saturday, March 30	@ San Antonio	7:00 PM
ı	Monday, Dec. 31	Colorado	4:00 PM		APRIL	and the second s	1 1 1 1 X
١	JANUARY	A. A.			Tuesday, April 2	Bakersfield	7:00 PM
	Wednesday, Jan. 2	@ San Antonio	7:00 PM	4	Wednesday, April 3	Bakersfield	7:00 PM
	Friday, Jan. 4	@ Texas	7:00 PM		Saturday, April 6	Stockton	2:00 PM
	Saturday, Jan 5	@ Texas	7:00 PM		Sunday, April 7	Stockton	2:00 PM
	Thursday, Jan. 10	Laval	7:00 PM		Friday, April 12	@ Grand Rapids	6:00 PM
	Saturday, Jan. 12	Laval	6:00 PM		Saturday, April 13	@ Chicago	7:00 PM
	Monday, Jan. 14	Milwaukee	7:00 PM	έş.	Sunday, April 14	@ Chicago	4:00 PM
	Wednesday, Jan 16	Milwaukee	7:00 PM		All times central	State of the	
1	1 (A)	State of the state	- T.				



TRUE NORTH SPORTS + ENTERTAINMENT

SENIOR MANAGEMENT	
SENTOK INIANAGEMIEN I	
EXECUTIVE CHAIRMAN & GOVERNOR	MARK CHIPMAN
EXECUTIVE VP & CHIEF OPERATING OFFICER	JOHN OLFERT
PRESIDENT, TRUE NORTH REAL ESTATE DEVELOPMENT	JIM LUDLOW
SENIOR VP, SALES & GUEST SERVICES	NORVA RIDDELL
SENIOR VP, VENUES & ENTERTAINMENT	KEVIN DONNELLY
VP, MARKETING	DORIAN MORPHY
VP, FINANCE & CHIEF FINANCIAL OFFICER	LORNA DANIELS
VP, HUMAN RESOURCES	DAWN HAUS
VP, COMMUNICATIONS & COMMUNITY ENGAGEMENT	 ROB WOZNY
VP, FACILITIES OPERATIONS	ED MEICHSNER
VP & GENERAL COUNSEL	DAN HURSH

WINNIPEG JETS HOCKEY OPERATIONS	
	NEMBY GREAT BYNOLE
EXECUTIVE VP & GENERAL MANAGER	KEVIN CHEVELDAYOFF
SENIOR VP & ASSISTANT GENERAL MANAGER	CRAIG HEISINGER
VP & ASSISTANT GENERAL MANAGER	LARRY SIMMONS
HEAD COACH	PAUL MAURICE
ASSOCIATE COACH	 JAMIE KOMPON
ASSISTANT COACH	CHARLIE HUDDY
ASSISTANT COACH	TODD WOODCROFT
ASSISTANT COACH	WADE FLAHERTY
VIDEO COACH	MATT PREFONTAINE
DIRECTOR OF HIGH PERFORMANCE	DR. CRAIG SLAUNWHITE
HEAD EQUIPMENT MANAGER	JASON MCMASTER
ASSISTANT EQUIPMENT MANAGER	MARK GREHAN
ASSISTANT EQUIPMENT MANAGER	MIKE FLAMAN
HEAD ATHLETIC THERAPIST	ROB MILETTE
ASSISTANT ATHLETIC THERAPIST	BRAD SHAW
MASSAGE THERAPIST	AL PRITCHARD
DIRECTOR, PLAYER DEVELOPMENT	JIMMY ROY
PLAYER DEVELOPMENT	MIKE KEANE
DIRECTOR, TEAM SECURITY	KEN SHIPLEY
MANAGER, TEAM SERVICES	CHRIS KREVIAZUK
COORDINATOR, TEAM TRAVEL	SILVANA GOSGNACH
COORDINATOR, SCOUTING	BARRETT LEGANCHUK
COORDINATOR, DATA & HOCKEY VIDEO	JORDY FINNIGAN
COORDINATOR, HOCKEY VIDEO	JAMES COCHRANE
COORDINATOR, RESEARCH & ANALYSIS	MAX FRENBERG
	ADAMAKONEEN

MANITOBA MOOSE HOCKEY OPERATIONS SENIOR DIRECTOR, HOCKEY & BUSINESS OPERATIONS **BRAD ANDREWS** HEAD COACH PASCAL VINCENT ASSISTANT COACH MARTY JOHNSTON ASSISTANT COACH ERIC DUBOIS VIDEO COACH RICHARD BUE DEVELOPMENTAL GOALTENDING COACH & SCOUT RICK ST. CROIX HEAD ATHLETIC & STRENGTH AND CONDITIONING TRAINER JAKE WOLFF ASSISTANT ATHLETIC THERAPIST & MASSAGE THERAPIST ZACH SALMONSON ASST. ATHLETIC THERAPIST & ASST. STRENGTH AND CONDITIONING TRAINER KYLE VOURIOT HEAD EQUIPMENT MANAGER GRAHAM WATT ASSISTANT EQUIPMENT MANAGER ROBERT COOK

COORDINATOR, RESEARCH & ANALYSIS

COORDINATOR, TEAM SERVICES

AMATEUR SCOUT

AMATEUR SCOUT

AMATEUR SCOUT

EXECUTIVE ASSISTANT, HOCKEY OPERATIONS

ADAM KONEFAL

KATIE FERNIÚK

MARK STUART

SCOTT ROBSON

KJELL DAHLIN

DAN SHRADER

SCOUTING STAFF		
DIRECTOR, PRO SCOUTING		MARK DOBSON
DIRECTOR, AMATEUR SCOUTING		MARK HILLIER
HEAD EUROPEAN SCOUT		EVGENY BOGDANOVICH
PRO SCOUT	and the second	JACK BIRCH
PRO SCOUT	19 19 4	PETER RATCHUK
PRO SCOUT		- JARI GRONSTRAND
PRO SCOUT		BRUCE SOUTHERN
SCOUT		MARK WHITE
AMATEUR SCOUT	化二苯二甲基乙酰	SCOTT, SCOVILLE
AMATEUR SCOUT	1.56 Co. 1.16 Co. 1.1	YANICK LEMAY
AMATEUR SCOUT		PAT CARMICHAEL
AMATEUR SCOUT		BOB OWEN
AMATEUR SCOUT		VLAD HAVLUJ
AMATEUR SCOUT		MARCEL COMEAU
AMATEUR SCOUT	一种 英国人员的	CHRIS SNELL
AMATEUR SCOUT		MAX GIESE
AMATEUR SCOUT		BRIAN RENFREW

	ICATIONS

HOURE I COMMISSIONIZONI ZONO	
SENIOR DIRECTOR, HOCKEY COMMUNICATIONS	SCOTT BROWN
MANAGER, HOCKEY COMMUNICATIONS, WINNIPEG JETS	GREGER BUER.
MANAGER, HOCKEY COMMUNICATIONS, MANITOBA MOOSE	DANIEL FINK
COORDINATOR, HOCKEY COMMUNICATIONS	SCOTT UNGER
COORDINATOR, COMMUNICATIONS & MULTIMEDIA, MANITOBA MOI	DSE COLIN PETERSON
PLAY-BY-PLAY ANNOUNCER, MANITOBA MOOSE	MITCH PEACOCK
	Part of the second of the seco

그는 사람들은 사람들이 가장 하는 사람들이 되었다. 그는 사람들은 사람들은 사람들이 되었다.	
CORPORATE PARTNERSHIPS, ACCOUNT SERVICES,	4,000
AND TICKET OPERATIONS	
SENIOR DIRECTOR, CORPORATE PARTNERSHIPS	JP ADAMS
SENIOR DIRECTOR, TICKET SALES, MANITOBA MOOSE	JEFF MAGER
SENIOR DIRECTOR, TICKET SERVICES & OPERATIONS	LINZY JONES
DIRECTOR, PARTNERSHIP SERVICES	COLLIN FARRELL
DIRECTOR, BOX OFFICE & TICKET OPERATIONS ENTERTAINMENT	DIANNE GABBS
DIRECTOR, TICKET OPERATIONS, HOCKEY	MIKE LABAY
SENIOR MANAGER, EVENT SERVICES & BOX OFFICE	PHIL MCGREEVY
SENIOR MANAGER, CORPORATE PARTNERSHIPS	CHRISTIAN ROBINS
SENIOR MANAGER, CORPORATE PARTNERSHIPS	ANDRÉA JACKSON
MANAGER, CORPORATE PARTNERSHIPS	CAM OLIVER
MANAGER, PARTNERSHIP SERVICES	JORDAN CLANCY
MANAGER, PARTNERSHIP SERVICES	ADAM KRAHN
MANAGER, PARTNERSHIP SERVICES	. JONATHAN BAILEY.
MANAGER, PARTNERSHIP SERVICES	ANDREW VANI
MANAGER, TICKET SALES & SERVICES	KYLE PHILLIPS
MANAGER, LOYALTY & TICKET SERVICES	 HEATHER HILL
MANAGER, PREMIUM SUITES	JASON WESTERVELT
PREMIUM SEAT REPRESENTATIVE	ANITA WIEZBINSKI
ACCOUNT SERVICE REPRESENTATIVE	NICOLE PELLAERS
ACCOUNT SERVICE REPRESENTATIVE	LISA DESCHOUWER
ACCOUNT SERVICE REPRESENTATIVE	ALEX GILBERT
ACCOUNT SERVICE REPRESENTATIVE	 COLIN GRATTON
ACCOUNT SERVICE REPRESENTATIVE	ANNA KLYNE
ACCOUNT SERVICE REPRESENTATIVE	HAIDEN BISSON
ACCOUNT SERVICE REPRESENTATIVE	EVAN MARSH
SENIOR TICKET SALES REPRESENTATIVE, MANITOBA MOOSE	JEFF RANICK
TICKET SALES REPRESENTATIVE, MANITOBA MOOSE	BROOKE CHORNEY
TICKET SALES REPRESENTATIVE, MANITOBA MOOSE	KELSEY SAELENS
TICKET SALES REPRESENTATIVE, MANITOBA MOOSE	MARC HARDING
ACCOUNT SERVICE REPRESENTATIVE, MANITOBA MOOSE	JUSTIN AUGERT
GROUP TICKET SALES REPRESENTATIVE	TIM HOGUE
MANAGER, TICKET OPERATIONS, ENTERTAINMENT	MELISSA HOUSTON
MANAGER, BOX OFFICE	PAUL ROBLES
TICKET OPERATIONS COORDINATOR, ENTERTAINMENT	KRYSTALYNN BALDON
TICKET OPERATIONS COORDINATOR, HOCKEY	NICOLE O'DONNELL
SALES COORDINATOR	CANDY DYCK
	18 B

	SALES COORDINATOR CANDY DYCK
	24TE2 COOKDINATOK CANDA DACK
	HARVESTIA ALLE PROBLEMENTALI ALID RETETI GERMANA
	MARKETING, GAME PRODUCTION, AND RETAIL SERVICES
	SENIOR DIRECTOR, GAME PRODUCTION & BROADCAST SERVICES KYLE BALHARRY
	DIRECTOR, DIGITAL ANDREW WILKINSON
	DIRECTOR, CREATIVE JOSH DUDYCH
	DIRECTOR, ENTERPRISE CONTENT MANAGEMENT CRISTEN COURNOYER
	DIRECTOR, RETAIL DEVELOPMENT DAN SUGA
	DIRECTOR, RETAIL OPERATIONS DAVE BLACKMORE
	MANAGER, AUDIO VIDEO & BROADCAST SERVICES NOAH BAÏRD
	BROADCAST ENGINEER & SENIOR TECHNICIAN RICHARD ROMANOW
	AUDIO VIDEO & BROADCAST TECHNICIAN JOE ETCHELLS
	MANAGER, VISUAL MEDIA PRODUCTION STEVE GODKIN
	VIDEO & MOTION GRAPHICS PRODUCER CURTIS ROBSON
	VIDEO & MOTION GRAPHICS PRODUCER DYLANN BOBEI
	VIDEO & MOTION GRAPHICS PRODUCER AIDAN PADGETT REIMER
	MANAGER, GAME PRESENTATION, MANITOBA MOOSE ROSS CLARK
	VIDEO & MOTION GRAPHICS PRODUCER, MANITOBA MOOSE IEVGEN KOMASHKO
	MANAGER, MARKETING ZACH PETERS
	MANAGER, MARKETING, MANITOBA MOOSE ANNIE CHIPMAN
	MANAGER, SOCIAL MEDIA JOHN DELANEY
•	EMAIL MARKETING SPECIALIST EDWIN CHEUNG
	SENIOR WEB DEVELOPER FABIO BELLISARIO
	WEB DEVELOPER KRISTINA UNG
	SENIOR GRAPHIC DESIGNER JESSIE CIBINEL
	GRAPHIC DESIGNER ALLISON FERLEY
	GRAPHIC DESIGNER MARC GOMEZ
	GRAPHIC DESIGNER KEVIN JORGENSON
	STORE MANAGER, JETS GEAR BELL MTS PLACE RISHI CHANDAR
	STORE MANAGER, JETS GEAR ST. VITAL & KILDONAN PLACE BRENDA GORDON
	STORE MANAGER, ICEPLEX PRO SHOP
	INVENTORY & EVENT MERCHANDISE MANAGER CODY MERCER
	RETAIL ADMINISTRATIVE ASSISTANT & RECEPTIONIST HAZEL CUEVAS



CORPORATE COMMUNICATIONS, HOCKEY CONTENT. AND COMMUNITY RELATIONS

DIRECTOR, COMMUNITY RELATIONS DIRECTOR, PLAYER & ALUMNI RELATIONS MANAGER, COMMUNITY RELATIONS MANAGER, CORPORATE COMMUNICATIONS MANAGER, HOCKEY CONTENT IFTS TV HOST JETS TV REPORTER COORDINATOR, COMMUNITY RELATIONS

COORDINATOR, COMMUNITY ENGAGEMENT

FINANCE

CORPORATE CONTROLLER CONTROLLER CONTROLLER CONTROLLER PAYROLL DIRECTOR SENIOR ACCOUNTANT INTERMEDIATE ACCOUNTANT A/P CLERK A/P CLERK A/R CLERK A/P A/R CLERK & RECEPTIONIST, BELL MTS ICEPLEX SETTLEMENTS ADMINISTRATOR DATA ANALYST PAYROLL & BENEFITS ADMINISTRATOR

HUMAN RESOURCES & ADMINISTRATION

SENIOR HUMAN RESOURCES SPECIALIST HR & LEARNING AND DEVELOPMENT SPECIALIST EXECUTIVE ASSISTANT & DEFICE MANAGER RECEPTIONIST & ADMINISTRATIVE SUPPORT

DIRECTOR, INFORMATION TECHNOLOGY MANAGER, INFORMATION TECHNOLOGY SYSTEMS & NETWORK SUPPORT TECHNICIAN SYSTEMS ADMINISTRATOR HELP DESK TECHNICIAN

GENERAL COUNSEL

ASSOCIATE GENERAL COUNSEL

EVENTS & VENUE SERVICES DIRECTOR, ENTERTAINMENT MARKETING DIRECTOR, EVENT PRODUCTION DIRECTOR, SECURITY & EVENT MANAGEMENT DIRECTOR LIVE ENTERTAINMENT MANAGER, EVENT BOOKINGS MANAGER, VENUE BOOKINGS & SPECIAL PROJECTS MANAGER, EVENT MARKETING & COMMUNICATIONS MANAGER, SECURITY & EVENT MANAGEMENT MANAGER, SECURITY & EVENT STAFFING MANAGER, BUILDING SECURITY & SYSTEMS EVENT PRODUCTION MANAGER COORDINATOR, EVENT STAFF VENUE SECURITY SUPERVISOR DOCK MASTER BELL MTS PLACE VENUE SECURITY GUARD PROJECT & BUILDING STANDARDS MANAGER CHIEF ENGINEER & MANAGER, ICE OPERATIONS MANAGER, FACILITY & MAINTENANCE OPERATIONS SENIOR BUILDING ENGINEER & ICE TECHNICIAN SENIOR BUILDING ENGINEER & ICE TECHNICIAN **BUILDING ENGINEER & ICE TECHNICIAN** BUILDING ENGINEER & ICE TECHNICIAN BUILDING ENGINEER HOUSE TECHNICIAN, BURTON CUMMINGS THEATRE SENIOR CONVERSION & MAINTENANCE TECHNICIAN CONVERSION & MAINTENANCE TECHNICIAN CONVERSION & MAINTENANCE TECHNICIAN CONVERSION & MAINTENANCE TECHNICIAN BURTON CUMMINGS THEATRE OPERATIONS SUPERVISOR EVENT & FUNCTION LOGISTICS COORDINATOR FACILITY PAINTER SUPERVISOR, HOUSEKEEPING

ASSISTANT SUPERVISOR, HOUSEKEEPING

HOUSEKEEPING ATTENDANT

BARRETT PAULSEN ANDERS STROME KORY HARNIIM KRISTA SINAISKY TYLER ESQUIVEL JAMIE THOMAS MITCHELL CLINTON RADUEL PAYNE IASON FRIESEN

ASHLEY PALUK LINDSAY MCLEAN IACE COWAN MATTINER AUDREY GAN JOHN DOUGLAS BRITTANY RAMSEY KATHY KRISTIANSON MONTCA HENDERSON MELISSA WUIRCH JACKIE CAIRNS ROSE ROLSKY KYLF RRÁLIN APRIL KING

JENNA APPI FYARD LAURA DOER CATTLIN GTESBRECHT JANA SKLOVER

> DAN GILL JOHN MARTYNUK PATRICK WALL RYAN CULLEN MIKO TOLENTINO

> > ATNSLEY RTCE

ALAYNE NOTT KEVIN CLIFFORD KTM ROULET RUBEN RAMAI HETRO AMY BRAKE ANDREA BURGOYNE JESSICA RAWLUK DREW OLEKSEWYCZ GLEN LAFRENAIS KEVIN RICHARDSON JASON COLWILL WENDY CAREL ANDREW JONES CARLOS COSTA JIM SWANSTON MICHAEL MCPHERSON TYLER ROBINSON PIERRE GUILLETTE JUSTIN SHIELS WYCI TEFE OMONDT PAUL LEVESQUE DOUG NEUBAUER STU LOW DAVE WRIGHT IARED STNNTNGHE DAVE NORRTS SHANE BARTELETTE KURT WEBER KEN JACKSON RODNEY ESQUASH STACY PEFTERS LLOYD COOK JOHN MOLINSKI SHELDON MAYTWAYASHING TYLER ESOLIASH RICHARD SHLANDA

RACHEL ESQUASH

TAMARA ESQUASH

LEONA BÄRKER

HOUSEKEEPING ATTENDANT HOUSEKEEPING ATTENDANT HOUSEKEEPING ATTENDANT HOUSEKEEPING ATTENDANT

BELL MTS ICEPLEX

GENERAL MANAGER, BELL MTS ICEPLEX MONTE MILLER BUSINESS & AMATEUR HOCKEY DEVELOPMENT MANAGER MASTER SCHEDULER MANAGER, REGISTRATION MANAGER & ASSISTANT SCHEDULER MANAGER, INSTRUCTIONAL PROGRAMMING HEAD REGISTRAR EVENT & MARKETING COORDINATOR MANAGER, HIGH PERFORMANCE TRAINING HEAD ON-ICE SKILLS INSTRUCTOR HEAD ON-ICE INSTRUCTOR & PROGRAM MANAGER HEAD INSTRUCTOR, GOALTENDER DEVELOPMENT MANAGER, FOOD & BEVERAGE HEAD CHEF CHFF CHIEF ENGINEER & BUILDING MANAGER OPERATIONS SUPERVISOR SENIOR OPERATOR SENIOR OPERATOR BUILDING ENGINEER BUILDING ENGINEER GRAHAM FRANCIS HOUSEKEEPING ATTENDANT HOUSEKEEPING ATTENDANT ISABEL CARRILLO

TED SZYPOWSKI DUSTIN MADRIGGA LARRY BUMSTFAD KATHY RIIMSTEAD JESSTCA ROSENBAUM AJ ZEGLEN LEE STUBBS DAVE CAMERON ANDV KULLAR ANDREW STARD LEONARD CHURCH ALEX KANSKI ALEX GOBEIL BRTAN TWAS7FWSKT KEVIN MACKAY TREVOR JOHNSTON DMITRY KUSNETSOV

BARRY DODD

SARAH CURI

DEAN COURT

MARY HARPER

ARNULF SAN JOSE

SHARYN SUMNER

TRUE NORTH YOUTH FOUNDATION

EXECUTIVE DIRECTOR DIRECTOR, WINNIPEG JETS HOCKEY ACADEMY DIRECTOR, FINANCE & SUPPORT SERVICES DIRECTOR, CAMP MANITOU & WJHA ACADEMIC OUTREACH COORDINATOR DIRECTOR, EDUCATIONAL PROGRAMS MANAGER, MARKETING & ACADEMIC PERFORMANCE, WJHA WJHA TRANSPORTATION & EQUIPMENT COORDINATOR WJHA HOCKEY CANADA SKILLS ACADEMY LIAISON WIHA ACADEMIC PERFORMANCE COORDINATOR WJHA YOUTH CAREER COUNSELLOR MINOR HOCKEY SUPERVISOR LEARN TO PLAY, LOCAL MANAGER LEARN TO PLAY, LOCAL COORDINATOR GAME DAY & EVENTS MANAGER COORDINATOR, EDUCATIONAL PROGRAMS, PROJECT 11 CAMP MANITOU FACILITIES & GROUNDS MANAGER TNYF COORDINATOR TNYF COORDINATOR

TRUE NORTH REAL ESTATÉ DEVELOPMENT

VP & PROJECT DEVELOPMENT SENIOR DIRECTOR, FINANCE SENIOR DIRECTOR, BUSINESS DEVELOPMENT SENIOR PROJECT MANAGER PROJECT MANAGER REAL ESTATE FINANCIAL ANALYST EXECUTIVE ASSISTANT

DWAYNE GREEN MURRAY CORR IIII TE CHARTTER RTCK BOCHTNSKT SUZI FRIESEN COREY COKER JEFF HOFER NICOLE MCALPINE NICK SASAKI JENNTEER MCALPINE ALEX KAMPEN JUSTIN KURTZ DEREK MEECH KATT FLETT KERRI WALDBAUER JIM PROULX MACKENZIE SCHARF THOMAS NOWICKI

SCOTT STEPHANSON **GAVIN JOHNSTONE** KATIE HALL-HURSH GLENDA GARTNER KAILEE GRIMOLFSON JOHANNA CHIPMAN SUSAN OLSON







TEAM INFORMATION

Home Ice Address Bell MTS Place 300 Portage Ave. Winnipeg, MB R3C 5S4

Office and Practice Facility
Address

Bell MTS ICEPlex 3969 Portage Ave. Winnipeg, MB R3K 1W4

Telephone Fax Email Website

204-837-7539 204-926-5885 info@moosehockey.com moosehockey.com

HOCKEY OPERATIONS STAFF



CRAIG HEISINGER GENERAL MANAGER, MANITOBA MOOSE

Craig Heisinger began his tenure with the Moose as the team's equipment manager in 1996.

He transitioned to the role of assistant general manager of the team three years later. Heisinger took over as general manager of the club in 2002 and has remained in that position ever since, occupying the role through the team's move to St. John's in 2011 and return to Winnipeq in 2015.

With Heisinger at the helm, the Moose/IceCaps have qualified for the playoffs in 10 of 15 seasons, reaching the Calder Cup Final in 2009 (Moose) and 2014 (IceCaps).

In addition to his work with the Moose, Heisinger has served on the league's Competition Committee (including one season as chairman) and Player Development Committee. With the Jets' arrival in Winnipeg, Heisinger took on the role of Sr. Vice President and Director, Hockey Operations/ Assistant General Manager for the NHL club in 2011.

In 2009, the Winnipeg native was recognized by the AHL with the James C. Hendy Memorial Award as the league's outstanding executive. In 2017, Heisinger was honoured with the Thomas Ebright Award in recognition of career contributions to the AHL



BRAD ANDREWS SENIOR DIRECTOR, HOCKEY & BUSINESS OPERATIONS, MANITOBA MOOSE

Brad Andrews enters his fourth season with the Moose, assuming the role of Managing Director, Hockey & Business Operations after three seasons as Director, Hockey Operations and spending four seasons with the Winnipeg Jets' AHL affiliate in St. John's in the same role.

In this role, Andrews oversees day-to-day operations for Moose in regards to ticketing, marketing, corporate partnerships, game production, community relations and hockey operations.

Prior to joining the IceCaps in 2011, Andrews, a native of Nova Scotia, previously worked with Reebok where he spent three years in their marketing department. He also spent time assisting the Washington Capitals hockey operations department with multiple salary arbitrations and interned with Comcast-Spectacor's legal department for two summers.

Andrews has worked at a number of AHL All-Star Games (2002, 2003, 2005 and 2014) and Hockey Canada events, including the 2002 Royal Bank Cup, the 2003 IIHF World Junior Championship and the 2004 Women's World Hockey Championship.

Andrews is a graduate of Western New England University Law School, where he received a concentration in Business Law and is presently a member of the Massachusetts bar. He also has a Bachelor of Commerce degree from Saint Mary's University.





PASCAL VINCENT HEAD COACH, MANITOBA MOOSE

Pascal Vincent enters his third season as the head coach of the Manitoba Moose. Vincent is coming off a banner year behind the Moose bench, and was honoured with the Louis A.R. Pieri Award as the AHL's Outstanding Coach in 2017-18. In his first two seasons at the helm, the Moose posted a 71-63-18 record in 152 games.

Prior to joining the Moose, Vincent spent five years as an assistant coach with the Winnipeg Jets.

Before his time with the Jets, Vincent was a Head Coach in the QMJHL for 12 seasons with the Montreal Juniors and Cape Breton Screaming Eagles. Vincent coached the Montreal Juniors to the second best record in the QMJHL at 46-12-10 in 2010-11.

Vincent has an all-time QMJHL head coaching record of 429-313-87 along with nine playoff series wins and was the recipient of the Ron Lapointe Trophy as the top coach in the QMJHL following the 2007-08 season.

Vincent was also the general manager of teams in Montreal and Cape Breton and earned the Maurice Filion Trophy in 2007 as the top general manager following a season in which Cape Breton finished with a record of 46-22-2 and reached the third round of the playoffs.

In Vincent's playing career, he played centre for four seasons in the QMJHL with the St. Jean Beavers, St. Jean Lynx, Laval Titan, and Verdun College-Francais. Vincent won the Molson Cup as the QMJHL champion with Verdun in 1991-92, and also played one season in the ECHL with the Knoxville Cherokees in 1992-93.



ERIC DUBOIS ASSISTANT COACH, MANITOBA MOOSE

Eric Dubois enters his third campaign as an assistant coach for the Manitoba Moose. He will continue to work behind the bench with Pascal Vincent and Marty Johnston.

Prior to joining the Moose, Dubois spent the previous three seasons as an assistant coach with the Rimouski Oceanic of the QMJHL. Dubois, who calls Rimouski home, spent 11 years coaching in the OMJHL, including six seasons as a head coach with

Acadie-Bathurst from 2011-13, and four seasons with Baie-Comeau from 2005-09.

Dubois began coaching in the QMJHL after a 12-year professional playing career with stops in the AHL, IHL, CHL and professional leagues in Europe. Dubois was a defenceman with the Manitoba Moose in their inaugural 1996-97 season in the IHL, where he recorded 25 points (8G. 17A) in 80 games.



MARTY JOHNSTON ASSISTANT COACH, MANITOBA MOOSE

Marty Johnston enters his second season as an assistant coach for the Manitoba Moose, continuing his work with Pascal Vincent and Eric Dubois behind the Moose bench.

Prior to signing on with the Moose, Johnston was head coach of Carleton University's men's hockey program for the past seven seasons. Over that time, Johnston coached the Ravens to a 129-49-12 record and led the program to two berths in the U Sports University Cup tournament. Following the 2014-15 season, Johnston was recognized as the Ontario University Athletics East Division Coach of the Year

On the international stage, Johnston represented Canada as an assistant coach at the 2017 FISU Winter Universiade in Almaty, Kazakhstan. Canada captured a bronze medal at the event.

As a player, Johnston spent his junior hockey career with the QMJHL's Hull (Gatineau) Olympiques, hoisting the Memorial Cup in 1997. He moved on to Dalhousie University where he was named Atlantic University Sport MVP in 2001-02. Johnston's professional career spanned three seasons, including 17 AHL games and 155 ECHL appearances.



RICHARD BUE VIDEO COACH, MANITOBA MOOSE

Richard Bue returns to the Moose for his third season as Video Coach with the team.

Prior to joining the team, Bue worked three seasons as an assistant coach for the Carleton University Ravens with first-year assistant coach, Marty Johnston. It was also his fourth season as the video coordinator for the team.

During Bue's time as video coordinator and assistant coach with Carleton University, the Ravens posted a record of 81-24-5, qualifying for the CIS National Championships in the 2013-14 and 2015-16 seasons.

A native of Ottawa, ONT., Bue was a member of the Carleton University men's hockey program since its modern inception in 2006 where he started out as the team's equipment manager.



RICK ST. CROIX DEVELOPMENTAL GOALTENDING COACH & SCOUT, MANITOBA MOOSE

Rick St. Croix returns to the Moose for a fourth straight season as a developmental goaltending coach after spending three seasons (2012-15) as goaltending coach for the Toronto Maple Leafs.

Previous to his time with Toronto, the Kenora native was an assistant coach with Jets' AHL affillate in St. John's (2011-12) and with the Moose from 2004-11 after serving as a goaltending consultant during the 2003-04 season. He was a goaltending coach with the Dallas Stars from 1997-2000 where he was

part of the Stanley Cup winning team during the 1999 season. He also was an assistant coach for two seasons with the Winnipeg Jets from 1987-89.

St. Croix's professional playing career spanned 11 seasons with time spent in the NHL (Philadelphia Flyers, Toronto Maple Leafs), the AHL (Springfield Indians, Maine Mariners, Philadelphia Firebirds, St. Catharines Saints) and in the IHL (Fort Wayne Comets).



JAKE WOLFF
Head Athletic & Strength and
Conditioning Trainer



ZACH SALMONSON
Assistant Athletic and
Massage Therapist



KYLE VOURIOT
Assistant Athletic & Strength and
Conditioning Trainer



GRAHAM WATT
Head Equipment Manager



ROBERT COOK
Assistant Equipment Manager



MARK STUART
Team Services Coordinator



TUCKER HEISINGER
Assistant to the Head Coach

Riley Kosmolak Mason Medeiros Visiting Room Attendant Equipment Assistant



FRONT OFFICE STAFF



BRAD ANDREWS
Senior Director, Business
& Hockey Operations



JEFF MAGER Senior Director, Ticket Sales



ROSS CLARK
Manager, Game Presentation



ANNIE CHIPMAN Manager, Marketing



RAQUEL PAYNE
Coordinator, Community Relations



DANIEL FINK
Manager, Hockey Communications

Andrew Vani
Jeff Ranick
Brooke Chorney
Marc Harding
Kelsey Saelens
Justin Augert
Phil McGreevy
Mitch Peacock
Colin Peterson
Ievgen Komashko

Manager, Partnership Services
Senior Ticket Sales Representative
Ticket Sales Representative
Ticket Sales Representative
Ticket Sales Representative
Account Service Representative
Manager, Box Office & Ticket Operations
Play-by-Play Announcer
Communications and Multimedia Coordinator
Producer, Video & Motion Graphics



PLAYERS





2018-19 OPENING DAY ROSTER

#	Name	Pos	Ht.	Wt.	Born	Birth Place
- 1	Eric Comrie	G	6'1	175	July 6/95	Edmonton, AB
3	Tucker Poolman	D	6'4	216	June 8/93	East Grand Forks, MN
5	Cameron Schilling	D	6'3	197	Oct. 7/88	Carmel, IN
7	Logan Stanley	D	6'7	237	May 26/98	Waterloo, ON
8	Sami Niku	D	6'2	192	Oct. 10/96	Haapavesi, FIN
16	Felix Girard	С	5'10	196	May 9/94	Levis, QC
17	Nicolas Kerdiles	С	6'2	205	Jan. 11/94	Lewisville, TX
18	Dennis Everberg	LW	6'4	204	Dec. 31/91	Vasteras, SWE
20	C.J. Suess	LW	6'0	193	March 17/94	Forest Lake, MN
21	Emile Poirier	LW	6'1	195	Dec. 14/94	Montreal, QC
55	Kristian Reichel	C .	6'2	181	June 11/98	Litvinov, CZE
23	Michael Spacek	С	5'11	188	April 9/97	Pardubice, CZE
24	Cam Maclise	RW	6'4	195	March 13/92	Lacombe, AB
26	Jansen Harkins	LW	6'2	201	May 23/97	North Vancouver, BC
27	Mason Appleton	RW -	6'3	197	Jan. 15/96	Green Bay, WI
33	Jacob Cederholm	D	6'4	197	May 27/96	Helsingborg, SWE
34	JC Lipon	RW	6'0	185	July 10/93	Regina, SK
35	Ken Appleby	G	6'5	219	April 10/95	North Bay, ON
36	Nelson Nogier	D	6'4	208	May 27/96	Saskatoon, SK
39	Seth Griffith	C	5'10	194	Jan. 4/93	Wallaceburg, ON
40	Mikhail Berdin	G	6'3	169	March 1/98	Ufa, RUS
42	Peter Stoykewych	D	6'3	193	July 14/92	Winnipeg, MB
43	Skyler McKenzie	LW	5'8	160	Jan. 20/98	Sherwood Park, AB
45	Luke Green	D	6'1	192	Jan. 12/98	Bedford, NS
46	Tye McGinn	LW	6'4	217	July 29/90	Fergus, ON
47	Charles-David Beaudoin	D	5'11	177	Jan. 10/94	Drummondville, QC
49	Kale Kessy	LW	6'3	212	Dec. 4/92	Shaunavon, SK







BORN APRIL 10, 1995 NORTH BAY, ONT, CAN

HT 6'5" WT 219 CL

DRAFTEDUNDRAFTED

ACQUIRED FREE AGENT, 2018

AHL STATS

				Regu	lar Seas	on							Play	offs	
Season	Team	erii.	Lge	GP	Record	Min	GA	GAA	Svs	Pct	SO .	GP	Record	GAA	Pct
2015-16	Albany Devils		AHL	. 8	3-3-2	486	21	2.59	198	0.904	1	e =,			1=13.
2016-17	Albany Devils		AHL	. 35	17-14-0	1917	. 84	2.63	782	0.903	0	1,	0-0	3.61	0.800
2017-18	Binghamton Devils		AHL	. 26	10-13-1	1500	69	2.76	628	0.901	5~	-			=
199		4							9 9	4 0			15		*
	AHL Totals			66	30-30-5	3903	174	2.67	1608	0.902	3	1	0-0	3.61	0.800

AHL CAREER HIGHS

Games Played: 32 (2016-17) Minutes Played: 1917 (2016-17) Wins: 17 (2016-17)

Saves: 782 (2016-17)

Goals Against Average (25GP): 2.63 (2016-17) Save Percentage (25 GP): 0.903 (2016-17) Shutouts: 2 (2017-18)

NHL STATS

			Regula	ar Seas	on _{-s}						Play	offs	
Season	Team	Lge	GP	Record	Min GA	GAA	Svs	Pct	SO	GP	Record	GAA	Pct
2017-18	New Jersey Devils	NHL	3	0-1-0	124 3	1.45	52	0.945	0	j÷	, = .	- 1,	-
	NHL Totals	re Jane	3	0-1-0	124 3	1.45	52	0.945	0	-	4 <u>4</u> }	-,	- '

OTHER PRO / AMATEUR STATS

			Regu	lar Seasc	on		1. 30	44				Play	offs	
Season	Team	Lge	GP	Record	Min	GA	GAA	Svs	Pct	ŞO	GP	Record	GAA	Pct
2012-13	Oshawa Generals	OHL	18	6-4-2	756	34	2.7	263	0.886	0	·, 0	0-0		
2013-14	Oshawa Generals	OHL	24	11-7-3	1234	. 51	2.48	588	0.92	3	1.1	0-1	3.05	0.893
2014-15	Oshawa Generals	OHL	50	38-7-4	2935	102	2.08	1237	0.924	6.	21	16-5	2.24	0.922
2015-16	Adirondack Thunder	ECHL	29	17-9-2	1712	64	2.24	775	0.924	3 .	12	7-5	2.31	0.920
2016-17	Adirondack Thunder	ECHL	6	4-1-1	363	12	1.98	130	0.915	1	±2.1	-		-
2017-18	Adirondack Thunder	ECHL	. 2	1-1-0	119	4	2.03	47	0.922	0		1	% -	- 1

- · Made his NHL debut with New Jersey on Jan. 20/18, stopping all 24 shots faced in 46:04 of action at Philadelphia
- · Made his first NHL start with New Jersey, Jan. 25/18, making 27 saves in a 3-0 loss vs. Nashville
- Won his professional debut with Adirondack (ECHL), Oct. 16/15 at Elmira
- Won Memorial Cup Championship and OHL Championship in 2014-15 while earning Memorial Cup All-Star and Most Outstanding Goaltender honours
- Named to 2014-15 OHL Second All-Star Team while posting the league's best goals-against average (2.08) and most shutouts (6)



Appleton was named to the AHL First All-Star and the AHL All-Rookie teams.

SPARTAN STAR

Appleton played two years for Michigan State University, earning honours as the Spartans' MVP and top offensive player after a 31-point (12G, 19A) season in 2016-17... He led the Spartans in goals, assists, and points... Appleton was named the team's captain on May 18/17, but chose to make the jump to the professional ranks when he signed his entry-level deal with the Winnipeg Jets on July 13/17.





AHL STATS

*				Regu	lar Season			Play	offs			
Season	Team	·	Lge	GP	G A	Pts PI	M, +/-	GP	G	. A .	Pts	PIM
2017-18	Manitoba Moose		AHL	76	22 44	66 5	7 14	. 2	0	1	17	2
	AHL Totals			76	22 44	66 5	7 14	2	0	1	1	2

AHL CAREER HIGHS

-18) Penalty Minutes: 57 (2017-18)
Plus/Minus: +14 (2017-18)
Shots: 190 (2017-18)

Games Played: 76 (2017-18) Goals: 22 (2017-18)

Assists: 44 (2017-18) **Points:** 66 (2017-18)

BORN January 15, 1996 Green Bay, Wis, USA

HT 6'3" WT 197 S R

DRAFTED
WINNIPEG
6TH ROUND
168TH OVERALL
2015 NHL ENTRY DRAFT

ACQUIRED DRAFTED

OTHER PRO / AMATEUR STATS

100			кеди	llar 5e	eason				Playo	ITTS		5 1	
Season	Team	Lge	GP	G	Α	Pts	PIM	+/-	GP	G	Α	Pts	PIM
2014-15	Tri-City Storm	USHL	- 54	12	28	40	84	-3	, 7	4	- 4	8	12
2015-16	Michigan State University	Big-10	37	. 5	17	55	32	-30		•			
2016-17	Michigan State University	Big-10	. 35	12	19	31	37	-15					6 A.

- Named the AHL's outstanding rookie for 2017-18 (Dudley (Red) Garrett Award)
- Named the 2018 AHL First All-Star Team and All-Rookie Team while finishing fourth in AHL scoring
- With Sami Niku, the first rookie teammates to be named AHL First Team All-Stars since 1988-89 (2018)
- Named Manitoba Moose Rookie of the Year for the 2017-18 season.
- · Named CCM/AHL Player of the Week for the period ending Nov. 19/17
- Made his AHL debut at Grand Rapids on Oct. 6/17
- Led Michigan St in goals (12), assists (19), and points (31), and was voted most Outstanding Player and MVP in 2016-17
- · Named to Academic All-Big Ten team in 2016-17
- · Named Michigan St Outstanding Rookie with 22 points and a team-high 17 assists in 2015-16
- Drafted 3rd overall by the Tri-City Storm in the 2014 USHL Entry Draft







AHL STATS

		, I	Regu	lar Seasi	on		Pla	iyoffs			
Season	Team	 Lge	GP	G	Α	Pts PIM	+/- G	P G	Α	Pts	PIM
2016-17	Binghamton Senators	AHL .	. 6	. 0	2	2 4	1 -	- j	1,191		7-7
2017-18	Manitoba Moose	AHĹ • •	36	1	7	8 25	6 2	. 0	0	0 .	0
	AHL Totals	1	42	1	9	10 29	7 2	. 0	0.0	0	0

AHL CAREER HIGHS

Games Played: 36 (2017-18) Goals: 1 (2017-18)

Assists: 7 (2017-18) **Points:** 8 (2017-18)

Penalty Minutes: 25 (2017-18) Plus/Minus: +6 (2017-18) Shots: 31 (2017-18)

BORN January 10, 1994 Drummondville, Que, Can

HT 5'11" WT 177 S R

DRAFTEDUNDRAFTED

ACOUIRED

FREE AGENT, 2017 RESIGNED, 2018


OTHER PRO / AMATEUR STATS

				Regu	ılar Sea	ison			100	Play	offs			
	Season	Team	Lge	GP	G	Α	Pts	PIM	+/-	GP	G	· A	Pts	PIM
	2010-11	Drummondville Voltigeurs	QMJHL	54	. 2	6	8	46	8	.9	1	0	1	. 5
	2011-12	Drummondville Voltigeurs	QMJHL	. 68	5	7	12	85	0	4	0	0	0	4
	2012-13	Drummondville Voltigeurs	QMJHL	68	2 .	12	14	107	-3	5	0	0	0	4
j	2013-14	Drummondville Voltigeurs	QMJHL	54	14	55	36	81	3	11	5 .	6	8	4
1	2014-15	Drummondville Voltigeurs	QMJHL	20	4.	9	13	. 51.	4	_	-	. = "		
Į	2014-15	Rimouski Oceanic	QMJHL	: 24	3	6	.9	55	- 5	16	. 0	2	. 2	13
	2015-16.	U. of Quebec Trois Rivieres	OUAA	26	7.	18	25	49		34.5				
	2016-17	U. of Quebec Trois Rivieres	OUAA	17	3	6	9	8						100
ŕ	2016-17	Tulsa Nilers	ECHI	5	'n	2.	2	12	n	- 2		1 1		'

- Tallied his first AHL goal with Manitoha March 17/18 at Texas
- · Made AHL debut March 29/17 with Binghamton at Syracuse
- Won 2017 Winter Universide Bronze Medal with Team Canada
- Named to the OUA East All-Rookie Team in 2015-16
- Won 2015 OMJHL Championship with Rimouski
- Named the QMJHL Humanitarian of the Year in 2014
- · Named QMJHL Scholastic Player of the Year in 2013
- · Selected 17th overall in the 2010 QMJHL Entry Draft by hometown team Drummondville







BORN MARCH 1, 1998 UFA, RUSSA

HT 6'3" WT 170 CL

DRAFTED WINNIPEG **6TH ROUND** 157TH OVERALL 2016 NHL ENTRY DRAFT

> **ACOUIRED** DRAFTED

OTHER PRO / AMATEUR STATS

1			Regul	ar Seaso	n				1			Play	offs		
Season	Team	Lge	GP	Record	Min	GA	GAA	Svs	Pct	SO .	GP	Record	GAA	Pct	
2016-17	Sioux Falls Stampede	USHL	• 31	14-12-4	1781	81	2.73	994	0.925	5	. : - .			7-7	
2017-18	Sioux Falls Stampede	USHL	45	24-13-5	2531	112	2.65	1302	0.921	1	3	1-2	4.48	0.891	

CAREER HIGHLIGHTS / TRIVIA

- Was a member of Team Russia at the 2018 IIHF World Junior Championship
- Scored a goal in a 7-4 win with the Sioux Falls Stampede, Nov. 18/17
- Named USHL Goaltender of the Week three times in 2016-17 (Oct. 31/16, Dec. 19/16, March 12/18)
- Won silver medal with Russia at the 2015 World Junior-A Challenge

- Named to the All-Star Team at the 2015 World Junior-A Challenge, with the tournament's best GAA (0.80) and best save percentage (0.968)
- Youth team: Salavat Yulaev Ufa







BORN
JANUARY 30, 1998
HELSINGBORG, SWEDEN

HT 6'4" WT 197 S R

DRAFTED
WINNIPEG
4TH ROUND
97TH OVERALL
2016 NHL ENTRY DRAFT

ACQUIRED DRAFTED

AHL STATS

*			Regu	lar Season		Pla	yoffs			
Season	Team	Lge	GP	G A	Pts PIM	+/- G	P G	Α	Pts	PIM
2017-18	Manitoba Moose	AHL	, 1	0 0	0 0	0 0	0	0.0	0,	. 0
	AHL Totals		1	0 0	0 0	0 0	0	0	0	0

OTHER PRO / AMATEUR STATS

					Kegul	ar Se	ason				Play	otts	144		
	Season	Team		Lge	GP	G	Α	Pts	PIM	+/-:	GP	G	Α	Pts	PIM
	2014-15	HV71 Jonkoping		SweHL	3.,	0	0.	- 0	, 0.	Ö	_ =	Y =	W/A = _		
	2015-16	HV71 Jonkoping	7	SweHL	9	0 .	.0	0	0	-5 -	, -	ļ -	= -	-	112
	2016-17	HV71 Jonkoping		SweHL	5	0	• 0	0	0	1			· -	= 0	^
	2016-17	Pantern IK	14	Swe-1	34	1 🐇	5	6	16	7				1	
7	2017-18	HV71 Jonkoping		SweHL	10	, 0	0	0	5	-1	_ =	-	-".	- '	-
	2017-18	Vasterviks IK		Swe-1	2	0 .	0	0	- 2	1			. A.		
	2017-18	Nskarshamn TK		Swe-1	17	n.	1.0	-1	8	5-1	. 1				

- · Made his AHL debut with Manitoba, April 8/18 vs. Bakersfield
- Won 2018 SuperElit league championship with HV71 J20
- Won a silver medal with Sweden at the 2015 Hlinka Memorial Tournament
- Captured a silver medal with Sweden at the 2016 IIHF World U18 Championship
- · Claimed bronze with Sweden at the 2014 World U17 Hockey Challenge







BORN July 6, 1995 Edmonton, Alta, Can

HT 6'1" WT 175 CL

DRAFTED
WINNIPEG
2ND ROUND
59TH OVERALL
2013 NHL ENTRY DRAFT

ACQUIRED DRAFTED RE-SIGNED, 2018

AHL STATS

1			Regu	ılar Seası	on							Play	offs	
Season	Team	Lge	GP	Record	Min	GA.	GAA	Svs	Pct	SO .	GP	Record	GAA	Pct
2013-14	St. John's IceCaps	AHL	,5	0-2-0	113	12	6.35	58	0.829	Ò		-		
2014-15	St. John's IceCaps	AHL	3	2-1-0	185	. 7	2.27	81	0.920	0	-	-	-	· -
2015-16	Manitoba Moose	AHL	46	13-25-7	2600	135	3.12	1323	0.907	1.	-			- j=
2016-17	Manitoba Moose	AHL	51	19-26-6	2920	144	2.96	1389	0.906	3		¹ ,⊊	- /-	*(<u>-</u>
2017-18	Manitoba Moose	AHL	34	18-13-3	2025	87	2.58	. 947	0.916	- 2	9	3-6	3.18	0.908
						٠,	.*				v.			
120	AHL Totals		136	52-67-16	7843	385	2.95	3798	0.908	6	9	3-6	3.18	0.908

AHL CAREER HIGHS

Games Played: 51 (2016-17) **Minutes Played:** 2920 (2016-17)

Wins: 19 (2016-17) **Saves:** 1389 (2016-17)

Goals Against Average (25GP): 2.58 (2017-18) Save Percentage (25 GP): 0.916 (2017-18) Shutouts: 3 (2016-17)

NHL STATS

			Regular Seas	on .		•				Play	otts	
Season	Team	Lge	GP Record	Min GA	GAA	Svs	Pct	SO	GP	Record	GAA.	Pct
2016-17	Winnipeg Jets	NHL	1-0-0	60 4	4.05	35	0.897	0		7.5	-	12
2017-18	Winnipeg Jets	NHL	3 1-2-0	180 12	3.99	82	0.872	0		-		
			1.8	3.3				5.4		100		
a de	NUI Totale		3 0-0-1	12/1 2	1.45	52	0.0/15	n		5 <u>2</u> 1	22	4 <u>1</u> .

OTHER PRO / AMATEUR STATS

		•	Kegui	ar Seaso							Play	JIIS		
Season	Team	Lge	GP	Record	Min.	GA	GAA	Svs	Pct	SO	GP	Record	GAA	Pct
2011-12	Tri-City Americans	WHL	31	19-6-2	1663	. 74	2.67	666	0.900	3	_N= 1	- 4	-	- 1
2012-13	Tri-City Americans	WHL	37	20-14-3	2178	. 95	2.62	1023	0.915	2.	· -	-,-	-	
2013-14	Tri-City Americans	WHL	60	26-25-9	3523	151	2.57	1849	0.925	4	5	1-4	3.46	0.917
2014-15	Tri-City Americans	WHL	40 -	20-19-1	2402	115	2.87	1227	0.914	1	4	0-4	4.22	0.894

- · Won his NHL debut, 5-4, April 6/17 at Columbus
- · Won the 2017 Moose community service award
- · Won the 2016 Moose three stars award
- · Played in the 2016 AHL All-Star Classic
 - Won a gold medal with Team Canada at the 2015 IIHF World Junior Championship
- · Made his professional debut with St. John's on April 4/14
- · Grew up and played his minor hockey in California
- · Played his junior hockey for the Tri-City Americans, the same club as Montreal Canadiens goaltender Carey Price
- · Younger brother of former NHL player Mike Comrie







AHL STATS

*			Regu	lar Season				Playo	iffs			
Season	Team	Lge	GP	G A	Pts	PIM,	+/-	GP	G	. A A	Pts	PIM
2017-18	Utica Comets	AHL	.57	.10 11	21	. 12	1	T-5.	100	. 1 4 1		7
		100						1.0			11.	
	AHL Totals	1	57	10 11	21	12	1	0	0	0	0	0

AHL CAREER HIGHS

Games Played: 57 (2017-18) Goals: 10 (2017-18)

Assists: 11 (2017-18) Points: 21 (2017-18)

Penalty Minutes: 12 (2017-18) Plus/Minus: +1 (2017-18) **Shots:** 91 (2017-18)

OTHER PRO / AMATEUR STATS

		the state of the s		кеди	llar Sea	ISON				Play	DTTS			
	Season	Team	Lge	GP	G	Α	Pts	PIM	+/-	GP	G	Α	Pts	PIM
	2012-13	Shawinigan Cataractes	QMJHL	57	. 3	5	8	8	-55	7-	1. = 15		- '	-,
٠	2013-14	Shawinigan Cataractes	QMJHL	61.	13 -	. 5	18	28	-27	4	. 1	1	2	0.
	2014-15	Shawinigan Cataractes	QMJHL	63	24	33	57	26	9.	7	. 1	4	5 🗽	2
	2015-16	Shawinigan Cataractes	QMJHL	68	44	54	98	. 22	32	21	9	17.	26	18
	2016-17	Shawinigan Cataractes	OWNH	. 50	29	31	60	36	44	6	5	5	7	6

CAREER HIGHLIGHTS / TRIVIA

- Scored his first professional goal in his second game with Utica (AHL), Oct. 8 at Toronto
- Made his professional debut with Utica, Oct. 7/17 at Toronto
- Recognized as the CHL Player of the Week for the period ending Jan. 22/17 with seven points (36, 4A) in two games
- Finished fourth in QMJHL scoring in 2015-16, with 98 points (44G, 54A)
- Named the 2016 CHL and QMJHL Scholastic Player of the Year
- Named to the 2016 OMJHL Second All-Star Team

BORN APRIL 3, 1996 TROIS-RIVIERES, OUE, CAN

HT 6'0" WT 200 S R

DRAFTED UNDRAFTED

ACOUIRED

FREE AGENT. 2018







AHL STATS

1				Regu	lar Sea	Ison				Playo	ffs			
Season	Team		Lge	GP	G	Α	Pts	PIM	+/-	GP	G	. A .	Pts	PIM
2014-15	Lake Erie Monsters		AHL .	12	. 5	- 2	7	. 4	-1	1		=-	-1	7-7
2015-16	San Antonio Rampage		AHL • •	54	15	25	40	42	14	.=	<u></u>	_	Ţ, F	= 1
	AHL Totals	. 4	3 3	66	20	27	47	46	13	0	0	, O "	0	0

AHL CAREER HIGHS

Games Played: 54 (2015-16) Goals: 15 (2015-16)

Assists: 25 (2015-16) **Points:** 40 (2015-16)

Penalty Minutes: 42 (2015-16) Plus/Minus: +14 (2015-16) Shots: 137 (2015-16)

NHL STATS

			100 apr		Regu	ılar Se	ason				Play	offs			
	Season	Team	244	Lge	GP	G	A	Pts	PIM	+/-	GP	G	Α .	Pts	PIM
	2014-15	Colorado Avalanche	1.0	NHL	55	3	9	12	10	-7	15	1,# K			
	2015-16	Colorado Avalanche		NHL	15	0 .	. 0	0.	0	-5	-	$\frac{1}{2} \frac{1}{2} = \frac{1}{2}$	= ',	- 1	=
Ì		NHL Totals			70	3	9	12	10	-12	0	0	0	0	0

OTHER PRO / AMATEUR STATS

					Regula	ar Sea	Ison				Playot	fs .				
	Season	Team		Lge	GP	G	Α,	Pts	PIM	+/-	GP ·	G	- A	Pts	PIM	
	2009-10	Rogle Angelholm		SEL	12	1	1	. 2	.6	-1	-	-		-	7.7	
ŀ	2010-11	Rogle BK		Swe-1.	41	5	7 -	12	18	2		-	÷ =	-		
•	2011-12	Rogle BK		Swe-1	5 .	0 -	0	0	0	0		-	1.4 ± 1	-	- '	
	2012-13	Rogle Angelholm	100	SEL	55	5	3	8,	47	-14	-14	+	-	-		
	2013-14	Rogle BK		Swe-1	47	17	17	.34	30	-2	:	-		_	-	
	2016-17	Vaxjo HC		SweHL	52	18	19	37.	53	15	6	0	3	3	27	
	2017-18	Omsk Avangard		KHL	34	6	3	9	50	1			-,	-		
	2017-18	Nizhnekamsk Neftel	khimik	KHL	16	5	5	. 7	6	3	5	0	2	2	1 1	

CAREER HIGHLIGHTS / TRIVIA

- Played for Sweden at the 2018 Winter Olympics in PyeongChang, tallying two points (1G, 1A) in four games
- Won back-to-back IIHF World Championship gold medals with Sweden in 2017 and 2018
 - Made his NHL debut with Colorado, Oct. 9/14 at Minnesota
- · Made his professional debut in 2009-10, tallying two points (1G, 1A) in 12 games with Rogle BK in the SHL

BORN DECEMBER 31, 1991 VASTERAS. SWEDEN

HT 6'4" WT 204 S R

DRAFTED UNDRAFTED

ACQUIRED
FREE AGENT, 2018







BORN May 9, 1994 Quebec City, Que, Can

HT 5'10" WT 196 S R

DRAFTED

NASHVILLE 4TH ROUND 95TH OVERALL 2013 NHL ENTRY DRAFT

ACQUIRED FREE AGENT, 2018

AHL STATS

*				Reģi	ılar Se	ason				Playe	offs			
Season	Team		Lge	GP	G	Α	Pts	PIM	+/-	GP	G	Α Α	Pts	PIM
2014-15	Milwaukee Admirals		AHL .	61	. 4	- 5	9	. 54	-9	1.5	77-3	1,140	=1	,,
2015-16	Milwaukee Admirals		AHĹ • •	76	5	16	21	62	9	- 3	0	0	0 .	5
2016-17	Milwaukee Admirals		AHL	35	3 🕶	5	8 1	29	-4		, 'E	-		120
2016-17	San Antonio Rampage	. 3	AHL	38	7. 7	13	20	76	-8.	72	- '	, , , = 1	=	$g = \frac{m}{2}$
2017-18	San Antonio Rampage		AHL	76	12	6	18	. 74	-5			_	_	-
										1.0	4			
	AHL Totals			286	31	45	76	295	-17	3	0	0	0	2.

AHL CAREER HIGHS

Games Played: 76 (15-16, 17-18) Goals: 12 (2017-18) Assists: 18 (2016-17) Points: 28 (2016-17) Penalty Minutes: 105 (2016-17)
Plus/Minus: +9 (2015-16)
Shots: 127 (2016-17)

OTHER PRO / AMATEUR STATS

		S 18	Kegu	lar Sea	ason	100		100	Play	otts			No. of a
Season	Team	Lge	GP	G	A	Pts	PIM	+/-	GP	G	Α	Pts	PIM
2010-11	Baie-Comeau Drakkar	QMJHL	64	5	12	17	37	-11		77 = 1	-	- '	
2011-12	Baie-Comeau Drakkar	QMJHL	60	6	15	21	63	-6	. 8	2	.1	3	14
2012-13	Baie-Comeau Drakkar	QMJHL	58	23	38	61	58	18	19	. 4	11	. 15.	42
2013-14.	Baie-Comeau Drakkar	QMJHL	58	11	32	. 43	130	30	- 21	4	. 8	12	43

- · Posted a career-high nine-game point streak, recording 10 points (2G, 8A), Jan. 15/17 to Feb. 15/17 with San Antonio
- · Scored a goal in his AHL debut with Milwaukee, Oct. 10/14 vs. Charlotte
- Named the QMJHL's Best Defensive Forward in 2012-13 and 2013-14
- Captained Baie-Comeau (QMJHL) from 2012-14, reaching the QMJHL final in both seasons
- · Won bronze with Canada at the 2012 IIHF U18 World Championship
- Won gold with Canada at the 2011 Ivan Hlinka Memorial tournament
- Selected in the second round, 35th overall, by Baie-Comeau in the 2010 QMJHL Draft







BORN January 12, 1998 Bedford, N.S., Can

HT 6'1" WT 192 S R

DRAFTED
WINNIPEG
3RD ROUND
79TH OVERALL
2016 NHL ENTRY DRAFT

ACQUIRED DRAFTED

AHL STATS

			Regu	lar Season		Play	offs			
Season	Team	Lge	GP	G A	Pts PIM	+/- GP	G	Α .	Pts	PIM
2016-17	Manitoba Moose	AHL	, 4	.0 1	1 0	1		1 = 1	=:	· .
	AHL Totals	4	4	0 1	1 0	1 0	· · · · · · · ·	0	0	0

OTHER PRO / AMATEUR STATS

/					Kegui	ar Sea	ason				riay	OTTS				
	Season	Team		Lge	GP	· G	Α	Pts	PIM	+/	GP	G	Α	Pts	PIM	
	2014-15	Saint John Sea Dogs	••	QMJHL	60	6	30	.36	23	0	5	1	2	3	2	
	2015-16	Saint John Sea Dogs	- A 3	QMJHL	61	10	25	35	29	18.	13	1	5 .	3	14	
	2016-17	Saint John Sea Dogs		QMJHL ,	27	2	-13	15	55	-3 .			*. .	+ .	. <u>. –</u> 5	
	2016-17	Sherbrooke Phoenix		QMJHL	33	3 .	19	22	34	-4	-		, -	,-	'	
	2017-18	Sherbrooke Phoenix	151	QMJHL	14	5	10	15	16	7	2	0	0.	0	4	

- Tallied his first AHL point, an assist, April 9/17 vs. Tucson
- · Made his professional debut with Manitoba (AHL), April 1/17 at San Jose
- Appeared in the 2016 CHL/NHL Top Prospects Game
- · Represented Canada at the 2014 World U17 Hockey Challenge, posting four points (1G, 3A) in five games







BORN January 4, 1993 Wallaceburg, Ont. Can Goals: 24 (2015-16)

Assists: 53 (2015-16)

Points: 77 (2015-16)

HT 5'10" WT 194 S R

DRAFTED
BOSTON
5TH ROUND
131ST OVERALL
2012 NHL ENTRY DRAFT

ACQUIRED Free Agent, 2018

AHL STATS

*				Regu	lar Seaso	n			Playo	offs			
Season	Team		Lge	GP	G A	Pts	PIM	+/-	GP	G	A A .	Pts	PIM
2013-14	Providence Bruins		AHL .	69	.20	50	. 28	Ō	12	4	7.7	11	. 8
2014-15	Providence Bruins		AHĽ • •	39	12 19	31	12	-1	- 5	2	3	5.	. 0
2015-16	Providence Bruins		AHL	57	24 53	3 - 77	32	20	3	1	2	. 3	. 6
2016-17	Toronto Marlies	10	AHL	38	10 34	44	36	8.*	11	5 .	. 7	9	4
2017-18	Rochester Americans		AHL	46	15 26	3 41	26	. 4	3	. 0	4	4	4
						8			1.54	,			
	AHL Totals			249	81 16	2 243	3 134	31	34	9	23	32	55

AHL CAREER HIGHS

Penalty Minutes: 36 (2016-17) Plus/Minus: +20 (2015-16) Shots: 139 (2015-16)

NHL STATS

				- No. 1	neyu	iai Jea	SUII			- 20	riayu	115			
	Season	Team	- 5	Lge	GP	G °	Α	Pts	PIM	+/-	GP	G	Α .	Pts	PIM
Ý	2014-15	Boston Bruins	- 1	NHL	30	6	4	10	6	-5	-	·	-	- '	-
	2015-16	Boston Bruins	140	'NHL "	4	0,	- 1	1	. 4.	-4		-	1	-	
	2016-17	Toronto Maple Leafs		NHL ;	3	0	0	.0	0	· 0	*** <u>-</u> -,,	_	-	<u>.</u>	_ '
	2016-17.	Florida Panthers		NHL	21	0	5.	. 5	8	- 6	1.4		<u>, =</u>		15
	2017-18	Buffalo Sabres		NHL	21	2	1	3	6	-6			<u></u>	** - -	
٩												- 1			
		NHL Totals		54.0	79	8.	11	19	24	-6	0.	0	.0	0	0

OTHER PRO / AMATEUR STATS

			Regular Season				300	1.5	Playoffs		100	
Season	Team	Ĺ	je l	GP G	Α	Pts	PIM.	+/-	GP	G	Α	Pts PIM
2009-10	London Knights	. OI	łL .	17 2	1	3	-2	-5	10	4	3	7 . 2
2010-11	London Knights	OI	I L	68 22	40	62	28	-1	6	3	4	7 6
2011-12	London Knights	, 01	HL '	68 45	40	85	. 49	24	19	10	13	23 12
2012-13	London Knights	OI	I L	54 33	48 .	81	52	18	21	. 9	16 "	25 14
										9		

- Named to the 2016 AHL First All-Star Team while leading the league with 53 assists
- · Participated in the 2016 AHL All-Star Classic
- Named the AHL Player of the Month for December 2015
- · Made his NHL debut with Boston, Oct. 13/14 vs. Colorado
- Won back to back OHL Championships with London in 2012 and 2013
- Named to the 2013 OHL First All-Star Team while leading all right wings in scoring with 81 points (336, 48A)
- · Named to the 2012 OHL Second All-Star Team
- Selected in the second round, 58th overall, by Jokerit in the 2016 KHL Draft







BORN MAY 23, 1997 NORTH VANCOUVER, B.C.. CAN

HT 6'2" WT 201 S L

DRAFTEDWINNIPEG

2ND ROUND 47TH OVERALL 2015 NHL ENTRY DRAFT

> ACQUIRED DRAFTED

AHL STATS

*			Regu	lar Sea	son				Playo	ffs			
Season	Team	Lge	GP	G	Α	Pts	PIM	+/-	GP	G	Α .	Pts	PIM
2015-16	Manitoba Moose	AHL .	, 6	. 1	5	3	. 2	1	1.5		1.45		7-4
2016-17	Manitoba Moose	AHĽ • •	- 4	2	2	4	4	3	-	14	-	15	- "
2017-18	Manitoba Moose	AHL	46	2 🕶	11	13	17	6	2	0	0	0	0
	AHL Totals		56	5	15	20	23	10	2	0	0	0	0

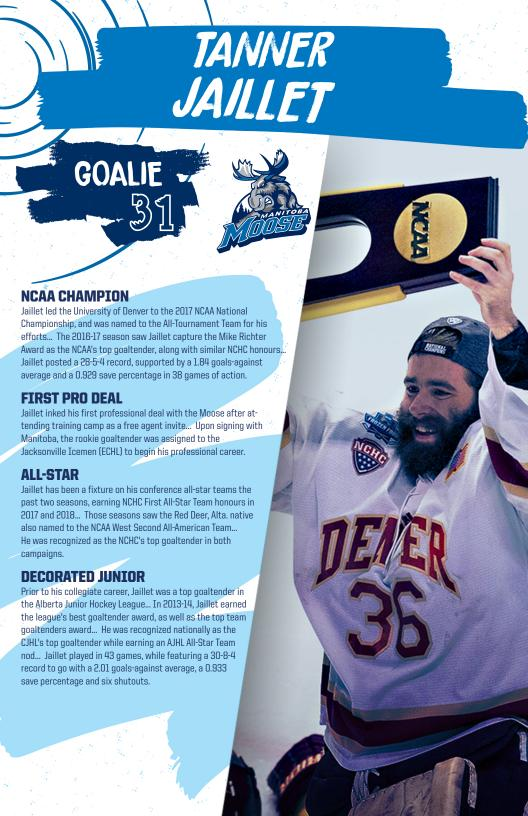
AHL CAREER HIGHS

Games Played: 46 (2017-18) Goals: 2 (16-17, 17-18) Assists: 11 (2017-18) Points: 13 (2017-18) Penalty Minutes: 17 (2017-18)
Plus/Minus: +6 (2017-18)
Shots: 37 (2016-17)

OTHER PRO / AMATEUR STATS

				neg	ulai Je	asuli			riay	UIIS			
	Season	Team	Lge	GP	G	Α	Pts	PIM +/	- GP	G	Α	Pts	PIM
	2012-13	Prince George Cougars	WHL	. 3	0	0	0	2 5	3 -	1.4			
	2013-14	Prince George Cougars	WHL	67	10 °	24	34	18 -9	-) <u>-</u>	- '		-:4
Ý	2014-15	Prince George Cougars	WHL	70	20.	59	79	45 7	5	0.	4	4	2
	2015-16	Prince George Cougars	WHL	69	24	33	57	51 -1	1 4	2	.3.	5	4
	2016-17	Prince George Cougars	WHL	: 64	21	51	-72	48 19	6	2	5	7.	10
	2017-18	Jacksonville Icemen	ECHL	6	2.	4	6	4	l se r		- 1	-	\ -

- Recorded an assist in his professional debut with Manitoba (AHL). April 5/16 against Milwaukee.
- · Claimed bronze at the IIHF U18 World Championship with Team Canada, tallying five points (3G, 2A)
- · Won gold at the 2014 Ivan Hlinka Memorial tournament with Canada, posting six points (2G, 4A)
- · Won 2013 World U17 Hockey Challenge silver medal with Team Canada Pacific
- · All-time leading scorer for the WHL's Prince George Cougars with 242 points (756, 167A) in 275 games
- Was drafted in the first round of the WHL Bantam Draft, second overall by the Prince George Cougars
- Brother Jonas Harkins ('00) plays junior hockey for the Regina Pats (WHL)







BORN AUGUST 18, 1993 RED DEER, ALTA, CAN

HT 5'11" WT 170 CL

DRAFTED UNDRAFTED

ACQUIRED FREE AGENT, 2018

OTHER PRO / AMATEUR STATS

*			Regu	ılar Seaso	n							Play	offs	
Season	Team	Lge	GP	Record	Min	GA	GAA	Svs	Pct	SO .	GP	Record	GAA	Pct
2011-12	Fort McMurray Oil Barons	AJHL	• 23	18-2-1	1281	46	2.15	560	0.924	1	4	3-1	3.02	0.867
5015-13	Fort McMurray Oil Barons	AJHL	. 42	19-17-5	2411	111	2.76	1105	0.909	3	5	2-3	3.06	0.897
2013-14	Fort McMurray Oil Barons	AJHL	43	30-8-4	2509	84	2.01	1171	0.933	6	. 17	10-7	2.37	0.919
2014-15	U. of Denver	NCHC	. 27	15-8-0	1330	52	2.35	571	0.917	. 1	-	10 - 10		$\gamma_{ij} = 25$
2015-16	U. of Denver	NCHC	31	17-5-5	1715	65	2.27	764	0.922	3		A-		
2016-17	U. of Denver	NCHC	38	28-5-4	5555	68	1.84	893	0.929	. 0	7-	-		T 4
2017-18	U. of Denver	NCHC	39	22-9-7	5583	72.	1.88	925	0.928	5	¥	' -	-	

CAREER HIGHLIGHTS / TRIVIA

- Won 2018 NCHC Championship with the University of Denver while being named the tournament MVP and to the All-Tournament Team
- Named the 2018 NCHC Goaltender of the Year, NCHC First All-Star Team and NCAA West Second All-American Team
- Won 2017 NCAA Championship with University of Denver while being named to the All-Tournament Team
- Winner of the 2017 Mike Richter Award as the NCAA's top goaltender while earning NCHC First All-Star Team, NCHC Goaltender of the Year, and NCAA West Second All-American Team honours
- Named the 2014 CJHL Top Goaltender while also capturing AJHL Best Goaltender and AJHL South All-Star honours
- Winner of the 2012 AJHL Top Team Goaltenders award







BORN January 11, 1994 Lewisville, Texas, USA

HT 6'2" WT 205 S L

DRAFTED
ANAHEIM
2ND ROUND
36TH OVERALL
2012 NHL ENTRY DRAFT

ACQUIRED TRADE, 2018

AHL STATS

*				Regi	ular Sea	ason				Playo	ffs			
Season	Team	5.0	Lge	GP	G	Α	Pts	PIM,	+/-	GP	G	. A .	Pts	PIM
2013-14	Norfolk Admirals		AHL	6	. 1	- 3	4	. 2	.3	10	3.	1.	41	. 2
2014-15	Norfolk Admirals		AHL	51	9	17	26	43	-10		12	-	15	- "
2015-16	San Diego Gulls		AHL	45	15	12	27	70	-8					1,20
2016-17	San Diego Gulls		AHL	27	7	8	15.	25	1	8	4	. 4	8	6
2017-18	San Diego Gulls		· AHL	49	15	19	34	34	.0	- 2		_	_	-
										1.00				
100	AHL Totals			178	47	59	106	174	-14	18	7	5	12	8

AHL CAREER HIGHS

Games Played: 51 (2014-15) Goals: 15 (15-16, 17-18) Assists: 19 (2017-18) Points: 34 (2017-18) Penalty Minutes: 70 (2015-16) Plus/Minus: +3 (2013-14) Shots: 120 (2014-15)

NHL STATS

			- V	Regu	ılar Sea	son				Play	offs			5 F.
Season	Team		. Lge	GP	G °	A	Pts	PIM	+/-	GP	G	Α	Pts	PIM
2016-17	Anaheim Ducks	1	NHL	1	0	0	0	0	1	4	0	1	1	5
2017-18	Anaheim Ducks	100	'NHL'	. 2	0	0	0	. 0.	0	¥	- 1		-	
	NHL Totals			3	0	0	0	0	1	-4	0	1	1	2

OTHER PRO / AMATEUR STATS

		- 6 - 64 T G	Regul	ar Season				. Playof	fs			
Season	Team	Lge	GP ·	G A	Pts	PIM	, +/-	GP	G	A	Pts	PIM ·
2010-11	U.S. Ntnl Development Team	USHL	32	12 , 8	20	. 52	-5	- 15	-		,=	- %
2011-12	U.S. Ntnl Development Team	USHL .	18	4 9	13	18	-5	- i - i -		+		
2012-13	U. of Wisconsin	WCHA	32	11 22	33	37	-	- '	.=	12 1		
2013-14	U. of Wisconsin	Big-10	28	15 23	38	33	-	-		-5		_

- Played four games in the 2017 Playoffs for Anaheim, recording his first NHL assist on May 22/17 at Nashville
- Made his NHL debut with Anaheim, Feb. 22/17 at Boston
- · Played his first professional game with Norfolk (AHL), April 11/14 at Providence
- · Won the 2014 B1G Conference Championship with the Univ. of Wisconsin
- · Named to the 2014 B1G Conference Second All-Star Team
- Won the 2013 WCHA Championship with the Univ. of Wisconsin while being named the tournament MVP and to the All-Tournament Team
- Member of Team USA at the 2014 IIHF World Junior Championship
- · Won back-to-back gold medals with Team USA at the IIHF U18 World Championship in 2011 and 2012
- First Anaheim Ducks draft pick raised in Orange County (Irvine, Calif.)







BORN DECEMBER 4, 1992 SHAUNAVON, SASK

HT 6'2" WT 190 S L

DRAFTED
PHOENIX
4TH ROUND
111TH OVERALL
2011 NHL ENTRY DRAFT

ACQUIRED TRYOUT, 2018

AHL STATS

Y				Reġu	lar Sea	son				Playo	ffs			
Season	Team		Lge	GP	G	Α	Pts	PIM	+/-	GP	G	Α	Pts	PIM
2013-14	Oklahoma City Barons		AHL .	54	. 2	4	6	. 88	-12	7-0		1,121		,
2014-15	Oklahoma City Barons		AHĹ • •	17	3	3	6	61	-7		100	-	15.	
2015-16	Bakersfield Condors		AHL	56	7 🗐	5	12	79	3	4	12	-	1-	1,20
2016-17	Manitoba Moose	. 3	AHL	16	. 0	1	1.	16	-2.	75	- '	= 1	=	47 = 13
2017-18	Manitoba Moose		AHL	1 .	0	0.	0	5	.0		_	-		·
2017-18	Cleveland Monsters		AHL	15	1	3 🍜	4	56	1	1-04	-	· -		14.0
100					4 5	y in the			\$ B					
100	AHL Totals			159	13	16	29	305	-17	0	.0	0	0	0

AHL CAREER HIGHS

Games Played: 56 (2015-16) Goals: 7 (2015-16) Assists: 5 (2015-16)

Points: 12 (2015-16)

Penalty Minutes: 88 (2013-14)
Plus/Minus: +3 (2015-16)
Shots: 40 (2013-14)

OTHER PRO / AMATEUR STATS

			negi	ulal JCa	JUII				riay	0113			
Season	Team	Lge	GP	G	Α	Pts	PIM	+/-	GP	G	Α	Pts	PIM
2008-09	Medicine Hat Tigers	WHL	9	0,	0	0	. 5.	-1		- 1	*		
2009-10	Medicine Hat Tigers	WHL	70	11	18	29	123	12	12	, 1	3,	4.	10
2010-11	Medicine Hat Tigers	WHL	65	10	14	24	129	. 5	-14	3	. 3	6	37
2011-12	Medicine Hat Tigers	WHL	49	4	12	16	151	2	.2.	0	. 1	1	. 5
2012-13	Medicine Hat Tigers	WHL	.2	2	0.	2	17	1	-	= 7	· ·		1
2012-13	Vancouver Giants	WHL.	27	7.	9	16	45	0		-	4.7	-	-
2012-13	Kamloops Blazers	WHL	, 31	12	13	25	44	7	15	· 11	3	14	21
2013-14	Bakersfield Condors	ECHL	. 3	1	0 ,	1	0	-1	٠ -		÷ =	-	
2016-17	Tulsa Oilers	ECHL	32	11 .	15.	23	72 -	-15	-	-), Fi	-	- '
2017-10	Tulea Nilare	ECHI	52	12	10	. 31	530	-/1		_	٠	_	`

- Scored his first AHL goal with Oklahoma City, Nov. 2/13 vs. Chicago
- Played his first AHL game with Oklahoma City, Oct. 4/13 vs. Charlotte
- Named alternate captain with the Medicine Hat Tigers in 2012-13
- Completed four-year WHL career in 2012-13, playing 253 games recording 112 points (466, 66A) with 511 penalty minutes
- · Appeared in games for the Bakersfield Condors when the team was a member of the AHL and ECHL



IMPRESSIVE PLAYOFFS

Lipon closed out his WHL career in the 2013 playoffs with the Blazers as they reached the Western Conference Final before falling to the Portland Winterhawks, which included future teammates Nic Petan and Chase De Leo (now with Anaheim)..... That postseason saw Lipon lead Kamloops with 23 points (6G, 17A), including seven multi-point performances, highlighted by a four-assist night against the Victoria Royals in the first round.





BORN JULY 10, 1993 REGINA. SASK.. CAN

HT 6'0" WT 185 SR

DRAFTED
WINNIPEG
3RD ROUND
91ST OVERALL
2013 NHL ENTRY DRAFT

ACQUIRED
DRAFTED
RE-SIGNED, 2018

AHL STATS

*				Reģi	ılar Sea	ison				Playo	offs			
Season	Team		Lge	GP	G	Α	Pts	PIM	+/-	GP	G	Α	Pts	PIM
2013-14	St. John's IceCaps		AHL	.72	. 9	32	41	136	0	14	0	1	1	. 4
2014-15	St. John's IceCaps		AHĹ • •	75	5	21	26	163	-26	·	14.	-	15.	"
2015-16	Manitoba Moose		AHL	45	13	17	30 .	. 87	-13		. 12			1,20
2016-17	Manitoba Moose	. 1	AHL	71	. 12	18	30	129	11.	72	- '	= 1	=	47 = ¹⁷
2017-18	Manitoba Moose		AHL	68	17	21	38	103	12	9	. 1	0	1	13
						- 3				100				
100	AHL Totals			331	56	109	165	618	-16	23	1	1	2	17

AHL CAREER HIGHS

Games Played: 75 (2014-15) Goals: 17 (2017-18) Assists: 32 (2013-14) Points: 41 (2013-14) Penalty Minutes: 163 (2014-15) Plus/Minus: +12 (2017-18) Shots: 164 (2016-17)

NHL STATS

			4	Regu	lar Sea	son			100	Play	offs			5 A.
Season	Team		Lge	GP	G	Α	Pts	PIM	+/-	GP	G	Α .	Pts	PIM
2015-16	Winnipeg Jets	-	NHL	9 -	0	1	1	5	0	-	·	-	- '	
		141	1,500		S 86.5									
	NHL Totals	4.0		9	0	1	1	5	. 0	0	. 0	0	. 0	0

OTHER PRO / AMAIEUR STATS

		8 B		Regula	ar Sea	son				Playo	ffs			14.00
Season	Team		Lge	GP	G	Α.	Pts	PIM	+/-	GP	G	. A	Pts	PIM
2009-10	Kamloops Blazers		WHL	53	3 .	10	. 13	38 -	-7	3	0	0.	0	0 .
2010-11	Kamloops Blazers		WHL	65	3	18	21	109	-26	_	-	-	-	
2011-12	Kamloops Blazers		WHL	69 -	19	46	65	111	23	10	2	7	9	50
2012-13	Kamloops Blazers	. 4	WHL	61	36	53	89	115	34	15	6	17	. 23	20

- Franchise leader in career assists by right wingers (109)
- Tallied two hat-tricks during the 2017-18 season (Nov. 28/17 at Rockford, April 6/18 vs. Bakersfield)
- Scored first professional goal with St. John's Oct. 4/14 vs. Providence
- · Made NHL debut with Winnipeg, Jan. 18/16 against Colorado
- · Scored a goal in his professional debut with St. John's (AHL), Oct. 4/13 vs. Providence
- Named to Canada's 2013 IIHF World Junior Championship roster
- Passed through the NHL Draft twice before being selected by Winnipeg in 2013
- Named CHL Player of the Week twice (Oct. 7/12, Oct. 14/12)
- · Final player remaining on the Moose roster to have played a full season in St. John's







			Regu	ılar Sea	son				Playo	offs			
Season	Team	 Lge	GP	G	Α	Pts	PIM	+/-	GP	G	. A .	Pts	PIM
2017-18	Manitoba Moose	AHL	67	. 7	6	13	. 24	.3	.9.	0.	1.	1.	. 0
		100							100			100	
	AHL Totals	4	67	7 🐔	6	13	24	3	9	0	1	1	0

AHL CAREER HIGHS

Games Played: 67 (2017-18) Goals: 7 (2017-18) Assists: 6 (2017-18)

Penalty Minutes: 24 (2017-18) Plus/Minus: +3 (2017-18) Shots: 77 (2017-18)

BORN MARCH 13, 1992 LACOMBE, ALTA, CAN

HT 6'4" WT 195 SR

DRAFTED UNDRAFTED

ACQUIRED

FREE AGENT. 2017 RE-SIGNED, 2018

OTHER PRO / AMATEUR STATS

			8 B		Regu	lar Se	eason				Play	offs			
	Season	Team	6	Lge	GP	G	Α	Pts	PIM	+/-	GP	G	Α -	Pts	PIM
	2009-10	Edmonton Oil Kings		WHL	64	- 6	8	14	19	-6	75	1,50	-		-,
	2010-11	Brooks Bandits		AJĤL	56	26.	. 25	51.	28	- 1	10	. 2	3	5	5
	2011-12	Brooks Bandits		AJHL	56	32	50	82	64	- 'B	14	6	10	16	4
l	2012-13	Brooks Bandits	**	AJHL	59	27	56	83	18	₹° = ;	17	10	9	19	16
	2013-14	U. of New Brunswick		AUS	28	1	. 8	9	18		¥+,	= -	-	-	- '
ļ	2014-15	Bentley Generals		CHI HL	19	16	14	30	8	-	- 1	_	77		_
ľ	2015-16	Mount Royal University		CWUAA	28	14	15	29	14	0	- 5	_	24	, = ¹	: - :
١.	2016-17	Mount Royal University		CWUAA	28	. 13	14	27	2 .	10	5	2.	1	3	6
	2016-17	Colorado Fanles		ECHL :	. 13	. Ц	و ،	6	Ц	ı. n	en.	5.	7	12	. 2

- Won 2017 Kelly Cup Championship with Colorado, appearing in 20 playoff games
- Signed with Colorado (ECHL) following the conclusion of his U Sports career
- Appeared in the final of the 2015 Allan Cup (Canadian Senior Hockey Championship), named to All-Star team
- Won AJHL Championships with Brooks (AJHL) in 2012 and 2013, winning the RBC Cup (National Junior-A Championship) in 2013
- Named 2013 AJHL Player of the Year, CJHL Player of the Year and RBC Cup MVP with Brooks
- All-time leading scorer for the Brooks Bandits (AJHL) with 216 points (856, 131A) in 171 games
- Played a season of Men's Senior hockey with the Bentley Generals prior to joining Mount Royal University
- Ninth round pick of the Edmonton Oil Kings in the 2007 WHL Bantam Draft



PLAYOFF PERFORMER

McGinn made a run to the Calder Cup Final with the Syracuse Crunch in 2017, eventually bowing out to the Grand Rapids Griffins in a five-game series... He racked up 16 points (56, 11A) in 22 games throughout the run, including an assist in Game 7 of the second round against Toronto... McGinn also appeared in the 2018 Calder Cup Playoffs with Tucson, suiting up for six games as the Roadrunners reached the second round.

SCORING TOUCH

McGinn has scored at least 10 goals in all six of his AHL seasons, including 10 goals in just 21 games during the 2016-17 season with Syracuse... He hit the 20-goal mark twice in his career, reaching the plateau in 2013-14 with Adirondack and in 2015-16 with Syracuse... McGinn has a total of 86 goals in his 311 career AHL games.

FAMILY AFFAIR

Tye's brothers Jamie and Brock are also professional hockey players with Jamie suiting up for the Florida Panthers this season and Brock with the Carolina Hurricanes... In addition to playing, the brothers and their father are partial owners of the SPHL's Roanoke Rail Yard Dawgs.





BORN

JULY 29, 1990 FERGUS. ONT. CAN

HT 6'4" WT 217 S L

Points: 54 (2015-16)

DRAFTED

PHILADELPHIA 4TH ROUND 119TH OVERALL 2010 NHL ENTRY DRAFT

LOTO MIL LIMINI DIVA

ACQUIRED FREE AGENT, 2018

AHL STATS

*			Regu	lar Sea	son				Playo	ffs			
Season	Team	Lge	GP	G	Α	Pts	PIM	+/-	GP	G	Α	Pts	PIM
2011-12	Adirondack Phantoms	AHL .	63	.12	6	18	. 45	-1			1.49		7-7
2012-13	Adirondack Phantoms	AHĽ • •	46	14	12	26	54	-9		12	-	15.	- "
2013-14	Adirondack Phantoms	AHL	54	50 -	15	35	62	-20				11-	1,20
2015-16	Syracuse Crunch .	AHL	72	. 20	24	44	53	-6.	72	- '	1	=	$g = \frac{m}{2}$
2016-17	Syracuse Crunch	AHL	21	10	9"	19	16	. 1	22	. 5	11	16	12
2017-18	Syracuse Crunch	AHL	11	2	3 🏄	5	29	1	-5.4		-	- 1	2.0
2017-18	Tucson Roadrunners	AHL .	44 .	8	10	18	43	-1	6	0	0	0	4.
100											44		4
	AHL Totals		311	86	79	165	302	-35	28	5	11	16	16

AHL CAREER HIGHS

 Games Played: 72 (2015-16)
 Penalty Minutes: 72 (2017-16

 Goals: 20 (13-14, 15-16)
 Plus/Minus: +1 (2016-17)

 Assists: 24 (2017-18)
 Shots: 139 (2017-18)

NHL STATS

				g	u.u. 00	400								
Seaso	n Team	1	Lge	GP	G	Α	Pts	PIM	+/-	GP	G	Α	Pts	PIM
2012-13	B . Philadelphia Flyers		NHL	18	. 3.	2	5	19	. 0	347	-			7.5
2013-14	Philadelphia Flyers		NHL	18	4	1	5	4,	-1		. * '		11 =	
2014-1	5 San Jose Sharks		NHL .	33	1	4.	5	11	1	- 4			, <u> </u>	'
2014-1	5 Arizona Coyotes		NHL .	18	1,	1	2	10	-1		_		-	-
2015-1	Tampa Bay Lightning	9	NHL	2	0	. 0	Ō,	0	0			-		* · <u>-</u> .
100			100		1.56					*.		4 3		
	NHI Totals	the state of		89	9	8	. 17	44	-1	п	n	n.	Π	Π.

OTHER PRO / AMATEUR STATS

		1		Regu	lar Se	ason		**.	2.5	Playo	ffs	15		
Season	Team	ă.	Lge	GP	G	Α.	Pts	PIM	+/-	GP	G 🔩	Α .	Pts	PIM
2007-08	Ottawa 67's		OHL	. 59	3	8	11	25	-17	. 4 .	0	*10	0	2
2008-09	Gatineau Olympiques		QMJHL	48	8	55	30	25	. 2	10	7	6	13	19
2009-10	Gatineau Olympiques		QMJHL	50	27	35	62	50	15	10	5	5	7	- 12
2010-11	Gatineau Olympiques		QMJHL	42	31	33	64	39	30	14	5	8	13	. 17

- Reached the 2017 Calder Cup Final with Syracuse, posting 16 points (5G, 11A) in 22 playoff games
- Ranked third on Syracuse with 20 goals in the 2015-16 campaign
- Finished second on Adirondack (AHL) with 20 goals during the 2013-14 season
- Tallied his first NHL goal and assist in a two-point effort at Florida, Jan. 26/13
- Made his NHL debut with Philadelphia, Jan. 22/13 at New Jersey
- · Made his professional debut with Adirondack (AHL), Oct. 8/11 vs. Connecticut
- Represented Canada at the 2006 IIHF World U18 Championship, recording three points (2G, 1A) in seven games
- · Brothers Jamie (Florida NHL) and Brock (Carolina NHL) are also professional hockey players
- · Part owner, along with his father and brothers, of the SPHL's Roanoke Rail Yard Dawgs







BORN January 20, 1998 Sherwood Park, Alta, Can

HT 5'8" WT 160 S L

DRAFTED
WINNIPEG
7TH ROUND
198TH OVERALL
2016 NHL ENTRY DRAFT

ACQUIRED DRAFTED

AHL STATS

*			Regu	lar Seas	on				Play	offs			
Season	Team	Lge	GP	G	Α	Pts	PIM	+/-	GP	G	Α .	Pts	PIM
2017-18	Manitoba Moose	AHL		,=11 h	-	-	T	-	.3.	1	0.	17-	. 0
									1			11.	
	AHL Totals	1	0	0	0	0 %	0	0	. 3	1	0	1	0

OTHER PRO / AMATEUR STATS

				Kegui	ar sea	ISUN				riay	UTTS	100			
Season	Team		Lge	GP	G	Α	Pts	PIM	+/-:	GP	G	A	Pts	PIM	
2013-14	Portland Winterhawks		WHL	5	0	0	- 0	, 0 .	Ö	_ =	· -	$ \psi_i\rangle = 1$:	-	-
2014-15	Portland Winterhawks		WHL	65	4	12	16	48	0 •	17	. 0	3	3	8	
2015-16	Portland Winterhawks		WHL .	68	8	17	25	48	3	. 4	0	1	1	٠ 0	
2016-17	Portland Winterhawks	100	WHL	72	42 -	42	84	60	29	9	4	5 5	• 6	0	
2017-18	Portland Winterhawks		. WHL	72	47	40	87	54	38	12	3	5	. 8	0	è

- · Scored a pair of goals in his NHL pre-season debut with Winnipeg, Sept. 23/18 vs. Edmonton
- Scored the game-winning goal of his professional debut with Manitoba (AHL), April 25/18 in Game 3 of the Central Division Semi-Finals at Grand Rapids
- · Finished tied for sixth in the WHL with 47 goals in 72 games in 2017-18 with Portland
- · Finished tied for eighth in the WHL with 42 goals in 72 games in 2016-17 with Portland
- · Posted a combined plus-67 rating the past two WHL seasons
- · Was an eighth round pick of the Winterhawks in the 2013 WHL Bantam Draft







			Reg	jular Se	ason				Play	offs			
Season	Team	Lg	e GP	G	Α	Pts	PIM	+/-	GP	G	Α .	Pts	PIM
2017-18	Manitoba Moose	- AH	L 76	.16	38	54	30	17	. 9.	1	5	3'	. 2
	AHL Totals		76	16	38	54	30	17	9	1	2	3	2

AHL CAREER HIGHS

Penalty Minutes: 30 (2017-18) Plus/Minus: +17 (2017-18) Shots: 139 (2017-18)

Games Played: 76 (2017-18) Goals: 16 (2017-18)

Assists: 38 (2017-18) **Points:** 54 (2017-18)

BORN OCTOBER 10, 1996

HAAPAVESI, FINLAND

HT 6'2" WT 192 S L

DRAFTED
WINNIPEG
7TH ROUND
198TH OVERALL
2015 NHL ENTRY DRAFT

ACQUIRED DRAFTED

NHL STATS

		Regu	lar Se	eason				Playo	ffs 🐬		5.4			
Season	Team		Lge	GP	G	Α	Pts	PIM	+/	GP	G	A	Pts	PIM
2017-18	Winnipeg Jets	100	NHL	. 1	1	0	1	0.	0	ī - .	="	-	- 2	Ţ
	NHL Totals		1	1	1	0	1	0	0	0	0	0	0	0.

OTHER PRO / AMATEUR STATS

			100		Kegı	ılar Se	ason				Playo	itts			
	Season	Team		Lge	GP	Ğ	· A	Pts	PIM	+/-	GP	· G	. A	Pts	PIM
ì	2013-14	JYP-Akatemia		Mestis	30	. 0	3.	3	16	5	- 4	-49	1 -		
	2014-15	JYP-Akatemia		Mestis	39	3	55	25	24	8	6	0	. 5	5	4
Į	2014-15	JyP HT Jyvaskyla		SM-liiga	12	. 0	1	1	6	1.1	'	=	-		·
	2015-16	JyP HT Jyvaskyla		SM-liiga	38	4-	7	11	2	2	-	_	, -		-
	2015-16	JYP-Akatemia	and the	Mestis	7	0.	2	. 2	4	1	<u></u> ,	_	 -		
	2016-17	JyP HT Jyvaskyla		SM-liiga	59	5	55	27	26	. 3	15	1	5	6	5 .

- Just the second rookie to ever win the Eddie Shore Award as the AHL's outstanding defenceman (2017-18)
- Named to the 2018 AHL First All-Star Team and All-Rookie Team
- Scored a goal in his NHL debut with Winnipeg, April 3/18 at Montreal
- Finished 7th in SM-Liiga for scoring by a defenceman in 2016-17
- · Won SM-Liiga Bronze Medal with JYP ('17)
- Won U20 World Junior Gold in his home country with Team Finland ('16.)
- Won Gold Medal at EYOF with Team Finland in 2013-14
- · Played on Finland's U17 and U18 national teams
 - One of five rookie defencemen named to the AHL First All-Star Team since 1975
- With Mason Appleton, the first rookie teammates to be named AHL First Team All-Stars since 1988-89 (2018)
- Played on the same U20 Gold Medal team as Winnipeg Jets forward Patrik Laine in 2016
- Played his first professional game in SM-Liiga at age 17







		1	Regu	ılar Seasor	1 .		Playo	offs			
Season	Team	Lge	GP	G A	Pts	PIM	+/- GP	G	Α .	Pts	PIM
2016-17	Manitoba Moose	AHL .	60	. 2 11	13	35	-5	: i		=1	7-7
2017-18	Manitoba Moose	AHĹ • •	13	0 1	1	4	1 2	0	0	0 .	2
	AHL Totals	1	73	2 12	14	39	-4 2	0	0	0	2

AHL CAREER HIGHS

Penalty Minutes: 35 (2016-17) Plus/Minus: +1 (2017-18) Shots: 87 (2016-17)

Goals: 2 (2016-17) Assists: 11 (2016-17)

Points: 13 (2016-17)

Games Played: 60 (2016-17)

BORN MAY 27, 1996 SASKATOON, SASK, CAN

HT 6'4" WT 208 S L

DRAFTED WINNIPEG **4TH ROUND** 101ST OVERALL 2014 NHL ENTRY DRAFT

ACQUIRED DRAFTED

NHL STATS

			Regu	ılar Se	ason				Play	offs		3.4		
Season	Team		Lge	GP	G	Α	Pts	PIM	+/	GP	G	A	Pts	PIM
2016-17	Winnipeg Jets		NHL	. 10	0	0	0	5.	-1	's =		-		_ -
	NHL Totals		1	1	1	0	1	0	0	0	0	0	0	0.

OTHER PRO / AMATEUR STATS

١						Regu	ıla	r Se	easor	1				Play	offs			
	Season	Team			Lge	GP		G	· A		Pts	PIM	+/-	GP	· · G	Α.	Pts	PIM
	2011-12	Saskatoon Blades		•	WHL .	.4	-	0	0-		0	. 0	-4	4				'
	2012-13	Saskatoon Blades			WHL.	55		0	4		4	.8	7	3	0	.1	1	0
	2013-14	Saskatoon Blades ,		8	WHL	37	à	1	. 5		6	25	-2		· =	-		1 - j
ļ	2014-15	Saskatoon Blades			WHL	32		1	7		8	42	-27			, -	<u> </u>	
	2014-15	Red Deer Rebels	e jet		WHL	38		2 .	9	٠,	11	42 -	-1	5	0	1.	1	4 .
	2015-16	Rad Door Robale			WHI	60	•	/1	17		21	70	27	17	2	. 5	/1	18

- Scored a goal in his professional debut with Manitoba (AHL) on Oct. 14/16 at Iowa
- Won the Daryl K. Seaman Trophy as the WHL Scholastic Player of the Year in 2014
- Appeared in both the 2013 and 2016 Memorial Cup tournaments
- Played for Team Canada West at the 2012 World U17 Hockey Challenge tallying one assist in five games
- Won a bronze medal at the Telus Cup (Canadian National Midget AAA Championship) with the Saskatoon Contacts
- His sister, Danielle, played in the 2018 Canadian USports Women's Hockey National Championship with the University of Saskatchewan Huskies







BORN DECEMBER 14, 1994 Montreal, Oue, Can

HT 6'1" WT 195 S L

DRAFTED

CALGARY
1ST ROUND
22ND OVERALL
2013 NHL ENTRY DRAFT

ACQUIRED
TRYOUT, 2018

AHL STATS

*			Regu	ılar Sea	son				Playo	ffs			
Season	Team	Lge	GP	G	Α	Pts	PIM	+/-	GP	G	Α	Pts	PIM
2013-14	Abbotsford Heat	AHL .	. 2	. 2	- 2	4	, . · O	4	-3.	1	0	1.	2
2014-15	Adirondack Flames	AHĹ • •	55	19	23	42	50	.7.		14	-	15	_
2015-16	Stockton Heat	AHL	60	12	17	29	51	-14				- 1	1,20
2016-17	Stockton Heat	AHL	43	- 6	11	17	64	-7.	75	- '	= 1	=	$\chi = \frac{15}{2}$
2017-18	Stockton Heat	AHL	65	7	24	31	35	-2		_ = 1	_	_	-
					- 3				1.54				
100	AHL Totals		225	46	77	123	200	-12	3	1	0	1	2

AHL CAREER HIGHS

Games Played: 65 (2017-18) Goals: 19 (2014-15) Assists: 24 (2017-18) Points: 42 (2014-15) Penalty Minutes: 64 (2016-17) Plus/Minus: +7 (2014-15) Shots: 140 (2015-16)

NHL STATS

				100	Kegu	iar Sea	son	1.0		100	Playo	itts			
	Season	Team	A	Lge	GP	G	Α	Pts	PIM	+/-	GP	G	Α	Pts	PIM
ĺ	2014-15	Calgary Flames	**	NHL	6	0	ļ	1	0	« 1					-,=
	2015-16	Calgary Flames	1.0	NHL	2	0.	0	0	5.	l	¥ .=	<u>=</u>	-1		- '
			100										1	100	
		NHI Totale			8	n.	1.	1	2	п	- 0	n	n	n :	'n

OTHER PRO / AMATEUR STATS

	Kegui	ar Season			Playotts		**
Season Team	Lge GP	G A	Pts	PIM +/-	GP G	A Pts	PIM
2011-12 Gatineau Olympiques	QMJHL 67	15 25	40	53 -17	4 1	0 1	8
2012-13 Gatineau Olympiques	QMJHL 65	32 38	70	101 0	10 6	4 10	14
2013-14 Gatineau Olympiques	QMJHL 63	43 . 44	87	129 30	9 7	3 10	26

- Notched his first NHL point, an assist, March 3/15 at Philadelphia
- · Made his NHL debut with Calgary, Feb. 24/15 at New York Rangers
- Finished 12th among AHL rookies with 42 points (196, 23A) in 55 games during the 2014-15 season
- · Participated in the 2015 AHL All-Star Classic, posting three points (1G, 2A) in the event
- Scored a goal in his professional debut with Abbotsford (AHL), April 18/14 at San Antonio
- Ranked eighth in the QMJHL in points (87) and seventh in goals (43) in 2013-14
- Led Gatineau (QMJHL) in scoring in both 2012-13 (70pts) and 2013-14 (87pts)







				Regu	lar Seaso	n			Playo	ffs			
Season	Team	·	Lge	GP	G A	١	Pts PIM	+/-	GP	G	Α	Pts	PIM
2017-18	Manitoba Moose		AHL	.17	.1 9		10 4	-5	<u>, -</u> ,	7 <u>- 1</u>			
	AHL Totals			17	1 9)	10 4	-2	0	0	0	0	0

AHL CAREER HIGHS

Games Played: 17 (2017-18) Goals: 1 (2017-18) Assists: 9 (2017-18)

Plus/Minus: -2 (2017-18) Shots: 38 (2017-18)

BORN

JUNE 8, 1993 EAST GRAND FORKS. MINN. USA

HT 6'4" WT 216 SR

DRAFTED WINNIPEG

5TH ROUND 127TH OVERALL 2013 NHL ENTRY DRAFT

ACQUIRED

DRAFTED RE-SIGNED, 2018

NHL STATS

		Service Control		Regu	lar Se	ason				Playo	offs		点 🐇	
Season	Team	100	Lge	GP	G	Α	Pts	PIM	+/-	GP	G	Α .	Pts	PIM
2017-18	Winnipeg Jets	100	NHL	24	1	1	2	0.	5	2	0	. 0	0	.0
	NHL Totals		1	24	1	. 1	2.	0	2	2	0	0	0	0

OTHER PRO / AMATEUR STATS

				ռեցւ	ılai Jca	3011				riayı	1113			
Season	Team		Lge	GP	G	Α	Pts	PIM	+/-	GP	√ G	Α	Pts	PIM
2011-12	Wichita Falls Wildcats		NAHL .	59	. 7	55	29	29	5	÷		-		'
2012-13	Omaha Lancers		USHL	64	14	14	28	49	-7	="	="	- 1	-	_
2013-14	Omaha Lancers	18	USHL	58	. 15	26	41	23	50	4	. 1	.3	4	- 4
2014-15	U. of North Dakota		NCHC .	40	8	10	18	16	4	-	-	-		.=
2015-16	U. of North Dakota	. * - 3	NCHC	40	5	19	. 24	4 -	55 -	<u>-</u> -	_		-	
2016-17	U. of North Dakota		NCHC	38	7.	23	30	14	18		-	-	-	

- Scored his first NHL goal with Winnipeg, Dec. 23/17 at New York Islanders
- Made his NHL debut with Winnipeg, Oct. 9/17 at Edmonton
- Won the 2016 NCAA Championship at the University of North Dakota
- Was named to the NCAA (NCHC) First All-Star and All-Tournament teams in 2016-17
- Named NCAA (NCHC) Best Defensive Defenceman in 2016-17
- Named USA Hockey Junior Player of the Year in 2013-14
 - Was a captain with the Omaha Lancers of the USHL, and an assistant captain in his final year at UND
 - Played with his brother at UND where his father is in his 23rd year as Athletic Trainer for the men's hockey program
- Wasn't drafted until he was 20 years old
- His hometown of East Grand Forks, MN is 131 km south of the Canadian Border and 218 km from Winnipeg







BORN MARCH 27, 1996 OTTERBURN PARK, QUE, CAN

HT 5'11" WT 175 S L

DRAFTED UNDRAFTED

ACQUIRED FREE AGENT. 2018

OTHER PRO / AMATEUR STATS

Y			i j	Regu	ılar Seas	on				Playo	ffs			
Season	Team		Lge	GP	G	Α	Pts	PIM	+/-	GP	G	Α .	Pts	PIM
2012-13	Drummondville Voltigeurs		QMJHL	63	. 7	13	20	63	-5	-5-	0	11	1.	. 4
2013-14	Drummondville Voltigeurs		QMJHL:	67	21	14	35	87	10	-11	5	5	10 .	4
2014-15	Drummondville Voltigeurs		QMJHL	66	33	19	52	108	-9		- 1	-		120
2015-16	Drummondville Voltigeurs	. 4	QMJHL	27	11	13	24	40.	5.*	3	0 '	0	0	11
2016-17	Drummondville Voltigeurs		QMJHL	30 -	24	14	38	. 73	.0	-	_ =	-		-
2016-17	Chicoutimi Sagueneens		QMJHL	32	17	22 🔒	39	40	.11	16	- 10	7	17	26
2017-18	Colorado Eagles		ECHL "	70	23	24	47	200	-5	19	5	3	8	34

CAREER HIGHLIGHTS / TRIVIA

- Won 2018 ECHL Championship with Colorado
- Led ECHL rookies with 200 penalty minutes in 70 games
- Finished the ECHL regular season 13th among rookies with 47 points (236, 24A)
- Made his professional debut with Colorado (ECHL), Oct. 13/17 at Utah
- Finished 17th in QMJHL scoring with 77 points and seventh in goals with 41

- Played for Team OMJHL in the 2014 Canada-Russia Super Series, posting one assist in two games
- Selected in the second round, 31st overall, by Drummondville in the 2012 QMJHL Entry Draft







BORNJUNE 11, 1998
LITVINOV. CZECH REP.

HT 6'2" WT 181 S R

DRAFTEDUNDRAFTED

ACQUIRED FREE AGENT. 2018

OTHER PRO / AMATEUR STATS

			Regul	ar Seas	son			Play	offs			
Season	Team	Lge	GP	G	Α	Pts PI	VI. +/-	: GP	G	Α	Pts	PIM
2014-15	Litvinov HC	Czech U20	. 4	.1	0	1 0	-1	1] ·	1,141		7
2015-16	Litvinov HC	Czech	15	3	1	4 4	-3	j .=	12		15.	"
2015-16	Litvinov HC	Czech U20	28	17	7	24 16	-3	4	1, 12	-	112	100
2016-17	Litvinov HC	Czech	41	2	6	8 8	-11	5	0	0	0	0
2016-17	Most HC	Czech2	3 .	2	1	3 . 0	-0		, E	_	-	_
2017-18	Red Deer Rebels	WHL	63	34	23 .	57 32	-1	5	3	2	5	2

CAREER HIGHLIGHTS / TRIVIA

- · Finished third on Red Deer (WHL) in points (57), and second in goals (34) in 2017-18
- Named an alternate captain for the Czech Republic at the 2018 World Junior Championship, recording four points (36, 1A) in seven games
- · Represented the Czech Republic at the 2017 IIHF World Junior Championship
- Participated in the 2016 World Junior-A Challenge with the Czech Republic, earning tournament all-star honours with five points (26, 3A) in five games
- Made his professional debut in 2015-16 with Litvinov HC, posting four points (3G, 1A) in 15 games
- Represented the Czech Republic at the Ivan Hlinka Memorial tournament and IIHF World U18 Championship during the 2015-16 season
- Won a silver medal with the Czech Republic at the 2015 European Youth Winter Festival

Son of former NHL player Robert Reichel, who totaled 630 points (252G, 278A) in 830 games







BORN

OCTOBER 7, 1988 CARMEL, IND, USA

HT 6'3" WT 197 S L

DRAFTEDUNDRAFTED

ACQUIRED

FREE AGENT, 2017 RE-SIGNED, 2018

AHL STATS

*				Regu	lar Sea	son				Playo	ffs			
Season	Team		Lge	GP	G	Α	Pts	PIM	+/-	GP	G	. A .	Pts	PIM
2011-12	Hershey Bears		AHL	, 7	. 0	0	0	. 14	-3	.4.	5.	0.	5.	. 4
2012-13	Hershey Bears		AHĽ • •	70	7	9	16	61	5	- 5	0	1	1.	4
2013-14	Hershey Bears		AHL	70	3 🐱	13	16	89	14	 	-	-	**-	1,20
2014-15	Hershey Bears	1.7	AHL	63	. 3	15	18,	63	14 -	10	3 .	- 5	8	. 5 .,
2015-16	Rockford IceHogs		AHL	73 -	5	17	55	38	10	3	. 0	1	1	0
2016-17	Rockford IceHogs		AHL	40	7	10 .	17	18	-3	-54			- 1	2.0
2016-17	Ontario Reign		AHL .	32	1.	. 8	9	31	1	5	0	2	2	0
2017-18	Manitoba Moose		AHL	71	6	26	32	27.	25	9.	. 2	5	4	. 4
			4					1/4						
Sec.	AHL Totals			426	35	98	130,	341	63	36	. 7	11	18	14

AHL CAREER HIGHS

Penalty Minutes: 89 (2013-14)
Plus/Minus: +25 (2017-18)
Shots: 168 (2017-18)

NHL STATS

		Regu	lar Se	ason				Play	offs			
Season Team	Lge	GP	G	Α	Pts	PIM	+/-	GP	G	Α	Pts	PIM
2012-13 Washington Capitals	NHL .	1	0	0	0	0	· -1	144			= 1	7.5
2013-14 Washington Capitals	NHL	1	0	0	. 0	0	-2			$\frac{1}{\sqrt{2}} = 0$	- 1	
2014-15 Washington Capitals	NHL .	. 4	0	0.	. 0	4	1	- è	= 1		- 1	-
	55.5						**			100		
NUI Totale		c	i n	n	ο.		.0	n	. n	-0	. n	n .

OTHER PRO / AMATEUR STATS

			-	_			_				-		
	A SALE YES	,	Regul	ar Se	ason				Play	offs	196		
Season	Team	Lge	GP	G	Α	Pts	PIM	+/-	GP	G	Α	Pts	PIM
2007-08	Indiana Ice	USHL	55	2 .	. 8	10 .	91	4,	4	.0	0 🐧	0	5
2008-09	Miami University (Ohio)	CCHA	25	0 .	7 .	7	43	6	-		1		'
2009-10	Miami University (Ohio)	CCHA	42	4	15	19	58	. 50	, - ·		15-	-	$\mathbb{V}_{i_1} = \mathbb{V}$
2010-11	Miami University (Ohio)	CCHA.	38	3	14	17	34	19	- '	-	- '	-	. 1-1
2011-12	Miami University (Ohio)	CCHA	39	1	13	14	20	13) -	250	-	_ `	· -

CAREER HIGHLIGHTS / TRIVIA

· Participated in the 2018 AHL All-Star Classic

Games Played: 73 (2015-16)

Goals: 8 (2016-17)

Assists: 26 (2017-18)

Points: 32 (2017-18)

- Posted a single-game career-high plus-five rating with Manitoba, Nov. 30/17 vs. Cleveland
- · Made his NHL debut with Washington on March 12/13 vs. Carolina
- Tallied an assist in his 350th AHL game April 1/17 at Bakersfield
- · Scored his first AHL goal with Hershey on Oct. 19/12 at Binghamton
- CCHA (NCAA) Champion (2010-11) and CCHA Regular Season Champion (2009-10) with Miami University (Ohio)
- · Has appeared in 70 or more games in five of six full AHL seasons
- Traded from Chicago to Los Angeles for forward Michael Latta (cousin of teammate Logan Stanley) in 2016-17







*			۱, ا	Regu	ılar Sea	son				Play	offs			
Season	Team	·	Lge	GP	G	Α	Pts	PIM	+/-	GP	G	. A .	Pts	PIM
2016-17	Manitoba Moose		AHL .	. 4	. 0	1	1	. 8	-l		77-3	. 197	Ξ.	7-7
2017-18	Manitoba Moose		AHL •	70	17	21	38	24	-6	- 6	1	2	3 .	20
	AHL Totals	, ji		74	17	22	39	32	-7.	6	1	. 2	3	20

AHL CAREER HIGHS

Games Played: 70 (2017-18) Goals: 17 (2017-18)

Assists: 21 (2017-18) **Points:** 38 (2017-18)

Penalty Minutes: 24 (2017-18) Plus/Minus: -1 (2016-17) Shots: 111 (2017-18)

OTHER PRO / AMATEUR STATS

			100		кед	ular Sea	ISON			100	Play	DTTS			
	Season	Team		Lge	GP	G	Α	Pts	PIM	+/-	GP	G	Α	Pts	PIM
	2013-14	Pardubice HC U20	100	Czech U20	31	15	13	. 58	56	3		-	-	71-1	-
	2013-14	Pardubice HC		Czech	4	0	0	0	0	0	- 12	_		-	1
	2014-15	Pardubice HC U20		Czech U20	· · · · 5,	5	5	7	38	0	-		- '		-55
Ŋ,	2014-15	Pardubice HC	2	Czech	40	5	7	12	12	-11	4	0 4	0	0 .	0
	2015-16	Red Deer Rebels	•	WHL*	61	18	36	54	18	5	. 17	3 .	10	13	2 .
	2016-17	Red Deer Rebels	1	WHL	59	30	55	85	34	. 3	7	. 4	8.	. 12.	6

CAREER HIGHLIGHTS / TRIVIA

- · Set a franchise record for power play goals scored by a rookie with 10 in 2017-18 (tied with Sami Niku)
- · Scored his first AHL goal, Nov. 19/17 vs. Laval
- · Tallied his first AHL point, an assist, in his AHL debut, April 7, 2017
- · Claimed a silver medal at the IIHF World U18 Championship with the Czech Republic in 2014
- · Named to the Czech World Junior roster three years in a row ('15, '16, '17)
- Led the HC Pardubice U18 team in scoring (28G, 22A) in 39 games (2012-13)

BORN April 9, 1997

PARDUBICE, CZECH REP.

HT 5'11" WT 188 S R

DRAFTED
WINNIPEG
4TH ROUND
108TH OVERALL
2015 NHL ENTRY DRAFT

ACQUIRED DRAFTED







BORN May 26, 1998 Waterloo, Ont. Can

HT 6'7" WT 237 S L

DRAFTED
WINNIPEG
1ST ROUND
18TH OVERALL
2016 NHL ENTRY DRAFT

ACQUIRED DRAFTED

OTHER PRO / AMATEUR STATS

*			Regi	ılar Season		Playoffs						
Season	Team	Lge	GP	G A	Pts PIM	+/-	GP	_ G	Α	Pts	PIM	
2014-15	Windsor Spitfires	OHL	59	.0 4	4 60	-25	·		=-		7-7	
2015-16	Windsor Spitfires	OHL	64	5 12	17 103	.7	- 5	1	0	1.	16	
2016-17	Windsor Spitfires	OHL	35	4 13	17 62	. 2	4-11	-	-		1,2%	
2017-18	Kitchener Rangers	OHL	61	15 27	42 111	6.*	19	4	- 12	16	50	

- Named the Kitchener Rangers' 2017-18 Best Offensive Defneceman and 2018 Co-Playoff MVP
- Participated in Canada's selection camp for the 2018 IIHF World Junior Championship
- · Won the 2017 Memorial Cup with Windsor (OHL), scoring two points (1G, 1A) in four games
- · Was selected to play in the 2016 CHL Top Prospects Game
- · Won OHL Gold Cup bronze medal in 2013-14 with Team Alliance
- · Won AHMMPL Championship in 2013-14
- · Was drafted in the first round, 12th overall by the Windsor Spitfires in the 2014 OHL Priority Selection Draft
- The Winnipeg Jets traded up from the 22nd overall to 18th overall to select Stanley in the 2016 NHL Entry Draft







BORN July 14, 1992 Winnipeg. Mb. Can

HT 6'3" WT 193 S L

DRAFTED
ATLANTA
7TH ROUND
199TH OVERALL
2010 NHL ENTRY DRAFT

ACQUIRED
DRAFTED
RE-SIGNED, 2018

AHL STATS

			Regular Season							Playo				
Season	Team		Lge	GP	G	Α	Pts	PIM	+/-	GP	G	. A .	Pts	PIM
2014-15	St. John's IceCaps		AHL .	, 6	. 0	1	1	. 11	-1	7		1.49		7-7
2015-16	Manitoba Moose		AHĹ • •	47	0	7	7	38	-6	·	12	-	15	_
2016-17	Manitoba Moose		AHL	72	5 🕶	15	20	47	6					1,20
2017-18	Manitoba Moose	1.0	AHL	70	9	18	27	44	28 •	7	0 '	. 1	1	16
									w.	. ***				
	AHL Totals			195	14	41 .	55	140	27	7	0	1	1	16

AHL CAREER HIGHS

 Games Played: 72 (2016-17)
 Penalty Minutes: 47 (2016-17)

 Goals: 9 (2017-18)
 Plus/Minus: +28 (2017-18)

 Assists: 18 (2017-18)
 Shots: 128 (2016-17)

OTHER PRO / AMATEUR STATS

		2.0	кеди	ııar 5ea	ISON			100	Play	DTTS			
Season	Team	Lge	GP	G	Α	Pts	PIM	+/-	GP	G	A	Pts	PIM
2008-09	Winnipeg South Blues	MJHL	53	4 . *	. 15	16	33	72	-		- 1	-	-;5
2009-10	Winnipeg South Blues	MJHL	56	6	25	31	63	J.E.	4	$^{100}~1~{\rm pc}$	1	5	2 .
2010-11	Des Moines Buccaneers	USHL*	58	5.	. 10	15	• 77-	-4	_	77	, - %	-	
2011-12	Colorado College	WCHA	26	0	3.	-3	14		100 ± 10	_	-		- '
2012-13	Colorado College	WCHA	42	. 2.	9	11	20	_	1.4 <u>7</u>		,¥	- 1	4.7
2013-14	Colorado College	NCHC	37	1	8	9	46	-			<u> </u>	** -	·
2014-15	Colorado College	NCHC	3/1	. 3	8.	11	ΠЭ	-17	17 <u>2</u>	_\$	·		_ '

CAREER HIGHLIGHTS / TRIVIA

- Recorded second-highest single-season plus/minus (+28) in Moose franchise history in 2017-18
- Scored his first AHL goal Nov. 3/16 with Manitoba vs. Cleveland
- · Made AHL debut with St. John's on March 25/15 at Portland
- · Named to the NCAA (WHCA) All-Academic and All-Tournament Teams in 2012-13 while playing with Colorado College
- Named Alternate Captain, with Colorado College in 2013-14, and then Captain in 2014-15
- MJHL All-Rookie Team in 2008-09

Points: 27 (2017-18)

- · Was the final draft pick of the Atlanta Thrashers before the team re-located to Winnipeg
- Brother, Paul, played NCAA hockey at the University of Western Michigan
- · Drafted third overall in the USHL Entry Draft in 2010 by the Des Moines Buccaneers







AHL STATS

•			Regu	lar Sea	son				Play	offs			
Season	Team	Lge	GP	G	Α	Pts	PIM	+/-	GP	G	. A .	Pts	PIM
2017-18	Manitoba Moose	AHL	, 6	. 1	1	5	. 2	.5	. 3.	0	1	1	. 0
	AHL Totals		6	1.	1	2	2	2	3	0	1	1	0.

AHL CAREER HIGHS

Penalty Minutes: 2 (2017-18)
Plus/Minus: +2 (2017-18)
Shots: 5 (2017-18)

Games Played: 6 (2017-18)

Goals: 1 (2017-18) Assists: 1 (2017-18) Points: 2 (2017-18)

BORN March 17, 1994 Forest Lake, Minn, USA

HT 6'0" WT 193 S L

DRAFTED WINNIPEG

5TH ROUND 129TH OVERALL 2014 NHL ENTRY DRAFT

ACQUIRED DRAFTED

OTHER PRO / AMATEUR STATS

100			Regu	ılar Se	ason				Play	offs		3 1	
Season	Team	Lge	GP	G	Α	Pts	PIM	+/	GP	G	· A	Pts	PIM
2012-13	Sioux Falls Stampede	USHL	62	32	28	60	60	30	. 10	1	. 3	4	•7.
2013-14	Sioux Falls Stampede	USHL	53	.22	29	51	43	19	.3	. 5	1	3	4
2014-15	Minnesota State U - Mankato	WCHA	. 37	9	19	28	21	17		112		-	, -1 ,
2015-16	Minnesota State U - Mankato	WCHA	41	14	11	25	43	7	-	: -	-		-56
2016-17	Minnesota State U - Mankato	WCHA	39	12	19	31	38	3	-	·** = ;	-	- 1	-
2017-18	Minnesota State U - Mankato	WCHA	40	22	- 21	43	53	18		Ψ.	5	-	

CAREER HIGHLIGHTS / TRIVIA

- Scored his first professional goal with Manitoba (AHL), March 31/18 vs. Toronto
- Made his professional debut with Manitoba (AHL), March 28/18 vs. Rockford
- Finalist for the Hobey Baker Award (NCAA Top Collegiate Player) in 2017-18
- Named the 2018 WCHA Player of the Year, selected for the WCHA First All-Star Team and named to the NCAA West First All-American Team
- · Named to the 2017 WCHA Second All-Star Team
- WCHA Champion in 2014-15 with Minnesota State Univ. (Mankato)
- Was named to the 2014-15 NCAA (WCHA) All-Rookie Team with 28 points (9G, 19A) in 28 games.
- Was selected for the 2013-14 USHL All-Star Game after scoring 51 points (226, 29A) in 51 games.
- Won a gold medal at the 2013 World Junior A Challenge Gold Medal with Team USA as an alternate captain.
- Was drafted in the fifth round, 61st overall, in the USHL Entry Draft by Sioux Falls
- · Legally changed his last name from Franklin to Suess, his mother's maiden name, in 2017







BORN May 27, 1994 Glenview, Ill, USA

HT 6'6" WT 233 S L

DRAFTED
WINNIPEG
7TH ROUND
192ND OVERALL
2014 NHL ENTRY DRAFT

ACQUIRED DRAFTED

AHL STATS

¥			Regu	lar Seas	on				Play	offs			
Season	Team	Lge	GP	G	Α	Pts	PIM	+/-	GP	G	. A A	Pts	PIM
2017-18	Manitoba Moose	AHL .	, 1	. 0	0	0	. 0	-l	0.	0	0.	0.	. 0 .
												11.	
	AHL Totals		1	0	0	0 4	0	-1	0	0	0	0	0

OTHER PRO / AMATEUR STATS

2.5		• "			negi	ııaı je	asuli			100	riayu	115			
Season	Team		5	Lge	GP.	G	Α.	Pts	PIM	+/-	GP	G	A	Pts	PIM
2012-13	Langley Rivermen		S. 9 -	BCHL	55	11	16	27	38	-	4	0	0 .	0 .	- 6
2013-14	Längley Rivermen			BCHL	54	29	20	49	30	- '	. 12	7	8	15	10 .
2014-15	U. of Wisconsin			Big-10	24	4	4.	8	. 50	-8	-		_	_	
2015-16	U. of Wisconsin			Big-10	25	2	.0	2	12	-8			-, '	-	1
2016-17	U. of Wisconsin		4	Big-10	• 27	. 6	. 2	8	8	-3	j\$ = ∫.			-,	
2017-18	U. of Wisconsin			Big-10	24	1.	3	. 4	4	-5	Ξ,		-	-	
2017-18	Jacksonville Icem	en .	1.00	ECHL	14	5	.5	7	11	-6	-	-27	-	支量	"

CAREER HIGHLIGHTS / TRIVIA

- Made his AHL debut with Manitoba, April 13/18 at Cleveland
- · Scored his first professional goal with Jacksonville, March 11/18 at South Carolina
- Made his professional debut with Jacksonville (ECHL), March 9/18 vs. Florida
- Was named to the Academic All-Big10 team in 2016-17
- Won Wisconsin's WHA-TV Jim Santulli 7th-Man Award with 8 points (6G, 2A) in 27 games in 2016-17
- Drafted in the 9th round, 177th overall by Rio Grande Valley Killer Bees of the NAHL Entry Draft







BORNFEBRUARY 12, 1994
FAIRBANKS, ALA, USA

HT 6'2" WT 212 S L

DRAFTEDUNDRAFTED

ACQUIRED Free Agent, 2018

				TA
- /1	uı.	5	1/1	
H			14	
,			, ,	

*			Regu	lar Season		PI	ayoffs			
Season	Team	Lge	GP	G A	Pts PIM	+/- (P G	Α	Pts	PIM
2017-18	Manitoba Moose	AHL	. 1	0 0	0 0	0	0 0	0.	0,	. 0
	AHL Totals		1	0 0	0 0	0	0 0	0	0	0

OTHER PRO / AMATEUR STATS

100				Regu	ııaı əea	15011				Playu	1115	•		
Season	Team	3	Lge	GP	G	Α	Pts	PIM-	+/-	GP	G	Α	Pts	PIM
2011-12	Fairbanks Ice Dogs	3.	, NAHL	54	4	10 ••	14	69	15	- 6	,. 1-	0	1	0
2012-13	Lincoln Stars		USHL	57	6	12	18	50	18 .	- 5	1	0	1	4
2013-14	U. of Alaska-Fairbanks		WCHA	33	1	5	6	14	-5	/ -	1-	-	11.5	
2015-16	U. of Alaska-Fairbanks		WCHA	34.	5	4	9	36	-9				1	
2016-17	U. of Alaska-Fairbanks		WCHA	. 30	. 3	9	12	35	-1	-		12.	-	
2017-18	U. of Alaska-Fairbanks		WCHA	. 36	9	11	20	20	- 13	= 1		- 1 - 1		,-
2017-18	Jacksonville Icemen		ECHL	8	3	4	. 7	4	3	-	45	-	s 📆	'

CAREER HIGHLIGHTS / TRIVIA

- Made his AHL debut with Manitoba, April 6/18 vs. Bakersfield
- Scored his first professional goal with Jacksonville (ECHL), March 15/18 at Atlanta
- Made his professional debut with Jacksonville (ECHL), March 9/18 vs. Flordia
- · Named to the 2015-16 NCAA (WCHA) All-Academic Team
- Selected for the 2012-13 USHL/NHL Top Prospects Game
- · Was named Captain at University of Alaska-Fairbanks in 2017-18
- · Missed 2014-15 NCAA season while beating Ewing's Sarcoma, a form of bone cancer
- Was selected in the 13th round, 188th overall in the 2011 USHL Entry Draft by Lincoln



TEAM HISTORY





ALL TIME RECORDS

												
		1				REC	ORD BY	SEAS	ON			
SEASON	GP	W	L	OTL	T/SOL	PTS	PCT	GF	GA	PIM	DIV. FINISH	PLAYOFF RESULT
1996-97	. 85	.32	40		10	74 -	0.451	. 262	300	1946	5th Midwest	DNQ
1997-98	82	. 39	36 😴	· '	.7	85.	0.518	269	254	2017	4th Midwest	Lost Conf QF
1998-99	- 82	47	21	12	14	108	0.659	269	236	1922	2nd Midwest	Lost Conf SF
1999-00	82	37	31	1	. 14	88	0.537	227	237	2058	5th West	Lost Conf QF
2000-01	82	39	31	3	9	90	0.549	555	530	1771	3rd West	Lost Conf Final
2001-02	80	39	33	4	4	86	0.538	270	260	1921	4th Canadian	Lost Conf QF
2002-03	. 80	. 37	33	2	. 8	84	0.525	559	558	1405	2nd Canadian	Lost Conf SF
2003-04	80	. 32	.35	2	111 .	77	0.481	214	535	1394	6th North	DNQ
2004-05	80	44	26	3	7 -	. 98	0.613	243	210	1799	3rd North	Lost Conf Final
2005-06	80	44	24	7	5	100	0.625	243	217	1910	3rd North	Lost Conf SF
2006-07	80	. 45	23	7	. 5	102	0.638	535	201	1489	1st North	Lost Conf SF
2007-08	80	46	27	3	4	99	0.619	236	197	1371	3rd North	Lost Conf QF
2008-09	80	50	23	1	6	107	0.669	239	188	1377	lst North	Lost Calder Cup
2009-10	80	40	33	5	2	87	0.544	204	535	1509	4th North	Lost Conf QF
2010-11	80	43	30	1	6	93	0.581	550	210	1102	3rd North	Lost Conf SF
2011-12*	76	43	25	- 5	3 .	94	0.618	240	216	1047	1st Atlantic	Lost Conf Final
2012-13*	76	35	36	3	5	72	0.474	195	237	1241	5th Atlantic	DNQ
2013-14*	× 76	46	23	. 5	5	99	0.651	258	207	1318	2nd Atlantic	Lost Calder Cup
2014-15*	76	32	33	9	. 2	75	0.493	183	235	1215	5th Atlantic	DNQ
2015-16	76	26	41	4	5	61	0.401	180	250	1077	7th Central	DNQ
2016-17	76	29	37	5	5	68	0.447	197	242	1113	7th Central	DNQ
2017-18	76	42	26	4	4 .	92	0.605	253	198	1120	3rd Central	Lost Conf SF
AHL TOTAL	. 1332	670	508	67	. 87	1494	0.561	3836	3760	23408		
TOTAL	1742	864	667	70	141	1939	0.557	5085	5017	33,122	Maria 🛶 🗀	

	1	100	100	1.5												
6	HC	OME REC	CORD	BY SE	ASON					and Ri	OAD REC	ORD	BY SE	ASON		
SEASON	GP	W	L	OTL	T/SOL	PTS	PCT	20	SEASON	GP	W	L	OTL:	T/SOL	PTS	PCT
1996-97	41	19	19	- 45	3	41	0.500		1996-97	41	13	21	· -	• 7	. 33	0.402
1997-98	. 41	. 21	16	12	-4	46	0.561		1997-98	41	18	20		3	39	0.476
1998-99	41	- 24	11	-7	6	54	0.659	X.7	1998-99	41	23	10	· - ·	8	54	0.659
1999-00	41	55	9	- .	10	54	0.659		1999-00 .	41	15	55	-1,4	4	34	0.415
2000-01	41	22	16	0	3	47	0.573		2000-01	41	17	15	3 .	6	43	0.524
2001-02	40	20	16	. 5	2	44	0.550		2001-02	40	19	17	2	. 2	42	0.525
2002-03	40	22	14	.0	4	48	0.600		2002-03	40	. 15	19.	2	4	36	0.450
2003-04	40-	18	15	Ö	7.	43	0.538		2003-04	40	14	20	. 5	4	34	0.425
2004-05	40 '	22	14	1	3	48	0.600		2004-05	40	.55	12	. 2 .	4	50	0.625
2005-06	40	24	12	. 5	5	52	0.650		2005-06	40	20	12	. 5	3	48	0.600
2006-07	40	25 🔅	10	3	5	55	0.688		2006-07	. 40	20	13	4	3	47	0.588
2007-08	40	23	13	. 1	3	50	0.625		2007-08	. 40	23	14	2	1	49	0.613
2008-09	40	25	13	Ò	5	52	0.650		2008-09	40	25	10	1	4	55	0.688
2009-10	40	55	14	-, -,3	1	48	0.600		2009-10	40	18	19	5	1	39	0.487
2010-11	40	23	15	. 1	1	48	0.600		2010-11	40	50	15	0	- 5	45	0.563
2011-12*	38	20	15	3	0	. 43	0.566		2011-12*	38	23	10	. 2	3	- 51	0.671
2012-13*	38	13	19	3	3 .	32	0.421	3.0	2012-13*	38	19	17	0	2	40	0.526
2013-14*	38	23	10	2	. 3	51	0.671		2013-14*	38	23	13	. 0	5 .	48	0.632
2014-15*	38	18	15	. 5	0,	41	0.539		2014-15*	38	14	18	4.	2	34	0.566
2015-16	38	16	17	. 2	3	37	0.487		, 2015-16	38	10	24	2.	5	24	0.316
2016-17	38	15	17	3	3	36	0.474		2016-17	38	14	50.	. 5	5	32	0.421
2017-18	38	17	17	5	5	38	0.500		2017-18	- 38	25	9	2	5	- 54	0.711
AHL TOTAL	628	331	231	28	38	728	0.580		AHL TOTAL	628	310	244	30	44	694	0.553
TOTAL	833	439	302	28	64	970	0.582		TOTAL	833	396 🐣	332	. 33	72	897	0.538

^{* -} Statistics accumulated while playing as the St. John's IceCaps

ALL TIME RECORDS

		RECORD B	Y GENE	RAL M	ANAGER					
GENERAL MANAGER	SEASON		GP	- 1	V	L	OTL	T/SOL	PTS	PCT
Jean Perron	1996-97		. 50	, 1	6	26	0	8	40	0.400
Randy Carlyle	1997-02		408	5	01 .1	52	7	. 48	457	0.560
Craig Heisinger	2002-11, 2011-15*, 2	015-present	1252	6	31 4	174	63	83	1408	0.562
	1 M W 4				er ge					
	Salah Kalendari	RECOR	Ď BY HE	AD CO	ACH				40	A. 194
COACH	SEASON		GP.	J	V	L	OTL	T/SOL	PTS	PCT
Jean Perron	1996-97	1.5	50	., l	6	26 🕶	0.	8	40	0.400
Stan Smyl	2001-04		240	10	08	01	8	~ 23	247	0.515
Randy Carlyle	1997-01, 2004-05	1.2	440	2	22	59	. 6	53	503	0.572
Alain Vigneault	2005-06		. 80	- 4	4	24	7,	5	100	0.625
Scott Arniel	2006-10	the second	320	- 18	31 1	06	16	17	395	0.617
Claude Noel	2010-11		80	Ц	3	30	-1 -	6	93	0.581
Keith McCambridge	2011-15*, 2015-16		380	- 1	79 . 1	58	23	20	401	0.528
Pascal Vincent	2016-present		152	9 % 7	1	62	9	9	160	0.526
and the second						$A_{i}^{(i)}$			i i	
	100	RECORD	BY TEA	M CAI	PTAIN					1 1 1 1 1 1 1 1 1 1 1 1 1 1 1 1 1 1 1
TEAM CAPTAIN	SEASON		GP	1	V	L	OTL	T/SOL	PTS	PCT
Brian Chapman	2001-03		160	. 7	6	36	6	12	170	0.531
Dallas Eakins	2003-04		80	§ 8	2	35	2	. 11	. 77	0.481
Mike Keane	2005-10		400	. 2:	25 .1	30	23	. 22	495	0.619
Nolan Baumgartner	2004-05, 2010-11	46.0	160	, 8	7 .	56	4 . 4.	13	191	0.597
Jason Jaffray	2011-15*	10 mg	304	19	53 •]	17	19	15	340	0.559
John Albert	2015-16		76	y a	6	41	4	. 5	61	0.401
Patrice Cormier	2016-18	Jan See	152	. 7	1	62	14.2 14.9	. 9 .	160	0.526

SPECIAL TEAMS RECORDS

				1.14		1100				4-4-4				_		_	<u> </u>	_			•					_
						номе	:		r Ayrik	PO	WEF	PL.		Y SI ROAI	ASOI	N		• 1			o. O	/era	1			
è	SEASON		ADV	9.	PPGF		PCT%		RANK	. 1	١D٧		PPGF		PCT%		RANK	. ,	ADV		PPGF		PCT%	. 1	RANK	÷,
	1996-97	1	215		41	- 100	19.1		9/19	- I	184	5.,,,	29		15.8	9	9/19		399		70	3.	17.5		8/19	- 12,
	1997-98		235		43		18.3		8/18	1	211		30		14.2		14/18		446	£.	73		16.4	10	13/18	
	1998-99	20	217		45	1	20.7		3/16	4.0	222	40	39		17.6		6/16		439		84		19.1		3/16	
	1999-00		503		33		16.3		5/13	. 6	234		32		13.7		8/13		437		65		14.9	٠.,	7/13	•
	2000-01		191		31-		16.2		9/11	1	211		-31		14.7		7/11		402		62 💸		15.4		8/11	
	2001-02		217		41		18.9		10/27.	:	192		26		13.5		22/27		409		67		16.4		14/27	
	2002-03		555		37		16.7		14/28	1. 1	225	1.3	38		16.9		12/28		447		75		16.8		14/28	
	2003-04		225		28		12.4		24/28		204		33		16.2	1	7/28	A.	429		61		14.2	- /	18/28	
	2004-05		203		37		18.2		7/28		202		36		17.8		3/28		405		73		18.0		5/28	
	2005-06		251		44	4	17.5		16/27	1 1	267		45		16.9		15/27		518	٠.	89	2.0	17,2		16/27	
	2006-07	4	558		40	- 2	17.5		13/27		245		36		14.7		21/27		473		76		16.1		18/27	
	2007-08	.7	186		34		18.3		9/29	í	202		35		17.3		13/29		388		69		17.8		11/29	
	2008-09		182		25		13.7	7.	26/29	í	201		38		18.9		9/29		383		63		16.4		15/29	
	2009-10		169		-21.		12.4		28/29		181		29		16.0		17/29		350		50		14.3		27/29	
	2010-11		505		38 -		18.8		13/30	10	172		17		9.9		30/30		374	1	55		14.7		26/30	
	2011-12*		186		-36		19.4		10/30		169		37	. **	21.9		3/30		355		73		20.6		3/30	*
	2012-13*		183		29	178	15.8		21/30	• •]	199		34		17.1		12/30	54 ₂₄	385		63		16.5		18/30	
	2013-14*		180		29		16.1		23/30		505		40		19.8		8/30	42	385		69		18.1		13/30	
	2014-15*		133		19		14.3		53/30		165		29		17.6	**	13/30		298		48		16.1		19/30	
	2015-16		142		31		21.8		5/30		151		19		12.6		26/30		293		50		17.1		12/30	
	2016-17		151		29		19.2		13/304		157	47	29		18.5		10/30		308		58		18.8		13/30	
	2017-18		163		34		20.9		3/30		149		31		20.8		3/30		312		65		20.8		2/30	

^{* -} Statistics accumulated while playing as the St. John's IceCaps



PENALTY KILL BY SEASON

			HON	ИE		RO	DAD		Over	rall
	SEASON	ADV	PPGA	PCT% RAN	K ADV	PPGA	PCT%	RANK	ADV PPGA	PCT% RANK
	1996-97	195	38	80.5 18/19	192	32	83.3	8/19	387 70	81.9 12/19
	1997-98	215	34	84.2 8/18	210	36	82.9	8/18	425 70	83.5 8/18
	1998-99	190	36	81.1 13/10	199	34	82.9	5/16	389 70	82.0 10/16
	1999-00	201	26	87.1 5/13	234	•41	82.5	10/13	435 67	84.6 7/13
	2000-01	196	28	85.7 6/11	535	37	84.1	4/11	428 65	84.8 5/11
	2001-05	200	38	81.0 26/2	7 193	32	83.4	14/27	393 70	82.2 20/27
٠	2002-03	180	31	82.8 21/28	3 508	. 41	80.3	23/28	388 72	81.4 23/28
	2003-04	170	26	84.7 19/28	3 186	. 36	80.6	25/28	356 62	82.6 23/28
	2004-05	171	27	84.2 20/2	3 214	35	83.6	14/28	385 62	83.9 18/28
	2005-06	555	38	82.9 14/2	7 260	38	85.4	2/27	482 76	84.2 6/27
	2006-07	194	16	91.8 1/27	212	26	87.7	2/27	406 42	89.7 1/27
	2007-08	181	55	87.7 3/29	191	39	79.6	26/29	372 61	83.6 14/29
	2008-09	177	24	86.4 6/29	198	30	84.8	6/29	375 54	85.6 4/29
	2009-10 🍦	169	28	83.4 18/2	192	34	82.3	12/29	361 62	82.8 14/29
	2010-11	158	25	84.2 11/30	175	23	86.9	2/30	333 48	85.6 2/30
	2011-12*	143	. 32	77.6 29/3	171	22	87.1	2/30	314 54	82.8 13/30
į,	2012-13*	162	34	79.0 29/3		31	81.8		332 65	80.4 27/30
	2013-14*	160	26	83.8 15/3		29	83.3	and the second second	334 55	83.5 9/30
	2014-15*	145	- 21	85.5 10/3		39	72.3		286 60	79.0 29/30
	2015-16	146	32	78.1 30/3		29	81.8		305 61	80.0 27/30
•	2016-17	154	33	78.6 26/3		42			308 75	77.2 29/30
è	2017-18	165	30	81.8 22/3	178`	58	84.3	9/30	343 58	83.1 15/30
						A Committee of the Comm				

SHORTHANDED GOALS FOR/AGAINST BY SEASON

				SHURTHA	INDED GUAL	S FUR/AG	AINSI	BY SEASON		e.		
SEAS	SON	130	GP		SHGF		RANK	and the second	SHGA	1	RANK	
1996	-97	- 18 P	82		10	7.	11/19		10	A	6/19	4.
1997	-98		82		. 5	100 miles	17/18		8 😁		6/18	
1998	-99		. 82		4 🐪		16/16		5		2/16	100
1999	-00		. 82		4		13/13		5		1/13	
2000	-01		82		13		4/11		. 8 .		4/11	
:2001	-02		80		16		4/27		13	100	23/27	
2002	-03		80		12		12/28		- 11		11/28	
2003	-04		80		9		13/28		. 12		55/58	
2004	-05	100	80		4		26/28		8		13/28	
2005	-06	4.5	. 80		13	30 Sec. 1	12/27		14		19/27	
2006	-07		80		6		25/27		13	e e e	15/27	1
2007	-08	- 1988 - 1988	80		8		20/29	and the second	10		16/29	
2008	-09		80		.9 🛂		14/29		5		2/29	
5008		**	80	4.00	6	100	55/59		7		11/29	
2010			80		9		13/30		6		4/30	V 1
2011-	12*		76		9		8/30		8 🚜		16/30	
5015	-13*	* *	76		9		8/30		10	100	21/30	
2013	-14*		76	185 g	11		4/30		16		29/30	30
2014	-15*		76.		8		8/30	4.0	4		2/30	
2015	-16		, 76		6		23/30		8		11/30	
2016	-17		76		6 :		26/30		9		50/30	
2017-	18	4.7	76	100	10		9/30		12		28/30	

^{* -} Statistics accumulated while playing as the St. John's TceCans

SINGLE-SEASON TEAM RECORDS

	SINGLE-SEASON II	EAIVI RECURDS	
	TOTAL	HOME	AWAY
Most wins:	50 (2008-09)	25 (2006-07 & 08-09)	25 (08-09 & 17-18)
Most points:	108 (1998-99)	55 (2006-07)	55 (2008-09)
Most losses:	41 (2015-16)	19 (1996-97 & 12-13)	24 (2015-16)
Most ties:	11 (2003-04)	7 (2003-04)	4 (02-03 & 03-04)
Most overtime losses:	9 (2014-15)*	.5 (2014-15)*	5 (2005-06)
Most shootout losses:	14 (1998-99 & 99-00)	10 (1999-00)	8 (1998-99)
Most shutouts:	8 (2005-06 & 06-07)		
Most goals:	270 (2001-02)	149 (1997-98)	133 (2017-18)
Most goals against:	300 (1996-97)	144 (1996-96)	156 (1996-96)
Most penalty minutes:	2058 (1999-00)		
Most power play goals:	89 (2005-06)	45 (1998-99)	45 (2005-06)
Most power play goals against:	76 (2005-06)	38 (three times)	42 (2016-17)
Most shorthanded goals:	16 (2001-02)		
Most shorthanded goals against:	16 (2014-15)*	and the second second	
Fewest wins:	26 (2015-16)	13 (2012-13)*	10 (2015-16)
Fewest points:	61 (2015-16)	32 (2012-13)*	24 (2015-16)
Fewest losses:	21 (1998-99)	9 (1999-00)	9 (2017-18)
Fewest overtime losses:	1 (2008-09 & 10-11)	0 (five times)	O (three times)
Fewest shootout losses:	2 (2009-10 & 14-15*)	0 (2011-12 & 14-15)*	1 (2007-08 & 09-10)
Fewest shutouts:	1 (1996-97)		
Fewest goals:	180 (2015-16)	88 (2014-15)*	78 (2015-16)
Fewest goals against:	188 (2008-09)	90 (2008-09)	88 (2017-18)
Fewest penalty minutes:	1047 (2011-12)*		
Fewest power play goals:	48 (2014-15)*	19 (2014-15)*	17 (2010-11)
Fewest power play goals against:	42 (2006-07)	16 (2006-07)	22 (2011-12)*
Fewest shorthanded goals:	4 (three times)		
Fewest shorthanded goals against:	4 (2014-15)*		
Best power play percentage:	20.8% (2017-18)	21.8% (2015-16)	21.9% (2011-12)
Best penalty kill percentage:	89.7% (2006-07)	91.8% (2006-07)	87.7% (2006-07)
* - Statistics accumulated while playing as	the St. John's IceCans		

^{* -} Statistics accumulated while playing as the St. John's IceCaps



SINGLE-GAME TEAM RECORDS

Most decisive win:

Most decisive shutout win:

Most decisive loss:

Most decisive shutout loss:

Most goals:

Most goals at home:

Most goals on road:

Most goals, both teams:

Most goals against:

Most goals against at home:

Most goals against on road:

Most penalty minutes:

Most penalty minutes, opponent:

Most penalty minutes, both teams:

Most power play goals:

Most power play goals against:

Most shots on goal:

Most shots on goal at home:

Most shots on goal on road:

Most shots on goal, both teams:

Most shots against:

Most shots against at home:

Most shots against on road:

Fewest penalty minutes:

Fewest penalty, minutes, opponent:

Fewest penalty minutes, both teams:

Fewest shots on goal:

Fewest shots on goal at home:

Fewest shots on goal on road:

Fewest shots on goal, both teams:

Fewest shots against:

Fewest shots against at home:

Fewest shots against on road:

7 goals - seven times, last 11/28/2017 at Rockford, 8-1W

7 goals - twice, last 5/17/1999 vs. Las Vegas, 7-0W

9 goals - 12/6/2015 @ Toronto, 0-9L

9 goals - 12/6/2015 @ Toronto, 0-9L

10 - 12/27/2000 vs. Detroit, 10-3W

10 - 12/27/2000 vs. Detroit 10-3W

8 - twice, last 11/28/2017 at Rockford, 8-1W

15 - twice, last 4/4/2014 vs. Springfield, 7-8 OTL*

9 - twice, last 12/6/2015 @ Toronto, 0-9L

8 - twice, last 1/25/2003 vs. Hamilton, 5-8L

9 - twice, last 12/6/2015 @ Toronto, 0-9L

113 - 12/4/1996 vs. Orlando, 3-7L

109 - 12/20/1998 vs. Las Vegas, 4-2W

221 - 12/20/1998 vs. Las Vegas, 4-2W.

5 - 1/31/2014 vs. Portland, 7-4W*

5 - 12/14/2005 vs. Syracuse, 4-7L

52 - twice, last 12/29/2000 vs. Kansas City, 5-4W

52 - twice, last 12/29/2000 vs. Kansas City, 5-4W

50 - 2/2/2018 at Rockford, 4-30TW

92 - 11/27/1996 vs. Houston, 2-3L (HOU: 49 - MTB: 43)

54 - twice, last 4/4/2004 vs. St. John's, 5-5T

54 - twice, last 4/4/2004 vs. St. John's, 5-5T

53 - 11/15/2005 at Grand Rapids, 4-5 SOL

O - three times, last 3/6/2015 vs. Albany, 2-1 OTW*

0 - 12/12/2015 vs. Milwaukee 3-2 W

2 - three times, last 3/6/2015 vs. Albany, 2-1 0TW*

12 - five times, last 12/10/2006 vs. Peoria, 3-0W

12 - three times, last 12/10/2006 vs. Peoria, 3-0W

12 - twice, last 4/14/2001 at Kansas City, 5-4W

31 - 3/9/2008 at Hamilton, 3-1W (MTB: 17 - HAM: 14)

9 - 3/6/2004 vs. Syracuse, 0-1L

9 - 3/6/2004 vs. Syracuse, 0-1L

13 - 4/12/2018 at Cleveland, 4-0W

^{* -} Statistics accumulated while playing as the St. John's IceCaps

SINGLE-PERIOD TEAM RECORDS

Fastest opening goal for: 0:11 - Michael Grabner @ Toronto 2/17/2010

Fastest opening goal for at home: 0:12 - Eric O'Dell, vs. Toronto 1/12/13*

Fastest opening goal against: 0:10 - Tim Bergland @ Chicago 11/23/1996

Fastest opening goal against at home: 0:16 - AI Conroy vs. Houston 2/7/1999

Fastest two opening goals for: 1:22 - Doug Doull (0:38) & Corey Spring (1:22) @ Kansas City , 12/08/09

Fastest two opening goals against: 1:16 - Alan Letang (0:28) & Dave Roberts (1:16) vs. Michigan, 04/09/99

Fastest goal from start of period: 0:07 Curt Bowen in 2nd period vs. Utah 3/21/1999

Fastest goal against from start of period: 0:05 Nikita Filatov in 2nd period vs. Syracuse 11/8/2008

Fastest two goals for: 0:07 - Twice, most recently Jason Jaffray (0:43) & Lee Goren (0:50), 1st period vs. Omaha,

2/14/200

Fastest two goals against: 0:03 Pontus Aberg (19:27) & Zac Larraza (19:30) in 3rd period @ Milwaukee 12/19/2015

Fastest two goals both teams: 0:07 Bob Nordella (5:59) & Pat Kavanaugh (6:06) in 1st period vs. Chicago 1/23/2002

Fastest three goals both teams: 0:41 Martin Lojek - Rochester (11:23); Greg Jacina - Rochester (11:35); Brad Moran - Manitoba

(12:04) in 3rd period 2/23/2007

Fastest overtime goal: 0:18 Scott Thomas @ Houston 11/3/2000

Fastest overtime goal against: 0:08 Mike Ribeiro vs. Milwaukee 3/4/17

Fastest two shorthanded goals for: 0:49 Russ Romaniuk (4:58) & Randy Gilhen (5:47) in 3rd period vs. Quebec 12/10/1996

Most goals: 6 - Four times, most recently 2nd period vs. Cleveland 4/15/2006, 8-1 W

Most goals against 6 - 3rd period @ Houston 3/13/2011, 6-3L

Most shots on goal: 25 - 1st period vs. Cleveland 12/31/2004, 5-2L

Most shots on goal at home: 25 - 1st period vs. Cleveland 12/31/2004, 5-2L

Most shots on goal on road: 25 - 3rd period @ Las Vegas 10/6/1996, 5-3L

Most shots against: 27 - 2nd period vs. Chicago 12/19/1999, 2-1W

Most shots against at home: 27 - 2nd period vs. Chicago 12/19/1999, 2-1W

Most shots against on road: 24 - 1st period @ Chicago 12/17/1999, 6-5 SOL

Most power play goals: 3 - Seven times, most recently 1st period @ Hartford 1/3/2015, 7-3W*

Most power play goals against; 3 - Twice, most recently 1st period @ Chicago 10/24/2006, 7-4W

Fewest shots on goal: 0 - Three times, most recently 3rd period @ Chicago 3/13/2005, 5-2L

Fewest shots on goal at home: 1 - five times, most recently 3rd period vs. Manchester 12/16/2008, 4-2 W

Fewest shots on goal on road: 0 - Three times, most recently 3rd period @ Chicago 3/13/2005, 5-2L

Fewest shots against: 1 - Twice, most recently 2nd period vs. St. John's 2/16/2002, 4-3W

Fewest shots against at home: 1 - Twice, most recently 2nd period vs. St. John's 2/16/2002, 4-3W

Fewest shots against on road: 2 - Seven times, most recently 1st period @ Toronto 3/8/2008, 3-0W

^{* -} Statistics accumulated while playing as the St. John's IceCaps



INDIVIDUAL RECORDS

Most games played (season): 82 - Nine players tied

Most goals (season): 45 - Scott Thomas (1998-99)

Most assists (season): 67 - Bill Bowler (1998-99)

Most points (season): 93 - Bill Bowler (1998-99)

Most penalty minutes (season): 285 - Wade Brookbank (2004-05)

Most power plays goals (season): 16 - Three players tied, most recently Jason Jaffray (2006-07)

Most shorthanded goals (season): 6 - John Albert (2013-14)*

Most game-winning goals (season): 9 - Jason Jaffray (2006-07)

Most shots on goal (season): 288 - Greg Pankewicz (1997-98)

Best plus/minus (season): +29 - Ben Chiarot (2013-14)*

Most multi-point games (season): 27 - Bill Bowler (1998-99)

Most goals (game): 4 - Four players tied, most recently Jason Jaffray @ Chicago 10/24/2006

Most goals against (game): 4 - two players tied, most recently Jack Skille vs. Springfield 4/4/14*

Most assists (game): 5 - Brett Hauer vs. Orlando 1/22/2000

Most points (game): 6 - Greg Pankewicz (4G, 2A) vs. Milwaukee 4/9/1997

Most power play goals (game): 2 - 29 times, most recently Dan DeSalvo @ Texas 1/24/17

Most shots on goal (game): 10 - ten times, most recently John Albert vs. Toronto 2/6/16

Most penalties (game): 8 - Jason Shmyr vs. Las Vegas (4 minors, 1 major, 3 misconducts) 12/20/1998

Most penalty minutes (game): 44- Jason MacDonald @ Kansas City (2 minors, 4 misconducts) 12/31/1998

Best plus/minus (game): +6 - Chris Kontos, Scott McCrory & Greg Pankewicz @ Milwaukee 4/9/1997

Most goals (period): 3 - Five times, most recently Jozef Balej in 2nd period vs. Rochester 12/2/2005

Most assists (period): 4 - Brian Chapman in 1st period vs. Kansas City 3/4/2000

Most points (period): 4-Three times, most recently Andrew Gordon (2G, 2A) in 2nd period @ Portland 2/18/2014*

^{* -} Statistics accumulated while playing as the St. John's IceCaps

1996-97 SEASON SUMMARY (IHL)

Det. 4								S	CHE	DUL	E ANI) RE	SULTS					¥				
2 Oct. 5		#	DATE	OPPONENT	SC	. 1	RES	RECOR	D	SOG	4	#	DATE		OPPONENT		SC	RES	R	ECORD .	SOG	
3 Oct. 6	_	1 .	Oct. 4	@ Milwaukee	3-4	- 1	SOL	0-0-1	11	27-25	_	42	Jan. 12		San Antonio	7	3-5	L,		15-22-5	. 40-25	
4 Oct. 8 @Utah 1-4 L 1-2-1 26:66 45 Jan. 24 Las Vegas 5-6 SDL 15:237 5 Oct. 11 Las Vegas 0-1 L 1-3-1 24:33 46 Jan. 25 @Milwaukee 2-3 SDL 15:238 5 Oct. 12 Chicago 3-1 W 2-3-1 26:31 47 Jan. 28 @Las Vegas 3-2 W* 16:23-8 5 Oct. 20 Oct. 18 Oct. 20 Oct		2	Oct. 5	@ Las Vegas	3-5		L	0-1-1		48-31		. 43	Jan. 17		@ Quebec		4-5	SOL		15-22-6	20-38	l
4 Oct. 8 @Utah 1-4 L 1-2-1 26-66 45 Jan. 24 Las Vegas 6-6 SDL 15-237 5 Oct. 11 Las Vegas 0-1 L 13-1 24-33 46 Jan. 24 Milwaukee 2-3 SDL 15-238 5 6 Oct. 12 Chicago 3-1 W 2-3-1 26-31 47 Jan. 28 @Las Vegas 3-2 W* 18-23-8 7 Oct. 18 Quebec 1-5 L 24-1 38-33 48 Jan. 29 @Las Vegas 3-2 W* 18-23-8 5 0ct. 20 Quebec 1-5 L 24-1 38-33 48 Jan. 29 @Las Vegas 3-2 W* 18-23-8 5 0ct. 20 Quebec 3-6 L 25-1 27-29 49 Jan. 31 @Quebec 3-6 L 16-25-8 6 0ct. 22 Quebec 3-6 L 25-1 27-29 49 Jan. 31 @Quebec 3-6 L 16-25-8 6 0ct. 22 @Indianapolis 2-4 L 2-6-2 25-2 24-42 50 Feb. 1 @Michigan 0-1 L 18-26-9 10 Oct. 24 @Indianapolis 2-4 L 2-6-2 25-41 15 Feb. 5 Feb. 1 @Michigan 0-1 L 18-26-9 11 Oct. 26 Kansas City 4-2 W 3-6-2 27-30 52 Feb. 7 Houston 4-3 W 17-26-9 12 Oct. 27 Chicago 2-3 L 37-2 31-35 53 Feb. 3 Feb. 3 Houston 4-3 W 17-26-9 13 Oct. 30 Milwaukee 4-5 L 3-8-2 36-23 54 Feb. 11 @Quebec 3-7 L 18-27-9 14 Nov. 2 Milwaukee 3-5 L 3-9-2 46-25 55 Feb. 14 Kansas City 4-2 W 19-27-9 15 Nov. 3 Phoenix 5-1 W 49-2 27-32 55 Feb. 14 Kansas City 4-2 W 19-27-9 15 Nov. 10 @Long Beach 4-3 W* 5-9-2 18-48 57 Feb. 2 Cleveland 6-4 W 20-27-9 18 Nov. 10 Quebec 3-2 W* 7-9-2 13-8 59 Feb. 2 Cleveland 6-4 W 20-27-9 18 Nov. 15 Michigan 1-2 L 7-10-3 33-35 61 Mar. 4 Milwaukee 7-1 W 22-27-9 18 Nov. 15 Michigan 1-2 L 7-10-3 33-35 61 Mar. 4 Milwaukee 7-1 W 22-27-9 19 Nov. 15 Michigan 1-2 L 7-10-3 33-35 61 Mar. 4 Milwaukee 7-1 W 22-27-9 19 Nov. 15 Michigan 1-2 L 7-10-3 33-35 61 Mar. 8 Las Vegas 4-2 W 22-27-9 19 Nov. 21 Chicago 7-2 W 8-10-3 35-31 62 Mar. 4 Milwaukee 7-1 W 22-27-9 19 Nov. 21 Chicago 7-2 W 8-10-3 35-31 62 Mar. 4 Milwaukee 7-1 W 22-27-9 19 Nov. 21 Chicago 7-2 W 8-10-3 35-31 62 Mar. 4 Milwaukee 7-1 W 22-27-9 19 Nov. 21 Chicago 7-2 W 8-10-3 35-31 62 Mar. 5 Michigan 1-2 L 25-28-9 3 30 Mar. 8 Las Vegas 4-2 W 22-29-9 19 19 Nov. 21 Chicago 7-2 W 8-10-3 35-31 62 Mar. 5 Mar. 4 Milwaukee 7-1 W 22-28-9 19 19 Nov. 21 Chicago 7-2 W 8-10-3 35-31 62 Mar. 5 Michigan 1-2 L 25-28-9 3 30 Mar. 8 Las Vegas 4-2 W 22-29-9 19 19 10-10-10 Milwaukee 3-4 W 22-29-9 19 10-10-10 Milwaukee 3-4 W 2		3 👉	Oct. 6	@ Long Beach	5-3		Ŵ	1-1-1		21-29	100	44	Jan. 18		@ Chicago -		3-5	L · "		15-23-6	40-40	١.
B	4	4	Oct. 8		1-4		42	1-2-1	40	26-26		45	Jan. 24		Las Vegas		5-6	SOL		15-23-7	37-31	
6 Oct. 12 Chicago 3-1 W 2-3-1 26-31 47 Jan. 28 Blas Vegas 3-2 W* 18-23-8 3 7 Oct. 18 Quebec 1-5 L 2-4-1 38-33 48 Jan. 29 @Kansas City 1-6 L 18-24-8 2 8 Oct. 20 Quebec 3-6 L 2-5-1 27-29 48 Jan. 29 @Kansas City 1-6 L 18-24-8 2 9 Oct. 23 @Milwaukee 3-4 SOL 2-5-2 24-42 50 Feb. 1 @Quebec 3-6 L 18-25-8 2 10 Oct. 24 @Indianapolis 2-4 L 2-6-2 25-41 51 Feb. 5 Houston 4-5 SOL 18-26-8 2 11 Oct. 24 @Indianapolis 2-4 L 2-6-2 27-30 52 Feb. 7 Houston 4-3 W* 17-26-9 3 12 Oct. 27 Chicago 2-3 L 3-7-2 31-35 53 Feb. 9 Milwaukee 7-1 W 18-26-9 3 13 Oct. 30 Milwaukee 4-5 L 3-8-2 36-2 3-54 Feb. 11 @Quebec 3-7 L 18-27-9 2 14 Nov. 2 Milwaukee 4-5 L 3-8-2 46-25 55 Feb. 14 Kansas City 4-2 W 19-27-9 3 15 Nov. 3 Phoenix 5-1 W 4-9-2 27-32 56 Feb. 21 Cleveland 6-4 W 20-27-9 3 16 Nov. 9 Long Beach 4-3 W* 5-9-2 18-48 57 Feb. 22 Cleveland 6-4 W 20-27-9 3 17 Nov. 10 @Long Beach 4-2 W 6-9-2 27-44 58 Feb. 25 @Indianapolis 4-3 W* 21-27-9 2 18 Nov. 13 Quebec 3-2 W* 7-9-2 21-38 59 Feb. 28 @Indianapolis 4-3 W* 22-27-9 3 19 Nov. 15 Michigan 1-2 L 7-10-3 33-35 61 Mar. 4 Michigan 5-2 W 22-27-9 3 20 Nov. 26 Michigan 1-2 L 7-10-3 33-35 61 Mar. 4 Michigan 1-2 L 2-7-10-3 33-35 61 Mar. 4 Michigan 1-2 L 2-7-10-3 35-35 66 Mar. 15 @Feb. 28 W 22-27-9 3 21 Nov. 21 Chicago 4-6 L 8-11-3 31-39 63 Mar. 8 Las Vegas 4-2 W 26-28-9 3 22 Nov. 23 @Chicago 4-6 L 8-11-3 31-39 63 Mar. 8 Las Vegas 4-2 W 26-28-9 3 23 Nov. 27 Houston 2-3 L 81-2-3 43-49 64 Mar. 9 Las Vegas 4-2 W 26-28-9 3 24 Nov. 29 San Antonio 0-4 L 8-13-3 37-40 68 Mar. 13 Cincinnati 5-4 W 27-28-9 5 25 Dec. 4 Orlando 3-7 L 8-14-3 31-30 68 Mar. 13 Cincinnati 5-4 W 27-28-9 5 26 Dec. 13 @Chicago 3-4 L 10-15-5 28-36 77 Apr. 4 Kansas City 3-6 L 33-33-10 3 30 Dec. 21 @Chicago 3-4 L 10-15-5 28-36 77 Apr. 4 Kansas City 3-6 L 33-33-10 3 31 Dec. 21 @Chicago 3-4 L 10-15-5 28-36 77 Apr. 4 Kansas City 3-6 L 33-33-10 3 31 Dec. 21 @Chicago 3-4 L 10-15-5 28-36 77 Apr. 4 Kansas City 3-6 L 33-33-10 3 31 Dec. 21 @Chicago 3-4 L 10-15-5 28-36 77 Apr. 4 Kansas City 3-6 L 33-33-10 3 31 Dec. 21 @Chicago 3-4 L 10-15-5 28-36 77 Apr. 4 Kans		5	Oct. 11	Las Vegas	0-1		L	1-3-1		24-33	7	46	Jan. 25		Milwaukee		2-3	SOL	9	15-23-8	35-39	ı
7 Oct. 18 Quebec			Oct. 12		3-1	124	W	2-3-1		26-31		47	Jan. 28				3-2	W*			30-31	
8 Oct. 20 Quebec 3-6 L 2-5-1 27-29 49 Jan. 3.1 @ Quebec 3-6 L 16-25-8 2 9 Oct. 23 @ Milwaukee 3-4 SOL 2-5-2 25-41 50 Feb. 1 @ Michigan Oct. 1 16-25-8 2 10 Oct. 24 @ Indianapolis 2-4 L 2-6-2 25-41 51 Feb. 5 Houston 4-5 SOL 16-26-9 3 11 Oct. 25 Karasa City 4-2 W 3-6-2 27-30 52 Feb. 7 Houston 4-3 W 17-26-9 3 12 Oct. 27 Chicago 2-3 L 3-7-2 31-35 53 Feb. 9 Milwaukee 7-1 W 18-26-9 3 13 Oct. 30 Milwaukee 4-5 L 3-8-2 35-2 54 Feb. 11 @ Quebec 3-7 L 18-27-9 3 14 Nov. 2 Milwaukee 4-5 L 3-8-2 46-2 55 Feb. 14 Kanasa City 4-2 W 19-27-9 3 15 Nov. 3 Phoenix 5-1 W 4-9-2 27-32 56 Feb. 21 Cleveland 6-4 W 20-27-9 3 16 Nov. 9 @ Long Beach 4-3 W 5-9-2 18-48 57 Feb. 22 Cleveland 6-4 W 20-27-9 3 17 Nov. 10 @ Long Beach 4-2 W 6-9-2 27-44 58 Feb. 25 @ Indianapolis 4-3 W 22-27-9 3 18 Nov. 13 Quebec 3-2 W 7-9-2 21-38 59 Feb. 26 @ Indianapolis 4-3 W 22-27-9 3 19 Nov. 15 Michigan 1-2 L 7-10-3 33-35 61 Mar. 4 Milwaukee 7-1 W 22-27-9 3 20 Nov. 26 Michigan 1-2 L 7-10-3 33-35 61 Mar. 4 Milwaukee 7-1 W 25-27-9 3 21 Nov. 21 Chicago 7-2 W 8-10-3 33-35 61 Mar. 4 Mar. 9 Las Vegas 4-2 W 26-29-9 3 22 Nov. 23 @ Chicago 4-6 L 8-11-3 31-39 63 Mar. 8 Las Vegas 4-6 L 26-29-9 3 24 Nov. 25 San Artonio 0-4 L 8-13-3 37-40 65 Mar. 13 Cincinnati 5-4 W 27-29-9 3 25 Dec. 10 Glando 6-3 W 9-14-4 31-30 68 Mar. 13 Cincinnati 5-4 W 27-29-9 3 26 Dec. 10 @ Quebec 3-4 W 10-14-4 31-30 68 Mar. 13 Cincinnati 5-4 W 27-29-9 3 27 Dec. 6 Orlando 6-3 W 9-14-4 31-30 68 Mar. 13 Cincinnati 5-4 W 27-29-9 3 28 Dec. 10 @ Quebec 3-4 L 10-15-5 29-38 71 Mar. 28 San Artonio 1-3 L 29-31-9 2 39 Dec. 21 @ Chicago 7-2 W 20-29-9 3 30 Dec. 21 @ Chicago 3-4 L 10-17-5 34-33 73 Mar. 28 @ Phoenix 1-3 L 29-31-9 3 30 Dec. 21 @ Chicago 3-4 L 10-17-5 34-33 73 Mar. 28 @ San Artonio 1-3 L 29-31-9 3 30 Dec. 21 @ Chicago 3-4 L 10-17-5 34-33 73 Mar. 28 @ Phoenix 1-3 L 29-31-9 3 30 Dec. 21 @ Chicago 3-4 L 10-17-5 34-33 73 Mar. 28 @ Phoenix 1-3 L 29-31-9 3 31 Dec. 21 @ Chicago 3-4 L 10-18-5 29-38 71 Mar. 28 @ Phoenix 1-3 L 29-31-9 3 31 Dec. 21 @ Chicago 3-4 L 10-18-5 29-38 71 Mar. 28 @ Phoenix 1-3 L 29-31-9 3		7	Oct. 18		1-5		L	2-4-1		38-33		48	1 Jan. 29	16			1-6	. L	4	16-24-8	26-36	i
10		8 .	Oct. 20	Ouebec	3-6			2-5-1		27-29		49	Jan. 31				3-6	112		16-25-8	27-29	
10							SOL														21-28	
11																					41-27	
22																					34-22	
13							ii tar														40-34	
Nov. 2						42	ī														29-32	
15							i ·														34-37	
16						34 C															39-40	
17 Nov. 10																70					32-29	
18																					28-29	
Nov. 15																					33-42	
20 Nov. 16 Michigan 1-2 L 7-10-3 33-35 61 Mar. 4 Milwaukee 7-1 W 25-27-9 3 21 Nov. 21 Chicago 7-2 W 8-10-3 35-31 62 Mar. 5 Chicago 1-2 L 25-28-9 3 22 Nov. 23 © Chicago 4-6 L 8-11-3 31-39 63 Mar. 8 Las Vegas 4-2 W 26-28-9 3 3 3 3 3 3 3 3 3																					18-35	
21 Nov. 21 Chicago 7-2 W 8-10-3 35-31 62 Mar. 5 Chicago 1-2 L 25-28-9 3																					32-41	
22 Nov. 23 (B.Chicago 4-6 L 8-11-3 31-39 63 Mar. 8 Las Vegas 4-2 W 26-28-9 3 23 Nov. 27 Houston 2-3 L 8-12-3 43-49 64 Mar. 9 Las Vegas 4-6 L 26-28-9 3 24 Nov. 29 San Attonio 0-4 L 8-13-3 37-40 65 Mar. 13 Cincinnati 5-4 W 27-28-9 5 25 Dec. 4 Orlando 3-7 L 8-14-3 28-35 66 Mar. 13 Cincinnati 5-4 W 27-28-9 4 26 Dec. 5 (Minwake 4-5 50L 8-14-4 12-30 67 Mar. 18) (San Attonio 5-6 L 28-39-9 4 27 Dec. 6 Orlando 6-3 W 9-14-4 31-30 68 Mar. 19 (San Attonio 5-6 L 28-31-9 6 28 Dec. 10 (Quebec 5-4 W 10-14-4 27-33 69 Mar. 19 L 20-31-9 6 29 Dec. 11 (Quebec 5-4 W 10-14-4 27-33 69 Mar. 19 L 20-31-9 6 29 Dec. 11 (Quebec 5-4 W 10-14-4 27-33 69 Mar. 19 L 20-38-9 4 L 28-31-9 6 29 Dec. 11 (Quebec 5-3 Vegas 10-15-5 29-38 71 Mar. 25 (Quebec 14-1 W 28-31-9 6 30 Dec. 13 (Quebec 3-4 L 10-17-5 28-36 72 Mar. 26 (Quebec 3-4 L 28-32-9 3 31 Dec. 14 (Quebec 3-4 L 10-17-5 34-33 73 Mar. 26 (Quebec 3-4 L 30-33-9 4 1 10-18-5 28-36 72 Mar. 26 (Quebec 3-4 L 30-33-9 4 1 10-18-5 28-36 74 Mar. 26 (Quebec 3-4 L 30-33-9 4 1 10-18-5 31-26 74 Mar. 26 (Quebec 3-4 L 30-33-9 4 34 Dec. 26 (Quebec 3-4 L 10-18-5 31-26 74 Mar. 26 (Quebec 3-4 L 30-33-9 4 34 Dec. 26 (Quebec 3-4 L 10-18-5 31-26 74 Mar. 26 (Quebec 3-4 L 30-33-9 4 34 Dec. 26 (Quebec 3-4 L 10-18-5 31-26 74 Mar. 26 (Quebec 3-4 L 30-33-9 4 34 Dec. 26 (Quebec 3-4 L 10-18-5 31-26 74 Mar. 26 (Quebec 3-4 L 30-33-9 34 Dec. 21 (Quebec 3-4 L 10-18-5 31-26 74 Mar. 26 (Quebec 3-4 L 30-33-9 34 Dec. 27 (Quebec 3-4 L 10-18-5 31-26 75 Apr. 1 Detroit 2-7 L 30-35-10 35 Dec. 27 (Utah 6-4 W 11-19-5 32-27 75 Apr. 1 Detroit 2-7 L 30-35-10 35 Dec. 29 Michigan 1-0 W 12-19-5 28-27 75 Apr. 1 Detroit 2-7 L 30-35-10 35 Dec. 29 Michigan 1-0 W 12-19-5 28-27 75 Apr. 1 Detroit 2-7 L 31-37-10 35 31-3 31-3 (Quebec 3-1 4 L 31-32-15 28-37 80 Apr. 15 (Quebec 3-6 L 32-38-10 35 31-3 31-3 (Quebec 3-1 4 L 31-32-15 28-37 80 Apr. 15 (Quebec 3-6 L 32-38-10 35 31-3 31-3 (Quebec 3-1 4 L 31-32-15 28-37 80 Apr. 15 (Quebec 3-6 L 32-38-10 35 31-3 31-41-4 31-32-15 28-37 80 Apr. 15 (Quebec 3-6 L 32-38-10 35 31-3 31-41-4 31-32-15 28-37 80 Apr. 15 (Quebec 3																					36-38	
23 Nov.27 Houston 2-3 L 8-12-3 43-49 84 Mar. 9 Las Vegas 4-6 L 26-29-9 5 24 Nov.29 San Antonio 0-4 L 8-13-3 37-40 65 Mar. 13 Cincinnati 5-4 W* 27-29-9 5 25 Dec. 4 Orlando 3-7 L 8-14-3 82-95 66 Mar. 13 (Cincinnati 5-4 W* 27-29-9 5 26 Dec. 5 (Milwaukee 4-5 SOL 8-14-4 21-30 67 Mar. 18 (San Antonio 5-6 L 26-30-9 2 27 Dec. 6 Orlando 6-3 W 9-14-4 21-30 67 Mar. 18 (San Antonio 5-6 L 26-30-9 2 28 Dec. 10 (SQuebec 5-4 W* 10-14-4 27-33 68 Mar. 21 Long Beach 4-1 W 29-31-9 2 29 Dec. 11 (SQuebec 5-4 W* 10-14-4 27-33 68 Mar. 21 Long Beach 4-1 W 29-31-9 2 29 Dec. 13 (SQuicinnati 2-3 SOL 10-15-5 29-36 71 Mar. 25 (SQUEBEC 6-4 L 29-32-9 2 31 Dec. 14 (SGRANGO 6-4 M) 10-15-5 29-36 72 Mar. 25 (SQUEBEC 6-4 M) 10-15-5 29-36 72 Mar. 28 (SQUEBEC 6-4 M) 10-15-5 29-36 73 Mar. 28 (SQUEBEC 6-4 M) 10-15-5 29-36 73 Mar. 28 (SQUEBEC 6-4 M) 10-15-5 29-36 74 Mar. 29 (SQUEBEC 6-4 M) 10-15-5 29-36 75 Apr. 1 Detroit 2-7 L 30-35-10 2-35-5 24-2 75 Apr. 1 Detroit 2-7 L 30-35-10 2-35-5 24-2 75 Apr. 1 Detroit 2-7 L 30-35-10 2-35-5 24-2 75 Apr. 1 Detroit 2-7 L 30-35-10 2-35-5 24-2 75 Apr. 1 Detroit 2-7 L 30-35-10 2-35-6 24-35 74 Apr. 4 Kanasa City 3-6 L 31-35-10 2-35-7 75 Apr. 1 Detroit 2-7 L 30-35-10 2-35-7 75 Apr. 1 D																					37-33	
24 Nov. 28 San Antonio 0-4 L 8-13-3 37-40 65 Mar. 13 Cincinnati 5-4 W* 27-29-9 2 26 Dec. 4 Orlando 3-7 L 8-14-3 29-35 66 Mar. 13 Cinciago 3-2 W* 28-29-9 4 27 Dec. 6 Orlando 6-3 W 9-14-4 31-30 68 Mar. 19 San Antonio 1-3 L 28-31-9 6 28 Dec. 10 @ Uebec 5-4 W* 10-14-4 27-33 68 Mar. 19 Long Beach 4-1 W 29-31-9 6 29 Dec. 11 @ Det Toit 1-8 L 10-15-4 25-46 70 Mar. 22 Long Beach 4-1 W 29-31-9 2 30 Dec. 13 @ Cincinnati 2-3 SDL 10-15-5 29-36 72 Mar. 25 @ las Vegas 6-3 W 30-32-9 2 31							1														39-40	
25 Dec. 4 Orlando 37 L 8-14-3 29-35 86 Mar. 15 @ Chicago 3-2 W* 28-29-9 4 26 Dec. 5 @ Milwaukee 4-5 SOL 8-14-4 21-30 67 Mar. 18 @ San Antonio 5-8 L 28-30-9 2 27 Dec. 6 Orlando 6-3 W 9-14-4 31-30 68 Mar. 19 @ San Antonio 1-3 L 28-31-9 6 28 Dec. 10 @ Quebec 5-4 W* 10-14-4 27-33 69 Mar. 21 Long Beach 4-1 W 28-31-9 6 29 Dec. 11 @ Detroit 1-8 L 10-15-5 28-38 71 Mar. 25 @ Las Vegas 6-3 W 30-32-9 3 30 Dec. 13 @ Cincinnati 2-3 SOL 10-15-5 28-38 71 Mar. 25 @ Las Vegas 6-3 W 30-32-9 3 31 Dec. 14 @ Grand Rapids 2-3 L 10-16-5 28-36 72 Mar. 26 @ Las Vegas 6-3 W 30-32-9 3 32 Dec. 20 Quebec 3-4 L 10-17-5 34-33 73 Mar. 28 @ Long Beach 1-4 L 30-39-9 4 33 Dec. 21 @ Chicago 3-4 L 10-18-5 31-26 74 Mar. 28 @ Utah 2-3 SOL 30-34-10 4 34 Dec. 26 @ Kansas City 47 L 10-19-5 32-27 75 Apr. 1 Detroit 2-7 L 30-33-10 3 35 Dec. 27 Utah 6-4 W 11-19-5 32-40 76 Apr. 2 @ Develand 4-2 W 31-35-10 3 36 Dec. 27 Utah 6-4 W 11-19-5 32-40 76 Apr. 2 @ Develand 4-2 W 31-35-10 3 37 Dec. 31 Detroit 5-3 W 13-19-5 27-33 78 Apr. 1 @ Develand 4-2 W 31-35-10 3 38 Jan. 3 @ Long Beach 0-4 L 32-20-5 27-37 80 Apr. 9 @ Milwaukee 6-1 W 32-37-10 3 39 Jan. 4 Long Beach 1-4 L 32-20-5 28-37 80 Apr. 11 2 @ Chicago 3-6 L 32-38-10 3 40 Jan. 5 @ Houston 4-1 W 14-21-5 38-42 81 Apr. 12 @ Chicago 3-6 L 32-38-10 3							į.							1.2							39-33	
26 Dec. 5 @ Milwaukee 4-5 SOL 8-14-4 21-30 67 Mar. 18 © San Antonio 5-6 L 28-31-9 2 27 Dec. 6 Orlando 6-3 W 9-14-4 21-30 68 Mar. 12 Long Beach 1-1 L 29-31-9 2 28 Dec. 11 @ Detroit 1-8 L 10-15-4 25-46 70 Mar. 22 Long Beach 4-1 W 29-31-9 2 30 Dec. 13 @ Cincinati 2-3 SOL 10-15-5 29-36 71 Mar. 25 Glas Veges 6-3 W 30-32-9 3 31 Dec. 14 @ Grand Rapids 2-3 L 10-16-5 29-36 72 Mar. 26 @ Honenix 1-3 L 30-34-9 2 32 Dec. 20 Quebec 3-4 L 10-18-5 31-26 74 Mar. 28 @ Long Beach 1-4 L 30-34-9 4 <td< td=""><td></td><td></td><td></td><td></td><td></td><td></td><td>_</td><td></td><td></td><td></td><td></td><td></td><td></td><td></td><td></td><td></td><td></td><td></td><td></td><td></td><td>45-29</td><td></td></td<>							_														45-29	
27 Déc, 6 Orlando 6-3 W 9-14-4 31-30 68 Mar. 19 © San Antonio 1-3 L 26-31-9 62 Dec. 10 @ Quebec 5-4 W* 10-14-4 27-33 69 Mar. 21 Long Beach 4-1 W 26-31-9 62 Dec. 11 @ Detroit 1-8 L 10-15-4 25-46 70 Mar. 22 Long Beach 2-4 L 26-32-9 30 Dec. 13 @ Cincinnati 2-3 SOL 10-15-5 26-38 71 Mar. 25 @ Las Vegas 6-3 W 30-32-9 3 31 Dec. 14 @ Grand Rapids 2-3 L 10-16-5 26-36 72 Mar. 26 @ Phoenix 1-3 L 30-33-9 4 32 Dec. 20 Quebec 3-4 L 10-17-5 34-33 73 Mar. 28 @ Long Beach 1-4 L 30-34-9 3 30 Dec. 21 @ Chicago 3-4 L 10-17-5 34-33 73 Mar. 28 @ Long Beach 1-4 L 30-34-9 4 33 Dec. 21 @ Chicago 3-4 L 10-18-5 31-26 74 Mar. 28 @ Utah 2-3 SOL 30-34-10 4 30-34-9 3 30 Dec. 21 @ Chicago 3-4 L 10-18-5 31-26 74 Mar. 28 @ Utah 2-3 SOL 30-34-10 4 3-3 50 Dec. 27 Utah 6-4 W 11-19-5 32-40 76 Apr. 2 @ Cleveland 4-2 W 31-35-10 4 36 Dec. 26 @ Michigan 1-0 W 12-19-5 26-23 77 Apr. 4 Kansas City 3-6 L 31-36-10 3 37 Dec. 31 Detroit 5-3 W 13-19-5 27-33 78 Apr. 5 @ Kansas City 3-6 L 31-36-10 3 37 Dec. 31 Detroit 5-3 W 13-19-5 27-33 78 Apr. 5 @ Kansas City 1-7 L 13-37-10 3 38 Jan. 3 @ Long Beach 0-4 L 13-20-5 27-37 80 Apr. 9 @ Milwaukee 6-1 W 32-37-10 3 39 Jan. 4 @ Long Beach 1-4 L 13-20-5 28-37 80 Apr. 11 22 @ Chicago 3-6 L 32-38-10 3																					28-29	
28 Dec. 10 @ Quebec 54 W 1014-4 27:33 69 Mar. 21 Long Beach 4-1 W 29:31-9 7 28 Dec. 11 @ Derroit 1:8 L 1015-4 25:46 70 Mar. 22 Long Beach 2-4 L 29:32-9 2 30 Dec. 13 @ Cincinnati 2-3 SUL 1015-5 29:36 72 Mar. 25 @ Las Vegas 6-3 W 303-29 3 31 Dec. 14 @ Grand Rapids 2-3 L 1016-5 29:36 72 Mar. 26 @ Phoenix 1-3 L 30:39:9 4 32 Dec. 20 Quebec 3-4 L 10:18-5 38:39:3 73 Mar. 28 @ Long Beach 1-4 L 30:39:40 4 34 Dec. 21 @ Chicago 3-4 L 10:18-5 31:26 74 Mar. 29 @ Utah 2-3 SOL 30:39:410 4 35																					29-21	
28 Dec. 11 © Detroit 1-8 L 10-15-4 25-46 70 Mar. 22 Long Beach 2-4 L 28-32-9 28 28 28 28 28 28 28 2																						
30 Dec. 13 @ Cincinnati 2-3 SOL 10-15-5 29-38 71 Mar. 25 @ Las Vegas 6-3 W 30-32-9 3-3 31 Dec. 14 @ Grand Rapids 2-3 L 10-16-5 29-36 72 Mar. 26 @ Phoenix 1-3 L 30-33-9 4 32 Dec. 20 Quebec 3-4 L 10-17-5 34-33 73 Mar. 28 @ Long Beach 1-4 L 30-33-9 4 33 Dec. 21 @ Chicago 3-4 L 10-18-5 31-26 74 Mar. 28 @ Utah 2-3 SOL 30-34-10 4 34 Dec. 26 @ Kansas City 4-7 L 10-19-5 32-27 75 Apr. 1 Detroit 2-7 L 30-35-10 5 35 Dec. 27 Utah 6-4 W 11-19-5 32-40 76 Apr. 2 @ Cleveland 4-2 W 31-35-10 5 36 Dec. 29 Michigan 1-0 W 12-19-5 26-23 77 Apr. 4 Kansas City 3-6 L 31-36-10 5 37 Dec. 31 Detroit 5-3 W 31-19-5 27-33 78 Apr. 5 @ Kansas City 1-7 L 31-37-10 5 38 Jan. 3 @ Long Beach 0-4 L 32-20-5 27-37 80 Apr. 9 @ Milwaukee 6-1 W 32-37-10 5 39 Jan. 4 Long Beach 1-4 L 32-21-5 29-37 80 Apr. 11 Chicago 3-6 L 32-38-10 5 40 Jan. 5 @ Houston 4-1 W 14-21-5 35-42 81 Apr. 12 @ Chicago 0-3 L 32-38-10 5 42-38-10 1-2 42-38-10 1-2 43-38-1																					23-29	
31 Dec. 14 @ Grand Rapids 2-3 L 10-18-5 29-36 72 Mar. 26 @ Phoenix 1-3 L 30-33-9 4									• .							47					38-40	
32 Dec. 20 Quebec 3-4 L 10-17-5 34-33 73 Mar. 28 @Long Beach 1-4 L 30-34-9 2 30-34-0 L											100										43-25	
33 Dec. 21 @Chicago 3-4 L 10:18-5 31-26 74 Mar. 29 @Utah 2-3 SOL 30:34-10 4 34 Dec. 26 @Kansas City 4-7 L 10:19-5 23-27 75 Apr. 1 Detroit 2-7 L 30:35-10 3 5 Dec. 27 Utah 6-4 W 11:19-5 32-40 76 Apr. 2 @Cleveland 4-2 W 31:35-10 3 68 Dec. 29 Michigan 1-0 W 12:19-5 26-23 77 Apr. 4 Kansas City 3-6 L 31:36-10 3 77 Dec. 31 Detroit 5-3 W 13:19-5 27:33 78 Apr. 5 @Kansas City 1-7 L 31:37-10 3 38 Jan. 3 @Long Beach 0-4 L 13:20-5 24:35 79 Apr. 9 @Milwaukee 6-1 W 32:37-10 3 39 Jan. 4 @Long Deach 1-4 L 13:21-5 25:37 80 Apr. 11 Chicago 3-6 L 32:36-10 3 40 Jan. 5 @Houston 4-1 W 14:21-5 35:42 81 Apr. 12 @Chicago 0-3 L 32:39-10 3							_														26-41	
34 Dec. 26 @Kansas City 47 L 10-19-5 23-27 75 Apr. 1 Detroit 2-7 L 30-35-10 5 5 Dec. 27 Utah 6-4 W 11-19-5 32-40 76 Apr. 2 @Cleveland 4-2 W 31-35-10 4 5 Dec. 29 Michigan 1-0 W 12-19-5 26-23 77 Apr. 4 Kansas City 3-6 L 31-36-10 3 7 Dec. 31 Detroit 5-3 W 13-19-5 27-33 78 Apr. 5 @Kansas City 1-7 L 31-37-10 3 Jan. 3 @Long Beach 0-4 L 13-20-5 24-35 79 Apr. 9 @Mikwaukee 6-1 W 32-37-10 3 3 Jan. 4 @Long Beach 1-4 L 13-21-5 29-37 80 Apr. 11 Chicago 3-6 L 32-38-10 3 40 Jan. 5 @Houston 4-1 W 14-21-5 35-42 81 Apr. 12 @Chicago 0-3 L 32-38-10 3											• .											
35 Dec. 27 Utah 6-4 W 11-19-5 32-40 76 Apr. 2 @Cleveland 4-2 W 31-35-10 4 86 Dec. 29 Michigan 1-0 W 12-19-5 62-23 77 Apr. 4 Kanasa City 3-6 L 31-36-10 3 77 Dec. 31 Detroit 5-3 W 13-19-5 62-33 78 Apr. 5 @Kanasa City 1-7 L 31-37-10 3 83 Jan. 3 @Long Beach 0-4 L 13-20-5 24-35 79 Apr. 9 @Milwaukee 6-1 W 32-37-10 3 83 Jan. 4 @Long Beach 1-4 L 13-21-5 29-37 80 Apr. 11 Chicago 3-6 L 32-38-10 3 40 Jan. 5 @Houston 4-1 W 14-21-5 35-42 81 Apr. 12 @Chicago 0-3 L 32-38-10 3							_		18												40-21	
36 Dec. 29 Michigan 1-0 W 12-19-5 26-23 77 Apr. 4 Kansas City 3-6 L 31-36-10 3 37 Dec. 31 Detroit 5-3 W 13-19-5 27-33 78 Apr. 5 @ Kansas City 1-7 L 31-37-10 3 38 Jan. 3 @Long Beach 0-4 L 13-20-5 24-35 79 Apr. 9 @ Milwaukee 6-1 W 32-37-10 3 39 Jan. 4 @Long Beach 1-4 L 13-21-5 29-37 80 Apr. 11 Chicago 3-6 L 32-38-10 3 40 Jan. 5 @ Houston 4-1 W 14-21-5 35-42 81 Apr. 12 @ Chicago 0-3 L 32-38-10 3																					39-24	
37 Dec. 31 Detroit 5-3 W 13-19-5 27-33 78 Apr.5 @ Kansas City 1-7 L 31-37-10 3 38 Jan. 3 @ Long Beach 0-4 L 13-20-5 24-35 79 Apr. 9 @ Milwaukee 6-1 W 32-37-10 3 39 Jan. 4 @ Long Beach 1-4 L 13-21-5 29-37 80 Apr. 11 Chicago 3-6 L 32-38-10 3 40 Jan. 5 @ Houston 4-1 W 14-21-5 35-42 81 Apr. 12 @ Chicago 0-3 L 32-39-10 3																					45-43	
38 Jan. 3 @Long Beach 0-4 L 13-20-5 24-35 79 Apr. 9 @Milwaukee 6-1 W 32-37-10 5 39 Jan. 4 @Long Beach 1-4 L 13-21-5 29-37 80 Apr. 11 Chicago 3-6 L 32-38-10 5 40 Jan. 5 @Houston 4-1 W 14-21-5 35-42 81 Apr. 12 @Chicago 0-3 L 32-39-10 5									200												33-38	
39 Jan. 4 @Long Beach 1-4 L 13-21-5 29-37 80 Apr. 11 Chicago 3-6 L 32-39-10 3 40 Jan. 5 @Houston 4-1 W 14-21-5 35-42 81 Apr. 12 @Chicago 0-3 L 32-39-10 3																					33-35	
40 Jan. 5 @ Houston 4-1 W 14-21-5 35-42 81 Apr. 12 @ Chicago 0-3 L 32-39-10 3																					36-23	
																					31-26	
41 Jan 10 Indiananolis 4-3 W* 15-21-5 37-38 82 Apr. 13 Kansas City 4-6 I 32-40-10 3																		-			34-24	
		11	Jan. 10	Indianapolis	4-3		W*	15-21-5		37-38		85	Apr. 13		Kansas City		4-6	L	. 3	2-40-10	38-30	1

^{*}Game decided in a shootout • When two figures are given, Moose total is first

INDIVIDUAL STATISTICS

i	PLAYER 🥳	POS	GP	G 🕟	Α.	PTS	+/-	PIM	SH	PCT	PLAYER	1.	POS	GP	G	. A	PTS	.+/-	PIM	SH	PCT
	McCrory, Scott	C	82	. 24	47	71	-1	30	159	15.1	Kimble, Darin		RW	39-	3	. 4	7	-9	115	29	10.3
	Pankewicz, Greg	RW	79	32	34	66	-14	555	251	12.7	Brathwaite, Fred		G	58	1	. 5	6.	. 1	2	71.	100
	Schneider, Andy	LW	79	14	37	- 51	-13	142	168	8.3	Evans, Shawn	19.	D	. 17	. 5	3	5	-8	- 4	24	8.3
	Arniel, Scott	LW .	73	23	27	50	-18	67	185	12.4	Fearns, Kent		D.	10	1	. 4	5	-3	6	9	11.1
	Tallaire, Sean	-RW	74	21	29	50	-15	67	215	9.8	Johnson, Craig		. RW	. 16	. 5	2	- 4	3 -	38	- 6	33.3
	Gilhen, Randy	C	79	21	24	.45	-23	101	172	12.2	Wilson, Carey	1.4	C	7	0	. 4	4	-8	2	8 .	. 0
	Korolyuk, Alex	С	. 42	. 50	16	. 36	0	71	140	14.3	Tok, Chris		. D	48	. 0	- 4	4	-7	74	.43	0
	Kontos, Chris	LW	40	.17	18	35	9	12	119	14.3	Mueller, Brian		D	6	-1	1	. 2	0	2	19	5.3
	Romaniuk, Russ	LW	46	14	13	27	-1	43	74	18.9	Morris, Keith		. LW	4	0	2	2	-1	0	7 .	0
	Dubois, Eric	D	80	8	17	25	-23	60	152	5.3	Selmser, Sean		LW	4	0	. 5	. 5	-2	12	5	0
	Ricciardi, Jeff	D	81	3	55	25	-4	271	131	2.3	Loder, Jeff		C	7	0	2	. 2	2	4	. 3	. 0
	DeGray, Dale	-D	44	9 .	15	24	-5	42	128	7	Paek, Jim		D	9 -	0	5	. 2	1 /	12	15	0
	Christie, Jason	RW.:	34	4	12	16	-8	29	46	8.7	Seher, Kurt		D	3	0	1	1 1	-3	. 2	5	0 :
	Allison, Scott	LW	42	4	12	16	-6	140	62 .	6.5	Weingartner, Rob		RW	4	0	. 1	1	-5	. 11	. 1	0 .
	Wilson, Steve	Ο.	81	4	10	14	-3	75	112	3.6	Roy, Martin		D	22	0	1	1	-3	48	14	0
	Sutton, Ken	Ď.	20	3 `	10	13	-4	48-	. 54	5.6	Downey, Aaron		RW	2.	0	0	. 0	0	17	1	0
	Strachan, Wayne	C	25	. 3	10	13	-4	24	37	8.1	McQuat, Jason		RW	2	0	. 0	0	0	0	0	0
	Stevens, Mike	LW	22	8	4	12	-5	54	72	11.1	Eberle, Derek		. 0	. 3	0	. 0	0 .	1	0	0	. 0
	Jensen, Chris	RW	16	6	4	10	-4	23	26	23.1	Moore, Dean		F	3 -	0	0	0	0	7	0 .	0.
	Morin, Stephane	. С	12.	3	6	9 -	-4	4	33	9.1	Duthie, Ryan		С	7,4	0	0	. 0	-5	2	7	0.
	Anderson, Shawn	D	17	2	7	. 9	-1	5.	39	5.1	Beaulieu, Corey		D	6 '	0	٠. 0	0	-5	14	1	· 0
	Thiessen, Travis	D	25	. 0	8	8	-1	28	33	0	Riendeau, Vincent		G	41	-0	٠. ٥	0	0	2	- 0	0 ,

CUVI			

GOALTENDER	10 St. 19	GP	MIN	GA ·	GAA	W	L	T	SVS	%	SO
Brathwaite, Fred	47	58	2945 🐇	167	3.4	- 55	. 22	5	1528 -	0.901	1
Riendeau, Vincent	2,740	41	1941	113	3.49	10	18	5 .	907	0.889	0
TOTALS		82	4920	300	3.66	32	40	10	2435	0.89	1



1997-98 SEASON SUMMARY (IHL)

		*		No.					7	SI	CHE	DUL	E AI	VD.	R	SULTS					100				1,4
	#	DATE		OPPONENT		SC		RES		RECOR	<u>`</u>	SOG			#	DATE		OPPONENT		SC	RES		RECORD		SOG
	1	Oct. 2		Chicago		0-3		, r	1.	0-1-0		29-38	-	-	42	Jan. 14.	* -	@ Long Beach		4-6	, L.	. 3	17-21-4	-	27-37
	2	Oct. 4		@ Milwaukee		1-2		-10	3	0-2-0		23-29			43	Jan. 16		@ Long Beach		2-3	1.1		17-22-4		34-27
	3	Oct. 9		Kansas City		4-3		W		1-2-0		24-38	100		44	Jan. 17		@ Utah		1-6	i e L		17-23-4		33-43
្តែ	4	Oct. 11		@ Milwaukee		4-1		W		2-2-0		18-32			45	Jan. 21		@ Detroit		3-6	L		17-24-4		29-33
	5	Oct. 15		@ Orlando ·		3-2		W*		3-2-0		23-34	45		46	Jan. 23		Kansas City		3-2	· W		18-24-4		25-44
	6	Oct. 18	196	@ Orlando		2-5		. L		3-3-0	. '	34-40			47	Jan. 25		Kansas City		1-2	L		18-25-4		32-35
	7	. Oct. 22		Long Beach		4-5		L		3-4-0		.27-35			48	Jan. 28		@ Cincinnati		3-2	· W		19-25-4		28-32
	8	Oct. 24		@ San Antonio		4-1		W		4-4-0		30-41			49	Jan. 30		@ Cleveland		2-6	. L'		19-26-4		44-38
	.9	Oct. 24		@ Houston		1-3		E*		4-5-0		23-41			50	Jan. 31		a Indianapolis		.2-1	W		20-26-4		17-27
	10	Oct. 29		@ Kansas City		7-2		W		5-5-0		29-31			51	Feb. 1	. *	@ Indianapolis		2-8	. L		20-27-4		30-40
	11	Nov.1	.*	Orlando		1-4		L		5-6-0		43-28			52	Feb. 3		@ Las Vegas		2-3	*SOL		20-27-5		26-24
	12	Nov. 2		Orlando		5-2		W.		6-6-0	. 1	39-25			53	Feb. 6		@ Utah		5-3	·L		20-28-5		30-42
	13	Nov. 4.		Milwaukee	. 84	4-5.		SOL		6-6-1		24-34			54	Feb. 7		@ Útah	14	2-0	W		21-28-5		25-39
	14	Nov. 7		Kansas City		5-4		. W*		7-6-1		28-31	4		55	Feb. 8		🔊 Las Vegas		3-2	. W		22-28-5		26-25
	15	Nov. 10	. 1	Kansas City		3-4		1.		7-7-1	1	27-30			56	Feb. 13		Utah		3-2	. W		23-28-5		33-41
	16 -	Nov. 12		@ Detroit		1-4	ď.	L		7-8-1		26-30			57	Feb. 14		Utah	•	9-2	· W		24-28-5		41-30
	17	Nov. 14		@ Grand Rapids		2-3	•	· L		7-9-1		31-28			58	Feb. 18		@ Chicago		4-5	* - L		24-29-5		23-44
	18	Nov. 15		@ Indianapolis		4-2		W-		8-9-1		. 33-41			59	Feb. 20		Ouebec		4-5	L		24-30-5		40-26
	19	Nov. 18		@ Grand Rapids		2-6		- 1		8-10-1		26-27			60	Feb. 22		Ouebec.		4-1	· W		25-30-5	. • .	32-27
	20	Nov. 21		Grand Rapids		5-4		W		9-10-1		43-33			61	Feb. 24		@ Las Vegas		6-3	· W		26-30-5		37-33
	21	Nov. 23		Grand Rapids		2-4		Ĺ		9-11-1		42-26			62	Feb. 25		@ Long Beach		0-3	. i		26-31-5		24-32
	55	Nov. 26		@ Chicago		3-5		Ĺ		9-12-1		24-48			63	Feb. 27		@ Utah		- 2-0	- W		27-31-5		29-34
15	23	Nov. 28		@ Kansas City		4-5		- 1	13	9-13-1		25-27			64	Mar. 1		Las Vegas		4-1	· W		28-31-5		38-22
	24	Nov. 29		@ Kansas City		0-6		Ť.		9-14-1		27-29			65	Mar. 3	8	@ Grand Rapids		4-3	W*		29-31-5		21-23
à.	25	Dec. 2		Ouebec		3-4		SOL		9-14-2		32-41			66	Mar. 6		@ Michigan		3-4	SOL		29-31-6		24-39
	26	Dec. 5		Las Vegas		5-2		W		10-14-2	25	26-30			67	Mar. 7		@ Michigan		6-2	W		30-31-6		37-39
	27	Dec. 7	e i	Las Vegas		0-1		· ï		10-15-2		30-28			68	Mar. 8		a Milwaukee		5-1	W		31-31-6		28-23
	28	Dec. 9		Chicago		1-2		ĩ.		10-16-2		33-22	200		69	Mar. 11		@ Ouebec		4-5	SOL		31-31-7		28-30
	29	Dec. 12		Detroit		1-4		Ĺ.		10-17-2		34-22			70	Mar. 13		@ Quebec		4-3	W		32-31-7		35-49
	30	Dec. 14		Detroit-		4-2		W		11-17-2		24-25			71.	Mar: 15		@ Cincinnati		3-2	W*		33-31-7		25-35
	31	Dec. 19		Chicaco		5-6		SOL		11-17-3		22-54	100		72	Mar. 19		Milwaukee		2-4	ï		33-32-7		39-32
	32	Dec. 21		Chicago		4-5		- L		11-18-3		25-27			73	Mar. 21		Milwaukee		2-3	Ē		33-33-7		26-28
	33	Dec. 26		Milwaukee		4-3		·W		12-18-3		26-39	200		74	Mar. 22		Fort Wayne		2-3	Ī		33-34-7		36-31
٠,	34	Dec. 28		Milwaukee		3-4	94	SOL		12-18-4		27-34			75	Mar. 24	٠.	Fort Wayne		4-5	· i		33-35-7		43-32
	35	Dec. 31		Las Vegas		4-0		W.		13-18-4		29-25			76	Mar. 28		San Antonio		7-0	W		34-35-7		45-22
	36	Jan. 2		Las Vegas		6-5		W*		14-18-4		41-31			77	Mar. 29		San Antonio		8-2	W		35-35-7		51-24
	37	Jan. 4		@ Chicago		2-3		ï		14-19-4		20-33			78	Apr. 1		Michigan		6-1	W		36-35-7		28-35
	38	Jan. 7		@ Chicago		4-1		w		15-19-4		31-38			79	Apr. 3		Michigan		4-3	- · W		37-35-7		38-31
	39	Jan. 9	7	Kansas City		4-3		- W*		16-19-4		37-20			80	Apr. 5		San Antonio		6-3	W	1	38-35-7		39-32
ġ.	40	Jan. 10		@ Kansas City		5-0		. W		17-19-4		20-39			81	Apr. 9		Houston		2-1	- W*		39-35-7		32-30
	41	Jan. 13		@ Milwaukee		2-3		· 'i'		17-20-4		33-31	150		82	Apr. 11		Houston		1-4	Ë		39-36-7		18-36
	71.	Juli. 10		Co inmediance	450	LJ		. L		11 LU 4		00 01			UL	uhi. 11		Houstoll		17	L,		00,001		10 00

^{*} Game decided in a shootout • When two figures are given, Moose total is first

INDIVIDUAL STATISTICS

	PLAYER	4	POS	GP	G	Α	PTS	+/-	PIM	SH	PCT	PLAYER •		POS	GP	G	A	PTS	+/-	PIM	SH	PCT	•
	Pankewicz, Greg		RW	76 •	42	34	76	. 7	246	288	14.6	DeGray, Dale		·D ·	15	0	7 -	7	2	16"	- 33	0	
. '	Purdie, Brad		С	81	29	43	72	9	73	215	13.5	Girard, Rick		C	18	- 4	2	6 :	-10	-2	. 28	14.3	
	Arniel, Scott		LW .	- 79	28	42	70	9	84	156	17.9	Gilhen, Randy	- 13	- C ·	22	- 4	2	6.	8	14	35	11.4	
	Intranuovo, Ralph		ĹW	81	26	35	61	. 0	68	212	12.3	Thomlinson, Dave		LW :	28	1	. 4	5	4	22 🦠	. 33	3	
	Hauer, Brett		. D .	82 .	13	48	61	13	58 .	533	5.6	Ridley, Mike		C	- 4	2.	. 5	4	4	. 0	5	40	
	Mongeau, Michel		C	43	12	22 .	34	• 7	24	74	16.2	Brathwaite, Fred		G	. 51	0	4	. 4 .	0	. 0	··. 2	. 0	
	Bowler, Bill		C	. 30	9 .	25	34	. 15	30	45	. 20	Wilson, Steve		D	. 5	1	1.	2.	1	8	6	16.7	
	Frederick, Joe		RW	45	50	. 13	33	12	55	128	15.6	Williams, Jack		LW	4	1	1	5 -	5	0 '	4	25	
	Fearns, Kent		D	65	10	23	33	0	32	123	8.1	Dumont, Louis		С .	5	0 -	-2	2	-3	0	5	- '0	
	Chapman, Brian		· D	. 77 🧺	3	25	28	17	159	152	2	Halverson, Trevor		LW	7.	1	0.	1	-2	50	8	12.5	
	Christie, Jason		RW	54	12	15 .	.27	4	47	73	16.4	Johnson, Craig	4	RW	19	1	0	1	-1	57	7	14.3	
	Stewart, Michael		D	69	5	- 19 -	24	-11	133	141	3.5	Romaniuk, Russ	34	LW	5	0	1	1	. 0,	8	5	0	
	Punchard, Brett		. C	. 41	. 8 .	14	55	-1 -	31	68	11.8	Tok, Chris		D .	10	0	1	1	5	21	4	0	
	Roy, Jimmy		RW	61	. 8	10	18	-3 -	133	95	8.4	Crowe, Calvin		LW	1	0	. 0	10	. 0	17	. 0	0.	
	Thomas, Scott		RW.	26-	12	4	16	4	. 8 .	61	19.7	Thompson, Scott		D	·1 .	. 0	0	0	0	0	0	0	
	Parrott, Jeff		D	47	1	11	12	- 14	43	43	2.3	Elder, Brian		G .	5	0	0	0	. 0	0 .	0	. 0	
	Kolesar, Mark		С	30	1	9	10	-2	29	40	2.5	Burkett, Michael		LW	3	0	. 0	. 0	-1	. 0	0	0	
	Secord, Brian		С.	. 26	2	6	8	-6	54	34	5.9	LaForge, Marc		D	7	0	·D	0	· -1	43 -	3	0	
	Bicariek, Radim		D	42.	1	. 7	8	-5	52	53	1.9	Hedberg, Johan		G	14	0	0	0	0	- 6	5	0	
	Ruark, Mike		D	71	1	7	.8	-16	204	60	1.7	Parent, Rich		G	26	0	0	0	0 .	-4	0	0	
	Martin, Craig		RW	30	4	3	. '7	4	202	10	. 40							. *				100	

	GOALTENDER	GP	MIN .	GA	GAA	W		L of the	· T	4.5	SVS	- %	50	
ď	Brathwaite, Fred	51	. 2736	138	3.03	23		18 -	· - 4	- 4	1354	0.908	1	_
1	Parent, Rich	. 26 .	1334	69	3.1	8		12	- 2		654	0.905	3	
	Hedberg, Johan	. 14	745	32	2.58	8	1.0	4	. 1		379.	0.922	-1	
	Elder, Brian	. 2	85	3 .	2.12	0 .	1,0	. 2	0		41	0.932	. 0	
٠.	- TOTALS	82	4920	254	3.1	39		36	- 7		2428	0.905	. 5	

1998-99 SEASON SUMMARY (IHL)

					SCH	EDULE	AND R	ESULTS		1			
	#	DATE	OPPONENT SC	RES	RECORD	SOG	#	DATE	OPPONENT	SC	RES	RECORD	SOG
_	1	Oct. 9	@ Orlando 6-4		1-0-0	21-25	42	Jan. 16	Orlando	3-4	L	23-13-6	43-28
	5	Oct. 10	@ Orlando 4-3	W	2-0-0	18-34	. 43	Jan. 22	@ Utah	3-5	W	24-13-6	24-35
	3 .	Oct. 16	Long Beach 2-6	5 E	2-1-0	22-23	- 44	Jan. 23	@ Utah	2-5	L - "	24-14-6	20-31
4	4	Oct. 17	Long Beach 3-1	W	3-1-0	30-44	45	Jan. 24	@ Long Beach	3-2	W	25-14-6	23-32
	5	Oct. 23	@ Cincinnati 👇 4-5	SOL	3-1-1	33-35	? 46	Jan. 26	@ Las Vegas	4-5	SOL **	25-14-7	25-33
	6	Oct. 24	@ Indianapolis 3-2	W	4-1-1	32-21	47	Jan. 29	Cincinnati	5-4	W	26-14-7	39-24
	7	Oct. 29	Indianapolis 5-7	L	4-2-1	34-33	48	Jan. 30	Cincinnati	4-5	SOL	26-14-8	- 31-28
	8	Oct. 31	Indianapolis 7-4	-W	· 5-2-1	27-30	- 49	Feb. 5	Houston	5-3	W	27-14-8	29-25
	9 .	Nov. 5	@ Indianapolis 2-3	L	5-3-1	36-23	50	Feb. 7	Houston	4-3	W*	28-14-8	33-24
	10	Nov. 6	@ Cincinnati 6-3	W	6-3-1	32-32	51	Feb. 9	@ Detroit	3-1	W	29-14-8	14-32
•	11	Nov. 7	@ Fort Wayne 4-3	W*	7-3-1	31-21	52	Feb. 10	@ Cleveland	5-4	W	30-14-8	22-35
	12	Nov. 10	Michigan 3-2	W .	8-3-1	31-32	53	Feb. 12	Cleveland	2-3	SOL.	30-14-9	24-28
	13	Nov. 13	Chicago 3-4	SOL	8-3-2	. 26-33	- 54	Feb. 14	Cleveland	6-0	W	31-14-9	32-17
	14	Nov. 14 -	Chicago 5-3	· . W -	9-3-2	22-41	• 55	Feb. 16	Milwaukee	1-6	124	31-15-9	24-43
	15	Nov. 18	Kansas City 3-4	SOL	9-3-3	29-18	56	Feb. 17	@ Houston	1-2	11.7	31-16-9	31-25
	16	Nov. 20	Kansas City 5-2	. W	10-3-3	17-37	57	Feb. 19	Detroit	1-4	1	31-17-9	37-28
	17	Nov. 21	@ Chicago 4-3	W*	11-3-3	23-38	58	Feb. 21	Detroit	3-2	W*	32-17-9	27-31
	18	Nov. 22	@ Cleveland 5-2	W	12-3-3	41-35	59	Feb. 24	@ Grand Rapids	3-2	W*	33-17-9	28-19
	19	Nov. 27	Utah 2-1	- W	13-3-3	22-33	60	Feb. 26	@ Cleveland	3-2 .	W* .	34-17-9	31-40
	50	Nov. 29	Utah 3-1	W -	14-3-3	. 26-32	61	Feb. 27	@ Orlando	6-2	W	35-17-9	31-36
	21	Dec. 2	Michigan 4-3	W	15-3-3	35-33	62	Feb. 28	@ Orlando	5-2	W :	36-17-9	26-29
	.55	Dec. 4	Long Beach 4-2	W	16-3-3	19-33	63	Mar. 5	Kansas City	3-4	· L	36-18-9	34-35
	23	Dec. 6	Long Beach 1-2	L	16-4-3	18-25	. 64	Mar. 6	Kansas City	2-5	L C	36-19-9	27-29
	24	Dec. 9	Chicago 2-6	Ŀ	16-5-3	33-32	65	Mar. 12	@ Kansas City	2-3	L ·	36-20-9	38-22
	25	Dec. 11	a Utah 3-0	W	17-5-3	18-22	66	Mar. 13	@ Chicago	3-2	W*	37-20-9	26-41
	26	Dec. 12	@ Utah 2-3	SOL	17-5-4	26-34	. 67	Mar. 17	Las Vegas	7-0	·W	38-20-9	34-31
	27	Dec. 15	@ Detroit 2:3		17-5-5	27-35	68	Mar. 19	Utah		SOL	38-20-10	28-18
	28	Dec. 16	a Milwaukee 2-4		17-6-5	: 28-23	69	Mar. 21	Utah	5-4	W	39-20-10	30-33
	29	Dec. 18	Las Vegas 3-4	SOL	17-6-6	33-29	. 70	Mar. 23	Grand Rapids	5-2	W -	40-20-10	21-33
	30	Dec.20	Las Vegas 4-2		18-6-6	34-25	. 71	Mar. 26	@ Houston		SOL	40-20-11	27-31
	31	Dec. 22	Kansas City 1-2	el L	18-7-6	28-33	72	Mar. 27	(a) Houston	4-3	W*	41-20-11	23-33
	32	Dec. 26	@ Detroit 1-5	L	18-8-6	30-38	73	Mar. 28	@ Detroit	2-3	SOL	41-20-12	12-29
	33	Dec. 27	@ Detroit 2-3	L	18-9-6	31-43	- 74	Apr. 2	@ Utah	2-3	SOL	41-20-13	33-30
	34	Dec. 29	@ Grand Rapids 4-3	. W	19-9-6	29-25	75	Apr. 3	(a) Utah	2-3	SOL .	41-20-14	19-24
	35	Dec. 31	@ Kansas City 2-6		19-10-6	29-26	76	Apr. 6	@ Las Vegas	6-4	W	42-20-14	24-41
	36	Jan. 2	. (a) Long Beach . 5-2		20-10-6	23-33	77	Apr. 7	@ Long Beach	3-0	W	43-20-14	23-26
	37	Jan. 3	@ Long Beach 2-3		20-11-6	25-31	78	Apr. 9	Michigan	1-3	ü ,	43-21-14	36-34
	38	Jan. 5	@ Las Vegas 2-1	. W	21-11-6	27-33	79	Apr. 11	Michigan	2-1	W	44-21-14	24-25
	39	Jan. 8	Utah 3-2		22-11-6	30-35	. 80	Apr. 14	Milwaukee	3-1	w	45-21-14	45-21
	40	Jan. 10	Utah 3-1	W -	23-11-6	19-40	81	Apr. 16	Chicago	3-1	W -	46-21-14	32-22
	41	Jan. 15	Orlando 2-3		23-12-6	34-22	82	Apr. 17	Chicago	4-1.	w :	47-21-14	30-35
		30111.20	51101100		LU IL U		, ., oL		Jinougo	1.51			

^{*}Game decided in a shootout • When two figures are given, Moose total is first

INDIVIDUAL STATISTICS

PLAYER 🦩	POS	GP	G,	A	PTS	+/-	PIM	SH	PCT	PLAYER	POS	GP.	G	, F	PTS	i +/-	PIM	SH	PCT	
Bowler, Bill	С	82	. 58	. 67	93	· -1	59	141	. 18.4.	Kurtz, Justin	D	38.	4	E	10	5	40-	43	9.3	٠.
Hauer, Brett	D	81	15	56	71 .	17	66	261	5.7	Brady, Neil	C	13	1	.f ∈	6	. 4	8	. 30	3.3	
Thomas, Scott	RW	78	45	25	. 70	· 9 ·	32	227	19.8	Coles, Bruce	LW ,	11	1	3	4	- 4	. 6	-17	5.9	
Intranuovo, Ralph	LW -	71	29	31	60	12	.70	173	.16.8	Winnes, Chris	C.	11	∵ 5		. 5	-3	0	24	8.3	
Tardif, Patrice	C	63	21	35	56	. 14	88	125	16.8	Shmyr, Jason	, LW	. 57	. 1	1	. 2	0.	227	. 16	6.3 🐣	
MacDonald, Jäson	RW -	82	25	- 27	52	-7	583 .	167	√ 15	Bronsard, Christian	G	33.	- 0	. 6	. 5	0	6	0	0	
Arniel, Scott	LW	· 70	16	35	51	-7	82	132	12.1 -	Shulmistra, Richard	G	. 44	0		2	0	0	0.	0	
Fearns, Kent	D	66	14	27	41	17 •	66	156	9	. DuBois, Jonathan	С	5	.7.1	· C	1	2	0	- 1	100	
Gordon, Rhett	- RW	76	14	. 53	. 37	17	61	130	10.8	Rosati, Mike	G	8	. 0	1	1	0.	. 0	0	0	
Roy, Jimmy	RW	78	10	- 16	26	14	185	. 137	7.3	Landmesser, Derek	D	1	0	. [0	. 0	0	1	0	
Bowen, Curt	LW	45	10	12	55	11	. 54.	72	13.9	Majic, Xavier	С.	- 1	• 0		. 0	0	٠. 0	.0	. 0	
Parrott, Jeff	- D	82	2	. 18	20	13	82	65	3.1	Parsons, Don .	RW	5	. 0	0	. 0	0.	0	.5	0	
Cyrenne, Cory	C .	46	4	14	18	. 5 -	18	60	6.7	Obsut, Jaroslav	D	2	. 10		. 0	. 0	, O	- 5	0.	
Chapman, Brian	D	76	3.	15	18	4	127	84	3.6	Brown, Bobby	C	5	0	0	0	0	0	0	.0	4
Stewart, Michael	D	77	5	- 10	15	-4	136	108	4.6	Stauber, Robb	G	5	. 0		· 😁 D	. 0	. 0	0	. 0	
Kennedy, Sheldon	RW *	24	7 .	7	14	-7	14.	. 44	15.9	Perrault, Kelly	D	17	0		0	4	23	21	0	
Ruark, Mike	D	53	. 5	6	11	6	179	47	10.6											

Rosati, Mike 8 479 16 2 5 1 2 236 0,937	1
Bronsard, Christian 33 1746 71 2.44 15 8 4 800 0.918	1
Shulmistra, Richard 44 2469 117 2.84 25 11 7 1153 0.908	. 2
Stauber, Robb 5 213 17 4.78 2 1 1 73 0.811	0 .
TOTALS 82 4920 236 2.88 47 21 14 2262 0.906	4



1999-00 SEASON SUMMARY (IHL)

						SCH	EDULE AND	RE	SULTS					
1	#	DATE	OPPONENT	SC	RES	RECORD	SOG	#	DATE	OPPONENT	SC ·	RES	RECORD	SOG
	1	Oct. 1	. Chicago	5-1	W .	1-0-0	27-28	42	Jan. 2.	Grand Rapids	-3-4	SOL	21-14-7	. 24-29
	2	Dct. 3	Kansas City	6-3	W	2-0-0	33-40	43	Jan. 7	Detroit	1-2	SOL	21-14-8	30-28
	3	Oct. 8	@ Detroit	2-5	L	2-1-0	25-34	44	Jan. 8	Detroit	5-3	- W	22-14-8	43-24
Ģ.	4	Oct. 9	@ Orlando	2-3	SOL	2-1-1	18-37	45	Jan. 14	@ Milwaukee	3-1	W	23-14-8	25-45
	5	Oct. 13	@ Cincinnati	4-2	W	3-1-1	29-31	46	Jan. 15	@ Chicago		a L	23-15-5	29-30
	6	Oct. 15	Cincinnati	2-3	SOL	3-1-2	35-41	47	Jan. 19	Milwaukee	4-1*	. W	24-15-8	28-26
	7 .	Oct. 17	Chicago	3-5	L	3-2-2	44-21	48	Jan. 22	Orlando	6-5	W	25-15-8	21-32
	8	Oct. 20	@ Utah	3-2	W	4-2-2	22-39	49	Jan. 23	Orlando	3-2	. W	26-15-8	21-32
١,	.9	Oct. 22	Cleveland	3-4	SOL	4-2-3	33-44	50	Jan. 27	@ Detroit	3-1	- W-	27-15-8	23-18
	10	Oct. 23	Cleveland	5-3	W .	5-2-3	32-29	51	Jan. 28	@ Cleveland	2-3	L ·	27-16-8	28-32
	11	Oct. 28	Grand Rapids.	1-4	L ·	5-3-3	27-29	52	Jan. 29	@ Michigan	1-4	* L	27-17-8	27-38
	12	Oct. 29	@ Grand Rapids	1-2	L. '	5-4-3	34-30	53	Feb. 2	Kansas City	4-2	- W -	28-17-8	34-30
	13	Oct. 30	@ Michigan	1-4.	L	5-5-3	38-27	54	Feb. 5	Long Beach	1-4	. L	28-18-8	39-29
	14	Nov. 3	Utah	2-4	, , L	5-6-3	34-29	55	Feb. 6	Long Beach	1-2	SOL	28-18-9	23-31
	15	Nov. 5	@ Cleveland	4-6	N.L	5-7-3 . 😘	34-27	56	Feb. 9	@ Chicago	0-5	Len	28-19-9	22-28
	16 -	Nov. 6	@ Cleveland	2-1 🎻	W	6-7-3	38-27	57	Feb. 11	@ Orlando	4-5	SOL	28-19-10	23-33
	17	Nov. 10	Michigan	7-5	- W	7-7-3	46-26	58	Feb. 12 •	@ Orlando	3-4	SOL	28-19-11	25-23
	18	Nov. 12	Michigan	2-1	W ·	8-7-3	25-30	59	Feb. 18	@ Houston	1-4	L	28-20-11	25-34
	19	Nov. 14	Milwaukee	7-1	. W .	9-7-3	32-35	60	Feb. 19	@ Houston	2-0	· W	29-20-11	21-25
	20	Nov. 17	Detroit	5-3	W	10-7-3	35-18	61	Feb. 22	@ Cincinnati	4-1	W	30-20-11	23-36
	21	Nov. 19	@ Kansas City	4-7	L	10-8-3	25-43	62	Feb. 25	Chicago	2-0	L	30-21-11	. 19-18
	22	Nov. 20	(a) Kansas City	. 1-4	L N	10-9-3	26-36	63	Mar. 1	@ Utah	- 2-4	- 1 L	30-22-11	35-33
	23	Nov. 23	a Detroit	5-4	W	11-9-3	30-28	64	Mar. 3	Kansas City	0-1	1	30-23-11	37-16
	24	Nov. 24	@ Cleveland	3-4	L	11-10-3	38-35	65	Mar. 4	Kansas City	6-2	W	31-23-11	29-27
Ä.	25	Nov. 26	(a) Kansas City	1-2	SOL	11-10-4	32-32	66	Mar. 7	@ Utah	5-4	W	32-23-11	33-36
	26	Nov. 27	· @ Chicago .	3-2	W*	12-10-4	24-31	67	Mar. 8	@ Utah	2-3	i i	32-24-11	27-25
	27	Dec. 1		5-4	W*	13-10-4	26-39	68	Mar. 10		1-0	W	33-24-11	21-45
	28	Dec. 3	Detroit	4-2	W	14-10-4	30-28	69	Mar. 17	Houston	2-3	SOL	33-24-12	28-30
	29	Dec. 5	Kansas City	4-3	W	15-10-4	26-46	70	Mar. 18	Houston	2-3	SOL	33-24-13	32-26
	30	Dec. 8	@ Kansas City	5-4	W*	16-10-4	12-48	71	Mar: 22	Chicago	2-3	SOL	33-24-14	19-33
	31	Dec. 10	@ Houston	1-3	i .	- 16-11-4	22-41	72	Mar. 24	@ Chicago	5-6	L.	33-25-14	24-33
	32	Dec. 11	Grand Rapids	1-4	J. 13	16-12-4	19-38	73	Mar. 26	Kansas City	3-1	W	34-25-14	24-36
	33	Dec. 12	Grand Rapids	1-2	er	16-13-4	31-24	74	Mar. 29	(a) Long Beach	1-2	ï .	34-26-14	34-21
	34 .	Dec. 15	@ Kansas City	3-2	. W*	17-13-4	32-36	75	Mar. 31	a Long Beach	0-3	i i	34-27-14	15-21
	35	Dec. 17	@ Chicago	2-1	W	18-13-4	16-46	76	Apr. 1	@ Kansas City	2-4	1154	34-28-14	32-31
	36	Dec. 18	@ Utah	3-2	W	19-13-4	19-28	77	Apr. 4	@ Utah	0-2	i i	34-29-14	27-29
	37	Dec. 19	@ Long Beach	1-3	L	19-14-4	24-31	78	Apr. 7	Michigan	3-0	W	35-29-14	29-27
	38	Dec. 22		3-2	. W	20-14-4	32-24	79	Apr. 8	Michigan	3-2	- W	36-29-14	23-39
	39	Dec. 27	Chicago	5-3	SOL	20-14-5	21-28	80	Apr. 12	Utah	1-4	2 i 3	36-30-14	40-30
10	40	Dec. 29	Utah	3-4	SOL	20-14-6	35-34	81	- Apr. 14	Long Beach	6-1	w	37-30-14	25-37
	41.	. Dec. 31	Utah	3-2	W*	21-14-6	31-29	82	Apr. 15	Long Beach	1-5	Ë	37-31-14	29-29
			, otuli	0.2			01.20	-CL		Long Doddin		-	0.0114	LU LU

Game decided in a shootout . When two figures are given, Moose total is first

INDIVIDUAL STATISTICS

	PLAYER	4	POS	GP	G	Α .	PTS	+/-	PIM	SH	PCT	PLAYER		POS	GP	G	Α	PTS	+/-	PIM	SH	PCT	•
į,	Bowler, Bill	_	C	75 •	20	42	62 .	0	.59	119	16.8	Doull, Doug		LW .	45-	- 4	4 -	8	-5	184	19	21.1	
	Hauer, Brett		D	- 77	13	47	60	2	92	233	5.6.	Pronger, Sean		C	14	3	5	8 .	-3	21	26	11.5	
	Bohonos, Lonny		C	. 63	18	33	51	0	45	179	10.1	Hancock, Quinn	13	RW	55	. 5	6	8 .	. 5	6	30	6.7	
	Montgomery, Jim		C	67	18	28.	46 .	11	111-	121	14.9	Parrott, Jeff		D.	68	1	. 5	6	7	48 🦠	. 55	1.8	
	Prokopec, Mike		. RW.	68 -	53	21	44	. 1	100	175	. 13.1	Burr, Shawn		LW	18	3,	. 5	5	5	. 6	29	10.3	
	Chapman, Brian		D.	- 80	7	30	37	-4	153	109	6.4	. Spring, Corey		RW	8	-5	2	4 .	-1	8	. 16	12.5	
	Fitzgerald, Rusty		C	. 53	18	15	33	8	31	116	15.5	Campbell, Jim		C	10	1	3.	4.	-5	10	23	4.3	
	Tardif, Patrice		C	50	12	. 18	30	1	70	92	13	Rochon, Patrick		D	1	0	1	1	1	0 '	1	0	
	Veilleux, Eric		C	73	. 14	13	27	-3	102	86	16.3	MacIntyre, Andy		LW	2	0.	1.	1	.1.	0	6	- '0	
	Roy, Jimmy		- RW	74.	12	9	21	-8	187	141	8.5	-McCambridge, Keith		D	3	0	1	1	-2	4	0	.0	
	Serov, Vlad		RW	51	11	9 .	.20	14	16	145	7.6	Wallace, Buddy		C	8 .	0	1	1	-2	5	50	Q.	
	Rodgers, Marc		RW	34	8	· 10 ·	18	-7	77	76	10.5	Calder, Shane		RW	1	0	0	0	. 0.	0	0.	0	
	Kurtz, Justin	٠.	. D	. 66	. 3	-15	18	4	94	92	3.3	Rezansoff, Jessie		RW -	1	0	0	0	. 0	0	1	0	
	Stewart, Michael		D	76	- 6	11	17	2 ·	156	130	4.6	Kesa, Dan		RW	1	0	. 0	.0 .	. 0	0 .	0	0	
	MacDonald, Jason		RW.	30	5	10	15	-7	. 77	47	10.6	Salajko, Jeff		G	3	0 -	. 0	0	. 0	0	0	0	
	Cyrenne, Cory		C	30	5	9	14	· 1°	13	49	10.2	Landmesser, Derek		D.	10	0	0	0 .	-1	4 -	8	. 0	
	Hollinger, Terry		D	18	3	10	13	-1	4	35	8.6	Shapley, Larry		RW	18	0	0	. 0	-1	. 83	3	0	
	Ruark, Mike		D .	. 75	5	7:	12	3	261	73	6.8	Legace, Manny		G	42 -	0	.0	0	. 0	6	1	0	
	Richter, Barry		D	19.	5	- 4	9	1	6	50	10	Elliott, Jason		G	43 -	· ·. 0	0	Ó	0	8	0	0	

	GOALTENDER		GP	MIN	GA	GAA	. W	, j. L	. T 🚳	SVS	%	- SO
	Legace, Manny		42	2409.	104	2.59	17	18	51	1095 .	0.913	2
	Elliott, Jason		43 🐝	2349	108	2.76	19	12	- 9	1187	0.917	1
	Arsenault, Dave		0	. 0	0	0	0	0	. 0	0	. 0	0
ş.	Salajko, Jeff	and the second	3	139	5	2.16	1	1	0	69	0.932	. 0
	TOTALS .		. 82 -	4920	237	2.89	37	31	14	.2351.	0.908	3

2000-01 SEASON SUMMARY (IHL)

								S	CHI	EDUL	E AN	D F	RE.	SULTS					9					
;		DATE	OPPONENT	SC		RES	2	RECOR	D.:	SOG	_	- #		DATE	200	OPPONENT		SC		RES		RECORD		SOG
		. Oct. 6	@ Orlando	3-4		SOL	7	0-0-1	77	29-27		43		Jan. 23		@ Houston	7	4-5		SOL		25-11-6		31-41
í		Oct. 7	@ Cleveland	. 3-4		11		0-1-1		37-24		. 43		Jan. 24		@ Kansas City		3-0		W		26-11-6		32-34
	3 🎠	Oct. 12	Houston	5-3		SOL		0-1-2		32-30		• 44		Jan. 25		@ Orlando .		0-4		Ι.,		26-12-6		29-33
L		Oct. 14	Orlando .	0-3		"Ļ".		0-5-5	40	25-23		45		Jan. 27		Milwaukee		1-3		L / /		26-13-6		38-24
Ę		- Oct. 18	@ Kansas City 🤭	5-3		W		1-2-2		25-21	7	. 48		Jan. 31		Chicago		0-3		L	4	26-14-6		30-20
E		Oct. 20	@ Grand Rapids	3-1	124	W		5-5-5		28-33		4		Feb. 2		Chicago		2-4	925	L		26-15-6		26-33
1		Oct. 21	@ Detroit	2-1		W		3-2-2		20-33		48		 Feb. 4 		Utah •		0-5		L		26-16-6		38-20
. 8	3	Oct. 27	Cleveland	4-3		·W* ·		4-2-2		28-33		- 49	3	Feb. 9		@ Orlando		0-1		L		26-17-6		30-22
5	3 ,	Nov. 3	@ Houston	3-2		OTW		5-2-2		23-24		50) '	Feb. 10		@ Orlando		1-2		L.		26-18-6	. 7	24-31
1		Nov. 4	@ Houston	2-1		OTW		6-2-2		17-19		5		Feb. 11		@ Cleveland		- 3-4		L		26-19-6		33-27
1	1	Nov. 11	Orlando	6-4		W		7-2-2		21-32		58	2	Feb. 14		Cleveland		4-1		W :		27-19-6		35-28
1	2	Nov. 12	Orlando	. 4-2		W .		8-2-2		33-30		. 53		Feb. 16		Cleveland		3-4		SOL.		27-19-7	7	27-22.
1	3 .	Nov. 15	Kansas City	4-2	42	W		9-2-2		25-36		-54	Į	Feb. 17		Detroit		2-1		W.		28-19-7	1.5	31-20 °
1	4	Nov. 17 -	@ Grand Rapids	2-1		. W*		10-2-2		37-23		• 55	ā,·	Feb. 19		@ Cincinnati		4-1		W		29-19-7	19.8	32-26
-1	5 .	Nov. 18	@ Chicago	2-3	14	Lin		10-3-2	1	31-26		56	3 .	Feb. 21		@ Milwaukee		1-7		L		29-20-7	í	26-32
1	6 .	Nov. 19	Grand Rapids	3-1		W		11-3-2		20-36		5	7 -	Feb. 24		@ Kansas City	79	3-0		W		30-20-7	. 3	32-35
1	7	Nov. 24	@ Kansas City	3-5		L		11-4-2		32-36		58	3	Feb. 25		@ Chicago		1-3		L.	•	30-21-7	í	22-29
1	8	Nov. 25	@ Kansas City	6-4		w .		12-4-2		41-24		59	3	Feb. 28		Cincinnati		5-4		W*		31-21-7	. 1	33-31
1	9	Dec. 1	. Grand Rapids	3-1		W		13-4-2		27-21		60).	Mar. 2		Cincinnati		7-6		W*		32-21-7	:	38-37
2	n ·	Dec. 2	Grand Rapids	2-3	76	L		13-5-2		.33-37		6	Ď.	Mar. 4.*		Houston		4-6		L		32-22-7	70	28-29
2		Dec. 6	Detroit	5-4		. W*		14-5-2		38-27		- 6		Mar. 7		@ Grand Rapids		3-2	100	W		33-22-7		26-35
5		Dec. 8	Utah	1-2		L		. 14-6-2		52-20		63	3	Mar. 9		@ Houston		1-2		SOL		33-22-8		25-19
2		Dec. 9	Utah	2-1		W		15-6-2		39-26		64		Mar. 10		@ Milwaukee		2-3		OTL		33-22-9		33-25
2		Dec. 12	@ Cincinnati	2-5		Ľ.		15-7-2		38-31		6		Mar. 11		@ Cincinnati		2-9		L		33-23-9		36-46
2		Dec. 14	@ Detroit	3-4		SOL		15-7-3		43-20		66		Mar. 14		Kansas City		0-3		Ĺ		33-24-9		32-23
2		Dec. 16	@ Utah	2-1		W		16-7-3		32-37		6		Mar. 16		Kansas City		1-2		SOL		33-24-10		40-31
2		Dec. 19	@ Utah	4-2		w		17-7-3		31-36		68		Mar. 17		@ Utah		1-2		L.		33-25-10		25-40
2		Dec. 21	Houston	5-1		W		18-7-3		. 34-27		- 69		Mar. 18		Utah		2-1		W*		34-25-10		32-32
	9	Dec. 22	Houston	3-5		L.		18-8-3		36-30		70		Mar. 21		Utah		3-4		ï		34-26-10		32-25
3		Dec. 27	Detroit	10-3		w		19-8-3		33-24		7		Mar. 24		Houston	100	4-2		w.		35-26-10		32-38
3		Dec. 29	Kansas City	5-4		W		20-8-3		52-24	100	72		Mar. 25		Houston		7-1		W		36-26-10		30-26
3		Dec. 31	Cincinnati	2-4		Ľ		20-9-3	450	32-30		73		Mar. 28		@ Kansas City		3-4	200	ï		36-27-10		29-35
3		Jan. 2	a Milwaukee	1-2		-OTI		20-9-4		39-27		• 74		Mar. 31		@ Houston		1-2		SOL		36-27-11		33-29
3		Jan. 3	@ Chicago	7-5		W		21-9-4	34	30-41		75		Apr. 1	• 1	@ Houston	. **	0-2		L		36-28-11		24-22
3		Jan. 5	@ Cleveland	4-2		W		22-9-4		35-35		76		Apr. 4		Cincinnati		3-1		w.		37-28-11		28-19
-3		Jan. 10	Chicago	1-3		L		22-10-4	8	. 33-24		7		Apr. 7		Cincinnati		4-2		W		38-28-11		40-14
3		Jan: 12	Chicago	2-1		W		23-10-4	71.	28-29		. 78		Apr. 8		Kansas City		2-5		L		38-29-11		33-27
3		Jan: 12 Jan: 13	Milwaukee	2-4		L		23-10-4		39-15		79		Apr. 10		@ Cincinnati		2-3		OTL		38-29-11		39-35
3		Jan. 13 Jan. 17	@ Grand Rapids	0-1		SOL		23-11-4		36-33		81		Apr. 10 Apr. 11		@ Chicago		1-6	5. T	L		38-30-12		32-31
4		Jan. 19	@ Utah	3-2		W .		24-11-5		34-30		. 8		Apr. 14		Chicago		3-1		W		39-30-12		33-35
4		Jan. 19 Jan. 20	a Utah	2-1		W*		25-11-5		26-39		8		Apr. 14 Apr. 15				0-3		W		39-31-12		31-22
	-		gi utan shootout • When two figure:					c3-11-0		cu-39		8	=	мрг. 10		Chicago		U-3		L		20,21,15	7.5	21.55

^{*} Game decided in a shootout • When two figures are given, Moose total is first

INDIVIDUAL STATISTICS

ŕ	PLAYER 🦩	POS	GP	G	. A	PTS	+/-	PIM	SH	PCT	PLAYER		POS	GP	G	. A	PTS	+/-	PIM	SH	PCT	
	Brule, Steve	С	78	. 51	48	69	5	55	583	7.4	Cyrenne, Cory		C.	15.	5	5	*. 7	. 0	8 -	11	18.2	ŀ
	Hauer, Brett	D	82	17	42	59	-15 .	52	233	7.3	Darling, Dion		D	72	. 0	. 7	7.	-1	188	. 71	0 -	
	Kesa, Dan	RW · ·	79	16	31	. 47	-10	48	102	15.7	Angelstad, Mel	-	LW ,	67	1	5	6 🐪	2	. 232	- 21	4.8	
	Fitzgerald, Rusty	С .	77	30	15	45	-5	35	161	18.6	Olivier, Simon		D.	17	0.1	. 3	4	3	18	42	2.4	
	Pronger, Sean	C	82	18	• 21	39	. 7	85	505	8.9	Dollas, Bobby		. D	. 8	' 1	. 5	3	-3.	5	. 11	9.1 🐣	
	Ast, Doug	C	82	15	- 23	38	-6	77	117	12:8	Morrow, Scott	42	'LW	. 8	- 1	. 2	3 '	-4	6	21	4.8	
	Boucher, Philippe	D	- 45	10	55	32	1	39	201	5 -	Benazic, Cal		D -	. 22	0	. 5	2.	1	40	38 🖥	0	
	Roy, Jimmy	LW	• 77	18	13	31	6**	150	174	10.3	Copley, Randy		LW	3	. 0	- 1	1	0	2	- 5	-0 -	
	Kurtz, Justin	· . D.	69	- 8	. 55	. 30	1	62	126	6.3	Rempel, Nathan		RW	12	0	1	1	-4	19	11	0	
	Chapman, Brian	D	82	. 5	- 21	- 26	17	126	113	4.4	Hedberg, Johan		G	46	0	. 1	1	0	10	0	0 .	
	Goneau, Daniel	LW	58	10	14	24	0	26	107	9.3	Miller, Aren		G	-1	0	0	0	0	٠.0	.0	.0	
	Thomas, Scott	RW ·	55	9	. 14	53	4	21	63	14.3	Briere, Steve		G	1 -	0.	0	. 0	0.	0	0	0	
	MacLean, John	RW .	35	6	12	18	-12	28	93	6.5	Tropper, Marc		RW	1	. 0	0	. 0	-1	, O	0	0.	
	Richardson, Bruce	С	51	8	9	17	7	131	57	14	Moore, Barrie		LW	5	0	0	. 0	0	0	3	.0	٠.
	Young, B.J.	RW	33	8	7	. 15	0	47	89	9	Demmans, Trevor		D	4	. 0	.0	· 0	5	. 0	2 .	0	
	Leonov, Dmitri	LW -	57	6	. 8	14	-8	67.	. 77	7.8	Blanchard, Sean		D	7	0	0	0	0	41.	10	0	
	Ruark, Mike	D	81	. 0	. 8	8	0	194	92 .	0	Salajko, Jeff		G	11	0	0	0	0	2	0	0	
	Podollan, Jason	RW '	16	-5	5	7	-1	10	37	13.5	Wregget, Ken		G	30	0	. 0	0 -	. 0	6	0.	0	

LTENDER	

GUALIENDER	 200	6 GP 14	IVIII	GA G	AA : VV	article of the	Est.		575	70	50
Salajko, Jeff		- 11	621	26 . 2.	51 4	19	5	1	286	0.917	0
Hedberg, Johan		46	2697	115 2.	56 23		13	7.	1193	0.912	1 .
Wregget, Ken		30	1602	72 2	.7 11		13	4	648	0.9	. 2
Miller, Aren	$A_{ij} = A_{ij}$	1	60	1	1 1		0 .	0	35 🐪	0.972	0 .
Briere, Steve		1	. 10	0)- 0		0	0 / 7	0	0	0
TOTALS:		85.	5006	230 🗼 2.	76 39		31	. 15	2162	0.904	3



2001-02 SEASON SUMMARY (AHL)

			$Y = \{ x \in X \mid x \in X \}$			SCI	IEDULE AI	ND RI	ESULTS		•			
	# 4	DATE	OPPONENT	SC	RES	RECORD	SOG	#	DATE	OPPONENT	SC	RES :	RECORD	SOG
	1	Oct. 5	@ Saint John	1-3	L	0-1-0-0	18-30	41	Jan. 6	@ Chicago	6-3	W.	21-17-1-2	. 34-31
	2	Oct. 6	@ Saint John	2-4	-153°	0-2-0-0	38-28	. 42	Jan. 9	Milwaukee	4-3	. W-	22-17-1-2	31-37
	3	Oct. 12	St. John's	3-4*	OTL	0-2-0-1	40-21	43	Jan. 11	@ Grand Rapids	1-3	L	22-18-1-2	25-26
6	4	Oct. 13	St. John's	5-1	W	1-2-0-1	39-33	44	Jan.12	@ Milwaukee	3-5	L	22-19-1-2	43-36
	5	Oct. 19	@ St. John's	4-0	W	2-2-0-1	39-38 🤫	45	Jan.13	@ Chicago	5-4	W	23-19-1-2	44-30
	6	Oct. 20	@ St. John's	0-4	. L	2-3-0-1	59-55	46	Jan. 16	@ Grand Rapids	4-0	· W	24-19-1-2	29-37
	7 .	Oct. 24	Milwaukee	5-8	L.	2-4-0-1	40-23	47	Jan.18	@ Utah	4-3	W	25-19-1-2	40-27
	8	Oct. 26	Saint John	2-3	OTL	2-4-0-2	20-32	48	Jan. 19	@ Utah	0-2	L	25-20-1-2	25-32
	9	Oct. 27	Saint John	3-0	W	3-4-0-2	32-24	49	Jan. 22	Chicago	4-4	T	25-20-2-2	29-37
	10	Nov. 2	@ Milwaukee	5-2	W .	4-4-0-2	35-28	50	Jan. 23	Chicago	.4-4	T ·	25-20-3-2	40-35
	11	Nov. 3	@ Grand Rapids	1-7	L	4-5-0-2	33-33	.51	Jan. 25	Milwaukee	2-4	* L	25-21-3-2	31-21
	12	Nov. 7	Quebec	5-4	W .	5-5-0-2	37-20	52	Jan.26	Milwaukee	3-1	· W ·	26-21-3-2	27-36
	13	Nov. 8	Quebec	6-4	W	6-5-0-2	40-25	53	Feb. 1	Hartford	6-2	. W	27-21-3-2	31-24
	14	Nov. 11	Utah	2-1	OTW	7-5-0-2	36-32	54	Feb. 2	Hartford	1-3	1 Live	27-22-3-2	22-40
	15 .	Nov. 13	@ Houston	4-2	W	8-5-0-2	· 24-28	55	Feb. 5	@ Quebec	2-3	Lend	27-23-3-2	36-26
	16 -	Nov. 14	@ Houston	3-5 🎻	L	8-6-0-2	28-26	56	Feb. 8	@ St. John's	2-6	Γ,	27-24-3-2	36-34
	17	Nov. 16	Hamilton	4-5	4 L 45	8-7-0-2	35-29	57	Feb.10 •	@ St. John's	4-7	L	27-25-3-2	48-21
	18	Nov. 17	Hamilton	2-7	L.	8-8-0-2	. 26-27	58	Feb.16	St. John's	4-3	W	28-25-3-2	42-24
	19	Nov. 23	Utah	7-1	W	9-8-0-2	38-28	59	Feb.17	St. John's	5-4	· W	29-25-3-2	33-33
	20	Nov. 24	Utah	5-3	W	10-8-0-2	30-32	60	Feb.22	@ Hamilton	5-6	OTL	29-25-3-3	36-33
	21	Nov. 30	@ Saint John	5-1	W	11-8-0-2	22-42	61	Feb. 23	@ Hamilton	7-5	W	30-25-3-3	.35-24
	22	Dec. 1	a Saint John	. 3-2	W	12-8-0-2	28-28	62	Feb. 27	Grand Rapids	1-2	a L	30-26-3-3	25-31
'n,	23	Dec. 3	a Ouebec	1-2	- L - S	12-9-0-2	32-24	63	Mar. 1	Duebec	1-5	TL 35	30-27-3-3	40-26
	24	Dec. 5	@ Ouebec	5-4	W	13-9-0-2	43-17	64	Mar.3	Ouebec	3-5	L	30-28-3-3	*32-24
Ü	25	Dec. 7	@ Utah	3-3	T :	13-9-1-2	40-33	. 65	Mar. 8	Hamilton	4-3	W	31-28-3-3	26-22
	26	Dec. 8	O Utah:	3-2	W	14-9-1-2	24-24	66	Mar. 10	Hamilton	1-3	L ·	31-29-3-3	27-25
	27	Dec. 9	@ Houston	2-4	L	14-10-1-2	42-25	67	Mar. 13	@ Grand Rapids	1-2	L	31-30-3-3	28-23
	28	Dec. 12	Chicago	1-5	La	14-11-1-2	46-18	68	.Mar. 15	Grand Rapids	5-0	W	32-30-3-3	28-31
	29	Dec. 14	Hamilton	7-3	W.	15-11-1-2	47-24	69	Mar. 17	Saint John	5-2	W	33-30-3-3	24-28
	30	Dec. 15	Hamilton	6-3	W	16-11-1-2	45-20	70	Mar. 20	Saint John	6-0	W ·	34-30-3-3	28-43
	31	Dec. 19	Grand Rapids	2-3	L . "	16-12-1-2	24-33	71	Mar. 22	Houston	3-4	Γ.	34-31-3-3	23-24
	32	Dec. 21	Houston	4-6	LN	16-13-1-2	25-34	72	Mar. 24	Houston	5-2	W	35-31-3-3	28-27
	33	Dec. 22	Houston	3-5	-1	16-14-1-2	27-32	73	· Mar. 27	* Milwaukee	2-1	W	36-31-3-3	28-28
	34	Dec. 27	Chicago	4-0	· W	17-14-1-2	27-36	74	Mar. 29	@ Hartford	1-0	W	37-31-3-3	20-27
	35	Dec. 28	@ Houston	2-1	W	18-14-1-2	25-26	75	Mar. 30	@ Hartford	3-4	OTL	37-31-3-4	30-27
	36	Dec. 29	@ Chicago	6-3	W	19-14-1-2	29-33	76	Apr. 1	@ Ouebec	5-3	W	38-31-3-4	21-33
	37	Dec. 31	Utah	2-3	ii.	19-15-1-2	25-32	77	Apr. 3	@ Chicago	5-4	:ntw	39-31-3-4	26-37
	38	Jan. 2	@ Hamilton	4-3	W .	20-15-1-2	33-37	78	Apr. 5	@ Hamilton	2-2	T	39-31-4-4	34-35
	39	Jan. 4	@ Hamilton	1-7	-1	20-16-1-2	36-28	79	Apr. 6	@ Hamilton	3-4	8 i - 3	39-32-4-4	25-29

Game decided in a shootout · When two figures are given, Moose total is first

INDIVIDUAL STATISTICS

	PLAYER	١.	POS	GP	G	A	PT	S	+/-	PIM	SH	PCT	PLAYER •		POS	GP	G.	· A	PTS	+/-	PIM	SH	PCT	ŀ
	Kariya, Steve		LW	67 •	25	37	6	2	.0	-,48	179	14 .	Hay, Darrell		-D -	53	- 5	8 -	13	1	29	- 77	6.5	
ď	Savage, Andre		C	- 76	35	26	6	1 .	14	115	182	19.2	*Tezikov, Alexei		D	28 -	. 5	6	11	-4	16	50	10	
	Ready, Ryan		LW.	- 72	23	32	5	ā	0	73	182	12.6	Druken, Harold		C	11	. 5	9	11 .	5	4	16	12.5	
	Kurtz, Justin		D	52	10	29.	39	Э,	-10	64	122	8.2	Bouck, Tyler		RW :	50	4	. 4	8	3	25 📞	. 32	12.5	
	Roy, Jimmy		LW.	73 -	16	. 55	31	3 .	22	167	155	13.1	Fedorov, Fedor		C	. 8	2	1	3	3	. 6	8	25	
	Reid, Brandon		C.	60	18	. 19	. 3	7	.5	6	125	14.4	Martynyuk, Denis		LW	15	.1	2	. 3 .	3 *	. 0	8	12.5	
	Holden, Josh		C	. 68	16	17	33	3 .	-1	187	165	9.7	Cabana, Paul		RW	- 4	0	1.	1.	1	- 4	4	0-	
	Cipolla, Jason		C	67	12	. 21	33	3	-1	58	115	10.4	Bonni, Ryan		D	11	0	1	1	-6	33	12	0	
	Leeb, Brad		- LW	60	. 17	15	- 3	2	-6	45	155	. 11	Auld, Alex		G	21	0.	1.	1	.0	0	0	- '0	
	Kavanagh, Pat		RW	70.	13	19	3	2	4	. 100	117	11.1	-Brochu, Martin		G	.58	0	1	1	0	5	0	0	
	Chapman, Brian		D	72	. 5	30		2	.7	95	96	2.1	Michaud, Alfie	- 4	G	35.	0	1	1	0	7	0	Q.	
	Vasiljevs, Herbert		RW	31	12	- 14	. 20	3	6	10	81	14.8	Darby, Regan	100	D	39	0	1	1	2	196	26,	0	
	Allen, Bryan		D	. 68	. 7	18	25	5	1	121	112	6.3	Swanson, Kevin		G .	1	0	. 0	0	. 0	0	0	0	
	Komarniski, Zenith		D	77	5	20	5	ō	0 ·	153	150	3.3	Salajko, Jeff		G	1	0	. 0	.0 -	. 0	0	. 0	0	
	Helmer, Bryan		D •-	34	6	18	5/	4	18	69	76	7.9	Luciùk, Andrew		LW	-1 .	. 0	. 0	0	0	0	0	0	
	Warriner, Todd		LW	30	7	. 13	. 50)	-6	32	101	6.9	Greenough, Nick		* RW	2	0	. 0	0	. 0	5 .	1	. 0	
	Morrison, Justin		RW	64	10	9	19	3	-7	37	85	11.8	Fichaud, Eric		G	5	0	. 0	. 0	0	. 0	0	0	
	Chubarov, Artem		С.	. 19	7	12	19	3	8	4	55	12.7	Scissons, Jeff		C	7	0	.0	0	· -1	5 -	3	0	
	Brown, Mike		LW	31.	7		16	3	1	155	47	14.9	Norrie, Jason		**RW **	7 -	· ·. 0	0	0	-1	. 55	1	0	
	Vydareny, Rene		n	61	3	- 11	14	1	18	15	52	5.8												

	GUALIENDER	(* <u>.</u>	۵P	INITIN	ΒA	GAA .	VV		L	45	₹• 5V5	· 70	- 50	
	Michaud, Alfie		32	1749	78	2.68	16		10	1-	760	0.907	4	٠
	Fichaud, Eric		5 🐝	279	13	2.8	. 2	•	. 3	• 0	121	0.903	1	
	Swanson, Kevin		ľ	20	1	3	0		0	. 0	. 10	0.909	0	٠
s	Brochu, Martin	and the second	29	1625	91	3.36	10		14	3	. 683	0.882	1	
	Auld, Alex		. 21	1104	65	3.53	11		9	10	. 483	0.881	1	
	Salajko, Jeff	The second of the second	11.	40	6	9	0	1.5	1	0	16 -	0.727	0	
	TOTALS		. 80	4838	260	3.22	39 .		37	- 4	2073	0.889	7.	

2002-03 SEASON SUMMARY (AHL)

				1	ar en se	SCH	EDULI	E AND	RE	SULTS					9		
- 2	#	DATE	OPPONENT	SC	RES	RECORD	SOG	1	#	DATE		OPPONENT		SC	RES	RECORD	SOG
_	1	. Oct. 11	Worcester	4-1	W	1-0-0-0	42-35		41	Jan. 11		Hartford		4-0	W	19-18-4-0	. 26-33
	2	Oct. 12	Worcester	6-4	W	2-0-0-0	55-59	100	42	Jan. 15		@ San Antonio		1-2	1 E 2	19-19-4-0	24-32
	3 .	Oct. 14	@ Lowell	.3-2	. W	3-0-0-0	33-32	1 (4)	43	Jan. 18		@ Houston,		1-4	L. T	19-20-4-0	18-26
	4	Oct. 18	@ Saint John	2-4	L'.	3-1-0-0 🛶	30-24		44	Jan. 19		@ Houston		1-6	L/25	19-21-4-0	25-42
	5	Oct. 19	@ Saint John 🐣	2-4	Ĺ	3-2-0-0	34-25	100	45	Jan. 21		Saint John		2-1	W	20-21-4-0	14-36
	6	Oct. 20	@ Portland	5-5	er. The	3-2-1-0	42-36		46	Jan. 22		Saint John		3-5	gar Lind	20-22-4-0	36-31
	7	Oct. 22	@ St. John's	.4-5	L	3-3-1-0	44-38		47	 Jan. 24 	4	Hamilton.		5-3	W	21-22-4-0	28-17
	В	Oct. 23	@ St. John's	1-4	i i	· 3-4-1-0	41-35		48	Jan. 25		Hamilton		5-8	L	21-23-4-0	26-26
	9 .	Oct. 25	Springfield	6-4	W	4-4-1-0	31-26		49	Jan. 28		Chicago		4-3	W	22-23-4-0	40-26
.]	0 -	Oct. 26	Springfield	1-3	L	4-5-1-0	49-29		50	Jan. 29		Chicago		5-4	W	23-23-4-0	24-23
•	1	Oct. 30	@ Hartford	4-3	OTW	5-5-1-0	40-21		51.	Jan. 31		@ Hamilton		2-3	1 7 c	23-24-4-0	42-26
1	2	Nov. 1	@ Portland	2-5	L to	5-6-1-0	44-28		52	Feb. 1		@ Hamilton		3-2	OTW.	24-24-4-0	30-28
1	3 .	Nov. 2	@ Worcester	6-7	L	5-7-1-0	. 25-37		53	* Feb. 5*		@ Manchester		5-5	. T.	24-24-5-0	26-38
- 1	4	Nov. 3 -	@ Lowell	5-3	. W -	6-7-1-0	44-32	- C	54-	Feb. 7		Manchester		1-5	100	24-25-5-0	37-31
- 4	5	Nov. 8	Lowell	3-1	w.	7-7-1-0	30-32		55	Feb. 8		@ Springfield		3-3	*T /	24-25-6-0	39-32
1	.6	Nov. 9	Lowell	2-1	. W	8-7-1-0	24-31		56	Feb. 9		@ Providence	79	2-4	of L	24-26-6-0	35-17
	7	Nov. 12	@ Grand Rapids	0-4	L	8-8-1-0	15-37		57	Feb. 13		Hamilton		2-4		24-27-6-0	23-32
1	.8	Nov. 15	San Antonio	2-2	. т.	8-8-2-0	35-30		58	Feb. 14		Hamilton		1-4	L	24-28-6-0	39-28
1	.9	Nov. 16	San Antonio	2-2	-T	8-8-3-0	33-26		59	Feb. 19		Houston		5-2	. W .	25-28-6-0	27-29
6	.0	Nov. 22	Saint John	5-3	W	9-8-3-0	.30-29		60	Feb. 21		Houston		3-3	T	25-28-7-0	30-35
	21	· Nov. 23	Saint John	4-3	W	10-8-3-0	19-32		61	Feb. 23		St. John's		5-2	W	26-28-7-0	21-33
ď	22	Nov. 29	Utah	2-5	Γ	10-9-3-0	27-27		62	Feb. 25		St. John's		2-1	* W	27-28-7-0	24-22
í	. 3	Nov. 30	Utah	2-4	L	10-10-3-0	48-29		63	Feb. 28		ක Saint John		4-2	W	28-28-7-0	28-36
6	4	Dec. 4	@ Hartford	1-3	L'	10-11-3-0	32-34		64 -	Mar. 2	42	@ Hamilton		0-1		28-29-7-0	24-32
í	25	Dec. 6	@ Bridgeport	4-0	W	11-11-3-0	29-30		65	Mar. 5		@ Bridgeport		4-2	W	29-29-7-0	23-38
í	6	Dec. 7	@ Springfield	3-2	W	12-11-3-0	25-31		66	Mar. 7		@ Providence		5-1	· W	30-29-7-0	32-30
	7	Dec. 8	@ Worcester	5-2	W	13-11-3-0	32-37		67	Mar. 8		@ Saint John		3-0.	W	31-29-7-0	17-41
	8 .	Dec. 11	Manchester	1-2	S I	13-12-3-0	29-20	100	68	Mar. 11		Milwaukee		6-3	· W	32-29-7-0	36-26
	9	Dec. 13	Manchester	4-3	OTW	14-12-3-0	24-32		69	Mar. 12		Milwaukee		2-3	. " Ï	32-30-7-0	31-30
. 8	10	Dec. 14	Grand Rapids	2-3	L	14-13-3-0	28-19		70	Mar. 14		Portland	100	2-1	W.	33-30-7-0	33-35
	31 -	Dec. 17	Grand Rapids	2-4	L	14-14-3-0	25-22		71	Mar. 16		Portland		2-2	1	33-30-8-0	27-41
3	32	Dec. 20	St. John's	1-3	L	14-15-3-0	29-26		72	Mar. 19		Milwaukee		2-0	W	34-30-8-0	25-29
	13	Dec. 21	St. John's	4-2	- · W	15-15-3-0	44-26	* 1	73	Mar. 20		@ Grand Rapids	20	3-4	OTL	34-30-8-1	28-31
3	14	Dec. 28	Bridgeport	4-0	. W	16-15-3-0	23-23		74	Mar. 22		@ Chicago		2-3	OTL	. 34-30-8-2	26-34
	15	Dec. 31	Bridgeport	4-2	W	17-15-3-0	39-33	1.3	75	Mar. 23		@ Milwaukee		3-1	W	35-30-8-2	19-44
	16	Jan. 2	@ Utah	4-0	W	18-15-3-0	. 38-20		76	Mar. 28		Providence		2-5	ï	35-31-8-2	39-32
	37	Jan. 4	@ Utah	2-6	di di	18-16-3-0	28-36		77	Mar. 30		Providence		4-3	OTW	36-31-8-2	35-20
	18	Jan. 5	a San Antonio	1-1	T	18-16-4-0	32-24		78	Apr. 2		@ St. John's		2-4	L	36-32-8-2	37-34
	9	Jan. 8	@ Chicago	2-4	i i	18-17-4-0	27-37		79	Apr. 4		@ St. John's		3-2	OTW	37-32-8-2	48-27
	10	Jan. 10	Hartford	- 1-2	i i e	18-18-4-0	26-20		80	Apr. 5		@ Hamilton ·		2-5	A. L. L.	37-33-8-2	32-29
	٠.		7.		- 10 Tue			137						77	-		

^{*} Game decided in a shootout • When two figures are given, Moose total is first

INDI	VTDUAI	STAT	ISTICS

٠	PLAYER 😽	POS	GP	G	. A	PTS	+/-	PIM	SH	PCT	PLAYER		POS	GP	G	. A	PTS	+/-	PIM	SH	PCT
	Reid, Brandon	С	73	. 18	36	54	. 1	18	145	12.4	Nielsen, Chris		C.	33.	3	10	. 13	. 5	13-	-	- 72
	Ready, Ryan	LW	68	24	26	50 .	1	52	199	12.1	Hay, Darrell		D	43	. 3	. 10	13	. 3	29	. 66	4.5
	King, Jason	RW:	67	20	20	. 40	3	15	151	13.2	Herperger, Chris	-	C	15	. 6	6	12 😁	-8	. 12	54 <u>—</u> (A -
	Kurtz, Justin	D .	71	11.	. 29	40	-3	.65	150	.,7.3	Jokela, Mikko		D.	35	. 3	. 7	10	0	17	-22-	÷
	Vasiljevs, Herbert	RW	69	10	• 29	39	8	30	168	5.9	Vydareny, Rene		. D	71	. 5	8	10	-15	46	. 69	2.9 💁
	Baumgartner, Nolan	D .	59	. 8	- 31	39	15	85 .	109	7.3	Goulet, Jason	12	. C	23.	1	. 2	3 '	1	2	14	7.1
	Bouck, Tyler	RW	· 76	10	28	38	8	103	113	8.8 -	Lindgren, Mats .		LW	. 4	0 '	. 1	1.	·-1	6	.5	0
	Helmer, Bryan	D	60	.7	24	31	-10 •	82	147	4.8	Allen, Bryan		D	7	. 7.0	. 1	1	3	4	16	.0 .
	Kavanagh, Pat	RW	63	15	15	. 30	7. *	96	127	11.8	Moss, Tyler		G	42	0	1	. 1	0.	20	0	D.
	Kariya, Steve	LW	38	14	. 14	28	-5	18	103	13.6	Skudra, Peter		G	1	0	. 0	0	0	0	0	0 .
	Farkas, Jeff	C	39	11	14	25	-4	28	113	9.7	Minard, Mike		G	\$41 ·	0	.0	. 0	0	·. 0	.0	.0
	Komarniski, Zenith	LW ·	53	15	8	. 53	-6	94	127	11.8	Smith, Tim		F	3	Ò	0	. 0	-2	0	0	0
	Fedorov, Fedor	С.	50	10	13	23	-4	61	98	10.2	Shmyr, Jason		LW	4	0	0 -	0	0	. 2	- 2	0.*
	Obsut, Jaroslav	D	60	6.	- 13	19	5	-59	93	6.5	Payette, Andre		LW	8	. 0	0.	. 0	-1	67	1	.0 ,.
	Smith, Nathan	C	53	9	8	17	6	30	47	19.1	Martynyuk, Denis		· LW	8	0	.0	. 0	· -1	- 4	8 .	0
	Chapman, Brian	Ď	60	3.	. 14	17	6	65.	· 65	4.6	Darby, Regan		D	10	0.	0	0	-7	30	1 .	0
	Morrison, Justin	RW	30	. 10	6	16	-3	13	54	18.5	St. Croix, Chris		D	10	0.	0	0	0	12	10	0
	Roy, Jimmy	LW .	50	-5	10	15	.0	95	91	5.5	Auld, Alex		G	37	. 0	. 0	0 -	. 0	. 4	0	0
	Projehood John	RW	417	5	10	15	. 3	109	ЦΩ	10.4											

			-		
12117	1 I L N	HED	STAT	1611	1.6

DUALIENDER		277.	UF .*	IVITIA	UM.	UAA		*.	L'		. 3 4 3	/0	30
Auld, Alex			37	5508	97	2.64	15	100	19	3	955_	0.908	3
Moss, Tyler			42	2502	117	2.81	21		15 👻	5.	1166	0.909	3
Skudra, Peter			1	60	3	3	1	2.5	0	0	29	0.906	. 0
Minard, Mike	100		1	59	5 .	5.06	0		1	0	24	0.828	0 .
TOTALS			80	4853	228 .	2.82	37		35	8	2174	0.905	6



2003-04 SEASON SUMMARY (AHL)

			No.			SCH	IEDULE AN	D RI	ESULTS					
	#	DATE	OPPONENT	SC	RES	RECORD	SOG	#	DATE	OPPONENT	SC	RES	RECORD	SOG
J	1	Oct. 11	. St. John's	4-5	* L .	0-1-0-0	26-32	41	Jan. 9	@ Rochester	3-2	W	16-18-6-1	. 25-32
	2	Oct. 13	St. John's	6-2	W	1-1-0-0	33-24	42	Jan. 10	@ Hamilton	0-6	1 L	16-19-6-1	25-46
	3	Oct. 15	@ Milwaukee	1-1	T	1-1-1-0	24-37	43	Jan. 11	@ Rochester	1-2	- L 1	16-20-6-1	26-30
Ģ.	4	Oct. 16	@ Chicago	3-4	OTL	1-1-1-1	26-41	44	Jan. 14	@ Grand Rapids	3-3	T.	16-20-7-1	27-32
	5	Oct. 18	@ St. John's	1-3	L	1-2-1-1	35-27	45	Jan. 16	@ Cincinnati	3-4	OTL	16-20-7-2	31-36
	6	Oct. 19	@ St. John's	4-1	-W	2-2-1-1	41-35	46	Jan. 17	@ Chicago	1-5°	5. L	16-21-7-2	20-41
	7	Oct. 22	Hamilton	1-2	L	2-3-1-1	26-27	47	Jan. 23	Toronto	0-4	L	16-22-7-2	24-27
	8 .	Oct. 24	Hamilton	0-5	L	2-4-1-1	23-34	48	Jan. 24	Toronto	4-2	W	17-22-7-2	34-23
	.9	Oct. 26	Binghamton	1-3	E.	2-5-1-1	23-24	49	Jan. 30	Houston	2-5	- B	17-23-7-2	34-26
	10	Oct. 28	Binghamton	5-5	Τ .	2-5-2-1	40-19	50	Jan. 31	Houston	7-2	W	18-23-7-2	36-30
	11	Oct. 31	@ San Antonio	2-3	L • * *	2-6-2-1	33-27	.51	Feb. 5	@ Cleveland	5-2	W	19-23-7-2	31-28
	15	Nov. 2	@ Houston	1-2	L	2-7-2-1	14-30	52	* Feb. 6	@ Rochester	4-1	- W -	20-23-7-2	24-29
	13	Nov.4	@ Houston	3-1.	W	3-7-2-1	38-28	53	Feb. 7	@ Cleveland	1-5	, L	20-24-7-2	26-34
	14	. Nov. 5	@ San Antonio	1-4	. L	3-8-2-1	41-21	54	Feb. 11	@ Milwaukee	1-5	L	20-25-7-2	19-41
	15	Nov. 7	Chicago	1-2	, F	3-9-2-1	34-20	55	Feb.13	@ Grand Rapids	. 0-4	L et al.	20-26-7-2	22-23
	16 -	Nov. 8	Chicago -	3-3 🎻	T	3-9-3-1	29-28	56	Feb. 14	@ Cincinnati	1-3	L	20-27-7-2	32-27
	17	Nov. 12	@ Utah	2-5	- L	3-10-3-1	21-28	57	Feb. 15	@ Hamilton	2-4	L .	20-28-7-2	22-37
	18	* Nov. 15	@ Utah	3-1	W -:	4-10-3-1	30-26	58	Feb. 20	San Antonio	5-0	W	.21-28-7-2	27-37
	19	Nov. 21	Cincinnati	4-2	W	5-10-3-1	36-29	59	Feb. 21	San Antonio	3-2	· W	22-28-7-2	23-38
	50	Nov. 22	Cincinnati	2-1	W	6-10-3-1	27-31	60	Feb. 24	Albany	5-5	Τ ,	55-58-8-5	29-32
	21	Nov. 29	Toronto	2-4	, L	6-11-3-1	33-27	61	Feb. 25	Albany	3-5	OTW	53-58-8-5	.42-18
	55	Nov. 30	Toronto	3-1	W .	7-11-3-1	29-24	62	Feb. 29	Milwaukee	3-6	· L	53-59-8-5	38-29
	23	Dec. 5	Rochester	4-3	OTW	8-11-3-1	. 43-39	. 63	Mar. 2	Milwaukee	3-0	W	24-29-8-2	45-26
	24	Dec. 6	Rochester	1-3	L	8-12-3-1	55-56	64	Mar. 5	Syracuse	4-4	T	24-29-9-2	34-36
8	25	Dec. 10	@ Binghamton	3-0	W :	9-12-3-1	29-34	65	Mar. 6	Syracuse	0-1	L	24-30-9-2	50-9
	26	Dec. 12	 Syracuse 	5-4	OTW	10-12-3-1	59-55	66	Mar. 10	Cleveland	0-0	T	24-30-10-2	20-21
	27	Dec. 13	Cleveland.	2-7	L	10-13-3-1	39-44	67	Mar. 12	Cleveland	5-1	W	25-30-10-2	39-32
	58	Dec. 14	@ Hamilton	2-4	L.A.	10-14-3-1	25-31	68	Mar. 13	@ Toronto	0-3	5 L	25-31-10-2	29-38
	29	Dec. 16	@ Cleveland	6-1	W.	11-14-3-1	34-31	69	Mar. 15	@ Hamilton	2-5	L	25-32-10-2	30-35
	30	Dec. 17	@ Albany	5-0	W ·	12-14-3-1	23-26	70	Mar. 16	@ Albany	3-0	W	26-32-10-2	22-26
	31	Dec. 19	Grand Rapids	3-0	W	13-14-3-1	19-27	71	Mar. 18	@ Toronto	3-2	W j	27-32-10-2	38-38
	35	Dec. 21	Grand Rapids 🐪	3-4	L)	13-15-3-1	26-24	72	Mar. 19	@ Syracuse	5-4	OTW	-28-32-10-2	32-40
	33	Dec. 26	@ Toronto	3-4	L	13-16-3-1	31-25	73	Mar. 21	@ Rochester	2-5	L .	28-33-10-2	26-42
	34	Dec. 28	@ Toronto	4-4		13-16-4-1	26-29	74	Mar. 24	 a Binghamton 	4-1	W	29-33-10-2	48-26
	35	Dec. 29	Cleveland	. 4-2	W·	14-16-4-1	44-24	75	Mar. 26	Rochester	3-1	W	30-33-10-2	39-34
	36	Dec. 31	Cleveland	2-5	, L	14-17-4-1	50-24	76	Mar. 28	Rochester	1-6	. L	30-34-10-2	26-44
	37	Jan. 2	Utah	3-3	T	14-17-5-1	38-24	77	Apr. 2	St. John's	7-4	W	31-34-10-2	34-38
	38	Jan. 3	Utah	4-2	W .	15-17-5-1	38-19	78	Apr. 4	St. John's	5-5	T	31-34-11-2	33-54
	39	Jan. 6	@ St. John's	2-4	· L	15-18-5-1	33-29	. 79	Apr. 8	. Hamilton	1-6	- L	31-35-11-2	18-37
	40	Jan. 7	@ St. John's	3-3	, T	15-18-6-1	38-36	80	Apr. 10	Hamilton	6-3	- W	32-35-11-2	37-33

Game decided in a shootout . When two figures are given, Moose total is first

INDIVIDUAL STATISTICS

PLAYER	P	05	GP	G	Α	PT5	+/-	PIM	SH	PCT		PLAYER .		POS	GP	G	. A	PTS	+/-	PIM	SH	PCT	·
Reid, Brandon		C	73 •	19	39	58	. 2	-,20	172	11	_	Kesler, Ryan		·F ·	33	3	8 -	11	-4	29	- 77	3.9	
Kavanagh, Pat	F	RW	73	23	55	45	3	69	173	13.3		Grenier, Martin		D	38 -	.5	4	9 .	6	145	38	13.2	
Fedorov, Fedor		С	58	23	16	39	-8	52	135	17		Eakins, Dallas	- 13	- D	64	- 1	7	8 .	. 0	68	49	2	
Obsut, Jaroslav		D .	65	11	26	37	. 9	42	152	7.2		Varlamov, Sergei		LW	12	4	. 2	6	3	10 😘		-	
Morrison, Justin		RW.	66 .	18	18	36	3	27	134	13.4		St. Croix, Chris		D	12	1.	1	2	-1	. 8 .	8	12.5	
Pronger, Sean	- 1	C .	68	17	15 .	32	0	68	-	-		Bieksa, Kevin		D	. 4	0	2	2 .	1	. 5	3	. 0	
Koltsov, Kirill		D.	74	7 .	25	35	-15	62	96	7.3		Moss, Tyler		G	35	0	2.	2.	0	9	0	0.	
Roy, Jimmy	- 1	W	78	13	. 16	29	-9	186	159	8.2		Blouin, Sylvain		LW	11	1	0	1	4	55			
Baumgartner, Nolan		D	55	6	21	27	-2	101	100	6		Schultz, Jesse		D .	2	0 .	1.	1	-1	0	1	- "0	
Bouck, Tyler	· F	RW .	49	11	14	25	-3	. 100	108	10.2		-Lehoux, Jason		C	1.	Ō	0	0	-1	5	0	0	
Ready, Ryan.	. 1	W	64	7	18 -	.25	-16	55	151	4.6		Smith, Tim	4	F	1	0	0	0	0	0	0	Q.	
King, Jason	- 1	W	29	12	- 11 -	. 23	-2	6	103	11.7 •		Cabana, Paul	9	RW	1	0	0	0	. 0.	0	0	0	
Smith, Nathan	. 1	C	. 76	4	16	50	-13	71	97	4.1		Hedberg, Johan		G	2	0	. 0	0	. 0	5	0	0	
Mojzis, Tomas	•	D	63	5	13	18	-11 ·	50	127	3.9		Burrows, Alexandre		LW	. 5	0	. 0	0	. 0	0 *	. 0	0	
Nolan, Brandon		C •-,	48-	7"	10	17	-6	18 .	55	12.7		Komarniski, Zenith		LW	10 .	0 .	0	0	-5	35	29	0	
Jokela, Mikko		D	78	5	. 10	15	-11	52	123	4.1		McVicar, Rob		G	10	0	0	0	0	0 .	0	. 0	
Sarno, Peter		C	23	5	9	14	-8	6	- '			Brookbank, Wade		D	4	0	0	. 0	0	. 12	-	0	
Vydareny, Rene		D .	. 50	2	10	12	-6	16	41	4.9		Auld, Alex		G	40 -	0	0	0	. 0	4.	0	0	
Nielsen, Chris		C	72	4	7	11	-1	21	94	4.3				100						44.00			

GUALIENDI	ER	GP	INITIN	GΑ	GAA	. W	,5 L	- A. 35	575	- %	50
Auld, Alex		40	. 5358 .	99	2.55	18	16	4	1071	0.915	4
Moss, Tyler	*	32 😘	1882	91	2.9	. 10	16	- 5	789	0.897	3
McVicar, Rob		10	513	25	2.92	4	3 '	. 5	264	0.913	0
Hedberg, Johan	r i de la companya di seriesa di s	2	124	9	4.32	0	. 5	0	68	0.883	. 0
TOTALS		. 80	4875	232	2.85	32	37	- 11	.2192	0.904	7

2004-05 SEASON SUMMARY (AHL)

								SC	HEDL	ILE AI	ND R	ESULTS	3				- ¥ .				
	.#	DATE		OPPONENT	SC		RES	RECORD	SO	G .	#	DATE		OPPONENT		SC.	RES		RECORD	SOG	
	1	Oct. 13	1	@ Wilkes-Barre	6-3		W	1-0-0-0	25-	19	41	Jan. 18		Wilkes-Barre		4-5	SOL		27-10-1-3	22-26	₹
	.5	Oct. 15		@ Rochester	7-2		W	2-0-0-0	27-9	80 .	. 42	Jan. 20		Wilkes-Barre		3-2	SOW		28-10-1-3	28-34	
	3 .	Oct. 16		@ Cleveland	- 6-4		W	3-0-0-0	36-	26	43	'Jan. 21		@ Edmonton		1-3	. T.	42	28-11-1-3	26-39	
d.	4	Oct. 17		@ Hamilton	3-4		L.	3-1-0-0	36-	29	44	Jan. 23		@ Edmonton		3-1	W.		29-11-1-3	34-27	÷
	5	Oct. 22		Edmonton 🐣	0-3		Ĺ	3-2-0-0	26-	25	. 45	Jan. 28		@ Utah		3-4	SOL	W.	29-11-1-4	33-26	
	6	Oct. 23	19	Edmonton	4-5	194	1.47	3-3-0-0	21-3	37	46	Jan. 29		@ Utah		3-2	SOL	- 4	29-11-1-5	38-36	
	7	Oct. 25		@ St. Johns	.3-1		W	4-3-0-0	30-	26	47	- Jan. 31	1	Grand Rapids		5-0	W		30-11-1-5	27-18	
	- 8	Oct. 26		@ St. John's	2-4		41	4-4-0-0	35-	31	- 48	Feb. 1		Grand Rapids		1-5	- PL		30-12-1-5	36-17	
	9	Oct. 29		@ Rochester	3-2		OTW	5-4-0-0	30-	10	49			San Antonio		2-3	SOL		30-12-1-6	28-27	
	10	Oct. 30		@ Binghamton	5-3		W	6-4-0-0	-28-	16.	50	Feb. 5		San Antonio		5-1	W		31-12-1-6	28-23	
4	11	Oct. 31		@ Hamilton	2-1		W	7-4-0-0	33-	33	51	Feb. 11		@ St. John's		4-3	SOW		32-12-1-6	38-30	
	12	Nov. 4		Utah '	. 2-1		W	8-4-0-0	45-	30.	52	Feb. 12		@ St. John's		1-6	· L.		32-13-1-6	30-40	
	13	Nov. 6		Utah	1-2	40	SOL	8-4-0-1	37-	27	- 53	* Feb. 18		Edmonton		3-2	. OTW		33-13-1-6	29-20	
	14	Nov. 11-		a Cleveland	2-3		SOL	8-4-0-2	30-		• 54	Feb. 19		Edmonton		2-1	. W		34-13-1-6	• 25-30	
	15	Nov. 12		@ Cincinnati	4-2	12	W	9-4-0-2	26-	27	55	Feb. 23		@ Wilkes-Barre		1-2	* L		34-14-1-6	31-30	
	16	Nov. 13		@ Cincinnati	2-1		W	10-4-0-2	27-	37	56			@ Syracuse	Ty .	3-5	- L		34-15-1-6	42-24	
	17	Nov. 17		St.John's	4-2		W	11-4-0-2	42-3	38	57	Feb. 26		@ Hamilton		2-4	- 4		34-16-1-6	45-34	
	18	Nov. 19		St. John's	3-5		Ü.	11-5-0-2	35-		58			Rochester		4-5	Ĩ.		34-17-1-6	41-24	
	19	Nov. 27		Milwaukee	2-1		OTW	12-5-0-2	30-		59			Rochester		4-5	. OTL		34-17-2-6	19-26	
	50	Nov. 28		Milwaukee	3-4	-	L.	12-6-0-2	. 26-		60			@ Grand Rapids		4-2	W		35-17-2-6	26-32	
	21	Nov. 30		Cincinnati	4-2		W	13-6-0-2	33-		61			@ Grand Rapids		2-3	OTL		35-17-3-6	28-33	
	.55	Dec. 2		Cincinnati	4-1		W	14-6-0-2	26-1	20	62	Mar. 12		@ Chicago		0-1	** L		35-18-3-6	21-25	
	23	Dec. 4		Binghamton	1-4		L i	14-7-0-2	24-		63			@ Chicago		2-5			35-19-3-6	39-25	
	24	Dec. 5		Binghamton	5-4		W	15-7-0-2	29-1	98	64	Mar. 15		@ Milwaukee		1-2	SOL		35-19-3-7	27-51	
	25	Dec. 10		@ Edmonton	3-2		W	16-7-0-2	30-		65			a Milwaukee		5-2	W		36-19-3-7	23-32	
	.56	Dec. 12		@ Edmonton	3-2		W	17-7-0-2	24-		66			Houston		8-1	· W		37:19-3-7	26-26	
	27	Dec. 17		Hamilton	3-4		W.	17-8-0-2	30-		67			Houston		2-0	W.		38-19-3-7	37-21	
	28	Dec. 18		Hamilton	4-2		W	18-8-0-2	. 22-		68			St. John's		6-4	W		39-19-3-7	32-25	
Ġ	59	Dec. 27		@ Cleveland	4-0		W	19-8-0-2	33-1		69			St. John's		2-7 • •	i i		39-20-3-7	27-37	
	30	Dec. 28		@ Cleveland	2-3		OTL	19-8-1-2	21-4		70			@ Hamilton		1-2	4		39-21-3-7	26-83	
	31	Dec. 31		Chicago	3-4		L	19-9-1-2	27-2		71			a Syracuse		3-2	OTW		40-21-3-7	38-30	
	35	Jan. 1		Chicago	6-0		W	20-9-1-2	32-		72			@ Binghamton		3-4	21 L		40-22-3-7	26-39	
	33	Jan. 4		Cleveland	3-2		- W	21-9-1-2	31-1		73			Syracuse		3-1	W		41-22-3-7	32-25	
	34	Jan. 5		Cleveland	3-0		W	22-9-1-2	24-		74			Syracuse		3-4	1.1		. 41-23-3-7	38-19	
	35	Jan. 8		Edmonton	2-3		- i - 2	22-10-1-2	. 36-		75			Hamilton		1-4	ī		41-24-3-7	32-14	
	36	Jan. 9		Edmonton	2-1		SOW	23-10-1-2	34-		76			Hamilton		1-4	- L		41-25-3-7	22-15	
	37	Jan. 11		a San Antonio	6-3		·W	24-10-1-2	30-		77			@ Edmonton		3-2	· - W		42-25-3-7	30-21	
	38	Jan. 13		a San Antonio	- 3-0		W	25-10-1-2	25-		78			@ Edmonton		2-3	- 7 . ï		42-26-3-7	35-30	
	39	Jan. 14		@ Houston	3-2		W	26-10-1-2	21-4		79			Cleveland		7-2	W		43-26-3-7	29-19	
	40	Jan. 16		@ Houston	- 3-1		. W -	27-10-1-2	39-		. RN			Cleveland		3-2	. W		44-26-3-7	39-13	
				@			6.77	10 1 L		-	٠٠:	p 20				7.7				-0.10	

^{*} Game decided in a shootout • When two figures are given, Moose total is first

INDIVIDUAL STATISTICS

ŕ	PLAYER 🦩	POS	GP	G	Α	PTS	+/-	PIM	SH	PCT	PLAYER	POS	GP	G	, A	P.	TS +/-	PIM	SH	PCT
	Sarno, Peter	С	80	. 16	. 66	85	. 11	53	114	0.14.	Nolan, Brandon	C	48,	4	8	1,1	5 . 8	16-	47	0.85
	Goren, Lee	RW	79	32	30	62 .	24.	117	241	0.133	DiPenta, Joe	D	73	. 5	. 10]	2 18	48	• 59	0.34
	Kesler, Ryan	F	78	30	27	. 57	. 55	105	505	0.149	Brookbank, Wade	D,	68	. 0	10]	0 . 5	. 285	. 35	. 0
	King, Jason 🔑 🖍	LW -	59	26	27	53	1	.22	212	0.123	Jaffray, Jason	LW	14	- 4	. 4		3 7	6		T
	Heerema, Jeff	RW	80	14	• 31	45	. 9	67	187	0.75	Groulx, Danny	. D	16	. 5	5		7 5	16		- 5
	Green, Josh	LW	67	. 21	19	. 40	6	72 '	180	0.117	Aitken, Johnathan	. D	46.	1	. 6		7 4	101	58	0.17
	Bieksa, Kevin	D	. 80	12	27	39	21	192	189	0.63	Smith, Tim	F	. 29	- 4	. 0	1 /	4 1	6	15	0.267
	Baumgartner, Nolan	D	78	. 9	30	39	-5 •	51	150	0.6	Pecker, Cory	RW	12	. 1	. 1	100	5 -5	8	16 ± 1	
	Mojzis, Tomas	,D.	80	. 7	23	. 30	1.	62	153	0.46	Rypien, Rick	C	8	1	1		5 0.	- 5	8	0.125
	Burrows, Alexandre	LW	72	9	- 17	26	3	107	. 83	0.108	Auld, Alex	G	50	0	2	100	5 . 0	. 5	0	0 .
	Schultz, Jesse	D	70	9	15	24	-1	33	69	0.13	Flaherty, Wade	G	: 36	0	. 5		2 0	-, O	.0	.0 .
	Morrison, Justin	RW ·	71	11	. 10	21	1	33	102	0.108	Amadio, Greg .	D	1 /	0	0		0 0	. 4	0	0
	Roy, Jimmy	LW _.	50	10	7	17	. 5	187	60	0.167	Zultek, Matt	LW	1	.0	. 0	l- 1	0 0	. 2	. 0	0.1
	Koltsov, Kirill	D	58	3.	14	17	3	42	34	0.88	Lehoux, Jason	LW	3	0	0	(°)	0 0	15	. 0	.0
	Smith, Nathan .	C	72	7	9	16	-11	67	71	0.99	Fitzpatrick, Chanse	. • . F	6	. 0	0	100	0 ** 0	. 15	5 .	0
	Huskins, Kent	D.	65	5.	- 11	16	-4	41.	61	0.82	McVicar, Rob	G	1.	0	0	, 1	0 0	0.	0	0

UUM	LICNUER	STATISTICS	

GOALTENDER			🧖 GP 🚈	MIN	GA ·	GAA			100	Т	SVS	%	SO 🧀
Flaherty, Wade	100		36	2009	78	2.33	19	14	10	·: 3	873_	0.918	4
Auld, Alex			50	2763	118	2.56	25		18	4.	1178	0.909	2
McVicar, Rob			1	61	3	2.92	0	25	1	0	42	0.933	. 0
TOTALS		- 6	80	4861	210	2.59	44		36	7	2093	0.909	6 .



2005-06 SEASON SUMMARY (AHL)

						SC	ΗE	DULE A	ND	RI	ESULTS										
	# 🔩	DATE	OPPONENT	SC R	ES .	RECORD		SOG		#	DATE		OPPONENT		SC	5 1 F	RES	.**	RECORD	SOG	
Ē	1	Oct. 7	@ Peoria	3-4	L :	0-1-0-0		32-37		41	Jan. 8	* -	@ Cleveland		-4-5		OTL .	- 1	23-13-3-2	. 34-36	_
	2	Oct. 8	@ Peoria	1-2	toř -	0-2-0-0		26-28		42	Jan. 13		Philadelphia		3-1		W		24-13-3-2	27-15	
	3	Oct. 12	@ Omaha	2-1	W	1-2-0-0		27-27		43	Jan. 14		Philadelphia .		2-0	1	W		25-13-3-2	21-42	
6	4	Oct. 14	@ Milwaukee	1-0	W	2-2-0-0		18-39		44	Jan. 20		Hamilton		4-2		W :		26-13-3-2	. 28-19	
	5	Oct. 15	@ Chicago	3-1	W	3-2-0-0		20-28 🤫		45	Jan. 21		Hamilton		4-1	14	W		27-13-3-2	38-25	j
	6	Oct. 20	Peoria	6-1 .	W .	4-2-0-0		29-24		46	Jan. 25		@ Rochester		3-1*	10	W		28-13-3-2	29-25	
	7	Oct. 21	Peoria	0-4	L	4-3-0-0		16-32		47	Jan. 27		@ Philadelphia		2-1	. 1	WTC		29-13-3-2	31-29	
	8	Oct. 27	Cleveland	5-4	W	5-3-0-0		35-25		48	Jan. 28		@ Syracuse		3-5		L		29-14-3-2	39-34	J.
	.9	Oct. 29	Cleveland	4-0	W .	6-3-0-0		24-27		49	Jan. 29		@ Hamilton		4-5		SOL		29-14-3-3	40-35	i
	10	Nov. 2	@ San Antonio	2-0	W .	7-3-0-0		29-15		50	Feb. 3	. *	Iowa		3-2		W		30-14-3-3	27-30	
	11	Nov. 4	@ Houston	3-2 9	OW	8-3-0-0		30-26		.51	Feb. 4		Iowa		5-2		W		31-14-3-3	32-25	
	12	Nov. 5	@ San Antonio	5-1	W	9-3-0-0		26-21		52	• Feb. 10		Omaha		1-4		L ·		31-15-3-3	34-20	J
	13	Nov. 6	@ Houston	2-3.	L	9-4-0-0		22-39		53	Feb. 11		Omaha		1-5		L		31-16-3-3	21-18	
	14	Nov. 11	@ Rochester	6-5 (TL	9-4-1-0		25-42		54	Feb. 14		@ Grand Rapids		5-3		W		32-16-3-3	18-31	
	15	Nov. 12	@ Cleveland	5-3	L	9-5-1-0	ŵ	29-29		55	Feb. 17		@ Milwaukee		4-7		Lin		32-17-3-3	37-25	
	16 -	Nov. 15	@ Grand Rapids * .	4-5 🦪 9	OL	9-5-1-1	.*	22-54		56	Feb. 18		@ Grand Rapids		3-2	1	SOW .		33-17-3-3	39-44	ļ
	17	Nov. 17	Houston	5-4	W -	10-5-1-1		36-34		57	Feb. 24	e e	Wilkes-Barre		3-1		W		34-17-3-3	- 29-22	
	18	Nov. 18	Houston	2-3	Li	10-6-1-1		25-34		58	Feb. 25		Wilkes-Barre		2-3		OTL		34-17-4-3	40-31	
	19	Nov. 22	Grand Rapids	2-4	L + 1	10-7-1-1		25-35		59	Mar. 1		@ Chicago		5-2		W		35-17-4-3	27-41	
	20	Nov. 23	Grand Rapids	2-3 9	OL .	10-7-1-2		33-31		60	Mar. 3		@ Omaha		2-3		OTL		35-17-5-3	23-33	
	21	Nov. 25	@ Toronto		W	11-7-1-2		36-40		61	Mar. 4		@ Iowa		4-3		SOW		36-17-5-3	: 37-25	
	55	Nov. 26	@ Cleveland	3-0	W .	12-7-1-2		27-15		62	Mar. 5		@ Iowa		1-3		L		36-18-5-3	34-36	j.
١,	23	Nov. 27	@ Cleveland	3-1	W	13-7-1-2		19-25		63	Mar. 10		@ Hamilton		1-2		OTL		36-18-6-3	. 34-36	i
	24	Nov. 29	Hamilton	7-2	W .	14-7-1-2		28-18		64	Mar. 11	× .	@ Rochester		2-6		L		36-19-6-3	*40-27	
Ü	25	Nov. 30	Hamilton	4-3	W .	15-7-1-2		29-21		65	Mar. 12		@ Toronto		5-2		W		37-19-6-3	23-33	
	26	Dec. 2	 Rochester 	5-6	L	15-8-1-2	7	38-32		66	Mar. 15		@ Grand Rapids		2-3		SOL		37-19-6-4	35-37	
	27	Dec. 3	Rochester	2-1	W	16-8-1-2		27-24		67	Mar. 17		Chicago	100	3-2		W		38-19-6-4	24-31	
	28	Dec. 7	@ Philadelphia	3-1	W .	17-8-1-2		24-33		68	.Mar. 18		Chicago		2-4		L		38-20-6-4	27-26	
	29	Dec. 9.	@ Wilkes-Barre	3-1	W.	18-8-1-2		21-28		69	Mar. 24		Milwaukee		1-4		Ι.		38-21-6-4	25-13	
	30	Dec. 10	@ Wilkes-Barre	1-7	London	18-9-1-2		20-34		70	Mar: 25		Milwaukee		4-1		W		39-21-6-4	26-22	1
	31	Dec. 13	Syracuse	5-2	W	-19-9-1-2		21-20	* •	71	Mar. 28		Toronto		3-4		SOL'		39-21-6-5	33-29	J
	32	Dec. 14	Syracuse	4-7 •	L*	19-10-1-2		26-39		72	Mar. 29		Toronto		4-3	- 1	DTW		40-21-6-5	30-26	j
	33	Dec. 16	San Antonio	2-3	Ĺ	19-11-1-2		22-21		73	· Mar. 31		Grand Rapids	- 3	4-5		OTL		40-21-7-5	32-45	i
	34	Dec. 17	San Antonio	1-0	w ·	20-11-1-2		34-20		74	Apr. 1		Grand Rapids		4-2	6	W		41-21-7-5	16-29	
	35	Dec. 29	Toronto	.3-2 0	TW	21-11-1-2		34-31		75	Apr. 4		@ Syracuse		4-6		1 -		41-22-7-5	32-28	
	36	Dec. 31	Toronto	1-0	W	22-11-1-2		42-16		76	Apr. 7		@ Rochester		3-1	5.4	W		42-22-7-5	25-32	
	37	Jan. 2	Rochester	1-0	W	23-11-1-2		17-28.		77	Apr. 8		a Toronto		3-2		SOW		43-22-7-5	37-40	
	38	Jan. 3	Rochester	1-3	L .	23-12-1-2		25-22		78	Apr. 9		(a) Hamilton		3-4		L		43-23-7-5	30-29	
	39	Jan. 6	@ Toronto)TL	23-12-2-2		38-27		79	Apr. 13		Cleveland		1-3		L		43-24-7-5	25-16	
÷	40	Jan. 7	@ Hamilton	2-3	L	23-13-2-2		34-31		80	Apr. 15		Cleveland		8-1		W		44-24-7-5	33-21	

Game decided in a shootout . When two figures are given, Moose total is first

INDIVIDUAL STATISTICS

	'			22	_	_				124								_						
	PLAYER	١.	POS	GP	G	A	PTS	+/-	PIM	SH	PCT		PLAYER		POS	GP	G	. A	PTS	+/-	PIM	SH	PCT	
. 9	Schultz, Jesse		RW.	80 •	37	30	67	. 4	-,65	172	21.5		DeMone, James		•D .	55	1	8	9	-6	121	34	2.9	
•	Darby, Craig		C	80	16	36	52	3	44	119	12.6	N	McIver, Nathan		D	66	1	6	7 .	18	155	28	3.6	
	Jaffray, Jason		LW.	- 73	12	35	47	4	58	126	9.5		Keefe, Adam	18	• F ·	31	. 3	2	5 .	1	158	20	15	
	Goren, Lee		ŔW	42	55	19	41	. 2	84	141	15.6		Doig, Jason		D	. 18	0	. 4	4	. 1	24 🦠	. 17	0	
	Bayda, Ryan		. F .	59 •	13	25	38	6	52 .	159	8.2		Flaherty, Wade		G	49	0,	3	3	0	. 6	0	0	
	Butenschon, Sven		D.	60	15	. 22 .	37	5	30	116	12.9		Craig, Matt		C	. 6	-1	1	. 2 .	-1	. 5	- 11	9.1	
	King, Jason		LW	. 36	19	14	34	. 3	34	108	18.5		Kelman, Scott		С	3	0	2.	2.	-1	. 5	3	0	
	Green, Josh		F	35	7	. 24	31	0	33	95	7.4		Gherson, Robert		G	1	0	1	1	0	5 .	0	0	
	Burrows, Alexandre		. RW	33	12	18	30	- 1	57	78	15.4		Kelly, Matt		С	3	0 -	1,	1	0.	0	1	- '0	
	Balej, Jozef		- RW	39.	14	15	29	3	. 20	109	12.8		Engman, Gustav		D	5	0	1.	1	2	4	3	0	
	Skinner, Brett		D	65	4	21 .	. 25	-2	33	100	4		McVicar, Rob	4	G	6 .	0	1 '	1	0	2	0	0.	
	Ryan, Prestin		D	64	11	12 -	23	0	63	145	7.6		Bouck, Tyler		RW	8	0	1	1	. 0.	8	10	0	
	Bieksa, Kevin		D	. 23	3	-17	20	3 🐪	71	51	5.9		Centomo, Sebastien		G	12	0	1	1	. 0	0	0	0	
è	Mojzis, Tomas		D	37	5	13	18	0 .	52	80	6.3		Lutz, Nathan		D	. 1	0	. 0	.0 .	. 0	0 *	. 0	0	
	Roy, Jimmy		LW .	62-	9	8	17	5	144	117	7.7		Smith, Jeff		LW	.1	. 0	. 0	0	0	12	. 0	0	
	Rypien, Rick		C	49	9	6	15	-1	122	79	. 11.4		Chartier, Christian		D .	1	0	. 0	0 -	0	2	0	. 0	
	Brown, Mike		RW	73	7	8	15	3	139	89	7.9		Czuy, Kelly		RW	3	0	0	. 0	0	. 0	2	0	
	Keane, Mike		RW .	. 69	3	11	14	-8	66	72	4.2		Lysak, Brett		C	4	- 0	.0	0	0	0	4	0	
	Fortunus, Maxime		D	76.	3	10	13	6	36	58	5.2		Sloan, Tyler		D	- 4	0	0	0	-5	0	2	0	
	Nolan, Brandon		C	18	3	8	11	1	10	25	12		Moscevsky, Yuri		LW	12	0	0	0	-4	76	4	0	
	Bolduc, Alexandre		C	29	3.	- 7	. 10	1	35	56	5.4		Bernier, Marc-Andre		RW	16	. 0	0	0	0	7	11	0 :	
	Smith, Nathan		C	50	5	4	9	· -4	57	36	13.9		Ouellet, Maxime		G	- 16	. 0	0	0	0	0	0	0	

GOALTENDER	GP	MIN GA	GAA	W .	L T	SVS	% SO	- 5
Flaherty, Wade	49	2822 113	2.4	26	17 4	1275	0.919 6	
Ouellet, Maxime	16	945 46	2.92	9 .	7 0	386	0.894 0	
Centomo, Sebastien	12	682 30	2.64	5 🈘	4 1	263	0.898 2	
McVicar, Rob	. 6	336 17	3.03	3	3 0	155	0.901 0	
Gherson, Robert	1 1	60 1	1	1.	0 0	20	0.952 0	
TOTALS	. 80	4868 217	2.67	44	36 5	2099	. 0.906 8	

2006-07 SEASON SUMMARY (AHL)

										HE		E AN	D R	ESUL	TS						T.,				
	#	DATE	1	OPPONENT	SC		RES	2	RECORD		SOG	4	#	DA	TE :	ġ.	OPPONENT		SC		RES		RECORD		SOG
Π	1	. Oct. 4	1411	@ Wilkes-Barre	2-3		OTL		0-0-1-0		55-33	_	41	Jan			Rochester		3-2		W		19-13-5-4		29-42
	5	Oct. 6		@ Hamilton	3-5		1		0-1-1-0		35-59		.42	Jan.	11		Hamilton		4-2		W		20-13-5-4		25-25
	3 .	. Oct. 7		@ Toronto	5-2		W		1-1-1-0		30-35	100	43	Jan.	12		.Hamilton .		3-D		W -		21-13-5-4		19-17
ć	4	Oct. 8		@ Rochester	3-6		L.		1-2-1-0		20-37		44	Jan.	17		San Antonio		4-1		W .		22-13-5-4	2	29-23
	5	-Oct. 13		Philadelphia 👇	0-3		L		1-3-1-0		30-24	. 7	45	Jan.	19		San Antonio		2-5		L	4	22-14-5-4	3	34-31
	6	Oct. 14	ļ	. Philadelphia	2-1	194	W		2-3-1-0		29-13		46	Jan.	24		@ Wilkes-Barre		2-4	500	L		22-15-5-4	. 6	22-22
	7	Oct. 20	1	@ Milwaukee	0-2		L		2-4-1-0		24-33		47	· Jan.	26	4	@ Syracuse		0-1	0	OTL		22-15-6-4	- 3	32-31
	8	Oct. 24	ļ	@ Chicago	7-4		·W		3-4-1-0		35-58		- 48	· Jan.	27		@ Hamilton		0-3		TL 4		22-16-6-4	. 3	30-39
	9	Oct. 21	ì	Wilkes-Barre	2-3		SOL		3-4-1-1		19-32		49	Feb	2		Chicago		2-3		OTL.		22-16-7-4	. 3	36-25
	10 -	Oct. 21		Wilkes-Barre	3-4		L		3-5-1-1		26-25		50	Feb	3		Chicago		4-3		W		23-16-7-4	. 2	28-32
٠	11	Nov. 3		@ Grand Rapids	0-4		L.		3-6-1-1		23-28		51	. Feb	9		Syracuse		3-2		SOW :		24-16-7-4	2	25-32
	12	Nov. 4		@ Grand Rapids	. 4-5		SOL		3-6-1-2		44-34		.52	Feb.	10		Syracuse		5-2		W -		25-16-7-4	6	26-27
	13	Nov. 7		Grand Rapids	. 5-1	42	W		4-6-1-2		18-28		-53	* Feb.	12		Omaha		4-2		W		26-16-7-4		20-31
	14	Nov. 8		Grand Rapids	2-1		W		5-6-1-2		18-23		54	Feb.	14		Omaha .		4-1		W		27-16-7-4	. 2	26-20
	15	Nov. 10	1	Hershey	2-4	40	Live		5-7-2-1		24-30		55	Feb.	16		@ Syracuse		3-2		OTW :		28-16-7-4	. 5	37-43
	16	Nov. 1		Hershey	3-7		L		5-8-2-1	7	21-33		56	Feb.	18		@ Rochester	70	3-0		W		29-16-7-4	. 2	28-28
	17	Nov. 1		@ Rochester	3-4		OTL		5-8-2-2		25-23		57	Feb.	21		@ Toronto		4-1		W	•	30-16-7-4	2	29-32
	18	Nov. 18	1	@ Syracuse	1-0		w .		6-8-2-2		35-27		58	Feb.	23		@ Rochester		8-3		W		31-16-7-4	2	33-43
	19	Nov. 2	ľ.	@ Hamilton	5-4		W		7-8-2-2		30-28		59	Feb.	24		@ Syracuse		0-3		L		31-17-7-4	2	30-29
	20 .	Nov. 24	1	Milwaukee	6-4	**	W		8-8-2-2		36-21		60	Feb.	25		@ Toronto		3-1		W		32-17-7-4	. 5	20-32
	21	Nov. 2		Milwaukee	1-2		OTL		8-8-3-2.		25-23	12	61	. Mar	2		Toronto		3-0	- 3	W		33-17-7-4		25-31
	22	Nov. 25	1 1	(a) Hershey	5-4		OTW		9-8-3-2		28-27		62	Mar	3		Toronto		6-2		·W		34-17-7-4	2	25-34
	23	Dec. 1		@ Philadelphia	3-1		W		10-8-3-2		34-29		63	Mar	9		Iowa		4-1		W		35-17-7-4	2	28-22
	24	Dec. 2		@ Hershev	2-5		i.		10-9-3-2		35-25		64	Mar.			Iowa		3-1		W		36-17-7-4		35-22
	25	Dec. 3		@ Philadelphia	2-5		1		10-10-3-2		35-29		65	Mar.	16.		@ Grand Rapids		3-2		SOW		37-17-7-4	* 1	41-25
	26	Dec. 5		Rochester	2-3		i i		10-11-3-2		14-27		66	Mar			@ Grand Rapids		3-2		-W		38-17-7-4		29-26
	27	Dec. 6		Rochester	2-3		A.		10-12-3-2		17-27		67	Mar.	18		@ Peoria		4-0.		- W.		39-17-7-4	. 5	24-28
	28	Dec. 8		Peoria	4-1		W		11-12-3-2		25-30		68	Mar.	5U -		Houston		1-3		Ĺ		39-18-7-4	ı	45-17
	29	Dec. 10	1	Peoria	3-0		W		12-12-3-2		12-33		69	Mar.	21		Houston		0-2		L		39-19-7-4	6	22-18
	30	Dec. 13	3	@ Houston	4-1		W		13-12-3-2		28-36		70	Mar.	23		Grand Rapids	- 47	3-2		SOW		40-19-7-4	. 2	39-26
	31	. Dec. 1	i	@ San Antonio	6-1		W		14-12-3-2		28-19		71	. Mar.	24		Grand Rapids		4-3		SOW		41-19-7-4	2	35-24
	32	Dec. 10		@ Houston	1-3		Ĺ		14-13-3-2		39-24		72	Mar.			Milwaukee		1-2	20	SOL		41-19-7-5		24-45
	33	Dec. 1		@ San Antonio	3-4		nTI		14-13-4-2		27-30		• 73	Mar.			@ Chicago		2-5		L		41-20-7-5		28-36
	34	Dec. 21		Hamilton	2-1		OTW		15-13-4-2		29-28		74	Mar.			@ Omaha	17	3-2		W		. 42-20-7-5		32-25
	35	Dec. 2		Hamilton	3-4		SOL		15-13-4-3		33-30		75	Apr			@ Iowa		0-1		Ľ		42-21-7-5		27-20
	36	Dec. 2		@ Hamilton	2-3		SOL		15-13-4-4		30-30		76	Apr			@ Omaha		2-3		Ĺ		42-22-7-5		26-27
	37	Dec. 2		@ Toronto	5-3		W		16-13-4-4		32-30		77	Apr			@ Iowa		3-0		·W		43-22-7-5		19-23
	38	Dec. 3		Syracuse	4-5		OTL		16-13-5-4		32-22		78	Apr			@ Peoria		2-0		· W		44-22-7-5		33-34
	39-	Dec. 3		Syracuse	4-3		W		17-13-5-4		28-32		79	Apr.			Toronto		3-2		W		45-22-7-5		33-20
	4n	Jan. 4		Rochester	- 6-4		w -		18-13-5-4		40-22		80	Apr.			Toronto		2-4		. 1		45-23-7-5		31-20
	-	donidad in									10 LL			, apri	114		10101110		77		-		.5 20 . 0		

^{*} Game decided in a shootout • When two figures are given, Moose total is first

INDIVIDUAL STATISTICS

٠	PLAYER 🧳	PO	IS (SP_	G	42	Α	PTS	+/-	PIM	SH	PCT	PLAYER	1.	POS	GP	G	A	PTS	3 +/-	PIM	SH	PCT	
	Jaffray, Jason	LV	V	77	35	102	46	81	. 15	75	229	15.3	Chouinard, Marc		C	13	3	1	• 4	1	5.	15	20 👍	
	Moran, Brad	0	10	39	25		47	72	6 .	52	173	14.5	Raymond, Mason		LW	11	. 5	· 5	4	5	6	- 25	8	
	Goren, Lee	R۱	N	72	26		42	. 68	- 8	86	241	10.8	McIver, Nathan	-	D ,	63	. 1	2	3	-1	. 139	34	2.9	
	Smith, Nathan	0	1	72	19		21	40	-15	.76	120	.15.8	Brown, Mike	-77	RW *	62	3	. 0	1 3	-5	194	73	4.1	
	Schultz, Jesse	- R\	N I	67	18	1	21	39	6	35	123	14.6	Flaherty, Wade		G	32	. 0	. 3	3	0.	6 .	. 0	0.5	
	Hansen, Jannik	R۱	N	72	12		.55	34	3	38 *	125	10.4	Santala, Tommi	12	LW	6.	0	. 3	3	0	8	9	0	
	Tremblay, Yannick	0		45	. 12		21	33	5	40	123	9.8 -	Bernier, Marc-Andre		RW	23	1	1	2	- 6	16	23	4.3	
	Reid, Brandon	C	1	53	15		17	32	-11 •	19	114	13.2	Grabner, Michael		C	2	. 1	. 1	. 2	2	0	3	33.3	
	Edler, Alex	· . <u>.</u>		49	-5		21	. 26	9. *	28	74	6.8	Rome, Reagan		D	7	0	1	. 1	-3	. 5	4	D.	
	Keane, Mike	LV	٧ .	74	. 8		17	25	5	46	84	9.5	Yetman, Patrick		LW	4	0	. 1	. 1	-5	0	2	0	
	Ryan, Prestin	0	. !	58	5		16	21	-7	125	116	4.3	David, J.F.		D	-1	0	1	1	0	2	-1"	. 0	
	Fortunus, Maxime	- 0	1000	72	2		18	. 50	-1	64	69	2.9	MacIntyre, Drew		G	41	Ò	0	. 0	0.	6	0	0	
	Wood, Dustin	0		62	4		12	16	-1	36	59	6.8	Ellis, Julien	14	G	8	0	. 0	. 0	. 0	• 5	0	0.1	
	Hunter, J.J.	C		48	11		5	16	-3	49	109	9.2	Brooks, Brendan		RW	7	. 0	0	. 0	-3	. 0 .	4	.0	٠.
	Genoway, Colby	R۱	N :	32	1		11	. 12	8	12	52	1.9	Craig, Matt		C	5	. 0	0	0	-1	. 5	0	0	
	Coulombe, Patrick	ů	1 1	44	3		6	9	-ġ	22.	· 55	5.5	Beechey, Tyler		TF	5	0	0	0	-1	2.	5 *	0	
	Bolduc, Alexandre	C	: :	32	. 4	•	5	9	3	35	43	9.3	Grumet-Morris, Dov		G	4	0	0	. 0	0	0	0	0	
	Rullier, Joe	0	1 1	24	.5		6	8	. 1	62	37	5.4	Kuiper, Nick		D	2	0	. 0	0	-1	. 2	0.	0	
	Heshka, Shaun	. 0		57	2		4.	6	1	14	36	5.6	Sabourin, Dany		G	2	0	0	. 0	0	0	0	0	
	Rypien, Rick	. 0		14	3		3	6.	-4	35	. 50	15	Cole, Phil		D	. 1	0	. 0	0	1	0	0.	0	
	Gajic, Milan	R۱	N	6	. 5		3 .	5	1	0	9	22.2	Rahimi, Daniel		RW	1.	0	. 0	0	-1	0 .	0	. 0	
	Bouck, Tyler	R۱	N i	24	4.1		3	4	7	36	33	3	Tardif, Jamie		-RW	1	-0	٠. 0		0	0	. 0	0	
	Koofo Adam			ວວ	2		۵,	п.	i	91	1/1	1/1/3"	*. *. ·						100					

GUALTENDER		GP	MIN	GA	GAA	W	L	- 1 L.	575	%	-50
MacIntyre, Drew		- 41	2290	83	2.17	24	. 12	2	981	0.922	3 .
Flaherty, Wade		32	1735	70	2.42	17	. 9	5	696	0.909	. 2
Ellis, Julien		8	463 🐇	26	3.37	1 1	7	. 0	198 .	0.884	0
Grumet-Morris, Dov	2,740	4	245	5	1.22	5	. 1	1 .	121	0.96	2
Sabourin, Dany		. 5	119	. 4	2.02	1 1	1	0	.46	0.92	1
TEAM TOTALS		80	4875	196	. 2.41	45	30	5	2042	0.912	. 8



2007-08 SEASON SUMMARY (AHL)

					SCH	EDULE AND	RESU	LTS			
	#	DATE	OPPONENT	SC RES	RECORD	SOG	# D	ATE OPPONENT	SC RES	RECORD	SOG
	1	Oct. 11	. Grand Rapids	2-4 L .	0-1-0-0	31-23	41 Ja	n. 17. Peoria	2-4 L	21-17-2-1	. 26-22
	2	Oct. 13	Grand Rapids	3-4 OTL	0-1-1-0	28-24	42 Ja	n. 18 Peoria	1-2 L	21-18-2-1	32-23
	3	Oct. 16	Rochester	1-0 W	1-1-1-0	19-32	43 Ja	n. 24 Syracuse	3-1 W	22-18-2-1	29-18
j.	4	Oct. 17	Rochester	7-1 W	2-1-1-0	32-22	44 Ja	n. 25 Syracuse	3-1 W	23-18-2-1	29-28
	5	Oct. 19	@ Rochester	6-5 SOW	3-1-1-0	33-37	45 F6	eb. 1 Hamilton	1-2 - SOL	23-18-2-2	21-32
	6	Oct. 20	@ Toronto	3-5 L.	3-2-1-0	26-31	46 Fe	eb. 2 Hamilton	. 0-2 L	23-19-2-2	25-27
	7 .	. Oct. 21	@ Hamilton	5-1 W	4-2-1-0	29-34	47 Fe	eb. 5 @ Peoria	4-1 W	24-19-2-2	23-25
	8	Oct. 25	Rockford	2-4 L	4-3-1-0	23-33	48 Fe	eb. 7 @ Rockford	3-2 OTW	25-19-2-2	24-31
	.9	Oct. 26	Rockford	3-2 W	5-3-1-0	35-31	49 Fe	b. 8 a Milwaukee	3-2 W	26-19-2-2	14-29
	10	Oct. 31	@ Quad City	3-2 SOW	6-3-1-0	30-32	50 Fe	b. 10 @ Chicago	0-2 L	56-50-5-5	21-26
	11	Nov. 2	@ Milwaukee	6-3 W	7-3-1-0	28-35		b. 12 Iowa	6-3 W	27-20-2-2	27-28
	12	Nov. 3	@ Rockford	1-2 L	7-4-1-0	42-25	52 Fe	b. 13 Iowa	1-4 L	27-21-2-2	31-34
	13	Nov. 9	Milwaukee	1-2. L	7-5-1-0	23-19	53 Fe	b. 16 Toronto	3-5 L	27-22-2-2	18-24
	14	Nov. 10	Milwaukee	4-3 W	8-5-1-0	36-26		b. 17 Toronto	5-2 W	28-22-2-2	25-24
	15 -	Nov. 15	Grand Rapids	2-1 W	9-5-1-0	22-34		b. 20 . @ Chicago	2-1 OTW	29-22-2-2	23-30
	16 -	Nov. 16	Grand Rapids -	4-2 🎻 W	10-5-1-0	34-36	56 Fe	b. 22 @ Grand Rapids	4-1 W	30-22-2-2	33-42
	.17	Nov. 18	@ Lake Erie	4-2 W -	11-5-1-0	38-18	57 Fe	b. 23 🔹 📵 Grand Rapids	0-1 L	30-23-2-2	18-29
	18	Nov. 21	@ Rochester	5-3 W	12-5-1-0	37-25	58 Fe	b. 24 @ Peoria	. 4-2 W	31-23-2-2	21-32
	19	Nov. 23	@ Syracuse	4-6 L	12-6-1-0	35-33	59 Fe	b. 27 Hershey	3-4 L	31-24-2-2	27-32
	50	Nov. 24	@ Lake Erie	4-5 OTL	12-6-2-0	46-29	60 Fe	b. 28 Hershey	4-2 W	32-24-2-2	27-26
	21	Nov. 30	@ Iowa	0-4 L	12-7-2-0	21-41		ar. 1 Quad City	2-3 SOL	32-24-2-3	. 35-31
	55	Dec. 1	@ Quad City	3-2 W	13-7-2-0	28-34		ar. 2 Quad City	2-1 W	33-24-2-3	20-27
4	53	Dec. 4	@ Iowa	4-3 W	14-7-2-0	25-42		ar. 7 🧢 🧢 📵 Hamilton	2-0 W	34-24-2-3	32-24
	24	Dec. 7	Houston	1-2 SOL	14-7-2-1	29-30		ar. 8 @ Toronto	3-0 W	35-24-2-3	21-21
4	25	Dec. 8	Houston	3-4 L .	14-8-2-1	24-29		ar. 9 @ Hamilton	3-1 W	36-24-2-3	17-14
	26	Dec. 14	 Lake Erie 	1-4 L	14-9-2-1	34-19		ar. 15 @ Hershey	5-0 W	37-24-2-3	33-33
	27	Dec. 15		2-1 SOW	15-9-2-1	28-15		ar. 16 @ Hershey	3-1 W	38-24-2-3 🎋	34-31
	28	Dec. 21	Hamilton	2-4 L .	15-10-2-1	23-25		ar. 19 San Antonio	3-2 W	39-24-2-3	18-19
	29	Dec. 22	Hamilton	3-2 OTW	16-10-2-1	22-32		r. 20 San Antonio	4-2 W	40-24-2-3	21-34
	30	Dec. 27	@ Hamilton	1-3 L	16-11-2-1	33-20		ar: 25 @ Lake Erie	7-2 W	41-24-2-3	39-28
	31	Dec. 28	a Lake Erie	3-1 W	17-11-2-1	37-28		ar. 26 @ Rochester	4-1 W	42-24-2-3	36-24
•	35	Dec. 29	@ Syracuse 🐪	2-3 L	17-12-2-1	31-35		r. 28 @ Rochester	4-5 SOL	42-24-2-4	33-33
	33	Dec. 31	Lake Erie	3-1 W	18-12-2-1	22-21		ar. 29 @ Toronto	. 1-6 L	42-25-2-4	32-30
	34 .	Jan. 1	Lake Erie	4-2 W	19-12-2-1	29-30		pr. 1 Chicago	4-5 L	42-26-2-4	28-26
	35	Jan. 4	Rochester	, 5-1 W	20-12-2-1	21-27		or. 2 Chicago	4-1 W	43-26-2-4	16-22
	36	Jan. 5	Rochester	3-2 W	21-12-2-1	15-32		or. 4 Toronto	2-1 W	44-26-2-4	30-30
	37	Jan. 10	@ Houston	0-3 L	21-13-2-1	21-29		or. 5 Toronto	6-0 W	45-26-2-4	25-29
	38	Jan. 12	@ Houston	. 1-4 L	21-14-2-1	39-50		or. 11 @ Grand Rapids		45-27-2-4	23-33
	39	Jan. 13	@ San Antonio	3-4 L	21-15-2-1	31-51		r. 12 @ Grand Rapids		45-27-3-4	25-31
	40	Jan. 15	@ San Antonio	2-3 L	21-16-2-1	20-31	80 · Ap	r. 13 @ Toronto	4-3 W	46-27-3-4	25-32

Game decided in a shootout · When two figures are given, Moose total is first

INDIVIDUAL STATISTICS

	PLAYER		POS	GP	.	G .	Α	PT	S	+/-	PIM	SH	PCT		PLAYER		POS	GP	G		Α	PTS	+/-	PI	M	SH	PCT	
	Brad Moran	Ä,	С	. 74	í	2	55	. 77	1	.19	44	185	11.9		Mark Derlago		LW.	- 4	5		3	5.	- 4		2 .	9	22.2	٦.
	Colby Genoway	4	RW.	67	-]	5	34 .	49	3	10	37	131	.11.5		Daniel Rahimi		D .	41	. 3		2	5	6	3	7	31	9.7	
d	Jason Jaffray		LW	. 43	í	1.	27	- 48	}	21	51	• 121	17.4	٠.	Drew MacIntyre		G	46	1		2 .	3 .	0		4	. 1	100	
	Michael Grabner		RW.	- 74	á	2 .	55	44	1.5	5	8	185	11.9		Scott May	100	C ·	6	0		2	5	0	'n) '	4	0	
	Jannik Hansen		RW	50	á	1	55	43	3.	23.	22 .	114	- 18.4		Kevin Estrada		LW	9-	1		1	2	5		3	15	6.7	
	Alexandre Bolduc		С	70]	8.	19	37	10	13	93	-159	11.3		Bylan Yeo		D	. 9	0	13	. 2	2	. 0		2 3	8	0	
	Shaun Heshka		- D.	. 77	٠.	9	21	30)	18	59	76	11.8		Chris Blight		RW	11	0		5	2	-1	. 1	4	15	. 0	
	Greg Classen		- C	77	1	1 -	15	. 26	ì	-10	67	131	8.4		Kevin Bieksa		D	- 1	D		1	1 '	1	100	2	3	.0	
	Danny Groulx		D	58		4	. 20	. 24		11	32	104	3.8		Alex Edler		D	2	0		1	1.	0	- 1		9	0	
	Jimmy Sharrow		D	44		5	17	22		0	26 -	82	6.1		Mitch Ganzak		D	2	0		1	1	-1	-)	2	. 0	
	Maxime Fortunus		D	65.	0	В	13	21		15	28 .	77	10.4		Josh Prudden		С	. 7	1		0	1	11)	7	14.3	
	Pierre-Cedric Labrie		LW	67		7	11	18		-4	108	-78	9		Travis Ramsev		D	7	0		1	1	3		4	5	0 -	
	Mason Raymond		LW	20 -		7	. 10	17		4	6	64	10.9		Mathieu Melanson		RW -	8	1		0	1	-2		4	6	16.7	
	Juraj Simek		. RW	66 -		7	10	17		-4	. 30	-77	9.1		Julien Ellis		G	1	0		0	0	. 0)	. 0	0 -	
	Mike Keane	14	RW	. 73		В	8	16		0	36	68	11.8		Brandon Benedict		C	. 1	0		0	.0.	. 0) • ·	2	0	
	Rick Rypien		C	34		3	11	14		-14	81	59	5.1		David Schulz		D	1	. 0	3	0	0	0		2 .	0	. 0	
	Luc Bourdon		D	41		6	8	. 14		-3	68	52	11.5		Patrick Coulombe		D.	.5	. 0		0	0	0) · ·	. 5	0	
	Jozef Balej		RW	16		4	. 9	. 13		-1	10	36	11.1		Chris Durand		C	3	n	140	Π	. በ	'n	. 1	1	1	3 n	
	Mike Brown		RW	54	1	0	3	13		-3	. 201	86	11.6		Lou Dickenson		r.	3	n		U.	n	-1	9.4	1	3	n	
	Greg Rallo		. C	13		4	5	9		- 6	. 2	.23	17.4		Mike Vigilante		RW.	3	n		'n	n	1	. 1	1	1	n	
	Ryan Shannon		r.			1	7	. 8		7	10	23	4.3		Aaron Slattengren		LW	5	n		n	n	-1		1	7	n	
	Milan Gajic		RW	13 16		3	5	. 8		-1	4	19	15.8		Matt Kelly	- 3	D	7	. 0		Ō	. 0	1	1	2	4	0	
	Zack FitzGerald		D	48		5	3	. 8		-6	158	58	8.6		Jim Jackson -		D	7	. 0		0	0	2) .	4	0	
	Nolan Baumgartner		D	18	-	0. *	. 6	6	. 1	8	10	23	0		Cory Schneider		G	36	0		Ó	0	0	-	ם'	0	. 0	
	Nathan McTyer		n	43		2	. 3	6		12	108	31	9.7		,							4.7						

	GUALTENDER		GP	MIN GA	GAA	W ·	L I	575	% 5	
ţ.	Drew MacIntyre		46	2736 106	2.32	25	18 2	1232	0.921 2	
	Cory Schneider	esetti ili bili	36	2054 78	2.28	21	12 2	848	0.916 3	3
	Julien Ellis		1	40 1	1.5	0 🈘	0 0	10	0.909 0)
	TEAM TOTALS		. 80	4830 185	2.3	46	30 4	2090	0.919 5	á

2008-09 SEASON SUMMARY (AHL)

					SCHI	DUL	E AND	RES	SULTS				Y			
#	DATE	OPPONENT	SC	RES	RECORD	SOG		#	DATE	OPPONENT		SC	RES	RECORD	SOG	
1	Oct. 10	Hamilton	1-3	L Z	0-1-0-0	31-19		41	Jan. 13	Milwaukee	- 2	1-2	L	26-13-0-2	. 28-22	-
5	Oct. 11	Hamilton	3-5	L	0-2-0-0	37-25		42	Jan. 14	Milwaukee		4-0	W	27-13-0-2	20-34	
3	Oct. 17	Rochester	3-1	- W	1-2-0-0	31-27	1 4	43	Jan. 16	@ Grand Rapids		6-4	W ·	28-13-0-2	28-30	
- 4	Oct. 18	Rochester	4-1	W.	2-2-0-0	41-21		44	Jan. 17	@ Lake Erie		1-0	W ,	29-13-0-2	28-26	•
5	Oct. 24	. Houston 🧦	3-1	W	3-2-0-0	31-18	100	45	Jan. 21	@ Hamilton		4-3	W	30-13-0-2	29-36	
6	Oct. 25	. Houston	5-3	. W	4-2-0-0	26-24		46	Jan. 23	@ Rochester		3-2	SOW	31-13-0-2	38-34	
7	Oct. 29	@ Quad City	4-2	W	5-2-0-0	26-35		47	Jan. 24	 @ Syracuse		3-2	OTW	32-13-0-2	55-56	
. 8	Oct. 31	@ Rockford	2-1	-W	. 6-2-0-0	27-20		48	Jan. 29	Rockford		1-2	SOL	32-13-0-3	25-29	
9	Nov. 1	@ Quad City	3-1	W	7-2-0-0	21-39		49	Jan. 30	Rockford		1-4	L.	32-14-0-3	29-24	Ċ,
10	Nov. 2	@ Peoria	4-0	W	8-2-0-0	26-27		50	Feb. 2	Lake Erie		5-0	W	33-14-0-3	34-17	
11	Nov. 7	@ Rochester	5-1	W	9-2-0-0	26-27		51.	Feb. 3	Lake Erie		3-2	W	34-14-0-3	25-21	
12	Nov. 8	@ Syracuse	. 3-6	the Land	9-3-0-0	26-35		52	Feb: 6	@ Providence		2-3	SOL	34-14-0-4	30-36	
13	Nov. 10	@ Rochester	5-1	W	10-3-0-0	. 25-27		53	Feb. 8	@ Manchester		3-2	W	35-14-0-4	25-21	
14	Nov. 14 -	Toronto	2-1	. W -	11-3-0-0	28-32		54-	Feb. 11	@ Hartford		4-2	W	36-14-0-4	* 31-26	
15	Nov. 15	Toronto	4-2	W	12-3-0-0	30-35		55	Feb. 13	@ Manchester		2-3	SOL	36-14-0-5	19-40	
16	Nov. 20	San Antonio	5-2	. W	13-3-0-0	24-24		56	Feb. 14	@ Hartford	79	4-1	W	37-14-0-5	26-27	
17	Nov. 21	San Antonio	4-1	W	14-3-0-0	33-19		57	Feb. 15	@ Providence		4-0	. W	38-14-0-5	22-23	
18	Nov. 28	Iowa	4-3	SOW	15-3-0-0	20-31		58	Feb. 20	@ Grand Rapids		1-5	L	38-15-0-5	20-37	
19	Nov. 29	Iowa	3-4	- L	15-4-0-0	24-21		59	Feb. 21	@ Milwaukee		1-2	L'	38-16-0-5	24-21	
20	Dec. 2	@ Houston	5-3	W	16-4-0-0	.37-29		60	Feb. 22	@ Chicago		1-2	L	38-17-0-5	46-29	
21	Dec. 4	(a) Houston	3-2	SOW	17-4-0-0	26-16	7	61	Feb. 24	@ Milwaukee		4-2	W	39-17-0-5	27-18	
.55	Dec. 5	@ San Antonio	3-4	L	17-5-0-0	22-38		62	Feb. 27	Peoria		4-0	* W	40-17-0-5	31-18	
23	Dec. 7	@ San Antonio	0-1	1 1	17-6-0-0	23-30		63	Feb. 28	Peoria		5-2	· W	41-17-0-5	20-23	ď
24	Dec. 12	Grand Rapids	5-6	Ī.	17-7-0-0	26-31		64	Mar. 6	 Providence		3-2	SOW	42-17-0-5	27-33	
25	Dec. 13	Grand Rapids	4-2	W	18-7-0-0	36-33		65	Mar. 7	Providence		2-0	W	43-17-0-5	29-29	
26	Dec. 16	Manchester	4-2	W	19-7-0-0	18-24		66 .	Mar. 13	(a) Hamilton		4-3	·W	44-17-0-5	28-34	
27	Dec. 17	Manchester	3-2	W	20-7-0-0	22-30		67	Mar. 14	@ Hamilton		1-5.	- L	44-18-0-5	31-31	
28	Dec. 19	Quad City	3-1	. w	21-7-0-0	26-33		68	Mar. 15	@ Toronto		1-3	1	44-19-0-5	22-23	
29	Dec. 20	Quad City	1-2	1	21-8-0-0	25-26		69	Mar. 18	@ Rochester		4-3	SOW	45-19-0-5	31-32	
30	Dec. 27	@ Toronto	2-3	SOL	21-8-0-1	27-25		70	Mar. 20	@ Chicago	4	6-3	W.	46-19-0-5	24-35	
31	Dec. 28	@ Toronto	1-4	L	21-9-0-1	29-30	7.7	71	Mar. 21	® Rockford		2-3	SOL	46-19-0-6	27-37	
32	Dec. 30	Chicago	2-6	Ĺ	21-10-0-1	19-39		72	Mar. 24	Syracuse	+ 1	1-2	1	46-20-0-6	30-36	
33	Dec. 31	Chicago	2-1	- fitw	22-10-0-1	55-56	***	73	Mar. 25	Syracuse		5-3	W	47-20-0-6	38-24	
34	Jan. 2	Rochester	1-2	L	22-11-0-1	24-19		74	Mar. 27	Hamilton	•	2-1	OTW	. 48-20-0-6	20-36	÷,
35	Jan. 3	Rochester	2-3	SOL	22-11-0-2	18-17		75	Mar. 29	Hamilton		3-2	W	49-20-0-6	25-46	
36	Jan. 6	. Hartford	3-6	L	22-12-0-2	. 28-21		76	Apr. 3	Toronto		1-3	ï	49-21-0-6	27-26	
37	Jan. 7	Hartford	3-2	oTw .	23-12-0-2	22-35		77	Apr. 4	Toronto		2-3	si .	49-22-0-6	36-28	
38	Jan. 9	a Iowa	- 6-1	W	24-12-0-2	24-33		78	Apr. 8	@ Hamilton		2-6	i i	49-23-0-6	25-43	
39	Jan. 10	@ Iowa	2-1	SOW	25-12-0-2	31-24		79	Apr. 10	@ Toronto		3-4	OTL	49-23-1-6	25-38	
40	Jan. 11	@ Peoria	- 4-3	W	26-12-0-2	29-27		80	Apr. 11	a Lake Erie		4-1	. W .	50-23-1-5	28-26	
	docidad in a choof	_		4. **			100			@		<i>1</i> 7. 1			20 20	

^{*} Game decided in a shootout • When two figures are given, Moose total is first

INDIVIDUAL STATISTICS

	PLAYER	POS	GP	G	· . I	A	PTS	+/-	PIM	. SH	PCT		PLAYER		POS	GP	G	: 1	1 P	rs ·	+/-	PIM	SH	PCT.
è	Jason Krog	C.	74	30	√ 5	6	. 86	25	30	199	15.1		Tommy Maxwell		. RW	36	- 1	- 1	1	5	-3	. 72	. 28	3.6
	Jason Jaffray	LW	56	. 23	. 2	6.	49	. 17	52	136	16.9		Andrew Martens .		D.	11	. 0	1 1	5 . !	5 .	-1	6	20	0
	Michael Grabner	RW	- 66	. 30		8 .	48	22	20	238	12.6		Matt Pope		. RW	8 *	. 2	2.3	3 1	5	1	6 *	20	10
	Guillaume Desbiens	RW.	78	21	. 5		47	11.	158	. 134	15.7	•	Dirk Southern 😁		C	17	. 3		1 1	4	0	12	. 15	. 50
	Michel Quellet	RW	46	13	â	7	- 40	12	30	118	11		Dérek Nesbitt	19.	RW 4	5	. 0	ı	1 1	4	5	0	7	0
	Mark Cullen	C	56	14	2	5	39	17	. 55	93	15.1		Matt Pettinger		LW	2	. 3	. () . :	3	-1	0.	10	30
	Alexandre Bolduc	C	63	12	.6	1	33	3 -	116 .	123	9.8		Lawrence Nycholat		D	. 3	0	- 3	3	3.	-5	4	- 4	0
	Nolan Baumgartner	D	72	11	. 5	2	-33	16	50	109	10.1		Eric Walsky	100	RW	5	. 0	2 1	2 1	2	0.	0 -	4.	. 0
	Mike Keane	RW	74	. 8	2	0	- 28	10	47	73	11		Olivier Labelle		- RW	6	. 0	1	2	2	0	11	- 4	0
	Shaun Heshka	D	77	- 3	. 2	3	26	17	. 25	102	2.9		Nathan McIver		D	28	. 0	· :	2 - 1	2	1.	59	15	0
	Raymond Sawada	RW	52	6	1	5	- 21	12	31	52	11.5		Taylor Ellington		D	1	1		1 👑	1 .	1	0	5 .	. 5
	Maxime Fortunus	D	58	7	1	2	19	9	18	: 75	9.3		Jannik Hansen		LW	. 2	1	1.0	1 . ** :	1	0	2	3	33.3
	Mario Bliznak	С	64	7		9	- 16	4	24	79	8.9		Dan Gendur		RW	10	1.	- () - :	1	-4	. 5	- 12	8.3
	Pierre-Cedric Labrie	ĹW	63	6	1 1	9	15.	-4	79	62	9.7		Jordan Fox	14	F	5	. 0			1	-17	. 0	3	0
	Darryl Bootland*	RW.	. 14	5.		4	9	- R	42	10	5		Curtis Sanford		G	16	Π			1	Π	* n ·	n	.n .
	Mark Derlago	LW -	21	4	. I	5	. 9	-3	R	26 -	15.4		Jonathan Boutin		G	1	n	• .[1 1	1	n	. n	n	n
	Greg Rallo	É :	55	4		5	9	-8	17	66	6.1		Fabian Brunnstrom		I-W	1.	n	i	i i	1	n	n.	3 -	n
	Travis Ramsev	n	36	2	¥ .	7	9	6	40	39	5.1		Julien Ellis		G	2.0	n		1	1	n	n	n	n
	Mark Fistric	n .	35			8	8	12	26	42	- 1		Travis Ehrhardt		n	3	. 0		1 1	1	U.	n	3	n
	Zack FitzGerald	n	56	'n		8	8	-13	209	49	n .		Tim Spencer		1W	- 4	n		i i	1	-P	5	1	• n
	Dusty Collins	C	34	7		1	8	ĥ	34	. 41 -	17.1		Scott Howes		LW	5	n	- 1	1	1	-1	2	5	n.:
	Josh Soares	F	15	- 1		8 .	7	n	10	26	3.8		Oren Eizenman		C	6	n	- 27	1	1	-3	2.	5/2	n.
	Jimmy Sharrow	n	17	- 1		5	* B.	4	4-	19	5.3		Chris St. Croix		- n	6	n		i i	1	-4	2	7	· n
	Daniel Rahimi	n	58	î		5	6.	- 7	49	34	2.9		Trevor Ludwig		'n	16	. U	15	. i	1	n.	18	15	n .
	James Neal	LW	5	ű.		1	5	• д	2	15	26.7		Karl Goehring		6	26	· n		1	1	U.	n .	U	n
	Dylan Yeo	D .	14	· i	F 1	4	- 5	. 2	10	24	4.2		Cory Schneider		G	. 40	0	i			0	4	Õ	0

GOALTENDER	GP	MIN	GA	GAA	W	ray L	Τ	SVS	%	SO
Cory Schneider	40	2324	79	2.04	28 🔑	- 10	1	1014	0.928	. 5
Karl Goehring	26	1522 🚭	64	2.52	15	9	2	679	0.906	.0
Curtis Sanford	16	865	25	1.73	. 7	3 .	3	364	0.936	2
Julien Ellis	5	80	. 6	4.50	0	1 '	0 4	41	0.872	0
Jonathan Boutin	1	59 .	4	4.05	0	1	0	34	0.895	0
TEAM TOTALS	85	4850	178	2.96	50	24	6	5135	0.907	7



2009-10 SEASON SUMMARY (AHL)

			No.			SCH	EDULE ANI	D RE	SULTS		•			
	#	DATE	OPPONENT	SC	RES	RECORD	SOG	#	DATE	OPPONENT	SC	RES :	RECORD	SOG
	1	Oct. 2	. Houston	4-3	W :	1-0-0-0	25-24	41	Jan. 9	Hershey	2-3	· L	21-15-4-1	. 35-26
	2	Dct. 3	Houston	2-4	-1-3	1-1-0-0	27-27	42	Jan. 12	@ Abbotsford	4-3	OTW	22-15-4-1	35-32
	3	Oct. 9	Chicago	4-1	W	2-1-0-0	39-24	43	Jan. 13	@ Abbotsford	3-0	W	23-15-4-1	25-35
j.	4	Oct. 10	Chicago	2-1	W	3-1-0-0	37-31	44	Jan. 15	Milwaukee	2-7	L S	23-16-4-1	32-28
	5	Oct. 13	Abbotsford	2-4	L	3-2-0-0	30-19	45	Jan. 16	Milwaukee	2-6	L	23-17-4-1	23-29
	6	Oct. 14	Abbotsford	5-4	SOW	4-2-0-0	44-38	46	Jan. 22	@ Hershey	3-8	5 L	23-18-4-1	25-35
	7 .	Oct. 16	@ Lake Erie	3-2	W	5-2-0-0	32-28	47	Jan. 23	@ Hershey	2-8	L	23-19-4-1	33-41
	8	Oct. 17	(a) Lake Erie	2-5	L	5-3-0-0	21-22	48	Jan. 27	@ Worcester	1-3	Link	23-20-4-1	30-32
	. 9	Oct. 19	@ Hamilton	2-1	OTW	6-3-0-0	18-32	49	Jan. 28	@ Worcester	.3-5	16	23-21-4-1	32-33
	10	Oct. 20	@ Hamilton	1-4	"L	6-4-0-0	15-29	50	Jan. 30	@ Wilkes-Barre	6-4	W	24-21-4-1	28-26
	11	Oct. 23	@ Chicago	1-0	SOW .	7-4-0-0	31-24	51	Jan. 31	@ Wilkes-Barre	1-3	** L	24-22-4-1	32-28
	12	Oct. 24	a Milwaukee	2-3	OTL	7-4-1-0	27-38	52	• Feb. 5	San Antonio	4-5	OTL	24-22-5-1	30-32
	-13	Oct. 29	Wilkes-Barre	0-1	OTL .	7-4-2-0	23-22	53	Feb. 6	San Antonio	4-3	SOW	25-22-5-1	29-26
	14	Oct. 30	Wilkes-Barre	2-1	SOW	8-4-2-0	27-27	54	Feb. 12	Toronto	5-1	W	.26-22-5-1	33-26
	15	Nov. 2	Norfolk	1-3	* L	8-5-2-0	26-23	55	Feb. 13	Toronto	1-2	Let	26-23-5-1	34-40
	16 -	Nov. 3	Norfolk	1-3 🎻	L	8-6-2-0	20-29	56	Feb. 16	@ Rochester	6-3	W ·	27-23-5-1	30-33
	.17	Nov. 5	@ Houston	1-4	+ L +1	8-7-2-0	15-34	57	Feb. 17	@ Toronto	3-4	L .	27-24-5-1	25-33
	18	Nov. 6	@ Texas	0-4	L.	8-8-2-0	. 24-26	58	Feb. 19	@ Rochester	4-3	W	28-24-5-1	20-35
	19	Nov. 7	Texas	1-3	L - 1	8-9-2-0	34-23	59	Feb. 20	@ Toronto	0-2	. L	28-25-5-1	31-32
	20	Nov. 13	Toronto	5-1	W	9-9-2-0	32-19	60	Feb. 25	@ Houston	3-2	W	29-25-5-1	29-28
	21	Nov. 14	Toronto	2-1	SOW	10-9-2-0	36-21	61	Feb. 26	@ San Antonio	0-4	,L	29-26-5-1	24-31
	55	Nov. 20	Hamilton	. 5-3	W.	11-9-2-0	20-38	62	Feb. 27	@ San Antonio	3-1	- W	30-26-5-1	33-36
	23	Nov. 21	Hamilton	4-5	OTL	11-9-3-0	24-36	63	Mar. 2	Worcester	3-1	W	31-26-5-1	19-35
	24	Nov. 25	@ Rockford	2-1	W	12-9-3-0	21-40	64	Mar. 3	Worcester	2-5	L	31-27-5-1	29-43
4	25	Nov. 27	@ Peoria	1-2	OTL:	12-9-4-0	22-33	65	Mar. 5	@ Grand Rapids	1-4	L	31-28-5-1	22-36
	26	Nov. 28	 @ Chicago 	4-2	W	13-9-4-0	21-30	66	Mar. 6	@ Grand Rapids	2-1	OTW **	32-28-5-1	26-43
	27	Dec. 1	Rochester	1-4	L	13-10-4-0	25-32	67	Mar. 12	Rockford	6-1	W	33-28-5-1	29-29
	28	Dec. 2	Rochester	2-1	W .	14-10-4-0	24-27	68	.Mar. 13	Rockford	3-6	L	33-29-5-1	26-34
	29	Dec. 4.	@ Peoria	1-7	L. '	14-11-4-0	19-34	69	Mar. 19	Grand Rapids	3-4	L	33-30-5-1	31-26
	30	Dec. 5	a Milwaukee	2-4	L 45%	14-12-4-1	24-30	70	Mar: 20 °	Grand Rapids	4-0	W	34-30-5-1	28-38
	31	Dec. 6	@ Rockford	4-3	W	15-12-4-0	30-26	71	Mar. 23	Hamilton	3-2	W .	35-30-5-1	25-26
	35	Dec. 11	@ Norfolk	4-1 .	· W-	16-12-4-0	32-29	72	Mar. 24	Hamilton	1-7	L.	35-31-5-1	18-27
	33	Dec. 12	@ Norfolk	4-5	-1	16-13-4-0	28-49	73	· Mar. 29	 a Abbotsford 	5-2	W	36-31-5-1	25-19
	34 .	Dec. 18	Lake Erie	1-0	; W	17-13-4-0	17-27	74	Mar. 30	 a Abbotsford 	1-2	L	36-32-5-1	20-43
	35	Dec. 19	Lake Erie	. 2-3	L-1	17-14-4-0	31-42	75	Apr. 2	@ Toronto	3-1	W	37-32-5-1	30-34
	36	Dec. 27	Abbotsford	4-1	W	18-14-4-0	32-25	76	Apr. 3	@ Toronto	1-2	SOL	37-32-5-2	24-32
	37	Dec. 28	Abbotsford	2-1	SOW	19-14-4-0	32-34	77	Apr. 4	@ Hamilton	2-6	L	37-33-5-2	27-27
	38	Dec. 31	Texas	3-2	W .	20-14-4-0	29-36	78	Apr. 6	@ Hamilton	2-1	w	38-33-5-2	24-35
	39	Jan. 2	Texas	5-4	SOW	21-14-4-0	29-40	. 79	Apr. 9	. Peoria .	3-2	W	39-33-5-2	23-44
Ġ.	40	Jan. 8	Hershey	1-2	SOL	21-14-4-1	31-35	80	Apr. 10	Peoria	2-1	SOW	40-33-5-2	35-29

Game decided in a shootout · When two figures are given, Moose total is first

INDIVIDUAL STATISTICS

PLAYER		POS *	GF	,.	G		Α	Ė	PTS	+/	-	PIM	SH	P	CT	PLAYER	POS	GP	G	100	Α	PTS	+/-	PIM	SI	1 1	PCT	
Marco Rosa		С	80		55		33	٠.	55 3	,5		32	198	1	11.1 %	Nick Boynton	D . ·	9	0	6	4	4 -	-5	4	50		0	ŧ.
Sergei Shirokov	٠	RW .	76		55		23		45	-]		32	158	1	3.9	Peter Olvecky	LW	8.	. 1		3	4	-2	0 .	11		9.1	
Guillaume Desbiens		RW	67	10	19		15		34		i	144	126		15.1	Kevin Clark	ŔW	9	2		1	. 3	1	6	13	1	15.4	
Mike Keane		RW .	75		9	1	55		31	-]		49	106		8.5	Alexandre Bolduc	C ·	13	2		1	3	-5	20	55		9.1	
Matt Pettinger		LW :	54		14		16		30]	.01	31	104		13.5	Nikita Kashirsky	LW	16	. 2		1	3	-8	8	17		11.8	
Marty Murray		C	59		10		50		30	. 1		26	101		9.9	Cory Schneider 😳	G	60	0		. 3	3	. 0	0	. 0		0	
Mario Bliznak		- C	. 76		13		15		28	7		40	97		13.4	Erik Christensen	C	6	2	•	Ō	2	5	. 0	14		14.3	
Michael Grabner		FM-	38		15	1	11		26	-6		6	129		11.6	Aaron Volpatti	F	. 8	1		1	5	1	17	. 8		12.5	
Evan Oberg .		D	70		3		23		26	-1		64	104		2.9	Darryl Bootland	RW	12	1		1	2 .	-1	49	- 10		10	
Lawrence Nycholat		D	37		5		17		55	-6	!	49 -	74		6.8	Neil Petruic	D	13	1		1	5 .	1	8	12		8.3	
Brian Salcido		D	68		8		10		18	-1	1	50 .	108		7.4	Jannik Hansen	LW	.5	0		5	- 2	-1	5	6		-0	
Travis Ramsey		D	80	196	5		14		16	0		87	96		2.1	Evan Rankin	F	4	1		0	1	1	4	9		11.1	
Dan Sexton		RW	13		5		. 7		12	7		5	38		13.2	Ryan McGinnis	D .	8.	0		1	1	2	4	14		. 0	
Nolan Baumgartner		·, D	37		3		9		12	-6	١,,	55	62		4.8	Matt McCue	LW	10	1		. 0	1	-1	24	, 7	5	14.3	
Eric Walsky	٠,	RW	37		5		9		11	4		6	46		4.3	Derek LeBlanc	LW	• 11	0		1	1.	· -1	5	. 10	1	0 -	
Tommy Maxwell		RW	67		5.		9.		11	-1)	256	45		4.4	Geoff Waugh	D	29	. 0		1	1	. 0	41	- 10	١.	0	
Jordan Schroeder		C	11		4		5		9	-]		0	17		23.5	Mat Clark	. D.	1	. 0		0	0	. 0	0 .	., 5		0	
Matt Pope		RW	40		3		'5	J.	8	-1	2	23	66	. 1	4.5	Jimmy Sharrow .	D.	1	0	1 4	0	.0	1	. 0 .	1		0	
Tom Galvin		D	30	1	0		8		8	13	3 .	24	66		0	Darryl Smith	C	1	. 0		0	0	l	· O.	5		0	
Aaron Rome		D .	7		6		.1		7.	-]		15	24		25	Rejean Beauchemin	G	5	0		D	0	0	. 0	0		0 -	
Michael Funk		D.	19		1		6		7	-1.		14	25		4	Jordan Hill	, D	5	0		0	0	-3	5	1		0	
Yan Stastny		C	16		5		4		6	-6		18	25		8.0	Chad Painchaud	RW	2	. 0		. 0	· • O	-1	. 0	0		0 .	
Pierre-Cedric Labrie		LW	45		5		1		6	-1		69	57		0.3	Olivier Latendresse	LW	3-	. 0		0	0	-3	5	6		0	
Mathieu Schneider		.D	8		3		. 5		5	p T		8	24		12.5	Andy Brandt	F	3 .	0		0	0	0	0	3		0	
Nathan McIver		D	44		. 1		4.		5	X.F		109	. 17		5.9	John Lammers	LW	11	0		0	≓ 0	-7	. 5	23		0	
Dusty Collins		C .	70		5		5		4	-1	5 .	93	55		3.6	Mark McCutcheon	С	12	0	30	0	. 0	6	13	18		0	
Taylor Ellington	Ŷ,	- D	19		1		3		4	-5		9	10		10	Daren Machesney	G	21	0		0	0	. 0	5	0		0	

GOALTENDER	•	t' t GP	MIN	GA	GAA .	W	L., .	T	SVS	%	SO
Cory Schneider		60	3557	148	2.51	35	3 23	2 .	1687	0.919	4
Daren Machesney		. 21	1186	66	3.34	5	14	0	558	0.894	. 0
* Rejean Beauchemin		2	96	-7 -	4.39	0	1	0	31	0.816	2
TEAM TOTALS		80	4839	555	2.75	40	38	2	2276	0.911	4

2010-11 SEASON SUMMARY (AHL)

						SCHE	DULE /	AND RI	ESULTS					¥			
	#	DATE	OPPONENT	SC R	ES .	RECORD	SOG	#	DATE		OPPONENT		3C	RES	RECORD	SOG	
	1	.: Oct. 8	@ Peoria	4-3	N .	1-0-0-0	33-33	41	Jan. 19		Toronto	7.1	j-2	W .	24-12-1-4	33-22	8
	2	Oct. 9	@ Rockford .	5-2	N	2-0-0-0	31-25	. 42	Jan. 21		Abbotsford		2-3	SOL	24-12-1-5	26-31	
	3 .	Oct. 15	Grand Rapids	0-1	Ľ.	2-1-0-0	25-28	43	Jan. 23		Abbotsford.	9.4	i-3	W - *,	25-12-1-5	25-32	
e,	4	Oct. 16	Grand Rapids	2-3	Ľ.	2-2-0-0 😽	21-26	. 44	Jan. 26		@ Hamilton	- 1	1-3	1.177	25-13-1-5	31-32	Ŷ
	5	· Oct. 21 ·	Hamilton 💍	4-3 S	DW.	3-2-0-0	33-34	45	Jan. 28		@ Rochester		1-2	L %	25-14-1-5	34-28	
	6	Oct. 22	Hamilton	4-3 S	DW -	4-2-0-0	28-30	. 46	Jan. 29		@ Toronto	. :	3-1	W	26-14-1-5	18-29	
	7	Oct. 29	@ Lake Erie	6-3	N	5-2-0-0	21-27	47	· Feb. 4	16	@ WB/Scranton	13	3-2	. W	27-14-1-5	26-42	
	8 .	Oct. 30	@ Grand Rapids	2-4	L	£ 5-3-0-0	30-18	48	Feb. 5		@ Hershey		j-4	SOW	28-14-1-5	28-34	
	9 .	Oct. 31	@ Lake Erie	0-2	L	5-4-0-0	19-25	49	Feb. 6		@ Hershey		l-5	. E4.	28-15-1-5	17-29	
	10 .	Nov. 2	@ Hamilton	1-3	L .	5-5-0-0	50-59	50	Feb. 8		@ WB/Scranton		-4	L	28-16-1-5	19-32	
•	11	Nov. 3	@ Hamilton	4-5 9	OL	5-5-0-1	29-36	51	Feb. 11		San Antonio		1-2	L 7%	28-17-1-5	26-29	
	12	Nov. 5	@ Grand Rapids		Ν .	6-5-0-1	22-34	52	Feb. 12		San Antonio		i-0./	W - :-	29-17-1-5	41-22	
	13 .	Nov. 6	@ Rockford		N	7-5-0-1	21-29	-53	Feb. 15°.		Toronto		1-2	Ĺ,	29-18-1-5	35-20	
	14	Nov. 12 -	Rochester		Ν	8-5-0-1	45-23	54	Feb. 16		Toronto		3-5	L	29-19-1-5	34-41	
	15	Nov. 13	Rochester	6-2	N ·	9-5-0-1	43-19	55	Feb. 18		Lake Erie	. :	l-5 .	L	29-20-1-5	30-29	
	16	Nov. 18	Rockford		L .	9-6-0-1	29-30	56	* Feb. 19		Lake Erie		I-3	W .	30-20-1-5	37-29	
	17	Nov. 19	Rockford	3-1	N	10-6-0-1	41-23	57	Feb. 23		@ Rochester		I-0	SOW	31-20-1-5	33-28	
	18	Nov. 26	 a Abbotsford 		OL ·	10-6-0-2	41-26	58	Feb. 25		@ Rochester		3-5	L ₂	31-21-1-5	30-32	
	19	Nov. 27	@ Abbotsford		N .	11-6-0-2	35-29	59.	Feb. 26		@ Toronto		l-3 😁	L'	31-22-1-5	24-17	
	50	Nov. 30	@ Chicago		OL.	11-6-0-3	26-19	60	Feb. 27		@ Toronto		l-O	W	32-22-1-5	30-35	
	21	Dec. 1	@ Milwaukee		L	11-7-0-3	30-20-	61	Mar. 4		@ Peoria		1-3	SOW -	33-22-1-5	40-42	
	. 22	Dec. 3	Oklahoma City		OW	12-7-0-3	32-33	. 65	Mar. 5		@ Milwaukee		1-5	W	34-22-1-5	30-32	
	53	Dec. 4	Oklahoma City		L .	12-8-0-3	37-34	63	Mar. 6		@ Chicago		2-3	. L.	34-23-1-5	31-43	ì
	24	Dec. 7	@ Texas		Ľ,	12-9-0-3	28-23	64	Mar. 8	. *	@ Oklahoma City		⊦ 1	W .	35-23-1-5	28-29	
	25	Dec. 10	@ Oklahoma City		L	12-10-0-3	27-34	65	Mar. 11		@ Houston		2-1	SOW	36-23-1-5 🚜	39-33	1
	26	Dec. 11	@ San Antonio		OL.	12-10-0-4	40-38	. 66	Mar. 12		@ San Antonio		7-2	···W	37-23-1-5	28-29	
	27	Dec. 14	@ Texas		N	13-10-0-4	33-40	. 67	Mar. 13		@ Houston		3-6	L.	37-24-1-5	28-45	
ž.	58	Dec. 17	Houston		N	14-10-0-4	30-29	- 68	Mar. 15		WB/Scranton)-2	L	37-25-1-5	23-38	
	29	Dec. 18	Houston		N	15-10-0-4	50-50	- 69	Mar. 16		WB/Scranton		-4	L ·	37-26-1-5	29-43	
	30	Dec. 27	Peoria		N	16-10-0-4	34-30	. 70	Mar. 18		Texas		1-3	W:	38-26-1-5	30-35	
	31	Dec. 28	Peoria		W	17-10-0-4	45-34	71.	Mar. 20		Texas		l-5	L	38-27-1-5	32-36	
	32	Dec. 31	Chicago		N	18-10-0-4	27-25	72	Mar. 25		Abbotsford		3-2	SOW	39-27-1-5	24-47	
	33	Jan. 1	Chicago		L	18-11-0-4	16-29	* 73	Mar. 27		Abbotsford		2-1	. W	40-27-1-5	26-45	
	34	Jan. 3	@ Abbotsford		N .	19-11-0-4	26-27	. 74	Mar. 29		Rochester		3-2	W	41-27-1-5	46-24	
	35	Jan: 4	a Abbotsford		TW .	20-11-0-4	27-35	75	Mar. 30		Rochester		j-4	SOW	42-27-1-5	42-26	
	36	Jan. 7	Hershey		L /	20-12-0-4	28-21	. 76	Apr. 1		@ Rochester		-4	Ŀ	42-28-1-5	37-28	
	37	Jan. 8	Hershey		N	21-12-0-4	34-24	- 17	Apr. 2		@ Hamilton		2-3	SOL	42-28-1-6	25-33	
	38	Jan. 13	Milwaukee		N	22-12-0-4	21-27	78	4 Apr. 3		@ Toronto		3-2	.W	43-28-1-6	26-41	
	39	Jan. 15	Milwaukee		TL	22-12-1-4	32-26	79	Apr. 8		Hamilton		3-6	- L	43-29-1-6	31-42	ż
	40	Jan. 18	Toronto	- 4-1	N	23-12-1-4	27-30	80	Apr. 9		Hamilton ·		1-3	 L = 7; 	43-30-1-6	33-23	

^{*} Game decided in a shootout • When two figures are given, Moose total is fire

INDIVIDUAL STATISTICS

	PLAYER	POS	GP		G	A	PTS	+/-	PIM	. SH	PCT	PLAYER		POS	GP	G	. A	PTS	+/-	PIM	SH	PCT.
è	Sergei Shirokov	RW	. 76		55	36	_ 58	. 7	51	181	12.2	Chris Tanev		. D .	. 39	- 1	8	9	5	. 16	. 21	4.8
	Bill Sweatt	LW	80		19	27	46	9	. 28	173	11	Jeff Tambellini		LW	7 .	5	. 5	7	. 4	0	29	17.2
	Mark Flood	D	63		11	. 59	. 40	0	29	119	9.2	Josh Aspenlind	2	. RW	55.	. 0	. 5	5.5	0	26	11	0
	Marco Rosa	C	51		13	21	34	3	20	. 116	11.2	Tom Maxwell		RW	39	. 4	. 0	4	·12	60	. 25	. 16
	Cody Hodgson	C	52		17	13	30	-12	14	166	10.2	Ryan Cruthers	75	F	12	. 3	1	4	-1	11	10	30
	Nolan Baumgartner	D	66		4	. 25	29	-3	- 36	69	5.8	Stefan Schneide	r	P	47	. 5	. 5	. 4	-2	9.	32	6.3
	Jordan Schroeder	C	61		10	18	28	· -7 ·	10	87	11,5	Keith Seabrook	100	- D	15	1	2	3 .	-5.	8	. 31	3.2
	Guillaume Desbiens	RW	53		11	16	27	2	104	93	11.8	Sami Salo	190	. D	3	. 2	. 0	2	-5	2 -	4.	-50
	Mario Bliznak	С	74		11	16	- 27	14	55	110	10	Jason Jaffray		- LW	6	-, 1	1	5	-1	2	.10	10
	Shawn Weller	LW	67		12	. 11	23	7	. 50	113	10.6	Ryan McGinnis		D	19	1	1	2	4	.14	34	2.9
	Kevin Connauton	D	73	1	11	. 12	- 23	-11	. 51	146	7.5	Ryan Parent		D	39	1	1	2	0	56	23 •	4.3
	Joel Perrault	С	37		5	18	. 23	2	43	81	6.2	Andy Brandt		F	. 5	. 0	.2	2	1	0	1.	0 .
	Alexandre Bolduc	С	26		6	9	- 15	4	58	64	9.4	. Rick Rypien		С	11	. 0.	- 2	- 2	-4	. 9	17	. 0
	Kevin Clark	RW	43		6	. 8	14.	5	55	76	7.9	Eddie Lack	36.7	G	53	0	2	. 5	0 .	4	0	0
	Lee Sweatt .*	D .	- 41		5.	9	14	15	18	117	4.3	Dusty Collins		С	3	1	0	1	1	12	3	33.3
	Yann Sauve	D -	39		3	. 11	. 14	5	24	55 🗈	5.5	Jason Pitton		LW	1	. 0	• .0	. 0	l	. 2	0	0
	Victor Oreskovich	RW -	40		4	. 8	12	-8	38	71	5.6	Francis Lemieux		0	2	0,	0	0	0	0.	0 -	0
	Travis Ramsey	D	57		0 .	12	12	- 1	-63	62	0	Andrew Peters		LW	2.	0	0	0	-1	4	1	0
	Evan Oberg	D .	38		6	5	. 11	-7	28	61	- 9.8	Geoff Waugh		D	2	. 0	0	0	. 0	4	1	0
	Garth Murray	C	55		6	5	11-	-10	90	60	10	, Kyle Bushee		. D	. 5	0	0	. 0	1	0	5	• 0
	Jonas Andersson	LW	50		5	6	11	5	16	. 39 -	12.8	Tyler Weiman		G	29	0	0	. 0	0	2	0	0.
	Aaron Volpatti	F	53		5	9	. 11	-7	74	71	2.8						200				42	

CONTENDED STATISTICS

GOALTENDER		GP.	MIN	GA	GAA	. W ·	L 👋	T.	SVS	%	SO
Eddie Lack		53	3135	118	2.26	28	21	4	1474	0.926	- 5
Tyler Weiman	1 No. 1	29	1717	75	2.62	15	10	2	745	0.909	1
TEAM TOTALS		82	4852	193	2.39	43	31	6	2219	0.92	6



2011-12 SEASON SUMMARY (AHL - ST. JOHN'S)

					SCH	EDULE AN	D RE	SULTS	in the second				
	#	DATE	OPPONENT	SC RES	RECORD	SOG	#	DATE	OPPONENT	SC	RES :	RECORD	SOG
Ţ.	1	Oct. 7	Providence	4-1 W	1-0-0-0	31-22	39	Jan. 20	@ Connecticut	2-1	OTW .	23-10-5-1	. 37-27
	2	Oct. 8	@ Manchester	1-0 W	2-0-0-0	25-23	- 40	Jan. 21	@ Portland	2-5	L	23-11-5-1	27-26
	3	Oct. 14	Hamilton	0-4 L	2-1-0-0	40-22	41	Jan. 22	@ Worcester.	3-2	SOW	24-11-5-1	39-24
j.	4	Oct. 15	Hamilton	6-2 W	3-1-0-0	41-22	42	Jan. 25	@ Bridgeport	4-3	SOW	25-11-5-1	30-32
	5	Oct. 21	Bridgeport	3-4 OTL	3-1-1-0	33-30 🤫	43	Jan. 27	@ Manchester	3-2 🦂	W	26-11-5-1	39-37
	6	Oct. 22	* Bridgeport	4-3 · W	4-1-1-0	34-31	44	Jan. 28	@ Portland	3-0	· W	27-11-5-1	19-22
	7 .	. Oct. 25	Portland	5-1 W	5-1-1-0	41-29	45	Feb. 3	Worcester	3-2	W	28-11-5-1	31-25
	8	Oct. 26	Portland	2-5 L	5-2-1-0	42-28	46	Feb. 4	Worcester	2-4	L ¹	28-12-5-1	29-23
	.9	Oct. 29	@ Springfield	3-4 OTL	5-2-2-0	41-25	47	Feb. 7	Providence	2-0	W	29-12-5-1	30-29
	10	Oct. 30	@ Providence	3-4 OTL	5-2-3-0	43-34	48	Feb. 8.	Providence	2-1	OTW ·	30-12-5-1	30-37
	11	Nov. 1	@ Worcester	6-3 W	6-2-3-0	34-33	.49	Feb. 11	Binghamton	4-3	· W	31-12-5-1	48-21
	12	Nov. 4	@ Connecticut	6-3 W.	7-2-3-0	28-19	50	Feb. 12	Binghamton	6-3	- W -	32-12-5-1	38-25
	13	Nov. 5	@ Worcester	3-1. W	8-2-3-0	20-31	51	Feb. 17	@ Hamilton	3-4	, L	32-13-5-1	26-25
	14	Nov. 6	@ Bridgeport	4-3 , W	9-2-3-0	27-25	52	Feb. 18	@ Toronto	2-1	W	.33-13-5-1	25-25
	15	Nov. 12	Connecticut	8-4 W	10-2-3-0	41-30	53	Feb. 24 .	@ Hamilton	2-3	SOL	33-13-5-2	19-25
	16 -	Nov. 13	Connecticut .	4-3 🎻 W	11-2-3-0	27-38	54	Feb. 28	@ Binghamton	1-5	L'	33-14-5-2	42-39
	17	Nov. 18	Norfolk	2-6 L -	11-3-3-0	28-31	55 1	Mar. 3 😁	@ Syracuse	4-6	L ,	33-15-5-2	42-31
	18	* Nov. 19 .	Norfolk	3-1 W	12-3-3-0	. 25-36	56	Mar. 4	@ Binghamton	5-2	W	34-15-5-2	41-23
	19	Nov. 25	Toronto	3-4 OTL	12-3-4-0	32-33	57	Mar. 6	@ WB/Scranton	5-2	· W	35-15-5-2	19-30
	20	Nov. 26	Toronto	3-6 L	12-4-4-0	28-26	58	Mar. 9	Hershey	6-1	W	36-15-5-2	33-20
	21	Dec. 2	@ Hamilton	4-0 W	13-4-4-0	39-21	59	Mar. 10	Hershey	3-2	SOW	37-15-5-2	.32-30
	55	Dec. 4	@ Toronto	. 4-2 W	14-4-4-0	39-22	60	Mar. 13	Hamilton	2-4	-, L	37-16-5-2	34-31
14	23	Dec. 6	Syracuse	4-3 W	15-4-4-0	39-28	61	Mar. 14	Hamilton	6-0	W	38-16-5-2	47-12
	24	Dec. 7	Syracuse	3-5 L	15-5-4-0	26-35	62	Mar. 17	Manchester	1-3	L	38-17-5-2	26-32
4	25	Dec. 9	Worcester	4-3 L .	15-6-4-0	27-32	63	Mar. 18	Manchester	0-3	L	38-18-5-2	27-21
	26	Dec. 11	 Worcester 	3-5 L	15-7-4-0	27-41	64	Mar. 21	@ Hershey	2-3	L	38-19-5-2	27-21
	27	Dec. 16	@ Manchester	4-2 W	16-7-4-0	29-28	65	Mar. 23	@ Syracuse	4-5	SOL	38-19-5-3	29-42
	28	Dec. 17	@ Portland	3-4 SOL	16-7-4-1	33-33	66	.Mar. 24	@ WB/Scranton	5-0	W	.39-19-5-3	21-27
	29	Dec. 18	@ Portland	5-2 W	17-7-4-1	37-31	67	Mar. 28	@ Norfolk	0-2	L	39-20-5-3	32-27
	30	Dec. 28	@ Hamilton	3-1 W	18-7-4-1	26-40	68	Mar: 30 °	@ Norfolk	1-2	L	39-21-5-3	21-27
	31	Dec. 31	@ Toronto	4-3 SOW .	19-7-4-1	29-35	69	Mar. 31	@ Hershey	3-2	W ,	40-21-5-3	25-26
	35	Jan. 1	@ Toronto 📑	1-3 · L	19-8-4-1	37-21	70	Apr3	Portland	- 5-2	W	41-21-5-3	48-33
	33	Jan. 6	Manchester	4-2 W	20-8-4-1	47-25	71	Apr. 4	Portland.	1-5	L con	41-22-5-3	27-31
	34 -	; Jan. 7	Manchester	3-2 W	21-8-4-1	36-16	72	Apr. 7	 Springfield 	3-6	L	41-23-5-3	29-18
	35	Jan. 10	Toronto	2-4 L	21-9-4-1	30-30	73	Apr. 8	Springfield	4-3	W	42-23-5-3	36-29
	36	Jan. 11	Toronto	3-2 W	22-9-4-1	38-25	74	Apr. 13	@ Worcester	3-1	W	43-23-5-3	28-29
	37	Jan. 14	WB/Scranton	4-6 L	22-10-4-1	27-24	75	Apr. 14	@ Springfield	1-3	* L	43-24-5-3	33-29

Game decided in a shootout · When two figures are given, Moose total is first

INDIVIDUAL STATISTICS

	PLAYER	PO	S GP	G	· A	PTS	+/-	PIM	SH	PCT	PLAYER	POS	G G P	G	. · A	PT:	S +/-	PIM	SH	PCT
	Spencer Machacek	RW	61	18	32	50	.11	48	166	10.8	Raymond Sawada	RW.	. 17	1	. 2	3-	. 0	14.	18	5.6
	Paul Postma	10	- 56	13 -	31 .	44	-14	32	151	.8.6	Will O'Neill	D	7.	. 1	. 2	3	1	9,	8	12.5
1	Jason DeSantis	D	. 66	11.	32	43	-2	58	126	8.7	Kyle Bushee	D	8	1	2	- 3	. 1	6	. 5	20
	Jason King	RW	70	55	19	41	-14	34	147	15	Danny Dries	LW	9	1	2	3	-1	4	10	10
	Jason Jaffray	LW	47	17	21	38,	-2.	30	102	- 16.7	Jake Marto	, D	12	0	3	3	. 0	2	8	. 0
	Carl Klingberg	LW	66	15.	55	37	2	39	157	9.6	John Negrin	D	. 14	0	A 3	3	-1	6	14	0
	Aaron Gagnon	· . C	63	14	50	34	-11	14	125	11.2	Ben Chiarot	. · · D	18	1	1	. 2	-6	. 19	. 15	6.7
	Patrice Cormier	- C -	56	18	15	.33	0 -	75	99 .	18.2	Derek Meech	D	6	D	2	. 5	. 0	0	. 8	.0
	Kevin Clark	RW	72	12	. 19	31	-3	54	119	10.1	Maxime Macenauer	C	9	0	1	1	-5	2 -	4	0
	Zach Redmond	D	72	8	23	31	9	33 -	132	6.1	Josh Lunden	LW	. 11	0		. 1	1	7	11	٠0 .
	John Albert	C	64	9	18	27	10	28.	134	6.7	Brock Trotter		. 2	0		٥ • ا	.0	4	5	. 0
	Marco Rosa	C	31	. 6	21	27	4	12	83	7.2	Julian Melchiori	D	1	. 0	0	0	-1	0	0	0
	Ben Maxwell.	C	43 -	8	. 17	25	-7	35	96	8.3	Zach O'Brien	RW	1	0	0	0	0	0	0	. 0
	Shawn Weller	: LW	41 -	10	14	24	0 .	28	91	11	Chris Carrozzi	G	. 2	0		0	0	0	0	0 -
	Eric O'Dell	C	39	. 15	10	22	6	27	64	18.8	Trent Daavettila	LW	. 5	0		۵. ا	. 0	2 •	0	0
	Arturs Kulda	D	63	6	14	20	18	62	102	5.9	Kyle Rogers	RW	. 2	. 0		0	. 0	0	1 .	. 0
	Brett Festerling	D	52	3	15	18	8	50	70	4.3	Michael Forney	. LW	3	. 0		0	- 1	0 .	. 1.	0
	Riley Holzapfel	С	29	8	7	15	7	8	34	23.5	Daniel Koger	RW	3	0	· 0	. 0	0	. 0	0	> 0
	Jason Gregoire	· LW	44	6	. 8.	14	4	. 13	80	7.5	Tom Maxwell	RW	4	. 0	.0	. 0	. 0	10	0	0
	Travis Ramsey	· D	. 75	4	10	14	4	. 59	105	3.8	Scott Zurevinski	LW	. 8	0	΄0	0	-1	. 11	8	0 .
	Garth Murray	C	62	3	10	13	0	112	49	6.1	Peter Mannino	G	10	0	0	0	0	4	0	0
	Kenndal McArdle	LW	35	. 7	5	12	2	64	67	10.4	David Aebischer	G	. 31	. 0	. [0	0	. 5	0	0
	Mark Flood	D	- 11	1	5	6	. 4	4	34	2.9	Eddie Pasquale	G	38	. 0	0	0	0	4	0	0
	Shavne Wiehe	IW	12	0.0	- 4	4	, U	2	17	Π				• 1						

GOALTENDER	GP 🐝	MIN	GA	GAA	. W	1.04	. T	SVS	%"	SO
Eddie Pasquale	38	2163	87	2.41	23	. 12	1	894 -	0.911	4
Peter Mannino	10	585	27	2.77	4	5	0	271	0.909	200
David Aebischer	31	1722	82	- 2.86	15	12	2	696	0.895	1
Chris Carrozzi	2	120	7.	3.5	1	3 1	0 .	50	0.877	0
TEAM TOTALS	81	4590	203	2.65	43	30	. 3	1911	0.891	. 6

2012-13 SEASON SUMMARY (AHL - ST. JOHN'S)

						1			SCH	IEDUL	E AN	D RE	SULTS					1 Y				
	#	DATE	OPPO	NENT	SC		RES	REC	ORD.	SOG		#	DATE		OPPONENT		SC .	RES		RECORD	SOG	
	1	Oct. 12	@ Sprir	gfield	2-4		· L	0-1-	0-0	25-33		39	Jan. 18		@ Norfolk		2-3	SOL		16-20-1-2	22-35	Ξ.
	5	Oct. 14	@ Conn	ecticut	3-2		W.	1-1-	0-0	25-37		.40	Jan. 19		@ Norfolk		1-0	. W .		17-20-1-2	50-58	J
	3 .	Oct. 19	Adiror	dack 📑	.2-1		· W	2-1-	0-0	26-33	100	41	Jan. 21		@ Binghamton		3-2	. W -	***	18-20-1-2	39-34	J
$\epsilon_{s'}$	4	Oct. 20	Adiror	dack	3-4		L.	. 2-2-	0-0	34-32		42	Jan. 23		@ WB/Scranton		0-3	L.		18-21-1-2	26-18	4
	5	Oct. 23	. Portl	and 🚑	8-7		OTW	3-2	0-0	30-46	, Y	43	Jan. 25		@ Hershey		3-1	W	44	19-21-1-2	28-27	
	6	Oct. 24	. Portl	and .	0-4	194	Life	3-3	0-0	27-19		44	Jan. 26		@ Syracuse		3-6	. L		21-22-1-2	33-42	1
	7	Oct. 27	Nort	olk	3-2		W	4-3	0-0	43-30		45	 Feb. 1 	1	Binghamton		4-2	W		20-22-1-2	34-23	J
	8	Oct. 28	· Nort	olk -	0-2		il.	4-4	0-0	38-27		46	Feb. 2		Binghamton		1-0	W		21-22-1-2	30-24	
	9	Nov. 2	. @ Por	land	0-3		L	4-5	0-0	31-25		47	Feb. 5		Worcester		2-3	L.		21-23-1-2	32-32	
	10 .	Nov. 3	@ Word	ester	3-2		OTW	5-5	0-0	32-18		48	Feb. 6		Worcester		0-4	L		21-24-1-2	21-34	
	11	Nov. 4	@ Provi	dence	0-3		L.	5-6	0-0	18-38		49.	Feb. 9		Connecticut		1-4	- L		21-25-1-2	38-20	J
	12	Nov. 7	@ Mano	hester	. 1-4		L	5-7-	0-0	27-32		.50	Feb. 10		Connecticut		3-7	. L.		21-26-1-2	28-25	i.
	13	Nov. 10	@ Her	shey	2-1	42	W	6-7	0-0	27-19		-51	* Feb. 15		@ Manchester		2-5	. L.		21-27-1-2	24-33	*
	14	Nov. 16	Alba	ny	4-3		SOW	7-7-	0-0	30-31		52	Feb. 16		@ Manchester		5-3	W.		22-27-1-2	· 38-21	
	15	Nov. 17	Alba	ny	3-5	14	Lin	7-8	0-0	45-33		53	Feb. 17		@ Portland		1-6	™L.		22-28-1-2	32-36	i
	16	Nov. 20	Hami	ton	3-1		. W .	8-8	0-0	19-46		54	 Feb. 20 		@ Connnecticut	, 7p	5-1	W		23-28-1-2	37-26	
	17	Nov. 21	Hami	ton '.	1-2		L	8-9	0-0	30-25		55	Feb. 24		@ Toronto		4-5	- L		23-29-1-2	40-22	ļ
	18	Nov. 24	- Provid	ence	2-3		SOL	8-9	-0-1	33-41		56	Feb. 26		@ Hamilton		3-4	L.		23-30-1-2	42-29	J
	19	Nov. 25	Provid	ence	6-0		W	9-9	-0-1	37-40		57.	Mar. 1		Manchester		4-5	SOL		23-30-1-3	37-27	
	50	Nov. 28	@ Adrio	ndack .	3-2		W -	10-9	-0-1	,26-33		58	Mar. 2.		Manchester		1-4	74. L		23-31-1-3	38-22	١.
	21	Nov. 30	. a Alt	any	1-0		. W	11-9	-0-1	23-24		. 59	Mar. 8		Syracuse		2-3	SOL		23-31-1-4	35-32	!
	55	Dec. 1	@ WB/Si	ranton	3-5		L	. 11-10)-0-1	. 16-29		60	Mar. 9		Syracuse		2-4	** L		23-32-1-4	25-35	i
	23	Dec. 7	Spring	field	3-5		L	11-1	-0-1	36-28		61	Mar. 15		Hamilton		5-0	W		24-32-1-4	32-23	1
	24	Dec. 8	Spring	field	. 2-4		, L	11-1	2-0-1	48-32		62	Mar. 16		Hamilton		4-3	: W		25-32-1-4	36-19	
	25	Dec. 11	Hers	hey	1-2		, L .	11-13	3-0-1	33-22		63	Mar. 22		@ Portland		2-5	L		25-33-1-4	33-29	,
	26	Dec. 12	Hers	hey .	0-4		L	11-14	I-0-1	30-25		64	Mar. 23		@ Portland		4-1	· W		26-33-1-4	35-21	
	27	Dec. 15	@ Sprir	gfield	3-2		OTW	12-1	I-0-1	24-23		65	Mar. 24		@ Manchester		4-3.	W.		27-33-1-4	33-35	j
	28	Dec. 16	@ Provi	dence	4-0		W	13-1	I-0-1	. 28-40		66	Mar. 27		@ Albany		4-2	. W		28-33-1-4	21-23	
• .	29	Dec. 19	@ Adiro	ndack	2-3		L	13-1	5-0-1	20-33		67	Mar. 30		@ Worcester		5-4	· OTW		29-33-1-4	27-34	. 7
	30	Dec. 21	@ Han	ilton	2-1		W	14-1	5-0-1	25-27		68	Apr. 5		Toronto	100	2-3	OTL		28-33-2-4	25-43	
	31	Dec. 22	@ Tor	onto	2-4		L	14-1	3-0-1.	32-27		69	Apr. 6		Toronto		2-4	L		28-34-2-4	25-34	
	35	Dec. 28	@ Han	ilton	3-6		L	14-1	7-0-1	29-37		70	Apr. 9		Portland	1.	3-2	W		30-34-2-4	53-35	!
	33	Dec. 29	. @ Syra	cuse	5-4		OTW	15-1	7-0-1	33-33		71	Apr. 10		Portland	. 47	4-3	. W		31-34-2-4	27-31	
	34	Dec. 31	@ Bingh	amton	2-4		L	15-1	3-0-1	31-27		.72	Apr. 13		WB/Scranton		0-3	T.		. 31-35-2-4	18-19	
	35	Jan. 4	. Manch	ester	2-3		L :	15-1	3-0-1	34-29		.73	Apr. 14		WB/Scranton		4-5	OTL		31-35-3-4	23-34	J
	36	Jan. 5	. Manch	ester. 🎫	2-3		OTL	15-1	3-1-1 🐍	27-32		74	Apr. 19		@ Hamilton		1-4	L		31-36-3-4	31-26	
	37	Jan: 12	Toro	nto	5-6		.L-	15-2	0-1-1	21-24		75	Apr. 20		@ Toronto		4-3	SOW	2	32-36-3-4	29-22	1
	38	Jan. 13	Toro	nto	4-2		W	16-2	0-1-1	35-23		76	. Apr. 21		@ Toronto	9	3-4	SOL		32-36-3-5	23-29	l.

^{*} Game decided in a shootout • When two figures are given, Moose total is first

/TDUAL		

	PLAYER	POS	GP		j 🐪	Α	PTS	+/	PIM	. SH	PCT		PLAYER		POS	GP	G		Α	PTS	+/-	PIM	SH	PCT	
è	Eric O'Dell	C	59	2:	9	26	. 55	9	26	144	20.1	7	Travis Ramsey		, D .	- 50	- 1		5	6	4	£28	. 48	2.1	
	Jason Jaffray	LW	65	. 1	5 🔭	33	48	8	55	150	10		John Albert		C.	24	3		5	5	. O	10	37	8.1	
	Kael Mouillierat	С .	50	. 1	1	31 .	42	-4	32	141	7.8		Derek Whitmore		. LW	7 *	. 1	2	3	- 4	-2	2 *	21	4.8	ĕ,
	Ben Maxwell	C	74	1	1	29	40 .	-17-	52	. 173	6.4	•	Jason King 💝		RW-	9	. 1		3	4	· -1	6	: 12 ·	8.3	
	Raymond Sawada	RW	65	13	3	16	. 29	-24	88	96	13.5		Cody Sol	7.	D 🕹	26	. 1		3	4	0	63	30	3.3	
	Spencer Machacek	RW	57	1	ľ	. 14	25	-23	45	134	8.2		Richard Petiot		D	24	. 1		5	. 3	-2	22.	27	3.7	
	Aaron Gagnon	C	43	. 1	1	.13	24	5	18 .	63	. 17,5		Tomas Kubalik		RW	10	0		3	3 .	3 **	10	. 6	0	
	Carl Klingberg	LW	66	1	1	12	- 23	-6	40	135	8.1		Joey Sides	100	LW	. 6	. 0	4	5	2	1.1	2 ·	6 🦩	0	
	Derek Meech	D	46	. 3		50	- 23	-11	38	98	3.1		Vinny Saponari		- RW	7	-1		1	5	0	0	6	16.7	
	Maxime Macenauer	C	68	-1	1 .	11	22	-29	57	94	. 11.7		Patrick Cullity		D	14	0		5	5	-3	12	13	0	
	Will O'Neill	D	59	. 8		. 18	- 21	-21	. 32	84	3.6		Eddie Pasquale		G	43	0		5	2 .	0	31	0	0	
	Zach Redmond	D	38	. 8	3	11	19	-3	34	101	7.9		Matthew Kirzinger		C	. 2	0		1 -	1	1	0	1.	. 0	
	Jason Gregoire	LW .	60	1	0	.8	18	-8	6	90	11.1		Mathieu Tousignant		C	5	. 0		1	1	-1	17	. 8	0	
	Josh Lunden	LW	31	8	}	10	18-	-2 .	33.	46	17.4		Chris Carrozzi	14	G	3	. 0		1	1 .	0 .	. 0	.0	0.	
	Paul Postma	D	27	. 7	h.,	11	18	-3	16	79	8.9		Adam Lowry		LW	9	0		1.	1	-1	4	14	-0	٠.
	Ben Chiarot	D -	61	1		11	12	-5	81	64 -	1.6		Ray Kaunisto		LW	1	. 0		0	- . 0	l	- 0	0	0	
	Patrice Cormier	E -	35	7		4	11	-6	69	50	14		Jussi Olkinuora		G	1	0.		0	0	0	0	0 •	0	
	Alex Burmistrov .	C	55	í	100	9	11	-2	24	52	3.8		Jake Marto		D	2	0		0	. 0	0	0	5	0	
	Dean Arsene	D -	69	- 1		10	- 11	-8	98	. 42	2.4		Shawn Weller		LW	3	. 0		0	0	-l	0	1	0	
	Ivan Telegin	LW	34	3		7.	10	-1	8	57	5.3		Josh Godfrey		. D	4	0		0	0	-1	0	1	. 0	
	Kevin Clark	RW	36	Е	ì	5	8	1	35	64	9.4		Norm Ezekiel		RW	9	0		0	0	-3	23	4	0.	
	Julian Melchiori	D	52	.]		7 -	8	-9	39	45	2.2		Ryan Schnell		LW	. 55	0		0	0	0	57.	12	. 0	
	Hunter Tremblay	LW	17			5	* 6	-5	12	20	5		Mark Dekanich		∴ G	35	0		0	0	0	0	.0	0	

GOALTENDER	<u> </u>	GP.	MIN	GA	GAA	W	- L 1	T.	SVS	% SO
Eddie Pasquale		43	2453	114	2.79	15	23	4	1109	0.907 • 4
Chris Carrozzi	•	3	150	7	2.8	1	1	0	51	0.879 0
Mark Dekanich		35	1914	95	2.98	16	. 14	1	814	0.895
Jussi Olkinuora		1	59 4	3	3.03	0	1	. 0	22 .	0.88
TEAM TOTALS	A Section 1999	82	4576	219	2.87	35	39	5 .	. 1196	0.901 6



2013-14 SEASON SUMMARY (AHL - ST. JOHN'S)

					SCH	EDULE ANI	D RES	ULTS					
	#	DATE	OPPONENT	SC RES	RECORD	SOG	# .	DATE	OPPONENT	SC F	RES 🦈	RECORD	SOG
7	1	Oct. 4	Providence	3-4 OTL	0-0-1-0	43-30	39	Jan. 18	Manchester	-0-6	L	20-16-1-2	. 28-35
	2	Oct. 5	Providence	5-1 W	1-0-1-0	41-37	40	Jan. 20	Manchester	5-0	W	21-16-1-2	27-26
	3	Oct. 11	@ Hamilton	2-3 L	1-1-1-0	34-35	41	Jan. 24	@ Providence.	5-4	SOW	22-16-1-2	36-32
j.	4	Oct. 12	@ Toronto	3-6 L	1-2-1-0	33-24	42	Jan. 25	@ Hartford	6-2	W	23-16-1-2	26-27
	5	Oct. 18	Hershey	5-1 W	2-2-1-0	40-25	43	Jan. 26	@ Providence	3-1 🥌	W	24-16-1-2	35-20
	6	Oct. 19	Hershey	0-4 L	2-3-1-0	25-30	44	Jan. 31	@ Portland	7-4	W	25-16-1-2	37-33
	7 .	. Oct. 25	@ Manchester	3-2 W	3-3-1-0	27-31	45	Feb. 1	@ Manchester	3-1	W	26-16-1-2	29-21
	8	Oct. 26	Manchester	3-5 L	3-4-1-0	31-24	46	Feb. 4	Providence	5-3	Lin	26-17-1-2	29-31
	.9	Oct. 27	@ Providence	2-5 L	3-5-1-0	38-34	47	Feb. 5	Providence	4-3	W-	27-17-1-2	33-33
	10	Oct. 30	@ Portland	5-1 W	4-5-1-0	33-39	48	Feb. 8.	Worcester	5-2	W	28-17-1-2	27-33
	11	Nov. 1	@ Portland	4-2 W	5-5-1-0	41-28	49	Feb. 9	Worcester	2-4	L	28-18-1-2	31-28
	12	Nov. 2	@ Worcester	0-3 L.	5-6-1-0	32-27	50 -	Feb. 14	@ Providence :	2-3	· L	28-19-1-2	25-28
	13	Nov. 8	Manchester	5-2. W	6-6-1-0	32-30	51	Feb. 16	@ Manchester	3-4	SOL	28-19-1-3	25-43
	14	Nov. 9	Manchester	2-3 L	6-7-1-0	33-34	52	Feb. 18	Portland	7-5	W	29-19-1-3	29-49
	15	Nov. 13	Worcester	3-2 OTW	7-7-1-0	30-25	53	Feb. 21 .	@ Worcester	5-1	W	30-19-1-3	34-31
	16 -	Nov. 15	Worcester -	2-3 🎻 SOL	7-7-1-1	29-23	54	Feb. 12	@ Worcester	3-1	W	31-19-1-3	21-50
	17	Nov. 16	Worcester	1-2 SOL -	7-7-1-2	25-34	55	Feb. 23 💌	@ Portland	6-5	W .	32-19-1-3	36-42
	18	Nov. 22	@ WB/Scranton	2-1 W	8-7-1-2	. 32-16	56	Feb. 28	Binghamton	6-2	W	33-19-1-3	34-28
	19	Nov. 23	@ WB/Scranton	2-5 L	8-8-1-2	19-31	57	Mar. 1	Binghamton	1-0	W	34-19-1-3	25-42
	20	Nov. 24	@ Bridgeport	4-3 W	9-8-1-2	55-59	58	Mar. 7	Bridgeport	3-2	W	35-19-1-3	39-24
	21	Nov. 27	@ Hershey	4-2 W	10-8-1-2	25-32	59	Mar. 8	Bridgeport	3-2 (DTW	36-19-1-3	. 37-17
	55	Nov. 29	@ Syracuse	2-4 L	10-9-1-2	37-28	60	Mar. 12	Portland	5-1	W .	37-19-1-3	37-28
	23	Nov. 30	. @ Binghamton	4-3 OTW	11-9-1-2	39-41	61	Mar. 14	Portland	4-7	L	37-20-1-3	30-32
	24	Dec. 6	WB/Scranton	5-0 W	12-9-1-2	29-20	65	Mar. 15	Portland	3-2	W	38-20-1-3	34-31
4	25	Dec. 7	WB/Scranton	0-3 L ,	12-10-1-2	30-16	63	Mar. 21	@ Hartford	6-1	W	39-20-1-3	27-26
	26	Dec. 10	Syracuse	6-2 W	13-10-1-2	47-15	64	Mar. 22	@ Bridgeport	2-1	SOW	40-20-1-3	37-22
	27	Dec. 11	Syracuse . *	5-1 W	14-10-1-2	36-26	65	Mar. 23	@ Springfield	5-4	SOW	41-20-1-3	37-24
	28	Dec. 14	@ Hamilton	3-0 W	15-10-1-2	30-39	66	Mar. 26	@ Syracuse	2-3	L ,	41-21-1-3	34-28
	29	Dec. 15	@ Toronto	2-3 L	15-11-1-2	20-33	67	Mar. 28	@ Binghamton	1-2	Γ	41-22-1-3	40-41
	30	Dec. 27	@ Worcester	2-5 L	15-12-1-2	33-38	68	Mar. 29 °	@ Hershey		SOL	41-22-1-4	28-33
	31	Dec. 28	@ Manchester	3-1 W	16-12-1-2	36-25	69	Apr. 4	Springfield	7-8	OTL"	41-22-2-4	36-48
	35	Dec. 31	@ Springfield 🐪	2-4 L	16-13-1-2	33-33	70	Apr. 5	Springfield	3-1	W	42-22-2-4	31-24
	33	Jan. 5	Portland	3-1 W	17-13-1-2	40-31	71 .	Apr. 8	Hamilton.	3-1	W	43-22-2-4	39-36
	34 .	: Jan. 6	Portland	4-5 L	17-14-1-2	34-32	72	Apr. 9	Hamilton .		SOL	43-22-2-5	28-41
	35	- Jan. 7	Portland	. 4-2 W	18-14-1-2	35-30	73	Apr. 12	Hartford	2-7	1.	43-23-2-5	33-30
	36	Jan. 10	Toronto	2-3 L	18-15-1-2	29-37	74	Apr. 13	Hartford	6-2	W	44-23-2-5	34-30
	37	Jan. 11	Toronto	5-4 SOW	19-15-1-2	27-39.	75	Apr. 18	@ Worcester	6-0	W	45-23-2-5	23-28

^{*}Game decided in a shootout • When two figures are given, Moose total is first

INDIVIDUAL STATISTICS

	PLAYER		POS	GP.	G			PTS	+/-	PIM	SH	PCT	PLAYER		POS	GP	G.	Α	PTS	+/-	PIM	SH	PCT	
	Jason Jaffray	4	LW	76	18	4	ι.	59	.13	48	149	12.1	Josh Lunden		LW.	23	6,	4	10	. 5	20 .	43	14	١.
	Andrew Gordon		RW -	76	23	. 3	١. '	57	3	43	183	12.6	Paul Postma		D .	4	1	5	В	0	4	7	14.3	
. 1	Jerome Samson		RW	. 68	27	. 29	3 -	56	6	49	214	12.6	Austen Brassard		RW	29	3	2 .	5 .	0	26	. 24	12.5	
	Kael Mouillierat		LW.	60	50	3	3	53	1	48	155	12.9	Kris Fredheim	12	D ·	48	1	4	5 '	. 8	46	51	5	
	Brenden Kichton		-D	76	10	3	3	48.	8.	14	113	- 8.8	Travis Ehrhardt		D	8	1	0	1 .	-3	4	7	14.3	
	John Albert		C	63	28.	1		45 .	6	20	145	19.3	Ryan Schnell		LW .	.39	1 .	. 0	1	-3	120	27	3.7	
	Carl Klingberg		- LW	65	55	21)	42	15	42	178	12.4	Ian O'Connor		LW	3	0	1	1	-1 -	. 0	3	. 0	
	Eric O'Dell		- C ·	42	17	. 2	5	.42	9 -	35	124	13.7	Jamie MacQueen		LW	5	D	1	1 .	5	. 2	. 5	.0	
	JC Lipon		RW	72	9	3	2 .	41	0	136	112	8	Josh Morrissey		D .	8	0	1.	1.	1	2 •	13	0	
	Kyle MacKinnon		С	71	12	. 5	7-	39	17	32 -	106	11.3	Tyler Beskorowany	200	G .	12	0.	.1	1	0	0	0	. 0	
	Will O'Neill		D	68	9	51	3	35	6	80.	107	8.4	Michael Hutchinson		G	.24	0	1	1	.0.	0	0	- 0	
	Adam Lowry		C	64	. 17	16	3	33	-1	49	108	15.7	Eddie Pasquale		G .	31	0	1	1	0	4	0	0 .	
	Patrice Cormier		С	61 -	9	. 1		26	5	98	106	8.5	Cody Sol		D ·	1	0	0	0	0	0	0	0	
	Zach Redmond		·. D	40 -	6	19		25	18 -	. 26	122	4.9	Eric Comrie		G	2	0	. 0	0	0	0	0	0 -	
	Blair Riley .	- 4	RW	71 .	7	14	ļ	21	14	133	68	10.3	Colton Beck		LW	3	0	0	.0 .	- 0	0 •	3	0-	
	Ben Chiarot		D	65	6	14	ŧ,	20	29	96	93	6.5	Adam Pardy		D	.3	. 0	0	0	-4	9	- 4	. 0	
	Jordan Hill		D	68	0	18	2	12	1.	54	76	0	Jussi Olkinuora		G.	10	0	0	0	0	4 .	0	0	
	Julian Melchiori		D	50	1	10	. ••.	11	19	32	54 -	1.9	Cody Lampl		D	38	0 .	0	. 0	-1	35	24	> 0	

	GOALTENDER	, GI	y.	MIN	GA.	GAA	. W	1 14 J	T	SVS	% "	SO
	Tyler Beskorowany	18		683	25	2.20	7	5	5	345 -	0.932	0
Ŋ,	Michael Hutchinson	51	ļ	1383	53	2.30	17	5	1	634	0.923	3
	Eddie Pasquale	31		1851	75	2.43	17	13	1	863	0.92	1
	Jussi Olkinuora	. 10		554	30.	3.25	5	3	1 .	250	0.893	1
	Eric Comrie	. 2		113	12	6.35	0	5	0	- 58	0.829	. 0
٠	TEAM TOTALS	. 79		4584	195	2.55	46	25	5	2150	0.917-	5

2014-15 SEASON SUMMARY (AHL - ST. JOHN'S)

DATE OPPONENT SC RES RECORD SOB # DATE OPPONENT SC RES RECORD SOB											S	CHE	DUL	E AN	ID	RE	SULTS						1				
2	4	ŧ D	ATE		OPPONENT		SC	2	RES	3	RECORE	1.	SOG	1		#	DATE		OPPONENT		SC .		RES		RECORD		SOG
3		. Oc	ct. 10	100	@ Providence		1-2		OTL		0-0-1-0	10	29-37			39	Jan. 11		Lehigh Valley		2-6		L		15-18-5-1	. 7	23-34
4 Oct. 17 WillScranton 1-2 OTI 1-1-2-0 22-30 42 Jan. 17 Portland 3-2 OTW 17-39-51 38-33 5 Oct. 18 WillScranton 1-5 U 1-2-20 34-34 44 Jan. 21 @WillScranton 1-5 U 1-7-20-52 26-35 7 Oct. 22 Binghamton 6-5 W 2-2-20 34-34 44 Jan. 24 @Lehigh Valley 3-4 L 18-21-51 28-39 8 Oct. 25 Bridgeport 2-1 SOW 3-2-30 29-33 47 Jan. 31 @Albany 41 W 19-21-52 24-26 9 Oct. 26 Bridgeport 3-5 L 3-3-30 29-33 47 Jan. 31 @Albany 1-2 SOU. 19-21-52 24-26 10 Oct. 31 @anchester 2-6 L 3-5-30 23-36 48 Feb. 7 Portland 1-8 L 19-22-52 26-35	í	2 0:	ct. 11		@ Bridgeport		3-2		W		1-0-1-0		34-32		٠.	40	Jan. 14		Portland		2-1		OTW .		16-18-5-1	1 3	25-33
5 Oct. 18 WB/Scranton 1-4 L 1-2-20 29-28 43 Jan. 21 @WB/Scranton 1-5 L 17/20-5-2 28-35 6 Oct. 21 Binghamton 6-5 W 2-2-20 43-36 44 Jan. 23 @ Binghamton 5-2 W 18-20-51 38-38 7 Oct. 22 Binghamton 2-3 OTIL 22-3-0 40-38 44 Jan. 30 @ Jan. 30 W Balbeny 4-1 W 19-21-5-1 15-23 8 Oct. 26 Bridgeport 2-5 L 3-3-3-0 29-33 47 Jan. 31 @ Albeny 4-1 W 19-21-52 24-26 10 Oct. 31 @ Portland 3-7 L 3-3-3-1 36-42 50 Feb. 16 Portland 1-8 L 19-22-5-2 24-33 11 Nov. 2 @ Providence 2-3 SOIL 35-3-1 36-42 50 Feb. 10 Hartford 3-0 W 21-22-5-2 <td>3</td> <td>3 🤙 Or</td> <td>ct. 12</td> <td></td> <td>@ Bridgeport</td> <td></td> <td>-3-6</td> <td></td> <td>L</td> <td></td> <td>1-1-1-0</td> <td></td> <td>24-34</td> <td></td> <td>•</td> <td>41</td> <td>Jan. 16</td> <td></td> <td>· Portland .</td> <td></td> <td>0-3</td> <td></td> <td>L · "</td> <td></td> <td>16-19-5-1</td> <td></td> <td>32-38</td>	3	3 🤙 Or	ct. 12		@ Bridgeport		-3-6		L		1-1-1-0		24-34		•	41	Jan. 16		· Portland .		0-3		L · "		16-19-5-1		32-38
6 Obt. 21 Binghamton 65 W 2-2-2-0 34-34 44 Jan. 24 @ Binghamton 5-2 W 18-21-51 38-38 7 Oct. 22 Binghamton 2-3 OTI 2-23-0 43-36 45 Jan. 21 @ Binghamton 4-1 U. 18-21-51 26-30 8 Oct. 25 Bridgeport 2-1 SDW 32-30 29-33 47 Jan. 31 @ Albany 4-1 W 19-21-52 24-26 9 Oct. 21 Bridgeport 3-5 L 34-30 29-33 47 Jan. 31 @ Albany 4-1 W 19-22-52 24-33 10 Oct. 31 @ Albany 2-2 SDL 35-3-0 23-38 49 Feb. 7 Portland 1-0 W 22-22-52 23-31 11 Nov. 5 @ Springfleid 4-5 L 36-31 19-38 51 Feb. 10 Hartford 5-4 SDW 22-22-52 23-21 <			ct. 17		WB/Scranton				OTL		1-1-2-0	8.							Portland				OTW				
7 Oct. 22 Binghamton 2-3 OTI 2-2-3-0 43-36 45 Jan. 24 BLeigh Valley 3-4 L 18-21-51 26-30 8 Oct. 25 Bridgeport 2-1 SDW 3-2-3-0 49-38 46 Jan. 30 @Albary 4-1 W 19-21-51 15-23 9 Oct. 26 Bridgeport 3-5 L 33-3-0 29-33 47 Jan. 31 @Albary 1-2 SDU 19-21-52 24-25 10 Oct. 31 @Portland 3-7 L 34-3-0 32-43 48 Feb. 6 Portland 1-8 L 19-22-52 24-35 11 Nov. 1 @Manchester 2-6 L 35-3-0 23-36 49 Feb. 7 Portland 1-0 W 20-22-52 26-35 12 Nov. 2 @Providence 2-3 SDL 35-3-1 36-42 50 Feb. 10 Hartford 3-0 W 21-22-52 28-35 12 Nov. 2 @Springfield 3-5 L 36-3-1 19-38 51 Feb. 11 Hartford 3-0 W 21-22-52 28-21 14 Nov. 7 @Springfield 4-6 L 37-3-1 36-27 52 Feb. 14 Worcester 1-3 L 22-23-52 25-21 14 Nov. 9 @Providence 1-4 L 3-8-3-1 38-32 53 Feb. 15 Worcester 1-3 L 22-23-52 25-21 14 Nov. 9 @Providence 1-4 L 3-8-3-1 38-32 53 Feb. 15 Worcester 1-3 L 22-23-52 25-21 14 Nov. 1 Hamilton 3-2 W 48-3-1 28-27 54 Feb. 20 @Manchester 2-3 OTI 24-23-52 28-40 17 Nov. 14 Hamilton 1-2 OTI 48-4-1 28-42 55 Feb. 21 @Manchester 2-3 OTI 24-23-52 28-40 18 Nov. 18 Toronto 2-0 W 68-4-1 23-30 57 Feb. 25 @Portland 5-2 W 22-23-62 28-21 Nov. 23 @Hershey 2-0 W 68-4-1 28-33 58 Feb. 25 @Portland 3-2 SDW 26-23-62 27-43 Nov. 23 @Hershey 2-0 W 88-4-1 28-33 58 Feb. 25 @Portland 3-2 SDW 26-23-62 22-22 1 Nov. 23 @Hershey 2-0 W 88-4-1 28-33 58 Feb. 25 @Worcester 2-0 W 27-24-62 22-25 23 Nov. 26 @Binghamton 4-3 SDW 98-4-1 28-33 58 Feb. 25 @Worcester 3-6 L 26-24-62 32-22 1 Nov. 20 @Worcester 3-6 L 26-24-62 32-22 1 Nov. 20 @Worcester 3-2 W 10-14-1 33-21 62 Mar. 11 Manchester 1-4 L 28-26-62 26-31 Nov. 20 @Worcester 3-6 L 26-24-62 32-23 Nov. 26 @Worcester 3-2 W 10-14-1 33-21 62 Mar. 11 Manchester 1-4 L 28-26-62 26-31 Nov. 20 @Worcester 3-6 L 26-24-62 32-33 Nov. 20 @Worcester 3-6 L 26-24-62 32-33 Nov. 20 @Worcester 3-6 L 11-14-51 22-23 66 Mar. 11 Manchester 1-4 L 28-26-62 26-31 Nov. 20 @Worcester 3-6 L 11-14-51 32-31 69 Mar. 21 Wordence 4-5 OTI L 10-11-51 22-23 66 Mar. 21 @Worcester 1-3 L 29-28-62 26-36 1 Mar. 21 @Worcester 1-4 L 28-26-62 26-31 Nov. 20 @Worcester 3-6 L 11-14-51 33-21 60 Mar. 21 @	Ę	. O	ct. 18		WB/Scranton						1-2-2-0		29-28						@ WB/Scranton				L.	4			
8 Oct. 25 Bridgeport 21 SOW 32-30 40-38 46 Jan. 30 @ Albany 4-1 W 19-21-51 15-23 8 Oct. 26 Bridgeport 3-5 1 3-33-0 29-33 47 Jan. 31 @ Albany 1-2 SOL 19-21-52 24-36 10 Oct. 31 @ Portland 3-7 L 3-43-0 23-36 48 Feb. 7 Portland 1-0 W 20-22-52 26-35 12 Nov. 2 @ Portland 3-5 L 3-53-1 3-59-1 3-59-1 1-3 48-9 Feb. 10 Hartford 3-0 W 21-22-52 23-21 13 Nov. 5 @ Springfield 4-6 L 3-63-1 19-38 51 Feb. 11 Hartford 5-4 SDW 22-22-52 25-31 16 Nov. 7 @ Springfield 4-6 L 3-73-1 36-27 54 Feb. 10 Worcester 4-3 TUW 22	E	3 0	ct. 21	13	Binghamton		6-5	100	W				34-34			44	Jan. 23		@ Binghamton			100	W		18-20-5-1	1. 1	38-39
9 Oct. 26 Bridgejort 3-5 L 3-3-3-0 2-3-3 47 Jan. 3.1 @Albary 1-2 SDL 19-21-5-2 24-26 10 Oct. 31 @Portland 3-7 L 3-4-3-0 23-36 48 Feb. 8 Portland 1-8 L 19-22-5-2 24-33 11 Nov. 1 @Manchester 2-6 L 3-5-3-0 23-36 48 Feb. 7 Portland 1-10 W 20-22-5-2 24-33 11 Nov. 2 @Providence 2-3 SDL 3-5-3-1 36-42 50 Feb. 10 Hartford 3-0 W 20-22-5-2 23-21 Nov. 2 @Springfield 3-5 L 3-6-3-1 19-38 51 Feb. 11 Hartford 5-4 SDW 22-22-5-2 33-21 Nov. 2 @Springfield 4-6 L 3-7-3-1 36-7-7 52 Feb. 10 Hartford 5-4 SDW 22-22-5-2 33-21 Nov. 3 @Springfield 4-6 L 3-7-3-1 36-7-7 52 Feb. 14 Worcester 1-3 L 22-23-5-2 25-31 Nov. 2 @Providence 1-4 L 3-8-3-1 38-32 SD 3-5-5 Nov. 2 @Providence 1-4 L 3-8-3-1 38-32 SD 3-5-5 Nov. 2 @Providence 1-4 L 3-8-3-1 38-32 SD 3-5-5 Nov. 2 Providence 1-4 L 3-8-3-1 38-32 SD 3-5-5 Nov. 2 Providence 1-4 L 3-8-3-1 38-32 SD 3-5-5 Nov. 2 Providence 1-4 L 3-8-3-1 38-32 SD 3-5-5 Nov. 2 Providence 1-4 L 3-8-3-1 38-32 SD 3-5-5 Nov. 2 Providence 1-4 L 3-8-3-1 38-32 SD 3-5-5 Nov. 2 Providence 1-4 L 3-8-3-1 38-32 SD 3-5-5 Nov. 2 Providence 1-4 SD 3-8-3-1 SD 3-6-3-1 SD 3-6-	7	7 00	ct. 22		Binghamton								43-36				Jan. 24	16	@ Lehigh Valley		3-4		, L				
Dot. 21	. 8	3 . Oc	ct. 25		Bridgeport		2-1		SOW		3-2-3-0		40-38			46	Jan. 30		@ Albany		4-1		W		19-21-5-1		15-23
11 Nov. 1	9	9 . 00	ct. 26		Bridgeport		3-5		L		3-3-3-0		29-33			47	Jan. 31		@ Albany				SOL.		19-21-5-2	7	24-26
Nov. 2	1	0. 00	ct. 31		@ Portland		3-7		L		3-4-3-0		32-43			48	Feb. 6		Portland		1-8		L		19-22-5-2		24-33
13 Nov. 5 Springfield 3-5 L 3-6-3-1 19-38 5.1 Feb. 1.1 Hartford 5-4 SOW 22-22-5-2 3-6-29 14 Nov. 7 Springfield 4-6 L 37-3-1 36-27 5-2 Feb. 1.4 Worcester 1-3 L 22-23-5-2 25-31 15 Nov. 9 Springfield 4-6 L 37-3-1 38-27 5-2 Feb. 1.5 Worcester 5-4 TITW 23-23-5-2 22-40 16 Nov. 13 Hamilton 3-2 W 4-8-3-1 28-27 5-4 Feb. 20 Smanchester 4-3 TITW 23-23-5-2 22-40 17 Nov. 14 Hamilton 3-2 W 4-8-3-1 28-27 5-4 Feb. 20 Smanchester 4-3 TITW 24-23-5-2 22-40 18 Nov. 18 Toronto 2-0 W 5-8-4-1 22-23 5-6 Feb. 22 Springfield 5-2 W 25-23-6-2 35-60 19 Nov. 19 Toronto 3-2 W 6-8-4-1 22-33 5-7 Feb. 25 Springfield 3-2 SOW 26-23-6-2 27-43 20 Nov. 22 Seletiph Valley 2-1 TITW 7-8-4-1 28-33 5-9 Feb. 28 Springfield 3-2 SOW 26-23-6-2 27-43 21 Nov. 23 Seletishey 2-0 W 8-8-4-1 28-33 5-9 Feb. 28 Seletishey 2-0 W 27-24-6-2 23-23 22 Nov. 26 Seletished 3-3 Seletished 3-4 Seletished	1	1 . N	lov. 1		@ Manchester		2-6		Ľ.		3-5-3-0		23-36			49 -	Feb. 7		Portland		1-0		W		20-22-5-2	- 7	26-35
14 Nov. 7 ® Springfield 46 L 37-31 38-27 52 Feb. 14 Worcester 1-3 L 22-23-52 28-51 15 Nov. 9 ® Providence 1-4 L 3-83-1 38-92 53 Feb. 15 Worcester 54 OTW 23-23-52 28-40 17 Nov. 14 Hamilton 3-2 W 48-93-1 28-92 55 Feb. 20 @ Manchester 2-3 OTL 24-23-52 28-40 18 Nov. 18 Toronto 2-0 W 58-41 22-23 55 Feb. 25 @ Portland 5-2 W 26-36-2 55-66 Feb. 26 @ Portland 5-2 W 26-34-62 35-26 19 Nov. 17 Nov. 19 Toronto 3-2 W 68-41 23-30 57 Feb. 25 @ Portland 5-2 W 26-23-62 27-43 32-2 22 10 Nov. 20 & Hershey 2-0 W 8-84-1 28-33	1	2 N	lov. 2		@ Providence	٠.	2-3		SOL .		3-5-3-1		36-42			50	Feb. 10		Hartford		3-0		W - :		21-22-5-2		23-21
15 Nov. 19	1	3 · N	lov. 5		@ Springfield		3-5	• .	L		3-6-3-1		19-38			51	Feb. 11.		Hartford		5-4		SOW		22-22-5-2	1	36-29
16 Nov. 13 Hamilton 3-2 W 4-8-31 28-27 54 Feb. 20 @ Manchester 4-3 0TW 24/23-5-2 32-46 17 Nov. 14 Hamilton 1-2 0TIL 48-8-41 28-42 55 Feb. 21 @ Manchester 2-3 0TIL 24/23-5-2 26-44 18 Nov. 19 Toronto 2-0 W 58-84-1 22-30 55 Feb. 25 @ Portland 5-2 W 25-23-6-2 35-26 19 Nov. 29 @ Leipigh Valley 2-1 OTW 78-41 28-30 57 Feb. 25 @ Portland 3-2 SDW 26-24-6-2 32-23 21 Nov. 28 @ Hershey 2-0 W 8-84-1 28-33 59 Feb. 28 @ Worcester 2-0 W 26-24-6-2 23-29 22 Nov. 29 @ Will/Scranton 0-1 L 9-9-41 23-25 61 Mar. 7 Albany 0-2 L 28-24-6-2 <	1	4 N	lov. 7 -		Springfield		4-6		. L		3-7-3-1		36-27		÷	52	Feb. 14		Worcester.		1-3		L		22-23-5-2	19.0	25-31
17	1	5 N	lov. 9		@ Providence		1-4	4	E.		3-8-3-1		38-32			53	Feb. 15		Worcester		5-4		OTW		23-23-5-2	ŕ	28-40
18 Nov. 18 Toronto 2-0 W 5-8-41 22-23 56 Feb. 22 @ Portland 5-2 W 25-23-6-2 35-66 18 Nov. 19 Toronto 3-2 W 56-84-1 22-30 57 Feb. 27 @ Portland 3-2 SDW 25-23-6-2 27-43 20 Nov. 23 @ Hershey 2-0 W 88-41 28-33 59 Feb. 28 @ Worcester 2-0 W 27-24-6-2 23-29 21 Nov. 20 @ Hershey 2-0 W 88-41 28-33 59 Feb. 28 @ Worcester 2-0 W 27-24-6-2 23-29 22 Nov. 30 @ Hershey 2-0 W 88-41 28-33 59 Feb. 28 @ Worcester 2-0 W 27-24-6-2 23-29 23 Nov. 30 @ Hershey 0-1 L 98-41 22-25 61 Mar. 11 Manchester 1-4 L 28-26-6-2 20-32	1	6 No	ov. 13		Hamilton		3-2		W		4-8-3-1		28-27			54	Feb. 20		@ Manchester	. 79	4-3		OTW		24-23-5-2	. :	32-46
19 Nov. 19 Toronto 32 W 68-841 23-30 57 Feb. 25 @ Portland 3-2 SDW 26-23-62 27-43 20 Nov. 28 @ Lehigh Valley 2-1 OTW 7-8-41 26-33 58 Feb. 27 @ Worcester 3-6 L 26-24-62 32-29 21 Nov. 28 @ Hershey 2-0 W 8-8-41 28-33 59 Feb. 28 @ Worcester 2-0 W 27-24-62 22-50 22 Nov. 28 @ Binghamton 4-3 SDW 9-8-41 33-45 60 Mar. 6 Albany 2-1 OTW 28-24-62 22-25 24 Nov. 30 @ Hershey 0-1 L 9-94-11 33-21 66 Mar. 11 Manchester 1-4 L 28-25-62 29-31 25 Dec. 5 Worcester 3-2 W 101-14 22-43 64 Mar. 14 Manchester 1-4 L 29-27-62 25-36	1	7 No	ov. 14		Hamilton		1-2		OTL		4-8-4-1		28-42			55	Feb. 21		@ Manchester		2-3		OTL		24-23-6-2	ŕ	26-44
20 Nov. 22 @ Lehigh Valley 2-1 OTIW 7-8-41 26-33 58 Feb. 27 @ Worcester 3-6 L 26-24-62 32-28 21 Nov. 28 @ Hershey 2-0 W 8-84-1 28-33 59 Feb. 28 @ Worcester 2-0 W 27-24-62 22-50 22 Nov. 26 @ Binghamton 4-3 SOW 98-84-1 32-95 60 Ms. 6 Albany 2-1 OTIW 28-24-62 22-32 23 Nov. 29 @ Will/Scranton 0-1 L 99-44-1 22-25 61 Mar. 7 Albany 0-2 L 28-25-62 29-32 24 Nov. 30 @ Hershey 0-1 L 91-41-1 20-42 63 Mar. 13 Manchester 1-4 L 29-25-62 29-32 25 Dec. 5 Worcester 0-1 L 91-41-1 20-42 63 Mar. 13 Manchester 1-4 L 29-25-62 29-32 <td>1</td> <td>8 No</td> <td>ov. 18</td> <td></td> <td>Toronto</td> <td>- 3</td> <td>5-0</td> <td></td> <td>W</td> <td></td> <td>5-8-4-1</td> <td></td> <td>22-23</td> <td></td> <td></td> <td>56</td> <td>Feb. 22</td> <td></td> <td>@ Portland</td> <td></td> <td>5-2</td> <td></td> <td>W-</td> <td></td> <td>25-23-6-2</td> <td>. 1</td> <td>35-26</td>	1	8 No	ov. 18		Toronto	- 3	5-0		W		5-8-4-1		22-23			56	Feb. 22		@ Portland		5-2		W-		25-23-6-2	. 1	35-26
21 Nov. 28 Bershey 2-0 W 8-8-41 28-33 59 Feb. 28 @ Worcester 2-0 W 27-24-6-2 22-50 22 Nov. 28 @ Binghamtón 4-3 SOW 9-8-41 33-45 60 Mar. 1 Albany 2-1 OTW 28-24-6-2 23-28 23 Nov. 29 @ Will-Scranton 0-1 L 9-9-41 22-25 60 Mar. 11 Manchester 1-4 L 28-25-62 20-32 24 Nov. 29 @ Hershey 0-1 L 9-10-41 33-21 62 Mar. 11 Manchester 1-4 L 28-26-62 20-31 25 Dec. 5 Worcester -1 L 9-10-41 33-21 62 Mar. 13 Manchester 1-4 L 29-26-62 29-31 26 Dec. 6 Worcester -3 2 W 10-11-41 22-42 64 Mar. 14 Manchester 1-4 L 29-276-62	1	9 No	ov. 19		Toronto		3-2		W		6-8-4-1		23-30			57.	Feb. 25		@ Portland		3-2		SOW		26-23-6-2	. 8	27-43
22 Nov. 26 ® Binghamton 4-3 SOW 9-8-41 33-45 60 Mar. 6 Albany 2-1 OTW 28-28-6-2 28-28-28-28-28-28-28-28-28-28-28-28-28-2	5	O No	ov. 22		@ Lehigh Valley -		2-1		OTW		7-8-4-1		26-33			58	Feb. 27		@ Worcester		3-6		L		26-24-6-2	1	32-29
23 Nov. 28 @ WB/Scranton 0-1 L 99-841 22-25 61 Mor. 7 Albary 0-2 L 29-25-6-2 28-32 24 Nov. 30 @ Hershey 0-1 L 9-10-41 33-21 62 Mar. 13 Manchester 1-4 L 29-26-62 20-31 25 Dec. 5 Worcester 0-1 L 9-11-41 20-42 63 Mar. 13 Manchester 5-4 0TW 29-26-62 25-36 26 Dec. 6 Worcester 3-2 W 1011-14 22-43 64 Mar. 14 Manchester 1-4 L 29-28-62 25-21 27 Dec. 9 Providence 4-5 DTL 1011-5-1 28-35 66 Mar. 21 @ Morchester 1-3 L 29-28-62 25-21 28 Dec. 10 Providence 1-4 L 1012-5-1 27-29 66 Mar. 21 @ Providence 3-2 W 30-28-7-2 17-35	2	1 No	ov. 23		@ Hershey		5-0		. W .		8-8-4-1		28-33		1	59	Feb. 28		@ Worcester		2-0		W		27-24-6-2	7	22-50
24 No. 30 ® Hershey 0-1 L 9-10-41 33-21 62 Mar. 11 Manchester 1-4 L 28-26-62 20-31 25 Dec. 5 Worcester 0-1 L 9-11-41 20-42 63 Mar. 13 Manchester 5-4 OTW 29-26-62 37-33 26 Dec. 6 Worcester 3-2 W 10-11-41 20-42 64 Mar. 14 Manchester 1-4 L 29-26-62 25-36 27 Dec. 9 Providence 4-5 DTL 10-11-51 28-35 65 Mar. 20 @ Morcester 1-3 L 29-28-62 25-21 28 Dec. 10 Providence 1-4 L 10-12-51 27-29 66 Mar. 21 @ Manchester 1-2 0TL 29-28-72 17-35 29 Dec. 13 @ Toronto 0-4 L 11-13-51 21-24 68 Mar. 21 @ Portland 0-6 L 30-29-72 12-28 <td>.5</td> <td>2 . No</td> <td>ov. 26</td> <td></td> <td>@ Binghamton</td> <td></td> <td>4-3</td> <td></td> <td>SOW</td> <td></td> <td>9-8-4-1</td> <td>14</td> <td>33-45</td> <td></td> <td></td> <td>60</td> <td>Mar. 6</td> <td></td> <td>Albany</td> <td></td> <td>2-1</td> <td></td> <td>OTW</td> <td></td> <td>28-24-6-2</td> <td></td> <td>23-29</td>	.5	2 . No	ov. 26		@ Binghamton		4-3		SOW		9-8-4-1	14	33-45			60	Mar. 6		Albany		2-1		OTW		28-24-6-2		23-29
25 Dec. 5 Worcester 0-1 L 9-11-41 20-42 63 Mør. 13 Manchester 5-4 OTW 29-26-62 37-33 26 Dec. 6 Worcester 3-2 W 10-11-41 22-43 64 Mar. 14 Manchester 1-4 L 29-26-62 25-36 27 Dec. 9 Providence 4-5 DTL 10-11-51 28-28 65 Mar. 20 @ Morcester 1-3 L 29-28-62 25-21 28 Dec. 10 Providence 1-4 L 10-12-51 27-29 66 Mar. 21 @ Marchester 1-2 01L 29-28-62 27-29 29 Dec. 13 @ Toronto 6-5 OTW 11-25-51 24-24 68 Mar. 27 @ Portland 0-6 L 30-28-72 16-6 31 Dec. 17 @ Hamilton 2-5 L 11-14-51 39-31 69 Mar. 27 @ Portland 0-6 L 30-28-72 28-2	5	3 <u>"N</u> o	ov. 29		@ WB/Scranton		0-1		L		9-9-4-1		22-25			61	Mar. 7		Albany		0-5		i E		28-25-6-2	7	28-32 🕹
26 Dec. 6 Worcester 32 W 10114-1 22-43 64 Mar. 14 Manchester 1-4 L 29-276-2 25-36 27 Dec. 9 Providence 45 DTL 10115-1 28-35 65 Mar. 20 @ Worcester 13 L 29-28-62 25-21 28 Dec. 10 Providence 1-4 L 10125-1 27-28 66 Mar. 21 @ Marchester 12 01 29-28-72 17-35 29 Dec. 13 @ Foroidence 3-2 W 30-28-72 32-34 30 Dec. 14 @ Foroidence 3-2 W 30-28-72 32-34 30 Dec. 14 @ Foroidence 3-2 W 30-28-72 32-34 30 Dec. 14 @ Foroidence 3-2 W 30-29-72 18-26 31 Dec. 17 @ Hamilton 2-5 L 11-46-1 39-31 69 Mar. 27 @ Portland 4-6 L 30-30-72 20-38 30 Dec. 17	2	4 No	ov. 30		@ Hershey		. 0-1		. L'		9-10-4-1		33-21			62 .	Mar. 11		Manchester		1-4		L		28-26-6-2		20-31
27 Dec. 9 Providence 45 OTL 10-11-51 28-35 65 Mar. 20 @ Worcester 1-3 L 29-28-62 25-21 28 Dec. 19 Providence 1-4 L 10-12-51 27-29 66 Mar. 21 @ Marchester 1-2 OTL 29-28-72 17-35 29 Dec. 13 @ Toronto 6-5 DTW 11-12-51 27-29 66 Mar. 27 @ Providence 3-2 W 30-28-72 23-39 30 Dec. 17 @ Toronto 0-4 L 11-35-51 21-24 68 Mar. 25 @ Portland 0-6 L 30-28-72 18-66 31 Dec. 17 @ Hamilton 2-5 L 11-14-51 39-31 69 Mar. 27 @ Portland 0-6 L 30-30-72 28-68 32 Dec. 19 @ Manchester 0-4 L 12-14-51 32-19 70 Mar. 28 @ Worcester 2-3 0TL 30-30-82	5	5 D	lec. 5		Worcester		0-1		. L .		9-11-4-1		20-42			63	Mar. 13		Manchester		5-4		OTW		29-26-6-2		37-33
28 Dec. 10 Providence 1-4 L 10-12-51 27-29 66 Mar. 21 @Manchester 1-2 011 29-28-72 17-35 29 Dec. 13 @ Toronto 6-5 DTW 11-12-51 21-24 68 Mar. 25 @ Providence 3-2 W 30-28-72 32-34 31 Dec. 17 @ Hamilton 2-5 L 11-14-51 39-31 69 Mar. 27 @ Portland 4-6 L 30-39-72 20-36 32 Dec. 19 @ Hamilton 2-5 L 11-14-51 39-31 69 Mar. 27 @ Portland 4-6 L 30-39-72 20-36 33 Dec. 19 @ Hamilton 2-5 L 11-14-51 32-19 70 Mar. 28 @ Wordence 2-3 011 30-30-92 20-36 34 Jan. 2 @ Hantford 2-4 L 12-15-51 33-27 71 Apr. 3 Providence 0-3 L 30-33-82 3	.5	6 D	lec. 6		Worcester		3-2		W		10-11-4-1		22-43			64 -	Mar. 14		Manchester		1-4		∴L .		29-27-6-2	. 3	25-36
29 Dec. 13 ® Toronto 65 OTW 11:12:5:1 34:36 67 Mar. 22 ® Providence 3-2 W 30:28:7-2 32:34 30 Dec. 14 ® Foronto 0-4 L 11:35:1 21:24 68 Mar. 27 @ Portland 4-6 L 30:30:7-2 28:28 31 Dec. 17 @ Hamilton 4-2 W 12:14:5-1 39:31 69 Mar. 27 @ Portland 4-6 L 30:30:7-2 28:28 32 Dec. 19 @ Hamilton 4-2 W 12:14:5-1 32:19 70 Mar. 28 @ Worcester 2-3 0TL 30:30:8-2 20:36 33 Dec. 31 @ Marchester 0-4 L 12:15:5-1 33:27 71 Apr. 3 Providence 0-3 1L 30:30:8-2 37:31 34 Jan. 2 @ Hartford 2-4 L 12:16:5-1 32:42 73 Apr. 10 Hershey 2-3 L 30:33:8-2	2	7 D	lec. 9		Providence		4-5		DTL		10-11-5-1		28-35			65	Mar. 20		@ Worcester		1-3 -		· []		29-28-6-2		25-21
30 Dec.14 ® Toronto 0-4 L 11.35-1 21.24 68 Mar. 25 ® Portland 0-6 L 30.29-7-2 16-86 31 Dec. 17 @ Hamilton 2-5 L 11.14-5-1 39-31 69 Mar. 27 @ Portland 4-6 L 30-30-7-2 28-28 32 Dec. 19 @ Hamilton 4-2 W 12.14-5-1 32-19 70 Mar. 27 @ Portland 4-6 L 30-30-82 20-36 33 Dec. 31 @ Manchester 0-4 L 12.15-5-1 33-27 71 Apr. 3 Providence 0-3 L 30-31-82 37-31 34 Jan. 2 @ Hartford 2-4 L 12.15-5-1 32-27 71 Apr. 3 Providence 0-3 L 30-33-82 37-31 35 Jan. 3 @ Hartford 7-3 W 13-16-5-1 32-42 73 Apr. 10 Hershey 2-3 L 30-33-82 37-31 <td>5</td> <td>8 ° De</td> <td>ec. 10</td> <td></td> <td>Providence</td> <td></td> <td>1-4</td> <td></td> <td>L</td> <td></td> <td>10-12-5-1</td> <td></td> <td>27-29</td> <td></td> <td></td> <td>66</td> <td>Mar. 21</td> <td></td> <td>@ Manchester</td> <td></td> <td>1-2</td> <td></td> <td>OTL</td> <td></td> <td>29-28-7-2</td> <td></td> <td>17-35</td>	5	8 ° De	ec. 10		Providence		1-4		L		10-12-5-1		27-29			66	Mar. 21		@ Manchester		1-2		OTL		29-28-7-2		17-35
31 Dec. 17 @ Hamilton 2-5 L 11-14-5-1 39-31 69 Mar. 27 @ Portland 4-6 L 30-30-7-2 28-28 32 Dec. 19 @ Hamilton 4-2 W 12-14-5-1 32-19 70 Mar. 28 @ Wordester 2-3 01L 30-30-72 28-28 33 Dec. 31 @ Hamilton 4-2 L 12-15-51 33-27 71 Apr. 3 Providence 0-3 L 30-31-82 37-31 34 Jan. 2 @ Hartford 2-4 L 12-16-51 20-31 72 Apr. 4 Providence 4-5 L 30-32-82 36-20 35 Jan. 3 @ Hartford 7-3 W 13-16-51 32-42 73 Apr. 10 Hershey 2-3 L 30-33-82 35-31 36 Jan. 6 Manchester 1-0 DTW 14-16-51 23-33 74 Apr. 11 Hershey 5-3 W 31-38-92 34-22	5	9 De	ec. 13		@ Toronto		6-5		OTW		11-12-5-1		34-36			67	Mar. 22		@ Providence		3-5		W		30-28-7-2	2	32-34
32 Dec. 19 @ Hamilton 4-2 W 12-14-5-1 32-19 70 Mar. 28 @ Worcester 2-3 0TL 30-30-9-2 20-36 33 Dec. 31 @ Manchester 0-4 L 12-15-5-1 33-27 71 Apr. 3 Providence 0-3 L 30-31-8-2 37-31 34 Jan. 2 @ Hartford 2-4 L 12-15-5-1 20-31 72 Apr. 4 Providence 4-5 L 30-32-8-2 35-6-2 35-1 Jan. 3 @ Hartford 7-3 W 13-16-5-1 32-42 73 Apr. 10 Hershey 2-3 L 30-33-8-2 35-31 36 Jan. 6 Manchester 1-0 0TW 14-16-5-1 21-33 74 Apr. 11 Hershey 5-1 W 31-33-8-2 34-22 37 Jan. 7 Manchester 3-2 W 15-16-5-1 25-37 75 Apr. 17 Springfield 4-3 SDW 32-33-8-2 26-35	3	0 De	ec. 14		@ Toronto		0-4		L		11-13-5-1	*-	21-24				Mar. 25		@ Portland	- 1	.0-6		"L		30-29-7-2	- 1	16-26
33 Dec. 31 @ Manchester 0-4 L 12:15-5-1 33-27 71 Apr. 3 Providence 0-3 L 30-31-8-2 37-31 34 Jan. 2 @ Hartford 2-4 L 12:16-5-1 20-31 72 Apr. 4 Providence 4-5 L 30-32-8-2 36-20 35-31 38 Jan. 3 @ Hartford 7-3 W 13-16-5-1 32-42 73 Apr. 10 Hershey 2-3 L 30-33-8-2 35-31 36 Jan. 6 Manchester 1-0 UTW 14:16-5-1 21-33 74 Apr. 11 Hershey 5-1 W 31:33-8-2 34-22 35-31 Jan. 7 Manchester 3-0 UTW 15:16-5-1 25-37 75 Apr. 17 Springfield 4-3 SUW 32-33-8-2 82-35-31 Apr. 11 Springfield 4-3 SUW 32-33-8-2 82-35-31 Apr. 12 Springfield 4-3 SUW 32-33-8-2 82-35-31 Apr. 13 Springfield 4-3 SUW 32-33-8-2 82-35-31 Apr. 14 Springfield 4-3 SUW 32-33-8-2 82-35-31	3	1 . De	ec. 17		@ Hamilton		2-5		L		11-14-5-1		39-31			69	Mar. 27		@ Portland		4-6		4		30-30-7-2	- 7	28-28
34 Jan. 2 ® Hartford 24 L 12·16·5·1 20·31 72 Apr. 4 Providence 4.5 L 30·32·8·2 36·20 35 Jan. 3 ® Hartford 7-3 W 13·16·5·1 32·42 73 Apr. 10 Hershey 2-3 L 30·33·8·2 35·31 36 Jan. 6 Manchester 1-0 DTW 14·16·5·1 21·33 74 Apr. 17 Hershey 5-1 W 31·33·8·2 34·22 37 Jan. 7 Manchester 3-2 W 15·16·5·1 25·37 75 Apr. 17 Springfield 4-3 SOW 32·33·8·2 26·35	. 3	2 De	ec. 19		@ Hamilton		4-2		W		12-14-5-1		32-19			70	Mar. 28		@ Worcester	100	2-3		OTL		30-30-8-2	ŕ	20-36
35 Jan. 3 @ Hartford 7-3 W 13-16-5-1 32-42 73 Apr. 10 Hershey 2-3 L 30-33-82 3-5-31 36 Jan. 6 Manchester 1-0 0TW 14-16-5-1 21-33 74 Apr. 11 Hershey 5-1 W 31-33-8-2 34-22 37 Jan. 7 Manchester 3-2 W 15-16-5-1 25-37 75 Apr. 17 Springfield 4-3 50W 32-33-8-2 26-35 26-35			ec. 31 ·		@ Manchester		0-4		* L		12-15-5-1	9	33-27				Apr. 3		Providence	. 40			. L .		30-31-8-2		
36 Jan. 6 Manchester 1-0 0TW 14-16-5-1 21-33 74 Apr. 11 Hershey 5-1 W 31-33-8-2 34-22 37 Jan. 7 Manchester 3-2 W 15-16-5-1 25-37 75 Apr. 17 Springfield 4-3 SDW 32-33-8-2 26-35	3	4 Ji	an. 2		@ Hartford · · ·	7	2-4		L		12-16-5-1	•	20-31			72	Apr. 4		Providence		4-5		T.		30-32-8-2		36-20
37 Jan. 7 Manchester 3-2 W 15-16-5-1 25-37 75 Apr. 17 Springfield 4-3 SOW 32-33-8-2 26-35	3	5. 🔭 Ja	an: 3		@ Hartford		7-3		W		13-16-5-1		32-42			73	Apr. 10		Hershey		2-3		L		30-33-8-2	30	35-31
	. 3	6 : Ja	an. 6		Manchester		1-0		OTW		14-16-5-1	Ģ. 5	21-33			74	Apr. 11		Hershey		5-1		W		31-33-8-2	1	34-22
38 Jan. 10 Lehigh Valley, 2-4 L 15-17-5-1 31-28 76 Apr. 18 Springfield 3-4 QTL 32-33-9-2 20-34	.3	7 J	an. 7		Manchester		3-2		W		15-16-5-1		25-37			75	Apr. 17		Springfield		4-3		SOW		32-33-8-2	7	26-35
	3	8 Ja	an. 10		Lehigh Valley.		2-4		L		15-17-5-1		31-28			76	Apr. 18		Springfield		3-4		DTL		32-33-9-2	7	20-34

^{*}Game decided in a shootout • When two figures are given, Moose total is first

TDUAL		

	PLAYER	POS	GP	G	• А	PTS	+/-	PIM	. SH	PCT -	PLAYER		POS	GP	G	. A	PTS	+/-	PIM	SH	PCT.
è	Will O'Neill	D.	72	10	38	. 48 :	-16	74	194	5.2	Kris Fredheim		. D .	60	. 5	5	7	-6	. 45	. 63	3.2
	Chase Balisy	LW	73	. 21 .	23	44	9	30	104	20.2	Julian Melchiori		D.	70	1	5	6	-16	54	51	2 .
	John Albert	С	- 66	16	26.	42	-1	26	143	11.2	Mike Cornell		D	15	. 2	. 2	- 4	-4	49	26	7.7
	Carl Klingberg	LW.	51	15	15	30 .	0	41	. 152	9.9	Jordan Hill		D.	36	. 1	3	4	·15	27	. 25	. 4
	Eric O'Dell	C	37	14	15	29	-4	34	106	13.2	Ben Walker	20	RW 🕹	36	. 1	3	4	-14	16	45	2.2
	Brenden Kichton	D	65	8	. 21	29	-11	32	102	7.8	Ralfs Freibergs		D	5	. 0	. 5	. 2	-1	2.	2	0
	Scott Kosmachuk	RW	70	14	.14	28	-58	62 .	129	10.9	Patrick Holland	٠.	RW	21	0	2	2.	-1	6	. 8	0
	Kyle MacKinnon	С	47	6	21	27	3	55	76	7.9	Ryan Parent		D	-55	. 0	. 2	2	. 1	16	17	. 0
	JC Lipon	RW	. 75	5	21	- 26	-26	163	128	3.9	Brandon MacLean		LW	40	·, 0	. 5	5	-6	10	- 54	0
	Jason Jaffray	LW	36	-12	. 10	55	-2 .	50	71	16.9	Yann Sauve		D	4	1	0	1	0,	. 0	6	16.7
	Patrice Cormier	C	47	12	. 9	- 21	-13	. 74	80	15	Jussi Olkinuora		G	4	0	1	4 1.	0	0	0 -	0
	Blair Riley	RW	70	8	10	. 18	-10	116	68	11.8	Peter Stoykewych		D.	6	0	- 1	1	-1	11	3	0 .
	Julien Brouillette	D	49	7	11	18	-4	16	85	8.2 .	Connor Hellebuyck		G	58	0.	.1	- 1	0	. 0	0	• 10 - 1
	Austen Brassard	RW	75	6	12	18.	-12	60	73	8.2	Jimmy Lodge	1.7	RW	1	0	0	. 0	0 .	0	0	0
	Keaton Ellerby *	D .	41	3.	13	16	-10	32	68	4.4	Brodie Reid		RW	1	0	0	0	-2	0	1	.0
	Nicolas Blanchard	LW .	63	3	11	. 14	-8	81	78 🙏	3.8	Andrew Panzarella		RW	2 .	. 0	• . 0	. 0	. 0	. 0	1	0
	Ben Chiarot	D -	24	4	5	9 .	0	21	64	6.3	Eric Comrie		G	3	0	0	0	0	0	0 -	0
	Ryan Olsen	С	60	4.	5	9	-19	47	- 56	7.1	Aaron Harstad		D	5**.	0	0	. 0	0	0	4	0
	Joel Armia	RW -	21	. 5	6 .	8	0	22	50	4	Peter Budaj		G	19	. 0	0	0	0	0	0	0

GOALTENDER STATIST	ICS
--------------------	-----

GOALTENDER	- 4	GP.	MIN	GA	GAA	W	o L 🥞	T-	SVS	%	SO
Eric Comrie		3.	185	7	2.27	5	1	0	81	0.92	• 0
Connor Hellebuyck	•	58	3332	143	2.58	28	22	5	1666	0.921	6 .
Peter Budaj		19	913	54 .	3.55	0	. 9	6	429	0.888	, O
Jussi Olkinuora		4	186 🐇	13	4.2	2	9 1 7	. 0	. 77	0.856	.0
TEAM TOTALS	Mary San San	84	4616	217	2.82	32	33	11	2253	0.912	6



2015-16 SEASON SUMMARY (AHL)

					SCH	EDULE AN	D RESL	JLTS			
	#	DATE	OPPONENT	SC RES	RECORD	SOG	# . 0	DATE OPPONENT	SC RES	RECORD SOG	3
	1	Oct. 9	. @ Toronto	3-5 L	0-1-0-0	24-34	39 Ja	an. 22. @ Stockton	1-2 SOL	11-22-2-4 31-51	_
	2	Oct. 10	@ Toronto	2-3 SOL .*	0-1-0-1	29-42	- 40 Ja	an. 23 @ Stockton	2-3 OTL	11-22-3-4 26-47	7
	3	Oct. 15	Ontario	1-4 L	0-2-0-1	17-25	· 41 Ja	an. 26 @ Bakersfield.	3-6 L	11-23-3-4 27-51	1
i je	4	Oct. 17	Ontario	O-1 OTL	0-2-1-1	20-45	42 Ja	an. 29 @ Bakersfield	2-6 L	11-24-3-4 31-37	1
	5	Oct. 22	Lake Erie	1-3 L	0-3-1-1	18-36	43 Ja	an. 30 @ Ontario	0-4 📜 L	11-25-3-4 19-28	3
	6	Oct. 24	Lake Erie	. 0-2 L	0-4-1-1	29-32	44 F	eb. 4 Toronto	2-6 L	11-26-3-4 25-30	J
	7	. Oct. 29	@ Milwaukee	3-2 W	1-4-1-1	33-41	45 F	eb. 6 Toronto	6-5 OTW	12-26-3-4 44-43	3
	8 .	Oct. 30	@ Chicago	1-3 L	1-5-1-1	18-31	46 F	eb. 9 Texas	2-3 L	12-27-3-4 29-33	
٠,	.9	Nov. 1	@ Chicago	0-2 L	1-6-1-1	26-30	47 Fe	eb. 10 Texas	6-7 SOL	12-27-3-5 34-35	
	10	Nov. 7	@ Charlotte	3-0 W	2-6-1-1	21-30	48 Fe	eb. 13. Chicago	2-3 OTL	12-27-4-5 37-38	3 .
	11	Nov. 8	@ Charlotte	2-3 L	2-7-1-1	18-40		eb. 14 Chicago	5-2 W	13-27-4-5 24-41	
	12	Nov. 12	Chicago	. 3-5 L.	2-8-1-1	36-19		eb. 17 @ Rockford	5-2 W	14-27-4-5 27-32	
	13	Nov. 13	Chicago	3-2. OTW .	3-8-1-1	31-24		eb. 19 @ Rockford	3-2 W	15-27-4-5 25-39	
	14	Nov. 20	Bakersfield	1-2 L	3-9-1-1	33-30		eb. 20 @ Milwaukee	4-1 W	16-27-4-5 22-32	
	15	Nov. 22	Bakersfield	3-1 W	4-9-1-1	28-33		eb. 22 @ Iowa	2-3 L	16-28-4-5 35-33	
	16 -	Nov. 25	@ Lake Erie 🗽	2-4 🎻 L	4-10-1-1	25-43		eb. 24 @ Iowa	1-2 L	16-29-4-5 22-29	
	17	Nov. 27	@ Lake Erie	1-4 L	4-11-1-1	25-31		eb. 27 Charlotte	7-2 W	17-29-4-5 28-33	
	18	Dec. 1	 a Milwaukee 	3-2 W	5-11-1-1	23-32		eb. 28 Charlotte	1-2 L	17-30-4-5 28-28	
	19	Dec. 2	@ Chicago	2-8 L	5-12-1-1	37-28		Mar. 4 @ San Antonio	3-0 W	18-30-4-5 36-26	
	50	Dec. 5	@ Toronto	1-3 L	5-13-1-1	24-36		Mar. 5 @ Texas	1-6 L	18-31-4-5 26-36	
	21	Dec. 6	@ Toronto	0-9 L	5-14-1-1	21-34 -		Mar. 7 Iowa	1-2 L	18-32-4-5 33-29	
	55	Dec. 12	Milwaukee	. 3-2 W	6-14-1-1	21-32		Aar. 9 Iowa	2-4 L	18-33-4-5 20-41	
9	23	Dec. 13	. Milwaukee	3-4 SOL	6-14-1-2	28-38		far. 11 @ Grand Rapids		18-34-4-5 22-35	
	24	Dec.,16	San Antonio	5-1 W	7-14-1-2	36-23		far. 12 @ Grand Rapids		18-35-4-5 33-31	
3	25	Dec. 17	San Antonio	3-2 W .	8-14-1-2	26-32		lar. 18 @ Lake Erie	4-0 W	19-35-4-5 23-36	
	26	Dec. 19	 @ Milwaukee 	5-7 L	8-15-1-2	27-31		lar. 19 @ Lake Erie	0-5 L	19-36-4-5 19-40	
	27	Dec. 21		1-4 L	8-16-1-2	24-29		far. 21 Stockton	3-0 W	20-36-4-5 31-23	
	58	Dec. 31	Iowa	4-3 W	9-16-1-2	33-44		lar. 23 Stockton	3-2 W	21-36-4-5 25-21	
	29	Jan. 1	Iowa	3-4 SOL	9-16-1-3	28-39		lar. 26 Charlotte	2-6 L	21-37-4-5 26-27	
	30	Jan. 3	Grand Rapids	1-4 L		26-37		lar. 28 Charlotte	2-1 W	22-37-4-5 22-27	
	31	Jan. 5	Grand Rapids	2-1 W	10-17-1-3	26-38		lar. 30 @ Iowa	3-2 W	23-37-4-5 27-33	
	35	Jan. 8	Toronto	0-3 L	10-18-1-3	26-26		Apr. 1 @ Iowa	2-4 L	23-38-4-5 23-39	
	33	Jan. 9	Toronto	1-4 L	10-19-1-3	22-45		Apr. 5 Milwaukee	. 2-4 L	23-39-4-5 29-28	
	34	Jan. 11	Lake Erie	3-7 L	10-20-1-3	27-35		Apr. 6 Milwaukee	2-5 L	23-40-4-5 29-37	
	35	Jan. 13	Laké Erie	.4-0 W	11-20-1-3	32-24		Apr. 9 Rockford	5-1 W	24-40-4-5 33-33	
	36	Jan. 16	@ Charlotte	2-3 OTL	11-20-2-3	29-28		pr.10 Rockford	5-4 W	25-40-4-5 30-43	
	37	Jan. 17	@ Charlotte	1-4 L	11-21-2-3	18-28.		pr. 15 @ San Antonio	5-2 W	26-40-4-5 34-20	
	38	Jan. 20	@ Ontario	1-4 L	11-22-2-3	24-31	76 A	pr. 16 a Texas	1-4 L	26-41-4-5 33-23	3

^{*}Game decided in a shootout • When two figures are given, Moose total is first

	100		
TNNTVTNII	A1 07	TATTOT	TOO

	PLAYER		POS	G	P.	G	Α	PT	5	+/-	PIM	SI	1	PCT	PLAYER		POS	G	P	G		Α	PTS	+/-	PIN	S	Н	PCT	
	Brenden Kichton	4	D	. 6	38	11	30	41	*	-23	36	10	7	10.3	Sean Escobedo		D	1)	1		4	5-,:	· 1	9 ,		В	12.5	
	Chase De Leo		Ċ.	7	73	19 -	21 .	40		-27	34	19	1	9.9	Axel Blomqvist		LW	3	3	1.	•	4	5	-3	8	2	0.	5	
:	Scott Kosmachuk		RW	. E	37	19.	17	36		-19	41	• 16	2	11.7	Brandon Denham		RW	5		1.		3 -	4.	3	2	1	.3	7.7	
	Austen Brassard		RW.	- 17	75	15	21	36		-11	48	85	i	17.6	Adam Lowry	100	C .	L	199	0		4	4	-2	.5	1	11	0	
	John Albert		-C		36	12	24	36		-10.	20	15	В -	7.6	Aaron Harstad		D	5	3·. ·	0		4	4 .	-1	28]	1	. 0	
	Patrice Cormier		C		35	15.	17	35		-16	73	- 115	5.	13	Brendan Lemieux		LW	5		5	Α,	1	3	1	6	1	.5	13.3	
	Nic Petan		. C	. L	17	9	23	35		-18	26	89	10	10.1	Jansen Harkins		·C	Е		1		2	3	1 -	. 2		7	14.3	
	JC Lipon		RW		1 5	13	17	.30		-13	87	10		12.7	Paul Postma		D	1.7		1		5	3 .	-5	. 2	. 1	.6	6.3	
	Josh Morrissey		D		57	3	19	55		-9	.47	10	7	2.8	Darik Angeli		RW	- 1)	1		5.	3	-1	5	1	.3	7.7	
	Matt Halischuk		LW		39	6	12	18		0	6 -	71		8.5	Ben Walker		C	1		1.		5	3	-5	8		. 0	. 5	
	Andrew MacWilliam		D		72	1	14	15		-17	86.	48	h, i	2.3	Jake Baker		D	. 5		1		1	2	-5	29]	2	8.3	
	Dan DeSalvo		C		17	-5	9	14		3	4	28		17.9	Brant Harris		RW	1		0		1	1	-3	0	á	22	0 .	
	Matt Fraser		LW		14 -	5	 9	14		-5	4	77		6.5	Kelly Zajac	46	C -	1	ļ	0		1	1	-2	5		6	. 0	
	Ryan Olsen		. C		35 *	6	.7	13		-18	90	88		6.8	Justin Breton		LW	ć		0		0	0	-1	0	1.	2.	0 -	
	Darren Kramer .	1	LW	E	31	7	5	12		-13	138	61	•	11.5	Jordon Southorn		D	٠ 6		0		0	.0.	. 0	5		2	0-	
	Thomas Raffl		LW		31	5	5	10		-6	42	57		8.8	Tyson Wilson		D	, 3		0	91	0	0	-3	0	3.1	5.	. 0	
	Jan Kostalek		D		52	1	8	9		-12	50	59		1.7	Kevin Lynch		С.	Ē		0		0	0	-1	5 .	- 1	2	0	
	Jiri Fronk		RW	3	33	6	2	. 8		1	8	42	1	14.3	Jon Jutzi 🦂 🐪		D	Е		0		0	0	-5	. 5		4 .	0	
	Joel Armia		RW		18	3	5	8		3	. 16	31		9.7	Jussi Olkinuora		G	Е	1.0	0		0 .	0	0	0.		0	0	
	Julian Melchiori		D .		32	3	4	7		-17	. 46	. 71		4.2	Jordan Hill		. D .	8		0		0	0	0	6		5	0	
	Peter Stoykewych		D		17	0	7	7		-6	. 38	47		0	Brennan Serville		D	1		0		0	0	-6	10	1	.0	0	
	Jimmy Lodge		RW		14	3	3	6		-12	10	30		. 10	Connor Hellebuyck		G	3		0		0.	• 0	0	0		0	0	
	Jay Harrison		D	- 1	18	3	5 .	5		6	17	'32		9.4	Eric Comrie -		G	4	3 .	0		0	0	0	0	1	0 .	0	

GOALTENDER	, GP	🧀 M	IN .	GA	GAA	: W	14L	T	SVS	% "	SO
Connor Hellebuyck	30	17	35	72	2.49	. 13	. 15	1	850 -	0.922	4
Eric Comrie	46	. 56	00 .	135	3.12	13	25	7	1323	0.907	1
Jussi Olkinuora	6	. 5	55	19	5.13	0	1	1	121	0.864	0
TEAM TOTALS	82	45	57	556	2.98	26	3 41	9 .	2294	0.91	5

2016-17 SEASON SUMMARY (AHL)

				1		SCH	EDULE	AND RE	SULTS			\mathcal{F}_{i_1,i_2}		
	#	DATE	OPPONENT	SC	RES	RECORD	SOG	#	DATE	OPPONENT	SC	RES	RECORD	SOG
	1	Oct. 14	at Iowa	3-1	W .	1-0-0-0	23-29	39	Jan. 20	at San Antonio	2-0	W	16-18-3-2	39-25
	.5	Oct. 15	at Iowa	2-3	SOL	1-0-0-1	34-38	. 40	Jan. 21	at San Antonio	2-4	r Er 🖟	16-19-3-2	29-28
	3 .	Oct. 18	Bakersfield	1-4	e fille	1-1-0-1	31-33	41	Jan. 24	at Texas	2-1	. W . *,	17-19-3-2	25-28
ď	4	Oct. 20	Bakersfield	5-4	W	2-1-0-1	31-33	. 42	Jan. 27	at Charlotte	1-4	1.77	17-20-3-2	29-27
	5	Oct. 22	at Toronto 💍	2-4	Ĺ	2-2-0-1	30-25	7 43	Jan. 28	at Charlotte	2-1	W	18-20-3-2	33-36
	6	Oct. 23	at Toronto	0-4	. L.	2-3-0-1	22-34	44	Feb. 3	San Jose	1-4	L	18-21-3-2	26-40
	7	Oct. 28	San Diego	.3-2	OTW	3-3-0-1	30-29	45	Feb. 4	San Jose	4-5	, L	18-22-3-2	40-39
	8	Oct. 29	San Diego	5-4	W	· 4-3-0-1	27-41	- 46	Feb. 8	at Grand Rapids	1-4	TL 37	18-23-3-2	23-37
	9	Nov. 3	Cleveland	7-3	W	5-3-0-1	26-35	47	Feb. 10	at Cleveland	5-3	SOL	18-23-3-3	41-32
	10	Nov. 5	Cleveland	5-2	W	6-3-0-1	40-36	48	Feb. 12	at Cleveland	2-1	SOW	19-23-3-3	25-35
•	11	Nov. 11	at San Diego	2-3	Ľ	6-4-0-1	23-37	49 .	Feb. 15	at Grand Rapids	5-7	L 7%	19-24-3-3	39-36
	12	Nov. 12	at San Diego	. 3-6	Lin	6-5-0-1	42-34	50	Feb: 17	at Toronto	2-5	L.·	19-25-3-3	37-24
	13	Nov. 16	at Bakersfield	4-1	W	7-5-0-1	. 23-30	- 51	Feb. 18	at Toronto	· 0-1	L,	19-26-3-3	37-31
	14	Nov. 18-	at Tucson	2-5	, L -	7-6-0-1	42-24	52	Feb. 21	Rockford .	3-4	Γ,	19-27-3-3	· 30-31
	15	Nov. 22	Iowa	0-1	OTL	7-6-1-1	28-35	53	Feb. 22	Rockford	0-1	SOL	19-27-3-4	35-27
	16	Nov. 23	Iowa	1-3	- L .	7-7-1-1	28-34	54 -	Feb. 25	San Antonio	4-2	W	20-27-3-4	31-39
	17	Nov. 26	at Milwaukee	4-3	OTW	8-7-1-1	30-33	55	Feb. 26	San Antonio	4-2	W .	21-27-3-4	40-35
	18	Nov. 27	 at Chicago 	2-1	W ·	9-7-1-1	28-27	56	Feb. 28	at Rockford	5-3	W.	22-27-3-4	32-35
	19	Nov. 30	. at Rockford	5-4	SOW	10-7-1-1	25-36	57.	Mar. 3	at Rockford	5-3	, W .,	23-27-3-4	36-41
	50	Dec. 3	Texas	1-6	L	10-8-1-1	. 27-33	. 58	Mar. 4.*	at Milwaukee	2-3	OTL	23-27-4-4	29-27
	21	Dec. 4	Texas	5-4	W	11-8-1-1	31-35	59	Mar. 5	at Chicago	4-5	L	23-28-4-4	41-39
	.55	Dec. 9	Cleveland	1-5	L'	11-9-1-1	35-36	60	Mar. 9	Charlotte	. 3-4	" L	23-29-4-4	38-27
	53	Dec. 10	Cleveland	1-2	SOL	11-9-1-2	32-31	61	Mar. 10	Charlotte	1-4	L.	23-30-4-4	50-29 👫
	24	Dec. 13	at Charlotte	2-4	, L	11-10-1-2	25-32	62	Mar. 12	Toronto	4-5	, L :	23-31-4-4	27-28
	25	Dec. 14	at Charlotte	2-3	OTL	11-10-2-2	35-30	63	Mar. 14	Toronto	3-6	L	23-32-4-4	23-35
	.58	Dec. 17	at Rockford	2-4	, L	11-11-2-2	31-37	64	Mar. 17	Rockford	1-2 SO ·	SOL	23-32-4-5	38-33
	27	Dec. 18	at Iowa	1-3	L	11-12-2-2	25-26	65	Mar. 18	Rockford	5-3	W.,	24-32-4-5	37-27
į.	58	Dec. 19	at Iowa	2-1	W	12-12-2-2	. 23-22	. 66	Mar. 23	Milwaukee	2-6	, L	24-33-4-5	28-32
'n	59	Dec. 30	Charlotte	2-3	OTL	12-12-3-2	39-31	- 67	Mar. 24	Milwaukee	1-3	L	24-34-4-5	33-15
	30	Jan. 1	Charlotte	4-1	W	13-12-3-2	31-27	. 68	Mar. 28	at Bakersfield	5-2	W	25-34-4-5	27-28
	31	Jan. 3	Toronto	.•• 2-1 · ·	W	14-12-3-2	16-35	69.	Mar. 31	at San Jose	0-3	L	25-35-4-5	26-30
	.32	Jan. 4	Toronto	3-4	L	14-13-3-2	33-35	70	Apr. 1	at San Jose	3-6	L	25-36-4-5	35-42
	33	Jan. 7 📑	Iowa	2-4	. F	14-14-3-2	30-38	71	Apr. 4	Grand Rapids	3-1	. W	26-36-4-5	27-36
	34	Jan. 8	Iowa	1-3	L ,	14-15-3-2	33-23	72	Apr. 5	Grand Rapids	- 1-2	OTL	26-36-5-5	21-42
	35	Jan. 10	at Tucson	2-5	/ L /	14-16-3-2	38-30	. 73	Apr. 7	Tucson	5-4	OTW	27-36-5-5	23-27
	36	Jan. 13	Chicago	2-4	L	14-17-3-2	37-36	. 74	Apr. 9	Tucson	4-3	W	28-36-5-5	37-31
	.37	Jan. 15	Chicago	4-1	W	15-17-3-2	20-44	75	Apr. 13	at Cleveland	4-5	75 L 1	28-37-5-5	36-29
	38	Jan. 18	at Texas	3-4	L	15-18-3-2	30-27	76	Apr. 14	at Cleveland	1-0	W	29-37-5-5	30-30

Game decided in a shootout • When two figures are given, Moose total is first

	STATIST	

	PLAYER	POS	GP		G	· A	F	PTS	+/-	PIM	. SH	PCT		PLAYER		POS	GP	G	٠.	Α	PTS	+/-	PIM	SH	PCT.	
è	Jack Roslovic	C	65		13	35		48 .	-17	55	136	9.6	4	Darren Kramer		. LW	42	- 3		1	4	-9	89	. 35	8.6	
	Kyle Connor	LW	52		25	19	1	44 .	8	14	151	16.6		Jansen Harkins		C,	4.	2		2	4	. 3	4	6	33.3	
	Dan DeSalvo	С	. 66		18	. 55	2	40	-18	30	126	14.3		Bryan Moore		LW	5.	. 0	9	0	0	1	0 *	. 2	0	
	Chase De Leo	С.	69		14	18	}	32 .	-55	12	. 161	.8.7		Darcy Murphy		LW-	8	. 1		1	2	3	4	. 12	8.3	
	Kevin Czuczman	D	76		9	23	75	32	-23	48	190	4.7		Marko Dano-	199	LW 🕹	6	. 0		2	2	-6	. 4	12	0	
	JC Lipon	RW	71		12	. 18	3	30	11 -	129	164	7.3		Jake Kulevich		D	11	. 0		2	. 2	-2	4.	6	Ö ,	
	Patrice Cormier	. C	69		13	16	3	29	10 -	101 -	112	. 11.6		Anthony Peluso	1.	RW	55	0		5	2.	5.	6	. 56	0	
	Scott Kosmachuk	RW	58		11	17		28	-3	47	124	8.9		Nolan Zajac	1	. D	1	. 1		0	1.	. 5	0	1	100	
	Quinton Howden	LW	58		13	11		24	-1	10	97	13.4		Danick Gauthier		- LW	. 5	·, 1		0	I	-1	2	. 3	33.3	
	Brenden Kichton	D	63		.1	. 22	2	23	-19	52	93	1.1		Rob Flick		LW	5 .	1		0	1	-1,	. 7	6	16.7	
	Scott Glennie	RW	45	10	7	. 13	3	-50	-9	. 34	61	11.5		Elgin Pearce		LW	3	0		1 .	. 1.	1	0	2	. 10	
	Peter Stoykewych	D	72		5	15	i -	20	6	47	128	3.9		Luke Green		D	. 4	0		1.	. 1	1	0	0	. 0	
	Brendan Lemieux	LW	61		12	.7		19 '	-16	130	120	10		Michael Spacek		С	4	0.		1	- 1	-1	. 8	- 5	0	
	Jimmy Lodge	RW	63		8	10)	18.	-10	34	66	12.1		Jake Baker	39.7	D	15	٠.0		1	. 1	4.	30	11	0	
	Brian Strait	D .	- 58		2	12	1	14	-4	36	84	2.4		Kale Kessy		LW	16	0		1	. 1	-2	16	5	.0 .	
	Nelson Nogier	D .	60		5	11		13	-5	35	87 .	2.3		Eric Comrie		G	51	. 0		. 1	. 1	. 0	. 0	0	0	
	Ryan Olsen	.C .	56		7	- 4		11 .	-9	54	67	10.4		Jiri Fronk		RW	1	0		0	0	0	0	2	. 0	
	Brandon Tanev	LW	23		5 . •	7		9	-1	13	49	4.1		Adam Pleskach		RW	1.	0		0	. 0	0	2	0	0	
	Julian Melchiori	D .	40		2	6		8	8	18	89	2.2		Phil Brewer		RW	2	. 0		0	0	. 0	. 0	4	0	
	Jan Kostalek	D	60		2	5		7	4	20	71	2.8		Tim Daly		. D	2	.0		0	. 0	0	. 5	. 4	• 0	
	Francis Beauvillier	LW	9		4	1		5	3	13	. 11 -	36.4		Jordan Hill	1.	D	6	0		0	0	-2	0	4	0,	
	Nic Petan	C	9		4	1		5	4.	- 4	50	50		Jamie Phillips		G	- 11	0		0	0	0	0.	0.	. 0	
	Andrew Conn	٠.	8		Π	- 5		5	-1	4	13	Π		Ondrei Pavelec		. G	18	Π		Π	n.	Π	2 .	Π	n	

CONTENDED STATISTICS

GOALTENDER		GP	MIN	GA :	GAA	. w .	L 4	T.	SVS	%	SO
Ondrej Pavelec		18	1059	49	2.78	8	7	. 5	538	0.917	• 0
Eric Comrie	100	51	2920	144	2.96	19	26	6	1389	0.906	3
Jamie Phillips		11	585	29	2.97	2	4	2	278	0.906	0
Totals		80	4564 4	222	2.92	29	37	10	2205 .	0.909	3



2017-18 SEASON SUMMARY (AHL)

			No. of Assets		SCI	EDULE AND	RESULTS				
	#	DATE	OPPONENT	SC RES	RECORD	SOG	# DATE	OPPONENT	SC F	RES RECORD	SOG
Ţ.	1	Oct. 6	at Grand Rapids	2-5 L	0-1-0-0	29-22	39 Jan. 14	Iowa	3-2	W 26-8-3-2	36-20
	2	Oct. 7	at Grand Rapids	7-2 W	1-1-0-0	38-38	40 Jan. 19	Texas	0-4	L 26-9-3-2	27-33
	3 .	Oct. 13	Cleveland	3-4 L	1-2-0-0	29-33	41 Jan. 20	Texas	1-5	L 26-10-3-2	39-32
	4	Oct. 15	Cleveland	4-1 W	2-2-0-0	35-29	42 Jan. 24	at Belleville	4-1	W 27-10-3-2	29-24
	5	Oct. 20	at Iowa	2-3 L	2-3-0-0	28-30 💉	43 Jan. 26	at Laval	4-1	W 28-10-3-2	. 30-40
	6	Oct. 21	at Iowa	4-2 W	3-3-0-0	27-26	44 Jan. 27	at Laval	5-2	W 29-10-3-2	26-34
	7	Oct. 25	at Chicago	3-1 W	4-3-0-0	26-37	45. Feb. 2	at Rockford	4-3 (OTW 30-10-3-2	50-40
	8	Oct. 27	Belleville	3-4 SOL	4-3-0-1	38-28	46 Feb. 3	at Milwaukee	5-1	W 31-10-3-2	42-40
٠,	9	Oct. 28	Belleville	2-3 OTL	4-3-1-1	39-37	47 Feb. 6	at Milwaukee	-2-3	SOL 31-10-3-3	33-33
	10	Nov. 1	at Bakersfield	2-5 L	4-4-1-1	35-30	.48 Feb. 7	at Grand Rapids	2-4	L 31-11-3-3	27-39
	11	Nov.3.	at Stockton	4-1 W	5-4-1-1	29-41	49 Feb. 9	at Cleveland	4-2	W 32-11-3-3	20-33
	12	Nov. 4	at Bakersfield	. 2-1 OTW	6-4-1-1	35-32	50 Feb. 11	at Cleveland	2-3.	OTL 32-11-4-3	26-45
	13	Nov. 8	at Stockton	4-1 W	7-4-1-1	32-36	51 .Feb. 15	Grand Rapids	0-I	L 32-12-4-3	28-38
	14	Nov. 11	at San Jose	5-2 W	8-4-1-1	21-38	52 Feb. 17	Grand Rapids	0-5	L 32-13-4-3	38-42
	15	Nov. 12	at San Jose	1-4 L	8-5-1-1	18-25	53 Feb. 19	Milwaukee .	2-3	L 32-14-4-3	32-26
	16	Nov. 15	Chicago	3-2 🎷 W	9-5-1-1	31-44	54 Feb. 21	Milwaukee	6-3	W 33-14-4-3	32-31
	17	Nov. 17	Chicago	6-4 W	10-5-1-1	31-41	55 Feb. 24	Chicago	2-0	W 34-14-4-3	39-33
	18	Nov. 19	Laval	5-2 W	11-5-1-1	37-29	56 Feb. 25	Chicago	2-5	L 34-15-4-3	38-33
	19	Nov. 21	Laval	3-2 SOW	12-5-1-1	37-28	57. Mar. 3	Iowa,		TW 35-15-4-3	33-22
	50	Nov. 24	at Grand Rapids	3-1 , , , W	13-5-1-1	30-38	58 Mar. 4	Iowa	3-4	L 35-16-4-3	38-28
	21	Nov. 25	at Milwaukee	3-0 W	14-5-1-1	23-30	59 Mar. 7	. at Milwaukee		SOL 35-16-4-4	-26-23
	55	Nov. 28	at Rockford	8-1 W	15-5-1-1	36-48	60 Mar. 10	at Chicago		W 36-16-4-4	55-53
	53	Nov. 30	Cleveland	7-1 W	10011	25-35	61 Mar. 11	at Iowa	3-4	L 36-17-4-4	27-28
	24	Dec. 2	Cleveland	4-0 W	17-5-1-1	30-27	62 Mar. 14	at Texas		W 37-17-4-4	31-25
6	25	Dec. 9	Milwaukee	3-4 SOL	17-5-1-2	26-26	63 Mar. 16	at San Antonio		OTW 38-17-4-4	21-34
	26	Dec. 10	Milwaukee	6-1 W	18-5-1-2	43-33	64 Mar. 17	at Texas	4-6	L 38-18-4-4	30-26
	27	Dec. 15	at Belleville	.7-3 W	19-5-1-2	33-27	65 Mar. 20	at San Antonio	2-4	L 38-19-4-4	34-16
	58	Dec. 16	at Toronto	2-1 W	20-5-1-2	27-40	66 - Mar. 22	Stockton	4-1	W 39-19-4-4	30-55
	29	Dec. 17	at Toronto	5-1 W	21-5-1-2	27-28	67 Mar. 24	Stockton	1-3	L 39-20-4-4	30-34
	30	Dec. 21	San Antonio	7-2 W	22-5-1-2	40-35	68 Mar. 26	Rockford	2-4	L 39-21-4-4	34-29
	31	Dec. 22	San Antonio	3-1 W	23-5-1-2	31-37	69 Mar. 28	Rockford	3-4	L 39-22-4-4	24-28
	32	Dec. 30	San Jose	2-3 L	23-6-1-2	26-26	70 Mar. 30	Toronto	4. 5-3	L 39-23-4-4	27-28
	33	Dec. 31	San Jose	5-2 W	24-6-1-2	38-23	71 Mar. 31	Toronto	4-5	L 39-24-4-4	32-36
	34	Jan. 5	at Chicago	3-4 OTL	24-6-2-2	24-34	72 April 6	Bakersfield	4-1	W 40-24-4-4	31-24
	35	Jan. 6	at Iowa	- 4-3 W	25-6-2-2	26-32	73 April 8	Bakersfield	3-4	L 40-25-4-4	23-27
	36	Jan. 8	Grand Rapids	.2-3 OTL	25-6-3-2	35-33	74 April 12	at Cleveland	. 4-0	W 41-25-4-4	35-13
	37	Jan. 10	Grand Rapids	1-5 L	25-7-3-2	33-31	75 April 13	at Cleveland	1-3	L 41-26-4-4	26-22
	.38	Jan. 13	Iowa	4-5 L	25-8-3-2	48-34	76 April 15	at Chicago	3-1	W 42-26-4-4	30-24

Game decided in a shootout • When two figures are given, Moose total is first

INDIVIDUAL STATISTICS

	PLAYER		POS	GP	G.	Α	PTS	+/-	PIM	SH	PCT	PLAYER	, i	POS	GP	G ·	Α	PTS	+/-	PIM	SH	PCT	
	Mason Appleton	Ą	RW	76	55	44	. 66	14	57	190	11.6	Jan Kostalek •		D ·	37	6	1	7*	- 5	16	53.	11.3	4
	Sami Niku		Ď.	76	16	38	. 54	. 17	. 30	139	11.5	Kyle Connor		LW -	4	3	. 5	5	1	0.	19	15.8	
. 1	Buddy Robinson		RW	. 74	25 -	28	53	17	64	204	12.3	Darren Kramer		LW	26 .	3	0 -	3 -	2	47	. 20	15	
	Nic Petan		C	52	15	37	52	15	24	113	13.3	Jake Kulevich	14	D .	33	0	3	3	. 9	15	29	0	
	Patrice Cormier		C	69	22	21	43	25.	126	112	19.6	C.J. Suess		LW .	6	1	1	5 .	2	2 .	5	. 50	
	Brendan Lemieux		LW	51 .	19	24	43	10	170	152	12.5	Elgin Pearce		С	. 7	1	1	5	5	6	3	33.3	
	Mike Sgarbossa		C	. 68	16	24	40	. 8	88	100	16	Brett Welychka		RW	8	.1	1	2	-1 :	. 2	. 3	33.3	
	JC Lipon		RW	68	17	21	38	12	103	138	12.3	Jimmy Lodge		RW	- 6	Ö	1	1	-1	- 2	. 5	·O.	
	Michael Spacek		С	70	17	- 21	38	-6	24	111	15.3	Nelson Nogier		D .	13	0	1	1	1	4 -	10	0	
	Jack Roslovic		, C	35	15	50	35	16	8 -	78	19.2	Eric Comrie		G	34	0.	.1	1	0	0	0	. • 0	
	Chase De Leo		LW	69 😘	12	23	35	7.	31	166	7.2	Jacob Cederholm		D	- 1	0	0	0	.0.	0	1	.0	
	Cameron Schilling		D	71	6	26	32	25	27	168	3.6	Chris Dienes		D .	1.	Ò	0	0	0	0	0	0.	
	Peter Stoykewych		D	70	9	. 18	27	28	44	119	7.6	Mark Flood		D .	1	0	.0	0	-3	2	1.	0.	
	Brody Sutter		. C	58 *	8	.10	18	4	55	92	8.7	Kale Kessy		LW ,.	1	0	. 0	0	0	5	0	0 -	
	Julian Melchiori	- 15	D	49	4	10	14	14 .	15	65	6.2	Steve Mason		G	1	0	. 0	-0 -	. 0	0 .	0	0.	
	Cam Maclise		RW	67	7-	6	13	3	24	77	9.1	Colton Phinney		G	.1	0 .	0	0	. 0	0	0.	. 0	
	Jansen Harkins		C	46	2	. 11	13	6	17	37	5.4	Matt Ustaski		LW-	1	0	0	0 .	-1	0 .	0	0	
	Kirill Gotovets		D	57	1	12	13	10	47	49 :	5	Justin Woods		D	1	0	. 0	. 0	0	. 0	0	- 0	
	Tucker Poolman		. D	. 17	1	9.	10	-2	- 4	38	2.6	Garrett Meurs		RW	3 .	0	0	0	- 1	0	6	0	
	Francis Beauvillier		LW	43	2	- 6	8	1	. 24	40	5	Jamie Phillips		• G ••	16	0	0	0	0	. 17	0	0	
	Charles-David Beaudoin		D	36	1	7	. 8	6	25	31	3.2	Michael Hutchinson		G.	26	0	0	0	0	. 2	0	D	

GOALTENDER	GP	34	MIN	GA	GAA	· W	•	il.	T	SVS	%	SO
Michael Hutchinson	. 26		1561	54	2.08	17	1.	5	. 4	777 -	0.935	5
Eric Comrie	34		2025	87	2.58	18		13	3	947	0.916	2
Jamie Phillips	16		871	40	2.76	6		750 80	1	415	0.912	. 0
Steve Mason	1 '		64 🐺	4	3.73	1	1,3	0	0 .	55	0.818	0
Colton Phinney	. 1		34	3	5.29	0		1	0	. 14	0.824	.0
Totals	, 78		4600	194	2.53	42		26	4 .	2171	0.918	4

ROSTER BY NUMBER

							SO:	5T.	ER I	BY	NUMB	ER						10	
1,1	1					MORRISSEY, Josh			2013-14		4	14	4.	100		· 4	19		7
BRISEBOIS,Bob	-			1997-98		BAKER, Jake			. 2015-17		McCRORY, Scott	. † t		1996-97		ROMANIUK, Russ	10		1996-9
STAUBER, Robb				1998-99		POOLMAN, Tucker			2017-18	12	THOMLINSON, Dave			1997-98		BURKETT, Michael		4	1997-9
SALAJKO, Jeff			** *	1999-00			7				GORDON, Rhett		1900	1998-99		HALVERSON, Trevor			. 1997-9
VALLEY, Mike				2000-01		WILSON, Steve			1996-98		LEONOV, Dmitri		1.0	2000-01		MONGEAU, Michel			1997-9
SKUDRA, Peter VOGEL. Ron				2002-03		GIRARD, Rick			1997-98		READY, Ryan JAFFRAY, Jason			2001-04		TARDIF, Patrice PRONGER, Sean			1998-0 1999-0
ZELENEWICH, Brent				2003-04		SECORD, Brian			1997-98	14	GREEN, Josh			2005-06		SAVAGE, Andre			2001-0
MACINTYRE, Drew	93			5006-08	•. •	BROWN, Bobby SEROV, Vlad			1998-99 1999-00		CHOUINARD, Marc			2006-07		FARKAS, Jeff	1		2002-0
GOEHRING, Karl				2008-09	1.	TEZIKOV, Alexei			2001-02		SANTALA, Tommi	4	100	2006-07		PRONGER, Sean	4		2003-0
MACHESNEY, Daren				2009-10		DRUKEN, Harold	4		2001-02		YEO, Dylan			2007-09		SMITH, Nathan			2004-0
AEBISCHER, David			- 14	2011-12	1.5	BAUMGARTNER, Nolan	1		. 2002-05		FUNK, Mike HODGSON, Cody			2009-10		CLASSEN, Greg			2007-0
BESKOROWANY, Tyler COMRIE, Eric				2013-14		RULLIER, Joe			2006-07		O'DELL, Eric			2011-15		CULLEN, Mark ROSA, Marco			5008-0
GOMINIE, ETIC				. LU14 10		RAYMOND, Mason			2006-08		PELUSO, Anthony			2016-17		SIDES, JOEY			2012-1
	2				7	OUELLET, Michel BOOTLAND, Darryl			2008-09		KULEVICH, Jake			2017-18		KUBALIK, Tomas	- 2	4	2012-1
PAEK, Jim	254		1,71	1996-97		SHARROW, Jimmy	19		2009-10			10				MACKINNON, Kyle			. 2013-1
HAUER, Brett DARBY, Regan				1997-01 2001-03		CLARK, Matt	1	1.5	2009-10		GILHEN, Randy	15		1996-98		DE LEO, Chase	377		2015-1
EDLER, Alex				5006-08		PARENT, Ryan			2010-11		KENNEDY, Sheldon			1998-99		PETAN, Nic			2017-1
RAMSEY, Travis				2007-13		MEECH, Derek	7		2011-13		WINNES, Chris			1998-99		9 - 3 4 1 f i	20		
PARDY, Adam				2013-14		FREDHEIM, Kris			2013-15		MacLEAN, John			2000-01		MORIN, Stephane			1996-9
STOYKEWYCH, Peter -				2014-15	•	MORRISSEY, Josh FLOOD, Mark			2015-16 2017-18		KAVANAGH, Pat			2001-04		PURDIE, Brad	24 T		1997-9
MACWILLIAM, Andrew	19			2015-16		FLUUD, Widi K			_ E011.10	2	MORRISON, Justin			2004-05		PERRAULT, Kelly		7	1998-9
KULEVICH, Jake GOTOVETS, Kirill				2016-17 2017-18			-8		75		JAFFRAY, Jason HALISCHUK, Matt			2005-15 2015-16		OBSUT, Jaroslav CALDER, Shane			1998-9 1999-0
DOTOVETO, KITIII	1			, LU11 10		RODGERS, Marc			1999-00		GLENNIE, Scott		4	2016-17		CAMPBELL, Jim			1999-0
10 B 30	3					KOMARNISKI, Zenith	5 T		2001-04		occinic, oogic			2010 11		RICHARDSON, Bruce			2000-0
McCAMBRIDGE, Keith				1999-00		CRAIG, Matt MCIVER, Nathan			2005-06 2006-10			16				VYDARENY, Rene		S. J.	2001-0
ROCHON, Patrick				1999-00 2000-01		FLOOD, Mark			2010-10		DUTHIE, Ryan			1996-97 1996-97		LEHOUX, Jason			2004-0
OLIVIER, Simon TEZIKOV, Alexei				2001-02	1986	MELCHIORI, Julian			2011-12		MORRIS, Keith STEVENS, Mike			1996-97		KEEFE, Adam MORAN, Brad	3		2005-0
SIEKSA, Kevin			2003	-06/07-08		BURMISTROV, Alex			2012-13		WEINGARTNER, Rob		. **	1996-97		MUKAN, Brad SOUTHERN, Dirk			2006-0
KELLY, Matt				2007-08		KICHTON, Brenden			2013-17		DÚMONT, Louis			1997-98		ORESKOVICH, Victor			2010-1
MARTENS, Andrew				2008-09	2.1	NIKU, Sami			2017-18	100	COLES, Bruce		•	1998-99	4	MAXWELL, Tommy			2011-1
HRHARDT, Travis				2008-09	75		9	450			MAJIC, Xavier		14	1998-99		WELLER, Shawn			2012-1
OYNTON, Nick WEATT, Lee				2009-10 2010-11		CLARK, Kevin			-2011-13		BOHONOS, Lonny BLANCHARD, Sean			1999-00 2000-01		PETIOT, Richard			2012-1
ESTERLING, Brett				2011-12		KIRZINGER, Matthew		78.	2012-13		REMPEL, Nathan			5000-01		HARRISON, Jay			2015-1
ULLITY, Patrick				2012-13		OLSEN, Ryan			2014-17		GOULET, Jason			2002-03		SOUTHORN, Jordon FLICK, Rob		- 4	2015-1
ARSTAD, Aaron				2014-15		DE LEO, Chase		1	2017-18		SCHULTZ, Jesse			2003-04		MEURS, Garrett		1	2017-1
DSTALEK, Jan				2015-18			10				HEEREMA, Jeff			2004-05		WELYCHKA, Brett	. 18	17	2017-1
	-4	Ą.		18		KONTOS, Chris			1996-97		SMITH, Jeff			2005-06		4	21		
BERLE, Derek				1996-97		FREDERICK, Joe			1997-98		GRABNER, Michael SLATTENGREN, Aaron			2006-07		CHRISTIE, Jason	ET		1996-9
UTTON, Ken	9.			1996-97		CYRENNE, Cory SMITH, Tim			1998-01 2002-03		BRUNNSTROM, Fabian			2008-09		ROY, Jimmy			1997-0
TEWART, Michael				1997-00		NIELSEN, Chris			2003-04		NESBITT, Derek			2008-09		DAAVETTILA, Trent			2011-1
OLLAS, Bobby				2000-01		SMITH, Tim			2004-05		MURRAY, Marty			2009-10		O'BRIEN, Zach			2011-1
BONNI, Ryan EZIKOV, Alexei			9.1	2001-02		REID, Brandon		0	1-02/06-07		OLVECKY, Peter		7t.2	2009-10		WHITMORE, Derek			2012-1
AY, Darrell	10			2002-03		BALEJ, Jozef			2007-08		CRUTHERS, Ryan ALBERT, John			2010-11 2011-16		MOUILLIERAT, Kael WALKER, Ben			2012-1
MOJZIS, Tomas			1.2	2003-06		KROG, Jason			2008-09		BREWER, Phil		75	2016-17		HOWDEN, Quinton	125		2016-1
ROME, Reagan 😽				2006-07	- 40	POPE, Matt TAMBELLINI, Jeff		4	2009-10 2010-11		DICERCIA, I TIIII	44.7		2010 11		BEAUVILLIER, Francis	10		2017-1
RAIG, Matt				2006-07		MACHACEK, Spencer		a i	2011-13		<u> </u>	· 17		100		100			
IAVID, J.F.				2006-07		SAPONARI, Vinny	18		2012-13		TALLAIRE, Sean	•		1996-97	.*	CHAPMAN, Brian	55		1007 (
OURDON, Luc OSTMA, Paul				2007-08 2011-14		GORDON, Andrew			2013-14		RIDLEY, Mike KURTZ, Justin	25	$\sim T_{\odot}$	1997-98 1998-03		SCHULTZ, Jesse		- 1	1997-0 2004-0
LLERBY, Keaton				2014-15		ARMIA, Joel			2015-16		KESLER, Ryan			2003-05		SHANNON, Ryan			2007-0
OSTMA, Paul 🚬	11			2015-16		ROBINSON, Buddy			2017-18		DARBY, Craig		6.0	2005-06		LUDWIG, Trevor			2008-0
ALY, Tim				2016:17			11				HANSEN, Jannik	350		2006-09		SALCIDO, Brian			2009-1
GARBOSSA, Mike				2017-18		ARNIEL, Scott	•		1996-99		CHRISTENSEN, Erik			2009-10		PITTON, Jason			2010-1
	5			100		RYPIEN, Rick			2004-08		KASHIRSKY, Nikita VOLPATTI, Aaron			2009-10		SALO, Sami SEABROOK, Keith			2010-
OK, Chris	-			1996-98		VOLPATTI, Aaron SCHROEDER, Jordan			2009-10 2010-11		MURRAY, Garth			2011-12		TELEGIN, Ivan			2012-1
NDMESSER, Derek				1998-00		WIEBE, Shayne			2011-12		GREGOIRE, Jason		1,77	2012-13		KRAMER, Darren		1.7	2015-1
LLEN, Bryan				2001-03		ROGERS, Kyle			2011-12		SAMSON, Jerome	Section		2013-14			00		
OKELA, Mikko				2003-04	4	GAGNON, Aaron			2012-13		MACLEAN, Brandon			2014-15		CUDICTIC Janear	23		1996-
PENTA, Joe (INNER, Brett				2005-06			12				LODGE, Jimmy			2015-18		CHRISTIE, Jason NOLAN, Brandon			2005-1
JIPER, Nick		ŧ,		2006-07		SCHNEIDER, Andy	IE	1.5	1996-97			18				WOOD, Dustin			2006-
AHIMI, Daniel	1, 40			2006-07	٠.	CHRISTIE, Jason		- 8	1997-98		DUBOIS, Eric			1996-97		SIMEK, Juraj			2007-0
OULOMBE, Patrick*				2007-08		BURR, Shawn			1999-00		FEARNS, Kent			1997-00		GENDUR, Dan			. 2008-1
AUMGARTNER, Nolan				2007-11		MacINTYRE, Andy			1999-00		PROKOPEC, Mike			1999-00		HANSEN, Jannik			2009-
ING, Jason AFFL, Thomas				2011-13 2015-16		BRULE, Steve			2000-01		AST, Doug KARIYA, Steve			2000-01		SCHROEDER, Jordan WELLER, Shawn			2009
REEN, Luke				2016-17		LUCIUK, Andrew			2001-02		SARNO, Peter			2003-05		O'NEILL, Will		7	2011-1
HILLING, Cameron				2017-18		BOUCK, Tyler PECKER, Cory		•	2001-04 2004-05		BALEJ, Jozef		()	2005-06	100	FREIBERGS, Ralfs			2014-
	- <u>C</u>					KEANE, Mike			2005-10		HUNTER, J.J.		100	2006-07		PANZARELLA, Andrew			2014-
ANS, Shawn	6			1996-97	100		10				FITZGERALD, Zack		100	2007-08		BLOMQVIST, Axel			2015-1
rans, snawn IcQUAT, Jason				1996-97		THE PARTITION OF THE PA	13		1007.00		HODGSON, Cody			2008-09		SPACEK, Michael			2016-1
EHER, Kurt				1996-97		INTRANUOVO, Ralph GONEAU, Daniel			1997-99 2000-01		NEAL, James PETTINGER, Matt			2008-09					
HESSEN, Travis				1996-97		CHUBAROV, Artem			2001-02		ASPENLIND, Josh			2010-10		4.7			**
EARNS, Kent				- 1996-97		SMITH, Nathan			2002-04		CHIAROT, Ben			2011-15		and the first	4		
TLLIAMS, Jack				1997-98		BROWN, Mike	20		2005-08		COPP, Andrew			2016-17					
ARSONS, Don	1/2			1998-99		EZEKIEL, Norm	-		2012-13		SUTTER, Brody			2017-18					**
AY, Darrell DKELA, Mikko				2002-03		BALISY, Chase			2014-15						1				
USKINS, Kent		34		2004-05		PETAN, Nic			2015-17								*		
YAN, Prestin	<i>.</i> (2)			2005-07		USTASKI, Matt			2017-18						**		. 12.	de	
AHIMI, Danieľ				2007-09						. 9 5							7		
ETRUIC, Neil				2009-10	12	1. A. S. S.						7 5.				for Artist			
ONNAUTON, Kevin	9.			2010-11 2011-12				14			200				75				
ESANTIS, Jason				c011-15	-2	1/2/2/			er. Deutschaft	- 20	<u> </u>	14				100			$m_{\phi_{a}}$
										- 7				_					



	18 To 18 A	•																
		24	1	180		29					35					41		
	LODER, Jeff CHAPMAN, Brian			1996-97 1997-98	RICCIARDI, Jeff LaFORGE, Marc	100		1996-97 1997-98		ELDER, Brian PARENT, Rich			1997-98 1997-98		SALAJKO, Jeff ST. CROIX, Chris			2000-01 2002-04
	PARROTT, Jeff			1997-98	ROSATI, Mike			1998-99		SHULMISTRA, Richard			1998-99		LUTZ, Nathan			2005-06
	MacDONALD, Jason			1998-00	LEGACE, Manny			1999-00		ARSENAULT, Dave			1999-00		COULOMBE, Patrick			2006-07
	HOLLINGER, Terry BOUCHER, Philippe			1999-00	HEDBERG, Johan			2000-01	*	GENIK, Jason BRIERE, Steve			1999-00 2000-01		MAY, Scott DESBIENS, Guillaume			2007-08
4	BOUCK, Tyler			2000-01	VASILJEVS, Herbert MOSS, Tyler		•	2001-03 2003-04		MILLER, Aren			5000-01		ZUREVINSKI, Scott			2008-11 2011-12
	LINDGREN, Mats		9	2002-03	BAYDA, Ryan			2005-06		BROCHU, Martin		100	2001-02		SOL, Cody			2012-14
ď	MORRISON, Justin			2003-04	YETMAN, Patrick			2006-07	1	FICHAUD, Eric 🐝			2001-02		HOLLAND, Patrick			2014-15
	DOIG, Jason KEEFE, Adam	d.	4	2005-06	GENOWAY, Colby SAWADA, Raymond		100	2008-09	3	AULD, Alex OUELLET, Maxime			2002-05 2005-06		DENHAM, Brandon CONNOR, Kyle			2015-16 2016-18
	BLIGHT, Chris			2007-08	ROME, Aaron			. 2009-10		SCHNEIDER, Cory			2007-10		Commonyrigio	110		2010 10
ŀ	DURAND, Chris			2007-08	LAMMERS, John			2009-10-		MASON, Steve	18		2017-18		SPRING, Corey	42		1999-00
Α.	LABELLE, Olivier SCHNEIDER, Mathieu			2008-09	GALVIN, Tom ARSENE, Dean			2009-10 2012-13			36				MORROW, Scott			2000-01
	McGINNIS, Ryan			2009-11	HILL, Jordan			2013-17		THOMAS, Scott			1997-01		BROOKBANK, Wade			2004-05
	REDMOND, Zach			2011-14	WOODS, Justin	٠.		2017-18		CRAIGHEAD, John GREEN, Josh			2002-03 2004-05		DEMONE, James JACKSON, Jim			2005-06 2007-08
	KOSMACHUK, Scott. MACLISE, Cam			2014-17		30		4		CHARTIER, Christian			2005-06		EIZENMAN, Oren			2008-09
	minocioc, odini	OF.		2011 10	ROCHE, Scott		1 4	1997-98		CZUY, Kelly	1		2005-06		POPE, Matt	944 .		2008-09
	KESA, Dan	25		1999-01	BRONSARD, Christia AULD, Alex	n		1998-99 2001-02		BOUCK, Tyler GAJIC, Milan			2005-07 2007-08		LATENDRESSE, Olivier SWEATT, Bill			2009-10 2010-11
	STASTNY, Yan		*	2009-10	MOSS, Tyler			5005-03		SDARES, Josh			. 2008-09		LUNDEN, Josh			2011-14
	GAGNON, Aaron			2011-12	CENTOMO, Sebastie	n e		2005-07		ELLINGTON, Taylor			2008-10	1	STOYKEWYCH, Peter		10	2015-18
	RILEY, Blair	100		2013-15	GRUMET-MORRIS, D	OV		2006-07		TREMBLAY, Hunter			2012-13			43		
	FRASER, Matt V			2015-16 2015-16	FORD, Todd BEAUCHEMIN, Rejea	n	34	2008-09		BRETON, Justin NOGIER, Nelson			2015-16 2016-17		BURROWS, Alexandre			2003-06
	DANO, Marko			2016-17	· WEIMAN, Tyler	" 1		2010-11		NOOTEN, NOISON	27		2010 11		SHARROW, Jimmy			2007-09
	SUESS, C.J.			2017-18	CARROZZI, Chris	100	100	2011-13		RIENDEAU, Vincent	37		1996-97		SPENCER, Tim COLLINS, Dusty			2008-09
ú		26			COMRIE, Eric BUDAJ, Peter			2013-14 2014-15		DUBOIS, Jonathan			1998-99	4	TANEV, Chris			2010-11
	JENSEN, Chris			1996-97	CALIGIURI, Joe		100	2015-16		ROSATI, Mike			1998-99		NEGRIN, John			2011-12
	CROWE, Calvin THOMPSON, Scott			1997-98 1997-98	PHILLIPS, Jamie			2016-18		MOORE, Barrie PODOLLAN, Jason			2000-01		KESSY, Kale			2016-18
	MONTGOMERY, Jim			1999-00		31				TROPPER, Marc			2000-01			44		
ŧ.	REZANSOFF, Jesse			1999-00	BRATHWAITE, Fred			1996-98		COPLEY, Randy		14	2000-01	÷,	BEAULIEU, Corey		1	1996-97
	COPLEY, Randy			2000-01	HEDBERG, Johan ELLIOTT, Jason			1998-99	1.	MORRISON, Justin EAKINS, Dallas			2001-03	1	MOORE, Dean MUELLER, Brian			1996-97 1996-97
÷	WARRINER, Todd LEEB, Brad			5001-05	WREGGET, Ken			1999-00 2000-01		GOREN, Lee			2003-04 2004-07		JOHNSON, Craig			1996-98
	MARTYNYUK, Denis			2001-03	SALAJKO, Jeff			5001-05		BENEDICT, Brandon			2007-08		SHMYR, Jason			1998-99
	PRONGER, Sean	100		2003-04	MINARD, Mike			2002-03		BOOTLAND, Darryl FOX, Jordan	4		2008-09	Ç.	DOULL, Doug DEMMANS, Trevor			1999-00 2000-01
	FITZPATRICK, Chanse KELLY, Matt			2004-05	HEDBERG, Johan VALLEY, Mike			2003-04		WALSKY, Eric			2008-09		SHMYR, Jason			2002-03
	KELMAN, Scott			2005-06	GHERSON, Robert			2005-06	٠.	LEMIEUX, Francis			2010-11		BROOKBANK, Wade			2003-04
	SLOAN, Tyler			2005-06	SABOURIN, Dany			2006-07		RYPIEN, Rick			2010-11		AITKEN, Johnathan COLE, Phil			2004-05 2006-07
	BROOKS, Brendan HESHKA, Shaun			2006-07 2007-09	TOEWS, Krister SANFORD, Curtis			2007-08 2008-09		HELLEBUYCK, Connor			2014-16		GROULX, Danny			2007-08
	McCUE; Matt			2009-10.	LACK, Eddie		4	2010-11	ģ.		38				MAXWELL, Tommy	14		2008-11
١	PERRAULT, Joel			2010-11	DEKANICH, Mark		3	2012-13		RICHTER, Barry		100	1999-00 2002-03		KULDA, Arturs			2011-12
	MACENAUER, Maxime BLANCHARD, Nicolas			2011-13 2014-15	OLKINUORA, Jussi PAVELEC, Ondrei			2013-16 2016-17		PAYETTE, Andre LEEB, Brad			2001-02		MELCHIORI, Julian	àL.		2012-18
	SERVILLE, Brennan			2015-16	PHINNEY, Colton			2017-18		BLOUIN, Sylvain	100		2003-04		NOTALL D.	45	•	2000 011
	FRONK, Jiri			2016-17		32				AMADIO, Craig			2004-05		NOLAN, Brandon HESHKA, Shaun			2003-04 2006-07
	TANEV, Brandon	3		2016-17	PARROTT, Jeff	JE		1997-98		McIVER, Nathan TREMBLAY, Yannick			2005-06 2006-07	Ą,	DICKENSON, Lou		d.	2007-08
	St	27			BRADY, Neil		9 4	1998-99		RALLO, Greg			2007-08		FISTRIC, Mark		6	2008-09
	ANDERSON, Shawn			1996-97	WALLACE, Buddy			1999-00	•	MELANSON, Mathieu	100		2007-08		LeBLANC, Derek SAUVE, Yann			2009-10 2010-11
	BOWLER, Bill PUNCHARD, Brett		S 1	1997-00 1997-98	DARLING, Dion KING, Jason	-51		2000-01		RALLO, Greg SMITH, Darryl			2008-09 2009-10		MARTO, Jake			2011-12
	ANGELSTAD, Mel			2000-01	LABRIE, Pierre-Cedr	ic		2007-09		SEXTON, Dan			2009-10		TOUSIGNANT, Mathieu		19	2012-13
	BROWN, Mike			2001-02	CLARK, Kevin	1		2009-11		COLLINS, Dusty			2010-11		BECK, Colton LODGE, Jimmy			2013-14 2014-15
	HERPERGER, Chris GRENIER, Martin		1.0	2002-03	GODFREY, Josh MARTO, Jake			2012-13 2012-13		BUSHEE, Kyle SCHNELL, Ryan			2010-11 2012-14		ESCOBEDO, Sean			2015-16
١	GROULX, Danny			2004-05	LAMPL, Cody			2013-14		ANGELI, Darik			2015-16		MURPHY, Darcy			2016-17
	ZULTEK, Matt			2004-05	ZAJAC, Kelly			2015-16		MOORE, Bryan			2016-17		GAUTHIER, Danick			2016-17
	JAFFRAY, Jason FORTUNUS, Maxime			2004-05 2005-09	HARKINS, Jansen			2015-18		BEAUVILLIER, Francis	2		2016-17			46		
	OBERG, Evan			2009-11	wire or	33.		1000 00		OTDAGUAN	39		1005		SCHULZ, David HOWES, Scott		4	2007-08
	SAWADA, Raymond	1		2011-13	WILSON, Carey RUARK, Mike			1996-97 1997-01		STRACHAN, Wayne STONIER, Trov			1996-97 1999-00		MURRAY, Garth		•	2010-11
	O'NEILL, Will HARSTAD, Aaron		•5	2013-15 2015-16	SWANSON, Kevin			5001-05		YOUNG, B.J.			2000-01	-37	HARRIS, Brant			2015-16
	CZUCZMAN, Kevin			2016-17	MICHAUD, Alfie			2002-03		CIPOLLA, Jason			2001-02	Ŋ.,	ZAJAC, Nolan		4	2016-17
	APPLETON, Mason			2017-18	REDDICK, Stan McVICAR, Robert			2002-03		PRUDDEN, Josh			2007-08	, Ť	PEARCE, Elgin	9.4		2016-18
		28			FLAHERTY, Wade			2003-04		DERLAGO, Mark BRANDT, Andy		A Sec	2007-09 2009-10			47		
	ROY, Martin			1996-97	OLKINUORA, Jussi			2012-13		RANKIN, Evan			2009-10		FITZGERALD, Rusty			1999-01
	FEARNS, Kent			1997-98	. HUTCHINSON, Micha	el		2013-14		McCUTCHEON, Mark			2009-10		OBSUT, Jaroslav TARDIF, Jamie			2002-04 2006-07
	MARTIN, Craig BOWEN, Curtis			1997-98 1998-99	ARMIA, Joel PLESKACH, Adam			2014-15 2016-17		TROTTER, Brock DESALVO, Dan		6	2011-12 2015-17		GANZAK, Mitch			2007-08
	HANCOCK, Quinn	į.		1999-00	A.	- 911				HUTCHINSON, Michael			2017-18		VIGILANTE, Mike			2007-08
	SHAPLEY, Larry	Sec.		1999-00	SHAPLEY, Larry	34		1999-00			40		100	.5%	FITZGERALD, Zack WAUGH, Geoff			2008-09
	RICHARDSON, Bruce HELMER, Bryan			2000-01	GREENOUGH, Nick			2001-05		ENGMAN, Gustav	. "		2005-06		KAUNISTO, Ray			2012-13
	CABANA, Paul			2001-02	NORRIE, Jason			2001-02		GAJIC, Milan			2006-07		LOWRY, Adam STRAIT, Brian		2012	2-14, 2015-16 2016-17
Ŋ,	HELMER, Bryan			2002-03	NIELSEN, Chris SMITH, Tim			2002-03 2003-04		GRABNER, Michael BRANDT, Andy			2007-10 2010-11		BEAUDOIN, Charles-Da	vid		2016-17
	CABANA, Paul BERNIER, Marc-Andre			2003-04 2005-07	McVICAR, Robert		4	2004-06		PASQUALE, Eddie			2011-14					
	ST. CROIX; Chris			2008-09	ELLIS, Julien			2006-08		LYNCH, Kevin	13		2015-16			à.		
•	NYCHOLAT, Lawrence			2009-10	BOUTIN, Jonathan LIPON, JC			2008-09 2013-18		WILSON, Tyson			2015-16					
	CORMIER, Patrice	4		2011-18	21 311,30			-010 10				e 150			s [] se	· .		

		48	4 2	y j		50					55				89			
	DEGRAY, Dale			1996-98	MOSCEVSKY, Yuri	-	. 4	2005-06		ALLISON, Scott		• 4	1996-97	PANKEWICZ, Greg	7	pho-	1996-98	
	ESTRADA, Kevin			2007-08	GREGOIRE; Jason			2011-13		BICANEK, Radim			1997-98	10 Y				
	OBERG, Evan			2008-09	BRASSARD, Austen			2013-16		VEILLEUX, Eric			1999-00		94			
	PAINCHAUD, Chad			2009-10	ROSLOVIC, Jack			2016-18		REID, Brandon			2002-04	-MODOLVIII AL	34		1000.07	
	HILL, Jordan		100	2009-10		52				BLIZNAK, Mario			2008-11	°KOROLYUK, Alex			1996-97	
e.	SCHNEIDER, Stefan			2010-11	KESA, Dan	JL		1999-00				100						
	KLINGBERG, Carl			2011-15	BUTENSCHON, Sven			2005-06		ethologia (n	71							
	LEMIEUX, Brendan			2015-18	SHIROKOV, Sergei		14	2009-11		HOLDEN, Josh	14		2001-02					ψį.
j.		49		18	JIIINONOV, Jerger			L000 11	1	ANDERSSON, Jonas			2010-11					
	KOLTSOV, Kirill	- 50		2003-05	N. W. W.	53				TINDENOUGH, SUITED				and the second				
	LYSAK, Brett			2005-06	RIVARD, J.F.			1997-98			4				4			
	BOLDUC, Alexandre			2005-11	950 A 40	9					75				1			
	BUSHEE, Kyle		-	2011-12	W. 1	7				BENAZIC, Cal			2000-01				4	
	MAXWELL, Ben			2011-13														
	EHRHARDT, Travis			2013-14							81					146		
	BROUILLETTE, Julien			2014-15						FEDOROV, Fedor	.01		2001-04	Acres 188		. 181		
	FRONK, Jiri			2015-16	10 m					TEDUNOV, TEUOI			L001 04			7		
	DIENES, Chris	47.4		2017-18		1				4 9 Carl					44		•	

ALL-TIME ROSTER

ALTERIA, Johnstehan 0 88 1 1 6 7 4 10 1 2009-05 980/000, Robby C 2 2 0 0 0 0 0 0 0 0 0 0 0 0 0 0 0 0 0		A SERVICE DANS	POS	GP	G	A	PTS	+/-	PIM	Years	_		B Cont.	POS	GP	G	A	PTS	+/-	PIM	Years
ALBER, John C. 288 68 87 7 19 26 4 125 50 104 2011-16 ALIEN, Bryon O. 75 7 19 26 4 125 50 1094 ALIEN, Bryon O. 75 7 19 26 6 126 1094 ALIEN, Bryon ALIEN, Bryon O. 75 7 19 26 6 126 1094 ALIEN, Bryon ALIEN																					2014-15
ALLESING Scott I.W. 42 4 12 166 e 140 199597 SHOWN, Miles S. 9KW 188 20 11 31 -2 5394 201 AMAGILSON, Scott I.W. 42 12 166 e 140 199597 SHOWN, STROM, Fabrian I.W. 1 0 0 0 0 0 0 0 0 0 0 0 0 0 0 0 0 0 0											4.										1998-99
ALLISIN Scott W																					2001-02
AMADIESDON, Shows																					2005-08
ANDERSSIN, James IVA 20 5 6 11 5 16 20011 ANDERSSIN, James IVA 20 5 6 11 5 16 12 20011 ANDERSSIN, James IVA 20 5 6 11 5 16 2 2022 BURNATE, Michael IVA 30 0 0 0 0 1 0 0 1 0 18 ANDERSSIN, James ANDERSSIN, James IVA 20 1 5 6 2 232 BURNATE, James ANDERSSIN, James ANDERSSIN																					2000-01
ANDERSON, James LIV 20 5 6 11 5 16 2010-11 ANDERSON, James LIV 20 5 6 11 5 16 2010-16 ANDELL James RW 10 72 15 6 2 24 46 66 14 57 2010-18 BURNETI Michael LIV 20 C 22 2 9 11 2 2 44 20 ANDELSTAID, Mel LIV 10 67 1 5 6 8 2 23 2 0010-01 BURNETI Michael RW 39 5 11 16 3 38 2 001-11 ARAMAJ, Jacel RW 78 39 5 11 16 33 38 2 001-18 BURNETI MICHAEL RW 107 2 13 5 5 6 4 164 201 ARAMAJ, Jacel RW 78 39 5 11 16 23 31 98 2010-18 BURNETI MICHAEL RW 107 2 15 2 44 46 80 10 10 1 1 2 3 2 6 6 20 ARBERTAIN, Jacel RW 39 5 11 16 23 31 98 2010-18 BURNETI MICHAEL RW 107 2 15 5 6 6 14 57 2010-18 BURNETI MICHAEL RW 107 2 15 5 6 1 16 15 7 2 001-18 BURNETI MICHAEL RW 107 2 15 2 4 4 6 9 10 10 17 16 23 10 10 10 10 1 1 2 3 2 6 6 20 ARBERTAIN, Jacel RW 39 5 11 16 23 3 19 8 2010-11 ARBERTAIN, Jacel RW 107 2 15 2 3 9 6 7 7 2010-11 ARBERTAIN, Jacel RW 107 2 1 2 3 9 8 6 77 2010-11 CARAMA, Paul RW 107 2 1 1 1 1 1 1 1 1 1 1 1 1 1 1 1 1 1 1			* . T								9										2008-09
ANGELSTAID MISSON RW 10 1 2 3 -1 2 2015-16 BURMISTROW, Alex C 2 2 9 9 11 -2 24 20 ANGESTAID MISSON RW 76 22 44 66 14 57 2017-18 BURMISTROW, Alex C 2 2 9 9 11 -2 24 20 6 19 APPLETON, MISSON RW 76 22 44 66 14 57 2017-18 BURMISTROW, Alex C 2 2 9 9 11 -2 24 20 6 19 APPLETON, MISSON RW 76 22 44 66 14 57 2017-18 BURMISTROW, Alex C 2 2 9 5 10 -2 2 3 2 6 6 20 ARMUL, Josh RW 39 5 11 16 3 38 2014-16 BURMISTROW, Swen D 60 15 22 37 5 30 2016 ARMUL, Josh RW 22 0 5 5 5 0 26 2010-11 C 2012-13 C 2 2 37 5 30 2016 ARMUL, Josh RW 22 0 5 5 5 0 26 2010-11 C 2012-13 C 2 2 37 5 30 2016 ARMUL, Josh RW 22 0 5 5 5 0 26 2010-11 C 2012-13 C 2 2 37 5 30 2016 ARMUL, Josh RW 22 0 5 5 5 0 26 2010-11 C 2012-13 C 2 2 37 5 30 2016 ARMUL, Josh RW 22 0 5 5 5 0 26 2010-11 C 2012-13 C 2 2 37 5 30 2016 ARMUL, Josh RW 22 0 5 5 5 0 2 26 2010-11 C 2012-13 C 2 2 37 5 30 2016 ARMUL, Josh RW 22 0 5 5 5 0 2 26 2010-11 C 2012-13 C 2 2 2 37 5 30 2016 ARMUL, Josh RW 22 0 5 5 5 0 2 26 2010-11 C 2012-13 C 2 2 2 2 3 7 5 30 2016 ARMUL, Josh RW 22 0 5 5 5 0 2 26 2010-11 C 2012-13 C 2 2 2 2 2 2 2 2 2 2 2 2 2 2 2 2 2 2																					2014-15
ANDELSTALD, Mel W 67 1 5 5 6 2 232 2000-010 APAILAL, Josel RW 39 5 11 16 3 38 2014-16 APAILAL, Josel RW 39 5 11 16 3 38 2014-16 APAILAL, Josel RW 39 5 11 16 3 38 2014-16 APAILAL, Josel RW 39 5 11 16 3 38 2014-16 APAILAL, Josel RW 29 6 77 104 177 1-16 233 38 2014-16 APAILAL, Josel RW 29 1 10 11 -8 98 2012-13 ARSEN, Losan O 69 1 10 10 11 -8 98 2012-13 ARSEN, Losan RW 50 15 23 38 -6 77 2000-01 ASST, Doug C 82 15 23 38 -6 77 2000-01 ASST, Doug C 82 15 23 38 -6 77 2000-01 ASST, Doug C 82 15 23 38 -6 17 2000-01 ASST, Doug C 82 15 23 38 -6 17 2000-01 ASST, Doug C 82 15 23 38 -6 17 2000-01 ASST, Doug C 82 15 23 38 -6 17 2000-01 ASST, Doug C 82 15 23 38 -6 17 2000-01 ASST, Doug C 82 15 23 38 -6 17 2000-01 ASST, Doug C 82 15 23 38 -6 17 2000-01 ASST, Doug C 82 15 23 38 -6 17 2000-01 ASST, Doug C 82 15 23 38 -6 17 2000-01 ASST, Doug C 82 15 23 38 -6 17 2000-01 ASST, Doug C 82 15 23 38 -6 17 2000-01 BALEL, Dozef RW 55 18 24 44 2 2 30 05-6007-09 BALLISC, Chase LW 73 21 23 44 98 30 02041-15 BALMMARTINER, Molan D 385 41 144 185 20 385 02-65007-09 BEAULICHAIN, Relean G 2 0 0 0 0 0 0 00 0000-000-000-000-000-0																					1997-98
APPILETION, Mason RW 76 22 44 66 14 57 2017-18 BURROWS, Alexandre RW 107 21 25 55 5 4 154 2010 ARMILA, Jone RW 22 67 104 171 16 233 1996-99 BURROWS, Alexandre RW 107 21 25 55 5 6 26 2010 ARMILA, Jone RW 22 0 5 5 5 0 26 2010-11 CABMAR, Paul RW 5 0 1 1 1 4 01.00 ASPENILINO, Joseh RW 22 0 5 5 5 0 26 2010-11 CABMAR, Paul RW 5 0 1 1 1 4 01.00 ASPENILINO, Joseh RW 12 2 3 2 5 5 2 38 8 77 2010-010 CABMAR, Paul RW 5 0 1 1 1 4 01.00 AULD, Rev. AULD	d																				2012-13
ARMILE, Soci L																					1999-00
ARBENEL, Sout		APPLETON, Mason	RW -	76			66			2017-18	1 april 10	•	BURROWS, Alexandre	'RW	107	21				164	2004-07
ARSPELINDLOID N RW 22 0 5 5 0 26 0010-11 1 4 0 10.8 AST CROWN REPAIR TO THE PARTY OF THE PARTY O		ARMIA, Joel	RW ·	- 39	5	11	16	3	38	2014-16			BUSHEE, Kyle	D.	10	1	2	. 3	5	6	2010-12
ASPERLIND, Joseh RW 22 0 5 5 5 0 28 2010-11		ARNIEL, Scott .	LW	555	67	104	171	-16	233	1996-99			BUTENSCHON, Sven	D	60	15	55	37	5	30 ·	2005-06
ASTLOONING C 82 15 23 38 -6 77 2000-01 CALUER, Shone RW 1 0 0 0 0 0 0 98 AULD, Alex 6 148 0 3 3 0 10 2001-05 AMPSELL, im C 10 1 3 4 -5 10 198 B AKER, Iske 0 2 4 1 2 3 2 55 2015-17 CAMPSELL, im C 10 1 3 4 -5 10 198 B AKER, Iske 0 2 4 1 2 3 2 55 2015-17 CAMPSELL, im C 10 1 3 4 -7 10 0 0 0 0 0 20 ALL, Inc. 12 10 1 0 0 0 0 0 0 0 0 0 0 0 0 0 0 0 0		ARSENE, Dean	D	69	-1	10	11	-8	98	2012-13			C	POS	GP	G	A	PTS	+/-	PIM	Years
BRIDGE B		ASPENLIND, Josh	RW.	55	. 0	~ 5	5	0	26	2010-11			CABANA, Paul	RW ·	5	0	1	1	- 1	* 4	01.02/03-04
BAKER, Iske POS. 6P G A PTS -FIM Vears BAKER, Iske POS. 6P BAKER, Iske BAKIR, Iske POS. 6P BAKER, Iske POS. 6P BAKER, Iske BAKIR,		AST, Doug	С	82	. 15	23	38	-6	. 77	2000-01			CALDER, Shane	RW	1.	0	0	0	0	0	1999-00
BAKER, Jake 0 2 41 1 2 3 2 59 2015-17 BAKER, Jake 0 0 24 1 1 2 3 2 5 59 2015-17 BAKER, Jake 0 0 24 1 1 2 3 2 5 59 2015-17 BALISV, Chase		AULD, Alex	G	148	. 0	3	3 .	0.	10	2001-05			CAMPBELL, Jim	С	10	1	. 3	.4	-5	10 ,	1999-00
BALLIN. Date		В	POS	GP-	G	. A	PTS	+/-	PIM	Years			CARROZZI, Chris	G.	5 .	0.	1.1	1	0	0	2011-13
BALINGARTINER, Nolan 0 385 41 144 185 20 352 02-05/071 1 CHAPTMAN, Brian 0 447 23 135 158 47 725 135 158 AURIGARTINER, Nolan 0 385 41 144 185 20 352 02-05/071 1 CHAPTMER, Christian 0 1 0 0 0 0 2 200 BATOA, Ryson RW 99 13 25 38 6 52 2005-06 CHAPTMER, Christian 0 1 10 0 0 0 2 2 200 BATOA, Ryson RW 99 13 25 38 6 52 2005-06 CHAPTMER, Christian 0 1 188 12 31 43 18 217 20 0 0 0 0 0 0 0 0 0 0 0 0 0 0 0 0 0 0		BAKER, Jake	· D	24	1	. 2	. 3 .	- 2	59	2015-17			CEDERHOLM, Jacob	D	1	0	0.	0	0 -	0 '	2017-18
BALINS, Chase LW 73 21 23 44 -9 30 2014-15 BALINGARPHER, Nolon 0 365 41 144 185 20 35 20 20-50507-11 BAMMAGARPHER, Nolon 0 365 41 144 185 20 35 20 20-50507-11 BAMMAGARPHER, Molen 6 2 0 0 0 0 0 0 0 2005-06 BEAUCHEMIN, Rejean 6 2 0 0 0 0 0 0 0 0 0 0 0 0 0 0 168 12 31 43 18 217 20 BEAUCHEMIN, Rejean 6 2 0 0 0 0 0 0 0 0 0 0 0 0 0 0 0 0 0 0		BALEJ, Jozef	ŔW	55	18	24	42	.2	30	05-06/07-	08		CENTOMO, Sebastien	G	12.	0	1	1	0.	0	2005-06
BANDARANN Repair		, ,	LW											D		23	135		47	725	1997-03
BANDAR, Alyan RIV 59 33 25 38 6 52 2005-06 CHIAROT, Ben 0 186 12 31 43 18 217 20 EBALICHEMIN, Rejean 6 2 0 0 0 0 0 2009-10 CHOUINARD, Morc C 13 3 1 4 1 5 200 EBALICHE, Charles David D 36 1 7 8 8 6 25 2017-18 CHRISTENSEN, Erik C 6 2 0 2 - 2 0 0 201 EBALICHE, Core D 1 6 0 0 0 - 5 14 1996-97 CHRISTENSEN, Erik C 6 8 2 0 2 - 2 0 0 201 EBALICHE, Charles David D 1 7 8 8 6 25 2017-18 CHRISTENSEN, Erik C 6 8 2 0 2 - 2 0 0 201 EBALICHE, Charles David D 1 1 2 1 1996-97 CHRISTENSEN, Erik C 6 8 2 0 2 - 2 0 0 201 201 EBALICHE, Trancis LW 3 0 0 0 0 0 0 2019-14 CHRISTENSEN, Erik C 6 7 12 21 93 -1 76 195 EBALIVILLER, Francis LW 3 0 0 0 0 0 0 2019-14 CHRISTENSEN, Erik C 6 8 2 0 2 2 2 1 3 40 2000-01 CHRISTENSEN, Erik C 6 12 1 2 1 33 -1 58 201 EBECKIET, Tiler F 5 0 0 0 0 1 2 2000-07 CLARK, Kevin RIV 160 28 30 56 4 117 200 EBALIZE, Cal D 22 0 2 2 1 40 2000-01 CLARK, Mark D 1 1 0 0 0 0 0 0 0 0 0 0 EBALIZE, Cal D 22 0 2 2 1 40 2000-01 CLARK, Mark D 1 1 0 0 0 0 1 1 0 200 EBENDIET, Branchon C 1 0 0 0 0 0 2000-09 CLASSEN, Grég C 77 11 15 28 -10 67 201 EBENDIET, Branchon C 1 0 0 1 0 0 0 0 1 0 201-09 EBENDIET, Branchon C 1 0 0 0 1 0 0 0 1 0 0 0 1 1 0 0 0 0 1 1 0 0 0 0 1 1 0 0 0 0 1 0			П	385	41	144	185		352	02-05/07-	11 .			n.	1	Π		Π	Π		2005-06
BEAUDICHEMIN, Rejean 6																					2011-15
BEAULIELL, Corey December D												4		Ç.							2006-07
BEAUVILLIER, Francis LW S2 6 7 13 4 377 2016-18 CHUBAROV, Artem C 19 7 12 19 8 4 2006 BECK, Colton LW 3 0 0 0 0 0 0 0 0 0																					2009-10
BEANULILIER, Francis LW S2 6 7 13 4 37 2016-18 CHUBARDW, Artem C 19 7 12 19 8 4 2016-18 ECK, Colton LW 3 0 0 0 0 0 2013-14 CIPOLLA, Jason C 67 12 21 33 -1 58 2016-18 CHURATO, Artem C 19 7 12 13 3 -1 58 2016-18 CHURATO, Artem C 19 7 12 13 3 -1 58 2016-18 CHURATO, Artem C 10 0 0 0 0 0 0 0 0																					1996-98
BECK, Colton	è																				2001-02
BEECHEY, Tyler																					2001-02
BENAZIC, Cal De PRÉDICT, Braidon C											inger.										2009-13
BENEIDICT, Brandon C												•									2009-10
BERNEIER, Maric-Andre																					2007-08
BESKOROWANY, Tyler 6											**										2006-07
BICANCK, Redim																					
BIEKSA, Kevin D 108 15 47 62 26 267 03-06/07-08 COMRIE, Fric G 136 O 2 2 0 O 20 ELANCHARD, Nicolas LW 63 3 11 14 8 81 2014-15 COMNAUTON, Kevin D 73 11 12 23 -11 51 20 ELANCHARD, Sean D 7 O O O 0 4 2007-08 CONNER, Kyle LW 56 28 21 49 7 14 20 ELANCHARD, Sean D 7 O O O 0 4 2007-08 COPPER, Randy LW 3 O 1 1 O 2 20 20 ELIZHAK, Mario C 214 31 40 71 25 86 2008-11 COPP, Andrew C 8 O 5 5 -1 4 20 ELIZHAK, Mario C 214 31 40 71 25 86 2008-11 COPP, Andrew C 8 O 5 5 -1 4 20 ELIZHAK, Mario LW 11 1 O 1 4 22 2003-04 CORNELL, Mike D 15 2 2 4 4 49 20 ELIZHAK, Mario C 63 18 33 51 O 45 1999-00 CONNERLL, Mike D 15 2 2 4 4 49 20 ELIZHAK, Mario C 63 18 33 51 O 45 1999-00 CONNERLL, Mike D 15 2 2 4 4 49 20 ELIZHAK, Mario C 63 18 33 51 O 45 1999-00 CONNERLL, Mike D 15 2 2 4 4 49 20 ELIZHAK, Mario C 63 18 33 51 O 45 1999-00 CONNERLL, Mike D 15 2 2 4 4 49 20 ELIZHAK, Mario C 63 18 33 5 O 45 10 22 327 2005-11 CRAIG, Matt C 11 1 1 1 2 2 2 4 200 ELIZHAK, Mario D 11 O 1 1 6 33 2001-02 CRAIGHEAD, John RW 47 5 10 15 3 109 200 ELIZHAK, Mario D 4 4 4 4 4 4 4 4 4																					1998-99
BLANCHARD, Nicolas LW 63 3 11 14 -8 81 2014-15 CONNAUTON, Kevin 0 73 11 12 23 -11 51 20 ELANCHARD, Sean 0 7 0 0 0 0 4 2000-01 CONNOR, Kyle LW 56 28 21 49 7 14 20 20 20 20 20 20 20 2																					2008-11
BLIADIT, Chris RW 11 0 2 2 1 4 2000-01 CONNOR, Kyle LW 56 28 21 49 7 14 20 20 ELIGHT, Chris RW 11 0 2 2 1 4 2000-01 CONNOR, Kyle LW 3 0 1 1 0 2 20 20 ELIZNAK, Mario C 214 31 40 71 25 86 2008-01 COPPLA, Andrew C 8 0 5 5 -1 4 20 20 ELIZNAK, Mario C 214 31 40 71 25 86 2008-01 COPPLA, Andrew C 8 0 5 5 -1 4 20 20 ELIZNAK, Mario C 214 31 40 71 25 86 2008-01 COPPLA, Andrew C 8 0 5 5 -1 4 20 20 ELIZNAK, Mario C 214 31 40 71 25 86 2008-01 COPPLA, Andrew C 8 0 5 5 -1 4 20 20 ELIZNAK, Mario C 214 31 40 71 25 86 2008-01 COPPLA, Mike D 15 2 2 4 49 20 20 ELIZNAK, Mario C 233 45 62 107 22 327 2008-01 CRAIGE, Matt C 11 1 1 2 2 4 20 20 ELIZNAK, Mario D 11 0 1 1 6 33 2001-02 CRAIGE, Matt C 11 1 1 2 2 4 20 ELIZNAK, Mario D 41 6 8 14 3 68 2009-01 CROWE, Calvin LW 1 0 0 0 0 17 19 ELIZNAK, Mario D 41 6 8 14 3 68 2009-01 CRUTHERS, Ryan F 12 3 1 4 1 1 1 2 2 20 ELIZNAK, Mario D 41 6 8 14 3 68 2007-08 CUILLEN, Mark C 56 14 25 39 17 22 20 ELIZNAK, Mario D 41 6 8 14 3 68 2007-08 CUILLEN, Mark C 56 14 25 39 17 22 20 ELIZNAK, Mario D 41 6 8 14 3 68 2007-08 CUILLEN, Mark C 56 14 25 39 17 22 20 ELIZNAK, Mario D 41 6 8 14 3 68 2007-08 CUILLEN, Mark C 56 14 25 39 17 22 20 ELIZNAK, Mario D 41 6 8 14 3 45 48 49 40 40 40 40 40 40 40											ng.										2013-18
BILENT, Chris RIW 11											1.0										2010-11
BLIZNAK, Mario C 214 31 40 71 25 86 2009-01 CDPP, Andrew C 8 0 5 5 1 4 20 BLOMOVIST, Axel LW 33 1 4 5 3 8 2015-16 CDRMER, Patrice C 402 96 99 195 2 616 20 BLOUN, Sylvain LW 11 1 0 1 4 22 2003-04 CORNELL, Mike D 15 2 2 4 44 49 20 20 20 20 20 20 20 2																					2016-18
BLOMQVIST, Axel LW 33 1 4 5 5 3 8 2015-16 CORMIER, Petrice C 402 96 99 195 2 616 20 20 20 20 20 20 20 2																					2000-01
BIOLIUIX, Sylvain LW 11																					2016-17
BOHDUC, Alexandre C 233 45 62 107 22 327 2005-11 CRAIGE, Matt C 11 1 1 2 2 4 201 2																					2011-18
BOLDUCK, Alexandre		BLOUIN, Sylvain																			2014-15
BONKI, Ryan O																					2006-08
BOUTLAND, Darryl RW 26 6 5 11 5 91 2008-00 CROWE, Calvin LW 1 0 0 0 0 0 17 198		BOLDUC, Alexandre		233									CRAIG, Matt								2005-07
BOUCHER, Phillippe O 45 10 22 32 1 39 2000-01 CRUTHERS, Ryan F 12 3 1 4 1 11 20 20 20 20 20 20		BONNI, Ryan	D .	11	0	1	1	-6	33	2001-02			CRAIGHEAD, John	RW	47	5	10	15	. 3	.109	2002-03
BOUCK, Tyler		BOOTLAND, Darryl	RW										CROWE, Calvin								1997-98
BOURDON, Luc		BOUCHER, Philippe	D	45	10	55	32	- 1	39	2000-01			CRUTHERS, Ryan	F	.12	3	.1	4.	-1	11	2010-11
BOUTIN, Jonathan G 1		BOUCK, Tyler	RW	177	26	50	76	-5	272	2001-07			CULLEN, Mark	С	56	14	25	39	17	. 55	2008-09
BOUTIN, Jonathan 6 1 0 0 0 0 0 2008-09 CYRENNE, Cory C 91 11 28 39 6 39 185 80WEN, Curt LW 45 10 12 22 11 54 1998-99 CZUCZMAN, Kevin D 76 9 23 32 23 48 20 80WLER, Bill C 187 55 134 189 14 148 1997-00 CZUV, Kelly RW 3 0 0 0 0 0 0 0 0 20 80 80 80 80 80 80 80 80 80 80 80 80 80		BOURDON, Luc											CULLITY, Patrick								2012-13
BOWLER, Bill C 187 55 134 189 14 148 1997-00 CZUV, Kelly RW 3 0 0 0 0 0 0 200		BOUTIN, Jonathan	G	- 1	0		0	0	0	2008-09	1		CYRENNE, Cory	C.	91	11				39	1998-01
BOYNTON, NICK D 9 0 4 4 2 4 2009-10 D PUS 6P 6 A PTS 7 PTM Ye		BOWEN, Curt	LW	45	. 10	12	55	11	54	1998-99		t,	CZUCZMAN, Kevin	D	76	9	23	. 32	-23	48	2016-17. 🚣
BRADY, Neil		BOWLER, Bill	С.	187	55	134	189	14	148	1997-00			CZUY, Kelly	RW-	3.	0	0	0	0	. 0	2005-06
BRANDT, Andy		BOYNTON, Nick	· D	9	0	4	. 4	-2	. 4 .	2009-10	16		D	POS	GP	G	Α	PTS	+/-	PIM	Years
BRANDT Andy		BRADY, Neil	т.С	. 13	1	5	6	- 4	8	1998-99			DAAVETTILA, Trent	LW	.5 %	0	0	0	.0.	5	2011-12
BRASSARD, Austen RW 179 24 35 59 -23 134 2013-16 DANO, Marko LW 6 0 2 2 6 4 20 BRATINHWITE, Fred 6 109 1 9 10 1 2 1998-98 DARBY, Craig C 80 16 36 52 3 44 200 BREFURE, Dili LW 2 0 0 0 1 0 2015-16 DARBY, Graig D 1 1 9 226 201 BREWER, Phil RW 2 0 0 0 0 2016-17 DARLING, Dion 0 7 7 1 188 201 BRIEFRE, Steve 6 1 0 0 0 2000-01 DAVID, J.F. 0 1 0 1 0 2 200 BROUSHU, Martin 6 29 0 1 1 0 2 200-00-02											4.50			D.							2016-17
BRATHWAITE, Fred G 109 1 9 10 1 2 1996-98 DARBY, Craig C 80 16 36 52 3 44 200												. 4.									2016-17
BRETON, Justin LW 2 0 0 0 1 1 0 2015-16 DARBY, Regan D 48 0 1 1 0 9 226 201 BREVER, Phil RW 2 0 0 0 0 0 2015-17 DARILNG, Dion D 72 0 7 7 -1 188 201 BRIERE, Steve 6 1 0 0 0 0 0 0 2006-17 DAVID, Jr. D 1 0 1 1 0 2 2016-17 BROCHU, Martin 6 29 0 1 1 1 0 2 2010-02 DELEO, Chase C 211 45 62 107 42 77 20 BRONSARD, Christian 6 33 0 2 2 0 6 1998-99 DEGRAY, Dale D 59 9 22 31 -3 58 198 BRONSARN, Wade RW 72 0 10 10 2 297 2003-05 DEVANICH, Mark 6 35 0 0 0 0 0 0 2											20										2005-06
BREWER, Phil RW 2 0 0 0 0 0 2016-17 DARLING, Dion D 72 0 7 7 -1 188 201 BRIERE, Steve 6 1 0 0 0 0 0 2000-01 DAVID, J.F. D 1 0 1 1 0 2 201 BROCHU, Martin 6 29 0 1 1 0 2 2001-02 DE LEO, Chase C 211 45 62 107 -42 77 20 BROWSARD, Christian 6 33 0 2 2 0 6 1998-99 DEGRAY, Dale D 59 9 22 31 -3 58 195 BROOKBANK, Wade RW 72 0 10 10 2 297 2003-05 DEKANICH, Mark 6 35 0 0 0 0 0 0 2 20						_					47			-							2001-03
BRIERE, Steve 6 1 0 0 0 0 0 2000-01 DAVID, J.F. D 1 0 1 1 0 2 2000-01 BROUGHU, Martin 6 29 0 1 1 0 2 2000-02 DELED, Christian 6 33 0 2 2 0 6 1998-99 DEGRAY, Dale D 5 9 9 2 31 3 58 193 BRODKBANK, Wade RW 72 0 10 10 2 297 2003-05 DEKANICH, Mark 6 35 0 0 0 0 0 0 2 2																					2000-01
BROCHU, Martin 6 29 0 1 1 0 2 2001-02 DELEO, Chase C 211 45 62 107 42 77 20 BRONSARD, Christian 6 33 0 2 2 0 6 1998-99 DEGRAY, Dale D 59 9 22 31 3 58 198 BROOKBANK, Wade RW 72 0 10 10 2 297 2003-05 DEKANICH, Mark 6 35 0 0 0 0 0 2 2																					2006-07
BRONSARD, Christian G 33 O 2 2 O 6 1998-99 DEGRAY, Dale D 59 9 22 31 3 56 198 BROOKBANK, Wade RW 72 O 10 10 2 297 2003-05 DEKANICH, Mark G 35 O O O O O 20																					2015-18
BROOKBANK, Wade RW 72 0 10 10 2 297 2003-05 DEKANICH, Mark G 35 0 0 0 0 20																					1996-98
			_		_						13										2012-13
undond, prendent NW 1 0 0 0 -3 0 COUDTI DONE 100 01 0 A F13 17 F1W 16																					Years
		anduna, premuan	IV.VV	1.		. U	U.	-3		E000-01			D JUILL	100	Ur .	-		110	-1-	I TIM	icala



									100								
DEMMANS, Trevor	D.	4	0	. 0	0	-2	0	2000-01		G Cont.	POS	GP	G	A PTS	+/-	PIM	Years
DEMONE, James	D	55	1	8	9	-6	121	2005-06		GROULX, Danny	D	74		25 31	16	48	04-05/07-08
DENHAM, Brandon	RW	9.	1	3 .	. 4	3	5	2015-16		GRUMET-MORRIS, Dov	G	. 4	0	0 0	0	0.	2006-07
DERLAGO, Mark	LW	25	6	8	14	. 1	- 8	2007-09		H	POS	GP	G	A PTS	+/-	PIM	Years
DeSALVO, Dan	C	83	23	31	54	-15	. 34	2015-17		HALISCHUK, Matt	LW	39	6	12 18	0	6	2015-16
DESANTIS, Jason	D	66	11	32	43	-2	58	2011-12		HALVERSON, Trevor	LW	7		0 1	2	. 20 .	1997-98
DESBIENS, Guillaume	RW	198	51	57	108	8	. 406	2008-11	40,70	HANCOCK, Quinn	RW	55		6 8	. 2	6	1999-00
DICKENSON, Lou	C ·	3	0	Ó	.0	-1	. 0	2007-08		HANSEN, Jannik	RW			46 80	25	67	2006-10
DIENES, Chris	D	- 1	Ò	0	0	0	0	2017-18		HARKINS, Jansen	· C	56		15 20	. 10	53	2015-18
DiPENTA, Joe	Ď	73	. 5	10	. 12	18	48	2004-05	1.18	HARRIS, Brant	RW	11		1 7 1	-3	0	2015-16
DOIG, Jason	D	18	0	. 4	4	~ 1	24	2005-06		HARRISON, Jay	D	18		2 5	-6	.17	2015-16
DOLLAS, Bobby	D _.	-8	-1	5	3	-3	. 2	2000-01		HARSTAD, Aaron	D	31		4 4	· -1	58	2014-15
DOULL, Doug	LW	45	. 4	. 4	. 8	5	184	1999-00		HAUER, Brett	D			93 251	. 17	268	1997-01
DOWNEY, Aaron	RW .	. 5	0	. 0	0	0	17	1996-97		HAY, Darrell	. D	96	8 :	18 26	4	- 58	2001-03
DRIES, Danny	LW	9	1	. 5	. 3	1	4	2011-12		HEDBERG, Johan	G	. 65	0	1 1	0	18	1997-98/
DRUKEN, Harold	C	11	. 2	9	11	5	4	2001-02									00-01/03-04
DUBOIS, Eric	D	80	8	17	25	-23	60	1996-97	Al con-	HEEREMA, Jeff	RW-	80		31 45	9	67	2004-05
DUBOIS, Jonathan	С	. 5	1	0	.1,	2	O	1998-99	4	HELLEBUYCK, Connor	G	88		1 1	0	. 0	2014-16
DUMONT, Louis	C	5	0	2	2	-3	. 0	1997-98		HELMER, Bryan	D	94	13	42 55	- 8	151 -	2001-03
DURAND, Chris	С	3	. 0	0	. 0	0	0	2007-08		HERPERGER, Chris	С	15	6	6 12	-8	12	2002-03
. DUTHIE, Ryan	C	. 4	0	0	0	-5	5	1996-97		HESHKA, Shaun 💎	D	211	14	48 . 62	36	98	2006-09
E	POS	GP	G	Α	PTS	+/-	PIM	Years	_	HILL, Jordan	. D.	120 -	1	15 16	-19	. 89	09-10/13-17
EAKINS, Dallas	D	64	1	7	8	0	68	2003-04	_	HODGSON, Cody	С	. 52	17	13 30	-12	14	2010-11
EBERLE, Derek	D	3	0	0	0.	1	. 0	1996-97		HOLDEN, Josh	C	68	16	17 . 33	-1 .	187	2001-02
EDLER, Alex	, D	51	• 5	55	27	. 9	. 28	2006-08	**	HOLLAND, Patrick	RW	21	Ó	5 5	-1	6	2014-15
EHRHARDT, Travis	D .	11	1	. 0	1	-3.	4	08-09/13-1	4	HOLLINGER, Terry	- D.	18	3 .	10 13	-1	4	1999-00
EIZENMAN, Oren	C	6	.0	0	0	-3	. 2	2008-09		HOLZAPFEL, Riley	. С	29	8 -	7 15	7	8	2011-12
ELDER, Brian	G	5	Ō	0	0	0	. 0	1997-98		HOWDEN, Quinton	LW			11 24	-1	10.	2016-17
ELLERBY, Keaton	D	41	3	13	16	-10	32	2014-15		HOWES, Scott	D -	5		0 0	-1 -	. 5	2008-09
ELLINGTON, Taylor	D	50	. 2	3:	- 5	-2	9 -	2008-10		HUNTER, J.J.	С.	48	11	5 16	-3	49	2006-07
ELLIOTT, Jason	G	43	O	. 0	0	. 0	8	1999-00	3.34	HUSKINS, Kent	D	65	5	11 . 16	-4	41	2004-05
ELLIS, Julien	G	11	D	ō	0	. 0	5	2006-09		HUTCHINSON, Michael	G	50		1 1	. 0	. 5	2013-14/17-18
ENGMAN, Gustav	D	-5	.0	1	1	. 2	4	2005-06		I	POS	GP	G 👶	A PTS	+/-	PIM	Years
ESCOBEDO, Sean	D	10	1	4	5	1	- 9	2015-16	100	INTRANUOVO, Ralph	LW	152	55 (66 121	. 15	138	1997-99
ESTRADA, Kevin	LW	9	1	1	. 2	5	9	2007-08		1 10 100	POS	GP	G	A PTS	+/-	PIM	Years
EVANS, Shawn	D .	17	5	3.	5	-8	4.	1996-97	3.00	JACKSON, Jim	D	7 .	0	0 0	2	0	2007-08
EZEKIEL, Norm	- RW	9	0	0	0	-3	. 53	2012-13		JAFFRAY, Jason	LW	493	158 2	44 402	61	397	04-09/10-15
F	POS	GP	Ğ	. Ă	PTS	+/-	PIM	Years		JENSEN, Chris	RW	16.	6	4 10	-4	23 .	.1996-97
FARKAS, Jeff	C	-39	11	. 14	25	-4	28	2002-03		JOHNSON, Craig	RW	35	3	2 5	5	95	1996-98
FEARNS, Kent	Ð	141	25	54	79	14	104	1996-99		JOKELA, Mikko	. D	- 110		17 25	-11	69	2002-04
FEDOROV, Fedor	C	116		30	65	-9	119	2001-04		JUTZI, Jon	D	6	0	00	-2	. 5	2015-16
FESTERLING, Brett	D	52	3	15	18	8	50	2011-12		<u>K</u>	POS	GP		A PTS		PIM	Years
FICHAUD, Eric	G	5	. 0	. 0	. 0	0	0	2001-02		KARIYA, Steve	LW			51 9Ò	-5	66	2001-03
FISTRIC, Mark	D	35	0.	8	8	12	26	2008-09		KASHIRSKY, Nikita	LW	16		1 3	-8	8	2009-10
FITZGERALD, Rusty	C	130		30	- 78	6	66	1999-01		KAUNISTO, Ray	- LW	1	0	0 0	-1	0,	2012-13
FITZGERALD, Zack	D	104		. 11	16	.7	367	2007-09		KAVANAGH, Pat	RW	206	51 . !	56 107	14	265	2001-04
FITZPATRICK, Chanse	. RW	6	0		0	Ö	12	2004-05		KEANE, Mike	RW	365 · •	36	78 114	6	244	2005-10
FLAHERTY, Wade	G	117	. 0	. 8	8	0	12	2004-07		KEEFE, Adam	RW	53	5 .	4 9	5	249	2005-07
FLICK, ROB	LW	5	1	. 0.	.1	. *-1	. 7	2016-17		KELLY, Matt	D.	10		1 1	. 1	.5	2005-08
FLOOD, Mark	• D.	75	- 12	34	46	1	35	2010-12/17-1	8	KELMAN, Scott	C	3	0	5 5	-1	5 3	2005-06
FORNEY, Michael	LW	. 3	0	. 0	0	1	. 0	2011-12	.0,	KENNEDY, Sheldon	RW	24		7 . 14	-7	14	1998-99
FORTUNUS, Maxime	D.	271	20	53	73	.29	146	2005-09	1.0	KESA, Dan	RW-	80	16	31 47	-10	48	1999-01
FOX, Jordan	. C :	5	0	1	. 1	-1	0	2008-09		KESLER, Ryan	C			35 68	18	134	2003-05
FRASER, Matt	LW	44	. 5	9.	14	-5	4	2015-16		KESSY, Kale	LW	17		1 1	-2	21	2016-18
FREDERICK, Joe	RW	. 45	. 50	13	33	12	- 55	1997-98		KICHTON, Brenden	D			11 141	-45	- 134	2013-17
FREDHEIM, Kris	D	108		9	12	5	91	2013-15		KIMBLE, Darin	RW	. 39	3	4 7	-9	115	1996-97
FREIBERGS, Ralfs	D	5	. 0	2	5	-1	. 5	2014-15		KING, Jason	LW	270	100	94 194	-10	117	02-06/11-13
FRONK, Jiri	- RW	34	. 6	5	8	1	8	2015-17		KIRZINGER, Matthew	С	2		1 1	1	0	2012-13
FUNK, Michael	D	19	1	6	7	-4	14	2009-10		KLINGBERG, Carl	LW			59 132	11	162	2011-15-
G G	POS	GP		Λ	PTS	+/-	PIM	Years		KOGER, Daniel	RW	3		0 0	0	0	2011-12
GAGNON, Aaron	. C	106		-33	58	-13	32	2011-13	-	KOLESAR, Mark	C	30		9 10	-2	. 29	1997-98
GAJIC, Milan	RW .	. 55	. 5	8	13	0	4	2006-08		KOLTSOV, Kirill	D .			39 49	-12	104	2003-05
GALVIN, Tom	D	30	0	8.	. 8	13	24	2009-10		KOMARNISKI, Zenith	D			28 48	-8	282	2001-04
GANZAK, Mitch	D	5.	0	1	1	-1	0	2007-08		KONTOS, Chris	LW			18 35	9.	12	1996-97
GAUTHIER, Danick	LW	5	1	. 0	.1	-1	. 5	2016-17		KOROLYUK, Alex	C			16 36	0	71	1996-97
GENDUR, Dan	RW	10	1	. 0	1	-4	2	2008-09		KOSMACHUK, Scott	RW			48 92	-50	150	2014-17
GENOWAY, Colby	RW	99	16	45	61	. 18	49	2006-08		KOSTALEK, Jan	D	149		14 23	-11	56	2015-18
	G	1	0	1	1	0	2	2005-06	3.0	KRAMER, Darren	LW			6 19	-50	274	2015-18
GHERSON, Robert GILHEN, Randy	C	101		56	51	-31	115	1996-98		KROG, Jason	C			56 86	25	30	2008-09
OTDARD DI I		- 10		• .		10		1007.00		KUBALIK, Tomas	RW	10		3. 3	3	10	2012-13
GLENNIE, Scott	. RW	18 45	7	. 13	50	-1U	34	2016-17.		KUIPER, Nick	- D	2		0 0	-1	5	2006-07
GODFREY, Josh	. RW	45	0	13	. O	4.	34 0	2016-17		KULDA, Arturs	D	63		14 20	18	.65	2011-12
GOEHRING, Karl	G	26	. 0	0	0	0	. 0	5008-08		KULEVICH, Jake	D	44		5 - 5	7	19	2016-18
GONEAU, Daniel	LW	26 58	10	14	24	0	. 5e	2008-09		KURTZ, Justin	, D			.01 137	-13	325	1998-03
GORDON, Andrew	RW	76	23	34		3	43	2013-14		L. J. J. L. J. J. L. J. J. L. J. J. J. L. J. J. J. J. L. J. J. L. J.	POS	GP :		A PTS		PIM	Years
GORDON, Rhett			23 14	23	57." 37	3 17	61	1998-99		LABELLE, Olivier	RW	6		2 2	0	11	2008-09
	RW	76 193		91		34	287	2004-07		LABRIE, Pierre-Cedric	LW			21 39	-21	256	2007-10
GOREN, Lee GOTOVETS, Kirill	RW .			12	171				3.	LACK, Eddie	G	53		5 5	0	4	2010-11
GOULET, Jason	. C	· 57	1	. 15	13	10	47	2017-18		LAFORGE, Marc 3	. D	7		0 0	-1	43	1997-98
	C	180		52	. 120	. 27	34			LAMMERS, John	.LW	11 .		0-1.0	-7		2009-10
GRABNER, Michael	C	102		43	. 120 71	6	34 105	2006-10 2004-06		LAMPL, Cody	D.	38		0 3 0	· -1	35	2013-14
GREEN, Josh GREEN, Luke	D ·	- 4		1	1	1	105	2016-17		LANDMESSER, Derek	D	11		0 0	-1	.4	1998-00
GREENOUGH, Nick	RW	2	. 0	. 0	0	. 0	5	5001-05		LATENDRESSE, Olivier	LW	3		0 0	-3	2	2009-10
GREGOIRE, Jason	LW	104		16	32	-4	19.	2011-13	100	LEBLANC, Derek	LW	-11		1 1	-1	5	2009-10
GRENIER, Martin	D	38	5	. 4	9	6	145	2003-04		LEEB, Brad	LW			15 32	-6	45	2001-02
- nenzen, war em		30			, °		210	2000 04								1.50	1 1 1 1 1 1 1 1 1 1 1 1 1 1 1 1 1 1 1

											1/4							3	18 July 19
	L Cont.	POS	GP	G	A.	PTS	+/-	PIM	Years		0	POS	GP	G.	<u> A</u>	PTS	+/-	PIM	Years
	LEGACE, Manny	G	42	. 0	0	0	0	6	1999-00		O'BRIEN, Zach	RW	1	0	. 0	0	0	0	2011-12
	LEHOUX, Jason LEMIEUX, Brendan	LW	117	33	32	65	-1 -5	17 306	2003-05		O'CONNOR, Ian O'DELL. Eric	LW	3 177	. 0 72	1 76	148	-1 20	122	2013-14 2011-15
	LEMIEUX, Francis	C	2	0	0	0.	0	0	2010-11		O'NEILL, Will	. D	206	23	84	107	-30	195	2011-15
	LEONOV, Dmitri	LW	· 57	6	. 8	14	-8	67	2000-01		OBERG, Evan	. D.	108	9.	28	37	-50	92 -	2009-11
	LINDGREN, Mats	LW	4	. 0	1	1.	-1	6	2002-03		OBSUT, Jaroslav	D	127	17	39	56	14	101	98-99/02-04
	LIPON, JC	RW	331	56	109	165	-16	618	2013-18		OLIVIER, Simon	. D	17	1	3	4	. 3	18	2000-01
	LODER, Jeff	C	- 7	. 0	2.	2	. 5	4	1996-97	14	OLKINUORA, Jussi	· - G	21	0.	1	. 1	0	4 .	2012-16
	LODGE, Jimmy	RW	114	11	14	25	-23 -4	46	2014-18		OLSEN, Ryan	C	181	17	16	33	-46	191	2014-17
	LOWRY, Adam LUCIUK, Andrew	C LW -	77	17	21	38	-4	55 0	12-14/15-16 2001-02		OLVECKY, Peter ORESKOVICH, Victor	LW-:	40	1 4	3	12	-2 -8	0 •38	2009-10 - 2010-11
	LUDWIG, Trevor	D	16	. 0	0	0	.0	· 18	2008-09		OUELLET, Maxime	G	- 16	Ö	. 0	D TC	. 0	0	2005-06
	LUNDEN, Josh	LW	65	14	15	- 29	1	60	2011-14		OUELLET, Michel	RW	46	13	27	40	12	30	2008-09
	LUTZ, Nathan	D	1	0	0	0	0	0	2005-06		Р	POS	GP	G	A	PTS	+/-	PIM	Years
	LYNCH, Kevin	C·	5	0	0	. 0	-1	2	2015-16		PAEK, Jim	· D	. 9	-0	5	5	1	12	1996-97
	LYSAK, Brett	С	4	0	0.	0	. 0	0	2005-06		PAINCHAUD, Chad	RW	. 2	0	0	0	-1	0	2009-10
	MACDONALD, Jason	POS RW	112	G	A 37	PTS	+/- -14	PIM 360	Years 1998-00		PANKEWICZ, Greg	RW RW	155 2	74 0	68 0	142	-7 0	468 0	1996-98 2014-15
	MACENAUER, Maxime	C	77	11	12	23	-31	59	2011-13		PANZARELLA, Andrew PARDY, Adam	D	3	70	. 0.	. O	-4	9	2013-14
	MACHACEK, Spencer	RW	118	29	46	75	-12	93 :	2011-13		PARENT, Rich	G	26	0	D	.0.	ď	4	1997-98
	MACHESNEY, Daren	G	21	0	0	. 0	. 0	. 2	2009-10		PARENT, Ryan	D	61	1	3	4	1	.72	2010-11/14-15
	MACINTYRE, Andy	LW	2	0	1	1	1	0	1999-00		PARROTT, Jeff	, D	197	4	34	. 38	20	173	1997-00
	MACINTYRE, Drew	G	87	. 1	5	3	0	10	2006-08		PARSONS, Don	RW	.2	.0	0	0	0	0	91998-99
	MACKINNON, Kyle	. C	118	18	48	66	50	54	2013-15		PASQUALE, Eddie	G	112	. 0	3	3	0 -	39	2011-14
	MACLEAN, Brandon	LW	40	.0	12	. 2	-12	10	2014-15		PAVELEC, Ondrej	G LW	18	0	0	0	, O -1	2	2016-17
	MACLEAN, John MACLISE, Cam	RW	32 67	.7	. 6 15	18 13	-12 3	28 24	2000-01 2017-18		PAYETTE, Andre PEARCE, Elgin	LW	8 10	0	0	3	-1 6	67 6	2002-03 2016-18
	MACQUEEN, Jamie	- LW	5	0	1	13	. 5	5	2013-14		PECKER, Corv	RW.	12	1	1	2.	-2	8	2004-05
	MACWILLIAM, Andrew	D	72	1	14	15	17	86	2015-16		PELUSO, Anthony	RW	55	.0	5	5	5	6 ,	2016-17
	MAJIC, Xavier	С	1	. 0	0	. 0	0	0	1998-99		PERRAULT, Joel	С.	37	5	18	23	5	43	2010-11
	MANNINO, Peter	G .	10	. 0	. 0	0	0	4	2011-12		PERRAULT, Kelly	. 0	. 17	0	0	. 0	4	53	1998-99
	MARTENS, Andrew	D	11	0	5	5	-1	6 .	2008-09		PETAN, Nic	C	108	28	61	89	1	54	2015-18
	MARTIN, Craig	RW.	30	4	3	7	4	505	1997-98		PETERS, Andrew	LW.	2	0	0	0	-1 -2	4	2010-11
	MARTO, Jake MARTYNYUK, Denis	LW	14 23	0 1	3	3	5	2 4.	2011-13 2001-03		PETIOT, Richard PETRUIC, Neil	D D	24 13	1	2	3	1	8 .	2012-13
	MASON, Steve	G	1	Ō	. 0	. 0	0	0	2017-18		PETTINGER, Matt	· FM	56	17	16	33	-5	. 31	2008-10
	MAXWELL, Ben	C	117	19	46	65	-24	87	2011-13		PHILLIPS, Jamie	G	27	0	. 0	0	. 0	17	2016-18
	MAXWELL, Tommy	RW	146	. 7	13	20	-25	398	2008-12		PHINNEY, Colton	G	1.1	0	. 0	0	0	0	2017-18
	MAY, Scott	C · .	6	0	. 2	2	0	0 .	2007-08		PITTON, Jason	LW	1	0	0	.0	-1	2.	2010-11
	MCARDLE, Kenndal	LW	35.	- 7	5	. 12	5	64	2011-12		PLESKACH, Adam	RW	1	0	0	0	0	5.	2016-17
	MCCAMBRIDGE, Keith	. D	3.	0 24	1 - 47	1 1	-2	4	1999-00		PODOLLAN, Jason	RW	16	5	. 9	7	-1 -2	10 4	2000-01
	MCCRORY, Scott MCCUE, Matt	C LW	. 82 10	1.	- 0	.71	-1 -1	30 24	1996-97 2009-10	- 0	POOLMAN, Tucker POPE, Matt	D RW	17 48	1 5	8	10 13	-ll	29	2017-18 2008-10
	MCCUTCHEON, Mark	C	12	. 0	Ö	0	-6	13	2009-10		POSTMA, Paul	D	94	. 55	49	71	-55	54	11-14/15-16
	MCGINNIS, Ryan	D	. 27	1	2	. 3	6	18	2009-11		PROKOPEC, Mike	RW	68	53	.21	. 44	1	100.	1999-00
	MCIVER, Nathan	D	244	-6	17	53	23	570	2005-10		PRONGER, Sean	C	164	38	41	79	4	174	99-01/03-04
	MCQUAT, Jason	RW	5	0	٠0	0	0	0	1996-97		PRUDDEN, Josh	C	7	1	0	1	1	0	2007-08
è	McVICAR, Rob	G	. 17	0	~ 1	1	. 0	2	2003-06		PUNCHARD, Brett	. C.,	. 41	. 8	14	55	-1	31	1997-98
	MEECH, Derek	D	52	. 3	55	. 25	-11	38	2011-13		PURDIE, Brad	C	81	29	: 43	72	9	73	1997-98
	MELANSON, Mathieu	RW .	8 324	· 1	0 42	1 54	-5	204	2007-08		RAFFL, Thomas	POS LW	GP 31	G 5	, A 5	PTS 10	+/-	PIM *	Years 2015-16
	MELCHIORI, Julian MEURS, Garrett	RW.	3	10	-40	-0	1	0	2017-18		RAHIMI, Daniel	RW	100	4	7	11	12	86	2006-09
	MICHAUD, Alfie	G	32	0	.1	1	Ô	7	2001-02		RALLO, Greg	C	68	. 8	- 10	. 18	-5	19 .	2007-09
	MILLER, Aren.	G.	1	Ö	0	0	0	. 0	2000-01		RAMSEY, Travis	D	305	9	49	58	10	281	2007-13
	MINARD, Mike	G	. 1	. 0	0	0	0	0	2002-03		RANKIN, Evan	· F	-4	.1	. 0	1.	1.	4	2009-10
	MOJZIS, Tomas	D	180	17	49	66	-10	-164	2003-06		RAYMOND, Mason	· F	31	9	12	21	6	12	2006-08
	MONGEAU, Michel	C	43	. 12	. 55	34	7	24	1997-98		READY, Ryan	LW	204	54	76	130	-15	180	2001-04
	MONTGOMERY, Jim MOORE, Barrie	C LW	67 2	18 0	28	46	11	1111	1999-00		REDMOND, Zach REID, Brandon	C	150 259	22 70	53 111	75 181	24 -6	93 63	2011-14 01-04/06-07
	MOORE, Barrie	- LW	5	0	. 0	0	. U	0	2016-17		REID, Brodie	RW	1		0	101	-5	0.	2014-15
	MOORE, Dean	F	3	0	0	0	Ō	. 7	1996-97		REMPEL, Nathan	RW	12	.0	1	1 .	-4	19	2000-01
	MORAN, Brad	C	143	47	103	150	26	96	2006-08		REZANSOFF, Jessie	RW	1	0	0.	. 0	0	0	1999-00
	MORIN, Stephane	C	12	3	6	9	-4	. 4	1996-97		RICCIARDI, Jeff	D	81	3	55	25	-4	271	1996-97
	MORRIS, Keith	LW	4	0	. 5	5	-1	0 .	1996-97		RICHARDSON, Bruce	C	51.	8	9	17	7.	131	2000-01
	MORRISON, Justin	RW	231	49	43 20	92	-6	110	2001-05		RICHTER, Barry	D C	19	5 · 2	. 4	9 4 :	1	· 6	1999-00 1997-98
	MORRISSEY, Josh	D LW	65	3	50	. 23	-8 -4	49 6	13-14/15-16 2000-01		RIDLEY, Mike RIENDEAU, Vincent	G	41	0	0	0	0	5	1997-98
	MORROW, Scott MOSCEVSKY, Yuri	LW	8 12	. 0	0	. 0	-4	76	2005-06		RILEY, Blair	RW	141	15	24	39	4	249	2013-15
	MOSS, Tyler	G	74	.0	3	3	0	29	2002-04		ROBINSON, Buddy	- RW	74	25	28	53	17	64	2017-18
	MOUILLIERAT, Kael	LW	110	31	64	95	-3	80 .	2012-14		ROCHON, Patrick	D	1	D.,	1	1	1	. 0	1999-00
	MUELLER, Brian	D	6	1	2 1	2	0	2	1996-97		RODGERS, Marc	RW	34	. 8	10	18	-7	77	1999-00
	MURPHY, Darcy	LW	8	. 1	1	. 5	-3	4	2016-17		ROGERS, Kyle	RW	2	0	0	0	0	.0	2011-12
	MURRAY, Garth	C	117	9	15	24	-10	505	2010-12		ROMANIUK, Russ	LW	51 7	14 . 6	14 1	28 7	-1 -1	51 15	1996-98
	MURRAY, Marty N	. C POS	59 • GP	10 G	20 A	.30 PTS	1 +/-	26 PIM	2009-10 Years		ROME, Aaron ROME, Reagan	D	7	. 0	1	1	-3	5	2009-10 2006-07
	NEAL, James	LW	5	4	1 .	5 5	4	5	2008-09		ROSA, Marco	. C	162	41	75	116	12	64	2009-12
	NEGRIN, John	D	. 14	Ö	3	3	æ	6	2011-12	1.5	ROSATI, Mike	G	8 .	0	1	1	. 0	0	1998-99
	NESBITT, Derek	RW	5	0	4	4.	2	. 0	2008-09		ROSLOVIC, Jack	C	97	28	55	83	-1	30	2016-18
	NIELSEN, Chris	C	105	. 7	. 17	- 24	1	. 34	2002-04		ROY, Jimmy	LW ,	603	101	111	212	32	1434	1997-06
	NIKU, Sami	D	76	16	38	54	. 17	30	2017-18		ROY, Martin	-D	55	0	1	. 1	-3	48	1996-97
	NOGIER, Nelson NOLAN, Brandon	LW	73 114	. 2 14	12	14 40	-4 3	39 44	2016-18		RUARK, Mike RULLIER, Joe	D	280 24	11 2	•: 28 6	39	-7 1	838 62	1997-01 2006-07
	NORRIE, Jason	RW	7	14	. 26	0	-1	22	2001-02	30	RYAN, Prestin	. D	122	. 16	58	44	-7	188	2005-07
	NYCHOLAT, Lawrence	D	40	- 5	4 20	25	-4	53	2008-10		RYPIEN, Rick	C	116	16	23	39	-23	252	04-08/10-11
	9.0 g W.								198		S	POS		G	A	PTS	+/-	PIM	Years



	SABOURIN, Dany	G.	5 .	0 .	.0	0	0	0	2006-07
	SALAJKO, Jeff	G	15	0 .	0	0	0	. 2	1999-02
	S Cont.	POS	GP	G	Α	PTS	+/-	PIM	Years
	SALCIDO, Brian	D.	. 68	8	10	18	-11	50	2009-10
	SALO, Sami	D	3	2	0	.2	-5	. 5.	2010-11
	SAMSON, Jerome	RW	68	27	59	56	6	49	2013-14
	SANFORD, Curtis	G	16	0	1	1.	0	. 0	2008-09
	SANTALA, Tommi	LW .	6	0.	3	.3	0.	8	2006-07
	SAPONARI, Vinny	RW ,	7	1	1	. 5	0,	0	2012-13
	SARNO, Peter	C	103	21	75	96	3	59	2003-05
	SAUVE, Yann	D	43	4 35	11 26	15	5.5	24	2010-11/14-15
	SAVAGE, Andre	C RW-:	76 134		33	61	14 -12	115	2001-02
	SAWADA, Raymond	D	71	20 6	26	53 32	25	133 27	2008-09/11-13
	SCHILLING, Cameron SCHNEIDER, Andy	LW	79	14	37	. 71	-13	142	2017-18 1996-97
	SCHNEIDER, Cory	G	136	0	3.	. 11	.19	4	2007-10
	SCHNEIDER, Mathieu	Π.	. 8	3	5	5	-5	8.	2009-10
	SCHNEIDER, Mathieu	Ē	47	٠. 5	5	4	-5	9	2010-11
	SCHROEDER, Jordan	C	72	14	53	37	-8	10	2009-11
	SCHNELL, Ryan	IW	61	1	0.		-3	177	2012-14
	SCHULZ, David	n	1	Û	П	n	n	2	2007-08
	SCHULTZ, Jesse	RW	219	64	67	131	-4	133	2003-07
	SCISSONS, Jeff	C	7	. 0	0	. 0	-1	2 .	2001-02
	SEABROOK, Keith	D	15	- 1	2	3	-2	8	2010-11
	SECORD, Brian	·. C	26	. 5	6	8	-6	54	1997-98
	SEHER, Kurt	D	3	0 -	.1	1	-3.	. 5	1996-97
	SELMSER, Sean	LW	- 4	.0	5	2	-5	. 12	1996-97
	SEROV, Vlad	RW	51	11	9.	. 50	14	16	1999-00
	SERVILLE, Brennan	D	15	0 -	0	0	-6	10	2015-16
	SEXTON, Dan	RW	13	√ 5	7-	- 12	7	2	2009-10
	SGARBOSSA, Mike	C .	68	16	24	40	. 8	88	2017-18
	SHANNON, Ryan	C	13	1	7	8	7 ·	10	2007-08
	SHAPLEY, Larry	RW	18	.0	0	0	-1	83	1999-00
	SHARROW, Jimmy	D	. 62	6 .	55	28	5	.30	2007-09
	SHIROKOV, Sergei	RW	152	. 44	59	103	6	83	2009-11
	SHMYR, Jason	LW.	61 44	1	1.	5	0	229	98-99/02-03
	SHULMISTRA, Richard	. G IW	6	0	5	5	1	2 .	1998-99
	SIDES, Joey SIMEK, Juraj	RW	.66	7	10	- 17	-4	30	2012-13
	SKINNER, Brett	n n	65	4	51	25	-4 -2	33:	2005-06
	SKUDRA, Peter	G	1	0 .	.0	· . 0	-0	0	2002-03
	SLATTENGREN, Aaron	1W	5	n	n	U.	-1	n	2007-08
	SLOAN, Tyler	-D	4	. 0	n	U .	-5	n ·	2005-06
	SMITH, Darryl	C	i	n.	n	n.	-1	n .	2009-10
	SMITH, Jeff	LW	1	. 0	0	. 0	0	.15	2005-06
	SMITH, Nathan	С	293	44.	-58	102	-37	301	2002-07
	SMITH, Tim	Ċ	33	4	0	. 4	-1	-6	2002-05
	SOARES, Josh	F *	15.	1 .	6	7	0 -	10	2008-09
	SOL, Cody	D	27	1	3	4	: 10 .	63	2012-14
	SOUTHERN, Dirk	·*C.	17	3 -	1	4	0	12	2008-09
١	SOUTHORN, Jordon	D.	. 5	0 .	0	- 0	0	2	2015-16
	SPACEK, Michael	C, ·	. 74	17	55	39	7	32	2016-18
	SPENCER, Tim	- LW *	4	0	0	. 0	· -5	2	2008-09
	SPRING, Corey	RW	-8	. 2 .	2	. 4	-1	8	1999-00
	ST. CROIX, Chris	. 0	. 28	1	1	5 .	-5	55	02-04/08-09
	STASTNY, Yan	C	16	2	4	6	-6	18	2009-10
	STAUBER, Robb	G	5	0	0	0	0	. 0	1998-99
	STEVENS, Mike	. LW	55	8	4	. 15	-5	54	1996-97
	STEWART, Michael	D .	222	16 14	40	56	-13	425 140	1998-00
	STOYKEWYCH, Peter STRACHAN, Wayne	C	25	3	41 10	55 13	27 -4	24	2014-18 1996-97
	STRALHAN, Wayne STRAIT, Brian	. n	. 58	2	12	14	-4 -4	36	2016-17
	JIIIAII, DIIdii	В.	. 00	- E	TC	14	-4	. 00	cornin

SUESS, C.J.									
SUTTER, Brody	CHECK OF	1147		3.3	,	'n	_		001710
SCONT. POS GP G A PTS F PTM Years									
SUTTON, Ken									
SWANDON, Kevin 6 1 0 0 0 0 0 0 0 00102 SWEATT, Bill UW 80 19 27 46 9 28 2010-11 SWEATT, Lee D 41 5 9 14 15 18 2010-11 T POS 6P 6 A PTS +/- PIM Years TAMBELLINI, Jeff 1W 7 5 2 2 7 9 -1 13 2010-17 TALLAIRE, Segan RW 74 21 22 29 5 0 -15 67 1996-97 TAMBELLINI, Jeff 1W 7 5 2 2 7 9 -1 13 2010-11 TARNEV, Briandon LW 23 2 7 9 -1 13 2010-11 TARNEV, Briandon LW 23 2 7 9 -1 13 2010-11 TARNEV, Briandon LW 23 2 7 9 -1 13 2010-11 TARRIE, Jamie RW 1 0 0 0 0 0 0 0 2006-07 TARRIE, Jamie RW 1 0 0 0 0 0 0 0 2006-07 TARRIE, Jamie RW 1 1 0 0 0 0 0 0 0 2006-07 TELEGIN, Ivan LW 34 3 7 10 1 8 2012-13 TEZHOV, Alexei D 28 5 6 11 4 16 2001-02 TELEGIN, Travis D 25 0 8 8 15 158 1998-00 TELEGIN, New LW 28 1 4 16 2001-02 THOMMS, Scott RW 126 66 68 43 109 17 61 97-99/00-01 THOMEINSON, Dave LW 28 1 4 4 5 4 22 1997-89 THOMPSON, Scott D 1 0 0 0 0 0 0 1997-98 TOLEWS, Krister 6 0 0 0 0 0 0 0 2007-08 TOLEWS, Krister 6 0 0 0 0 0 0 0 0 2007-08 TOLEWS, Krister B 0 58 0 5 5 -12 95 1996-98 TOLEWS, Krister B 0 5 8 0 5 5 -12 95 1996-98 TOLEWS, Krister RW 1 0 0 0 0 1 0 2000-01 TROPPER, Marc RW 1 0 0 0 0 1 0 2000-01 TROPPER, Marc RW 1 0 0 0 0 1 0 2000-01 TROPPER, Marc RW 1 0 0 0 0 1 0 2000-01 TROPPER, Marc RW 1 0 0 0 0 1 0 2000-01 TROPPER, Marc RW 1 1 0 0 0 0 1 0 2000-01 TROPPER, Marc RW 1 1 0 0 0 0 1 0 2000-01 TROPPER, Marc RW 1 1 0 0 0 0 1 0 2000-01 TROPPER, Marc RW 1 1 0 0 0 0 1 0 2000-01 TROPPER, Marc RW 1 1 0 0 0 0 1 0 2000-01 TROPPER, Marc RW 1 1 0 0 0 0 1 0 2000-01 TROPPER, Marc RW 1 1 0 0 0 0 1 0 2000-01 TROPPER, Marc RW 1 1 0 0 0 0 1 0 2000-01 TROPPER, Marc RW 1 1 0 0 0 0 1 0 2000-01 TROPPER, Marc RW 1 1 0 0 0 0 1 0 2000-01 TROPPER, Marc RW 1 1 0 0 0 0 1 0 2000-01 TROPPER, Marc RW 1 1 0 0 0 0 1 0 2000-01 TROPPER, Marc RW 1 1 0 0 0 0 1 0 2000-01 TROPPER, Marc RW 1 1 0 0 0 0 1 0 2000-01 TROPPER, Marc RW 1 1 0 0 0 0 1 0 2000-01 TROPPER, Marc RW 1 1 0 0 0 0 0 0 0 2000-01 TROPPER, Marc RW 1 1 0 0 0 0 0 0 0 0 0 000-01 TROPPER, Marc RW 1 1 0 0 0 0 0 0 0 0 0 000-01 TROPPER, Marc RW 1 1 0 0 0 0 0 0 0 0 0 0 000-01 TROPPER, Marc RW 1 1 0 0 0 0 0 0 0 0 0 0 0 0									
SWEATT, Bill									
SWEATT, Lee									
POS 6P 6 A PTS +/- PIM									
TALLERE, Segn	SWEATT, Lee								2010-11
TAMBELLINI, Jeff	<u> </u>		GP						
TANEN, Brandon	TALLAIRE, Sean								1996-97
TANELY, Chris	TAMBELLINI, Jeff								2010-11
TARDIF, Jamie	TANEV, Brandon	LW -	23	. 2	. 7	.9	-1	13	2016-17
TARDIE, Patrice	TANEV, Chris	D	39	1.	. 8	9	5	16	2010-11
TELEGIN, Ivan LW 34 3 7 10 1 8 2012-13	TARDIF, Jamie	RW	-1	0.	0	. 0	0	0	2006-07
TELEGIN, Ivan LW 34 3 7 10 1 8 2012-13	TARDIF, Patrice	С	113	33 -	53	86	15	158	1998-00
IEZHOW, Alexei		· IW	34	3		10	1	8	2012-13
THEISEN Travis D		П	28				-4	16	
THOMAS, Scott									
THOMINSON, Dave									
THOMPSON, Scott 0 1 0 0 0 0 0 0 1997-88 TOEWS, Krister 6 0 0 0 0 0 0 0 2007-08 TOEWS, Krister 6 0 0 0 0 0 0 0 2007-08 TOEWS, Krister 6 0 0 0 0 0 0 0 2007-08 TOUSIGNANT, Mathieu C 5 0 1 1 1 1 17 2012-13 TREMBLAY, Yannick D 45 12 21 33 5 40 2006-07 TREMBLAY, Yannick D 45 12 21 33 5 40 2006-07 TREMBLAY, Yannick C 2 0 0 0 0 1 0 2001-01 TROPPER, Marc RW 1 0 0 0 -1 0 2001-01 TROPPER, Marc RW 1 0 0 0 -1 0 2001-01 USTASKI, Matt U 1 0 0 0 1 0 2011-18 VEXTASKI, Matt U 1 0 0 0 1 0 2011-18 VARIAMOU, Sergel LW 12 4 2 6 3 10 2003-04 VEXTASKI, Herbert RW 100 22 43 65 2 40 2001-03 VEXTASKI, Ferbert RW 100 22 43 65 2 40 2001-03 VEXTASKI, Ferbert RW 100 22 43 65 2 40 2001-03 VEXTASKI, Ferbert RW 100 22 43 65 2 40 2001-03 VEXTASKI, Ferbert RW 100 22 43 65 2 40 2001-03 VEXTASKI, Ferbert RW 100 22 43 65 2 40 2001-03 VEXTASKI, Ferbert RW 100 22 43 65 2 40 2001-03 VEXTASKI, Ferbert RW 100 22 43 65 2 40 2001-03 VEXTASKI, Ferbert RW 100 22 43 65 2 40 2001-03 VEXTASKI, Ferbert RW 100 22 43 65 2 40 2001-03 VEXTASKI, Ferbert RW 101 23 27 -3 102 1999-00 VEXTASKI, Ferbert RW 101 23 27 -3 102 1999-00 VEXTASKI, Ferbert RW 101 23 27 -3 102 1999-00 VEXTASKI, Ferbert RW 101 24 2 13 27 -3 102 1999-00 VEXTASKI, Ferbert RW 101 25 2 1999-00 VEXTASKI, Ferbert RW 102 20 11 13 4 6 10 2007-08 VEXTASKI, Ferbert RW 22 11 13 4 6 2009-11 WARRINER, Flood LW 30 7 13 20 -6 32 2001-02 WAUGH, Geoff U 31 0 1 1 -2 2 1999-00 WAUGH, Geoff U 31 0 1 1 -5 11 1996-97 WELLER, Shayne LW 11 22 2 4 2 2 2012-13 WELLYCKIA, Brett RW 8 1 1 2 2 -1 2 2 2017-18 WHITMORE, Derek LW 7 1 3 4 2 2 2 2012-13 WELLYCKIA, Brett RW 8 1 1 2 2 1 2 2017-18 WHITMORE, Forbic LW 7 1 3 4 2 2 2 0 1997-98 WILSON, Tyeor 0 3 0 0 0 0 0 0 0 0 2007-18 WOLLSON, Tyeor 0 3 0 0 0 0 0 0 0 0 000-01 VEXTASKI, Brett RW 8 1 1 1 2 2 1 2 2017-18 WOLLSON, Tyeor 0 3 0 0 0 0 0 0 0 0 0 000-01 VEXTASKI, Brett RW 8 1 1 1 2 2 1 2 2017-18 WOLLSON, Tyeor 0 3 0 0 0 0 0 0 0 0 0 000-01 VEXTASKI, Brett RW 8 1 1 1 2 2 1 2 2007-01 VEXTASKI, BRETT RW 9 0 0 0 0 0 0 0 0 0 0 000-01 VEX									
TOEWS, Krister									
TOK, Chris									
TOUSIGNANT, Mathieu C 5 0 0 1 1 -1 17 2012-13 TREMBLAY, Hunter LW 17 1 5 6 5 12 2012-13 TREMBLAY, Hunter LW 17 1 5 6 5 12 2012-13 TREMBLAY, Hunter LW 17 1 5 6 5 12 2012-13 TREMBLAY, Hunter LW 17 1 5 6 5 12 2012-13 TREMBLAY, Hunter LW 1 0 0 0 -1 0 2000-01 TROOPER, Marc RW 1 0 0 0 0 -1 0 2000-01 TROOPER, Marc RW 1 0 0 0 0 -1 0 2001-18 V POS GP G A PTS +/- PIM Years USTASKI, Matt LW 1 0 0 0 0 -1 0 2017-18 VARLAMOV, Sergel LW 12 4 2 6 3 10 2003-04 VARLAMOV, Sergel LW 12 4 2 6 3 10 2003-04 VARLAMOV, Sergel LW 12 4 2 6 3 10 2003-04 VEILLEUX, Eric C 73 14 13 27 -3 102 1939-00 VUGHATTI, Aaron F 61 3 10 13 6 91 2009-10 VUDARTH, Marc RW 3 0 0 0 1 0 2007-08 VUGLEATH, Aaron F 61 3 10 13 6 91 2009-11 VUDARENV, Rene D 182 7 29 36 3 77 2001-04 WALKER, Ben RW 52 2 5 7 -19 24 2014-16 WALKER, Ben RW 52 2 5 7 -19 2 2 2010-11 WELWENAN, Tyler G 29 0 0 0 0 0 2 2 2010-11 WELWENAN, Tyler G 29 0 0 0 0 0 2 2 2010-11 WELWENAN, Tyler G 29 0 0 0 0 0 0 0 0 0 0 00-10 WALKER, Ben W 4 0 1 1 5 5 11 1996-97 WHILTEN, Shayen LW 111 22 2 1 2 2017-18 WHITMORE, Derek LW 7 1 3 4 2 2 2 2012-13 WHITMORE, Berek LW 7 1 3 4 2 2 2 2012-13 WHITMORE, Berek LW 7 1 3 4 2 2 2 2012-13 WHITMORE, Berek LW 7 1 3 4 2 2 2 2012-13 WHILTEN, Shayen LW 111 22 2 0 2 3 0 1998-99 WOOLO, Dustin D 62 4 12 16 -1 36 2006-07 WOOLO, Stove D 33 5 11 16 2									
TREMBLAY, Hunter									
TREMBLAY, Vannick									
TROPER, Marc TROTTER, Brock C C C C C C C C C C C C C C C C C C									
TROTTER, Brock									
Name	TROPPER, Marc	. RW							2000-01
USTASKI, Matt	TROTTER, Brock								2011-12
POS 6P 6 A PTS +/- PIM									
VARILAMOV, Sergel LW 12 4 2 6 3 10 2003-04									2017-18
WASILIEVS, Herbert RW 100 22 43 65 -2 40 2001-03	. <u>V</u>								
VEILLEUX, Eric C 73 14 13 27 3 102 1999-00 VIDENTIT, Mike RW 3 0 0 0 1 0 2007-08 VIDENTIT, Aaron F 61 3 10 13 -6 91 2009-11 VIDARTH, Aaron F 61 3 10 13 -6 91 2009-11 VIDARTH, Rore D 182 7 29 36 -3 77 2001-04 W POS 6P 6 A PTS +/- PIM Vears WALKER, Ben RW 52 2 5 7 -19 24 2014-16 WALKER, Ben RW 52 2 5 7 -19 24 2014-16 WALKER, Ben RW 52 2 5 7 -19 24 2014-16 WALKER, Ben RW 42 2 11 13 4 6 2009-11 WARRINER, Todd LW 30 7 13 20 -6 32 2001-02 WAUGH, Geoff D 31 0 1 1 0 45 2009-11 WEIMAN, Tyler G 29 0 0 0 0 2 2 2010-11 WEIMAN, Tyler G 29 0 0 0 0 0 2 2 2010-11 WEIMARRINER, Rob WEILER, Shawn LW 111 22 25 47 6 78 2010-13 WELVCHKA, Brett RW 8 1 1 2 2 -1 2 2017-18 WHITMORE, Derek LW 7 1 3 4 -2 2 2012-13 WHITMORE, Berk LW 7 1 3 4 -2 2 2012-13 WILLIAMS, Jack LW 4 1 1 2 2 0 1 1996-97 WILSON, Carey C 7 0 4 4 8 2 1996-97 WILSON, Carey C 7 0 4 4 8 2 1996-97 WILSON, Steve D 83 5 11 16 2 83 1996-89 WOOD, Dustin D 62 4 12 16 -1 36 2006-07 WOODS, Justin D 23 1 6 7 2 12 2007-08 VEILD, UNINES, Chris C 11 2 0 2 3 0 2007-09 VEILD, UNINES, Chris C 11 2 0 2 1 2 2007-09 VEILD, UNINES, Chris C 11 2 0 2 1 2 2007-09 VEILD, UNINES, Chris C 11 2 0 2 1 2 2007-09 VEILD, UNINES, Chris C 11 2 0 2 1 2 2007-09 VEILD, UNINES, Chris C 11 2 0 2 3 0 0 90-0 0 00 00 00 00 00 00 00 00 00 00 00 0	VADLAMOV Cores	LIMI							
VIGITANTE, Mike	VARLAIVIUV, Sergei	LVV	15	4 -	. 5	Б	-3	10	2003-04
VODARENY Rene			100	22 .		65	2		
WALKER, Ben	VASILJEVS, Herbert	RW	100	22 .	.43	65	2	40	2001-03
WALKER, Ben	VASILJEVS, Herbert VEILLEUX, Eric	RW C	100 73	22 14	43 13	65 27	· -2 -3	40 102	2001-03 1999-00
WALKER, Ben	VASILJEVS, Herbert VEILLEUX, Eric VIGILANTE, Mike	RW C RW	100 73 3	22 14 0	43 13 0	65 27 0	-2 -3 1	40 102 0	2001-03 1999-00 2007-08
WALKER, Ben	VASILJEVS, Herbert VEILLEUX, Eric VIGILANTE, Mike VOLPATTI, Aaron	RW C RW F	100 73 3 61	22 14 0 3	43 13 0 10	65 27 0 13	-2 -3 1 -6	40 102 0 91	2001-03 1999-00 2007-08 2009-11
WALSKY, Eric RW 42 2 111 13 4 6 2008-10 WARRINER, Todd LW 30 7 13 20 -6 32 2001-02 WARRINER, Todd LW 30 7 13 20 -6 32 2001-02 WARRINER, Todd LW 30 7 13 20 -6 32 2001-02 WELDGARTNER, BOTTO LW 31 0 1 1 0 45 2009-11 WELDGARTNER, BOTTO LW 4 0 1 1 5 11 1996-97 WELLER, Shawm LW 111 22 25 47 6 78 2010-13 WELVCHKA, Brett RW 8 1 1 2 -1 2 2017-18 WIELVCHKA, Brett RW 8 1 1 2 -1 2 2017-18 WIELDE, Shayne LW 12 0 4 4 0 2 2011-12 WILLIAMS, Jack LW 4 1 1 2 2 0 1997-98 WILLSON, Eroev C 7 0 4 4 8 2 1996-97 WILSON, Tyson D 3 0 0 0 3 0 2015-16 WILSON, Steve D 83 5 11 16 -2 83 1996-98 WILSON, Steve D 83 5 11 16 -2 83 1996-98 WILSON, Steve D 83 5 11 16 -2 83 1996-98 WOODDS, Justin D 1 0 0 0 0 0 2017-18 WREGGET, Ken G 30 0 0 0 0 0 2017-18 WREGGET, Ken G 30 0 0 0 0 0 0 2017-18 WREGGET, Ken G 30 0 0 0 0 0 0 2017-18 WREGGET, Ken G 30 1 1 1 -2 0 2000-01 Y PUS GP G A PTS +/- PIM Years VOUNG, B.J. RW 33 8 7 15 0 47 2000-01 Z POS GP G A PTS -/- PIM Years	VASILJEVS, Herbert VEILLEUX, Eric VIGILANTE, Mike VOLPATTI, Aaron VYDARENY, Rene	RW C RW F D	100 73 3 61 182	22 14 0 3 7	43 13 0 10 29	65 27 0 13 36	-2 -3 1 -6 -3	40 102 0 91 77	2001-03 1999-00 2007-08 2009-11 2001-04
WARRINER, Todd	VASILJEVS, Herbert VEILLEUX, Eric VIGILANTE, Mike VOLPATTI, Aaron VYDARENY, Rene W	RW C RW F D POS	100 73 3 61 182 GP	22 14 0 3 7 G	43 13 0 10 29 A	65 27 0 13 36 PTS	-2 -3 1 -6 -3 +/-	40 102 0 91 77 PIM	2001-03 1999-00 2007-08 2009-11 2001-04 Years
WELMAN, Tyler WELMAN, Tyle	VASILJEVS, Herbert VEILLEUX, Eric VIGILANTE, Mike VOLPATTI, Aaron VYDARENY, Rene W WALKER, Ben	RW C RW F D POS	100 73 3 61 182 GP 52	22 14 0 3 7 G	43 13 0 10 29 A 5	65 27 0 13 36 PTS 7	-2 -3 1 -6 -3 +/-	40 102 0 91 77 PIM 24	2001-03 1999-00 2007-08 2009-11 2001-04 Years 2014-16
WAUGH, Geoff D 31 0 1 1 1 0 45 2009-11 WEIMAN, Tyler G 29 0 0 0 0 0 2 2010-11 WEIMAN, Tyler G 29 0 0 0 0 0 2 2010-11 WEIMAN, Tyler H 20 0 1 1 5 11 1996-97 WEILER, Shawn LW 111 22 25 47 6 78 2010-13 WEIVCHKA, Brett RW 8 1 1 2 2 1 2 2 2017-18 WILLIAMS, Jack LW 7 1 3 4 2 2 2 2012-13 WIESE, Shayne LW 12 0 4 4 4 0 2 2 2011-12 WILLIAMS, Jack LW 4 1 1 2 2 2 0 1997-98 WILLIAMS, Jack LW 4 1 1 2 2 2 0 1997-99 WILSON, Carey C 7 0 4 4 8 2 1996-97 WILSON, Carey C 7 0 4 4 8 2 1996-97 WILSON, Tyson D 3 0 0 0 0 3 0 2015-16 WILLIAMS, Tyler D 3 5 11 16 2 83 1996-98 WINNES, Dhris C 11 2 0 2 3 0 1998-99 WOOD, Steve D 83 5 11 16 -2 83 1996-98 WINNES, Chris C 11 2 0 2 3 0 1998-99 WOOD, Stevin D 62 4 12 16 -1 36 2006-07 WOODS, Justin D 62 4 12 16 -1 36 2006-07 WOODS, Justin D 62 4 12 16 -1 36 2006-07 WOODS, Justin D 62 4 12 16 -1 36 2006-07 WOODS, Justin D 62 4 12 16 -1 36 2006-07 WREGGET, Ken G 30 0 0 0 0 0 0 0 2017-18 WREGGET, Ken G 30 0 0 0 0 0 0 0 2017-18 WREGGET, Ken G 30 0 0 0 0 0 0 0 0 0 0 0 0 0 0 0 0 0	VASILJEVS, Herbert VEILLEUX, Eric VIGILANTE, Mike VOLPATTI, Aaron VYDARENY, Rene W WALKER, Ben WALLACE, Buddy	RW C RW F D POS RW	100 73 3 61 182 GP 52 8	22 14 0 3 7 G 2	43 13 0 10 29 A 5	65 27 0 13 36 PTS 7	-2 -3 1 -6 -3 +/- -19 -2	40 102 0 91 77 PIM 24 2	2001-03 1999-00 2007-08 2009-11 2001-04 Years 2014-16 1999-00
WELMAN, Tyler	VASILJEVS, Herbert VEILLEUX, Eric VIGILANTE, Mike VOLPATTI, Aaron VYDARENY, Rene W WALKER, Ben WALLACE, Buddy WALSKY, Eric	RW C RW F D POS RW C RW	100 73 3 61 182 GP 52 8 42	22 14 0 3 7 G 2	43 13 0 10 29 A 5 1	65 27 0 13 36 PTS 7 1	-2 -3 1 -6 -3 +/- -19 -2 4	40 102 0 91 77 PIM 24 2 6	2001-03 1999-00 2007-08 2009-11 2001-04 Years 2014-16 1999-00 2008-10
WEINGATINER, Rob	VASILJEVS, Herbert VEILLEUX, Eric VIGILANTE, Mike VÜLPATTI, Aaron VYDARENY, Rene W WALKER, Ben WALLACE, Büddy WALSKY, Eric WARRINER, Todd	RW C RW F D POS RW C RW LW	100 73 3 61 182 GP 52 8 42 30	22 14 0 3 7 G 2 0 2	43 0 10 29 A 5 1 11	65 27 0 13 36 PTS 7 1 13	-2 -3 1 -6 -3 +/- -19 -2 4 -6	40 102 0 91 77 PIM 24 2 6 32	2001-03 1999-00 2007-08 2009-11 2001-04 Years 2014-16 1999-00 2008-10 2001-02
WELUER, Shawn	VASILJEVS, Herbert VEILLEUX, Eric VEILLEUX, Eric VIGILANTE, Mike VOLPATTI, Aaron VVDARENY, Rene W WALKER, Ben WALLAGE, Buddy WALSKY, Eric WARRINER, Todd WAUGH, Geoff	RW C RW F D POS RW C RW LW D	100 73 3 61 182 GP 52 8 42 30 31	22 14 0 3 7 G 2 0 2 7	43 0 10 29 A 5 1 11 13	65 27 0 13 36 PTS 7 1 13 20	-2 -3 1 -6 -3 +/- -19 -2 4 -6 0	40 102 0 91 77 PIM 24 2 6 32 45	2001-03 1999-00 2007-08 2009-11 2001-04 Years 2014-16 1999-00 2008-10 2001-02 2009-11
WELYCHKA, Brett	VASILJEVS, Herbert VEILLEUX, Eric VIGILANTE, Mike VOLPATIT, Aaron VYDARENY, Rene W WALLACE, Buddy WALLACE, Buddy WALLSKY, Eric WARRINER, Todd WALSKY, Eric WEILLACE, Godf WEILLACE, WILLIAM WEIL	RW C RW F D POS RW C RW LW D G	100 73 3 61 182 GP 52 8 42 30 31 29	22 14 0 3 7 G 2 0 2 7 0	43 0 10 29 A 5 1 11 13 0	65 27 0 13 36 PTS 7 1 13 20 1	-2 -3 1 -6 -3 +/- -19 -2 4 -6 0	40 102 0 91 77 PIM 24 2 6 32 45 2	2001-03 1999-00 2007-08 2009-11 2001-04 Years 2014-16 1999-00 2008-10 2009-11 2010-11
WHITMORE, Derek LW 7 1 3 4 -2 2 2012-13 WIEBE, Shayne LW 12 0 4 4 0 2 2011-12 WILLEAS, Shayne LW 4 1 1 2 2 2 0 1937-98 WILLSON, Carey C 7 0 4 4 8 2 1936-97 WILSON, Carey C 7 0 4 4 8 2 1936-97 WILSON, Tycon D 3 0 0 0 3 0 2015-16 WILSON, Tycon D 3 0 0 0 3 0 2015-16 WILSON, Steve D 83 5 11 16 -2 83 1936-98 WINISON, Steve D 83 5 11 16 2 83 1936-98 WINNES, Chris C 11 2 0 2 3 0 1938-99 WOODD, Justin D 62 4 12 16 1 36 2006-07 WOODDS, Justin D 1 0 0 0 0 0 2017-18 WREGGET, Ken G 30 0 0 0 0 0 6 2000-01 W POS GP G A PTS +/- PIM Years YEO, Dylan D 23 1 6 7 2 12 2007-09 YETMAN, Patrick LW 4 0 1 1 2 0 2006-07 YOUNG, BJ. RW 33 8 7 15 0 47 2000-01 Z POS GP G A PTS +/- PIM Years	VASILJEVS, Herbert VEILLEUX, Eric VIGILANTE, Mike VOLPATIT, Aaron VVDARENY, Rene W WALLACE, Buddy WALSKY, Eric WARRINER, Todd WAUGH, Geoff WEIMAN, Tyler WEINDARTNER, Rob	RW C RW F D POS RW C RW LW D G	100 73 3 61 182 GP 52 8 42 30 31 29 4	22 14 0 3 7 6 2 0 2 7 0	43 0 10 29 A 5 1 11 13 1 0	65 27 0 13 36 PTS 7 1 13 20 1	-2 -3 1 -6 -3 +/- -19 -2 4 -6 0 0 -5	40 102 0 91 77 PIM 24 2 6 32 45 2 11	2001-03 1999-00 2007-08 2009-11 2001-04 Years 2014-16 1999-00 2008-10 2001-02 2009-11 2010-11 1996-97
WIEBE, Shøyne LW 12 0 4 4 0 2 2011-12 WILLIAMS, Jack LW 4 1 1 2 2 0197-98 WILSON, Grey C 7 0 4 4 8 2 1996-97 WILSON, Tyson D 3 0 0 0 3 0 2015-16 WILSON, Steve D 83 5 11 16 -2 83 1996-98 WINNES, Drirs C 11 2 0 2 -3 0 1998-99 WOODD, Justin D 62 4 12 16 1 36 2006-07 WREGGET, Ken G 30 0 0 0 0 2017-18 VET, Olylan D 23 1 6 7 P PM Vears YET, MAN, Patrick LW 4 0 1 1 -2 0 2006-07	VASILJEVS, Herbert VEILLEUX, Eric VIGILANTE, Mike VOLPATIT, Aaron VOARENY, Rene W WALKER, Ben WALLACE, Buddy WALSKY, Eric WARRINER, Todd WAUGH, Geoff WEIMAN, Tyler WEINGARTINER, Rob WEILER, Shawn	RW C RW F D PDS RW C RW LW D G RW LW	100 73 3 61 182 GP 52 8 42 30 31 29 4 111	22 14 0 3 7 G 2 0 2 7 0 0 0 0	43 0 10 29 A 5 1 11 13 1 0 1 25	65 27 0 13 36 PTS 7 1 13 20 1 0 1	-2 -3 1 -6 -3 +/- -19 -2 4 -6 0 -5 6	40 102 0 91 77 PIM 24 2 6 32 45 2 11 78	2001-03 1999-00 2007-08 2009-11 2001-04 Years 2014-16 1999-00 2008-10 2001-02 2009-11 2010-11 1996-97 2010-13
WILLIAMS, Jack	VASILJEVS, Herbert VEILLEUX, Eric VIGILANTE, Mike VOLPATIT, Aaron WORRENY, Rene W WALLACE, Buddy WALLACE, Buddy WALLSKY, Eric WARRINER, Todd WAUGH, Geoff WEIMAN, Tyler WEINGARTHER, Rob WELLER, Shawn WELVCHKA, Brett	RW C RW F D PDS RW C RW LW D G RW LW RW	100 73 3 61 182 GP 52 8 42 30 31 29 4 111 8	22 14 0 3 7 G 2 0 2 7 0 0 0 2 2	43 0 10 29 A 5 1 11 13 1 0 1 25	65 27 0 13 36 PTS 7 1 13 20 1 0 1 47 2	-2 -3 1 -6 -3 +/- -19 -2 4 -6 0 -5 6 -1	40 102 0 91 77 PIM 24 2 6 32 45 2 11 78 2	2001-03 1999-00 2007-08 2009-11 2001-04 Years 2014-16 1999-00 2008-10 2009-11 2010-11 1996-97 2010-13 2017-18
WILSON, Carey	VASILJEVS, Herbert VEILLEUX, Eric VIGILANTE, Mike VOLPATIT, Aaron VOTARENY, Rene W WALLACE, Buddy WALSKY, Eric WARRINER, Todd WAUGH, Geoff WEIMAN, Tyler WEIMAN, Tyler WEINGARTMER, Rob WELLER, Shawn WELYCHKA, Brett WHITMORE, Derek	RW C RW F D POS RW C RW LW D G RW LW EW LW	100 73 3 61 182 GP 52 8 42 30 31 29 4 111 8 7	22 14 0 3 7 6 2 0 2 7 0 0 0 22 1	43 0 10 29 A 5 1 11 13 1 0 1 25 1 3	65 27 0 13 36 PTS 7 1 13 20 1 0 1 47 2	-2 -3 1 -6 -3 -19 -2 4 -6 0 -5 6 -1 -2	40 102 0 91 77 PIM 24 2 6 32 45 2 11 78 2	2001-03 1999-00 2007-08 2009-11 2001-04 Years 2014-16 1999-00 2008-10 2001-02 2009-11 2010-11 1996-97 2011-18 2017-18
WILSON, Tyson D 3 0 0 0 0 3 0 2015-16 WILSON, Steve D 83 5 11 16 -2 83 1996-98 WINNES, Chris C 11 2 0 2 3 0 1998-99 W000D, Dustin D 62 4 12 16 1 36 2006-07 W000DS, Justin D 1 0 0 0 0 0 0 2017-18 WREGGET, Ken G 30 0 0 0 0 0 6 2000-01 Y POS GP G A PTS +/- PIM Years YET, Dylan D 23 1 6 7 2 12 2007-09 YET, MAN, Patrick LW 4 0 1 1 1 -2 0 2006-07 YOUNG, B.J. RW 33 8 7 15 0 47 2000-01 Z POS GP G A PTS +/- PIM Years	VASILJEVS, Herbert VEILLEUX, Eric VIGILANTE, Mike VOLPATIT, Aaron VODARENY, Rene W WALKER, Ben WALLACE, Buddy WALSKY, Eric WARRINER, Todd WAUGH, Geoff WEIMAN, Tyler WEINGARTINER, Rob WELLER, Shawn WELVCHKA, Brett WHITMORE, Derek WIEBE, Shayne	RW C RW F D POS RW C RW LW D G RW LW LW LW	100 73 3 61 182 GP 52 8 42 30 31 29 4 111 8 7 12	22 14 0 3 7 6 2 0 2 7 0 0 2 2 1 1	43 13 0 10 29 A 5 1 11 13 1 0 1 25 1 3 4	65 27 0 13 36 PTS 7 1 13 20 1 47 2 4 4	-2 -3 1 -6 -3 +/19 -2 4 -6 0 0 -5 6 -1 -2 0	40 102 0 91 77 PIM 24 2 6 32 45 2 11 78 2	2001-03 1999-00 2007-08 2009-11 2001-04 Years 2014-16 1999-00 2008-10 2001-02 2009-11 2010-11 1996-97 2010-13 2017-18 2011-12
WILSON, Steve D 83 5 11 16 2 83 1996-98 WINNES, Chris C 11 2 0 2 3 0 1998-99 WINNES, Chris C 11 2 0 2 3 0 1998-99 WINNES, Chris D 62 4 12 16 -1 36 2006-07 W000S, Justin D 1 0 0 0 0 0 0 2017-18 WREGEF, Ken G 30 0 0 0 0 6 2000-01 Y Y POS GP G A PTS	VASILIEVS, Herbert VEILLEUX, Eric VIGILANTE, Mike VULPATIT, Aaron VVUARENY, Rene W WALKER, Ben WALLACE, Buddy WALSKY, Eric WARRINER, Todd WAUGH, Geoff WEIMAN, Tyler WEIMAN, Tyler WEIMARTHER, Shawn WELLER, Shawn WILLIAMS, Brett WHITMORE, Derek WIEBE, Shayne	RW C RW F D POS RW C RW LW D G RW LW LW LW LW LW	100 73 3 61 182 GP 52 8 42 30 31 29 4 111 8 7 12 4	22 14 0 3 7 G 2 0 2 7 0 0 0 22 1 1	43 13 0 10 29 A 5 1 11 13 1 0 1 25 1 3 4 1	65 27 0 13 36 PTS 7 1 13 20 1 0 1 47 2 4 4 4	2 3 1 6 3 +/- 19 2 4 6 0 0 5 6 1 2 0 2	40 102 0 91 77 PIM 24 2 6 32 45 2 11 78 2 2	2001-03 1999-00 2007-08 2009-11 2001-104 Years 2014-16 1999-00 2008-10 2001-02 2009-11 2010-11 1996-97 2010-13 2017-18 2012-13 2012-13 1997-98
WINNES, Chris C 11 2 0 2 3 0 1998-99 WOODD, Justin D 6 2 4 12 16 -1 36 2006-07 WREGGET, Ken G 30 0 0 0 0 6 200-01 Y POS GP G A PTS -/- PIM Years YETMAN, Patrick LW 4 0 1 1 -2 0 2006-07 YOUNG, B.J. RW 33 8 7 15 0 47 2000-01 Z POS GP G A PTS -/- PIM Years	VASILJEVS, Herbert VEILLEUX, Eric VIGILANTE, Mike VOLPATIT, Aaron VOARENY, Rene W WALLACE, Buddy WALSKY, Eric WARRINER, Todd WARRINER, Todd WAUGH, Geoff WEIMAN, Tyler WEINGARTMER, Rob WELLER, Shawn WELVCHIKA, Brett WIESB, Carey WILLAMS, Jack WILSON, Carey	RW C RW F D POS RW C RW LW D G RW LW LW LW LW LW LW	100 73 3 61 182 GP 52 8 42 30 31 29 4 111 8 7 12 4 7	22 14 0 3 7 6 2 0 2 7 0 0 22 1 1 0	43 13 0 10 29 A 5 1 11 13 1 0 1 25 1 3 4 1	65 27 0 13 36 PTS 7 1 13 20 1 0 1 47 2 4 4 4 2	2 3 1 6 3 +/- 19 2 4 6 0 0 5 6 1 2 0 2 8	40 102 0 91 77 PIM 24 2 6 32 45 2 11 78 2 2	2001-03 1999-00 2007-08 2009-11 2001-04 Years 2014-16 1999-00 2008-10 2001-02 2009-11 2010-11 1996-97 2010-13 2017-18 2011-12 1998-97
WODD, Justin D 62 4 12 16 -1 36 2006-07 WREGET, Ken G 30 0 0 0 0 0 2017-18 WREGET, Ken G 30 0 0 0 0 6 2000-01 Y POS GP G A PTS +/- PIM Years YED, Dylan D 23 1 6 7 2 12 2007-03 YETMAN, Patrick LW 4 0 1 1 -2 0 2006-07 YDUNG, B.J. RW 33 8 7 15 0 47 2000-01 YETMAN, Patrick POS GP G A PTS +/- PIM Years YED, POS GP G A PTS +/- PIM Years YED, POS GP G A PTS +/- PIM YEARS YED, POS GP	VASILJEVS, Herbert VEILLEUX, Fric VIGILANTE, Mike VOLPATIT, Agron VODARENY, Rene W WALKER, Ben WALLACE, Buddy WALSKY, Eric WARRINER, Todd WAUGH, Geoff WEIMAN, Tyler WEINGARTINER, Rob WELLER, Shawn WELVCHKA, Brett WHITMORE, Derek WILLEMAN, Jack WILSON, Carey WILSON, Carey WILSON, Carey	RW C RW F D PDS RW LW	100 73 3 61 182 GP 52 8 42 30 31 29 4 111 8 7 12 4 7	22 14 0 3 7 6 2 0 0 0 22 1 1 0 0	43 0 10 29 A 5 1 11 13 1 0 1 25 1 3 4 1	65 27 0 13 36 PTS 7 1 13 20 1 0 1 47 2 4 4 2	-2 -3 1 -6 -3 +/- -19 -2 4 -6 0 0 -5 6 -1 -2 0 2 -8 -3	40 102 0 91 77 PIM 24 2 6 32 45 2 11 78 2 2 2 0	2001-03 1999-00 2007-08 2009-11 2001-04 Years 2014-16 1999-00 2008-10 2001-02 2009-11 2010-11 1996-97 2010-13 2017-18 2012-13 2011-12 1997-98 1996-97 2015-16
W00DS, Justin D 1 0 0 0 0 2017-18 WREGEF, Ken 6 30 0 0 0 6 2000-01 Y POS 6P 6 A PTS 4/- PIM Years YEO, Dylan D 23 1 6 7 2 12 2007-09 YETMAN, Patrick LW 4 0 1 1 -2 0 2006-07 YUNG, B.J. RW 33 8 7 15 0 47 2000-01 Z POS 6P 6 A PTS +/- PIM Years	VASILJEVS, Herbert VEILLEUX, Eric VIGILANTE, Mike VOLPATIT, Aaron VODARENY, Rene W WALLACE, Buddy WALLSKY, Eric WARRINER, Todd WAUGH, Geoff WEIMAN, Tyler WEINDARTMER, Rob WELLER, Shawn WELYEHKA, Brett WHITMORE, Derek WIESDN, Carey WILSON, Tyson WILSON, Tseve	RW C RW F D POS C C RW LW D G RW LW	100 73 3 61 182 GP 52 8 42 30 31 29 4 111 8 7 12 4 7 3 8 8	22 14 0 3 7 6 2 7 0 0 22 1 1 0 0 5	43 0 10 29 A 5 1 11 13 1 0 1 25 1 3 4 1 4 0 11	65 27 0 13 36 PTS 7 1 13 20 1 0 1 47 2 4 4 4 2 4 0 16	-2 -3 1 -6 -3 +/- -19 -2 4 -6 0 0 -5 6 -1 -2 0 2 -8 -3 -2	40 102 0 91 77 PIM 24 2 6 82 45 2 11 78 2 2 2 0 83	2001-03 1999-00 2007-08 2009-11 2001-04 Years 2014-16 1999-00 2008-10 2001-02 2009-11 2010-13 2017-18 2012-13 2011-12 1996-97 2015-16 1996-98
WREGGET, Ken G 30 0 0 0 0 6 2000-01	VASILJEVS, Herbert VEILLEUX, Eric VIGILANTE, Mike VOLPATIT, Aaron VOARENY, Rene W WALKER, Ben WALLACE, Buddy WALSKY, Eric WARRINER, Todd WAUGH, Geoff WEIMAN, Tyler WEINGARTNER, Rob WELLER, Shavn WELVCHKA, Brett WITMORE, Derek WIEBE, Shayne WILLIAMS, Jack WILSON, Carey WILSON, Tyson WILSON, Steve WINNES, Chris	RW C RW F D POS RW LW LW LW LW LW C C C C C C C C C C C C	100 73 3 61 182 GP 52 8 42 30 31 29 4 111 8 7 12 4 7 3 83 83	22 14 0 3 7 6 2 0 0 2 7 0 0 0 0 2 1 1 0 1 0 0 1 0 0 1 0 0 0 0 0	43 13 0 10 29 A 5 1 11 13 1 25 1 3 4 1 4 0 11	65 27 0 13 36 PTS 7 1 13 20 1 0 1 47 2 4 4 2 4 0 16 2	23163+19246005612028323	40 102 0 91 77 PIM 24 2 6 32 45 2 11 78 2 2 2 0 2	2001-03 1999-00 2007-08 2009-11 2001-04 Years 2014-16 1999-00 2008-10 2009-11 2010-11 2010-11 2017-18 2017-18 2011-12 1997-98 1998-97 2015-16 1998-99
Y POS GP G A PTS +/- PIM Vears YED, Dylan D 23 1 6 7 2 12 2007-09 YETMAN, Patrick LW 4 0 1 1 -2 0 2006-07 YOUNG, B.J. RW 33 8 7 15 0 47 2000-01 POS POS 6 A PTS +/- PIM Vears	VASILIEVS, Herbert VEILLEUX, Eric VIGILANTE, Mike VULPATIT, ABRON VUDARENY, Rene W WALLACE, Buddy WALSKY, Eric WALLACE, Buddy WALSKY, Fric WEIMAN, Tyler WEIMAN, Tyler WEIMAN, Tyler WEINBARTNER, Rob WEILLER, Shawn WILLIAMS, Brett WHITMORE, Derek WIESEN, Shayne WILLIAMS, Jack WILSON, Carey WILSON, Carey WILSON, Steve WINNES, Chris WINOS, Chris WILSON, Steve WINNES, Chris WIODO, Dustin	RW C RW F D D C RW LW LW LW LW C D D C C D D	100 73 3 61 182 GP 52 8 42 30 31 29 4 111 8 7 12 4 7 3 83 83 11 62	22 14 0 3 7 G 2 0 0 22 1 1 0 0 5 5 2 4	43 13 0 10 29 A 5 1 11 13 1 0 1 25 1 3 4 4 0 11 0	65 27 0 13 36 PTS 7 1 13 20 1 0 1 47 2 4 4 2 4 0 16 2	23163+192460056120283231	40 102 0 91 77 PIM 24 2 8 32 45 2 11 78 2 2 2 0 83 0 36	2001-03 1999-00 2007-08 2009-11 2001-04 Years 2014-16 1999-00 2008-10 2001-02 2009-11 2010-13 2017-18 2012-13 2011-12 1996-97 2015-16 1996-98 1998-99 1998-99 2006-07
YEO, Dylan D 23 1 6 7 2 12 2007-09 YETMAN, Patrick LW 4 0 1 1 -2 0 2006-07 VOUNG, B.J. RW 33 8 7 15 0 47 2000-01 Z POS GP G A PTS */- PIM Years	VASILJEVS, Herbert VEILLEUX, Eric VIGILANTE, Mike VOLPATIT, Aaron VODARENY, Rene W WALLACE, Buddy WALSKY, Eric WARRINER, Todd WAUGH, Geoff WEIMAN, Tyler WEINGARTNER, Rob WELLER, Shawn WELVCHKA, Brett WHITMORE, Derek WIESB, Shayne WILLSON, Garey WILSON, Garey WILSON, Steve WINNES, Chris WOODS, Dustin	RW C RW F D POS RW C RW LW LW LW LW C D C C D D D	100 73 3 61 182 GP 52 8 42 30 31 29 4 111 8 7 12 4 7 12 1 62 1	22 14 0 3 7 G 2 0 0 0 0 0 22 1 1 0 0 0 5 2 4 0 0	43 13 0 10 29 A 5 1 11 13 1 0 1 25 1 3 4 1 4 0 11 0 0 11 0 11 0 11 0 11 0	65 27 0 13 36 PTS 7 1 13 20 1 0 1 47 2 4 4 4 2 4 0 16 0 16 0 16 0 16 0 16 0 16 0 16 0	23163+1924600561202832310	40 102 0 91 77 PIM 24 2 6 32 45 2 11 78 2 2 2 0 0 83 0 0 83 0 0 0 0 0 0 0 0 0 0 0 0 0	2001-03 1999-00 2007-08 2009-11 2001-04 Years 2014-16 1999-00 2008-10 2001-02 2009-11 2010-13 2017-18 2012-13 2011-12 1996-97 2015-16 1996-98 1998-99 2006-07 2017-18
YETMAN, Patrick LW 4 0 1 1 -2 0 2006-07. YOUNG, B.J. RW 33 8 7 15 0 47 2000-01. VB POS GP G A PTS */- PIM Years	VASILJEVS, Herbert VEILLEUX, Eric VIGILANTE, Mike VOLPATIT, Aaron VODARENY, Rene W WALKER, Ben WALLACE, Buddy WALSKY, Eric WARRINER, Todd WAUGH, Geoff WEIMAN, Tyler WEINGARTINER, Rob WELLER, Shawn WELVCHKA, Brett WHITMORE, Derek WIEBE, Shayne WILLIAMS, Jack WILSON, Tyson WILSON, Tyson WILSON, Tyson WILSON, Steve WINDES, Chris WOODS, Justin WOODS, Justin WREGGET, Ken	RW C RW F D POS RW C C RW LW LW LW LW C C D D C C D G G	100 73 3 61 182 GP 52 8 42 30 31 29 4 111 8 7 12 4 7 3 83 11 62 1 30	22 14 0 3 7 G 2 0 0 2 2 1 1 0 0 5 5 2 4 0 0 0	43 13 0 10 29 A 5 1 11 13 1 0 0 1 25 1 3 4 1 4 0 11 0 0 11 0 11 0 11 0 11 0	65 27 0 13 36 PTS 7 1 13 20 1 47 2 4 4 2 16 6 0 0 0	23163 / 19246005612028323100	40 102 0 91 77 PIM 24 2 6 6 32 45 2 11 78 2 2 0 2 0 0 0 0 0 0 0 0 0 0 0 0 0 0 0	2001-03 1999-00 2007-08 2009-11 2001-04 Years 2014-16 1999-00 2008-10 2000-10 2010-12 2010-13 2017-18 2011-12 1997-98 1996-98 1996-98 1996-98 1996-98 1996-98 1998-99 2006-07 2017-18
YOUNG, B.J. RW 33 8 7 15 0 47 2000-01 Z POS GP G A PTS +/- PIM Years	VASILIEVS, Herbert VEILLEUX, Eric VIGILANTE, Mike VOLPATTI, Aaron VODARENY, Rene W WALLACE, Buddy WALSKY, Eric WARRINER, Todd WAUGH, Geoff WEIMAN, Tyler WEINDARTMER, Rob WELLER, Shawn WELVEIKA, Brett WHITMORE, Derek WIESD, Shayne WILLIAMS, Jack WILSON, Tyson WILSON, Tyson WILSON, Tyson WILSON, Steve WINNES, Chris WOOD, Justin WOODS, Justin WREGET, Ken Y Y	RW C RW F D POS RW C RW LW LW LW LW C C D D C C D C G POS	100 73 3 61 182 GP 52 8 42 30 31 29 4 111 8 7 12 4 7 3 83 83 11 62 1 30 GP	22 14 0 3 7 G 2 0 0 0 0 0 0 0 0 0 0 0 0 0 0 0 0 0 0	43 13 0 10 29 A 5 1 11 13 1 0 1 25 1 3 4 1 4 0 11 0 11 0 12 0 11 0 11 0 12 0 14 0 15 16 16 17 18 18 18 18 18 18 18 18 18 18 18 18 18	65 27 0 13 36b PTS 7 1 13 200 1 47 2 4 4 4 2 2 4 6 16 0 0 PTS	2 3 1 6 3 +/- 19 2 4 6 0 0 5 6 1 2 0 2 8 3 2 3 1 0 0 +/-	40 102 0 91 77 PIM 24 2 6 32 45 2 11 78 2 2 2 0 83 0 0 83 0 0 6 0 0 0 0 0 0 0 0 0 0 0 0 0 0 0 0	2001-03 1999-00 2007-08 2009-11 2001-04 Years 2014-16 1999-00 2008-10 2001-02 2009-11 2010-13 2017-18 2017-18 2017-18 1996-97 2015-16 1996-98 1998-99 2006-07 2017-18 2000-01 Years
Z POS GP G A PTS +/- PIM Years	VASILJEVS, Herbert VEILLEUX, Eric VIGILANTE, Mike VOLPATIT, Aaron VOARENY, Rene W WALLACE, Buddy WALSKY, Eric WARRINER, Todd WAUGH, Ebuddy WALSKY, Eric WARRINER, Todd WAUGH, Geoff WEIMAN, Tyler WEINGARTNER, Rob WELLER, Shawn WELVCHKA, Brett WHITMORE, Derek WILES, Shayne WILLIAMS, Jack WILSON, Carey WILSON, Carey WILSON, Steve WINNES, Chris WOODD, Justin WREGGET, Ken Y Y EQ, Dylan	RW C RW F D POS RW LW LW LW LW LW C D D C C C D D D G G G POS D D	100 73 3 61 182 GP 52 8 42 30 31 29 4 111 8 7 12 4 7 7 3 83 81 11 62 1 1 30 GP 6 7 1 2 7 1 8 7 1 8 7 1 8 8 8 8 7 1 8 7 1 8 8 8 8	22 14 0 3 7 G 2 0 0 2 2 1 1 1 0 0 0 5 5 2 4 0 0 G G G G	43 13 0 10 29 A 5 1 11 13 1 25 1 3 4 4 0 11 0 12 0 0 11 0 0 12 0 0 11 0 0 11 0 0 11 0 0 0 0	65 27 0 13 366 PTS 7 1 133 200 1 1 47 2 2 4 4 2 2 16 6 0 0 PTS 7	2 3 1 6 3 1 - 19 2 4 6 0 0 5 6 1 2 0 2 8 3 2 3 1 0 0 1 - 2	40 102 0 91 77 PIM 24 2 6 6 32 45 2 11 78 2 2 2 0 83 0 0 83 0 0 0 0 0 0 0 0 0 0 0 0 0 0	2001-03 1999-00 2007-08 2009-11 2001-04 Years 2014-16 1999-00 2008-10 2009-11 2010-11 2010-11 1998-97 2010-13 2011-12 1997-98 1998-97 2015-16 1998-98 1998-99 2006-07 2017-18 2000-01 Years
	VASILJEVS, Herbert VEILLEUX, Eric VIGILANTE, Mike VOLPATIT, Aaron VOARENY, Rene W WALLACE, Buddy WALSKY, Eric WARRINER, Todd WAUGH, Ebuddy WALSKY, Eric WARRINER, Todd WAUGH, Geoff WEIMAN, Tyler WEINGARTNER, Rob WELLER, Shawn WELVCHKA, Brett WHITMORE, Derek WILES, Shayne WILLIAMS, Jack WILSON, Carey WILSON, Carey WILSON, Steve WINNES, Chris WOODD, Justin WREGGET, Ken Y Y EQ, Dylan	RW C RW F D C C RW LW LW LW LW C D D C C D D G PDS	100 73 3 61 182 GPP 52 8 42 30 31 29 4 111 8 7 12 4 7 3 83 11 62 1 29 9 9 9 1 1 1 1 1 1 1 1 1 1 1 1 1 1	22 14 0 3 7 G 2 0 2 7 7 0 0 0 22 1 1 0 0 0 5 5 2 4 0 0 0 G 1 0 0	43 13 0 10 29 A 5 1 11 13 1 0 1 25 1 3 4 1 4 0 11 0 0 0 12 0 0 0 0 0 0 0 0 0 0 0 0 0	65 27 0 13 366 PTS 7 1 13 20 0 1 1 47 2 4 4 2 2 4 1 6 0 0 PTS 7 1 1	2 3 1 6 3 +/- 19 2 4 6 0 0 5 6 1 2 0 2 8 3 2 3 1 0 0 +/- 2 2	40 102 0 91 77 PIM 24 2 6 32 45 2 11 78 2 2 2 0 2 0 36 0 0 6 0 0 0 0 0 0 0 0 0 0 0 0 0 0	2001-03 1999-00 2007-08 2009-11 2001-04 Years 2014-16 1999-00 2008-10 2009-11 2010-11 2010-11 1998-97 2010-13 2011-12 1997-98 1998-97 2015-16 1998-98 1998-99 2006-07 2017-18 2000-01 Years
ZAJAC, Kelly C 14 O 1 1 -2 2 2015-16	VASILIEVS, Herbert VEILLEUX, Eric VIGILANTE, Mike VULPATIT, ABRON VUDARENY, Rene W WALLACE, Buddy WALSKY, Eric WALLACE, Buddy WALSKY, Eric WEIMAN, Tyler WILLIAMS, Brett WHITMORE, Derek WIEBE, Shayne WILLIAMS, Jack WILSON, Carey WILSON, Steve WINNES, Chris WOODD, Justin WOODD, Justin WOODD, Justin WOODD, Justin WOODD, Justin WOREGEET, Ken Y YEO, Dylan VEIMAN, Patrick	RW C RW F D C RW LW LW LW LW C D D C C D D G F POS D LW RW LW RW RW LW	100 73 3 61 182 GPP 52 8 42 30 31 29 4 111 8 7 12 4 7 3 83 11 62 1 62 1 62 1 62 1 62 1 62 1 62 1	22 14 0 3 7 6 2 2 2 7 7 0 0 0 22 1 1 0 0 5 5 2 4 4 0 0 0 6 6 1 0 0 8	43 13 0 10 29 A 5 1 11 13 1 0 1 25 1 3 4 4 0 1 1 0 0 0 1 1 0 0 0 0 0 0 0 0 0 0	65 27 0 13 36 PTS 7 1 13 20 1 47 2 4 4 2 2 4 0 16 2 16 0 0 PTS 7 1 15	23163+1-19246005612028323100+1-220	40 102 0 91 77 PIM 24 2 45 2 45 2 11 78 2 2 0 36 83 0 0 83 0 0 6 6 PIM 77 8 2 11 12 0 0 0 0 0 0 0 0 0 0 0 0 0 0 0 0	2001-03 1999-00 2007-08 2009-11 2001-04 Years 2014-16 1999-00 2008-10 2001-02 2009-11 2010-13 2017-18 2012-13 2011-12 1997-98 1996-97 2015-16 1996-98 1996-98 2006-07 2017-18 2007-09 2007-09 2006-07
	VASILJEVS, Herbert VEILLEUX, Eric VIGILANTE, Mike VOLPATTI, Aaron VOARENY, Rene W WALKER, Ben WALLACE, Buddy WALSKY, Eric WARRINER, Todd WAUGH, Eenf WEIMAN, Tyler WEINGARTINER, Rob WELLER, Shawn WELVCHKA, Brett WHITMORE, Derek WIEBE, Shayne WILLIAMS, Jack WILSON, Carey WILSON, Tyson WILSON, Tyson WILSON, Steve WINNES, Chris WOOD, Justin WREGGET, Ken Y YEO, Dylan YETMAN, Patrick YOUNG, B.J. Z	RW C RW F D C RW LW LW LW LW C D D C C D D G F POS D LW RW LW RW RW LW	100 73 3 61 182 GP 52 8 42 30 31 29 4 111 8 7 12 4 7 3 83 11 62 1 30 GP	22 14 0 3 7 6 2 2 2 7 7 0 0 0 22 1 1 0 0 5 5 2 4 4 0 0 0 6 6 1 0 0 8	43 13 0 10 29 A 5 1 11 13 1 0 0 11 25 1 4 4 0 11 0 0 12 0 0 12 0 0 12 0 0 0 0 0 0 0	65 27 0 13 36 PTS 7 1 13 20 1 47 2 4 4 2 2 4 0 16 2 16 0 0 PTS 7 1 15	23163+1-19246005612028323100+1-220+1-	40 102 0 91 77 PIM 24 2 45 2 45 2 11 78 2 2 0 83 0 83 0 6 6 6 7 8 2 11 78 2 2 0 11 78 11 12 12 12 12 12 14 14 15 16 16 16 16 16 16 16 16 16 16 16 16 16	2001-03 1999-00 2007-08 2009-11 2001-04 Years 2014-16 1999-00 2008-10 2001-02 2009-11 2010-11 2010-13 2017-18 2011-12 1997-98 1998-97 2015-16 1996-98 1998-99 2006-07 2017-18 2000-01 Years



ALL-TIME RECORD BY OPPONENT

TEAM	MOOSE FRANC	GP GP	W		OTL	T/SOL	PTS
	familians					-,	
	ford Heat+	16	12	7	0	. 5	. 56
	Valley Phantoms*	16	9.		0	.0	18
	River Rats+	. 4	3	.0	0	I	. 7,
	field Condors	8	4.	. 4.	0 ,	0	8
	le Senators*****	28	17	. 7	5	5	38
٠,	mton Devils**	8	5	5	0	. 1	11
Bridge	oort Sound Tigers	16	13	5	-1	. 0	27
Charlot	te Checkers	16	5	8	5 .	0	. 12
Chicago	o Wolves	62	32	23	5	4 .	. 73
Cincinn	ati Mighty Ducks+	. 8	6	. 1	1.	0 .	13
Clevela	nd Barons+	. 24	15	5	1	3	34
Clevela	nd Monsters****	36	21	13	. 5	. 0	44
Edmont	ton Roadrunners+***	20	10	9	0	1.	21
Grand F	Rapids Griffins	72	- 26	34	. 9	3	64
	on Bulldogs+	108	48	55	4	. 9	101
	d Wolf Pack****	28	19	8	1	0	. 39
	y Bears	30	14	14	0	2	30
	n Aeros+	44	22	20	0	5	46
Housto Iowa Cl		44	3	. 20	0	0	46 6
Iowa Ci Iowa Si		12	8	4	. 0	. 0	. 16
					-	-	
Iowa W	and the second s	24	8	13	1	. 2	18
Laval R		4	. 4	0	. 0	0	8
	Lock Monsters+	4	4	0	0	0.0	. 8
	ester Monarchs+	. 46	22	17	3	4.	50
	kee Admirals	64	29	. 24	4	7	73
Norfolk	Admirals+	12	. 4	7	. 0	1	. 9
	ma City Barons+	. 4	2	5	0	0	4
Dmaha	Ak-Sar-Ben Knights+	8	4	. 3	0	. 1	9
Ontario	Reign	4	0	. 3	1	0	1
Peoria I	Rivermen+	24	17	6	. 1	0	. 41
Portlan	d Pirates+	- 42	24	15	. 0	3	51
	nce Bruins	.32	14	10	4.	4	35
	ity Flames+	8	6	- 1	0	1	13
	Citadelles+	8	4	4.	0	-0	8
ų	ter Americans	54	33	16	. 3	2	70
	rd IceHogs	34	19	9	0.	4	42
	ohn Flames+	16	10	5	1	0	21
	tonio Rampage	48	58	13	5	. · · · · · · · · · · · · · · · · · · ·	63
		48	5	-13			4
	go Gulls			_	U 0.		4
	e Barracuda	8	2	6		0	
1. 0	ield Falcons+	50	7	9	3 .	1	18
· ·	ield Thunderbirds	0	0	0	0	0	0.
,	se Crunch	40 .	19	16	5 ,	3	43
	n's Ice Caps+	0	0	.0	0	0	. 0
St. Johr	n's Maple Leafs+	32	15	. 12	2	3	35
Stockto	on Heat	8	5	1	1	1	12
Texas 9	tars	20	7	12	0	1	15
Toronto	Marlies .	92	43	41	3	4	93
	izzlies+	20	9	6	0	5	23
	Roadrunners	4	2	. 2	0	.0	4
Utica C		0	n	0	. 0	n	D
	Barre/Scranton Penguins		11	. 17	. 5	. 3	30
rriinco.				. •			
	ter IceCats+	4	. 3	1 1	. 0	Π	6 -

	MC	OOSE	VS. IH	IL++		
TEAM	GP 🤄	W	%.bL	T/SOL	PTS	Years
Chicago Wolves	45	15	26	4.	34	1996-01
Cincinnati Cylones	20 🔭	12	3	5	29	1996-01
Cleveland Lumberjacks	21	12	6	3	27	1997-01
Detroit Vipers	26	13	9	4	30	1996-01
Fort Wayne Komets	4	2	. 5	.0	.4	1996-99
Grand Rapids Griffins	21	10	. 9	• 2	22	1996-01
Houston Aeros	- 30	13	9	8 .	34	1996-01
Indianapolis Ice	10	-6	√ · 4	. 0	12	1996-99
Kansas City Blades	47 .	22	22	- 43 4	47	1996-01
Las Vegas Thunder	21	13	. 4	4	30	1996-97
Long Beach Ice Dogs	27	10	16	. 1	2,1	1996-00
Michigan K-Wings	20	- 13	5	. 2	- 28	1996-97
Milwaukee Admirals	29	10	11	8	28	1996-97
Orlando Solar Bears	24	11	9	4	26	1996-01
Phoenix Roadrunners	2	1	1	. 0	2 .	1996-97
Quebec Rafaeles	13	4	6	3 ,	11	1996-98
San Antonio Dragons	8	4	4	∴ 0	8	1996-98
Utah Grizzlies	42	23	13	· 6	52	1996-01
TOTALS	410	194	159	57	445	

MOC			

TEAM	750	GP	W	_ L - "	OTL	T/SOL	PTS	
Chicago Wolves	100	109	47	49	5	8	107	
Grand Rapids Griffins		93	36	.43	9	5	84	
Houston Aeros		74	35	29	0	10	72	
Milwaukee Admirals		93	39	- 35	4	7 15	99	
TOTALS	100	369	157	156	18	38	362	١

⁺ Defunct Team

^{*} Totals include Adirondack Phantoms (2010-14), Philadelphia Phantoms (2001-09)

^{**} Totals include Lowell Devils (2006-10), Albany Devils (2010-17)

^{***} Totals include Edmonton Roadrunners (2004-05), Toronto Roadrunners (2003-04)

^{****} Totals include Connecticut Whale (2010-2013)

^{******}Totals include Lake Erie Monsters (2007-16)

^{******}Totals include Binghamton Senators (2002-2017)



ALL-TIME SINGLE SEASON LEADERS - SKATERS

_						
M	OST GAMES P		M	OST POINTS		
PL	AYER	GP		44	PL	AYER
1.	Doug Ast	82	2000-01		1.	Bill Bowler
	Brian Chapman	85 🗼	2000-01		2.	Jason Krog
	Brett Hauer	85	2000-01		3.	Peter Sarno .
	Sean Pronger	82 .	2000-01		4.	Jason Jaffray
	Bill Bowler	85	1998-99		5.	Brad Moran
	Jason MacDonald	85 .	1998-99		6.	Greg Pankewicz
	Jeff Parrott	85	1998-99		7.	Brad Moran
	Brett Hauer	82 .	1997-98			Brad Purdie
- 3	Scott McCrory	82	1996-97		9.	Brett Hauer
10.	Six tied with	81				Scott McCrory

PL	AYER •	PTS	100	
1.	Bill Bowler	93	1998-99	
2.	Jason Krog	. 86	2008-09	
3.	Peter Sarno .	82	2004-05	
4.	Jason Jaffray	81	2006-07	
5.	Brad Moran	77	2007-08	
6.	Greg Pankewicz	76	1997-98	
7.	Brad Moran	72	2006-07	
	Brad Purdie	72	1997-98	
9.	Brett Hauer	71	1998-99	
	Scott McCrory	71	1996-97	

		IV	
	100	PL	A
39		1.	S
19		2.	G
05		3.	J
07		4.	J
18	35		A
38		6.	L
07			6
38		8.	Ν
39			J
37			F
			E

OST GOALS		i g				OST ASSIST	ŢS		
AYER	G		10 th 10 to		PL	AYER .		Α	
Scott Thomas :	45	- 1	1998-99		1.	Bill Bowler .	١.	67	1998-99
Greg Pankewicz	42		1997-98		2.	Peter Sarno		66	2004-05
Jesse Schultz	37		2005-06		3.	Jason Krog		56	2008-09
Jason Jaffray	35		2006-07			Brett Hauer		56	1998-99
Andre Savage	35		2001-02		5.	Brad Moran		55 .	2007-08
Lee Goren	32		2004-05		6.	Steve Brule	100	48	2000-01
Greg Pankewicz	-32		1996-97			Brett Hauer		48	1997-98
Michael Grabner	30		2008-09		8.	Brad Moran		47	2006-07
Jason Krog	30		2008-09	1		Brett Hauer		47	1999-00
Ryan Kesler	* 30.		2004-05	- 3		Scott McCrory		47	1996-97
Rusty Fitzgerald	30		2000-01						

- 1	V	OST POWER	P	LAY	GI	DALS
-	PL	AYER .		PPG		
- 1	l.	Jason Jaffray		16		2006-07
		Lee Goren		16		2004-05
		Scott Thomas		16	٠.	1998-99
٠,	Į.	Mike Prokopec	•	13		1999-00
		Greg Pankewicz		13		1997-98
- 1	3.	Andre Savage		15		5001-05
÷	7.	Jerome Samson		11		2013-14
		Lee Goren		11		2005-06
		Jesse Schultz		11		2005-06
	•	Five more tied wi	th	-11		

MOST SHORTHA	NDE	U GUALS
PLAYER S	SHG	
1. John Albert	6	2013-14
2, Mike Brown	5	2005-06
Pat Kavanagh	4	2003-04
Jimmy Roy	4	2001-02
5. Patrice Cormier	3	2017-18
Quinton Howden	3	2016-17
JC Lipon	3	2015-16
John Albert	3	2014-15
Jason Jaffray	3	2011-12
.Four more tied with	3 .	and the

MOST GAME WINNING GOALS					
PLAYER	GWG				
Jason Jaffray	9	2006-07			
2. Scott Thomas	8	1998-99			
Jason Krog 🔫	8	2008-09			
 Nathan Smith 	. 7	2006-07			
Bill Bowler	7	1998-99			
Michael Grabner	7	2008-09			
7. Mason Appleton	6	2017-18			
JC Lipon	6	2017-18			
Austen Brassard	. 6	2015-16			
Five more tied with	6				

MUST SHUTS UN GUAL							
PLAYER	- SOG.						
 Greg Pankewicz 	588-	1997-98					
2. Steve Brule	283	2000-01					
Brett Hauer	261	1998-99					
4. Greg Pankewicz	251	1996-97					
5. Lee Goren	241	2006-07					
Lee Goren	241	2004-05					
Michael Grabner	238	2008-09					
8. Brett Hauer	533	2000-01					
Brett Hauer	233	1999-00					
Brett Hauer	233	1997-98					

IV	UST PENALTY	INITH	UIES
PL	AYER	PIM	**
1.	Wade Brookbank	285	2004-05
2.	Jason MacDonald	283	1998-99
3.	Jeff Ricciardi	271	1996-97
4.	Mike Ruark	261	1999-00
5.	Tommy Maxwell	256	2009-10
6.	Greg Pankewicz	246	1997-98
7.	Mel Angelstad	535	2000-01
8.	Jason Shmyr	227	1998-99
9.	Greg Pankewicz	555	1996-97
10.	Zack FitzGerald	209	2008-09
	and the second		1.0

REST PLUS/MTNUS

-	DEG I I EGG/INITIAGO						
PL	AYER -	+/-					
1.	Ben Chiarot	29	2013-14				
2.	Peter Stoykewych	58	2017-18				
3.	Patrice Cormier	25	2017-18				
. •	Cameron Schilling	25	2017-18				
	Jason Krog	25	2008-09				
6.	Lee Goren	24	2004-05				
7.	Jannik Hansen	23	2007-08				
8.	Michael Grabner	55	2008-09				
	Ryan Kesler	55	2004-05				
	Jimmy Roy	55	2001-02				

ALL-TIME CAREER LEADERS - SKATERS

MOST GAMES PLAYED

PL	AYER	GP	
1.	Jimmy Roy	603	1997-06
2.	Jason Jaffray	. 493	04-09/10-15
3.	Brian Chapman	447	1997-03
4.	Patrice Cormier	402	2011-18
5.	Nolan Baumgartn	er 385	02-05/07-11
6.	Mike Keane	365	*2005-10
7.	JC Lipon	331	2013-18
8.	Julian Melchiori	324	2011-18
9.	Brett Hauer	355	. 1997-01
10.	Travis Ramsey	305	2007-13

	0011041110		
PL	AYER .	PTS	3 To 18
1.	Jason Jaffray	402	03-09/10-15
2.	Brett Hauer	251	1997-01
	Jimmy Roy	515	1997-06
4.	Patrice Cormier	195	2011-18
	Jason King	194	02-06/11-13
6.	Bill Bowler	189	1997-00
7.	Nolan Baumgartner	185	02-05/07-11
8.	Brandon Reid	181	01-04/06-07

MOST POINTS

8. Brandon Reid Lee Goren

Scott Arniel

MOST GOALS		
PLAYER	G	
Jason Jaffray	158	04-09/10-15
2. Jimmy Roy	101	1997-06
Jason King	100	02-06/11-13
4. Patrice Cormier	96	2011-18
Lee Goren	80	2004-07
Greg Pankewicz	74	1996-98
7. Eric O'Dell	72	2011-15
8. Brandon Reid	70	01-04/06-07
9. John Albert	68	2011-16

MNS	TAC	CTC	TC
IVIUS	I AS	כנכו	15.

P	LAYER	Α.	
1.	Jason Jaffray	244	04-09/10-15
5	. Brett Hauer	193	1997-01
. 3	. Nolan Baumgartner	144	02-05/07-11
4	. Brian Chapman	135	1997-03
5	. Bill Bowler	134	1997-00
6	. Brenden Kichton	111	2013-17
ŧ.	Brandon Reid	111	01-04/06-07
	Jimmy Roy	1111	1997-06
9	. JC Lipon	109	2013-18
- 11	O Contt Arnial	10/1	1008-00

MOST FORFE	(FEM I	OUNLO,
PLAYER	··PPG	
 Jason Jaffray 	61	04-09/10-15
2. Lee Goren	.34	2004-07
3. Jason King	33	02-06/11-13
 Brett Hauer 	. 59	1997-01
Patrice Cormier	28	2011-18
6. Scott Thomas	25	97-99/00-01
7. Eric O'Dell	55	2011-15
Ryan Ready	22	2001-04
9. Bill Bowler	20	1997-00
Scott Arniel	20	1996-99

MOST SHORTHANDED GOALS

171

171

2004-07

1996-99

PL	AYER	SHG	
1.,	John Albert	. 11	2011-16
2.	Jimmy Roy	10	1997-06
	Patrice Cormier	10	2011-18
4.	Jason Jaffray	- 8	05-09/10-15
	Pat Kavanagh	8	2001-04
6.	Alexandre Bolduc	6	2006-11
	Mike Brown	6	2005-08
8.	Tyler Bouck	. 5	2001-07
9.	Guillaume Desbiens	3 4	2008-11
10.	Eight tied with	3	

MOST GAME WINNING GOALS

2007-10

Michael Grabner

PLAYER	GWG	
Jason Jaffray	23	04-09/10-15
2. Jimmy Roy	17	1997-06
Michael Grabner	16	2007-10
 Patrice Cormier 	15	2011-18
5. Lee Goren	14	2004-07
6. Eric O'Dell	11	2011-15
Carl Klingberg	11	2011-15
Jason King	11.	02-06/11-13
9. JC Lipon	10	2013-18
John Albert	10	2011-16

MOST SHOTS ON GOAL

	901 0110100		,,,,
PL	AYER	SOG	
1.	Jason Jaffray	1107	04-09/10-19
2.	Jimmy Roy	1096	. 1997-08
3.	Brett Hauer	960	
4.	Jason King	733	02-06/11-13
5.	Patrice Cormier	674	2011-18
6.	JC Lipon	644	2013-18
7.	Lee Goren	623	2004-0
8.	Carl Klingberg	855	2011-15
	Nolan Baumgartner	625	02-05/07-1
10.	Brian Chanman	619	1997-03

	IVI	USI PENALIN	INITI	10169
	PL	AYER	PIM	
	1.	Jimmy Roy	1434	1997-06
	2.	Mike Ruark	838	1997-01
Ċ	3.	Brian Chapman	725	1997-03
8.	4.	JC Lipon	618	2013-18
	5.	Patrice Cormier	616	2011-18
	6.	Nathan McIver	570	2005-10
ŧ.	7.	Mike Brown	534	2005-08
	8.	Greg Pankewicz	468	1996-98
	9.	Michael Stewart	425	1998-00
	10.	Guillaume Desbiens	s 406	2008-11
		- 15 miles		

BEST PLUS/MINUS

	,,,,,,,,	
AYER	.+/-	
Jason Jaffray	61	04-09/10-15
Brian Chapman	47.	1997-03
Shaun Heshka	36	2006-09
Lee Goren	. 34	2004-07
Jimmy Roy	32	1997-06
Maxime Fortunus	. 29	2005-09
	h 27	2014-18
Michael Grabner	27	2007-10
Brad Moran	26	2006-08
Kevin Bieksa	26	03-06/07-08
	Jason Jaffray Brian Chapman Shaun Heshka Lee Goren Jimmy Roy Maxime Fortunus Peter Stoykewycl Michael Grabner Brad Moran	Jason Jaffray 61 Brian Chapman 47 Shaun Heshka 36 Lee Goren 34 Jimmy Roy 32 Maxime Fortunus 29 Peter Stoykewych 27 Michael Graber 27 Brad Moran 26

ALL-TIME SINGLE SEASON LEADERS - GOALIES

MOST GAMES PLAYED

IV	USI GAIVIES F	LAY	ED
PL	AYER	GP	
	Cory Schneider	60	. 2009-10
2.	Connor Hellebuyck	58	2014-19
.3.	Fred Brathwaite	58	1996-9
4.	Eddie Lack	53	2010-1
5.	Eric Comrie	- 51	2016-1
	Fred Brathwaite	51	1997-98
7.	Alex Auld	50	2004-09
8.	Wade Flaherty	49	2005-08
9.	Eric Comrie	46	2015-16
	Drew MacIntyre	46	2007-08
	Johan Hedberg -	46	. 2000-0

MOST WINS

AYER	Ŵ	2 to 100
Cory Schneider	35	2009-10
Connor Hellebuyck	58	2014-15
Eddie Lack	28	2010-11
Cory Schneider	28	2008-09
Wade Flaherty	26	2005-06
Drew MacIntyre	-25	2007-08
Alex Auld .	25	2004-05
Richard Shulmistra	25	1998-99
Drew MacIntyre	24	2006-07
Three tied with	53	
	Cory Schneider Connor Hellebuyck Eddie Lack Cory Schneider Wade Flaherty Drew MacIntyre Alex Auld Richard Shulmistřa Drew MacIntyre	Cory Schneider 35 Connor Hellebuyck 28 Eddie Lack 28 Cory Schneider 28 Wade Flaherty 26 Drew MacIntyre 25 Alex Auld 25 Brew MacIntyre 24

MOST LOSSES

PL	AYER	L	
1.	Eric Comrie	26	2016-17
2.	Eric Comrie	25	2015-16
3.	Eddie Pasquale	23	2012-13
7.	Cory Schneider	23	2009-10
5.	Connor Hellebuyck	55	2014-15
	Fred Brathwaite	55	1996-97
7.	Eddie Lack	51.	2010-11
8.	Alex Auld	19	2002-03
-8.	Drew MacIntyre	18	2007-08
	Four more tied with	18	

MOST TIES & OT/SO LOSSES

PL	AYER T/C	TL/S	OL OL
	Jason Elliott	. 8	. 1999-00
2.	Eric Comrie	7 -	2015-16
	Johan Hedberg	7	2000-01
	Richard Shulmistra	7	1998-99
5.	Eric Comrie	. 6	2016-17
	Peter Budaj	6	2014-15
6.	Connor Hellebuyck	5	2014-15
	Tyler Moss	5	2003-04
	Tyler Moss	5	5005-03
	Three more tied wit	h 5.	

BEST GAA (Min. 10 games)

PLAYER	GAA	
1. Curtis Sanford	1.73	2008-09
2. Cory Schneider	2.04	2008-09
3. Michael Hutchinson	12.08	2017-18
4. Drew MacIntyre	2.17	2006-07
5. Tyler Beskorowany	2.20	2013-14
6. Eddie Lack	2.26	2010-11
7. Cory Schneider	2.28	2007-08
8. Michael Hutchinson	12.30	2013-14
9. Drew MacIntyre	2.32	2007-08
10. Wade Flaherty	2.33	2004-05

MOST SAVES

INIOO I OWALO		
PLAYER	SVS	400
Cory Schneider	1687	2009-10
2. Connor Hellebuyck	1666	. 2014-15
Fred Brathwaite	1528	1996-97
4.° Eddie Lack	1474	2010-11
Eric Comrie	1389	2016-17
6. Fred Brathwaite	1354	1997-98
7. Eric Comrie	1323	2015-16
8. Wade Flaherty	1275	2005-06
9. Drew MacIntyre	1232	2007-08
10. Johan Hedberg	1193	2000-01
and the second of the second		

BEST SAVE % (Min. 10 games)

٠.	LOI ONE L 70 (II	mm. zo gu	mear
PL	AYER	SV%	
1.	Curtis Sanford	0.936	2008-09
2.	Michael Hutchinson	0.935	2017-18
3.	Tyler Beskorowany	0.932	2013-14
4.	Cory Schneider	0.928	2008-09
5.	Eddie Lack	0.926	2010-11
6.	Michael Hutchinson	0.923	2013-14
7.	Connor Hellebuyck	0.922	2015-16
	Drew MacIntyre	0.922	2006-07
	Johan Hedberg	0.922	1997-98
10.	Connor Hellebuyck	0.921	2014-15
	Drew MacIntyre	0.921	2007-08

MOST SHUTOUTS

		•	
PL	AYER	SO	
1.	Connor Hellebuyck	-6	2014-15
	Wade Flaherty	6	2005-06
3.	Eddie Lack	- 5	2010-11
	Cory Schneider	5	2008-09
5.	Connor Hellebuyck	4	2015-16
	Eddie Pasquale	4	2012-13
	Eddie Pasquale	.4	2011-12
	Cory Schneider	4	2009-10
	Wade Flaherty	4.	2004-05
	Two more tied with	.4	

ALL-TIME CAREER LEADERS - GOALTENDERS

MOST GAMES PLAYED

PLAYER	GP	
Alex Auld	148	2001-05
2. Eric Comrie	136	2013-18
Cory Schneider	136	2007-10
 Wade Flaherty 	117	2004-07
5. Eddie Pasquale	112	2011-14
6. Fred Brathwaite	109	1996-98
Connor Hellebuyck	88	2014-16
8. Drew MacIntyre	87	2006-08
9. Tyler Moss	74	2002-04
10. Johan Hedberg	.62	97-98/00-01/03-0

MOST WINS

PL	AYER	W	
1.	Cory Schneider	84	2007-10
2.	Alex Auld	69	2001-05
3.	Wade Flaherty	62	2005-07
4.	Eddie Pasquale	55	2011-14
5.	Eric Comrie	52	2013-18
5.	Drew MacIntyre	49	2006-08
6.	Fred Brathwaite	45	1996-98
7.	Connor Hellebuyck	41	2014-16
9.	Michael Hutchinson	34	13-14/17-18
10.	Johan Hedberg	31	97-98/00-01/03-04
	Tyler Moss	31	2002-04

MOST LOSSES

PL	AYER	L	
1.	Eric Comrie	67	2013-18
	Alex Auld	62	2001-05
3.	Eddie Pasquale	48	2011-14
4.	Cory Schneider	45	2007-10
5.	Fred Brathwaite	40	1996-98
6.	Connor Hellebuyck	37	2014-16
7.	Wade Flaherty	36	2004-07.
В.	Tyler Moss	31	2002-04
9.	Drew MacIntyre	30	5008-08
10	Eddie Lack	21	2010-11

MOST TIES & OT/SO LOSSES

PLAYER 1	/OTL/SOL				
1. Eric Comrie	16 2013-18				
2. Alex Auld .	11 2001-05				
Tyler Moss	10 2002-04				
 Wade Flaherty 	9 2004-07				
Jason Elliott	9 1999-00				
 Fred Brathwaite 	9 1996-98				
7 Johan Hedberg	8 97-98/00-01/03-04	4			
8. Richard Shulmist	ra 7 1998-99				
9. Connor Hellebuyo	k 6 2014-16				
Peter Budaj	6 . 2014-15				
Eddie Pasquale	6 2011-14				

BEST GAA (Min. 25 games)

PL	AYER	GAA	
1.	Michael Hutchinson	12.18	13-14/17-18
2.	Eddie Lack	2.26	2010-11
	Drew MacIntyre	2.26	2006-08
		2.31	2007-10
5.	Wade Flaherty	2.39	2004-07
6.	Christian Bronsard	2.44	1998-99
7.	Karl Goehring	2.52	2008-09
8.	Connor Hellebuyck	2.55	2014-16
	Eddie Pasquale	2.56	2011-14
10.	Manny Legace	2.59	1999-00

MOST SAVES

IVI	UJI JAVLJ			
PL	AYER	SVS		
ī.	Eric Comrie	3798	2013-18	
2.	Alex Auld	3687	2001-05	
3.	Cory Schneider	3549	2007-10	
3.	Fred Brathwaite	5885	1996-98	
	Eddie Pasquale	2866	2011-14	
6.	Wade Flaherty	2844	2004-07	
7.	Connor Hellebuyck	2516	2014-16	4
8.	Drew MacIntyre	2213	2006-08	
9.	Tyler Moss	1955	2002-04	
10.	Johan Hedberg	1640	97-98/00-01/03	3-04

REST SAVE % (Min 25 games)

DI	COLONNE YOU	nın. 20	gamesi
PL	AYER	SV%	200
1.	Michael Hutchinson	0.930	13-14/17-18
2.	Eddie Lack	0.926	2010-11
3.	Connor Hellebuyck	0.921	2014-16
	Cory Schneider	0.921	2007-10
	Drew MacIntyre		
6.	Christian Bronsard	0.918	1998-99
7.	Jason Elliott	0.917	1999-00
8.	Wade Flaherty	0.916	2004-07
9.	Karl Goehring	0.914	2008-09
10.			97-98/00-01/03-04
	Manny Legace	0.913	1999-00

MOST SHUTOUTS

		_	
PL	AYER .	SO	340 A
1.	Cory Schneider	12	2007-10
2.	Wade Flaherty	15 .	2004-07
3.	Connor Hellebuyck	10	2014-16
	Alex Auld	10	2001-05
	Eddie Pasquale	9	2011-14
6.	Eric Comrie	6	2013-18
	Tyler Moss	6	2002-04
8.	Michael Hutchinson	5	13-14/17-18
	Eddie Lack	5	2010-11
	Drew MacIntyre	5	2006-08

Bolded players on opening night roster



ALL-TIME ROOKIE LEADERS - SKATERS

	_					
	M	OST GAMES P	LÀ۱	/ED		١
	PL	AYER	GP		4	P
	1.	Bill Sweatt ·	80	2010-11		-1.
		Kevin Bieksa	80	2004-05		2
	3.	Mason Appleton	76	2017-18		3
	ř.	Sami Niku	76	2017-18		- 4
		Brenden Kichton	76	2013-14		
	6.	Michael Grabner	74	2007-08		6
		Kirill Koltsov	74	2003-04		7
		Sean Tallaire	74	1996-97		8
ì	9.	Chase De Leo	73	2015-16		
		Three more tied at	73			
				100		

IV	OST POINTS		
PL	AYER ·	PTS	
-1.	Mason Appleton	66	2017-18
2.	Sami Niku	54	2017-18
3.	Sean Tallaire	50	1996-97
- '4.	Jack Roslovic	48	2016-17
	Brenden Kichton	48	2013-14
6.	Bill Sweatt	46	2010-11
7.	Sergei Shirokov	45	2009-10
8.	Kyle Connor	44	2016-17
	Chase Balisy	44	2014-15
	Michael Grabner	33	2007-08

MOST SHORTHANDED GOAL

M	OST GOALS				
PL	AYER .	G		100	
1.	Kyle Connor :	25	1	2016-17	
2.	Mason Appleton	55		2017-18	
	Sergei Shirokov	55		2009-10	
	Michael Grabner	55		2007-08	
5.	Chase Balisy	21		2014-15	
	Sean Tallaire	21		1996-97.	
7.	Jason King	- 20		2002-03	
	Alex Korolyuk	20		1996-97	
9.	Chase De Leo	19		2015-16	
	Bill Sweatt	19.		2010-11	

MOST ASSISTS					
PL	AYER	A			
1.	Mason Appleton	44 .	2017-18		
2.	Sami Niku	38	2017-18		
	Brenden Kichton	38	2013-14		
4.	Jack Roslovic	35	2016-17		
5.	JC Lipon	32 .	2013-14		
•	Sean Tallaire	- 29	1996-97		
7.	Bill Sweatt	27	2010-11		
	Kevin Bieksa	27	2004-05		
9.	Kirill Koltsov	25	2003-04		
10.	Five tied with	23			

MOST POWER PLAY GOALS				
PL	AYER	PPG	A 4	
1.	Michael Spacek	10	2017-18	
	Sami Niku	10	2017-18	
3.	Kyle Connor	. 9	2016-1	
	Chase De Len	. 9	2015-16	

P	LAYER	PPG		PLAYER	S
1.	Michael Spacek	10	2017-18	1. Mike S. Brown	
	Sami Niku	10	2017-18	2. Cam Maclise	
3.	Kyle Connor	. 9	2016-17	John Albert	
	Chase De Leo	9	2015-16	Carl Klingberg	
5.	Mason Appleton	. 8	2017-18	Alex Klingberg	
	Dan DeSalvo	8	2016-17	6. Dan DeSalvo	
7.	Chase Balisy	6.	2014-15	Chase Balisy	
8.	Brendan Lemieux	5	2016-17	Bill Sweatt	
1	Zach Redmond	. 5	2011-12	Sergei Shirokov	
. •	Three more tied a	t 5		Six more tied with	
Ü	and the second				

3		

2005-06 2017-18 2011-12 2011-12

2011-12 2016-17 2014-15 2010-11 2009-10

MOST GAME WINNING GOALS					
PLAYER	GWG				
1. Mason Appleton	6	2017-18			
2. Bill Sweatt	5	2010-11			
Michael Grabner	5	2007-08			
4. Kyle Connor	. 4	2016-17			
Brandon Reid	4	2001-02			
Vlad Serov	. 4	1999-00			
7. Jack Roslovic	3	2016-17			
Dan DeSalvo	3	2016-17			
Chase Balisy	. 3	2014-15			
Seven more tied w	ith 3				

MOST SHOTS ON GOAL				
PLAYER	SOG .			
Sean Tallaire	215	1996-		
2. Chase De L'eo	191	2015-		
2 Macon Appleton	100	2017		

Sean Tallaire	215	1996-97
2. Chase De L'eo	191	2015-16
3. Mason Appleton	190	2017-18
4. Kevin Bieksa	189	2004-05
5. Michael Grabner	185	2007-08
6. Bill Sweatt	173	2010-11
7. Cody Hodgson	166	2010-11
8. Sergei Shirokov	158	2009-10
9. Carl Klingberg	157	2011-12
10. Kyle Connor	151	2016-17
. Jason King	151	5005-03

V	OST PENALTY	MI	NU	TES
PL	AYER	PIM		
1.	Kevin Bieksa	192		2004-05
2.	Adam Keefe	158		2005-06
3.	Mike S. Brown	139		2005-06
	JC Lipon	136		2013-14
5.	Jimmy Roy	133		1997-98
6.	Brendan Lemieux	130		2016-17
7.	Rick Rypien	122		2005-06
8.	James Demone	121		2005-06
	Pierre-Cedric Labrie			2007-08
10.	Alexandre Burrows	107		2004-05

DECT DI HE/MINHE

DEST PLUS/INITINOS							
PLAYER	+/-	19 P					
 Kevin Bieksa 	21	2004-05					
2. Sami Niku	17	2017-18					
Mason Appleton	- 14	2017-18					
 Vlad Serov 	14	. 1999-00					
Raymond Sawada	12	2008-09					
6. John Albert	. 10 "	2011-12					
7. Jake Kulevich	9	2017-18					
Zach Redmond	9	2011-12					
Alex Edler	9	2006-07					
10. Brenden Kichton	8	2013-14					

ALL-TIME ROOKIE LEADERS BY POSITION

	ATIA	

SEASON

GOALS • 25 Kyle Connor (2016-17)

Bill Sweatt (2010-11)

POINTS · 46 Bill Sweatt (2010-11) CENTRE SEASON

GOALS • 20

Alex Korolyuk (1996-97)

ASSISTS · 35

POINTS · 48

Jack Roslovic (2016-17)

Jack Roslovic (2016-17)

RIGHT WING SEASON

GOALS • 22 Mason Appleton (2017-18) Michael Grabner (2007-08)

ASSISTS · 44 Mason Appleton (2017-18)

POINTS · 66 Mason Appleton (2017-18) GOALS • 16 Sami Niku (2017-18)

SEASON

DEFENCEMEN

Sami Niku (2017-18) Brenden Kichton (2013-14)

POINTS • 54 Sami Niku (2017-18)

ALL-TIME ROOKIE LEADERS - GOALTENDERS

MOST GAMES PLAYED

٠PL	AYER ·	GP	<u> </u>
1.	Connor Hellebuyck	. 28	2014-15
2.	Eddie Lack	53	2010-11
3.	Eric Comrie	46	2015-16
	Eddie Pasquale	38	. 2011-12
5.	Cory Schneider	36	2007-08

MOST WINS

PΙ	.AYER	W	
1.	Connor Hellebuyck	58	2014-15
	Eddie Lack	58	2010-11
3.	Eddie Pasquale	53	2011-12
	Cory Schneider	21	2007-08
5.	Christian Bronsard	15	1998-99

MOST LOSSES

141	OO! LOUGED		
PL	AYER	L	
1.	Eric Comrie	25	2015-16
2.	Connor Hellebuyck	55,	2014-15
3.	Eddie Lack	21	2010-11
4:	Eddie Pasquale	12	2011-12
	Cory Schneider	12	2007-08

MOST TIES & OT/SO LOSSES

	PL	AYER T/C	TL/SC	IL
	1.	Eric Comrie	7	2015-16
	2.	Connor Hellebuyck	5	2014-15
٠.	3.	Eddie Lack	. 4	2010-11
		Christian Bronsard	4 -	1998-99
	5.	Cory Schneider	. 2	2007-08

BEST GAA (Min. 10 games)

PL	AYER	GAA	
1.	Eddie Lack	2.26	2010-11
2.	Cory Schneider	2.28	2007-08
3.	Eddie Pasquale	2.41	2011-12
4.	Christian Bronsard	2.44	1998-99
5.	Connor Hellebuyck	2.58	2014-15

MOST SAVES

PΙ	.AYER 🙏	SVS	100
1.	Connor Hellebuyck	1666	2014-15
2.	Eddie Lack	1474	2010-11
3.	Eric Comrie	1323	2015-16
4.	Eddie Pasquale	894	2011-12
5.	Cory Schneider	848	2007-08

BEST SAVE % (Min. 10 ga

	mm zo gu	
PLAYER	SV% ·	
1. Eddie Lack	0.926	2010-11
2. Connor Hellebuyck		2014-15
3. Christian Bronsard		1998-99
4. Cory Schneider	0.916	2007-08
5. Rob McVicar	0.913	2003-04

MOST SHUTOUTS

PL	AYER	50	
1.	Connor Hellebuyck	6	2014-15
2.	Eddie Lack	5	2010-11
3.	Eddie Pasquale	4	2011-12
4.	Cory Schneider	3	1998-99
5.	Four tied at	1	

LEADERS BY SEASON

į	GAMES P	LAYED		GOALS			ASSISTS
	SEASON :	PLAYER GP		SEASON .	PLAYER	G	SEASON PLAYER A
1	1996-97	Scott McCrory 82		1996-97	Greg Pankewicz	32	1996-97 Scott McCrory 47
10	1997-98	Brett Hauer 82		1997-98	Greg Pankewicz	42	1997-98 Brett Hauer 48
1	1998-99	Bill Bowler, Jason MacDonald, 82	10 M	1998-99	Scott Thomas	45	1998-99 • Bill Bowler • 67
		Jeff Parrott		1999-00	Mike Prokopec	23	1999-00 Brett Hauer 47
	1999-00	Brian Chapman 80		2000-01	Rusty Fitzgerald	30.	2000-01 Steve Brule 48
11	2000-01	Brett Hauer, Sean Pronger 82		2001-02	Andre Savage	35	2001-02 Steve Kariya 37
		Doug Ast, Brian Chapman	200	2002-03	Ryan Ready	24	2002-03 Brandon Reid 36
- 7	2001-02	Andre Savage 76		2003-04	Pat Kavanagh, Fedor Fedorov	23	2003-04 Brandon Reid . 39
. 7	2002-03	Tyler Bouck 76		2004-05	Lee Goren	32	2004-05 Peter Sarno 66
. 1	2003-04	Jimmy Roy, Mikko Jokela 78		2005-06	Jesse Schultz	37 .	2005-06 Craig Darby 36
- 3	2004-05	Peter Sarno, Jeff Heerema, 80		2006-07	Jason Jaffray	35	2006-07 Brad Moran 47
		Kevin Bieksa, Tomas Mojzis		2007-08	Brad Moran, Michael Grabner	22	2007-08 Brad Moran 55
- 7	2005-06	Jesse Schultz, Craig Darby 80		2008-09	Jason Krog, Michael Grabner	*30 *	2008-09 - Jason Krog 56
	2006-07	Jason Jaffray 77	42	2009-10	Marco Rosa, Sergei Shirokov	55	2009-10 Marco Rosa 33
	2007-08	Shaun Heshka, Greg Classen 77		2010-11	Sergei Shirokov	55	2010-11 Sergei Shirokov 36
	2008-09	Guillaume Desbiens 78	42 min 1997	2011-12	Jason King	55	2011-12 Spencer Machacek, 32
	2009-10	Travis Ramsey, Marco Rosa 80		2012-13	Eric O'Dell	29	Jason DeSantis
	2010-11	Bill Sweatt 80		2013-14	John Albert	28	2012-13 Jason Jaffray 33
	2011-12	Kevin Clark, Zach Redmond 72		2014-15	Chase Balisy	21	2013-14 Jason Jaffray 41°
	2012-13	Ben Maxwell * 74		2015-16	Scott Kosmachuk, Chase De Leo		2014-15 Will O'Neill 38
i	2013-14	Jason Jaffray, Andrew Gordon, 76	* 1 - 1 - 1 - 1 - 1 - 1 - 1 - 1 - 1 - 1	2016-17	Kyle Connor	25	2015-16 Brenden Kichton 30
		Brenden Kichton		2017-18	Buddy Robinson	25	2016-17 Jack Roslovic 35
	2014-15	Austen Brassard 75					2017-18 Mason Appleton 44
	2015-16	Austen Brassard 75		1944			
	2016-17 🐬	Kevin Czuczman 76		75 Mg - 1			
- 6	2017-18	Mason Appleton, Sami Niku 76			and the second second		

POINTS

	SEASON	DIAVED	PTS
		PLAYER	
	1996-97	Scott McCrory	. 71
	1997-98	Greg Pankewicz	76
	1998-99	Bill Bowler	93
	1999-00	Bill Bowler	62
	2000-01	Steve Brule	69
	2001-02	Steve Kariya	62
	2002-03	Brandon Reid	54
	2003-04	Brandon Reid	.58
	2004-05	Peter Sarno	82
	2005-06	Jesse Schultz	67
	2006-07	Jason Jaffray	81
	2007-08	Brad Moran	. 77
	2008-09	Jason Krog	86
	2009-10	Marco Rosa	55
	2010-11	Sergei Shirokov	58
	2011-12	Spencer Machacek	50
	2012-13	Eric O'Dell	55
ď	2013-14	Jason Jaffray	59
	2014-15	Will O'Neill	48
	2015-16	Brenden Kichton	41
	2016-17	Jack Roslovic	48
	2017-18	Mason Appleton	66
		Commence of the Commence of th	₩
			•

PENALTY MINUTES

SEASON *	PLAYER		PIM
1996-97 .	Jeff Ricciardi		271
1997-98	Greg Pankewicz		246
1998-99	Jason MacDonald		283.
1999-00	Mike Ruark		261
2000-01	Mel Angelstad		535
2001-02	Regan Darby		196
2002-03	John Craighead		109
2003-04	Jimmy Roy		186
2004-05	Wade Brookbank		285
2005-06	Adam Keefe		158
2006-07 •	Mike Brown		194
2007-08	Mike Brown	10	-201
2008-09	Zack FitzGerald		209
2009-10	Tommy Maxwell		256
2010-11	Guillaume Desbiens		104
2011-12	Garth Murray		112
2012-13	Dean Arsene .	15	98
2013-14 *.	JC Lipon		136
2014-15	JC Lipon		163.
2015-16	Darren Kramer		138
2016-17	Brendan Lemieux		130
2017-18	Brendan Lemieux		170
	** ** ** ** ** ** ** ** ** ** ** ** **		

SHORTHANDED GOALS

PUWERP	LAY GUALS				SHUKIH	ANDED GUALS	
SEASON	PLAYER	PPG	100		SEASON	PLAYER	SH
1996-97	Scott McCrory	. 11	2		1996-97	Randy Gilhen, Alexander Korlyuk	. 2
1997-98	Greg Pankewicz	13			1997-98	Ralph Intranuovo, Jason Christie	a 1
1998-99	Scott Thomas	16				Joe Frederick, Scott Thomas,	
1999-00	Mike Prokopec	13				Brian Secord	
2000-01	Steve Brule	. 11			1998-99	Rhett Gordon, Jimmy Roy,	1
2001-02	Andre Savage	12				Michael Stewart, Mike Ruark	
.2002-03	Ryan Ready	11	1		1999-00	Jim Montgomery, Shawn Burr,	1
2003-04	Fedor Fédorov	10		7.7	30	Rusty Fitzgerald, Jimmy Roy	
2004-05	Lee Goren	. 16			2000-01	Dmitri Leonov	3
2005-06	Jesse Schultz, Lee Goren	11			2001-02	Jimmy Roy	.4
2006-07	Jason Jaffray	16	40.00		2002-03	Pat Kavanagh	3
2007-08	Brad Moran, Colby Genoway			4 J	2003-04	Pat Kavanagh	4
2008-09	Jason Krog	10 8			2004-05	Jason King	. 2
2009-10	Marco Rosa				2005-06	Mike Brown	5
2010-11-	Mark Flood	5			2006-07	Jason Jaffray	5
2011-12	Jason King	, 9	100		2007-08	Alexandre Bolduc	3
2012-13	Eric O'Dell	10			2008:09	Nolan Baumgartner,	5
2013-14	Jerome Samson	- 11	1			Guillaume Desbiens, Michel Oue	llet
2014-15	Will O'Neill	. 8	Sec. 3.		2009-10	Mike Keane	5
2015-16	Chase De Leo	. 9			2010-11	Garth Murray	3
2016-17	Kyle Conner	9			2011-12	Jason Jaffray	3
2017-18	Michael Spacek, Sami Niku	10		t el	2012-13	Aaron Gagnon	5
				100	2013-14	John Albert	6
					2014-15	John Albert	3
					2015-16	JC Lipon	3

PLUS/MINUS

PLU5/IVII	NUS	
SEASON	PLAYER	+/-
1996-97	Chris Kontos	+9
1997-98	Brian Chapman	+17
1998-99	Brett Hauer, Kent Fearns,	+17
	Rhett Gordon	
1999-00	Vlad Serov	+14
2000-01	Brian Chapman	+17
2001-02	Jimmy Roy	+55
2002-03	Nolan Baumgartner	+15
2003-04	Jaroslav Obsut	. +9
2004-05	Lee Goren	+51
2005-06	Nathan McIver	+18
2006-07	Jason Jaffray	+12
2007-08	Jannik Hansen	+53
2008-09	Jason Krog	+55
2009-10	Peter Olvecky	+12
2010-11	Lee Sweatt	+15
2011-15	Arturs Kulda	+18
2012-13	Eric O'Dell	+9
2013-14	Ben Chiarot	+56
2014-15	Kyle MacKinnon	+3
2015-16	Joel Armia, Dan DeSalvo,	+3
	Brandon Denham	
2016-17	JC Lipon	+11
2017-18	Peter Stoykewych	+58

GAME WINNING GOALS

ONIVIE VI	THUTHO COVER	
SEASON	PLAYER	GW
1996-97	Scott McCrory	5
1997-98	Kent Fearns	6
1998-99	Scott Thomas	. 8
1999-00	Mike Prokopec	6
2000-01	Sean Pronger	5
2001-02	Pat Kavanagh, Brad Leeb	5
5005-03	Brandon Reid	- 4
2003-04	Pat Kavanagh	6
2004-05	Ryan Kesler	.6
2005-06	Jesse Schultz	6
2006-07	Jason Jaffray	. 9
2007-08	Brad Moran	6
2008-09	Michael Grabner	8
2009-10	Peter Olvecky	5
2010-11	Sergei Shirokov, Bill Sweatt,	. 5
	Marco Rosa	
2011-12	Spencer Machacek	-4
2012-13	Eric O'Dell, Spencer Machacel	< 4
2013-14	Kael Mouillierat	6
2014-15	Carl Klingberg	5
2015-16	Austen Brassard	6
2016-17	Kyle Connor	. 4
2017-18	JC Lipon, Mason Appleton	. 6
42		



LEADERS BY SEASON

	SHOTS						٦,	GAMES P	LAYED - GOALTENDE	RS				WINS			
	SEASON	:	PLAYER	SOG				SEASON	PLAYER		GP			SEASON	PLAYER		W
	1996-97		Greg-Pankewicz	251		•	, i i	1996-97	Fred Brathwaite	100	58			1996-97	Fred Brathwaite*.	4.5	55
	1997-98		Greg Pankewicz	288		10.50	.]	1997-98	Fred Brathwaite		51			1997-98	Fred Brathwaite		23
	1998-99		Brett Hauer	261			. 1	1998-99	Richard Shulmistra		44		٠.	1998-99	Richard Shulmistra		25
	1999-00		Brett Hauer	533			1	1999-00	Jason Elliott		43			1999-00	Jason Elliott		19
	2000-01		Steve Brule	283			í	2000-01	Johan Hedberg		46		• •	2000-01	Johan Hedberg		23
	2001-02		Andre Savage, Ryan Ready	182			á	2001-02	Alfie Michaud		32			2001-02	Alfie Michaud		16
	2002-03		Ryan Ready	199		100	. 6	2002-03	Tyler Moss		42			2002-03	Tyler Moss		21
	2003-04		Pat Kavanagh	173			É	2003-04	Alex Auld		40		. 5	2003-04	Alex Auld		18
ķ	2004-05		Lee Goren	241				2004-05	Alex Auld		50			2004-05	Alex Auld.		25
	2005-06		Jesse Schultz	172				2005-06	Wade Flaherty		49.			2005-06.	Wade Flaherty		26
	2006-07		Jason Jaffray	229				2006-07	Drew MacIntyre		41			2006-07	Drew MacIntyre		24
	2007-08		Brad Moran, Michael Grabner	185			. 5	2007-08	Drew MacIntyre		46			2007-08	Drew MacIntyre	**	25
	2008-09		Michael Grabner	538				2008-09	Cory Schneider		40			2008-09	Cory Schneider		58
	2009-10		Marco Rosa	198				2009-10	Cory Schneider		60			2009-10	Cory Schneider		35
	2010-11		Sergei Shirokov	181			á	2010-11	Eddie Lack		53	1.0		2010-11	Eddie Lack		58
	2011-12		Spencer Machacek	166	ď.			2011-12	Eddie Pasquale		38			2011-12	Eddie Pasquale		53
	2012-13		Ben Maxwell	• 1/3	Ψ.			2012-13	Eddie Pasquale ,		43			2012-13	Mark Dekanich		16
	2013-14		Jerome Samson	214				2013-14	Eddie Pasquale		31			2013-14	Eddie Pasquale,		17
	2014-15		Will O'Neill	194			. 6	2014-15	Connor Hellebuyck		- 58				Michael Hutchinson		
	2015-16		Chase De Leo	191				2015-16	Eric Comrie		46 .			2014-15	Connor Hellebuyck		58
	2016-17		Kevin Czuczman	190	5			2016-17 🕶	Eric Comrie		51			2015-16	Connor Hellebuyck, Eric	Comrie	13
	2017-18		Buddy Robinson	204			á	2017-18	Eric Comrie		34			2016-17	Eric Comrie		19
														2017-18	Eric Comrie		18
	A-1						33				100						4

GOALS AGAINST AVERAGE

DUALD	HONTHOL MACHAGE		
SEASON	PLAYER		GAA
1996-97	Fred Brathwaite		3.40
1997-98	Johan Hedberg	A.	2.58
1998-99	Christian Bronsard		2.44
1999-00	Manny Legace		2.59
2000-01	Jeff Salajko		2.51
2001-02	. Alfie Michaud		2.68
2002-03	Alex Auld		2.64
2003-04	Alex Auld		2.55
2004-05	Wade Flaherty		2.33
2005-06	Wade Flaherty		2.40
2006-07	Drew MacIntyre		2.17
2007-08	Cory Schneider		2.28
2008-09	Cory Schneider		2.04
2009-10	Cory Schneider		2.51
2010-11	Eddie Lack		2.26
2011-12 🛂	Eddie Pasquale		2.41
2012-13	Eddie Pasquale		2.79
2013-14	Tyler Beskorowany		2.20
2014-15	Eric Comrie		2.27
2015-16	Connor Hellebuyck		2.49
2016-17	Ondrej Pavelec		2.78
2017-18	Michael Hutchinson		2.08

SHIITOLITS

SEASON	PLAYER		SO
1996-97	Fred Brathwaite		1
1997-98	Rich Parent		3
1998-99 *	Richard Shulmistra		2
1999-00	Manny Legace	100	2
2000-01	Ken Wregget .		2
2001-02	Alfie Michaud		4
2002-03	Tyler Moss, Alex Auld		3
2003-04	Alex Auld		4
2004-05	Wade Flaherty		4
2005-06	Wade Flaherty		6
2006-07	Drew MacIntyre		3
2007-08	Cory Schneider		3
2008-09	Cory Schneider		5
2009-10	Cory Schneider		4
2010-11	Eddie Lack		5
2011-12	Eddie Pasquale		4
2012-13	Eddie Pasquale		4
2013-14	Michael Hutchinson		3
2014-15	Connor Hellebuyck	e	6
2015-16	Connor Hellebuyck		4
2016-17	Eric Comrie		3
2017 10	Mitabasel Historia Lancas Cal-	- CIL	2

LOSSES

LOSSES		
SEASON	PLAYER	L
1996-97	Fred Brathwaite	55
1997-98	Fred Brathwaite	18
1998-99	Richard Shulmistra	11
1999-00	Manny Legace	18
2000-01	Johan Hedberg, Ken Wregget	13
2001-02	Martin Brochu	14
2005-03	Alex Auld	19
2003-04 .	Alex Auld, Tyler Moss	16
2004-05	Alex Auld	18
2005-06	Wade Flaherty	17
2006-07	Drew MacIntyre	12
2007-08	Drew MacIntyre	18
2008-09	Cory Schneider	10
2009-10	Cory Schneider	53
2010-11	Eddie Lack	21
2011-12	Eddie Pasquale, David Aebischer	12
2012-13	Eddie Pasquale	53
2013-14	Eddie Pasquale	13
2014-15	Connor Hellebuyck	55
2015-16	Eric Comrie	25
2016-17	Eric Comrie	56
2017-10	Eric Comrio	12

TTES AND OT/SO LOSSES

	LIES VIAD	O I / JO LOJJEJ		
	SEASON	PLAYER	T/OTL/S	SOL
	1996-97	Fred Brathwaite,	100	5
		Vincent Riendeau		
	1997-98	Fred Brathwaite		4
	1998-99	Richard Shulmistra		7
	1999-00	Jason Elliott	100	9
	2000-01	Johan Hedberg	1	7
	2001-02	Martin Brochu		3 -
	2002-03	Tyler Moss		5
	2003-04 _	Tyler Moss		5
	2004-05	Alex Auld	-t-	4
	2005-06	Wade Flaherty .		4
	2006-07	Drew MacIntyre		-5
	2007-08	Drew MacIntyre, Cory So	chneider .	2
	2008-09	Cory Schneider		1
	2009-10	Cory Schneider		5
	2010-11	Eddie Lack		4
	2011-12	David Aebischer		2
	2012-13	Eddie Pasquale		4
	2013-14	Tyler Beskorowany		2
١.	2014-15	Peter Budaj		6
	2015-16	Eric Comrie		7 :
	2016-17	Eric Comrie,		6
	2017-18	Michael Hutchinson		4.

SAVE PERCENTAGE

SAVE PER	CENTAGE		
SEASON.	PLAYER		SV%
1996-97	Fred Brathwaite . *	100	0.901
1997-98	Johan Hedberg		0.922
1998-99	Christian Bronsard		0.918
1999-00	Jason Elliott		0.917
2000-01	Jeff Salajko		0.917
2001-02	Alfie Michaud		0.907
5005-03	Tyler Moss	100	0.909
2003-04	Alex Auld		0.915
2004-05	Wade Flaherty		0.918
2005-06	Wade Flaherty		0.919
2006-07	Dov Grumet-Morris		0.960
2007-08	Drew MacIntyre		0.921
2008-09	Cory Schneider		0.928
2009-10	Cory Schneider		0.919
2010-11	Eddie Lack		0.926
2011-12	Eddie Pasquale		0.911
2012-13	Eddie Pasquale		0.907
2013-14	Tyler Beskorowany	1.0	0.932
2014-15	Connor Hellebuyck		0.921
2015-16	Connor Hellebuyck		0.922
2016-17	Ondrej Pavelec .		0.917
2017-18	Michael Hutchinson		0.935

SAVES

JAVEJ			
SEASON	PLAYER		SVS
1996-97	Fred Brathwaite		1528
1997-98	Fred Brathwaite		1354
1998-99	Richard Shulmistra		1153
1999-00	Jason Elliott		1187
2000-01	Johan Hedberg		1193
5001-05	Alfie Michaud		760
2002-03	Tyler Moss		1166
2003-04	Alex Auld	Page 1	1071
2004-05	Alex Auld		1178
2005-06	Wade Flaherty	1	1275
2006-07	Drew MacIntyre		981
2007-08	Drew MacIntyre		1232
2008-09	Cory Schneider		1014
2009-10	Cory Schneider		1687
2010-11	Eddie Lack		1592
2011-12	Eddie Pasquale		894
2012-13	Eddie Pasquale		1109
2013-14	Eddie Pasquale		863
2014-15	Connor Hellebuyck		1666
2015-16	Eric Comrie		1323
2016-17	Eric Comrie		1389
2017-18	Eric Comrie		947

SCORING RECORDS BY POSITION

LEFT WING

SEASON

GOALS • 35 Jason Jaffray (2006-07)

ASSISTS · 46 Jason Jaffray (2006-07)

POINTS · 81 Jason Jaffray (2006-07)

GOALS • 158 Jason Jaffray (2004-09/2010-15)

ASSISTS · 244 Jason Jaffray (2004-09/2010-15)

POINTS · 402 Jason Jaffray (2004-09/2010-15)

CENTRE

SEASON

GOALS • 35 Andre Savage (2000-01)

ASSISTS • 67 Bill Bowler (1998-99)

POINTS · 93 Bill Bowler (1998-99)

CAREER

GOALS ∙ 96 Patrice Cormier (2011-18)

ASSISTS · 134 Bill Bowler (1997-2000)

POINTS · 195 Patrice Cormier (2011-18)

RIGHT WING

SEASON

GOALS · 45 Scott Thomas (1998-99)

ASSISTS • 44 Mason Appleton (2017-18)

POINTS:76 Greg Pankewicz (1997-98)

CAREER

G0ALS • 80 Lee Goren (2004-07)

ASSISTS • 109 JC Lipon (2013-18)

POINTS · 171 Lee Goren (2004-07)

DEFENCEMEN

SEASON

GDALS : 17 Brett Hauer (2000-01)

ASSISTS . 56 Brett Hauer (1998-99)

POINTS • 71 Brett Hauer (1998-99)

CAREER

GOALS • 58

Brett Hauer (1997-2001)

ASSISTS · 193 Brett Hauer (1997-2001)

POINTS · 251 Brett Hauer (1997-2001)

GOALTENDER

SEASON

GOALS • 1 Drew MacIntyre (20/2/2008), Fred Brathwaite (11/19/1996)

ASSISTS • 5 Fred Brathwaite (1996-97)

POINTS · 6 Fred Brathwaite (1996-97)

CAREER

GOALS • 1

Drew MacIntyre (2006-08), Fred Brathwaite (1996-98)

ASSISTS • 9 Fred Brathwaite (1996-98)

POTNTS - 10 Fred Brathwaite (1996-98)

Bolded players on opening night roster

PLAYER STREAKS

SKATER STREAKS

GOAL STREAK • 7 games Jason Jaffray (12/28/2006 - 1/17/2007)

ASSIST STREAK • 11 games Brett Hauer, 14 assists (10/23/1998 - 11/20/1998)

POINTS STREAK • 12 games Aaron Gagnon, 10 goals • 9 assists (2/26/2013 - 3/30/2013) Sergei Shirokov, 10 goals • 5 assists (12/17/2010 - 1/15/2011)

MULTI-POINT GAME STREAK • 7 games Brad Moran, 5 goals + 11 assists (3/15/2008 - 3/28/2008)

POINTS STREAK FROM START OF MOOSE CAREER

· 11 games Steve Kariya, 3 goals + 9 assists (10/5/2001 - 10/27/2001)

GOAL STREAK FROM START OF MOOSE CAREER

• 5 games Chris Herperger, 5 goals (1/21/2003 - 1/28/2003)

GOALTENDING STREAKS

MOST CONSECUTIVE STARTS • 18 Eric Comrie (12/12/2015 - 1/22/2016)

MOST CONSECUTIVE STARTS FROM SEASON START- 7

Jason Elliott (10/1/1999 - 10/17/1999)

MOST CONSECUTIVE GAMES PLAYED • 21 Connor Hellebuyck (1/3/2015 - 2/21/2015)*

LONGEST WINNING STREAK • 10 Cory Schneider (10/17/2008 - 11/20/2008)

LONGEST UNBEATEN STREAK • 13

Cory Schneider (10/17/2008 - 1/10/2009)

LONGEST LOSING STREAK . 5 Mark Dekanich (11/17/2012 - 12/12/2012)*

LONGEST WINLESS STREAK · 8 Eric Comrie (1/16/2016 - 2/4/2016)

CONSECUTIVE SHUTOUT MINUTES • 179:56

Tyler Moss: 31:12 @ Cleveland (12/16/2003) 60:00 @ Albany(12/17/2003) + 60:00 vs. Grand Rapids (12/19/2003) + 28:44 vs. Grand Rapids (12/21/2003)

^{* -} Statistics accumulated while playing as the St. John's IceCaps



TEAM STREAKS

WINNING STREAK • 10 games Twice: 3/2/2008 - 3/28/2008 6 10/18/2000 - 11/17/2000

WINNING STREAK AT HOME • 9 games Twice: 10/17/2009 - 11/28/2009 & 2/3/2007 - 3/10/2007

WINNING STREAK ON ROAD • 8 games Twice: 1/9/2009 • 1/24/2009 6 2/24/2008 • 3/28/2008

LOSING STREAK · 8 games

1/25/2001 - 2/11/2001

LOSING STREAK @ HOME • 7 games* 12/17/2012 - 1/12/2013

LOSING STREAK ON ROAD • 7 games 2/7/2017 - 3/15/2004

CONSECUTIVE GAMES GAINING A POINT • 16 11/15/2017 - 12/22/2017 (15-0-0-1)

CONSECUTIVE GAMES GAINING A POINT @ HOME • 13

10/15/2017 - 12/22/2017 (10-0-1-2)

CONSECUTIVE GAMES GAINING A POINT ON ROAD • 15

10/7/2011 - 12/31/2011

WINLESS STREAK · 9 games 1/16/2016 - 2/4/2016

WINLESS STREAK @ HOME · 8 games*

2/24/2013 - 3/9/2013

WINLESS STREAK ON ROAD • 13 games

12/2/2015 - 1/30/2016

CONSECUTIVE SHUTOUTS STREAK · 2 games

Five times, most recently 2/7 vs. Portland 6 2/10/2015 vs. Hartford (Connor Hellebuyck)

CONSECUTIVE SHUTOUT MINUTES • 179:56

31:12 (Tyler Moss @ Cleveland 12/16/2003) +

60:00 (Tyler Moss @ Albany12/16/2003) + 60:00 (Tyler Moss vs. Grand Rapids 12/19/2003) + 28:44 (Tyler Moss vs. Grand Rapids 12/21/2003)

CONSECUTIVE 40+ SHOT GAMES • 4 games Twice - 12/9 - 12/15/2001 @ Chicago (42), vs. Chicago (46), vs. Hamilton (47), vs. Hamilton (45) &

10/25 - 10/30/2011 vs. Portland (41), vs. Portland (42), @ Springfield (41), @ Providence (43)

MULTI-POINT GAMES

SIX-POINT GAMES			- 20		
PLAYER	PTS	VS	SCORE	DATE	
Pankewicz, Greg	4g + 2a	MIL	6-1	April 9, 1997	
SIX-POINT GAMES: 1		¥	100		•
				**	

FIVE-POINT GAMES

PLAYER	PTS	VS	SCORE	DATE
McCrory, Scott	3g + 2a	MIL	. 7-1	March 4, 1997
Purdie, Brad	. 1g + 4a	UTA	9-2	February 14, 1998
Hauer, Brett	2g + 3a	KC.	. 6-3	October 3, 1999
Bohonos, Lonny	1g + 4a	MCH	7-5	November 10, 1999
Hauer, Brett	Og + 5a	ORL	6-5	January 22, 2000
Sarno, Peter	2g + 3a	CLE	7-2	April 15, 2005
Raymond, Mason	3g + 2a	ROC	5-3	November 21, 2007
Lipon, JC	1g + 4a	TOR	6-5	February 6, 2016
Robinson, Buddy	1g + 4a	BEL	7-3	December 15, 2018
FIVE-POINT GAMES: 9	*			

FOUR-POINT GAMES

PLAYER	PTS	VS	SCORE	DATE
Pankewicz, Greg	2g + 2a	UTA	6-4	December 27, 1996
Kontos, Chris	2g + 2a	MIL	7-1	February 9, 1997
Arniel, Scott	2g + 2a	SAN	5-6	March 18, 1997
Tallaire, Sean	lg + 3a	SAN	5-6	March 18, 1997
McCrory, Scott	1g + 3a	MIL	6-1	April 9, 1997
Pankewicz, Greg	4g + 0a	KC ·	7-2	October 29, 1997
Pankewicz, Greg	3g + 1a	KC .	5-0	January 10, 1998
Arniel, Scott	3g + 1a	UTA	9-2	February 14, 1998
Intranuovo, Ralph	1g + 3a	UTA	9-2	February 14, 1998
Frederick, Joe	3g + 1a	SAN-	8-2	March 29, 1998
Pankewicz, Greg	1g + 3a	SAN	8-2	March 29, 1998
Tardif, Patrice	2g + 2a	KC	5-2	November 20, 1998
Gordon, Rhett	• 0g + 4a	· °KC	5-2	November 20, 1998
MacDonald, Jason	2g + 2a	KC-	5-2	November 20, 1998
Bowler, Bill	3g + 1a	HOU	5-3	February 5, 1999
Bowler, Bill	2g + 2a	LVG	7-0	March 17, 1999
Intranuovo, Ralph	1g + 3a	LVG	6-4	April 6, 1999
Bowler, Bill	2g + 2a	LVG	6-4	April 6, 1999

FOUR-GOAL GAMES

PLAYER	VS	SCORE	DATE
Pankewicz, Greg	MIL	6-1	April 9, 1997
Pankewicz, Greg	KC	7-2.	October 29, 1997
Reid, Brandon	SAN	5-0 🍻	February 20, 2004
Jaffray, Jason	CHI	7-4	October 24, 2006
FOUR-GOAL GAMES: 4	The second		

FOUR-GOAL GAMES VS. MOOSE

I DOIL DONE ONIVIED I	O. IVIOUUL				
PLAYER	VS	SCORE	DATE		
Felsner, Brian	CIN	6-7	March 2, 2001		
Skille, Jack	SPR	7-8	April 4, 2014*		
FOUR-GOAL GAMES VS MOI	ISE : 2		and the second		

* - Statistics accumulated while playing as the St. John's IceCaps

FOUR-POINT GAMES	CONT.			
PLAYER	PTS	VS S	SCORE	DATE
Montgomery, Jim	0g + 4a	MCH	7-5	November 10, 1999
Bohonos, Lonny	2g + 2a	DET	4-2	December 3, 1999
Chapman, Brian	0g + 4a	*KC	6-2	March 4, 2000
Brule, Steve	1g + 3a	. KC	5-4	December 29, 2000
Kesa, Dan	1g + 3a	-KC	5-4	December 29, 2000
Hauer, Brett	2g + 2a	CIN	7-6	March 2, 2001
Chubarov, Artem	1g + 3a	QUE	6-4	November 8, 2001
Hay, Darrell	lg + 3a	WOR	6-4	October 12, 2002
Farkas, Jeff	0g + 4a . *	WOR	6-4	October 12, 2002
Kavanagh, Pat	: 3g + 1a	ноц	5-2	February 19, 2003
Koltsov, Kirill	2g + 2a	SJS	4-6	October 11, 2003
Fedorov, Fedor	. 1g + 3a	SJS	4-6	October 11, 2003
Kesler, Ryan	2g + 2a	SJS	6-2	October 13, 2003
Reid, Brandon	4g + 0a	SAN .	5-0	February 20, 2004
Kavanagh, Pat	2g + 2a	HAM	6-3	April 10, 2004
Heerema, Jeff	0g + 4a	ROC	7-2	October 15, 2004
Goren, Lee	3g + la	ROC	7-2	October 15, 2004
Schultz, Jesse	3g + 1a	TOR	5-2	March 12, 2006
Goren, Lee	2g + 2a	CLE	8-1	April 15, 2006
King, Jason	2g + 2a	CLE	8-1	April 15, 2006
Jaffray, Jason	4g + 0a	CHI	7-4	October 24, 2006
Moran, Brad	1g + 3a	ROC	6-4	January 4, 2007
Hansen, Jannik	1g + 3a	SAN	4-2	March 20, 2008
Genoway, Colby	1g + 3a	TOR ·	6-0.	April 5, 2008
Krog, Jason	3g + 1a	GRA	6-4	January 16, 2009
Shirokov, Sergei	0g + 4a	SA	5-0	February 12, 2011
Cormier, Patrice	3g + 1a.	HER	6-1	March 9, 2012*
Mouillierat, Kael 🥻	0g + 4a	CT	5-1	February 20, 2013*
O'Dell, Eric	2g + 2a	MCH.	4-5	March 1, 2013*
Mouillierat, Kael	3g + 1a	HFD	6-2	January 25, 2014*
Gordon, Andrew	2g + 2a	POR	7-5	February 18, 2014*
Samson, Jerome	1g + 3a	WOR	6-0	April 18, 2014*
O'Dell, Eric	3g + 1a	TOR	6-5	December 13, 2014*
Jaffray, Jason	2g + 2a -	HAM :	4-2	December 19, 2014*
Morrissey, Josh	0g + 4a	CHI	5-2	February 14, 2016
Roslovic, Jack	2g + 2A	CHI	6-4	November 17, 2017 •
FOUR-POINT GAMES: 54				

HAT-TRICKS

MOOSE HAT-TRI			700				MOOSE HAT-TRICKS CONT.			9		
PLAYER		VS	SCOR	E ·	DATE		Lipon, JC	RFD		8-1	November 28, 2017	
Jensen, Chris		ĹB	5-3		October 6, 1996		Robinson, Buddy	CHI	14.5	3-4	January 5, 2017	
Tallaire, Sean		CHI	7-2		November 22, 1996		Lipon, JC	BAK		4-1	April 6, 2018	
McCrory, Scott	100	CLV	6-4	4	February 21, 1997		HAT-TRICKS: 51	100				
McCrory, Scott	100	MIL	7-1		March 4, 1997		HAT-TRICKS VS. MOOSE					
Pankewicz, Greg	10 miles 2	LVG	4-6		March 9, 1997	100	PLAYER	VS	9	CORE	DATE	
Pankewicz, Greg		KC	. 4-3		October 9, 1997		Ciavaglia, Peter	DET		8-1	December 11, 1996	_
Intranuovo, Ralph		MIL	4-1		October 11, 1997		Boyce, Ian	KC.		6-1	January 29, 1997	
Pankewicz, Greg	200	CHI	4-1		January 7, 1998		Christian, Jeff	CLV		4-5	February 22, 1997	
Pankewicz, Greg	4.5	KC	5-0		January 10, 1998		Kesa, Dan	DET		7-2	April 1, 1997	
Arniel, Scott		UTA	9-2		February 14, 1998		Bruce, David	KC		6-4	April 13, 1997	
Thomas, Scott		LVG	6-3		February 24, 1998		Shafranov, Konstantine	FTW		5-4	March 24, 1998	
Frederick, Joe		SAN	8-2		March 29, 1998		Augusta, Patrik	LB		6-2	October 16, 1998	
Bowler, Bill	4.0	HOU	• 5-3		February 5, 1999		Darby, Craig	MIL.	٠.	6-1	February 16, 1999	
Roy, Jimmy		MIL	7-1		November 14, 1999		Loach, Lonnie	KC		3-2	March 12, 1999	
Fitzgerald, Rusty		KC.	6-2		March 4, 2000		Maltais, Steve	CHI		5-3	October 17, 1999	
Pronger, Sean		KC	5-3		October 18, 2000		Maltby, Shawn	DET		4-5	November 23, 1999	
Fitzgerald, Rusty		KC	4-2		November 15, 2000		Maltais, Steve	CHI	- 4	6-5	March 24, 2000	
Brule, Steve		DET	10-3		December 27, 2000		Maltais, Steve	CHI				
Ready, Ryan		LOW.	5-3		November 3, 2002			SJS		6-1 4-0	April 11, 2001	
Kavanagh, Pat		HOU	5-2		February 19, 2003		House, Bobby			3-2	October 20, 2001	
Bouck, Tyler		UTA	. 4-2		January 3, 2004	4	Botterill, Jason	SJN			October 26, 2001	
Goren, Lee		ROC	7-2		October 15, 2004		Swanson, Brian	HAM.		7-2	November 17, 2001	
King, Jason		CLE	6-4		October 16, 2004		House, Bobby	SJS		7-4	February 10, 2002	
Goren, Lee		CIN	4-1		December 2, 2004		Chimera, Jason	HAM		4-3	April 6, 2002	
Roy, Jimmy		SAN	3-0		January 13, 2005		Ryder, Michael	HAM		8-5	January 25, 2003	
Smith, Nathan					March 19, 2005		Zalesak, Miroslav	CLE		6-1	December 13, 2003	
							Zalesak, Miroslav	CLE		5-2	December 31, 2003	
Goren, Lee		SYR	3-1		April 5, 2005		Perezhogin, Alexander	HAM		6-1	April 8, 2004	
Balej, Jozef		ROC	5-6	+2	December 2, 2005		MacLean, Donald	GRA		4-2	November 20, 2005	d
Schultz, Jesse		TOR	5-2		March 12, 2006	4000	Larman, Dan	ROC	4	6-5	December 2, 2005	77
Raymond, Mason		ROC 🐣	5-3		November 21, 2007		Durno, Chris	MIL		7-4	February 17, 2006	
Jaffray, Jason		SYR	· 4-6		November 23, 2007		Paille, Daniel	ROC		6-2	March 11, 2006	
Jaffray, Jason		HER	4-2		February 28, 2008		Milroy, Duncan	HAM		4-5	November 21, 2006	
Jaffray, Jason		TOR	4-2		November 15, 2008		Boyd, Dustin	HAM		0-3	January 26, 2011	
Cullen, Mark		SAN	5-2		November 20, 2008		Hamilton, Ryan	TOR		3-5	February 16, 2011	
Grabner, Michael		OW	6-1		January 9, 2009	400	Rallo, Greg	TEX	. **	1-5	March 20, 2011	
Krog, Jason		GRA	6-4		January 16, 2009		Palushaj, Aaron	HAM.		3-6	April 8, 2011	
Klingberg, Carl	(4) (4)	HAM	6-2		October 15, 2011*		Palmieri, Kyle	SYR		3-5	December 7, 2011*	
Jaffray, Jason		CT .	8-4		November 12, 2011*		Sexton, Dan	SYR		4-6	March 3, 2012*	
Cormier, Patrice 🗼		HER	6-1		March 9, 2012*	43	Klinkhammer, Rob	POR	14 L	8-7	October 23, 2012*	
Machacek, Spencer		IAM	6-0	100	March 14, 2012*		Dumont, Gabriel	HAM	197	3-6	December 28, 2012*	
O'Dell, Eric		SPR	3-6		April 7, 2012*		Kolarik, Chad	WB/S		4-5	April 14, 2013*	
O'Dell, Eric	1.40	CT	5-1		February 20, 2013*	190	Brennan, T.J.	TOR		3-6	October 12, 2013*	
O'Dell, Eric		PRO	5-1		October 5, 2013*		Trupp, Evan	WOR		3-6	February 27, 2015*	
Mouillierat, Kael		HFD '	. 6-5		January 25, 2014*		Asuchak, Spencer	CHI		2-8	December 2, 2015	
O'Dell, Eric	10 Mg 13	TOR	6-5		December 13, 2014*		Perlini, Brendan	TUC		2-5	January 10, 2017	
De Leo, Chase	1 1	MIL .	5-7		December 19, 2015		Pirri, Brandon	CHI		3-4	January 5, 2017	
Country Detries		RFD	5-2		February 17, 2016	199	Turgeon, Dominic	GR	2	0-5	February 17, 2018	
Cormier, Patrice												
Lodge, Jimmy		SA	5-2		April 15, 2016		HAT-TRICKS vs MOOSE : 42	·		0.0	rebluary 11, cuto	

^{* -} Statistics accumulated while playing as the St. John's IceCaps



SHUTOUTS

MOOSE SHUTOUTS	<u> </u>	8 (1 <u>2 2 4</u> 4 2 2 2	GOALTENDER	VS	SCORE	DATE
	VS SCORE	DATE	MacIntyre, Drew	ROC	1-0	October 16, 2007
	MCH 1-0	December 29, 1996	Schneider, Cory	HAM	2-0	March 7, 2008
	.VG 4-0	December 31, 1997	MacIntyre, Drew	TOR	3-0	March 8, 2008
	KC 5-0	January 10, 1998	Schneider, Cory	HER	5-0	March 15, 2008
	JTA 2-0	February 7, 1998	Schneider, Cory	TOR	6-0	April 5, 2008
	JTA 2-0	February 27, 1998	Schneider, Cory	PEO	4-0	November 2, 2008
	SAN. 7-0	March 28, 1998	Schneider, Cory	MIL	4-0	January 14, 2009
	JTA 3-0	December 11, 1998	Sanford, Curtis	LAK	1-0	January 17, 2009
	CLV 6-0	February 14, 1999	Schneider, Cory	. LAK	5-0	February 2, 2009
	.VG 7-0	March 17, 1999	Schneider, Cory	PRO	4-0	February 15, 2009
	LB 3-0	April 7, 1999	Sanford, Curtis	PEO	4-0	February 27, 2009
Legace, Manny H	IOU 2-0	February 19, 2000	Schneider, Cory	PRO	2-0	March 7, 2009
Elliott, Jason H	IOU 1-0	March 10, 2000	Schneider, Cory	CHI	1-0	October 23, 2009
Legace, Manny N	MCH 3-0	April 7, 2000	Schneider, Cory	LE	1-0	December 18, 2009
Hedberg, Johan	GR 0-1.	January 17, 2001	Schneider, Cory	ABB	3-0	January 13, 2010
	KC 3-0	January 24, 2001	Schneider, Cory	GR	4-0	March 20, 2010
	KC. 🔨 3-0	February 24, 2001	Lack, Eddie	- HOU	1-0	December 18, 2010
	SJS 4-0	October 19, 2001	Weiman, Tyler	. ABB	4-0	January 3, 2011
	GJN 3-0	October 27, 2001	Lack, Eddie	MIL	3-0	January 13, 2011
	CHI 4-0	December 27, 2001	Lack, Eddie	SA	5-0	February 12, 2011
	GRA 4-0	January 16, 2002	Lack, Eddie	ROC	·1-0	February 23, 2011
	GRA 5-0	March 15, 2002	Lack, Eddie	TOR	1-0	February 27, 2011
	GJN 6-0	March 20, 2002	Mannino, Peter	MCH	1-0	October 8, 2011*
	IAR 1-0	March 29, 2002	Aebischer, David	HAM	4-0	December 2, 2011*
	3RI 4-0	December 6, 2002	Pasquale, Eddie	POR	3-0	January 28, 2012*
	3RI 4-0	December 28, 2002	Pasquale, Eddie	PRO	2-0	February 7, 2012*
	JTA 4-0		Pasquale, Eddie	HAM		March 14, 2012*
		January 2, 2003	Pasquale, Eddie	WBS	2-0	March 24, 2012*
	IAR 4-0 SJN 3-0	January 11, 2003	Pasquale, Eddie	PRO	6-0	November 25, 2012*
		March 8, 2003	Pasquale, Eddie	ALB	1-0	November 30, 2012*
	MIL 2-0	March 19, 2003	Dekanich, Mark	PRO	4-0	December 16, 2012*
	3-0	December 10, 2003				
	/LB 2-D	December 17, 2003	Pasquale, Eddie	NOR	1-0	January 19, 2013*
	GR 3-0	December 19, 2003	Pasquale, Eddie	BNG	1-0	February 2, 2013*
	SAN 5-0	February 20, 2004	Dekanich, Mark	·HAM ,	5-0	March 15, 2013*
	MIL 3-0	March 2, 2004	Pasquale, Eddie	WBS	5-0	December 6, 2013*
	CLE 0-0	March 10, 2004	Olkinuora, Jüssi	HAM	3-0	December 14, 2013*
	ALB 3-0	March 16, 2004	Hutchinson, Michael	MCH	5-0	January 20, 2014*
	CLE 4-0	December 27, 2004	Hutchinson, Michael	BNG	1-0	March 1, 2014*
Flaherty, Wade (CHI 6-0	January 1, 2005	Hutchinson, Michael	WOR	6-0	April 18, 2014*
Flaherty, Wade (CLE 3-0	January 5, 2005	Hellebuyck, Connor	TOR	2-0	November 18, 2014*
Auld, Alex S	SAN 3-0	January 13, 2005	Hellebuyck, Connor	HER	2-0	November 23, 2014*
Auld, Alex G	GRA 2-0	January 31, 2005	Hellebuyck, Connor	MCH	1-0	January 6, 2015*
Flaherty, Wade H	IOU 2-0	March 20, 2005	Hellebuyck, Connor	POR	1-0	February 7, 2015*
	MIL 1-0	October 14, 2005	Hellebuyck, Connor	HFD	3-0	February 10, 2015*
Flaherty, Wade (CLE 2-0	October 29, 2005	Hellebuyck, Connor	WOR	2-0	February 28, 2015*
	SAN 4-0	November 2, 2005	Hellebuyck, Connor	CHA	3-0	November 7, 2015
	CLE 3-0	November 26, 2005	Comrie, Eric	LE	.4-0	January 13, 2016
	SAN 1-0	December 17, 2005	Hellebuyck, Connor	. SA	3-0	March 4, 2016
	OR 1-0	December 31, 2005	Hellebuyck, Connor	LE	4-0	March 18, 2016
	ROC 1-0	January 2, 2006	Hellebuyck, Connor	STK	3-0	March 21, 2016
	PHI 2-0	January 14, 2006	Comrie, Eric	SA S	2-0	January 20, 2017
	SYR 1-0		Comrie, Eric	RFD	0-1	February 22, 2017
		November 18, 2006	Comrie, Eric	CLE	1-0	April 14, 2017
	PEO 3-0 IAM 3-0	December 10, 2006	Comrie, Eric	MIL	3-0	November 25, 2017
		January 12, 2007	Hutchinson, Michael	CLE	4-0	December 2, 2017
	ROC 3-0	February 18, 2007	Comrie, Eric	CHI	2-0	February 24, 2018
	OR 3-0	March 2, 2007		CLE	4-0	
	PEO 4-0	March 18, 2007	Hutchinson, Michael	LLE	4"0	April 12, 2018
	WA 3-0	April 6, 2007	MOOSE SHUTOUTS: 115			
Grumet-Morris, Dov F	PEO 2-0	April 7, 2007			Carlo Ca	1 1 1 1 1 1 1 1 1 1 1 1 1 1 1 1 1 1 1

SHUTOUTS VS. MOOSE							GOALTENDER	VS .	S	CORE	DATE
GOALTENDER	VS .	SCORE		DATE			Tordjman, Josh	SAN		1-0	December 7, 2008
Duffus, Parris	LVG	1-0	-	October 11, 1996			Curry, John	WBS		1-0	October 29, 2009
Racine, Bruce	SAN	4-0	2	November 29, 1996			Climie, Matt	TEX		4-0	November 6, 2009
Draper, Tom	LB	4-0		January 3, 1997		4	Reimer, James	TOR	100	2-0	February 20, 2010
Fernandez, Manny	MCH .	1-0		February 1, 1997			Pogge, Justin	SAN.		4-0	February 26, 2010
Young, Wendell	CHI	3-0		October 2, 1997			MacDonald, Joey	GR		1-0	October 15, 2010
Salajko, Jeff	KC .	6-0		November 29, 1997			Bacashihua, Jason	LE		5-0	October 31, 2010
Legace, Manny	LVG	1-0		December 7, 1997			Toivonen, Hannu	RFD		1-0	November 18, 2010
Buzak, Mike	LB	3-0		February 25, 1998		1	Gerber, Martin	OKC		4-0	December 4, 2010
Young, Wendell	CHI	5-0		February 9, 2000			Sanford, Curtis	HAM		3-0	January 26, 2011
Trefi lov. Andrei	CHI			February 25, 2000			Curry, John	WBS		2-0	March 15, 2011
Racine, Bruce	KC	1-0		March 3, 2000			Lawson, Nathan	HAM		4-0	October 14, 2011*
Khabibulin, Nikolai	LB	3-0		March 31, 2000			Zatkoff, Jeff	MCH		3-0	March 18, 2012*
Tabaracci, Rick	UTA	2-0		April 4, 2000			Tokarski, Dustin	NOR		2-0	March 28, 2012*
Maracle, Norm	ORL	3-0		October 14, 2000			Johnson, Chad	POR		4-0	October 24, 2012*
Fountain, Mike	GR	1-0		January 17, 2001			Bobkov, Igor	NOR	40	2-0	October 28, 2012*
Maracle, Norm	ORL	.4-0		January 25, 2001			Johnson, Chad	POR		3-0	November 2, 2012*
Shulmistra, Richard	CHI	3-0		January 31, 2001			Svedberg, Niklas	PRO		3-0	November 4, 2012*
	UTA	2-0		February 4, 2001			Holtby, Braden	HER		4-0	December 12, 2012*
Bales, Mike	ORL	1-0					Thiessen, Brad	WBS		3-0	January 23, 2013*
Fankhouser, Scott	KC	3-0		February 9, 2001			Sateri, Harri	WOR	- 1	4-0	February 6, 2013*
Michaud, Alfie				March 14, 2001			Zatkoff, Jeff	WBS		3-0	April 13, 2013*
Chabot, Frederic	HOU	2-0		April 1, 2001			Grubauer, Philipp	HER		4-0	October 19, 2013*
Shulmistra, Richard	CHI	3-0 4-0		April 15, 2001			Grosenick, Troy	WOR		3-0	November 2, 2013*
Minard, Mike	UTH			October 20, 2001			Deslauriers, Jeff	WBS		3-0	December 7, 2013*
Alban, Chad	GR .	2-0 4-0		January 19, 2002			Berube, Jean-Francois	MCH		6-0	January 18, 2014*
Lamothe, Marc				November 12, 2003			Murray, Matt	WBS		1-0	November 29, 2014*
Fichaud, Eric	HAM .	1-0		March 2, 2003			Grubauer, Philipp	HER		1-0	November 30, 2014*
Damphousse, J-F	HAM	5-0		October 24, 2003			Dell. Aaron	· WOR		1-0	December 5, 2014*
Michaud, Olivier		6-0		January 10, 2004			Bibeau, Antoine	TOR		4-0	
Morrison, Michael	TOR	4-0		January 23, 2004							December 14, 2014*
MacDonald, Joey	GR	4-0		February 13, 2004			Berube, Jean-Francois	MCH POR		4-0 3-0	December 31, 2014*
Leclaire, Pascal	SYR	1-0		March 6; 2004	200	٠.	McKenna, Mike	POR	2	6-0	January 16, 2015*
Schaefer, Nolan	CLE 🛌	0-0		March 10, 2004			McKenna, Mike	PDR PRO		3-0	March 25, 2015*
Moss, Tyler	TOR	· 3-0		March 13, 2004			Smith, Jeremy	ONT			April 3, 2015*
Moss, Tyler	EDM	-3-0		October 22, 2004			Budaj, Peter	LE		1-0 2-0	October 17, 2015
Lehtonen, Kari	CHI	1-0		March 12, 2005			Korpisalo, Joonas			2-0	October 24, 2015
Sanford, Curtis	PEO	4-0		October 21, 2005			Copley, Pheonix	CHI			November 1, 2015
Beauchemin, Rejean	PHI	3-0		October 13, 2006			Bernier, Jonathan	TOR	20	9-0	December 6, 2015
Reid, Scott	MIL ·	5-0		October 20, 2006			Madore, Rob	TOR		3-0	January 8, 2016
Howard, Jimmy	GRA	4-0		November 3, 2006			Budaj, Peter	ONT		4-0	January 30, 2016
Popperle, Tomas	SYR	1-0		January 26, 2007			Forsberg, Anton	LE		5-0	March 19, 2016
Halak, Jaroslav	HAM	3-0		January 27, 2007		- 0	Bibeau, Antoine	TOR		4-0	October 23, 2016
Popperle, Tomas	SYR	3-0		February 24, 2007			Stalock, Alex	IA	197	1-0	November 22, 2016
Kochan, Dieter	HOU	5-0		March 21, 2007			Sparks, Garret	TOR		1-0	February 18, 2017
Ellis, Dan	IWA	1-0		April 1, 2007		٠,	Johansson, Lars	RFD		1-0	February 22, 2017
Stephan, Tobias	IWA	4-0		November 30, 2007			Grosenick, Troy	. SJ		3-0	March 31, 2017
Schaefer, Nolan	HOU	3-0		January 10, 2008			Bow, Landon	TEX		4-0	January 19, 2018
Price, Carey	HAM .	2-0		February 2, 2008			Coreau, Jared	GR		1-0	February 15, 2018
Gherson, Robert	CHI	. L.0		February 10, 2008			Coreau, Jared	. GR		5-0	February 17, 2018
Berkhoel, Adam	GRA	1-0		February 23, 2008		1	SHUTOUTS VS. MOOSE: 98		2		

^{* -} Statistics accumulated while playing as the St. John's TceCans



ALL-TIME OVERTIME RESULTS

2000-01	OPPONENT	RESULT SO	ORE	OT WINNER		2008-09	OPPONENT	RESULT	SCORE	OT WINNER
November 3, 2000	@ Houston		3-2	Scott Thomas (0:18)		December 31, 2008	Chicago	. Won .	- 2-1	Guillaume Desbiens (1:47)
November 4, 2000	@ Houston	Won	2-1	Brett Hauer (3:31)	¥1	January 7, 2009 .	Hartford	Won	-3-2	Nolan Baumgartner (4:58)
January 2, 2001	a Milwaukee	Lost	1-2 🛶	Andrew Berenzweig (2:36)		January 24, 2009	@ Syracuse	Won	3-5	Shaun Heshka (2:25)
March 10, 2001	@ Milwaukee	Lost	2-3	Ville Peltonen (1:23)		March 27, 2009	Hamilton	Won	2-1	Nolan Baumgartner (1:48)
April 10, 2001	@ Cincinnati	Lost	2-3	Craig MacDonald (1:22)	•	April 10, 2009	@ Toronto	Lost	3-4	Tim Stapleton (2:16)
2 wins, 3 losses, 6	SOW, 9 SOL					4 wins, 1 loss, 6 SO	W, 6 SOL	5.4	8 1	
2001-02	OPPONENT	RESULT SO		OT WINNER		2009-10	OPPONENT	RESULT		OT WINNER
October 12, 2001 .	St. John's		3-4	Don MacLean (1:43)		October 19, 2009	@ Hamilton	"Won"	2-1	Nolan Baumgartner (2:49)
October 26, 2001	Saint John		2-3	Jason Botterill (2:36)		October 24, 2009	@ Milwaukee	Lost	5-3	Ben Guite (4:12)
November 11, 2001	Utah		2-1	Brad Leeb (3:25)		October 29, 2009	Wilkes-Barre	Lost	1-0	Ryan Bayda (0:39)
February 22, 2002	Hamilton		5-6	Kevin Brown (3:36)		November 21, 2009	Hamilton	Lost	5-4	P.K. Subban (3:53)
March 30, 2002	@ Hartford		3-4	Dave MacIsaac (3:07)		November 27, 2009	@ Peoria	Lost	2-1	Steve Wagner (0:36)
April 3, 2002	@ Chicago	Won	5-4	Brandon Reid (4:08)		January 12, 2010	@ Abbotsford	Won	4-3	Lawrence Nycholat (0:39)
2 wins, 4 losses, 4	ties					February 5, 2010 March 6, 2010	San Antonio © Grand Rapids	Lost Won.	5-4 2-1	Kevin Porter (0:45) Mario Bliznak (3:55)
2002-03	OPPONENT	RESULT SC	ORE	OT WINNER		3 wins, 5 losses, 8				
October 30, 2002	@ Hartford	Won	4-3	Fedor Fedorov (1:45)						
December 13, 2002	 Manchester 	Won	4-3	Fedor Fedorov (2:15)		2010-11	OPPONENT	RESULT	SCORE	OT WINNER
February 1, 2003	@ Hamilton	Won	3-2	Justin Kurtz (0:51)		January 4, 2011	@ Abbotsford	• Won	2-1	Sergei Shirokov (0:33)
March 20, 2003	@ Grand Rapids	Lost	3-4	Stacy Roest (4:34)	*	January 15, 2011	Milwaukee	· Lost ,	3-2	Linus Klasen (0:29)
March 22, 2003	@ Chicago	Lost	2-3	Ben Simon (2:16)		1 win, 1 loss, 9 SOW	, 6 SOL		100	
March 30, 2003	Providence	Won	4-3	Pat Kavanagh (0:34)		and the second				and the second
April 4, 2003	@ St. John's	· Won · ·	3-2	Jason King (0:58)		2011-12	OPPONENT	RESULT		OT WINNER
5 wins, 2 losses, 8	ties					October 21, 2011	Bridgeport	Lost	4-3	Jeremy Colliton (2:44)
3.5						. October 29, 2011	@ Springfield	Lost	4-3	Nick Holden (2:18)
2003-04	OPPONENT	RESULT SC		OT WINNER		October 30, 2011	@ Providence	Lost	4-3	Andrew Bodnarchuk (0:18)
October 16, 2003	@ Chicago		3-4	Simon Gamache (2:19)		November 25, 2011	Toronto	Lost	4-3	Jeff Finger (4:31)
December 5, 2003	Rochester		4-3	Pat Kavanagh (4:39)		January 15, 2012	WB/Scranton	Lost	4-3	Ben Street (1:33)
December 12, 2003	@ Syracuse		5-4	Nolan Baumgartner (1:54)	٠,.	January 20, 2012	@ Connecticut	Won	2-1	Jason Jaffray (0:16)
January 16, 2004	@ Cincinnati		3-4	Alexei Smirnov (4:59)		February 8, 2012	Providence	Won	2-1	Jason DeSantis (2:26)
February 25, 2004	Albany		3-2	Pat Kavanagh (2:40)		2 wins, 5 losses, 4 s	SOW, 3 SOL	**************************************		
March 19, 2004	@ Syracuse	Won	5-4	Kirill Koltsov (4:15)		V. 6.		- N		
4 wins, 2 losses, 11	l ties					2012-13	OPPONENT	RESULT		OT WINNER
2222						October 23, 2012	Portland	Won	8-7	Alex Burmistrov (1:03)
2004-05	OPPONENT	RESULT SC		OT WINNER		November 3, 2012	@ Worcester	Won	3-5	Paul Postma (4:48)
October 29, 2004	@ Rochester		3-2	Nolan Baumgartner (0:23)		December 15, 2012	@ Springfield	Won	3-2	Ivan Telegin (0:56)
November 27, 2004	Milwaukee		2-1	Ryan Kesler (4:58)		December 29, 2012	@ Syracuse	Won	5-4	Ben Chiarot (4:40)
December 28, 2004	@ Cleveland		2-3	Ryane Clowe (1:41)		January 5, 2013	Manchester	Lost	3-2	Slava Voynov (3:01)
February 18, 2005	Edmonton		3-2	Jason King (2:24)		March 30, 2013	@ Worcester	Won	5-4.	Ben Maxwell (0:23)
March 6, 2005	Rochester		4-5	Thomas Vanek (1:37)		April 5, 2013	Toronto	Lost	3-2	Greg Scott (2:20)
March 11, 2005	@ Grand Rapids		2-3	Blake Sloan (0:30)		April 14, 2013	WB/Scranton	Lost **	5-4	Chad Kolarik (2:09)
April 1, 2005	@ Syracuse	Won	3-2	Justin Morrison (0:24)		5 wins, 3 loses, 2 S	OW, 5 SOL			
4 wins, 3 losses, 3	SUW, 7 SUL					2013-14	OPPONENT	RESULT	CCODE	OT WINNED
2005-06	OPPONENT	RESULT SO	יחסב	OT WINNER		October 4, 2013	Providence .	Inst	SCORE 4-3	OT WINNER Nick Johnson (2:04)
November 11, 2005	@ Rochester		5-6	Chris Thorburn (1:51)		November 13, 2013	Worcester	Won	3-2	Jerome Samson (0:26)
December 29, 2005	Toronto		3-2	Ryan Bayda (1:10)		March 8, 2014	Bridgeport	Won	3-2	Adam Lowry (4:35)
January 6, 2006	@ Toronto		4-5	Tyler Beechey (0:40)		April 4, 2014	Springfield	Inst	8-7	Sean Collins (2:50)
January 8, 2006	@ Cleveland		4-5	Matt Carkner (0:42)		2 wins, 2 losses, 5 9		LUST	01 .	Jean Collins (E.Ju)
January 27, 2006	@ Philadelphia		2-J	Ryan Bayda (1:28)		E Wills, E 103565, J	3011, 3 30L			
February 25, 2006	Wilkes-Barre		2-3.	Erik Christensen (4:03)		2014-15	OPPONENT	RESULT	SCORE	OT WINNER
March 3, 2006	@ Omaha		2-3	Carsen Germyn (1:05)		October 10, 2014	@ Providence	Won	2-1	Joe Morrow (0:56)
March 10, 2006	@ Hamilton		1-2	Maxim Lapierre (3:10)		October 17, 2014	*WB/Scranton	Lost :	2-1	Reid McNeill (2:56)
March 29, 2006	Toronto		4-3	Jesse Schultz (0:24)		October 22, 2014	Binghamton	Lost	3-2	Chris Wideman (6:19)
March 31, 2006	Grand Rapids		4-5	Bryan Helmer (3:37)		November 14, 2014	Hamilton	Lost	2-1	Charles Hudon (1:45)
3 wins, 7 losses, 4			130	Digan nomor (o.o.)		November 22, 2014	@ Lehigh Valley	Won	2-1	Julien Brouillette (3:43)
0 IIII.o, 1 100000, 1						December 9, 2014	Providence	Lost	5-4	Craig Cunningham (1:02)
2006-07	OPPONENT	RESULT SO	ORE	OT WINNER		December 13, 2014	@ Toronto	Won	6-5	Mike Cornell (1:21)
October 4, 2006	a Wilkes-Barre		2-3	Erik Christensen (4:43)		January 6, 2015	Manchester	Won	1-0	Ben Walker (2:58)
November 17, 2006	@ Rochester		3-4	Kamil Kreps (0:13)		January 14, 2015	Portland	Won	2-1	Carl Klingberg (2:11)
November 25, 2006	Milwaukee		1-2	Ramzi Abid (4:15)		January 17, 2015	Portland	Won	3-2	Carl Klingberg (0:37)
November 29, 2006	@ Hershev		5-4	Dustin Wood (4:52)		February 15, 2015	Worcester -	Won	5-4	Brenden Kichton (3:25)
December 17, 2006	@ San Antonio		3-4	Donald MacLean (0:42)		February 20, 2015	a Manchester	Won	4-3	Patrice Cormier (5:02)
December 20, 2006	Hamilton		2-1	Brandon Reid (4:46)		February 21, 2015	a Manchester	Lost	3-2	Colin Miller (6:30)
December 30, 2006	Syracuse		4-5	Mark Hartigan (1:50)		March 6, 2015	Albany	Wnn	2-1	John Albert (1:42)
January 26, 2007	@ Syracuse		0-1	Jamie Pushor (2:18)		March 13, 2015	Manchester	Won	5-4	Jordan Hill (1:17)
February 2, 2007	Chicago		2-3	Brian Fahey (4:46)	4	March 21, 2015	@ Manchester	Lost	2-1	Brian O'Neill (3:07)
February 16, 2007	@ Syracuse		3-2	Mike Keane (1:49)		March 28, 2015	@ Worcester	Lost	3-2	Matt Taormina (2:38)
3 wins, 7 losses, 4			- To	mino noono (E-10)		April 18, 2015	Springfield	Lost	4-3	Sean Collins (3:30)
	·		er en			10 wins, 8 losses, 5				
2007-08	OPPONENT	RESULT SC	ORE	OT WINNER						化二氯磺基二溴
October 13, 2007	Grand Rapids	Lost	3-4 ·	Carl Corazzini (1:51)		artin de la company			4	

4-5 3-2 3-2 2-1

2-3

Won

Won

Won, Lost Colin Stewart (2:45) PP Nathan McIver (4:37)

Evan McGrath (2:18)

Brad Moran (3:45) Drew MacIntyre (4:04) EN

November 24, 2007 @ Lake Erie December 22, 2007 Hamilton

3 wins, 3 losses, 3 SOW, 4 SOL

@ Rockford

@ Chicago

@ Grand Rapids

February 7, 2008 February 20, 2008 April 12, 2008

2015-16	OPPONENT		RESULT	S	CORE		OT WINNER	
October 17, 2015	Ontario		Lost		0-1		Valentin Zykov (4:52)	
November 13, 2015	Chicago		Won	ē,	3-2		Joel Armia (2:25)	
January 16, 2016	@ Charlotte		Lost		2-3		Ethan Werek (2:34)	
January 23, 2016	@ Stockton		Lost		2-3	2	Aaron Johnson (0:35)	
February 6, 2016	Toronto		Won		6-5		Nic Petan (4:10)	
February 13, 2016	Chicago		Lost		2-3		Danny Kristo (3:13)	
2 wins, 4 losses, 0 9	SOW, 5 SOL							
	October 17, 2015 November 13, 2015 January 16, 2016 January 23, 2016 February 6, 2016 February 13, 2016	October 17, 2015 Ontario November 13, 2015 Chicago January 16, 2016 @ Charlotte January 23, 2016 @ Stockton February 6, 2016 Toronto	October 17, 2015 Ontario November 13, 2015 Chicago January 16, 2016 @ Charlotte January 23, 2016 @ Stockton February 6, 2016 Toronto February 13, 2016 Chicago	October 17, 2015 Ontario Lost November 13, 2015 Chicago Won January 16, 2016 @ Charlotte Lost January 23, 2016 @ Stockton Lost February 6, 2016 Toronto Won February 13, 2016 Chicago Lost	October 17, 2015 Ontario Lost November 13, 2015 Chicago Won January 18, 2016 @ Charlotte Lost January 23, 2016 @ Stockton Lost Jebruary 18, 2016 Toronto Won February 13, 2016 Chicago Lost	October 17, 2015 Ontario Lost 0-1 November 13, 2015 Chicago Won 3-2 January 16, 2016 @ Charlotte Lost 2-3 January 23, 2016 @ Stockton Lost 2-3 February 18, 2016 Toronto Won 6-5 February 13, 2016 Chicago Lost 2-3	October 17, 2015 Ontario Lost 0-1 November 13, 2015 Chicago Won 3-2 January 16, 2016 @ Charlotte Lost 2-3 January 23, 2016 @ Stockton Lost 2-3 February 18, 2016 Toronto Won 6-5 February 13, 2016 Chicago Lost 2-3	October 17, 2015 Ontario Lost 0-1 Valentin Zykov (4:52) November 13, 2015 Chicago Won 3-2 Joel Armia (2:53) January 16, 2016 © Charlotte Lost 2-3 Ethan Werek (2:34) January 23, 2016 © Stockton Lost 2-3 Aaron Johnson (0:35) February 18, 2016 Toronto Won 6-5 Nic Petan (4:10) February 13, 2016 Chicago Lost 2-3 Danny Kristo (3:13)

2016-17	OPPONENT	RESULT	SCORE	OT WINNER
October 28, 2016	San Diego 🐇	Won	3-5	Scott Kosmachuk
November 22, 2016	Iowa	Lost	0-1	Teemu Pulkkinen
November 26, 2016	@ Milwaukee	Won	4-3	 Chase De Leo
December 14, 2016	@ Charlotte	Lost	2-3	Phil Di Giuseppe
March 4, 2017	@ Milwaukee	Lost	2-3	Mike Ribeiro
April 5, 2017	Grand Rapids	Lost	1-2	Axel Holmstrom
April 7, 2017	Tucson	Won	4-3	Brenden Kichton
2 wine /l lecces 21	OW E COL			

	4.5				
	2017-18	OPPONENT	RESULT	SCORE	OT WINNER
	October 28, 2017	Belleville	Lost	2-3	Filip Chlapik (0:35)
	November 4, 2017	@ Bakersfield	Won	2-1	Cameron Schilling (1:42)
	January 5, 2018	@ Chicago	Lost	3-4	Teemu Pulkkinen (0:49)
	January 8, 2018	Grand Rapids	Lost .	2-3	Filip Hronek (3:21)
	February 2, 2018	@ Rockford	Won	4-3	Nic Petan (1:54)
	February 11, 2018	@ Cleveland	Lost	2-3	Zac Dalpe (0:32)
1	March 3, 2018	Iowa .	Won	5-4	Brendan Lemieux (4:51)
	March 16, 2018	@ San Antonio	Won	3-2 * * *	Nic Petan (0:54)
8	4 wins, 4 losses, 1 S	OW, 4 SOL .			A.

ALL-TIME PENALTY SHOTS

Manito	oba Moose			100	Oppone	nts				
Date	Player	Opponent	Goaltender	Result	Date	Player	Opponent	Goaltender	Result	
3/8/98	Ralph Intranuovo	Milwaukee	Mike Torchia	Goal (GWG)	10/16/98	Patrik Augusta	Long Beach	Robb Stauber	Goal (PPG)	_
4/6/99	Patrice Tardiff	@ Las Vegas	Peter Franek	No Goal	11/6/98	Don Biggs	Cincinnati	Richard Shulmistra	Goal	
11/11/01	Pat Kavanagh	Utah.	Wade Flaherty	No Goal	12/9/98	Chris Marinucci	Chicago	Christian Bronsard	· No Goal	
1/5/02	Jason Cipolla	@ Milwaukee	Jan Lasak	Goal (SHG/GWG)	11/17/01	Peter Sarno	Hamilton	Martin Brochu	No Goal	
11/12/03	Brandon Reid	@ Utah	Jason Bacashihua	No Goal	1/6/02	. Kamil Piros	@ Chicago	Alex Auld	No Goal	
12/21/03	Jimmy Roy	Grand Rapids	Joey MacDonald	No Goal	4/1/02	Mike Ribeiro	@ Quebec	Alfie Michaud	Goal	
3/24/04	Brandon Reid	@ Binghamton	Ray Emery	Goal	12/17/02	Bryan Adams	Grand Rapids	Tyler Moss	. Goal (SHG)	
10/16/04	Ryan Kesler	@ Cleveland	Nolan Schaefer	Goal	11/29/03	Jamie Wright	Toronto	: Alex Auld	Goal 🥕	
1/5/05	Jason King	Cleveland	Dimitri Patzold	No Goal	4/4/04	Harold Druken	St. John's	Alex Auld	Goal	
3/6/05	Ryan Kesler	Rochester ?	Tom Askey	Goal	12/17/04	Steve Ott	Hamilton	Alex Auld	No Goal	
12/17/05	Mike Brown	San Antonio	David LeNeveu	Goal	2/25/07	Brett Engelhardt	Toronto	Drew MacIntyre	No Goal	
2/3/06	Jimmy Roy	Iowa	Mike Smith	Goal	12/15/07	David Jones	Lake Erie	Cory Schneider	No Goal	
1/4/08	Alexandre Bolduc	Rochester	Tyler Plante	No Goal	1/23/09	David Brine	@ Rochester	Curtis Sanford	Goal	
3/1/08	Alexandre Bolduc	Quad City	Curtis McElhinney	No Goal	10/19/09	Ryan White	@ Hamilton	Cory Schneider	No Goal	
11/15/08	Michael Grabner	Toronto	Justin Pogge	No Goal	10/30/09	Dustin Jeffrey	WB/ Scranton	Daren Machesney	Goal	
1/17/09	Alexandre Bolduc	a Lake Erie	Jason Bacashihua	No Goal	1/8/10	Mathieu Perreault	Hershey	Cory Schneider	No Goal	
12/2/09	Dan Sexton	Rochester	Ryan Mior	No Goal	1/21/11	Cam Cunning	Abbotsford	Eddie Lack	Goal	
1/29/10	Guillaume Desbiens	@ Worcester	Alex Stalock	No Goal	11/12/11*	Carl Hagelin	Connecticut	Eddie Pasquale	Goal	
3/13/10	Yan Stastny	Rockford	Corey Crawford	No Goal	12/16/11*	Dwight King	@ Manchester	David Aebischer	No Goal	
1/14/12*	Carl Klingberg	WB/Scranton	Brad Thiessen	No Goal	12/17/11*	Matt Watkins	@ Portland	David Aebischer	No Goal	
3/23/13*	Maxime Macenauer	@ Portland	Mark Visentin	No Goal	1/14/12*	Ben Street	WB/ Scranton	David Aebischer	Goal (SHG)	
1/6/14*	Jerome Samson	Portland -	Louis Domingue	No Goal	10/20/12*	Garrett Roe	Adirondack	Eddie Pasquale	No Goal	
2/8/14*	John Albert	. Worcester	Harri Sateri	Goal	1/13/13*	Ryan Hamilton	Toronto	Eddie Pasquale	Goal	
2/28/14*	Eric O'Dell	Binghamton	Nathan Lawson	Goal	3/22/13*	Jordan Szwarz	@ Portland	Mark Dekanich	Goal	
3/8/14*	Kyle MacKinnon	Bridgeport	Kevin Poulin	No Goal	3/30/13*	Jon Matsumoto	@ Worcester	Eddie Pasquale	Goal	
12/9/14*	Scott Kosmachuk	Providence	Jeremy Smith	Goal	4/20/13*	Spencer Abbott	@ Toronto	Mark Dekanich	No Goal	
4/8/15*	Austen Brassard	Springfield	Scott Munroe	Goal	4/19/14*	Brandon Yip	@ Portland	Michael Hutchinson	Goal	
4/8/16*	John Albert	@ Bakersfield	Laurent Brossoit	No Goal	11/2/14*	David Pastrnack	@ Providence	Peter Budaj	No Goal	
11/3/16	Quinton Howden	Cleveland	Joonas Korpisalo	No Goal	2/11/15*	Ryan Haggerty	Hartford	Connor Hellebuyck	No Goal	
11/30/16	Quinton Howden	@ Rockford	Lars Johansson	No Goal	1/20/16	Justin Auger	@ Ontario	Eric Comrie	No Goal	
2/28/17	Quinton Howden	@ Rockford	Jeff Glass	No Goal	10/15/16	Tyler Graovac	@ Iowa	🐫 Ondrej Pavelec	No Goal	
10/27/17	Jack Roslovic	Belleville	Andrew Hammond	No Goal	4/9/17	Jalen Smereck 🐤	Tucson	Eric Comrie	No Goal	
12/30/17	Nic Petan	San Jose	Troy Grosenick	No Goal	12/30/17	Manuel Wiederer	San Jose	Michael Hutchinson	No Goal	
	Moose skater	s have scored on 1	1/33 attempts (33%)		1/5/18	Brandon Pirri	@ Chicago	Michael Hutchinson	Goal	
						Moose goaltenders	have stopped 18/	/34 opportunities (539	(6)	

^{* -} Statistics accumulated while playing as the St. John's IceCaps



ATTENDANCE

	SEASON	ARENA	AVERAGE	TOTAL	RANK	31 <u></u>	SEASON	ARENA	AVERAGE	· TOTAL	RANK
Т	1996-97	Winnipeg Arena	7,436	304,889	11/19	*	2011-12	Mile One Centre	6,297	239,299	.9/30
	1997-98	Winnipeg Arena	6,340	259,940	12/18		2012-13	Mile One Centre	6,287	238,906	11/30
į.	1998-99	Winnipeg Arena	7,338	300,873	7/16	•	2013-14	Mile One Centre	6,287	238,906	8/30
	1999-00	Winnipeg Arena	7,207	295,475	. 7/13	V	2014-15	Mile One Centre	5,778	219,559	12/30
	2000-01	Winnipeg Arena	6,846	280,688	5/11		Totals	10 PM	6,162	936,670	I 3 5
	2001-02	Winnipeg Arena	7,043	281,736	8/27						
à	2002-03	Winnipeg Arena	7,038	281,512	8/28			TOP ATTE	NDED GAMES		
	2003-04	Winnipeg Arena	6,914	276,562	8/28	A.	TTENDAN	CE DATE	OPPONENT	r R	ESULT
	2004-05	MTS Centre	8,627	345,062	4/28		15,015	May 13, 2005*	Rochester	(W 5-2)
	2005-06	MTS Centre	8,078	323,144	3/27		15,015	Nov. 17, 2004	St. John's	(W 4-2)
	2006-07	MTS Centre	7,769	310,761	· 4/27		15,003	June 12, 2009	Hershey		(L 1-4)
	2007-08	MTS Centre	7,807	312,288	2/29		15,003	May 30, 2009 ³	Hershey	(0	TL 4-5)
	2008-09	MTS Centre	7,769	310,761	2/29		15,003	Feb. 16, 2008	Toronto		(L 3-5)
	2009-10	MTS Centre	8,086	323,428	. 5/59		15,003	Feb. 28, 2009	Peoria	. (W 5-2)
	2010-11	MTS Centre	8,404	336,156	5/30	40	14,775	Feb. 19, 2011	Lake Erie	· (W 4-2)
	2015-16	MTS Centre	7, 285	276,845	9/30	5.0	14,737	June 2, 2009*	Hershey	(W 3-1)
Ä,	2016-17	MTS Centre	5,656	214,913	13/30		14,134	Nov. 19, 2010	Rockford	• (W 3-1)
	2017-18	Bell MTS Place	5,277	200,530	18/30		14,085	Nov. 6, 2004	Utah	. (9	GOL 1-2)
	TOTALS	A Story	7,273	5,235,563			14,015	Feb. 10, 2007	Syracuse		W 5-2)
F	AHL TOTALS	Francisco de la companya de la comp	7,372	3,793,698	3		13,985	Apr. 7, 2002	Grand Rapid	ls l	(L 2-5)
							13,774	Dec. 31, 2015	Iowa	(W 4-3)
				W. L		4.46	13,582			-	TL 4-5)
			10 m		1	100	13,532	Feb. 13, 2010	Toronto		(L 1-2)

ATTENDANCE RECORDS

MANITOBA MOOSE ATTENDANCE

HIGHEST ATTENDANCE @ MOOSE HOME GAME • 15,015 Wednesday, November 17, 2004 vs. St. John's, 4-2W

HIGHEST ATTENDANCE @ HOME PLAYOFF GAME • 15,015 Friday, May 13, 2005 vs. Rochester, 5-2W

HIGHEST ATTENDANCE IN BACK-TO-BACK HOME GAMES • 24,805 Saturday, February 16, 2008 vs. Toronto (15,003) & Sunday, February 17, 2008 vs. Toronto (9,802)

HIGHEST ATTENDANCE IN THREE CONSECUTIVE HOME GAME • 35,345 Saturday, February, 28, 2009 vs. Peoria (15,003) 8 Friday, March 6, 2009 vs. Providence (8,800) 8 Saturday, March 7, 2009 vs. Providence (11,542)

HIGHEST REGULAR SEASON ATTENDANCE • 345,062 2004-05

ATTENDANCE RECORDS CONT.

ST. JOHN'S ICECAPS ATTENDANCE

HIGHEST AVERAGE REGULAR SEASON ATTENDANCE • 8,627 2004-05

* Playoff Game

HIGHEST AVERAGE ATTENDANCE FOR TWO-GAME HOMESTAND • 11,901 Feb. 27-28. 2009: Total 23. 803 (2/27: 8.800) + (2/28: 15.003)


HIGHEST AVERAGE ATTENDANCE OVER 3+ GAME HOMESTAND • 10,368April 9-17, 1999: Total 51,840 in five games (4/9: 10,297) + (4/11: 9,979) + (4/14: 9,880) + (4/16: 10,842) + (4/17: 10,842)

CONSECUTIVE GAMES WITH 8,000+ ATTENDANCE • 13 games February 19 - April 17, 1999

CONSECUTIVE REGULAR SEASON GAMES WITH 8,000+ ATTENDANCE • 29 games 2004-05 (40 home dates)



PLAYOFF HISTORY





PLAYOFF HISTORY

			1 V		PLA	YOFF RECO	RD BY SEAS	ON	100		A STATE OF	The same
	SEASON	GP	W	اج الرا	PT:	S PCT	GF	GA		PIM	100	PLAYOFF RESULT
ď	1996-97	T	100	1 .	100 m	. D	id Not Qualify				100	A CONTROL OF THE
	1997-98	3	0	1 y 3		0.000	3	10		76		Lost Conf Q
	1998-99	5 ,	. 2	3	4	0.400	17	18		100	A 15	Lost Conf SF
	1999-00	2	0	8	0 _{يو} در ا	0.000	4	. 8	9 J	52		Lost Conf QF
	2000-01	13	. 6	. 7	12	0.462	28	36		244		Lost Conf Final
1	2001-02	7	3	L	6	0.429	15	. 21		129	2.5	Lost Conf QF
	2002-03	. 14	. 8		16	0.571	34	33		291	•	Lost Conf
	2003-04	*			3 S	D	id Not Qualify					
	2004-05	14		6	16	0.571	39	39		364		Lost Conf Final
	2005-06	13	7	E	14	0.538	38	29		333		Lost Conf SF
	2006-07	. 13	6	. 7	. 12	0.462	28	. 28		177		Lost Conf SF
	2007-08	6	2	L	4	0.333	14	14		119		Lost Conf QF
	2008-09	55	14	1	28	0.636	64	50		236		Lost C.C. F
	2009-10	6	2	L	4	0.333	20	. 22		137	Projection	Lost Conf QF
	2010-11	. 14	7	7	14	0.500	33	38		207		Lost Conf SF
ŝ	2011-12*	15	. 7	8	14	0.467	33	40		184		Lost Conf Final
	2012-13*						id Not Qualify					
	2013-14*	× 21	. 12		24	0.571	; 59	45		304		Lost C.C. F
	2014-15*					D	id Not Qualify			3		
٠	2015-16		100		194	D	id Not Qualify					
÷	2016-17		5 (4)	100		, D	id Not Qualify			and the second		
	2017-18	9	3	E	6	0.333	55	. 32		190		Lost Conf SF
	AHL TOTAL	154	79	7	5 158	3 0.513	399	391		2671		
	TOTAL	177	. 87	9	D 174	0.492	451	463		3143	Section	

PLAYOFF HOME RECORD BY SEASON

PLAYOFF ROAD RECORD BY SEASON

B 100	PLAY	OFF HOM!	E RECOR	D BY SEAS	SON				PLAY	DFF RO <i>l</i>	AD REC	ORD I	BY SEAS	SON	
SEASON	GP	W	L P	TS PCT	GF	GA	20	SEASON	GP	W	L	PTS	PCT	GF	GA
1996-97	7.4		Did Not	Qualify		300		1996-97	100	. 147	Dic	l Not Qu	alify	1	
. 1997-98	. +1	0	1	0.000	0 .	1		1997-98	2	. 0	2	0	0.000	3	9
1998-99	. 2	1	1	2 0.500	.8	. 8	1	1998-99	3	1	2	2	0.333	. 9	10
1999-00	1	0	1	0.000	2	5		1999-00	. 1	. 0	1 .	0	0.000	. 5	3 .
2000-01	6	2	4 .	4 0.333	-15	20		2000-01	7	4	3	-8	0.571	13	16
2001-02	2	1	1	2 0.500	6	4		2001-02	5.	2	3	4	0.400	9 '	17
2002-03	5	5	3	4 0,400	9	12		5005-03	9	6	3 .	12	0.667	25	21
2003-04	die s	4.3 J. 1	Did Not	Qualify				2003-04			Dic	Not Qu	alify		
2004-05	8	6	2 1	2 0.750	27	19		2004-05	6	2	4	. 4	0.333	12	20
2005-06	6	4	2	8 0.667	22	14		2005-06	7.	3	4.	<u>, 6</u>	0.429	16	15
2006-07	7	3 💉	4	7 0.429	13	14		2006-07	6	3	3	6	0.500	15	14
2007-08	.3	1	2	2 0.333	8	7		2007-08	. 3	- 1	2	2	0.333	6	7
2008-09	11	8	3 1	6 0.727	. 35	23		2008-09	. 11	- 6	5	12	0.545	32 -	27
2009-10	3	5	1	4 0.667	16	. 9		2009-10	. 3	Ó,	. 3	0	0.000	4	13
2010-11	6	3	3	6 0.500	18	16.		2010-11	. 8	4	4	8	0.500	19	50
2011-12*	8	4	4	0.500	. 18	19		2011-12*	7	3	4	6	0.429	15	21
2012-13*		100	Did Not	Qualify				2012-13*		A A	Dic	l Not Qu	alify	100	
2013-14*	11	6	5]	2 . 0.545	29	21		2013-14*	10	6	. 4	12.	0.600	30	24
2014-15*	1		Did Not	Qualify 🛴				2014-15*			Dic	l Not Qu	alify		
2015-16			Did Not	Qualify			100	2015-16			Dic	l Not Qu	alify		
2016-17	100		Did Not	Qualify				2016-17		4	Dio	l Not Qu	alify		
2017-18	4	1	3	2 0.250	. 7	15		2017-18	- 5 -	. 2	. 3	4	0.400	· 15	17
AHL TOTAL	. 84	44	40 8	9 0.530	230	207		AHL TOTA	L .93	43	50	86	0.462	235	254

^{* -} Statistics accumulated while playing as the St. John's IceCaps

6		74 ⁷⁷	DI A	OFF DE	CILLEC	DV OFAC	011			
	CEACON	0			SULIS	BYSEAS	The second second	COALC FOR	10 mg	OALC ACATHOT
	SEASON 1000 07	Opponent	2 . K	DUND		WIN-LO		GOALS FOR		OALS AGAINST
	1996-97 1997-98	Chicago	Conforma	e Quarter-Fi	nol .	Did Not Qua 0-3	шту	3		10
	1998-99	Milwaukee	. •	ualifier	IIdi 🧳	2-0		8		6
·	1000 00	Chicago		ice Semi-Fin	al .	.0-3			100	12
	1999-00	Long Beach		jalifier	di .	0-2		4		8
	2000-01	Houston		ice Semi-Fin	al	: 4-3		15		. 16
		Chicago		rence Final	T 14	2-4	4 8	13	4	20
	2001-02	Worcester		ualifier		2-1		8		8
		Bridgeport		e Quarter-Fi	nal .	1-3		7		13
i,	2002-03	Portland		ualifier		2-1		12	S 20	8
		Providence	Conference	e Quarter-Fi	nal	3-1	A	6 😽		4
	10 July 1988	Hamilton	Conferen	ce Semi-Fin	al .	3-4		16		21
	2003-04			14		Did Not Qua	alify		14 J	98 C. C.
	2004-05	St. John's	Divisio	n Semi-Final		4-1		18	r.	13
		Chicago	Confe	rence Final		0-4		6		15
		Rochester	Divis	sion Final		4-1		15		11
	2005-06	Syracuse	Divisio	n Semi-Final	· .	4-2		15	\$	10
		Grand Rapids	Divis	ion Final		. 3-4		23		19
	2006-07	Grand Rapids	Divisio	n Semi-Final		4-3		16		. 13
		Hamilton	Divis	sion Final		2-4		12		15
	2007-08	Syracuse	Divisio	n Semi-Final		2-4		14		14
	2008-09	Toronto	Divisio	n Semi-Final		4-2		21		12
å		Grand Rapids	Divis	sion Final	10.0	4-0		10		, ¹ 5
		Houston	Confe	rence Final		4-2	45	21	18	16
		Hershey	Calde	er Cup Final		2-4	100	. 12		17
	2009-10	Hamilton	Divisio	n Semi-Final	100	2-4		20		22
	2010-11	Lake Erie	Divisio	n Semi-Final		4-3		50		18
		Hamilton	Divis	sion Final		3-4		13		20
	2011-12*	Syracuse	Conferenc	e Quarter-Fi	nal .	3-1		15		.10
		WB/Scranton	Confere	nce Semi-Fir	nal	4-3		16	1.0	16
		Norfolk	Confe	rence Final		0-4		2		14
	2012-13*			100		Did Not Qua	alify			
	2013-14*	Albany	Conference	e Quarter-Fi	nal 🗼	3-1		9		6
		Norfolk	Confere	nce Semi-Fir	nal ·	4-2		20	7 9	13
		WB/Scranton	Conf	erence Final		4-2		18	4	9
į		Texas	Cald	er Cup Final		1-4	18 July 20	12		17
	2014-15*	a the self-				Did Not Qua	alify			and the second second
	2015-16	198	a de la compansión de la La compansión de la compa			Did Not Qua				
	2016-17					Did Not Qua	alify		7	
	2017-18	Grand Rapids		n Semi-Final		3-2		15		14
	ayta ke yikare	Rockford	Divis	sion Final 🐰		0-4		7,	100	18
			2. 01	AVOEE D	FOOD	O VO AL				
	TEAM	GP	W	AYUFF H	GF	JS VS. AI G/		OTL	PCT	YEARS
÷,	Albany Devils	4	3	1	9	6		011	0.750	2014
	Bridgeport Sound Tigers	4	. 1	3	7	13		0	0.250	5005
	Chicago Wolves	4	0	4	. 6	15		0	0.000	2005
	Grand Rapids Griffins	23	14	9	64	51		3	0.609	06,07,09,18
	Hamilton Bulldogs	26	10	16	61	78	and the second	. · · · · 5	0.385	03,07,10, 11
	Hershey Bears	6	.2	4	12	17		1	0.333	2009
	Houston Aeros	6	4	2	21	16		2	0.666	2009
	Lake Erie Monsters	7.	4	3	20	. 18		. 0	0.571	2011
	Norfolk Admirals	10	4	6	55	27		1.	0.400	
	Portland Pirates	3	2	1	. 12	. 8		0	0.667	2003
	Providence Bruins	4	3	1	6	4		0	0.750	2003
	Rochester Americans	5	4	1:	15	11	100	. 0	0.800	
	Rockford IceHogs	4	0	4	7	18		4 0	0.000	
	St. John's Maple Leafs	5	4	1	18	13		0	0.800	
	Syracuse Crunch	16	9	7 .	44	34		5	0.563	
	Texas Stars	5	1	4	12	17		3	0.200	
	Toronto Marlies	6	4	, 2	21	12		4,1	0.666	
	Wilkes-Barre/Scranton Penguins	13	8	5	34	25		1	0.615	The second secon
	Worcester IceCats	3	2	. 1	. 8	. 8		0	0.667	
	TOTALS	154	79	75	399		1. 12	55	0.513	* ⁻

^{* -} Statistics accumulated while playing as the St. John's IceCaps



	DECUD	

						ILOUIIDO I	O, IIIL				
TEAM			GP	W	Ľ	GF	GA	OTW	OTL	PCT	YEARS
Chicago Wolves		1	12	5	10	25	42	1	1	0.167	98,99,01
Houston Aeros			7	4	3	15	16	2	1 .	0.571	2001
Long Beach Ice Dogs		2.5	. 2 *	0	2	4	8	0 1	1	0.000	2000
Milwaukee Admirals	4	· .	. 2	2	,0	8	6	1	0	1.000	1999
TOTALS			23	8	15	52	. 72	4	3	0.348	10 March 1980

PLAYOFF RECORD BY GENERAL MANAGER

GENERAL MANA	GER.	SEASONS	GP	W .	5 5	1000	PTS	. Р	CT
Randy Carlyle		1997-02	30	11	. 1	3 😁	55	0.3	367
Craig Heisinger*		2002-11, 2011-15*, 2015-present	147	76	. 7	1	152	0.	.517

PLAYOFF RECORD BY HEAD COACH

	COACH	SEASONS		A STATE	GP	W	100	L.	PTS	PCT
	Randy Carlyle	1997-2001, 200	15		37	16		21	32	0.432
	Stan Smyl	2001-04			21	11		10	22	0.524
	Alain Vigneault	2005-06		100 m	13	7		6	14	0.538
	Scott Arniel	2006-10		1.5	47	24		23	48	0.510
	Claude Noel	2010-11			14 *	. 7° ∘ .		7	14	0.500
	Keith McCambridge	2011-16	$g \in \mathcal{A}_{G}$		36.	19		17	38	0.528
Ė	Pascal Vincent	2016-present			. 9	3		6	6	0.333

POWER PLAY BY PLAYOFFS

					- 1	HUIVI	E							KUAI	J						uvera	II			- 3
٠	SEASO	N	ADV		PPGF		PCT%		RANK		ADV		PPGF		PCT%	RANK		ADV	\$ C	PPG	F	PCT%	v	RANK	
;	1998		8	•	0.		,0.0,	1	16/16		20	•	3		15.0	8/12		28	, et	3	257	10.7		13/16	_
	1999		17		3		17.6		4/12		17	15	1		5.9	7/10		34		4		11.8		8/12	
	2000	. •	8		1		12.5		6/10		. 8		. 1		12.5	7/8		16	e de	2		12.5		6/10	
	2001		27		6		22.2		3/8		32		2		6.3	11/20		59		. 8		13.6		4/8	
	5005	4	·· 7		. 3		42.9		1/20		23		. 3		13.0	11/20		30		6		20.0		6/20	
	2003		31		1 .		3.2		15/20		50		7		14.0	15/16		81		- 8		9.9		16/20	
	2005		48		7 :		14.6		11/16	4	36		1		2.8	16/16		84		8 -		9.5		13/16	
Ċ	2006		57		13		22.8		4/16		41		3		7.3	8/16		98		16	1	16.3		8/16	
	2007		47		5		10.6		12/16		37		5		13.5	11/16		84		10		11.9		13/16	*
	5008		. 50		3		15.0		10/16		19		. 5		10.5	7/16		39		5	+ 4	12.8		10/16	
	2009 .**		59	4	11		18.6		6/16		48		. 8		16.7	15/16		107		19		17.8		7/16	
	2010		15		6		40.0 .	1,5	1/16		13		1		7.7	13/16		28		7	40	25.0		3/16	
	2011		25	· .	3		12		.13/16		36		3		8.3	7/16	- 5	61	5	. 6		9.8	٠,	14/16	
1	2012*		42		7	3	16.7		7/16	N.	26		4		15.4	7/16		.68		11		16.2		6/16	
	2014*.		50 -	1	6		12	ΑÝ.	11/16	721	49		9		18.4	7/16		99		15		15.2		11/16	
	2018	1	12		1,		8.3		15/16		17		1	••	5.9	15/16		29		5		6.9	Ì	16/16	
	TOTALS		461	9.0	75		16.3		100		455		53		11.7			916		128		14.0		100	

PENALTY KILL BY PLAYOFFS

						HOM	ΙE				: Y		ROA	D						. O1	/era	II .			
	SEASON	l. j	ADV	F	PG	A.	PCT%	(#).	RANK	1	ADV	PPG/	i	PCT%	4	RANK	1	۱DV		PPGA		PCT%		RANK	
	1998		9		ì.		88.9		4/16		15	3		. 80		11/16		24		4		83.3	- 3-	8/16	**
	1999		9		1		88.9		2/12		18	4 -		77.8		12/12		27	100	5		81.5		10/12	
	2000 -		8	*	2		. 75		10/10		5	2		60		10/10		13		4	1	69.2		10/10	
	2001		30		4		86.7		6/8		31	8		74.2		7/8		61	**	. 12		80.3		6/8	
	5005		7		1		.85.7		8/20		21	6		71.4		18/20		28		7		75		19/20	
	5003		29		3		89.7		6/20		44	6		86.4		9/20		73		9		87.7		6/20 .	
	2005	**	39		4		89.7		7/16		40	7		82.5		9/16		79		11		86.1		8/16	8
	2006		31	1	. 5		83.9		8/16		45	6		86.7		7/16		76		11		85.5		3/16	
	2007		29		3		89.7		3/16		.28	5		92.9		3/16		57	4	5		91.2		1/16	
	5008		15		5		86.7	je.	9/16		19	3		84.2		10/16		34		5		85.3		9/16	Sec.
	2009		36		- 5		.86.1	34	5/16		39.	7		82.1	•	8/16		75		12		84		6/16	
ċ	2010		16	'n.	3		81.2		9/16	*	55	6		72.7		14/16		38		.9		76.3		11/16	
•	2011 -		55		6		72.7		15/16		42	6		85.7		6/16		64		. 12		81.2		13/16	
	5015*		38		7		81.6		11/16		27.	4	4	85.2	13	6/16		65		11		83.1		8/16	
ŧ,	2014*		42		5		95.2		3/16		46	6		87.0		5/16		88		. 8		90.9		1/16	
	2018		21		5		76.2		12/16		20	7		65.0		15/16		41		12	1	70.7		14/16	
	TOTALS	40	360		49	1.0	86.4				442	76	. *	82.8			1	302		125		84.4			

^{* -} Statistics accumulated while playing as the St. John's IceCaps

MANITOBA MOOSE PENALTY SHOTS

Date	Player	Opponent	Goaltender	Result
5/30/09	Matt Pope	Hershey	Michal Neuvirth	No Goal
5/4/11	Guillaume Desbiens	· Hamilton ·	Drew MacIntyre	No Goal (OT)
5/1/12*	Jason King	WB/Scranton	Brad Thiessen	No Goal
25	Moose skater	s have scored on C	/3 attempts (0%)	

SHUTOUTS BY MOOSE

GOALTENDER	VS	SCORE	DATE
Moss/Minard	PRO	Apr. 18, 2003	October 11, 1996
Wade Flaherty	STJ	Apr. 29, 2005	November 29, 1996
Wade Flaherty	. ROC	May 6, 2005	January 3, 1997
Drew MacIntyre	GRA 🧐	Apr. 19, 2007	February 1, 1997
Eddie Lack	LE	Apr. 22, 2011	October 2, 1997
Eddie Lack	HAM	May 8, 2011	November 29, 1997
Michael Hutchinson	ALB	Apr. 30, 2014*	December 7, 1997
Michael Hutchinson	WBS	May 28, 2014*	February 25, 1998
Michael Hutchinson	WBS .	Jun. 3, 2014*	February 9, 2000
MOOSE SHUTOUTS: 9	ı i	47.0	10 Sec. 1980

MOOSE HAT-TRICKS

PLAYER	VS S	CORE	. DATE
Bill Bowler	MIL	4-3	Apr. 23, 1999
Ryan Ready	BRI	6-2	Apr. 18, 2002
Josh Green	ROC	5-2	May 13, 2005
Jason Jaffray	GRA 🔭	4-1	May 1, 2007
Jason Jaffray	HER .	3-1	Jun. 2, 2009
Jordan Schroeder	HAM	7-2	Apr. 19, 2010
Andrew Gordon	ALB	4-1	May 2,2014*
Pankewicz, Greg	CHI	4-1	January 7, 1998
MOOSE HAT-TRICKS : 7			

OPPONENTS PENALTY SHOTS

Date	Player	Opponent	Goaltender	Result
4/23/07	Eric Himmelfarb	Grand Rapids	Drew MacIntyre	No Goal (OT)
4/17/10	J.T. Wyman	Hamilton	Daren Machesney	Goal
5/11/18	Victor Ejdsell	Rockford	Eric Comrie	Goal
€	Moose goaltenders	have stopped 1	/3 opportunities (33	%)

SHUTOUTS VS. MOOSE

GOALTENDER	VS	SCORE	DATE	
Wendell Young	CHI	0-1	Apr. 22, 1998	
Richard Shulmistra	CHI	0-5	May 5, 2001	
Richard Shulmistra	CHI	0-1	May 13, 2001	
Rick DiPietro	BRI	0-5	Apr. 14, 2002	
Rick DiPietro	BRI	0-2	Apr. 19, 2002	
Andrew Raycroft	PRO	0-1	Apr. 20, 2003	
Kari Lehtonen	CHI	0-3	May 21, 2005	
Pascal Leclaire	SYR	0-1	Apr. 21, 2006	
Michal Neuvirth	HER	0-3	Jun. 6, 2009	
Cedrick Desjardins	HAM	0-2	Apr. 15, 2010	
Dustin Tokarski	NOR	0-1	May 21, 2012*	
Dustin Tokarski	NOR	0-4	May 22, 2012*	
Jared Coreau	GR	0-3	April 26, 2018	1
SHUTOUTS vs. MOOSE: 13				

HAT-TRICKS VS. MOOSE

HAI-INTONO AO.	MOOSE				Contract of the Contract of th
PLAYER	34	VS	SCORE		DATE
Bill Lindsay		HAM	2-6	194	May 4, 2003
Matt Ellis	45	GRA	1-4		Apr. 21, 2007
Alexandre Giroux	200	HER	4-5 (OT)		May 30, 2009
HAT-TRICKS vs MO	OSE : 3				
The state of the s		4.0			

PLAYOFF OVERTIME GOALS

				I LATOIT OVE	•
DATE	OPPONENT		RESULT	OT-WINNER	
Apr. 23, 1999.	Milwaukee		Won 4-3	Bill Bowler (30:29)	
Apr. 30, 1999	at Chicago		Lost 5-4	J-P Dumont (4:49)	
Apr. 21, 2000	at Long Beach		Lost 3-2	Pavel Rosa (21:47)	
Apr. 27, 2001	Houston		Lost 3-2	Sandy Moger (4:43)	
Apr. 29, 2001	Houston		Won 3-2	Jimmy Roy (36:44)	
May 1, 2001 🎤	at Houston		Won 3-2	Steve Brule (23:57)	
May 10, 2001	Chicago		Won 4-3	Dan Kesa (3:25)	
Apr. 11, 2002	at Worcester		Won 2-1	Jimmy Roy (25:42)	
Apr. 16, 2003	at Providence		Won 2-1	Nathan Smith (25:21)	
May 2, 2003	Hamilton 💰		Lost 2-1	Jani Rita (37:26)	
Apr. 27, 2005	St. John's		Won 3-2	Lee Goren (2:24)	
May 9, 2005	Rochester		Won 5-4	Jeff Heerema (10:22)	
Apr. 22, 2006	at Syracuse		Lost 2-1	Alexandre Picard (4:06)	
Apr. 28, 2006	Syracuse		Won 3-2	Lee Goren (5:24)	
Apr. 30, 2006	at Syracuse		Won 3-2	Prestin Ryan (9:50)	
May 9, 2006	Grand Rapids		Lost 5-4	Eric Manlow (6:38)	
Apr. 23, 2007	Grand Rapids		Lost 2-1	Matt Ellis (12:39)	
Apr. 27, 2007	Grand Rapids		Lost 4-3	Tony Voce (4:20)	
May 14, 2007	Hamilton		Lost 3-2	Eric Manlow (5:31)	
Apr. 18, 2008	at Syracuse		Lost 2-1	Joakim Lindstrom (0:30)	
Apr. 19, 2008	at Syracuse		Won 3-2	Mike Brown (14:50)	
Apr. 22, 2008	Syracuse		Lost 2-1	Tony Sestito (11:00)	
Apr. 26, 2008	Syracuse		Lost 3-2	Derek MacKenzie (10:54)	
Apr. 28, 2008	at Syracuse		Lost 3-2	Trevor Frichmon (8:35)	
Apr. 15, 2009	Toronto		Lost 3-2	Bates Battaglia (5:28)	
May 20, 2009	at Houston		Lost 5-4	Matt Beaudoin (2:01)	
May 22, 2009	at Houston	•	Lost 4-3	Tony Hrkac (24:19, 20T)	
May 30, 2009	Hershey		Lost 5-4	Alexandre Giroux (13:33)	
Apr. 21, 2010	Hamilton		Lost 4-5	P.K. Subban (26:05, 20T	
Apr. 25, 2010	at Hamilton		Lost 2-3	Grant Stevenson (8:49)	ŕ
Apr. 17, 2011	at Lake Erie		Won 3-2	Rick Rypien (8:03)	

May 4, 2011	Hamilton	Won 2-1	Mario Bliznak (11:54, 20T)
May 9, 2011	at Hamilton	Lost 2-1	Dustin Boyd (0:06, 30T)
Apr. 27, 2012	Syracuse	Won 4-3	Derek Meech (5:01)*
May 5, 2012	at W-B/Scranton	Won 2-1	Brock Trotter (10:02)*
May 6, 2012	at W-B/Scranton	Won 3-2	Ben Maxwell (0:27)*
May 8, 2012	at W-B/Scranton	Lost 3-2	Simon Despres (12:06, 20T)*
May 21, 2012	Norfolk	Lost 1-0	Pierre-Cedric Labrie (1:37)*
May 13, 2014	at Norfolk	Lost 3-2	Andre Petersson (13:10)*
Jun. 11, 2014	Texas	Lost 2-1	Travis Morin (7:20)*
Jun. 16, 2014	Texas	Lost 4-3	Travis Morin (2:24)*
Jun. 17, 2014	Texas	Lost 4-3	Patrik Nemeth (14:30)*

16 wins, 26 losses

^{* -} Statistics accumulated while playing as the St. John's IceCaps

MANITOBA III 51 5

TEAM PLAYOFF RECORDS

PLAYOFF SEASON: MOST

GAMES PLAYED • 22

2009 (Toronto- 6; Grand Rapids- 4; Houston- 6; Hershey- 6)

WINS • 14

2009 (Toronto- 4; Grand Rapids- 4; Houston- 4; Hershey- 2)

INSSES • 9

2014 (Albany - 1; Norfolk - 2; W-B/Scranton - 2; Texas - 4)* 2009 (Toronto-2; Houston-2; Hershey-4)

OVERTIME GAMES • 5

2008 (Syracuse-1 win, 4 losses)

GOALS · 64

2009 (Toronto- 21: Grand Rapids- 10: Houston- 21: Hershev- 12)

GOALS AGAINST • 50

2009 (Toronto-12; Grand Rapids-5; Houston-16; Hershey-17)

ASSISTS • 103

2014 (Albany - 15, Norfolk - 36, W-B/Scranton - 30, Texas - 22)* 2009 (Toronto - 37, Grand Rapids - 14, Houston - 33, Hershey - 19)

PENALTY MINUTES • 364

2005 (St. John's-150; Rochester-75; Chicago-139)

PENALTY MINUTES, OPPOSITION • 406

2006 (Syracuse- 264; Grand Rapids- 142)

PENALTIES • 143

2005 (St. John's-54; Rochester-32; Chicago-57)

PENALTES, OPPOSITION • 151

2005 (St. John's-59; Rochester 36; Chicago-56)

SHUTOUTS · 3

2014 (Albany - 1; Wilkes-Barre/Scranton - 2)*

SHUTOUTS, OPPOSITION • 2

2012 (Norfolk - 2) 2002 (Bridgeport- 2)* 2001 (Chicago- 2)

POWER PLAY GOALS • 19

2009 (Toronto-7; Grand Rapids-3; Houston-5; Hershey-4)

POWER PLAY GOALS, OPPOSITION • 12

2018 (Grand Rapids: 4; Rockford- 8) 2009 (Toronto- 2; Grand Rapids- 1; Houston- 4; Hershey- 5) 2001 (Houston-5; Chicago-7)

POWER PLAY OPPORTUNITIES • 107

2009 (Toronto- 36; Grand Rapids- 17; Houston- 26; Hershey- 28)

POWER PLAY OPPORTUNITIES, OPPOSITION · 88

2014 (Albany - 21; Norfolk - 25; W-B/Scranton - 32; Texas - 10)*

SHORTHANDED GOALS • 4

2007 (Grand Rapids- 2; Hamilton-2)

LONGEST WINNING STREAK • 10

2009 (Toronto - 3, Grand Rapids - 4, Houston - 3)

LONGEST LOSING STREAK • 4

2018 (Rockford) 2012 (Norfolk)* 2005 (Chicago)

PLAYOFF SEASON: LEAST

GAMES PLAYED • 2

2000 (Long Beach)

WINS . O

1998 (Chicago) 2000 (Long Beach)

LOSSES · 2

2000 (Long Beach)

GOALS • 4

2000 (Long Beach)

GOALS AGAINST • 8

2000 (Long Beach)

PENALTY MINUTES • 52

2000 (Long Beach)

PENALTY MINUTES, OPPOSITION · 48

2000 (Long Beach)

POWER PLAY GOALS • 2

2000 (Long Beach) 2018 (Grand Rapids- 2; Rockford- 0)

POWER PLAY GOALS, OPPOSITION • 4

2000 (Long Beach)

POWER PLAY OPPORTUNITIES • 16

2000 (Long Beach)

POWER PLAY OPP., OPPOSITION • 13

2000 (Long Beach)

TEAM PLAYOFF STREAKS

LONGEST WINNING STREAK • 10 GAMES

4/21/2009 to 5/18/2009

LONGEST WINNING STREAK AT HOME • 7 GAMES

4/17/2009 to 5/25/2009

LONGEST WINNING STREAK ON ROAD • 5 GAMES

4/21/2009 to 5/18/2009

LONGEST LOSING STREAK • 4 GAMES

Three times - 5/19/2005 to 5/25/2005, 5/17/2012 to 5/22/2012* 6 5/4/2018 to 5/11/2018

LONGEST LOSING STREAK AT HOME • 3 GAMES

Twice - 5/5/2007 to 5/14/2007 & 4/22/2018 to 5/5/2018

LONGEST LOSING STREAK ON ROAD • 3 GAMES

Twice - 4/15/2010 to 4/25/2010 & 5/8/2012 to 5/17/2012*

^{* -} Statistics accumulated while playing as the St. John's IceCaps

PLAYOFF SERIES: MOST

GAMES PLAYED • 7

Seven times, most recently 2012 (vs. Wilkes-Barre/Scranton, won 4-3)*

WINS .

Twelve times, most recently 2014 vs. Wilkes-Barre/Scranton*

LOSSES · 4

Twelve times, most recently 2018 vs. Rockford

OVERTIME GAMES • 5

2008 vs. Syracuse (1 win)

OVERTIME WINS • 2

Three times, 2012 vs. Wilkes-Barre/Scranton 2006 vs. Syracuse 2001 vs. Houston

OVERTIME LOSSES • 4

2008 vs. Syracuse

GOALS • 23

2006 vs. Grand Rapids

GOALS AGAINST • 22

2010 vs. Hamilton

GOALS, BOTH TEAMS • 42

Two times, 2010 vs. Hamilton (Manitoba 20 - Hamilton 22); 2006 vs. Grand Rapids (Manitoba 23 - Grand Rapids 19)

PENALTY MINUTES • 205

2006 vs. Syracuse

PENALTY MINUTES, OPPOSITION • 270

2010 vs. Hamilton

PENALTIES • 66

2006 vs. Syracuse

PENALTES, OPPOSITION • 81

2006 vs. Syracuse

POWER PLAY GOALS • 9

2006 vs. Grand Rapids

POWER PLAY GOALS, OPPOSITION • 9

2010 vs. Hamilton

SHUTOUTS · 2

2014 vs. Wilkes-Barre/Scranton

SHUTOUTS, OPPOSITION . 2

Three times: 2012 vs. Norfolk; 2002 vs. Bridgeport; & 2001 vs. Chicago

MOST SHORTHANDED GOALS • 2

Four times: 2010 vs. Hamilton, 2009 vs. Houston

2007 vs. Grand Rapids & Hamilton

MOST SHORTHANDED GOALS AGAINST • 2

2009 vs. Hershey

MOST CONSECUTIVE SERIES WINS . 3

2009 (Toronto, Grand Rapids, Houston)

* - Statistics accumulated while playing as the St. John's IceCaps

PLAYOFF SERIES: LEAST

GAMES PLAYED • 2

2000 vs. Long Beach (lost 0-2)

WINS • C

Four times: 2012 vs. Norfolk, 2005 vs. Chicago, 2000 vs. Long Beach, 8 1998 vs. Chicago

LOSSES • O

2009 vs. Grand Rapids

GOALS · 3

1998 vs. Chicago (lost series 0-3)

GOALS AGAINST • 4

2003 vs. Providence (won series 3-1)

GOALS, BOTH TEAMS • 10

2003 vs. Providence (MTB 6, PRO 4)

* AHL record. 4-game series

PENALTY MINUTES • 32

2009 vs. Grand Rapids (won 4-0)

PENALTY MINUTES, OPPONENT • 36

2018 vs. Rockford, in 4 games

POWER PLAY GOALS • O

2005 vs. Chicago, in 4 games

POWER PLAY GOALS, OPPONENT • 0

2014 vs. Wilkes-Barre/Scranton

PLAYOFF SERIES: GOALS

MOST GOALS FOR:

2-Game Series: 8	vs. Milwaukee, 1999
3-Game Series: 12	vs. Portland, 2003
4-Game Series: 15	vs. Syracuse, 2012*
5-Game Series: 18	vs. St. John's, 2005
6-Game Series: 21	vs. Toronto & Houston, 2009
7-Game Series: 23	vs Grand Ranids 2006

MOST COALS ASSENSE

MINDE GOVED WONTHOL:	
2-Game Series: 8	vs. Long Beach, 2000
3-Game Series: 19	vs. Denver, 1995
4-Game Series: 18	vs. Rockford, 2018
5-Game Series: 17	vs. Texas, 2014*
6-Game Series: 22	vs. Hamilton, 2010
7-Game Series: 21	vs. Hamilton, 2003

MOST GOALS, BOTH TEAMS

IVIUS I GUALS, BUTH	I EAIVIO:
2-Game Series: 14	vs. Milwaukee, 1999
3-Game Series: 23	vs. Denver, 1995
4-Game Series: 25	vs. Syracuse, 2012*
5-Game Series: 31	vs. St. John's, 2005
6-Game Series: 44	vs. Lake Erie, 2011
7-Game Series: 42	vs. Grand Rapids, 200

FEWEST GOALS ROTH TEAMS

FEWEST GUALS, B	UIH	I EAIVIS:
2-Game Series: 12		vs. Long Beach, 2000
3-Game Series: 16		vs. Worcester, 2002
4-Game Series: 10	4	vs. Providence, 2003
5-Game Series: 26	1	vs. Rochester, 2005
	190	vs. Syracuse, 2006
7-Game Series: 29		vs. Grand Rapids. 200



PLAYOFF GAME: MOST

DECISIVE WIN . 5 GOALS

vs. Wilkes-Barre/Scranton (6/3/2014)*

@ Wilkes-Barre/Scranton (5/28/2014)*, vs. Hamilton (4/19/2010)

DECISIVE SHUTOUT WIN • 4-0

vs. St. John's (4/29/2005)

DECISIVE LOSS • 6 GOALS

@ Hamiton (4/17/2010)

DECISIVE SHUTOUT LOSS • 0-5

@ Chicago (5/5/2001)

GOALS • 7

vs. Hamilton (4/19/2010)

GOALS BOTH TEAMS • 10

vs. Chicago (5/15/2001), L 4-6, @ Hamilton (4/17/2010), L 2-8 @ Lake Erie (4/16/11), L 4-6

GOALS AGAINST • 8

@ Hamilton (4/17/2010)

GOALS AGAINST AT HOME • 7

Three times, vs. Hamilton (4/19/2010), W 7-2; vs. Hamilton (5/4/2003), L 2-6; vs. Chicago (5/15/2001), L 4-6

PENALTY MINUTES • 126

vs Syracuse (4/26/2006), W 6-2

PENALTY MINUTES BY OPPONENT • 180

vs Syracuse (4/26/2006), W 6-2

PENALTY MINUTES, BOTH TEAMS • 306

vs Syracuse (4/26/2006), W 6-2. SYR 180 - MB 106

POWERPLAY GOALS • 5

vs Syracuse (4/26/2006), W 6-2

POWERPLAY GOALS AGAINST • 4

Three times, @ Rockford (5/11/2018), L 3-6 @ Hamilton (4/17/2010), L 2-8; @ Houston (4/20/2001), L 1-5;

POWERPLAY GOALS BOTH TEAMS • 6

vs. Syracuse (4/26/2006)

POWERPLAY OPPORTUNITIES • 14

vs. Syracuse (4/26/2006) (5-for-14), W 6-2

POWERPLAY OPPORTUNITIES AGAINST • 11

@ Grand Rapids (5/06/2006) (8-for-11), L 2-3

SHORTHANDED GOALS • 1

Seventeen times, most recently by JC Lipon @ Rockford (5/11/2018), L 3-6

SHORTHANDED GOALS AGAINST • 1

Thirteen times, most recently @ Texas (6/18/2014), L 3-6

SHOTS ON GOAL • 63

vs. Milwaukee (4/23/1999), W 4-3 (20T)

SHOTS ON GOAL ON ROAD • 48

@ Houston (5/22/2009), OTL 3-4

SHOTS ON GOAL BOTH TEAMS • 94

vs. Hamilton (5/2/2003), L 1-2. HAM 51 shots - MB 43 shots

SHOTS AGAINST • 57

@ Hamilton (5/9/2011), L 1-2 (30T)

SHOTS AGAINST ON ROAD • 57

@ Hamilton (5/9/2011), L 1-2 (30T)

LONGEST GAME • 100:06

Hamilton (5/9/2011), L 1-2 (30T); Dustin Boyd scores winner
 *- Statistics accumulated while playing as the St. John's IceCaps

PLAYOFF GAME: LEAST

SHOTS ON GOAL • 15

vs. Chicago (5/15/2001), L 4-6

SHOTS ON GOAL ON ROAD • 17

@ Houston (5/2/2001), W 3-1

SHOTS AGAINST • 15

vs. Toronto (4/25/2009), W 4-2

SHOTS AGAINST ON ROAD • 18

@ Hamilton (4/15/2010), L 0-2; @ W-B/Scranton (5/9/2014), W 2-1

SHOTS, BOTH TEAMS • 39

@ Hamilton (4/15/2010), L 0-2

PLAYOFF PERIOD: MOST

GOALS • 4

Four times: vs. Hamilton (4/21/2010), 2nd period, OTL 4-5;

vs. Syracuse (4/26/2006), 2nd period, W 6-2;

vs. St.John's (4/25/2005), 1st period, W 5-2;

vs. Bridgeport (4/18/2002), 2nd period, W 6-2;

GOALS AGAINST • 5

@ Hamilton (4/17/2010), 2nd period, L 2-8

SHOTS ON GOAL • 22

vs. Chicago (4/22/1998), 3rd period, L 0-1

SHOTS ON GOAL ON ROAD • 18

Four times, most recently @ Worcester (4/9/2002), 2nd period, W 3-2

SHOTS AGAINST • 21

Twice, @ Rockford (5/9/2018), 2nd period, L 1-4; @ Grand Rapids (4/27/2007), 3rd period, OTL 3-4

MOST SHOTS, BOTH TEAMS • 33

vs. Syracuse (4/25/2012), 1st period, W 5-1

PENALTY MINUTES • 94

vs. Syracuse (4/26/2006), 3rd period, W 6-2

PENALTY MINUTES BY OPP. • 126

vs. Syracuse (4/26/2006), 2nd period, W 6-2

PENALTY MINUTES, BOTH TEAMS • 220

vs. Syracuse (4/26/2006), 2nd period, W 6-2

POWERPLAY GOALS • 2

Sixteen times, most recently vs. Norfolk (5/17/2014), 2nd period, W 2-1*

POWERPLAY GOALS AGAINST • 3

@ Rockford (5/11/2018), 2nd period, L 3-6

POWERPLAY OPPORTUNITIES • 6

@ Houston (4/20/2001), 2nd period, L 1-5

POWERPLAY OPPORTUNITIES AGAINST • 5

Twice, most recently @ Hamilton (4/28/2011), 2nd period, L 1-4

PLAYOFF PERIOD: LEAST

SHOTS ON GOAL • O

Twice, most recently @ Wilkes-Barre/Scranton (4/4/2012), 2nd period, W 2-1

SHOTS ON GOAL AT HOME • 2

vs. Hamilton (5/4/2003), 2nd Period, L 2-6

SHOTS AGAINST • 1

vs. Milwaukee (4/23/1999), 3rd Period, W 4-3

SHOTS AGAINST ON ROAD • 2

@ Worcester (4/11/2002), 1st Overtime, W 3-2

FEWEST SHOTS, BOTH TEAMS • 9

Four times, most recently

@ Wilkes-Barre/Scranton (5/6/2012), 3rd period, W 5-1

INDIVIDUAL PLAYOFF RECORDS

INDIVIDUAL PLAYOFF SEASON

PLAYOFF SEASON: MOST GOALS • 10

Michael Grabner (2009) Lee Goren (2005)

ASSISTS · 15

Jason Krog (2009)

POINTS · 23

Jason Krog (2009)

PENALTY MINUTES • 52

Kevin Rieksa (2005)

POWER PLAY GOALS • 5

Lee Goren (2005)

GAME-WINNING GOALS • 2

Fifteen players: Jason Jaffray (2014)* Derek Beech & Brock Trotter (2012)*: Alexandre Bolduc (2011); Maxime Fortunus, Michael Grabner, Raymond Sawada. Jason Jaffray & Jason Krog (2009); Josh Green & Lee Goren (2006); Lee Goren & Jimmy Roy (2005): Jimmy Roy (2002) & Bill Bowler (1999)

SHOTS ON GOAL • 99

Michael Grabner (2009)

BEST PLUS/MINUS • +12

Zach Redmond (2014)*

INDIVIDUAL PLAYOFF SERIES

GOALS • 6

Two players: Michael Grabner (2009 vs. Houston) & Jason Jaffray (2007 vs. Grand Rapids)

ASSISTS · 8

Kevin Bieksa (2006 vs. Grand Rapids)

POTNTS • 9

Guillaume Desbiens (2010 vs. Hamilton)

PENALTY MINUTES • 40

Garth Murray (2011 vs. Hamilton)

POWER PLAY GOALS • 3

Three players: Jason King (2006 vs. Grand Rapids); Jason Jaffray (2006 vs. Syracuse); & Lee Goren (2005 vs. Rochester)

GAME-WINNING GOALS • 2

Six players: Brock Trotter (2012 vs. Wilkes-Barre/Scranton)*; Derek Meech (2012 vs. Syracuse)*: Maxime Forunus (2009 vs. Toronto); Michael Grabner (2009 vs.Houston); Lee Goren (2005 vs. St. John's) & Bill Bowler (1999 vs. Milwaukee)

SHOTS ON GOAL • 33

Brett Hauer (2001 vs. Houston)

BEST PLUS/MINUS • +6

Five players: Mike Sgarbossa (2018 vs. Grand Rapids), Ryan Kesler (2005 vs.Rochester) & Lee Goren, Jeff Heerema, Rvan Kesler (2005 vs. St. John's)

INDIVIDUAL PLAYOFF GAME

GOALS · 3

Seven players: Andrew Gordon vs. Albany (5/2/2014)*; Jordan Schroder vs. Hamilton (4/19/2010); Jason Jaffray vs.Hershey (6/2/2009); Jason Jaffray vs.Grand Rapids (5/1/2007); Josh Green vs.Rochester (5/13/2005); Ryan Ready vs.Bridgeport (4/18/2002); & Bill Bowlerys, Milwaukee (4/23/1999)

ASSISTS • 3

Six players: Chase De Leo @ Grand Rapids (4/25/2018); Andrew Gordon vs. Wilkes-Barre/Scranton (5/28/2014)*: Guillaume Desbiens vs.Hamilton (4/19/2010); Kevin Bieksa vs.Grand Rapids (5/11/2006): Kent Fearns vs. Chicago (5/1/1999); & Brett Hauer vs. Milwaukee (4/23/1999)

Seven players: Chase De Leo (1G, 3A) @ Grand Rapids (4/25/2018); Marco Rosa (2g, 2a) vs. Lake Erie (4/16/2011); Jordan Schroeder (3g, 1a) vs. Hamilton (4/19/2010); Guillaume Desbiens (1g, 3a) vs. Hamilton (4/19/2010); Jason Krog (2g, 2a) @ Toronto (4/23/2009); Steve Brule (2g,2a) vs. Chicago (5/15/2001) & Sean Pronger (2g, 2a) vs. Chicago (5/10/2001)

PENALTY MINUTES • 22

Jimmy Roy @ Bridgeport (4/16/2002)

POWER PLAY GOALS • 2

Three players: Jordan Schroeder vs. Hamilton (4/19/2010); Pat Kavanagh @ Portland (4/13/2003); & Bill Bowler vs. Milwaukee (4/23/1999)

SHOTS ON GOAL • 10

Brian Chapman @ Chicago (5/13/2001) & Brett Hauer vs. Houston (4/29/2001)

SHOTS ON GOAL AGAINST • 10

Niklas Andersson vs. Chicago (5/10/2001)

BEST PLUS/MINUS • +3

Fifteen players, most recently Zach Redmond vs. Wilkes-Barre/Scranton (5/28/2014)*

INDIVIDUAL PLAYOFF PERIOD

GOALS • 3

Two players: Josh Green vs. Rochester,2nd Period (5/13/2005) & Ryan Ready vs. Bridgeport, 2nd Period (4/18/2002)

ASSISTS · 3

Kevin Bieksa vs. Grand Rapids, 1st period (5/11/2006)

POINTS · 3 Three players:

Kevin Bieksa (3a) vs.Grand Rapids, 1st period, (5/11/2006); Josh Green (3g) vs. Rochester, 2nd Period (5/13/2005); & Ryan Ready (3g) vs. Bridgeport, 2nd Period (4/18/2002)

PENALTY MINUTES • 22

Jimmy Roy @ Bridgeport, 2nd period (4/16/2002)

POWER PLAY GOALS • 2

Three players: Jordan Schroeder vs. Hamilton (4/19/2010): Pat Kavanagh @ Portland, 1st period (4/13/2003); & Bill Bowler vs. Milwaukee, 2nd period (4/23/1999)

^{* -} Statistics accumulated while playing as the St. John's IceCaps



GOALTENDER PLAYOFF RECORDS

GOALTENDER PLAYOFF SEASON

MOST WINS • 14

Corv Schneider (2009)

MOST LOSSES • 9

Michael Hutchinson (2014)

MOST GAMES PLAYED • 22

Corv Schneider (2009)

MOST MINUTES PLAYED • 1315

Corv Schneider (2009)

LOWEST GAA (MIN. 2 GP) • 1.81

Wade Flaherty (2007)

BEST SAVE PCT (MIN. 2 GP) . .938

Twice - Michael Hutchinson (2014)* & Cory Schneider (2008)

SHUTOUTS · 3

Michael Hutchinson (2014)*

GOALTENDER PLAYOFF SERIES

MOST WINS · 4

Six players:

Michael Hutchinson (2014 vs. Norfolk & Wilkes-Barre/Scranton)*: Eddie Pasquale (2012 vs. Wilkes-Barre/Scranton)*; Cory Schneider (2009 vs. Toronto, Grand Rapids & Houston); Drew MacIntyre (2007 vs.Grand Rapids);

Wade Flaherty (2006 vs. Syracuse & 2005 vs. St. John's & Rochester); & Ken Wregget (2001vs. Houston)

MOST LOSSES · 4

Five players: Eric Comrie (2018 vs. Rockford) Michael Hutchinson (2014 vs. Texas)* Eddie Pasquale (2012 vs. Norfolk)* Cory Schneider (2010 vs. Hamilton; 2009 vs. Hershey; 2008 vs. Svrácuse): Ken Wreaget (2001 vs. Chicago)

MOST GAMES PLAYED • 7

Eddie Pasquale (2012 vs. Wilkes-Barre/Scranton)* Drew MacIntyre (2007 vs. Grand Rapids)

SHUTOUTS . 2

Michael Hutchinson (2014 vs. Wilkes-Barre/Scranton)*

- Statistics accumulated while playing as the St. John's IceCaps

GOALTENDER PLAYOFF GAME

MOST GOALS ALLOWED . 6

Three players: Wade Flaherty @ St.John's (4/22/2005), 1-6L; Tyler Moss vs. Hamilton (5/4/2003), 2-6L; & Ken Wregget vs. Chicago (5/15/2001), 4-6L

MOST SHOTS FACED • 57

Eddie Lack vs. Hamilton (5/9/2011), 1-2L (30T)

MOST SAVES • 55

Eddie Lack vs. Hamilton (5/9/2011), 1-2L (30T)

GOALTENDER PLAYOFF PERIOD

MOST GOALS ALLOWED • 4

Cory Schneider @ Hamilton (4/17/2010), 2nd period, 2-8L; Ken Wregget vs.Chicago (5/15/2001), 3rd period, 4-6L; Dave Gangon @ Denver (4/13/1995),2nd period, 0-6L

MOST SHOTS FACED • 21

Fric Comrie @ Rockford (5/9/2018), 2nd period, 1-4 L Drew MacIntyre @ Grand Rapids (4/27/2007), 3rd period, 3-4 OTL

Drew MacIntyre @ Grand Rapids (4/27/2007), 3rd period, 3-40TL Michael Hutchinson @ Texas* (5/9/2014), 3rd period, 2-1 W

GOALTENDER PLAYOFF STREAKS

MOST CONSECUTIVE STARTS • 22

Corv Schneider, 4/15/2009 to 6/12/2009

MOST CONSECUTIVE STARTS FROM START OF PLAYOFF SEASON • 22 Cory Schneider, 4/15/2009 to 6/12/2009

MOST CONSECUTIVE GAMES PLAYED • 22 Corv Schneider, 4/15/2009 to 6/12/2009

LONGEST WINNING STREAK • 10 GAMES Cory Schneider, 4/21/2009 to 5/18/2009

LONGEST LOSING STREAK · 4 GAMES Eric Comrie (5/4/2018 to 5/11/2018)

Eddie Pasquale (5/17/2012 to 5/22/2012)*

CONSECUTIVE SHUTOUT MINUTES • 147:18

Wade Flaherty (4/27/2005 to 5/4/2005)

ALL-TIME SERIES RESULTS

			<u>. e di</u>		ALI	r- I TIV	ie 3	EKIES KES	JULIS		<u>. 1866 </u>	2 - 2	
	19 #					DECORD		001175	0140	PT14	. DD	DI.	
Apr. 13													542
Page									and the second s				
		24 7 2	-, -										
Section Sect					0-1	U-3	40-33	Heaperg	[Laroucne]	24-39	0-8	8-9	/6/1
DATE OPPONENT RESULT SCORE RECORD SOG GOALE GWG PIM PP PK AA Apr. 21 @ Milwaukee W 4/3 1-0 25-97 Rosati Bowler 26-26 1-6 5-6 48 Apr. 22 Milwaukee W 4/3 1-0 25-97 Rosati Bowler 24-26 1-6 5-6 48 Apr. 23 Milwaukee W 4/3 1-0 25-97 Rosati Bowler 24-26 1-6 5-6 48 Apr. 23 Goati Bowler 24-26 1-6 1-4 4-7 77 77 78 Milwaukee W 4/3 2-0 69-33 Rosati Bowler 24-26 1-6 1-4 4-7 77 78 Milwaukee W 4-7 1-7		(Chicago v	vins best-of-5 ser	ies 3-UJ						1		A	
DATE OPPONENT RESULT SCORE RECORD SOG GOALE GWG PIM PP PK AA Apr. 21 @ Milwaukee W 4/3 1-0 25-97 Rosati Bowler 26-26 1-6 5-6 48 Apr. 22 Milwaukee W 4/3 1-0 25-97 Rosati Bowler 24-26 1-6 5-6 48 Apr. 23 Milwaukee W 4/3 1-0 25-97 Rosati Bowler 24-26 1-6 5-6 48 Apr. 23 Goati Bowler 24-26 1-6 1-4 4-7 77 77 78 Milwaukee W 4/3 2-0 69-33 Rosati Bowler 24-26 1-6 1-4 4-7 77 78 Milwaukee W 4-7 1-7	0	100 DI A	/NEE DECODE	TUI	4. 7							4	A, The
Apr. 21	۰				SCORE	RECORD	906	GNALTE	GWG	PTM	pp	PK	AT
Apr. 28													483
Apr. 28				OTW		2-0		Rosati	Bowler	14-28	2-11	4-4	777
Apr. 28			wins best-of-3 se	eries 2-0)								2.7	
Apr. 30						(1.00 m)	4	1 1 1 1 1 1 1 1 1 1 1 1 1 1 1 1 1 1 1		14		98%	
Apr. 30		Apr. 28	@ Chicago	L	1-2	2-1	22-25	Rosati	[Marinucci]	24-26	0-3	2-2	510
May 1		Apr. 30		OTL	4-5	2-2	31-41	Rosati	[Dumont]	26-22	0-8	7-10	. 842
Chicago wins best-of-5 series 3-0		May. 1	Chicago	L	-4-5	2-3	25-36	Rosati/Bronsard		10-12	1-6.	4-5	. 804
DATE OPPONENT RESULT SCORE RECORD SOB GOALIE GWG PIM PP PK APr. 19 Long Beach L 2-5 0-1 41-30 Legace [Growley] 32-22 1-8 6-8 52 52 53 54 54 54 54 54 54 54			_	ies 3-0)				19 July 19 19 19 19 19 19 19 19 19 19 19 19 19	100	9		100	F 7
DATE OPPONENT RESULT SCORE RECORD SOG GOALTE GWG PIM PP PK AA				7.4									
Apr. 19		000 PLA	YOFF RECORI	D - IHL		1. 18		the state of the state of				400	
Apr. 21		DATE	OPPONENT	RESULT	SCORE	RECORD	SOG.	GOALIE	GWG	PIM	PP	PK	AT
Clong Beach wins best-of-3 series 2-0		Apr. 19	Long Beach	Į, a	2-5	0-1	41-30	Legace	[Crowley]	35-55	1-8	6-8	528
DATE OPPONENT RESULT SCORE RECORD SOG SOALTE SWG PIM PP PK AT		Apr. 21	@ Long Beach	OTL	2-3	0-2	34-29	Legace	[Rosa]*	20-26	1-8	3-5	474
DATE OPPONENT RESULT SCORE RECORD SOG GOALIE GWG PIM PP PK AA		(Long Bea	ch wins best-of-3	series 2-0)	42								
DATE OPPONENT RESULT SCORE RECORD SOG GOALIE GWG PIM PP PK AA				No.				entre de la Company					
Apr. 20 @ Houston L 1-5 0-1 32-25 Salajko/Wregget [Chorske] 30-36 1-9 2-6 40 Apr. 21 @ Houston W 2-1 1-1 32-21 Wregget Young 6-10 0-3 1-1 50 Apr. 26 Houston U 1-2 1-2 2-2 29-25 Wregget [McCann] 12-10 1-4 5-5 71 Apr. 27 Houston OTU 2-3 52-36 Wregget Roy 12-12 0-5 6-6 66 66 Apr. 29 Houston OTW 3-2 2-3 52-36 Wregget Brule 14-19 0-5 6-6 42 May. 1 @ Houston W 3-1 1-7-26 Wregget Pronger 8-6 1-3 4-4 33 (Many. 2 @ Houston W 3-1 5-3 28-26 Wregget Dyrenne 18-20 0-3 6-7 41		OO1 PLAY	OFF RECORD) - IHĻ		- A			人名英格勒	20			
Apr. 21 @ Houston W 2-1 1-1 32-21 Wregget Young 6-10 0-3 1-1 50 Apr. 26 Houston L 1-2 1-2 29-25 Wregget [McCann] 12-10 1-4 5-5 71 Apr. 27 Houston OTW 3-2 2-3 52-36 Wregget Roy 12-12 0-5 4-5 50 Apr. 29 Houston OTW 3-2 2-3 52-36 Wregget Roy 12-12 0-5 4-5 50 May 1 @ Houston OTW 3-2 3-3 34-42 Wregget Brule 14-19 0-5 6-6 42 May 2 @ Houston W 3-1 4-3 17-26 Wregget Pronger 8-6 1-3 4-4 33 May 2 @ Chicago L 0-5 5-4 24-30 Wregget Cyrenne 18-20 0-3 6-7 41 May 10						-							AT
Apr. 26 Houston L 1-2 1-2 29-25 Wregget [McCann] 12-10 1-4 5-5 77 Apr. 27 Houston 0TL 2-3 1-3 27-23 Salajko [Moger] 14-12 0-5 6-6 60 Apr. 29 Houston 0TW 3-2 2-3 52-36 Wregget Roy 12-12 0-5 4-5 55 May. 1 @ Houston 0TW 3-2 3-3 34-42 Wregget Brule 14-19 0-5 6-6 42 May. 2 @ Houston W 3-1 4-3 17-26 Wregget Pronger 8-6 1-3 4-4 33 [Manitoba wins best-of-7 series 4-3] May 4 @ Chicago W 4-1 5-3 28-26 Wregget Cyrenne 18-20 0-3 6-7 4-11 May 5 @ Chicago L 0-5 5-4 24-30 Wregget [Larouche] 62-52 0-5 3-5 50 May 10 Chicago OTW 4-3 6-4 34-49 Wregget Kesa 10-14 1-2 5-5 76 May 11 Chicago L 1-4 6-5 24-26 Wregget [Larouche] 62-52 0-5 3-5 50 May 13 @ Chicago L 0-1 6-6 42-29 Wregget [Larouche] 22-26 1-7 3-5 107 May 13 @ Chicago L 0-1 6-6 42-29 Wregget [Larouche] 18-8 3-4 3-4 61 Chicago wins best-of-7 series 4-2) DATE OPPONENT RESULT SCORE RECORD SOG GOALIE GWG PIM PP PK APP. 19 @ Worcester W 3-2 1-0 31-23 Michaud Savage 8-11 2-5 1-3 12 Apr. 10 @ Worcester C W 3-2 1-1 36-34 Michaud Boguniecki] 24-18 1-7 3-5 15 [Manitoba wins best-of-3 series 2-1] Apr. 14 @ Bridgeport L 0-5 2-2 20-27 Michaud Roy 17-15 0-3 4-4 15 Apr. 14 @ Bridgeport L 1-4 2-3 18-30 Michaud (Podollan) 42-14 0-3 5-7 20 Apr. 18 Bridgeport L 1-4 2-3 18-30 Michaud (Podollan) 42-14 0-3 5-7 20 Apr. 18 Bridgeport W 6-2 3-3 25-25 Michaud Roy 26-16 3-5 5-5 80			_					,					405
Apr. 27 Houston OTL 2-3 1-3 27-23 Salajko [Moger] 14-12 0-5 6-6 60 Apr. 29 Houston OTW 3-2 2-3 52-36 Wregget Roy 12-12 0-5 4-5 50 May. 1 @ Houston OTW 3-2 3-3 34-42 Wregget Brule 14-19 0-5 6-6 42 May. 2 @ Houston W 3-1 4-3 17-26 Wregget Pronger 8-6 1-3 4-4 33 (Manitoba wins best-of-7 series 4-3) May 4 @ Chicago W 4-1 5-3 28-26 Wregget Cyrenne 18-20 0-3 6-7 44 May 5 @ Chicago L 0-5 5-4 24-30 Wregget [Larouche] 62-52 0-5 3-5 50 May 10 Chicago OTW 4-3 6-4 34-49 Wregget Kesa 10-14 1-2 5-5 76 May 11 Chicago L 1-4 6-5 24-26 Wregget [Larouche] 22-26 1-7 3-5 100 May 13 @ Chicago L 0-1 6-6 42-29 Wregget [Larouche] 22-26 1-7 3-5 100 May 13 @ Chicago L 0-1 6-6 42-29 Wregget [Larouche] 18-8 3-4 3-4 61 Chicago wins best-of-7 series 4-2) DOZ PLAYOFF RECORD - AHL DATE OPPONENT RESULT SCORE RECORD SOG GOALIE GWG PIM PP PK AP Apr. 9 @ Worcester W 3-2 1-0 31-23 Michaud Savage 8-11 2-5 1-3 12 Apr. 10 @ Worcester U 3-2 2-1 47-25 Michaud Roy 17-15 0-3 4-4 15 (Manitoba wins best-of-3 series 2-1) Apr. 14 @ Bridgeport L 0-5 2-2 20-27 Michaud [Rodnik] 42344 0-5 1-2 21 Apr. 14 @ Bridgeport L 1-4 2-3 18-30 Michaud [Podollan] 42-14 0-3 5-7 20 Apr. 18 Bridgeport U 1-4 2-3 18-30 Michaud Roy 26-16 3-5 5-5 80			- 1 - 1 - 1 - 1 - 1 - 1 - 1 - 1 - 1 - 1	W									508
Apr. 29 Houston OTW 3-2 2-3 52-36 Wregget Roy 12-12 0-5 4-5 50 May. 1 @ Houston OTW 3-2 3-3 34-42 Wregget Brule 14-19 0-5 6-6 42 May. 2 @ Houston W 3-1 4-3 17-26 Wregget Pronger 8-6 1-3 4-4 33 (Manitoba wins best-of-7 series 4-3) May 4 @ Chicago W 4-1 5-3 28-26 Wregget Cyrenne 18-20 0-3 6-7 41 May. 5 @ Chicago L 0-5 5-4 24-30 Wregget (Larouche) 62-52 0-5 3-5 50 May. 10 Chicago OTW 4-3 6-4 34-49 Wregget (Larouche) 62-52 0-5 3-5 76 May. 11 Chicago L 1-4 6-5 24-26 Wregget (Larouche) 22-26 1-7 3-5 100 May. 13 @ Chicago L 0-1 6-6 42-29 Wregget (Larouche) 22-26 1-7 3-5 100 May. 13 @ Chicago L 0-1 6-6 42-29 Wregget (Maltais) 18-22 0-4 1-2 480 May. 15 Chicago L 0-1 6-6 42-29 Wregget (Larouche) 18-8 3-4 3-4 61 (Chicago wins best-of-7 series 4-2) ID2 PLAYOFF RECORD - AHL DATE OPPONENT RESULT SCORE RECORD SOG GOALIE GWG PIM PP PK APr. 10 @ Worcester W 3-2 1-0 31-23 Michaud Savage 8-11 2-5 1-3 15 15 Apr. 11 @ Worcester OTW 3-2 2-1 47-25 Michaud Roy 17-15 0-3 4-4 15 (Manitoba wins best-of-3 series 2-1) Apr. 14 @ Bridgeport L 0-5 2-2 20-27 Michaud (Michaud (Moliki) 42344 0-5 1-2 21 Apr. 16 @ Bridgeport L 1-4 2-3 18-30 Michaud (Podollan) 42-14 0-3 5-7 20 Apr. 18 Bridgeport L 1-4 2-3 18-30 Michaud (Podollan) 42-14 0-3 5-7 20 Apr. 18 Bridgeport W 6-2 3-3 25-25 Michaud Roy 26-16 3-5 5-5 80		Apr. 26	Houston			4, 77		90	[McCann]				711
May, 1 @ Houston OTW 3-2 3-3 34-42 Wregget Brule 14-19 0-5 6-6 42 May, 2 @ Houston W 3-1 4-3 17-26 Wregget Pronger 8-6 1-3 4-4 33 (May 14) @ Chicago W 4-1 5-3 28-26 Wregget Cyrenne 18-20 0-3 6-7 44 May 5 @ Chicago L 0-5 5-4 24-30 Wregget Leonuchel 62-52 0-5 3-5 50 May 10 Chicago L 1-4 6-5 24-26 Wregget Kesa 10-14 1-2 5-5 76 May 13 @ Chicago L 0-1 6-6 42-29 Wregget [Larouchel] 22-26 1-7 3-5 10 (Chicago Wins best-of-7 series 4-2) Image: All Chicago L 4-6 6-7 15-27 Wregget [Larouchel] 8-22 0-4		Apr. 27	Houston	OTL				Salajko	[Moger]	14-12	0-5		608
May. 2 @ Houston W 3-1 4-3 17-26 Wregget Pronger 8-6 1-3 4-4 33 (Manitoba wins best-of-7 series 4-3) May 4 @ Chicago W 4-1 5-3 28-26 Wregget Cyrenne 18-20 0-3 6-7 4-11 May 5 @ Chicago L 0-5 5-4 24-30 Wregget Larouchel 62-52 0-5 3-5 55 May 10 Chicago L 1-4 6-5 24-26 Wregget Kesa 10-14 1-2 5-5 76 May 11 Chicago L 1-4 6-5 24-26 Wregget Larouchel 22-26 1-7 3-5 100 May 13 @ Chicago L 0-1 6-6 42-29 Wregget (Larouchel) 18-8 3-4 3-4 61 Chicago L 4-6 6-7 15-27 Wregget Marchantal Marchantal Marchantal Marcha		Apr. 29	Houston	OTW	3-2	2-3	52-36	Wregget	Roy	12-12	0-5	4-5	502
May 4		May. 1	@ Houston	OTW	3-2	3-3	34-42	Wregget	Brule	14-19	0-5		423
May 4 ® Chicago W 4-1 5-3 28-26 Wregget Cyrenne 18-20 0-3 6-7 41 May 5 ® Chicago L 0-5 5-4 24-30 Wregget [Larouche] 62-52 0-5 3-5 50 May 10 Chicago L 1-4 6-5 24-26 Wregget [Larouche] 22-26 1-7 3-5 10 May 13 @ Chicago L 0-1 6-6 42-29 Wregget [Larouche] 12-26 1-7 3-5 10 May 15 Chicago L 4-6 6-7 15-27 Wregget [Larouche] 18-8 3-4 3-4 61 (Chicago wins best-of-7 series 4-2) DATE OPPONENT RESULT SCORE RECORD SOG GOALIE GWG PIM PP PK A' Apr. 10 @ Worcester W 3-2 1-0 31-23 Michaud [Boguniecki]		May. 2	@ Houston	. W	3-1	4-3	17-26	Wregget	Pronger	8-6	1-3	4-4	334
May 5 © Chicago L 0-5 5-4 24-30 Wregget [Larouche] 62-52 0-5 3-5 50 May 10 Chicago OTW 4-3 6-4 34-49 Wregget Kesa 10-14 1-2 5-5 76 May 11 Chicago L 1-4 6-5 24-26 Wregget [Larouche] 22-26 1-7 3-5 10 May 15 Chicago L 0-1 6-6 42-29 Wregget [Maltais] 18-22 0-4 1-2 48 May 15 Chicago L 4-6 6-7 15-27 Wregget [Larouche] 18-8 3-4 3-4 61 (Chicago wins best-of-7 series 4-2) USA PROPONENT RESULT SCORE RECORD SOG GOALIE GWG PIM PP PK A Apr. 10 @ Worcester W 3-2 1-0 31-23 Michaud Savage 8-11 2-5 <td></td> <td>(Manitoba</td> <td>wins best-of-7 se</td> <td>eries 4-3) 🕡</td> <td></td> <td></td> <td></td> <td></td> <td></td> <td></td> <td></td> <td></td> <td>1.4</td>		(Manitoba	wins best-of-7 se	eries 4-3) 🕡									1.4
May 5 © Chicago L 0-5 5-4 24-30 Wregget [Larouche] 62-52 0-5 3-5 50 May 10 Chicago OTW 4-3 6-4 34-49 Wregget Kesa 10-14 1-2 5-5 76 May 11 Chicago L 1-4 6-5 24-26 Wregget [Larouche] 22-26 1-7 3-5 10 May 15 Chicago L 0-1 6-6 42-29 Wregget [Maltais] 18-22 0-4 1-2 48 May 15 Chicago L 4-6 6-7 15-27 Wregget [Larouche] 18-8 3-4 3-4 61 (Chicago wins best-of-7 series 4-2) USA PROPONENT RESULT SCORE RECORD SOG GOALIE GWG PIM PP PK A Apr. 10 @ Worcester W 3-2 1-0 31-23 Michaud Savage 8-11 2-5 <td></td> <td></td> <td></td> <td>5 5</td> <td></td> <td></td> <td>94 T</td> <td></td> <td>en en e</td> <td></td> <td></td> <td></td> <td></td>				5 5			94 T		en e				
May 10 Chicago OTW 4-3 6-4 34-49 Wregget Kesa 10-14 1-2 5-5 76 May 11 Chicago L 1-4 6-5 24-26 Wregget (Larouche) 22-26 1-7 3-5 107 May 13 @ Chicago L 0-1 6-6 42-29 Wregget (Maltais) 18-22 0-4 1-2 48 May 15 Chicago L 4-6 6-7 15-27 Wregget (Larouche) 18-8 3-4 3-4 61 (Chicago wins best-of-7 series 4-2) USCARE RECORD SOG GOALIE GWG PIM PP PK A' Apr. 9 Worcester W 3-2 1-0 31-23 Michaud Savage 8-11 2-5 1-3 12 Apr. 10 @ Worcester W 3-2 2-1 36-34 Michaud (Boguniecki) 24-18 1-7 3-5 12 <td></td> <td></td> <td></td> <td></td> <td>***</td> <td></td> <td></td> <td></td> <td></td> <td></td> <td></td> <td></td> <td>. 413</td>					***								. 413
May 11 Chicago L 1-4 6-5 24-26 Wregget [Larouche] 22-26 1-7 3-5 100 May 13 @ Chicago L 0-1 6-6 42-29 Wregget [Maltais] 18-22 0-4 1-2 48 May 15 Chicago L 4-6 6-7 15-27 Wregget [Larouche] 18-8 3-4 3-4 61 (Chicago wins best-of-7 series 4-2) DOZ PLAYOFF RECORD - AHL DATE OPPONENT RESULT SCORE RECORD SOG GOALIE GWG PIM PP PK AV Apr. 9 @ Worcester W 3-2 1-0 31-23 Michaud Savage 8-11 2-5 1-3 12 Apr. 10 @ Worcester U 3-2 2-1 36-34 Michaud [Boguniecki] 24-18 1-7 3-5 12 Apr. 11 @ Worcester 0 L 3-2 2-1 47-25 </td <td></td> <td>7.1</td> <td></td> <td></td> <td></td> <td></td> <td></td> <td>The state of the s</td> <td></td> <td></td> <td></td> <td></td> <td>501</td>		7.1						The state of the s					501
May 13 @ Chicago L' 0-1 6-6 42-29 Wregget [Maltais] 18-22 0-4 1-2 48 May 15 Chicago L 4-6 6-7 15-27 Wregget [Larouche] 18-8 3-4 3-4 61 (Chicago wins best-of-7 series 4-2) DO2 PLAYOFF RECORD - AHL DATE OPPONENT RESULT SCORE RECORD SOG GOALIE GWG PIM PP PK A' Apr. 9 @ Worcester W 3-2 1-0 31-23 Michaud Savage 8-11 2-5 1-3 12 Apr. 10 @ Worcester L 2-4 1-1 36-34 Michaud [Boguniecki] 24-18 1-7 3-5 15 Apr. 11 @ Worcester 0TW 3-2 2-1 47-25 Michaud Roy 17-15 0-3 4-4 15 (Manitoba wins best-of-3 series 2-1) Apr. 14 @ Bridgeport L 0-5 2-2 </td <td></td> <td></td> <td></td> <td></td> <td></td> <td></td> <td>* .</td> <td></td> <td>the state of the s</td> <td></td> <td>1.0</td> <td></td> <td>769</td>							* .		the state of the s		1.0		769
May 15				100				**					101
Chicago wins best-of-7 series 4-2 DATE									The state of the s				. 484
DO2 PLAYOFF RECORD - AHL DATE OPPONENT RESULT SCORE RECORD SOG GOALIE GWG PIM PP PK AP. 19 @ Worcester W 3-2 1-0 31-23 Michaud Savage 8-11 2-5 1-3 12 Apr. 10 @ Worcester U 2-4 1-1 36-34 Michaud [Boguniecki] 24-18 1-7 3-5 1.5 Apr. 11 @ Worcester DTW 3-2 2-1 47-25 Michaud Roy 17-15 0-3 4-4 1.5 (Manitoba wins best-of-3 series 2-1) Apr. 14 @ Bridgeport U 0-5 2-2 20-27 Michaud Kolnik] 42344 0-5 1-2 21 Apr. 16 @ Bridgeport U 1-4 2-3 18-30 Michaud Podollan 42-14 0-3 5-7 20 Apr. 18 Bridgeport W 6-2 3-3 25-25 Michaud Roy 26-16 3-5 5-5 80		-			4-6	6-7	15-27	Wregget	[Larouche]	18-8	3-4	3-4	.610
DATE OPPONENT RESULT SCORE RECORD SOG GOALIE GWG PIM PP PK A Apr. 9 @ Worcester W 3-2 1-0 31-23 Michaud Savage 8-11 2-5 1-3 12 Apr. 10 @ Worcester L 2-4 1-1 36-34 Michaud [Boguniecki] 24-18 1-7 3-5 15 Apr. 11 @ Worcester 0 TW 3-2 2-1 47-25 Michaud Roy 17-15 0-3 4-4 15 IManitobar wins best-of-3 series 2-1) Apr. 14 @ Bridgeport L 0-5 2-2 20-27 Michaud/Auld [Kolnik] 42344 0-5 1-2 21 Apr. 16 @ Bridgeport L 1-4 2-3 18-30 Michaud [Podollan] 42-14 0-3 5-7 20 Apr. 18 Bridgeport W 6-2 3-3 25-25 Michaud Roy 26-16 3-5 <td></td> <td>(Chicago v</td> <td>vins best-of-7 seri</td> <td>ies 4-2)</td> <td></td> <td>**:</td> <td></td> <td></td> <td>$X_{ij} = \{X_i^i\}$</td> <td></td> <td></td> <td></td> <td></td>		(Chicago v	vins best-of-7 seri	ies 4-2)		**:			$X_{ij} = \{X_i^i\}$				
DATE OPPONENT RESULT SCORE RECORD SOG GOALIE GWG PIM PP PK A Apr. 9 @ Worcester W 3-2 1-0 31-23 Michaud Savage 8-11 2-5 1-3 12 Apr. 10 @ Worcester L 2-4 1-1 36-34 Michaud [Boguniecki] 24-18 1-7 3-5 15 Apr. 11 @ Worcester 0 TW 3-2 2-1 47-25 Michaud Roy 17-15 0-3 4-4 15 IManitobar wins best-of-3 series 2-1) Apr. 14 @ Bridgeport L 0-5 2-2 20-27 Michaud/Auld [Kolnik] 42344 0-5 1-2 21 Apr. 16 @ Bridgeport L 1-4 2-3 18-30 Michaud [Podollan] 42-14 0-3 5-7 20 Apr. 18 Bridgeport W 6-2 3-3 25-25 Michaud Roy 26-16 3-5 <td></td> <td></td> <td>1976</td> <td><u> </u></td> <td>40</td> <td></td> <td>1</td> <td></td> <td></td> <td></td> <td></td> <td></td> <td>19</td>			1976	<u> </u>	40		1						19
Apr. 9 @ Worcester W 3-2 1-0 31-23 Michaud Savage 8-11 2-5 1-3 12 Apr. 10 @ Worcester L 2-4 1-1 36-34 Michaud [Boguniecki] 24-18 1-7 3-5 15 Apr. 11 @ Worcester DTW 3-2 2-1 47-25 Michaud Roy 17-15 0-3 4-4 15 (Manitoba wins best-of-3 series 2-1) Apr. 14 @ Bridgeport L 0-5 2-2 20-27 Michaud/Auld [Kolnik] 42344 0-5 1-2 21 Apr. 16 @ Bridgeport L 1-4 2-3 18-30 Michaud [Podollan] 42-14 0-3 5-7 20 Apr. 18 Bridgeport W 6-2 3-3 25-25 Michaud Roy 26-16 3-5 5-5 80	Ĺ					DEGGGG			A	DT		*.	40
Apr. 10 @ Worcester L 2-4 1-1 36-34 Michaud [Boguniecki] 24-18 1-7 3-5 15 Apr. 11 @ Worcester OTW 3-2 2-1 47-25 Michaud Roy 17-15 0-3 4-4 15 (Manitoba wins best-of-3 series 2-1) Apr. 14 @ Bridgeport L 0-5 2-2 20-27 Michaud/Auld [Kolnik] 42344 0-5 1-2 21 Apr. 16 @ Bridgeport L 1-4 2-3 18-30 Michaud [Podollan] 42-14 0-3 5-7 20 Apr. 18 Bridgeport W 6-2 3-3 25-25 Michaud Roy 26-16 3-5 5-5 80									1-2				AT
Apr. 11 @ Worcester DTW 3-2 2-1 47-25 Michaud Roy 17-15 0-3 4-4 15 IManitoba wins best-of-3 series 2-1) Apr. 14 @ Bridgeport L 0-5 2-2 20-27 Michaud/Auld [Kolnik] 42344 0-5 1-2 21 Apr. 16 @ Bridgeport L 1-4 2-3 18-30 Michaud [Podollan] 42-14 0-3 5-7 20 Apr. 18 Bridgeport W 6-2 3-3 25-25 Michaud Roy 26-16 3-5 5-5 80		A 100 A 100 A	_					The second secon					
(Manitoba wins best-of-3 series 2-1) Apr. 14 @ Bridgeport L 0-5 2-2 20-27 Michaud/Auld [Kolnik] 42344 0-5 1-2 21 Apr. 16 @ Bridgeport L 1-4 2-3 18-30 Michaud [Podollan] 42-14 0-3 5-7 20 Apr. 18 Bridgeport W 6-2 3-3 25-25 Michaud Roy 26-16 3-5 5-5 80									The second secon				
Apr. 14 @ Bridgeport L 0-5 2-2 20-27 Michaud/Auld [Kolnik] 42344 0-5 1-2 21 Apr. 16 @ Bridgeport L 1-4 2-3 18-30 Michaud [Podollan] 42-14 0-3 5-7 20 Apr. 18 Bridgeport W 6-2 3-3 25-25 Michaud Roy 26-16 3-5 5-5 80			₹ .		3-2	5-1.	47-25	Michaud	Roy	17-15	0-3	4-4	158
Apr. 16 ® Bridgeport L 1-4 2-3 18-30 Michaed [Podollan] 42-14 0-3 5-7 20 Apr. 18 Bridgeport W 6-2 3-3 25-25 Michaed Roy 26-16 3-5 5-5 80		Livianitoba	i wins best-ot-3 se	eries 5-1)	· .	4.							
Apr. 16 ® Bridgeport L 1-4 2-3 18-30 Michaed [Podollan] 42-14 0-3 5-7 20 Apr. 18 Bridgeport W 6-2 3-3 25-25 Michaed Roy 26-16 3-5 5-5 80		Apr 1/I	@ Pridgonest		n-6	2.2	20-27	Michaud/Auld	[Koloik]	יווופפוז	n-E	1_0	
Apr. 18 Bridgeport W 6-2 3-3 25-25 Michaud Roy 26-16 3-5 5-5 80												· · · · · · · · · · · · · · · · · · ·	
			_ 0							***			
Apr. 19 Bridgeport L 0-2 3-4 34-19 Michaud [Leahv] 6-6 0-2 1-2 64		Apr. 18 Apr. 19	Bridgeport		0-2	3-3 3-4	34-19	Michaud	121	6-6	0-2 3-3	5-5 1-2	649



2002	DIVANEE	DECOD	D AIII

#	DATE	OPPONENT	RESULT	SCORE	RECORD	SOG		GOALIE		GWG	PIM	PP	PK	ATT
1	Apr. 10	@ Portland	W	4-1	1-0	37-30	1	Moss		Ready	8-8	0-4	3-4	1596
2	Apr. 11	@ Portland	os L	2-4	1-1	40-29	100	Moss		[Salomonsson]	18-20	1-5	3-4	2529
3	Apr. 13	@ Portland	W	6-3	2-1	32-26		Moss		King	14-28	3-6	3-4	2549
	(Manito	ba wins best-of-3	series 2-1)				100				100			1.0
							20	- W						100
1	Apr. 16	@ Providence	OTW	. 2-1	3-1 .	41-30	S. The	Moss		Smith	55-50	1-7	. 7-8	3107
2	Apr. 18	@ Providence	W	1-0	4-1	24-23		Moss/Minard		Kurtz	22-18	.0-6	7-7	4689
. 3	Apr. 20	Providence	, L	0-1	4-2	41-17		Minard		[Kutlak]	60-71	0-7	3-3	5221
4	Apr. 22	Providence	. W	3-2	5-2	27-31		Minard	, i	Bouck	14-8	0-4	5-7	5136
	(Manito	ba wins best-of-5	series 3-1)	**									1	100
			1986								100			
1	Apr. 27	@ Hamilton	W	2-1	6-2	25-32	4	Minard	100	Komarniski	12-12	0-4	3-4	3206
5	Apr. 29	@ Hamilton	1 1	2-5	6-3	39-32		Minard		[Ryder]	25-31	1-7	4-4	3126
3	May 2	Hamilton	20TL	1-2	6-4	43-51		Moss	8	[Rita]	21-29	0-6	5-5	6934
4	May 4	Hamilton	L.	2-6	6-5	21-26		Moss		[Lindsay]	18-20	1-7	. 7-7	5288
5	May 5	Hamilton	· W	3-1	7-5	25-28		Moss		Morrison	50-50	0-7	6-7	4108
6	May 8	@ Hamilton	W	4-3	8-5	23-35	es - 1	Moss		Kavanagh	19-20	1-6	4-4	4027
7	May 11	@ Hamilton	15 L	2-3	8-6	30-33		Moss		[Stoll]	18-18	0-5	4-5	3634
	(Hamilto	on wins best-of-7	series 4-3)			eri j			N					A 🎉 🐰
ą.	100					es in					5.3			

2005 PLAYOFF RECORD - AHL

	#	DATE	OPPONENT	RESULT	SCORE	RECORD	SOG	3 1	GOALIE	GWG	PIM	PP .	PK ·	ATT
ď	1,	Apr. 20	@ St. John's	W.	5-3	1-0	. 33-32	¥	Flaherty	Goren	22-32	1-8	6-8	3148
	5	Apr. 22	@ St. John's	L	1-6	· 1-1	28-43	1.	Flaherty	[Wellwood]	85-63	0-5	10-11	4892
÷	3	Apr. 25	St. John's	W	5-2	2-1	33-34		Flaherty	Roy 😴	17-29	0-6	4-5	8385
	4	Apr. 27	St. John's	OTW	3-2	3-1	40-22		Flaherty	Goren	8-21	1-6	1-1	8812
	5	Apr. 29	St. John's	W	4-0	4-1	39-22		Flaherty	Schultz	18-46	2-9	8-8	10904
		(Manitob	a wins best-of-7 seri	ies 4-1)							565			
						130								
	1	May 4	@ Rochester	Ĺ	2-4	4-2	26-24		Flaherty	[Roy]	24-24	0-4	1-4	4052
	2	May 6	@ Rochester	W	1-0	5-2	25-31	44	Flaherty	Sarno	14-12	0-5	6-6	6709
ŧ,	3	May 9	Rochester	OTW	5-4	6-2	33-33		Flaherty	Heerema	13-20	2-8	2-3	7140 -
	4	May 11	Rochester	W	2-1 .	7-2	31-26		Flaherty	Roy	8-20	1-5	4-4	8520
	5	May 13	Rochester	. W .	5-2	- 8-2	28-18		Flaherty	Green	16-12	1-4	5-6	15015
		(Manitob	a wins best-of-7 seri	ies 4-1)										
					5 1				- 1 A	The second second		N 1	100	
	1	May 19	@ Chicago	L.	3-4	8-3	19-26		Flaherty/Auld	[Sipotz]	18-13	0-3	4-4	3906
	2	May 21	@ Chicago	L.	0-3	8-4	33-26	1.0	Flaherty	[Maltais]	75-84	0-11	7-8	7118
	3	May 23	Chicago	L 5	2-4	*8-5	40-19		Auld	[Weiss]	19-17	0-6	7-7	9492
j.	-4	May 25.	Chicago	L	1-4	8-6	27-29		Auld	[Vigier]	27-14	0-4	1-5	8282
		(Chicago	wins best-of-7 serie	s 4-01										100

2006 PLAYOFF RECORD - AHL

	#	DATE	OPPONENT	RESULT	SCORE	RECORD	SOG		GOALIE		GWG	PİM	PP	PK	ATT.
	1	Apr. 21	@ Syracuse	[, ,	0-1	. 0-1	23-31	1	Flaherty	**	[Kolarik]	20-16	0-4	6-6	4120
	2 .	Apr. 22	@ Syracuse	OTL	1-2	. 0-2	46-42		Flaherty		[Picard]	. 24-22	0-9	9-10-	4921 -
	3	Apr. 24	Syracuse	W	2-1	1-2	40-22		Flaherty		Green	23-26	1-9	6-7	6612
	4	Apr. 26	Syracuse	W.	6-2	5-5	32-17		Flaherty		Schultz	126-180	5-14	. 6-7	7285
	5	Apr. 28	Syracuse	OTW	3-2	3-2	35-18		Flaherty		Goren*.	8-16	1-8	3-4	7851
	6	Apr. 30	@ Syracuse	OTW	3-2	4-2	36-34		Flaherty		Ryan*	4-4	0-2	1-2	4073
		(Manitob	a wins best-of-7 ser	ies 4-2)											
											10 m				
	1	May 5	@ Grand Rapids	W	3-1	5-2	23-31		Flaherty		Green	12-20	0-9	6-5	3858
	2	May 6	@ Grand Rapids	L	2-3	5-3	30-28		Flaherty		[Filppula]	24-12	0-5	8-11	4064
	3	May 9	Grand Rapids -	OTL	4-5	5-4	33-27	F	laherty/Ouellet		[Manlow]	14-16	2-7	4-5	6546
	4	May 11	Grand Rapids	W° s	5-1	6-4	24-19		Flaherty	. 113	Darby	26-48	4-10	3-4	7098
Š	5.	May 13	Grand Rapids	L	2-3	6-5	36-27		Flaherty		[Hudler]	10-20	0-9	4-4	9185
	6	May 15	@ Grand Rapids	W	3-1	7-5	19-37	3 - 2 × F	lahery/Ouellet		Goren	34-18	1-8	7-7	2707
	7	May 16	@ Grand Rapids	L	4-5	3-4	24-36		Ouellet	A Company	Bootland	8-8	2-4	3-4	2450

) - AHL									
#	DATE	OPPONENT	RESULT		RECORD	SOG	GOALIE	GWG	PIM	PP	PK	ATT
1.	Apr. 19	Grand Rapids	W	1-0	1-0	29-23	MacIntyre	L. Goren	10-14	0-5	4-4	5889
2	Apr. 21	Grand Rapids	L	1-4	1-1	30-27	MacIntyre	[M. Ellis]	22-13	1-9	2-3	7567
3	Apr. 23	@ Grand Rapids .	OTL .	2-1	1-2	25-35	MacIntyre	[M. Ellis]	- 28-32	0-6	4-4	2754
4	Apr. 25	@ Grand Rapids	W	4-1	5-5	28-33	MacIntyre	P. Ryan	14-14	1-6	6-6	3153
5	Apr. 27	@ Grand Rapids	OTL	3-4	2-3	23-47	MacIntyre	[T. Voce]	14-31	1-7	5-5	3598
6	Apr. 29	Grand Rapids	W	2-1	3-3	23-22	MacIntyre	J. Jaffray	6-14	1-7	3-3	6288
7	May 1	Grand Rapids	W	4-1	4-3	35-22	MacIntyre	Y. Tremblay	12-20	1-8	4-4	. 7741
	(Manito	ba wins best-of-7 se	eries 4-3)		1	West .				•,		
1.	May 5	Hamilton	. 1 %	1-2	4-4	25-24	MacIntyre	[A. Benoit]	27-14	0-6	5-6	6965
5	,	Hamilton	1	0-5	4-4 4-5	43-23	MacIntyre		16-12	1-6	3-3	6038
3	May 6 May 8	@ Hamilton	W	3-2	5-5	28-27	MacIntyre/Flaherty	[M. D'Agostini] Y. Tremblay	12-14	2-6	5-5	2177
a - 4	-	@ Hamilton	W	3-2	6-5	23-29		The second secon	13-12	1-4	3-4	3270
5	May 12						Flaherty	P. Ryan			3-4	
	May 13	@ Hamilton	OTI .	1-3	6-6	37-28	MacIntyre	[M. Biron]	10-16	0-7		1703
6	May 14	Hamilton on wins best-of-7 se	7.7	2-3	6-7	42-25	Flaherty	[E. Manlow]	14-12	1-6	5-6	6055
	triaillitt	JII WIIIS DESC-UI-1 SE	105 T LJ			9	5 8 A		7			
פר	INS DI	AYOFF RECORI	1 - ДИІ		Say 15						1	
#	DATE	OPPONENT	RESULT	SCORE	RECORD	SOG	GOALIE	GWG	PIM	PP.	PK	ATT
l	Apr. 18	@ Syracuse	OTL	1-2	0-1	30-31	Schneider	[Lindstrom]	14-16	0-4	2-3	5107
	Apr. 19	@ Syracuse	OTW	3-2	1-1	36-36	Schneider/MacIntyre	Brown	18-14	1-5	6-7	5562
3	Apr. 22	Syracuse	DTL	1-2	1-2	36-30	Schneider	[Sestito]	31-23	0-7	6-6	6596
4	Apr. 25	Syracuse	W	5-2	5-5	28-32	Schneider	Jaffray		2-8	3-4	8800
5	Apr. 26	Syracuse	OTL	2-3	2-3	23-33	Schneider	[MacKenzie]	20-20	1-5	4-5	7599
3	Apr. 28	@ Syracuse	OTL	2-3	2-4	32-43	Schneider	[Frischmon]	22-22	1-5	4-5	4863
,	npi. Lu	@ Jyracuse	UIL .	LU	575.57	UL TU	Jenneider	[i i i aciii i i i i	LL LL	10	7.0	7000
	(Syracus	se wins hest-of-7 se	ries 4-21									
	(Syracus	se wins best-of-7 se	ries 4-2)									\$ 1 E
		14										
		SE WINS DEST-OF-7 SE AYOFF RECORI OPPONENT		SCORE	RECORD	SOG	GOALIE	GWG	PIM	PP	PK	ATT
	109 PL	AYOFF RECORI) - AHL	SCORE 2-3	RECORD 0-1	SOG 39-28	GOALIE Schneider	GWG [Battaglia]	PIM 6-14	PP 1-6	PK 2-2	ATT 6560
:	O9 PL	AYOFF RECORI	O - AHL	_						_		
‡	09 PL DATE Apr. 15	AYOFF RECORI OPPONENT Toronto	O - AHL RESULT	2-3	0-1	39-28	Schneider	[Battaglia]	6-14	1-6	5-5	6560
# L	DATE Apr. 15 Apr. 17	AYOFF RECORI OPPONENT Toronto Toronto	OTL W	2-3 4-2	0-1 1-1	39-28 21-29	Schneider Schneider	[Battaglia] Fortunus	6-14 8-22	1-6 2-5	2-2 3-3	6560 9111 3783
‡ 2	DATE Apr. 15 Apr. 17 Apr. 19	AYOFF RECORI OPPONENT Toronto Toronto @ Toronto	O - AHL RESULT OTL W L	2-3 4-2 1-2	0-1 1-1 1-2	39-28 21-29 31-28	Schneider Schneider Schneider	[Battaglia] Fortunus [Stapleton]	6-14 8-22 10-14	1-6 2-5 0-6	2-2 3-3 3-4	6560 9111
# 1 3	DATE Apr. 15 Apr. 17 Apr. 19 Apr. 21	AYOFF RECORI OPPONENT Toronto Toronto @ Toronto @ Toronto	O - AHL RESULT OTL W L W	2-3 4-2 1-2 5-1	0-1 1-1 1-2 2-2	39-28 21-29 31-28 34-21	Schneider Schneider Schneider Schneider	[Battaglia] Fortunus [Stapleton] Fortunus	6-14 8-22 10-14 14-28	1-6 2-5 0-6 3-7	2-2 3-3 3-4 4-5	6560 9111 3783 2258
# 1 3	Apr. 15 Apr. 17 Apr. 19 Apr. 21 Apr. 23 Apr. 25	AYOFF RECORI OPPONENT Toronto Toronto @ Toronto @ Toronto @ Toronto	O - AHL RESULT OTL W L W W W	2-3 4-2 1-2 5-1 5-2	0-1 1-1 1-2 2-2 3-2	39-28 21-29 31-28 34-21 37-40	Schneider Schneider Schneider Schneider Schneider	[Battaglia] Fortunus [Stapleton] Fortunus Jaffray	6-14 8-22 10-14 14-28 17-35	1-6 2-5 0-6 3-7 1-7	2-2 3-3 3-4 4-5 3-3	6560 9111 3783 2258 2416
# 1 3	Apr. 15 Apr. 17 Apr. 19 Apr. 21 Apr. 23 Apr. 25	AYOFF RECORI OPPONENT Toronto Toronto @ Toronto @ Toronto @ Toronto @ Toronto	O - AHL RESULT OTL W L W W W	2-3 4-2 1-2 5-1 5-2	0-1 1-1 1-2 2-2 3-2	39-28 21-29 31-28 34-21 37-40	Schneider Schneider Schneider Schneider Schneider	[Battaglia] Fortunus [Stapleton] Fortunus Jaffray	6-14 8-22 10-14 14-28 17-35	1-6 2-5 0-6 3-7 1-7	2-2 3-3 3-4 4-5 3-3	6560 9111 3783 2258 2416
3	Apr. 15 Apr. 17 Apr. 19 Apr. 21 Apr. 23 Apr. 25	AYOFF RECORI OPPONENT Toronto Toronto @ Toronto @ Toronto @ Toronto @ Toronto	O - AHL RESULT OTL W L W W W	2-3 4-2 1-2 5-1 5-2	0-1 1-1 1-2 2-2 3-2	39-28 21-29 31-28 34-21 37-40	Schneider Schneider Schneider Schneider Schneider	[Battaglia] Fortunus [Stapleton] Fortunus Jaffray	6-14 8-22 10-14 14-28 17-35	1-6 2-5 0-6 3-7 1-7	2-2 3-3 3-4 4-5 3-3	6560 9111 3783 2258 2416
	DO9 PL. DATE Apr. 15 Apr. 17 Apr. 19 Apr. 21 Apr. 23 Apr. 25 [Manito	AYOFF RECORI OPPONENT Toronto Toronto a Toronto Toronto Toronto Toronto Toronto Toronto	O - AHL RESULT OTL W L W W W rries 4-2)	2-3 4-2 1-2 5-1 5-2 4-2	0-1 1-1 1-2 2-2 3-2 4-2	39-28 21-29 31-28 34-21 37-40 33-15	Schneider Schneider Schneider Schneider Schneider Schneider	[Battaglia] Fortunus [Stapleton] Fortunus Jaffray Sawada	6-14 8-22 10-14 14-28 17-35 17-10	1-6 2-5 0-6 3-7 1-7 0-5	2-2 3-3 3-4 4-5 3-3 2-2	6560 9111 3783 2258 2416 1094
	DO9 PL. DATE Apr. 15 Apr. 17 Apr. 19 Apr. 21 Apr. 23 Apr. 25 [Manito	AYOFF RECORI OPPONENT Toronto	O - AHL RESULT OTL W L W W W W rries 4-2)	2-3 4-2 1-2 5-1 5-2 4-2	0-1 1-1 1-2 2-2 3-2 4-2	39-28 21-29 31-28 34-21 37-40 33-15	Schneider Schneider Schneider Schneider Schneider Schneider	[Battaglia] Fortunus [Stapleton] Fortunus Jaffray Sawada Keane	6-14 8-22 10-14 14-28 17-35 17-10	1-6 2-5 0-6 3-7 1-7 0-5	2-2 3-3 3-4 4-5 3-3 2-2	6560 9111 3783 2258 2416 1094
3	DO9 PL. DATE Apr. 15 Apr. 17 Apr. 19 Apr. 21 Apr. 23 Apr. 25 (Manito May 1 May 2	AYOFF RECORI OPPONENT Toronto (a) Toronto (a) Toronto (b) Toronto	O - AHL RESULT OTL W L W W W W W eries 4-2)	2-3 4-2 1-2 5-1 5-2 4-2 2-1	0-1 1-1 1-2 2-2 3-2 4-2 5-2 6-2	39-28 21-29 31-28 34-21 37-40 33-15 34-22 22-29	Schneider Schneider Schneider Schneider Schneider Schneider Schneider	[Battaglia] Fortunus [Stapleton] Fortunus Jaffray Sawada Keane Krog	6-14 8-22 10-14 14-28 17-35 17-10 6-10 8-15	1-6 2-5 0-6 3-7 1-7 0-5	2-2 3-3 3-4 4-5 3-3 2-2 2-2	6560 9111 3783 2258 2416 10947 7572 8444 2541
3	Apr. 15 Apr. 17 Apr. 19 Apr. 21 Apr. 23 Apr. 25 (Manito May 1 May 2 May 4 May 6	AYOFF RECORI OPPONENT Toronto Toronto a Toronto Toron	O - AHL RESULT OIL W U W W W W W W W W W W W W W W W	2-3 4-2 1-2 5-1 5-2 4-2 2-1 2-1 3-1	0-1 1-1 1-2 2-2 3-2 4-2 5-2 6-2 7-2	39-28 21-29 31-28 34-21 37-40 33-15 34-22 22-29 28-23	Schneider Schneider Schneider Schneider Schneider Schneider Schneider Schneider	[Battaglia] Fortunus [Stapleton] Fortunus Jaffray Sawada Keane Krog Bolduc	6-14 8-22 10-14 14-28 17-35 17-10 6-10 8-15 12-16 6-10	1-6 2-5 0-6 3-7 1-7 0-5 1-4 0-5	2-2 3-3 3-4 4-5 3-3 2-2 2-2 2-3 6-6	6560 9111 3783 2258 2416 10947 7572 8444 2541
# 2 3 4 5 6	Apr. 15 Apr. 17 Apr. 19 Apr. 21 Apr. 23 Apr. 25 (Manito May 1 May 2 May 4 May 6	AYOFF RECORI OPPONENT Toronto Toronto (a) Toronto (b) Toronto (c)	O - AHL RESULT OIL W U W W W W W W W W W W W W W W W	2-3 4-2 1-2 5-1 5-2 4-2 2-1 2-1 3-1 3-2	0-1 1-1 1-2 2-2 3-2 4-2 5-2 6-2 7-2 8-2	39-28 21-29 31-28 34-21 37-40 33-15 34-22 22-29 28-23	Schneider Schneider Schneider Schneider Schneider Schneider Schneider Schneider	[Battaglia] Fortunus [Stapleton] Fortunus Jaffray Sawada Keane Krog Bolduc	6-14 8-22 10-14 14-28 17-35 17-10 6-10 8-15 12-16 6-10	1-6 2-5 0-6 3-7 1-7 0-5 1-4 0-5 0-3 2-5	2-2 3-3 3-4 4-5 3-3 2-2 2-2 2-3 6-6 3-3	6560 9111 3783 2258 2416 10947 7572 8444 2541 2019
# E E E E E E E E E E E E E E E E E E E	DO9 PL. DATE Apr. 15 Apr. 17 Apr. 19 Apr. 21 Apr. 25 (Manito May 1 May 2 May 4 May 6 (Manito May 15	AYOFF RECORI OPPONENT Toronto Toronto (a) Toronto (b) Toronto (c)	OTL W U W W W W W W W W W W W W W W W W W	2-3 4-2 1-2 5-1 5-2 4-2 2-1 2-1 3-1 3-2	0-1 1-1 1-2 2-2 3-2 4-2 5-2 6-2 7-2 8-2	39-28 21-29 31-28 34-21 37-40 33-15 34-22 22-29 28-23 20-32	Schneider Schneider Schneider Schneider Schneider Schneider Schneider Schneider Schneider Schneider	[Battaglia] Fortunus [Stapleton] Fortunus Jaffray Sawada Keane Krog Bolduc Cullen	6-14 8-22 10-14 14-28 17-35 17-10 6-10 8-15 12-16 6-10	1-6 2-5 0-6 3-7 1-7 0-5 1-4 0-5 0-3 2-5	2-2 3-3 3-4 4-5 3-3 2-2 2-2 2-3 6-6 3-3	6560 9111 3783 2258 2416 10947 7572 8444 2541 2019
#	Apr. 15 Apr. 17 Apr. 19 Apr. 23 Apr. 25 (Manito May 1 May 2 May 4 May 6 (Manito May 15 May 16	AYOFF RECORI OPPONENT Toronto	OTL W U W W W W W W W W W W W W W W W W W	2-3 4-2 1-2 5-1 5-2 4-2 2-1 2-1 3-1 3-2 2-1 5-2	0-1 1-1 1-2 2-2 3-2 4-2 5-2 6-2 7-2 8-2 10-2	39-28 21-29 31-28 34-21 37-40 33-15 34-22 22-29 28-23 20-32	Schneider	[Battaglia] Fortunus [Stapleton] Fortunus Jaffray Sawada Keane Krog Bolduc Cullen Bliznak Sawada	6-14 8-22 10-14 14-28 17-35 17-10 6-10 8-15 12-16 6-10	1-6 2-5 0-6 3-7 1-7 0-5 1-4 0-5 0-3 2-5	2-2 3-3 3-4 4-5 3-3 2-2 2-2 2-3 6-6 3-3	6560 9111 3783 2258 2416 10947 7572 8444 2541 2019
# L 2 3 4 5 6 6 1 2 3 4 4 5 6 6 1 2 3 4 4 4 5 6 6 6 1 2 3 4 4 4 5 6 6 6 6 6 6 6 6 6 6 6 6 6 6 6 6	DO9 PL. DATE Apr. 15 Apr. 17 Apr. 19 Apr. 21 Apr. 25 (Manito May 1 May 2 May 4 May 6 (Manito May 15	AYOFF RECORI OPPONENT Toronto OFFICE OFFI OFFI OFFI OFFI OFFI OFFI OFFI OFF	OTL W U W W W W W W W W W W W W W W W W W	2-3 4-2 1-2 5-1 5-2 4-2 2-1 2-1 3-1 3-2	0-1 1-1 1-2 2-2 3-2 4-2 5-2 6-2 7-2 8-2	39-28 21-29 31-28 34-21 37-40 33-15 34-22 22-29 28-23 20-32	Schneider Schneider Schneider Schneider Schneider Schneider Schneider Schneider Schneider Schneider	[Battaglia] Fortunus [Stapleton] Fortunus Jaffray Sawada Keane Krog Bolduc Cullen	6-14 8-22 10-14 14-28 17-35 17-10 6-10 8-15 12-16 6-10	1-6 2-5 0-6 3-7 1-7 0-5 1-4 0-5 0-3 2-5	2-2 3-3 3-4 4-5 3-3 2-2 2-2 2-3 6-6 3-3	6560 9111 3783 2258 2416 1094 7572 8444
	Apr. 15 Apr. 17 Apr. 19 Apr. 23 Apr. 25 (Manito May 1 May 2 May 4 May 6 (Manito May 15 May 16	AYOFF RECORI OPPONENT Toronto	OTL W U W W W W W W W W W W W W W W W W W	2-3 4-2 1-2 5-1 5-2 4-2 2-1 2-1 3-1 3-2 2-1 5-2	0-1 1-1 1-2 2-2 3-2 4-2 5-2 6-2 7-2 8-2 10-2	39-28 21-29 31-28 34-21 37-40 33-15 34-22 22-29 28-23 20-32	Schneider	[Battaglia] Fortunus [Stapleton] Fortunus Jaffray Sawada Keane Krog Bolduc Cullen Bliznak Sawada	6-14 8-22 10-14 14-28 17-35 17-10 6-10 8-15 12-16 6-10	1-6 2-5 0-6 3-7 1-7 0-5 1-4 0-5 0-3 2-5	2-2 3-3 3-4 4-5 3-3 2-2 2-2 2-3 6-6 3-3	6560 9111 3783 2258 2416 10947 7572 8444 2541 2019
	DOS PL DATE Apr. 15 Apr. 17 Apr. 19 Apr. 21 Apr. 25 (Manito May 1 May 2 May 4 May 6 (Manito May 15 May 16 May 18	AYOFF RECORIOPPONENT Toronto Toronto @ Toronto @ Toronto @ Toronto Toronto Toronto Toronto Toronto Brand Rapids Grand Rapids @ Grand Rapids @ Grand Rapids Begrand Rapids Houston Houston	OTL W U W W W W ories 4-2) W W W W W W W W W W W W W W W W W W W	2-3 4-2 1-2 5-1 5-2 4-2 2-1 3-1 3-2 2-1 5-2 4-3	0-1 1-1 1-2 2-2 3-2 4-2 5-2 6-2 7-2 8-2 10-2 11-2	39-28 21-29 31-28 34-21 37-40 33-15 34-22 22-29 28-23 20-32 32-18 32-30 19-24	Schneider	[Battaglia] Fortunus [Stapleton] Fortunus Jaffray Sawada Keane Krog Bolduc Cullen Bliznak Sawada Grabner	6-14 8-22 10-14 14-28 17-35 17-10 6-10 8-15 12-16 6-10 6-8 26-38 12-8	1-6 2-5 0-6 3-7 1-7 0-5 1-4 0-5 0-3 2-5 0-4 2-8 0-3	2-2 3-3 3-4 4-5 3-3 2-2 2-2 2-3 6-6 3-3 2-7 4-5	6560 9111 3783 2258 2416 10947 7572 8444 2541 2019 9703 9736 2634
	DOS PL DATE Apr. 15 Apr. 17 Apr. 19 Apr. 21 Apr. 23 Apr. 25 (Manito May 1 May 2 May 4 May 6 (Manito May 15 May 16 May 18 May 20	AYOFF RECORI OPPONENT Toronto Toronto (a) Toronto (a) Toronto (b) Toronto (c)	OTL W W W W W W W W W W W W W W W W W W	2-3 4-2 1-2 5-1 5-2 4-2 2-1 3-1 3-2 2-1 5-2 4-3 4-5	0-1 1-1 1-2 2-2 3-2 4-2 5-2 6-2 7-2 8-2 9-2 10-2 11-2 11-3	39-28 21-29 31-28 34-21 37-40 33-15 34-22 22-29 28-23 20-32 32-18 32-30 19-24 22-30	Schneider	[Battaglia] Fortunus [Stapleton] Fortunus Jaffray Sawada Keane Krog Bolduc Cullen Bliznak Sawada Grabner [Beaudoin]	6-14 8-22 10-14 14-28 17-35 17-10 6-10 8-15 12-16 6-10 6-8 26-38 12-8 6-6	1-6 2-5 0-6 3-7 1-7 0-5 0-3 2-5 0-4 2-8 0-3 0-3	2-2 3-3 3-4 4-5 3-3 2-2 2-3 6-6 3-3 2-3 7-7 4-5 2-2	6560 9111 3783 2258 2416 1094 7572 8444 2541 2019 9703 9703 9736 2634 3157
	O9 PL DATE Apr. 15 Apr. 17 Apr. 21 Apr. 23 Apr. 25 (Manito May 1 May 2 May 4 May 6 (Manito May 18 May 18 May 28 May 25 May 25	AYOFF RECORI OPPONENT Toronto	OTL W W W W W W W W W W W W W W W W W W OTL OTL W	2-3 4-2 1-2 5-1 5-2 4-2 2-1 3-1 3-2 2-1 5-2 4-3 4-5 3-4	0-1 1-1 1-2 2-2 3-2 4-2 5-2 6-2 7-2 8-2 10-2 11-2 11-3 11-4	39-28 21-29 31-28 34-21 37-40 33-15 34-22 22-29 28-23 20-32 32-18 32-30 19-24 22-30 48-42	Schneider	[Battaglia] Fortunus [Stapleton] Fortunus Jaffray Sawada Keane Krog Bolduc Cullen Bliznak Sawada Grabner [Beaudoin] [Hrkac]	6-14 8-22 10-14 14-28 17-35 17-10 6-10 8-15 12-16 6-10 6-8 26-38 12-8 6-6 6-6	1-6 2-5 0-6 3-7 1-7 0-5 0-3 2-5 0-4 2-8 0-3 0-3 0-3	2-2 3-3 3-4 4-5 3-3 2-2 2-3 6-6 3-3 2-3 7-7 4-5 2-2 2-2	9703 9703 9703 9703 9703 9736
	O9 PL DATE Apr. 15 Apr. 17 Apr. 19 Apr. 21 Apr. 23 Apr. 25 CManito May 1 May 2 May 6 CManito May 18 May 18 May 20 May 22 May 25 CManito	AYOFF RECORIOPPONENT Toronto T	OTL W W W W W W W W W W W W W W W W W W W	2-3 4-2 1-2 5-1 5-2 4-2 2-1 3-1 3-2 2-1 5-2 4-3 4-5 3-4 3-1	0-1 1-1 1-2 2-2 3-2 4-2 5-2 6-2 7-2 8-2 10-2 11-2 11-3 11-4 12-4	39-28 21-29 31-28 34-21 33-15 34-22 22-29 28-23 20-32 32-18 32-30 19-24 22-30 48-42 36-17	Schneider	[Battaglia] Fortunus [Stapleton] Fortunus Jaffray Sawada Keane Krog Bolduc Cullen Bliznak Sawada Grabner [Beaudoin] [Hrkac] Grabner	6-14 8-22 10-14 14-28 17-35 17-10 6-10 8-15 12-16 6-10 6-8 26-38 12-8 6-6 6-6 8-14	1-6 2-5 0-6 3-7 1-7 0-5 0-3 2-5 0-4 2-8 0-3 0-3 1-6	2-2 3-3 3-4 4-5 3-3 2-2 2-2 2-3 6-6 3-3 2-3 7-7 4-5 2-2 2-2 2-3	6560 91111 3783 2256 24161 1094 7572 8444 2541 2019 9703 9736 2634 3157 3157 9275
	O9 PL DATE Apr. 15 Apr. 17 Apr. 21 Apr. 23 Apr. 25 (Manito May 1 May 2 May 4 May 6 (Manito May 18 May 18 May 28 May 25 May 25	AYOFF RECORI OPPONENT Toronto Toronto @ Toronto @ Toronto Toronto ba wins best-of-7 se Grand Rapids Grand Rapids @ Grand Rapids @ Grand Rapids @ Grand Rapids @ Grand Rapids Dawins best-of-7 se Houston Houston @ Houston @ Houston @ Houston Houston	OTL W W W W W W W W W W W W W W W W W W OTL OTL W	23 42 12 51 52 42 21 31 32 21 52 43 45 34 31 31	0-1 1-1 1-2 2-2 3-2 4-2 5-2 6-2 7-2 8-2 10-2 11-2 11-3 11-4	39-28 21-29 31-28 34-21 37-40 33-15 34-22 22-29 28-23 20-32 32-18 32-30 19-24 22-30 48-42	Schneider	[Battaglia] Fortunus [Stapleton] Fortunus Jaffray Sawada Keane Krog Bolduc Cullen Bliznak Sawada Grabner [Beaudoin] [Hrkae] Grabner	6-14 8-22 10-14 14-28 17-35 17-10 6-10 8-15 12-16 6-10 6-8 26-38 12-8 6-6 6-6	1-6 2-5 0-6 3-7 1-7 0-5 0-3 2-5 0-4 2-8 0-3 0-3 1-6	2-2 3-3 3-4 4-5 3-3 2-2 2-3 6-6 3-3 2-3 7-7 4-5 2-2 2-2	6560 91111 3783 2256 24161 1094 7572 8444 2541 2019 9703 9736 2634 3157 3157 9275
	O9 PL DATE Apr. 15 Apr. 17 Apr. 19 Apr. 21 Apr. 23 Apr. 25 CManito May 1 May 2 May 6 CManito May 18 May 18 May 20 May 22 May 25 CManito	AYOFF RECORIOPPONENT Toronto T	OTL W W W W W W W W W W W W W W W W W W W	2-3 4-2 1-2 5-1 5-2 4-2 2-1 3-1 3-2 2-1 5-2 4-3 4-5 3-4 3-1	0-1 1-1 1-2 2-2 3-2 4-2 5-2 6-2 7-2 8-2 10-2 11-2 11-3 11-4 12-4	39-28 21-29 31-28 34-21 33-15 34-22 22-29 28-23 20-32 32-18 32-30 19-24 22-30 48-42 36-17	Schneider	[Battaglia] Fortunus [Stapleton] Fortunus Jaffray Sawada Keane Krog Bolduc Cullen Bliznak Sawada Grabner [Beaudoin] [Hrkac] Grabner	6-14 8-22 10-14 14-28 17-35 17-10 6-10 8-15 12-16 6-10 6-8 26-38 12-8 6-6 6-6 8-14	1-6 2-5 0-6 3-7 1-7 0-5 0-3 2-5 0-4 2-8 0-3 0-3 1-6	2-2 3-3 3-4 4-5 3-3 2-2 2-2 2-3 6-6 3-3 2-3 7-7 4-5 2-2 2-2 2-3	6560 9111 3783 2258 2416 1094 7572 8444 2541 2019 9703 9736 2634 3157 9279
#	O9 PL DATE Apr. 15 Apr. 17 Apr. 19 Apr. 21 Apr. 23 Apr. 25 (Manito May 1 May 2 May 4 May 15 May 18 May 20 May 22 May 22 May 25 (Manito May 30	AYOFF RECORI OPPONENT Toronto Toronto (a) Toronto (a) Toronto (b) Toronto (c)	OTL W W W W W W W W W W W W W W W W W W W	23 42 12 51 52 42 21 31 32 21 52 43 45 34 31 31	0-1 1-1 1-2 2-2 3-2 4-2 5-2 6-2 7-2 8-2 10-2 11-2 11-3 11-4 12-4	39-28 21-29 31-28 34-21 33-15 34-22 22-29 28-23 20-32 32-18 32-30 19-24 22-30 48-42 36-17	Schneider	[Battaglia] Fortunus [Stapleton] Fortunus Jaffray Sawada Keane Krog Bolduc Cullen Bliznak Sawada Grabner [Beaudoin] [Hrkae] Grabner	6-14 8-22 10-14 14-28 17-35 17-10 6-10 8-15 12-16 6-10 6-8 26-38 12-8 6-6 6-6 8-14	1-6 2-5 0-6 3-7 1-7 0-5 0-3 2-5 0-4 2-8 0-3 0-3 1-6	2-2 3-3 3-4 4-5 3-3 2-2 2-2 2-3 6-6 3-3 7-7 4-5 2-2 2-2 2-3	9111 3783 2258 2416 10947 7572 84444 2541 2019 9703 9736 2634 3157 9279 15003 14737
# L 22 3 4 4 5 5 6 6 L 2 2 3 3 4 4 5 5 6 6 6 6 6 6 6 6 6 6 6 6 6 6 6 6	O9 PL DATE Apr. 15 Apr. 17 Apr. 19 Apr. 21 Apr. 23 Apr. 25 (Manito May 15 May 6 May 16 May 18 May 29 May 25 (Manito May 15 May 10 May 25 May 30 Jun. 2	AYOFF RECORI OPPONENT Toronto	OTL W W W W W W W W W W W W W W W W W W W	23 42 12 51 52 42 42 21 31 32 21 52 43 43 34 31	0-1 1-1 1-2 2-2 3-2 4-2 5-2 6-2 7-2 8-2 10-2 11-3 11-4 12-4	39-28 21-29 31-28 34-21 37-40 33-15 34-22 22-29 28-23 20-32 32-18 32-30 19-24 22-30 48-42 36-17	Schneider	[Battaglia] Fortunus [Stapleton] Fortunus Jaffray Sawada Keane Krog Bolduc Cullen Bliznak Sawada Grabner [Beaudoin] [Hrkac] Grabner	6-14 8-22 10-14 14-28 17-35 17-10 6-10 8-15 12-16 6-10 6-8 26-38 12-8 6-6 6-6 8-14	1-6 2-5 0-6 3-7 1-7 0-5 0-3 2-5 0-4 2-8 0-3 0-3 1-6 2-10 2-4	2-2 3-3 3-4 4-5 3-3 2-2 2-2 2-3 6-6 3-3 7-7 4-5 2-2 2-3 3-5 3-3	6560 9111 3783 2258 2416 10947 7572 84444 2541 2019 9703 9736 43157 9279 15003 14737 10696
200 1 2 3 4 5 5 6 1 2 2 3 4 5 5 6 1 2 2 3 4 5 5 6	O9 PL DATE Apr. 15 Apr. 17 Apr. 21 Apr. 23 Apr. 25 (Manito May 1 May 6 May 16 May 18 May 18 May 29 May 25 (Manito May 20 May 21 May 25 May 30 Jun. 2 Jun. 6	AYOFF RECORI OPPONENT Toronto Toronto @ Toronto @ Toronto Toronto ba wins best-of-7 se Grand Rapids Grand Rapids @ Houston @ Houston @ Houston Be Houston Houston Be Houston Be Houston	OTL W W W W W W W W W	23 42 12 51 52 42 42 21 31 32 21 52 43 45 34 31 31 31 31 31 31 31 31 31 31 31 31 31	0-1 1-1 1-2 2-2 3-2 4-2 5-2 6-2 7-2 8-2 10-2 11-2 11-3 11-4 12-4	39-28 21-29 31-28 34-21 37-40 33-15 34-22 22-29 28-23 20-32 32-18 32-30 19-24 22-30 48-42 36-17 30-35 30-28 28-24	Schneider	[Battaglia] Fortunus [Stapleton] Fortunus Jaffray Sawada Keane Krog Bolduc Cullen Bliznak Sawada Grabner [Beaudoin] [Hrkac] Grabner	6-14 8-22 10-14 14-28 17-35 17-10 6-10 8-15 12-16 6-10 6-8 26-38 12-8 6-6 6-6 6-6 8-14	1-6 2-5 0-6 3-7 1-7 0-5 0-3 2-5 0-4 2-8 0-3 0-3 1-6 2-10 2-4 0-5	2-2 3-3 3-4 4-5 3-3 2-2 2-3 6-6 3-3 7-7 4-5 2-2 2-3 3-5 3-3 1-3	6560 9111 3783 2258 2416 10947 7572 8444 2541 2019 9703 9736 2634 3157 3157

May 19

May 21

@ Norfolk

(Norfolk wins best-of-7 series 4-0)

Norfolk

May 22 Norfolk

1-3

0-1

0-4

OTL

7-6

7-7

7-8

31-38

25-27

29-42

Pasquale

Pasquale

Pasquale



DI AVNEE		
 PIAVILEE	RELIER	11 - AHI

2	010 PL	AYOFF RECORD	1 - AHL									
#	DATE	OPPONENT	RESULT	SCORE	RECORD	SOG	GOALIE	GWG	PIM	PP ·	PK	ATT
1	Apr. 15	@ Hamilton	L	0-5	0-1	21-18	Schneider	[Glumac]	14-12	0-6	7-7	3688
2	Apr. 17	@ Hamilton	gal L	2-8	0-5	30-37	Schneider/Machesney	[Subban]	16-8	1-4	4-8	5626
. 3	Apr. 19	Hamilton	W	7-2	1-2	24-36	Schneider	Sexton	48-38	4-8	7-8	7546
. 4	Apr. 21	Hamilton	20TL	4-5	. 1-3	42-45	Schneider	[Subban]	20-20	1-4	3-4	7501
5	Apr. 23	Hamilton	W	5-2	2-3	22-30	Schneider	Volpatti	8-6	1-3	3-4	6927
6	Apr. 25	@ Hamilton	OTL	. 2-3	2-4	27-49	Schneider	[Stevenson]	31-13	0-3	5-7	2791
	(Hamilto	on wins best-of-7 se	ries 4-2)						4.4			
	100						30 A	A		4		
2	011 PL	YOFF RECORD	- AHL				Commence of the second					
#	DATE	OPPONENT	RESULT	SCORE	RECORD	SOG	GOALIE	GWG	PIM	PP	PK	ATT
1	Apr. 16	@ Lake Erie	L.	4-6	0-1	25-27	Lack/Weiman	[Ford]	12-10	0-4	4-5	7908
5	Apr. 17	@ Lake Erie	OTW	3-2	1-1	43-36	Weiman	Rypien	12-10	0-3	3-4	8822
3	Apr. 19	Lake Erie	, L.	1-2	1-2	40-19	Weiman	[Walter]	- 6-16	0-8	3-3	7823
. 4	Apr. 21	Lake Erie	L	3-6	1-3	39-30	Weiman/Lack	[Mercier]	25-8	0-4	5-8	7874
5	Apr. 22	Lake Erie	. W .	2-0	2-3	31-26	Lack	Shirokov	4-4	0-5	2-2	7355
6	Apr. 24	@ Lake Erie	W	3-1	3-3	50-59	Lack	Seabrook	12-10	1-5	5-6	5268
7	Apr. 26	@ Lake Erie	W	4-1	4-3	18-33	Lack	Bolduc	8-10	1-4	3-3	10277
'n,	(Manito	ba wins best-of-7 se	ries 4-3)	3			The state of the s					
1	Apr. 28	@ Hamilton	L	1-4	4-4	20-37	Lack	[Palushaj]	42-22	0-5	8-10	1927
. 5	May 1	@ Hamilton	L	2-4	4-5.	26-31	Lack	[Dumont]	8-10	0-5	3-4	2911
· 3	May 3	Hamilton	W	5-4	5-5	28-27	Lack	Jaffray	4-6	2-3	1-2	5809
4	May 4	Hamilton	20TW	2-1	6-5	. 34-44	Lack	Bliznak	4-6	0-3	1-2	6843
5	May 6	Hamilton	· L	1-5	6-6	23-30	Lack	[Bonneau]	48-37	1-5	4-5	9413
6	May 8	@ Hamilton	W	1-0	7-6	34-25	Lack	Bolduc	12-12	0-6	6-6	2980
7	May 9	@ Hamilton	30TL	1-2	7-7	30-57	Lack	[Boyd]	10-10	1-4	4-4	2553
	(Hamilto	on wins best-of-7 se	ries 4-3)						w Pro-			
			A						Land Section		55	
ં ટ	012 PL	AYOFF RECORD	- AHL (S	T. JOHI	N'S ICEC	APS)						100
<u>, #</u>	DATE	OPPONENT	RESULT		RECORD	SOG	GOALIE	GWG	PIM	PP	PK	ATT
1	Apr. 20	@ Syracuse	· W	3-5	1-0	29-37	Pasquale.	King	6-10	. 0-5	5-3	4921
. 5	Apr. 21	@ Syracuse	· L	3-4	1-1	21-40	Pasquale	[McMillan]	19-15	1-3	4-5	5423
3	Apr., 25	Syracuse	. W .	5-1	2-1	38-41	Pasquale	Meech	15-17	2-4	3-3	6287
4	Apr. 27	Syracuse	, OTW	4-3	3-1	38-30	Pasquale	Meech*	8-14	1-7	4-4	6287
β_{i}	(St. Johr	's wins best-of-5 se	eries 3-1)									
. 12		wo.										0007
.1	May 1	WB/Scranton	W	3-1	4-1	37-20	Pasquale	Trotter	6-6	0-3	5-3	6287
5	May 2	WB/Scranton	L .	1-3	4-2	23-38	Pasquale	[Mormina]	19-21	1-7	5-6	6287
3	,	@ WB/Scranton	WTO	2-1	5-2	18-29	Pasquale	Trotter	8-2	0-1	4-4	4272
- 4	May 6	@ WB/Scranton	OTW	3-2	6-2	29-16	Pasquale	Maxwell	4-4	1-2	5-5	3499
. 5	May 8	@ WB/Scranton	20TL	2-3	6-3	29-45	Pasquale	[Despres]	8-8	1-3	3-3	3506
6	May 11	WB/Scranton	L N.	2-4	6-4	31-31	Pasquale	[Sill]	14-14	2-5	4-6	6287
. (May 12	WB/Scranton	W	3-2	7-4	27-28	Pasquale	Gagnon	8-6	1-3	3-4	6287
	(St. Johi	's wins best-of-7 se	ries 4-3)	-₩). -	e o tradición. Tradición							
. 1	. May 17	@ Norfolk	L	1-6	7-5	30-33	Pasquale/Aebischer	[Ouellet]	.29-33	1-7	3-5	3541
	M10	© N f - II.	No. of Sci.	1.0	7.0	21,20	Darie III	[n:1]	10.10	0.5		coulo

[Picard]

[Labrie]

[Oberg].

12-12

16-14

12-16

6249

6287

5-5

3-5

0-6 7-7

2014 PLAYOFF RECORD - AHL (ST. JOHN'S ICECAPS)

	_		HOLL KEGOKD	AHE (O		1 O TOL	URI UJ						1.00		
	# .	DATE	OPPONENT	RESULT	SCORE	RECORD	SOG		GOALIE	GWG	PIM.	PP	PK	ATT	
	1	Apr. 25	@ Albany	W	2-1	1-0	32-26		Hutchinson	Chiarot	8-12	0-4	1-2	6572	_
	2	Apr. 26	@ Albany	L f	2-4	1-1	32-34	1	Hutchinson	[Tedenby]	18-10	1-5	6-9	8026	
	3	Apr. 30	Albany .	W	1-0	2-1	35-24		Hutchinson	Mouillierat	13-17	0-6	4-4	6287	
	4	May 2	Albany	W	4-1	3-1	33-40		Hutchinson	Gordon	17-13	1-4	6-6	6287	
		(Albany v	wins best-of-5 series	3-1)			e.	100	4. S. C. C.			114			
	7		18 No. 18 18	100							400				
	1	May 6	Norfolk	: E	1-3	3-2	43-26		Hutchinson	[Kurtz]	6-12	0-5	- 5-5	6287	
	5	May 7	Norfolk	-W	2-1	4-2	41-33		Hutchinson	Jaffray	12-12	2-6	5-6	6287	ć,
i,	3	May 10	@ Norfolk .	W	5-3	5-2	31-27		Hutchinson	Samson	8-6	1-4	4-4	3957	
	4.	May 12	@ Norfolk	W :	5-1 .	6-2	28-29		Hutchinson	Jaffray	15-19	1-7	5-5	2112	
	5	May 13	@ Norfolk	OTL	2-3	6-3	38-37		Hutchinson 🙏	[Petersson]	10-8	0-4	4-5	1736	
	6	May 16	Norfolk	W	5-2	7-3	39-28		Hutchinson	MacKinnon	6-12	1-5	2-3	6287	
		(Manitob	oa wins best-of-7 ser	ies 4-2)			136 1								
						7					å e			4	
	1	May 24	WB/Scranton	, L	5-3	7-4	33-32		Hutchinson	[Kostopoulos]	10-16	0-5	5-5	6287	
	5	May 25 .	WB/Scranton	. W	2-1	8-4	29-35	4	Hutchinson	Klingberg	14-8	0-3	6-6 📡	6287	
	3	May 28	@ WB/Scranton	W	5-0	9-4	32-30	•	Hutchinson	Cormier	23-31	2-5	6-6	3553	
	4	May 29	@ WB/Scranton	W	2-1	10-4	31-18		Hutchinson	Lunden	12-18	2-9	6-6	3385	d
	5	May 31	@ WB/Scranton	, L	2-4	10-5	· 21-34		Hutchinson	[Sill]	79-69	2-6	7-7	4660	
	6	Jun. 3	WB/Scranton	W	5-0	11-5	29-34		Hutchinson	O'Dell	12-22	1-5	5-5	6287	
		(Manitob	oa wins best-of-7 ser	ies 4-2)	4.5								7.0		
á				130											
	1	Jun. 8	@ Texas	∴.AL	3-6	11-6.	59-53		Hutchinson	[Morin]	9-13	0-4	1-2	5625	
	5	Jun. 9	@ Texas	. W -	2-1	12-6	35-50	9.75	Hutchinson	Riley	2-4	0-1	0-0	5224	
	3	Jun. 11	Texas	T _P	1-2	12-7	32-36		Hutchinson	[Morin]	6-10	0-5	3-3	6287	
	4	Jun. 16	Texas	OTL	3-4	12-8	₹ 35-38		Hutchinson	[Morin]	12-14	1-4	3-3	6287	÷,
	5	Jun. 17	Texas	OTL	3-4	12-9	36-45		Hutchinson	[Nemeth]	8-8	0-2	5-5	6287	
	4	(Texas w	ins best-of-7 series	4-1)			* 1 m			gradient in State of		•	100		

2018 PLAYOFF RECORD - AHL

DATE	OPPONENT	RESULT	SCORE	RECORD	SOG	GOALIE	- X	GWG	PIN	I PP	PK	ATT	
Apr. 21	Grand Rapids	W	3-2	. 1-0	31-36	Comrie	70	Spacek	6-6	1/3	3/3	5313	-
Apr. 22	Grand Rapids	" L	1-5	1-1	22-39	Comrie		[Tangradi]	51-2	0 0/4	6/8	4704	
Apr. 25	@ Grand Rapids	. M	6-3	2-1	25-48	Comrie		McKenzie	. 53-3	1 1/2	2/3	7448	
Apr. 26	@ Grand Rapids	1	0-3	5-5	25-24	Comrie		[Ford]	18-1	4 0/4	1/1	7357	4,
Apr. 30	@ Grand Rapids	·W	♦ 5-1	3-2	30-35	Comrie		Schilling	. 8-4	0/2	3/4	7015	
(Manitol	oa wins best-of-5 so	eries 3-2)		100		William Control	1.2		2	No. 2			14
				. Program			18 m				4	11/10	
May 4	Rockford	partity of	2-4	3-3	26-31	Comrie	14 P	[Hayden]	. 12-4	1 0/2	4/6	3816	
May 5	Rockford	Û	1-4	3-4	34-22	Comrie		[DiDomenico]	8-8	0/3	3/4	3955	7
May 9	@ Rockford	L	1-4	3-5	37-41	Comrie	- 1 A	[Ejdsell]	8-8	0/3	2/3	3184	
	Apr. 21 Apr. 22 Apr. 25 Apr. 26 Apr. 30 (Manitol May 4 May 5	Apr. 21 Grand Rapids Apr. 22 Grand Rapids Apr. 25 @ Grand Rapids Apr. 26 @ Grand Rapids Apr. 30 @ Grand Rapids (Manitoba wins best-of-5 si May 4 Rockford May 5 Rockford	Apr. 21 Grand Rapids W Apr. 22 Grand Rapids L Apr. 25 @ Grand Rapids W Apr. 26 @ Grand Rapids L Apr. 30 @ Grand Rapids W (Manitoba wins best-of-5 series 3-2) May 4 Rockford L May 5 Rockford L	Apr. 21 Grand Rapids W 3-2 Apr. 22 Grand Rapids L 1-5 Apr. 25 @ Grand Rapids W 6-3 Apr. 26 @ Grand Rapids L 0-3 Apr. 30 @ Grand Rapids W 5-1 (Manitoba wins best-of-5 series 3-2) May 4 Rockford L 2-4 May 5 Rockford L 1-4	Apr. 21 Grand Rapids W 3-2 1-0 Apr. 22 Grand Rapids L 1-5 1-1 Apr. 25 @ Grand Rapids W 6-3 2-1 Apr. 26 @ Grand Rapids L 0-3 2-2 Apr. 30 @ Grand Rapids W 5-1 3-2 (Manitoba wins best-of-5 series 3-2) May 4 Rockford L 2-4 3-3 May 5 Rockford L 1-4 3-4	Apr. 21 Grand Rapids W 3-2 1-0 31-36 Apr. 22 Grand Rapids L 1-5 1-1 22-39 Apr. 25 @ Grand Rapids W 6-3 2-1 25-48 Apr. 26 @ Grand Rapids L 0-3 2-2 25-24 Apr. 30 @ Grand Rapids W 5-1 3-2 30-35 (Manitoba wins best-of-5 series 3-2) May 4 Rockford L 2-4 3-3 26-31 May 5 Rockford L 1-4 3-4 34-22	Apr. 21 Grand Rapids W 3-2 1-0 31-36 Comrie Apr. 22 Grand Rapids L 1-5 1-1 22-39 Comrie Apr. 25 @ Grand Rapids W 6-3 2-1 25-48 Comrie Apr. 26 @ Grand Rapids L 0-3 2-2 25-24 Comrie Apr. 30 @ Grand Rapids W 5-1 3-2 30-35 Comrie (Manitoba wins best-of-5 series 3-2) May 4 Rockford L 2-4 3-3 26-31 Comrie May 5 Rockford L 1-4 3-4 34-22 Comrie	Apr. 21 Grand Rapids W 3-2 1-0 31-36 Comrle Apr. 22 Grand Rapids L 1-5 1-1 22-39 Comrle Apr. 25 @ Grand Rapids W 6-3 2-1 25-48 Comrle Apr. 26 @ Grand Rapids L 0-3 2-2 25-24 Comrle Apr. 30 @ Grand Rapids W 5-1 3-2 30-35 Comrle (Manitoba wins best-of-5 series 3-2) May 4 Rockford L 2-4 3-3 26-31 Comrle May 5 Rockford L 1-4 3-4 34-22 Comrle	Apr. 21 Grand Rapids W 3-2 1-0 31-36 Comrie Spacek Apr. 22 Grand Rapids L 1-5 1-1 22-39 Comrie [Tangradi] Apr. 25 @ Grand Rapids W 6-3 2-1 25-48 Comrie McKenzie Apr. 30 @ Grand Rapids L 0-3 2-2 25-24 Comrie Schilling (Manitoba wins best-of-5 series 3-2) May 4 Rockford L <ld>2-4 <ld>3-3 <ld>26-31 <ld>Comrie <ld>[Hayden] May 5 Rockford L <ld>1-4 <ld>3-4 <ld>34-22 <ld>Comrie <ld>[DiDomenico]</ld></ld></ld></ld></ld></ld></ld></ld></ld></ld>	Apr. 21 Grand Rapids W 3-2 1-0 31-36 Comrle Spacek 6-6 Apr. 22 Grand Rapids L 1-5 1-1 22-39 Comrle [Tangradi] 51-2 Apr. 25 @ Grand Rapids W 6-3 2-1 25-48 Comrle McKenzie 53-3 Apr. 30 @ Grand Rapids W 5-1 3-2 25-24 Comrle Grand Rapids B-4 (Manitoba wins best-of-5 series 3-2) W 5-1 3-2 30-35 Comrle Schilling 8-4 May 4 Rockford L 2-4 3-3 26-31 Comrle [Hayden] 12-4 May 5 Rockford L 1-4 3-4 34-22 Comrle [DiDomenico] 8-8	Apr. 21 Grand Rapids W 3-2 1-0 31-36 Comrie Spacek 6-6 1/3 Apr. 22 Grand Rapids L 1-5 1-1 22-39 Comrie [Tangradi] 51-20 0/4 Apr. 25 @ Grand Rapids W 6-3 2-1 25-48 Comrie McKenzie 53-31 1/2 Apr. 26 @ Grand Rapids L 0-3 2-2 25-24 Comrie [Ford] 18-14 0/4 Apr. 30 @ Grand Rapids W 5-1 3-2 30-35 Comrie Schilling 8-4 0/2 (Manitoba wins best-of-5 series 3-2) W May 4 Rockford L 2-4 3-3 26-31 Comrie [Hayden] 12-4 0/2 May 5 Rockford L 1-4 3-4 34-22 Comrie [DiDomenico] 8-8 0/3	Apr. 21 Grand Rapids W 3-2 1-0 31-36 Comrile Spacek 6-6 1/3 3/3 Apr. 22 Grand Rapids L 1-5 1-1 22-39 Comrile [Tangradi] 51-20 0/4 6/8 Apr. 25 @ Grand Rapids W 6-3 2-1 25-48 Comrile McKenzie 53-31 1/2 2/3 Apr. 26 @ Grand Rapids L 0-3 2-2 25-24 Comrile [Ford] 18-14 0/4 1/1 Apr. 30 @ Grand Rapids W 5-1 3-2 30-35 Comrile Schilling 8-4 0/2 3/4 (Manitoba wins best-of-5 series 3-2) May 4 Rockford L 2-4 3-3 26-31 Comrile [Hayden] 12-4 0/2 4/6 May 5 Rockford L 1-4 3-4 34-22 Comrile [DiDomenico] 8-8 0/3 3/4	Apr. 21 Grand Rapids W 3-2 1-0 31-36 Comrife Spacek 6-6 1/3 3/3 5313 Apr. 22 Grand Rapids L 1-5 1-1 22-39 Comrie [Tangradi] 51-20 0/4 6/8 4704 Apr. 25 @ Grand Rapids W 6-3 2-1 25-48 Comrie McKenzie 53-31 1/2 2/3 7448 Apr. 26 @ Grand Rapids L 0-3 2-2 25-24 Comrie [Ford] 18-14 0/4 1/1 7357 Apr. 30 @ Grand Rapids W 5-1 3-2 30-35 Comrie Schilling 8-4 0/2 3/4 7015 (Mail tobal wins best-of-5 series 3-21 Comrie [Hayden] 12-4 0/2 4/6 3816 May 4 Rockford L 2-4 3-4 34-22 Comrie [Hayden] 12-4 0/2 4/6 3816 May 5 Rockford



LEAGUE INFORMATION



AHL LEAGUE DIRECTORY

American Hockey League One Monarch Place Springfield, MA 01144 (413) 781-2030 Web: theahl.com



Colorado Eagles 1625 Pelican Lakes Point - Suite 100 Windsor, CO 80550 (970) 686-7468 NHL Affiliation: Colorado Avalanche Web: coloradoeagles.com Twitter: @ColoradoEagles



Bakersfield Condors

Twitter: @TheAHL

1001 Truxtun Ave. Bakersfield, CA 93301 (661) 324-PUCK NHL Affiliation: Edmonton Oilers Web: bakersfieldcondors.com Twitter: @Condors



Grand Rapids Griffins 130 W. Fulton, Suite 111 Grand Rapids, MI 49503 (616) 774-4585 NHL Affiliation: Detroit Red Wings Web: griffinshockey.com Twitter: @GriffinsHockey



Belleville Senators

265 Cannifton Road Belleville, ON K8N4V8 (518) 4-DEVILS NHL Affiliation: Ottawa Senators Web: bellevillesens.com Twitter: @BellevilleSens



Hartford Wolf Pack

One Civic Centre Plaza Hartford, CT 06103 (860) 249-6333 NHL Affiliation: New York Rangers Web; hartfordwolfpack.com Twitter: @WolfPackAHL



Binghamton Devils

1 Stuart Street, 3rd floor Binghamton, NY 13901 (607) 722-7367 NHL Affiliation: New Jersey Devils Web: binghamtondevils.com Twitter: @BingDevils



Hershey Bears

550 West Hersheypark Drive Hershey, PA 17033 (717) 534-3380 NHL Affiliation: Washington Capitals Web: hersheybears.com Twitter: @TheHersheyBears



Bridgeport Sound Tigers 600 Main Street Bridgeport, CT 06604 (203) 334-GOAL NHL Affiliation: New York Islanders Web: soundtigers.com Twitter: @TheSoundTigers



Iowa Wild

730 Third Street Des Moines, IA 50309 (515) 564-8700 NHL Affiliation: Minnesota Wild Web: iowawild.com Twitter: @IAWild



Charolotte Checkers

210 E. Trade St., Suite E480 Charlotte, NC 28202 (704) 342-4-ICE NHL Affiliation; Carolina Hurricanes Web: gocheckers.com Twitter: @CheckersHockey



Laval Rocket

1275 St-Antoine St West Montreal, QC H3C 5L2 1-855-595-2200 NHL Affiliation: Montreal Canadiens Web: rocketlaval.com Twitter: @RocketLaval



Chicago Wolves

2301 Ravine Way Glenview, IL 60025 (847) 724-GOAL NHL Affiliation: St. Louis Blues Web: chicagowolves.com Twitter: @Chicago_Wolves



Lehigh Valley Phantoms 701 Hamilton Street Allentown, PA 18101 (610) 224-60AL NHL Affiliation: Philadelphia Flyers Web: phantomshockey.com Twitter: @LVPhantoms



Cleveland Monsters

Quicken Loans Arena Cleveland, OH 44115 (216) 420-0000 NHL Affiliation: Columbus Blue Jackets Web: lakeeriemonsters.com Twitter: @MonstersHockey



Manitoba Moose

345 Graham Avenue Winnipeg, MB R3C 5S6 (204) 987-PUCK NHL Affiliation: Winnipeg Jets Web: moosehockey.com Twitter: @ManitobaMoose







Milwaukee Admirals

510 West Kilbourne Ave, Suite B Milwaukee, WI 53203 (414) 227-0550 NHL Affiliation: Nashville Predators Web: milwaukeeadmirals.com Twitter: @mkeadmirals



Ontario Reign

901 Via Piemonte, Suite 370 Ontario, CA 91764 (909) 941-PUCK NHL Affiliation: Los Angeles Kings Web: ontarioreign.com Twitter: @OntarioReign



Providence Bruins

1 LaSalle Square Providence, RI 02903 (401) 273-5000 NHL Affiliation: Boston Bruins Web: providencebruins.com Twitter: @AHLBruins



Rochester Americans

1 War Memorial Square. Rochester, NY 14614 (585) 454-5335 NHL Affiliation: Buffalo Sabres Weh; amerks.com Twitter: @AmerksHockey



Rockford Icehogs 300 Elm Street

Rockford, IL 61101 (815) 986-6465 NHL Affiliation: Chicago Blackhawks Web: icehogs.com Twitter: @GoIcehogs



San Antonio Rampage

One AT&T Center San Antonio, TX 78219 (210) 444-5554 NHL Affiliation: Colorado Avalanche Web: sarampage.com Twitter: @SARampage



San Diego Gulls

7676 Hazard Center Drive, Suite 1075 San Diego, CA 92108 (619) 359-4700 NHL Affiliation: Anaheim Ducks Web: sandiegogulls.com Twitter: @SDGullsAHL



San Jose Barracuda

525 West Santa Clara Street San Jose, CA 95113 (408) 287-7070 NHL Affiliation: San Jose Sharks Web: sjbarracuda.com Twitter: @SJBarracuda



Springfield Thunderbirds 45 Falcons Way Springfield, MA 01103 (413) 739-GOAL NHL Affiliation: Floriday Panthers Web: springfieldthunderbirds.com Twitter: @thunderbirdsahl



Stockton Heat

248 West Fremont Street Stockton, CA 95203 (209) 373-1500 NHL Affiliation: Calgary Flames Web: stocktonheat.com Twitter: @AHLHeat



Syracuse Crunch 800 South State Street Syracuse, NY 13202 (315) 473-4444 NHL Affiliation: Tampa Bay Lightning Web: syracusecrunch.com Twitter: @SyracuseCrunch



Texas Stars

2100 Avenue of the Stars Cedar Park, TX 78613 (512) GO-STARS NHL Affiliation: Dallas Stars Web: texasstarshockey.com Twitter: @TexasStars



Toronto Marlies

45 Manitoba Drive Toronto, ON M6K 3C3 (416) 597-PUCK NHL Affiliation: Toronto Maple Leafs Web: marlies.ca Twitter: @TorontoMarlies



Tucson Roadrunners

175 W. Broadway Blvd. Tucson, AZ 85701-2011 866-77-HOCKEY NHL Affiliation: Arizona Coyotes Web: tucsonroadrunners.com Twitter: @RoadrunnersAHL



Utica Comets

400 Oriskany Street West Utica, NY 13502 (315) 790-9070 NHL Affiliation: Vancouver Canucks Web: uticacomets.com Twitter: @UticaComets



Wilkes-Barre/Scranton Penguins

40 Coal Street Wilkes-Barre, PA 18702 (570) 208-PENS NHL Affiliation: Pittsburgh Penguins Web: wbspenguins.com Twitter: @WBSPenguins



AHL TEAM MAP



Bakersfield Condors • Belleville Senators • Binghamton Devils • Bridgeport Sound Tigers • Charlotte Checkers
Chicago Wolves • Cleveland Monsters • Colorado Eagles • Grand Rapids Griffins • Hartford Wolf Pack
Hershey Bears • Iowa Wild • Laval Rocket • Lehigh Valley Phantoms • Manitoba Moose • Milwaukee Admirals
Ontario Reign • Providence Bruins • Rochester Americans • Rockford IceHogs • San Antonio Rampage
San Diego Gulls • San Jose Barracuda • Springfield Thunderbirds • Stockton Heat • Syracuse Crunch
Texas Stars • Toronto Marlies • Tucson Roadrunners • Utica Comets • Wilkes-Barre/Scranton Penguins



COMMUNITY INVOLVEMENT



COMMITMENT TO THE COMMUNITY

The Manitoba Moose Hockey Club participates in a variety of events every year that allow the organization and players to connect with our community. The team is active in the community by visiting schools, local hospitals and health centres, through numerous player and team mascot appearances, and by maintaining an open and interactive relationship with the team's supportive and passionate fan base.

True North's Community Relations and Promotions Team participated in 182 events last year including Tim Hortons Camp Day, the Children's Hospital Teddy Bear Picnic, the Pride Parade, the Brain Tumour Foundation Walk, the Canada Day celebrations at the Forks, the Manitoba Stampede in Morris, and so much more.

In addition to supporting the True North Youth Foundation, True North is proud to contribute to many worthwhile events and causes in our community. Last season more than 600 packages were donated including jerseys, autographed memorabilia, team clothing, and specialty merchandise that benefitted more than 600 community groups and organizations. More than \$113,000 in charitable proceeds were also donated to a variety of deserving community groups while also raising awareness for their worthwhile causes.

Each year, the Winnipeg Jets and Manitoba Moose celebrate their fans at Fan Fest, a free event that gives fans of all ages an opportunity to watch on-ice training sessions and engage in live Q6A sessions with select players, coaches, and management as well as participate in a number of other activities, win prizes, and get autographs. Last year, the event moved indoors to Bell MTS Place with programming over two days that included a special season seat holder event and exclusive access for WJHA students to enjoy the bouncers and games. More than 4,500 fans joined in on the fun last year.



Share the Warmth

Fans are invited to bring gently used adult winter clothing to the Moose game in support of Siloam Mission. Moose fans donated 544 kilograms of winter clothing at the 2017 event. This season's Share the Warmth game is Saturday, Nov. 3 when the Moose host the Chicago Wolves...



Hockey Fights Cancer

The Moose, along with their American Hockey League peers and the National Hockey League, will honor those who have been impacted by cancer during the Hockey Fights Cancer campaign throughout the month of November. The month will by highlighted when the Moose face off against the Iowa Wild on Saturday, Nov. 24 in the club's Hockey Fights Cancer game.



Shutout Hunger

The Moose host a yearly food drive, taking place on the club's annual New Year's Eve game. Fans are invited to support Winnipeg Harvest, a local food bank, by donating non-perishable food items at the game. Last year, fans donated 952 kilograms of food.



Teddy Bear Toss

Now an annual tradition across hockey, the Moose host their Teddy Bear Toss, Saturday, Dec. 15 in support of the Christmas Cheer Board. Fans are invited to bring a new plush toy to throw on the ice during the first intermission. Last season saw 2,100 toys launched down to the ice by Moose fans.



Autism Awareness

The Moose Autism Awareness campaign takes place throughout the month of March. This season's campaign kicks off Saturday, March 9 when the Moose host the Rockford IceHogs for the club's annual Autism Awareness game. Fans support the campaign by purchasing autism awareness themed autographed items, with proceeds supporting the St. Amant Foundation. The 2018 campaign raised \$12,660 for the foundation.



Stick to Reading

As a wrap up to 'I Love to Read' month in February, the Moose visit schools throughout the city as part of the Stick to Reading program. Groups of players visit classrooms, read to the students and answer their questions in an effort to promote literacy.





TRUE NORTH YOUTH FOUNDATION

The True North Youth Foundation (TNYF) is the charitable entity of True North Sports + Entertainment and the Winnipeg Jets. The foundation primarily supports three core programs: Winnipeg Jets Hockey Academy (WJHA), Camp Manitou, and Project 11. The foundation was established in October 1996 as the Manitoba Moose Yearling Foundation, which it remained until prior to the 2011-12 hockey season.

Major events that help to fund the TNYF include the Winnipeg Jets Gala Dinner, the annual Winnipeg Jets Skills Competition, the Mike Keane Celebrity Hockey Classic, and the Flatlanders Beer Festival. Since inception, True North's charitable efforts have raised and disbursed nearly \$18 million.

The contributions of every sponsor, donor, volunteer, employee, and partner resulted in the TNYF's ability to positively impact more than 30,000 Manitobans last year.

Guided by the shared mission, strategy, and values of True North Sports + Entertainment, the TNYF operates under the direction of a dedicated team of employees that includes Dwayne Green, Julie Chartier, Murray Cobb, Rick Bochinski, Suzi Friesen, Kait Flett, Corey Coker, Kerri Waldbauer Jeff Hofer, Mackenzie Scharf, Alex Kampen, Nick Sasaki, Jim Proulx, Jennifer McAlpine, Nicole McAlpine, Thomas Nowicki, Justin Kurtz, and Derek Meech, in partnership with a dedicated board of directors.



PROJECT 11

Project 11's Grades 5-8 mental wellness curriculum was fully implemented during the 2017-18 school year following continued positive feedback and assessments from students, teachers and Healthy Child Manitoba. Program participation grew by 35 percent last year to include 575 teachers delivering curriculum to 11,500 students.

Developed in collaboration with a variety of organizations and experts, Project 11 is an engaging cross-curricular prevention program targeting Manitoba's English Language Arts and Physical/Health Education outcomes. Using concepts such as practicing focusing the mind, increasing self-awareness of feelings and strengths, and building positive relationships, the goal of Project 11 is to help students develop positive coping skills to deal with the daily stressors of life while also enhancing their academic performance. Lessons and activities are designed to be easily adapted into teachers' yearly plans. New for 2018-19, Project 11's Kindergarten to Grade 4 curriculum will be piloted across Manitoba in both English and French.

Project 11 held its inaugural Mental Wellness Summit on January 31, 2018, bringing the initiative's speakers, role models, and messages outside of the classroom to show the larger community of support. A variety of speakers, including Winnipeg Jets players Nikolaj Ehlers and Bryan Little, Jets and Moose goalie Eric Comrie, and musicians made up two half-day sessions that were attended by more than 3,000 students.

Project 11 honours the memory of Rick "Ryp" Rypien, who was a valuable member of the Manitoba Moose, Winnipeg Jets and True North.



CAMP MANITOU

Camp Manitou is a year-round outdoor recreation facility operated by the True North Youth Foundation. With its forests, large grass playing field, and the Assiniboine River on three sides, the 28-acre property provides lots of space in which to enjoy nature, while being just outside of Winnipeg.

The TNYF has been operating Camp Manitou since January 2014 and continues to invest in the grounds, amenities, and programming, which is delivered with the goal of providing accessible and meaningful camp experiences to Manitoba children, youth, and community groups. With an average of 150 kids per day at camp this past summer and new group initiatives hosted, like Welcome to Winnipeg and the first-ever Canadian Deaf-Blind Camp, Camp Manitou attendance continues to grow.

MAJOR FUNDRAISERS

The True North Youth Foundation relies on a variety of fundraisers to reinvest into its own community programs as well as into other local non-profit organizations. The TNYF's four main fundraisers are:

Winnipeg Jets Gala Dinner

The Winnipeg Jets Gala Dinner is an unforgettable event for hockey enthusiasts and friends of the True North Youth Foundation. The dinner attracts professionals and corporations from both private and public sectors and includes a silent auction with the chance to win once-in-a-lifetime interactions with Winnipeg Jets players, among other unique prizes. This year's gala will take place on November 7, 2018 on the event level of Bell MTS Place.

Mike Keane Celebrity Hockey Classic

The Mike Keane Celebrity Hockey Classic allows rec hockey players to team up with former NHL greats to play hockey and raise funds for two great Manitoba causes. Proceeds from the event are shared between the True North Youth Foundation and Continuity Care. Last year's event, the eighth annual, raised \$268,000.

Flatlander's Beer Festival

Presented by Manitoba Liquor Marts, the Flatlander's Beer Festival celebrates the art of beer and provides an opportunity for many different breweries to showcase their products to Manitobans, all in support of the True North Youth Foundation. This year's event was the 16th annual and raised \$193,000.

50/50

A staple at all Winnipeg Jets and Manitoba Moose home games, last year's regular season 50/50 draws raised \$1.4 million in support of the True North Youth Foundation and its youth-focused programming. Fan generosity raised an additional \$600,000 during the playoffs, which included #WPGWhiteout Street Parties and viewing parties.









WINNIPEG JETS HOCKEY ACADEMY

The TNYF recognizes that challenges exist for many families to participate in the great game of hockey. As a result, Winnipeg Jets Hockey Academy (WJHA) was created (formerly Lil' Moose) to provide children with the chance to play hockey while surrounded by their peers and positive role models. Participation barriers have been removed by providing programming staff, equipment, transportation, ice rentals, nutrition, and qualified on ice instruction to all participants. Program extras include character development curriculum, tutoring, resume and job coaching, exposure to local post-secondary options and career opportunities, as well as field trips and guest speakers.

By providing children with an opportunity to experience the positive benefits of hockey, the foundation believes that they will have increased confidence to pursue their goals, on and off the ice. The WJHA helps encourage academic achievement and increase children's sense of belonging within their school community. WJHA students are shown to academically outperform the rest of their school population, which is an encouraging outcome that demonstrates the impact and value of this program.

Now in its 13th year, the Winnipeg Jets Hockey Academy continues to grow with 890 student athletes in Grades 2 through 12, from 20 schools in St. James-Assiniboia, Winnipeg One, and River East Transcona school divisions, and from Gonzaga Middle School, participating in the academy during the 2018-19 academic year. Over the years, full-circle benefits have been realized with WJHA students getting summer jobs at Camp Manitou and with TNYF partner organizations whose volunteers work so closely with the program. In June 2017, the first group of students who travelled the path conceived and created by the TNYF and partnering school divisions celebrated their high school graduation. This represents a significant milestone for the TNYF and WJHA, as it is the realization of the program's goal of using hockey as a vehicle to help students graduate. Moving ahead, the number of annual WJHA high school grads will approach 50 per season by 2020.

The program benefits from local businesses and organizations who have partnered with the WJHA, providing many volunteers and hours of service through its Living Philanthropy Program. This year's Living Philanthropy partners include Price Industries, Maple Leaf Construction, Birchwood Automotive Group, Skybridge, True North Sports + Entertainment, Princess Auto, Winnipeg Police Services, the RCMP, and New Flyer. For more information on the Living Philanthropy program, please visit tnvf.ca/adoptaclass.




LEARN TO PLAY


The TNYF partnered with three Winnipeg school divisions to deliver a second season of the NHL/NHLPA's Learn to Play program last year, which, with the help of Winnipeg Jets alumni, provides children who have never experienced hockey with the opportunity to play. Carefully chosen by their schools, 1,100 children between the ages of eight and nine each attended 10 Learn to Play sessions at their local community arena last year, with head-to-toe equipment provided by the program. Hockey Canada and Hockey Manitoba are also partners of the initiative, measuring individual progress during the program, as well as measuring the rate at which these students continue to pursue hockey following its completion.



FACILITIES








BellMTS Place

As one of the modern facilities in Winnipeg's growing sports, hospitality and entertainment district (SHED), Bell MTS Place is a 15,000-seat multi-purpose sports and entertainment arena.

Bell MTS Place boasts excellent sightlines from every seat, superb acoustics for concerts, and the best ambience and amenities for all kinds of sports such as NBA exhibition games, professional bull-riding, Monster Jam, professional wrestling, and professional indoor soccer exhibitions, all which have played to audiences at Bell MTS Place. Winnipeg's busiest entertainment venue can accommodate up to 16,000 concert-goers and can just as easily be curtained down to create an intimate concert setting for audiences as small as 3,500, as was done for a production of The Illusionists in April 2018.







BELL MTS PLACE UPGRADES

True North Sports + Entertainment strives to offer a superior patron experience at Bell MTS Place, which includes a continued investment in facility upgrades. New for this year, Bell MTS Place's main box office was renovated to provide an open concept experience to patrons. Venue improvements are all part of True North's multi-year "TN2020" venue improvement plan that in 2017 brought a comprehensive concourse renovation with all new lighting, flooring, ceiling, signage and decor, and in 2016 brought new ergonomic seating, improved sightlines, updated concessions, and new digital technology.




RESTAURANTS AND LOUNGES

From sit-down dining to traditional arena snacks and treats, Bell MTS Place features many exciting food and beverage options. Some of our newest vendors include Freshii, Gourmet Burger, and Carvery & Melts as well as three contemporary bar locations on the main south concourse and upper west and north concourses. Located on the event level of Bell MTS Place at the northeast corner, the Exchange Restaurant is a full service and fully licensed restaurant, perfect for meeting a few friends or a large group of people.

BUDWEISER KING CLUB

The Budweiser King Club is a premium seating club lounge at Bell MTS Place located at the north end of the lower bowl and including sections 124 to 127 and 223 to 228. The Budweiser King Club features exclusive "at your seat" bar and restaurant service and restrooms reserved just for those seated in the club section.

BELL MTS PLACE SEATING CHART (MOOSE)





BellMTS ceplex

BELL MTS ICEPLEX

Just shy of 200,000 square feet, Bell MTS Iceplex completed an \$8 million, 21,000-square-foot expansion in the fall of 2016. It is the official practice facility of the Winnipeg Jets and Manitoba Moose. It is also the home of the True North Youth Foundation's Winnipeg Jets Hockey Academy, which provides hockey programming to kids who otherwise couldn't afford to play. Consisting of four NHL regulation-size rinks and the Ice Lab, a dedicated goalie training centre, Bell MTS Iceplex provides between 11,000 and 13,000 hours of ice time annually to minor hockey associations, adult recreation leagues, tournaments, summer camps, casual rentals, the Jets, Moose, and to the foundation. Bell MTS Iceplex is also a year-round multipurpose facility featuring high performance fitness and training facilities, a full service proshop, licensed restaurant and lounge, and conference facilities. Bell MTS Iceplex has been recognized as a Hockey Canada Centre of Excellence.



ICEPLEX ADULT HOCKEY LEAGUE

Entering its eighth season of operation, the Iceplex Adult Hockey League (IAHL) is the official adult recreational hockey league of Bell MTS Iceplex, providing a pro experience to amateur adult hockey. The IAHL offers regularly scheduled games, online recorded stats and standings, four available regulation-sized NHL ice sheets, as well as in-game music before each game and during stoppages in play.

Spanning all seasons and 12 months of the year, the IAHL also offers spring/summer sessions. All IAHL divisions bear the names of Winnipeg's hockey ambassadors including Joe Daley, Mike Keane, and Jimmy Roy.

For more information or to inquire about registration in the IAHL, please visit www.theiahl.com.



FOCUS FITNESS

Focus Fitness is an 8,500-square-foot facility located on the upper level of Bell MTS Iceplex that features the latest in exercise and sports conditioning equipment. Focus Fitness prides itself on training the highest number of professional athletes in the city as well as accommodating athletes from all sports and all levels of fitness and performance.

Focus Fitness features treadmills, spin bikes, cable columns, free weights, Olympic lifting platforms and over 3,200 square feet of turf. As well, Focus Fitness incorporates proven old school tools and methods like tractor tires, sleds, battle ropes, and kettle balls to ensure athletes are challenged to improve their total body strength and overall conditioning. From developmental ages to the pros, Focus Fitness is the premier training facility in helping you reach your goals and become the best version of yourself.



THE PRESS BOX RESTAURANT & SPORTS BAR

The Press Box Restaurant & Sports Bar provides perfect above-the-action sightlines facing the Canadian Tire and RE/MAX ice sheets at Bell MTS Iceplex. With a licensed bar and full menu restaurant, the Press Box is a great place to take in the action or the perfect spot to relive the memories after the games.

In addition to restaurant services, the Press Box Restaurant & Sports Bar proudly caters functions for 20 to 500 people, specializing in team windups, Christmas parties, birthday parties, fundraisers, and corporate events. From corporate to casual, the Press Box catering team will make your event a success. Call 204.926.5851 to start planning your event today.



BURTON CUMMINGS THEATRE FOR PERFORMING ARTS

Located on the edge of Winnipeg's Exchange District is one of Canada's most acclaimed live music and performance venues, the Burton Cummings Theatre for the Performing Arts. Named after the famed frontman of The Guess Who and Winnipegger, Burton Cummings, the theatre, affectionately known now as the "Burt", is an immediate draw with its unique appeal, both visually and sonically. The 1,581 reserved seat theatre, both a National Historic Site of Canada and Provincial Heritage site, was built in 1906. True North Sports + Entertainment assumed management and operating control of the venue in 2014 and purchased it in 2016. Over the decades, the vaudeville era theatre has staged ballets, operas, Broadway-style shows to now modern-day concerts and events. Offering a vintage, yet carefully maintained interior space that includes a 70' vaulted ceiling and three levels of audience seating, the Burt provides an up close and personal experience for both audience and performers.

In April 2017 True North, along with Burton Cummings himself, announced a 15-year extension of the theatre's naming rights as well as a commitment from Cummings to perform a minimum of four concerts during this period, with proceeds going toward True North's long-term investment into the theatre and to patron experiences at the Burt. To date, True North has invested just over \$1 million in venue enhancements that include new air conditioning, new seating, flooring, lighting, a new marquee and supporting infrastructure.

TRUE NORTH

TRUE NORTH SQUARE

At the centre of Winnipeg's downtown revitalization is True North Square, located kitty corner to Bell MTS Place. The more than one million square feet of mixed use space will feature office, hotel, residential, retail, and parking facilities in four towers that form a vital part of Winnipeg's Sports Hospitality and Entertainment District (SHED). At the heart of this development is a signature 17-storey, 365,000-square-foot Class A office tower that opened its doors in July 2018. The second tower, 225 Carlton, will offer premium residential rental suites beginning in spring 2019. The final two towers are dedicated to Sutton Place Hotel & Residences, a full-service hotel and luxury residential development beginning construction in summer 2018. True North Square's recently redesigned website offers more information on the development - truenorthsquare.com.

