



GRAND RAPIDS GRIFFINS 2018-19 MEDIA GUIDE

ine Grand Kapids Griffins
2018-19 Schedule2
Ticket Information2
Team Directory3
Owners7
Executives8
Hockey Staff11
Front Office Staff24
Player Biographies27
Detroit Red Wings88
Toledo Walleye 90 Lord Stanley and the Griffins 91
Lord Stanley and the Griffins91
Griffins in the Olympics92
Seasons in Review
2017-18 Season94
2016-17 Season97
2015-16 Season101
2014-15 Season
2013-14 Season
2012-13 Season
2011-12 Season
2010-11 Season
2009-10 Season
2008-09 Season
2007-08 Season
2006-07 Season
2005-06 Season
2004-05 Season
2003-04 Season
2002-03 Season
2001-02 Season
2000-02 Season
1999-00 Season
1998-99 Season148
1997-98 Season
1996-97 Season153
Record Book All-Time Roster156
All-Time Roster
All-Time Goaltender Roster163
Coaching & GM History and Records164
All-Time Jersey Numbers165
Team Records – Regular Season167
All-Time Penalty Shots171
Individual Records – Regular Season173
All-Time Overtime Goals
Goaltending Records – Regular Season 177
All-Time Hat Tricks179
All-Time Shutouts180
All-Time Leaders – Regular Season182

Team Records – Playoffs	191
Team Records – Playoffs Individual Records – Playoffs Playoff History All-Time Leaders – Playoffs All-Time Award Winners	194
Playoff History	196
All-Time Leaders - Playoffs	199
All-Time Award Winners	207
Griffins in the NHL	210
American Hockey League	
AHL Staff Directory	214
2018-19 Alianment	214
2018-19 Playoff Format Bakersfield Condors	214
Bakersfield Condors	215
Belleville Senators	215
Binghamton Devils	216
Bridgeport Sound Tigers	216
Charlotte Checkers	217
Chicago Wolves	218
Cleveland Monsters	219
Colorado Fagles	219
Hartford Wolf Pack	220
Hershey Bears	220
Iowa Wild	221
Laval Rocket	221
Lehigh Valley Phantoms	227
Manitoba Moose	223
Milwaukee Admirals	224
Ontario Reign	225
Providence Bruins	225
Rochester Americans	226
Rockford IceHogs	227
San Antonio Rampage	
San Diego Gulls	229
San Jose Barracuda	229
Springfield ThunderbirdsStockton HeatSyracuse Crunch	230
Stockton Heat	230
Syracuse Crunch	231
Texas Stars	232
Toronto Marlies	233
Tucson Roadrunners	234
Utica Comets	234
Wilkes-Barre/Scranton Penguins	235
Wilkes-Barre/Scranton Penguins Griffins All-Time Versus Opponents	236
Media Information	250
Media Information	238
Griffins Media Directory	239
Griffins On the Air	239
Griffins Community Programs	240
Griffins Community Programs	244
Van Andel Arena	247
Home Attendance	
HOME ACCIDANCE	27/

Editor: Assistant Editor: Graphic Design: Photography: Other Images Courtesy of:

CD Production: Copyright 2017 by: Randy Cleves Jason Pearson Jessica Albert-Huynh

Mark Newman and Sam Iannamico Detroit Red Wings, DP Fox, Getty Images, Griffins Youth Foundation, Toledo Walleye, Warner Norcross & Judd LLP and WOOD TV-8

DVS

Grand Rapids Griffins, 130 W. Fulton, Suite 111

Grand Rapids, MI 49503

griffinshockey.com

(616) 774-4585 / Fax: (616) 336-5464

CD copies of the *Grand Rapids Griffins 2018-19 Media Guide* may be obtained by sending a check or money order for \$10.00 (includes shipping & handling) to Grand Rapids Griffins at the above address.



2018-19 GRAND RAPIDS GRIFFINS SCHEDULE

	21	ITQ-TA RKY	NV KAPII	אט פע	IFFIR	19 OPLIENTI	E
ОСТО	RFR			Sat.	12	BELLEVILLE	7 p.m.
Fri.	5	@ Texas	8 p.m.	Wed.	16	@ Chicago	8 p.m.
Sat.	6	@ San Antonio	8 p.m.	Fri.	18	@ Rockford	8 p.m.
Fri.	12	HERSHEY	7 p.m.	S at.	19	MILWAUKEE	7 p.m.
Sat.	13	@ Chicago	8 p.m.	Wed.	23	MANITOBA	7 p.m.
Wed.	17	TEXAS	7 p.m.	Fri.	25	SAN JOSE	7 p.m.
Sat.	20	CHICAGO	7 p.m.	Sat.	26	SAN JOSE	7 p.m.
Fri.	26	@ Belleville	7 p.m.	Thu.	31	@ Texas	8 p.m.
Sat.	27	@ Belleville	7 p.m.	FEBR	UAR	Y	
NOV	EMBE	R		Fri.	1	@ San Antonio	8:30 p.m.
Fri.	2	IOWA	7 p.m.	Wed.	6	MANITOBA	7 p.m.
Sat.	3	MILWAUKEE	7 p.m.	Sat.	9	WILKES-BARRE	
Sun.	4	@ Cleveland	5 p.m.			SCRANTON	7 p.m.
Thu.	8	@ Manitoba	8 p.m.	Sun.	10	CHICAGO	4 p.m.
Sat.	10	@ Manitoba	7 p.m.	Fri.	15	SAN ANTONIO	7 p.m.
Wed.	14	ROCKFORD	11 a.m.	Sat.	16	SAN ANTONIO	7 p.m.
Fri.	16	ONTARIO	7 p.m.	Wed.	20	ROCKFORD	7 p.m.
Sat.	17	MANITOBA	7 p.m.	Fri.	22	TEXAS	7 p.m.
Fri.	23	MILWAUKEE	7 p.m.	Sat.	23	@ Chicago	8 p.m.
Sat.	24	@ Chicago	8 p.m.	MAR	CH		
Mon.	26	@ lowa	8 p.m.	Fri.	1	@ Rockford	8 p.m.
Wed.	28	CHICAGO	7 p.m.	Wed.	6	TEXAS	7 p.m.
Fri.	30	SAN ANTONIO	7 p.m.	Fri.	8	IOWA	7 p.m.
DECE	MBE	R		Sat.	9	@ Milwaukee	8 p.m.
Sat.	1	TEXAS	7 p.m.	Fri.	15	ROCKFORD	7 p.m.
Wed.	5	SAN ANTONIO	7 p.m.	Sat.	16	@ Milwaukee	7 p.m.
Fri.	7	@ Rockford	8 p.m.	Tue.	19	@ San Antonio	8 p.m.
Sat.	8	@ lowa	8 p.m.	Wed.	20	@ Texas	8 p.m.
Tue.	11	@ Milwaukee	8 p.m.	Sat.	23	@ Texas	8 p.m.
Fri.	14	ROCKFORD	7 p.m.	Sun.	24	@ San Antonio	4 p.m.
Sat.	15	MILWAUKEE	7 p.m.	Tue.	26	@ lowa	_8 p.m.
Sun.	16	@ Rockford	6 p.m.	Fri.	29	CHICAGO	7 p.m.
Wed.	19	CLEVELAND	7 p.m.	Sat.	30	@ Rockford	7 p.m.
Fri.	21	@ Manitoba	8 p.m.	Sun.	31	MILWAUKEE	4 p.m.
Sat.	22	@ Manitoba	3 p.m.	APRI	L		
Fri.	28	@ Cleveland	_7 p.m.	Wed.	3	@ Ontario	10 p.m.
Sat.	29	CLEVELAND	7 p.m.	Fri.	5	@ San Jose	10 p.m.
Mon.	31	ROCKFORD	6 p.m.	Sat.	6	@ San Jose	4:15 p.m.
JANU	JARY			Wed.	10	IOWA	7 p.m.
Fri.	4	@ Wilkes-Barre/		Fri.	12	MANITOBA	7 p.m.
		Scranton	7:05 p.m.	Sat.	13	@ Milwaukee	7 p.m.

GRIFFINS TICKET INFORMATION

All Times Eastern

AHLTV and iHeartRadio

Dates, Opponents and Times Subject to Change Games Broadcast on WOOD 106.9 FM/1300 AM.

Tickets for all 2018-19 Grand Rapids Griffins home games may be purchased through the following methods:

- In person at Star Tickets outlets and The Zone on the west side of Van Andel Arena (advance sales), or at the Van Andel Arena box office (game night only);
- Through the Griffins App for iPhone and Android;

5

9

11

@ Hershey

@ Milwaukee

BELLEVILLE

Sat.

Fri.

Wed.

- Online at griffinshockey.com/buytickets or startickets.com;
- By phone through Star Tickets at (616) 222-4000 or (800) 585-3737.

7 p.m.

8 p.m.

7 p.m.

Advance single-game ticket prices are \$16, \$19, \$20, \$21 and \$23 in the arena's upper level, and \$22, \$26, \$31 and \$37 in the lower level. (Additional \$3 per ticket on day of game.) Full-season, select-season and group tickets may be purchased by calling the Griffins at (616) 774-4585 or (800) 2-HOCKEY.





GRAND RAPIDS GRIFFINS

130 West Fulton, Suite 111 Grand Rapids, MI 49503

griffinshockey.com facebook.com/grgriffins twitter.com/griffinshockey

Phone: (616) 774-4585 or (800) 2-HOCKEY

Fax: (616) 336-5464

Tickets: (616) 222-4000 or (800) 585-3737

Press Box: (616) 742-6410

Executive

Co-Owner/CEO/Governor Co-Owner & Chairman President & COO - DP Fox

Alternate Governor - Griffins/Senior Vice President - DP Fox Scott Gorsline

President

Vice President of Community Relations and Broadcasting

Vice President of Corporate Sales Vice President of Ticket Sales

Hockey Operations

General Manager - Griffins/Asst. GM - Detroit Red Wings Head Coach

Assistant Coaches

Goaltending Development Coach

Video Coach Athletic Trainer

Assistant Athletic Trainer Equipment Manager Assistant Equipment Manager

Strength and Conditioning Coordinator

Executive Assistant

Public & Community Relations

Senior Director of Public Relations Public Relations Manager

Graphic Designer

Executive Director – Griffins Youth Foundation

Public Relations Interns

Sales & Marketing

Corporate Sales Account Managers

Corporate Sales Fulfillment Coordinator Director of Game Presentation Director of Group Sales **Group Sales Account Executive**

Season Ticket Business Development Manager

Season Ticket Sales Development Manager

Dan DeVos David Van Andel

Diane Maher

Tim Gortsema

Bob Kaser

Sean Wright

Matt Batchelder

Rvan Martin Ben Simon

Matt Macdonald, Brad Tapper,

Mike Knuble

Brian Mahoney-Wilson

Bill LeRov John Bernal Anthony Polazzo Brad Thompson Charlie Kaser Marcus Kinney

Randy Cleves

Kelly Pawlak

Jason Pearson

Jessica Albert-Huynh

Lynn Rabaut

Samantha Bell, Laney Byler,

Seth Walters

Adam Grumbir, Steve Ritsema,

Travis Roper

Abbev Haii-Sheikh

Phil Cronin

John Hoffa

Bre'onna Raymo, Andrea Steenwyk,

Joe Yancho

Peter Van Dame

Jessica Bishop



Season Ticket Services Coordinator
Director of Digital Marketing
Digital Marketing Assistant
Graphic Designer/Photographer
Digital Media Production Manager
Digital Media Production Coordinator
Corporate Sales Interns

Game Presentation Intern Inside Sales Interns Social Media Interns Photography Intern Digital Media Production Intern

Finance & Administration/Ticket Operations

Director of Accounting and Tax Accounting Assistant Director of Ticket Operations Ticket Operations Manager Fan Services Interns Game Night Interns

Griff's IceHouse at Belknap Park

Facility Manager
Assistant Facilities Managers
Administrative Assistant

Griff's IceHouse West

General Manager Operations Manager Program Director

Griff's Georgetown

General Manager Operations Manager

DP Fox Management Group

Talent Development Manager

Benefits Administrator

Chairman/CEO
President/COO
Senior VP & General Counsel
Associate General Counsel & Risk Management Director
Senior Vice President
VP of Finance, DP Fox
VP of Finance, Fox Motors
Director of Project Development
VP of Human Resources
VP of Information Technology
Director of Accounting and Tax
Accounting Assistant

Amanda Aldrich
Ashley Oostindie
Allie Benner
Sam Iannamico
Paige Sliney
Chris Malkiewicz
Mitchell Hoffman, Hannah Nihem,
Benjamin Van Til
Julia Cardon
Paige Horvath, Amanda Trojniak
Sydney Cebalt, Bonnie Kapushinski
Garrett Gormley
Brittney Whitefield

Beth Decker
Chad Erwin
Zach Buck
Kelley Latshaw, Sean Morris
Jordan DeVries, Annalicia Koryciak,
Karleen Marginean, Jerri Nowak,
William Silvey, Alexia Tyler,
Jason Wrbelis

Terry Marshall Matt Martinelli, Peter Piatek Deb Huyser

Jared Brown Kyle Guppy Scott Redman

Lisa Vedder

Mike Hatkowski Jeff Schmidt

Dan DeVos
Diane Maher
Monica Sekulich
Mark Tomasik
Scott Gorsline
Jana Bulthuis
Susan Howe
Colin Schiefler
Sherri Menard
Grant Zondervan
Sue Palmitier
Amy Draft
Michelle Hagley
Katie Gulliver

GRIFFINS

2018-19 SEASON

Director of Information Technology
IT Help Desk Associate
IT Help Desk Associate
Director of Marketing & Communications
Director of Facilities Management
Paralegal/Executive Assistant
Executive Assistant
Receptionist/Administrative Assistant

Medical Staff

Orthopaedic Associates of Michigan

Physical Therapist (OAM) Metro Health

Team Dentist Family and Pediatric Eye Care

Game Night Staff

Supervisor of Off-Ice Officials Off-Ice Officials – Regulars

Off-Ice Officials - Alternates

Radio Color Commentators Photographer Video Director Coaches Videographer Public Address Announcer Arena Emcee Locker Room Attendants

Detroit Red Wings Hockey Operations

Executive Vice President & General Manager Assistant General Manager Assistant to the General Manager Director of Player Evaluation Director of Player Development Jestin Simon
Pat Bumbalough
Jerry McFall
Sarah Raymond
Jim Vendeville
Jane Frey
Jill Parker
Mary Ann Stuck

Dr. Erik C. Hedlund, D.O.
Dr. Michael R.F. Jabara, M.D.
Dr. Thomas M. Matelic, M.D.
Dr. Peter C. Theut, M.D.
Jeffery D. Regan, L.P.T., R.T.R.
Dr. Caroline Beall, D.O., A.T.C.
Dr. Kenneth Dood, D.O.
Dr. Aryn Johnson, D.O.
Dr. Kristi Kern, D.O.
Dr. Ed Kornoelje, D.O.
Dr. John R. Ludwig, D.D.S.
Dr. Kiersten Coon, O.D.
Dr. Gene Fonger, O.D.

Walter Clarke Chris Bond, Bill Brengle, Clare Harrington, Norm Kolenda, Doug MacNeil, Ian MacNeil, Jaime Pilbeam, Dave Sowerby, Jim Spars, Skip Spencer, Mark Steenbergen, Dan Sundberg, Josie Sundberg, Bob Thompson Jan Clarke, Joshua Corgan, Ryan Corgan, Jared DePouw, Kurt Detzler, Curt Fitzgerald, John Fitzgerald, Sam Konetzka, Chris LaSorsa, Cameron Southwood, Tom Van Tol Larry Figurski, Lou Rabaut Mark Newman Fric Nacke Sam Reatini Eric Zane Josh Pettenger Tim Glasscock, Kyle Hornkohl, Casey Kolehouse

Ken Holland Ryan Martin Kris Draper Jiri Fischer Shawn Horcoff



Player Development Assistant
Director of Statistical Analysis & Hockey Administration
Head Coach
Assistant Coaches

Assistant Coach/Video Goaltending Coach Strength and Conditioning Coach Assistant Video Coach

Team Information

Began Play/Entered AHL Home Arena (Capacity) Calder Cups NHL Affiliate ECHL Affiliate AHL Division/Conference Time Zone Team Colors

Practice Rink Radio Flagship Dan Cleary
Bryan Campbell
Jeff Blashill
Dan Bylsma, Doug Houda,
Pat Ferschweiler
Adam Nightingale
Jeff Salajko
Mike Kadar
Jeff Weintraub

1996-97/2001-02
Van Andel Arena (10,834)
Two (2013, 2017)
Detroit Red Wings
Toledo Walleye
Central/Western
Eastern
Red, Black, Metallic Silver,
Metallic Gold
Griff's IceHouse at Belknap Park
WOOD 106.9 FM & 1300 AM



GRIFFINS OWNERS

DAN DEVOS CO-OWNER/CEO/GOVERNOR

A Grand Rapids native, **Dan DeVos** has guided the Griffins franchise from its West Michigan debut in 1996, through the capture of its Calder Cup championships in 2013 and 2017, and into its 23rd season in 2018-19.

With a commitment to providing a fan experience focused on family fun and entertainment, the Griffins have long carried that excellence over to the ice, winning seven division titles in the American Hockey League and International Hockey League over the last 19 seasons.



DeVos is chairman/CEO of DP Fox Ventures, LLC, a Grand Rapids-based business development and management firm that employs nearly 1,700 professionals through companies including Fox Powersports and Fox Motor Group, a retail automotive group representing 42 brands at 32 locations.

A member of the board of directors of Alticor Inc., the parent company of Amway Corporation, DeVos also serves as president/CEO of Powell Pointe Resort, the developer of Cape Eleuthera. Additionally, he is chairman of Georgian International, based in Barrie, Ontario.

DeVos, a member of the West Michigan Sports Commission's board of directors since 2007, is also chairman and part owner of RDV Sports, which is the parent company of the Orlando Magic (NBA), Lakeland Magic (NBA G-League) and Orlando Solar Bears (ECHL). The MVP Sports Clubs in Michigan and Florida also fall under this company. A member of both the AHL's executive committee and the NBA's Board of Governors, he was named the IHL's Executive of Year in 1997 and served as the league's chairman of the board during its final two seasons (1999-2001).

In honor of the impact that he, his brothers and sister and their late father, Rich, have made on the sports landscape both locally and nationally, the DeVos family was inducted into the Grand Rapids Sports Hall of Fame in the team category in 2011. Dan entered the Hall a second time in October 2014 with the induction of the 2001 ArenaBowl champion Grand Rapids Rampage.

DeVos is involved in a variety of local business and civic organizations, including Hope Network and the Grand Valley State University Foundation. He also serves as a trustee for Northwood University, his alma mater.

His wife, Pamella, is president and designer of pamella roland. They have two daughters and one son.

DAVID VAN ANDEL CO-OWNER/CHAIRMAN

David Van Andel played a prominent role in bringing professional hockey back to Grand Rapids in 1996. He is co-owner and chairman of the two-time Calder Cup champion Griffins.

Van Andel is chairman/CEO of The Van Andel Institute for Education and Medical Research. He is a member of Amway's Board of Directors and serves on its Executive, Governance and Audit committees. He is also an entrepreneur involved in several other business interests in the natural and life science products industries.

Van Andel is active in many business and community organizations in Grand Rapids, including the Grand Rapids Right Place Program, the Hope College Board of Directors and The Economic Club of Grand Rapids.

He and his wife, Carol, have four children.

GRIFFINS EXECUTIVES

DIANE MAHER PRESIDENT & COO – DP FOX

Diane Maher is the president and chief operating officer of DP Fox Ventures, LLC, a diversified management

company with interests in real estate, transportation, fashion, sports and entertainment. She is also the president & COO for Fox Motors, a retail automotive and powersports group representing 42 brands in 32 locations stretching from Chicago to Grand Rapids to Marquette in the Upper Peninsula of Michigan. Fox Motors has been expanding its product line into the Harley-Davidson and powersports arena with multiple locations servicing West Michigan and Chicago.



Maher started at DP Fox Ventures in 1993 as the firm's vice president of finance. She was promoted to chief financial officer a few years later and to chief operating officer of Fox Motors in 2009, and she has handled acquisitions of all Fox Motors dealerships in her role as CFO and COO, starting with the first one in 2000. Maher previously worked at Deloitte & Touche, LLP, from 1987-93 as an audit manager and as a financial consultant to DP Fox.

A graduate of Ferris State University where she earned her bachelor's degree in accountancy, Maher received her designation as a CPA in 1987. She is currently a member of the Michigan Association of Certified Public Accountants.

Maher serves on the ODB Ministries board of directors and is the chairman of their Finance and Audit Committee. She also serves on the West Michigan Policy Forum board of directors.

She lives in East Grand Rapids, Mich., and has three children.

SCOTT GORSLINE ALTERNATE GOVERNOR SENIOR VICE PRESIDENT – DP FOX

Scott Gorsline is responsible for overseeing the operational aspects of the Griffins and DP Fox Sports & Entertainment on behalf of their parent company, DP Fox Ventures, LLC.

As senior vice president of DP Fox, Gorsline most notably helped negotiate the Griffins' original affiliation agreement with the Detroit Red Wings in 2002 along with its three extensions in 2007, 2012 and 2017. He has also helped negotiate the Griffins' leases at Van



Andel Arena, dating back to the original lease in 1996. Gorsline serves as the team's alternate governor to the AHL Board of Governors and also oversees three community rinks on behalf of DP Fox: Griff's IceHouse at Belknap Park, the Griffins' practice facility; Griff's IceHouse West in Holland; and Griff's Georgetown in Georgetown Township.

Gorsline has operational oversight of various DP Fox-affiliated companies. He oversees operations at Cape Eleuthera Resort and Marina, a high-end resort development in The Bahamas. Gorsline also serves as COO of pamella roland, a high-end, New York-based design house run by designer/president Pamella DeVos. In addition, Gorsline has operational oversight over Bill & Paul's Sporthaus, the premier retailer for outdoor enthusiasts in West Michigan. He also oversees the information technology function for all of the DP Fox companies.

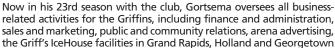
Gorsline has been with DP Fox since 1995. He graduated from Alma College with a bachelor's degree in business administration and history, and he received his JD and MBA from the University of Detroit, where he was editor of the *Law Review*.

He and his wife, Mary, are the parents of triplet daughters Grace, Elizabeth and Isabel.

GRIFFINS EXECUTIVES

TIM GORTSEMA PRESIDENT

A member of the Griffins' original 1995 staff, **Tim Gortsema** began his career with DP Fox Sports & Entertainment as director of finance and administration before being named vice president in 1997. In February 2007 he was promoted to senior vice president of business operations, becoming just the second person to direct the Griffins' front office, and he was named president of the franchise in June 2015.





Township, and the team's affiliation agreement with the Detroit Red Wings. Under his watch, the Griffins have surpassed 7,900 in average attendance in each of the last five seasons, most recently finishing sixth out of 30 AHL teams during the 2017-18 campaign.

Gortsema, who in 2011 received the Griffins' inaugural Founders "Overtime" Award for his career contributions to the organization, was honored as the 2017-18 recipient of the AHL's James C. Hendy Memorial Award, which is given annually to the league's outstanding executive.

He earned his bachelor's degree from Hope College in Holland and his MBA from Western Michigan University. Prior to joining DP Fox Sports, he was a manager in the audit department at Deloitte & Touche, LLP.

Gortsema and his wife, Suzanne, have two daughters, Danielle and Madelyn, and one son, Justin.

BOB KASER VICE PRESIDENT OF COMMUNITY RELATIONS AND BROADCASTING

Named the Griffins' vice president of community relations and broadcasting in March 2007, **Bob Kaser** begins his 19th season with the organization. While calling every game on the team's flagship station, Newsradio WOOD 106.9 FM & 1300 AM, he also supervises the Griffins' extensive community relations efforts and serves as president of the Griffins Youth Foundation, a position to which he was appointed in 2006.



Adding to his numerous accolades from a distinguished 39-year career in hockey, Kaser and his radio partners, Larry Figurski and Lou Rabaut, won their won their ninth broadcast excellence award from the Michigan Association of Broadcasters in 2018. Kaser, who in 2016 received the Griffins' Founders "Overtime" Award for his career contributions to the organization, made his NHL broadcast debut during the 2016-17 season, doing radio play-by-play for 13 Detroit Red Wings games and calling one telecast on Fox Sports Detroit.

Kaser serves as director for both the Griffins Youth Foundation Golf Classic and the Griffins Youth Hockey Camp, as well as co-chair for the Great Skate Winterfest. The Griffins are proud to have raised more than \$5.1 million for local charities over the last 16 seasons while also having impacted the lives of so many with countless player and mascot visits in and around West Michigan.

In his free time, Kaser assists with several other worthy causes in West Michigan, most notably sitting on the board of directors for Kids' Food Basket and serving on its governance and capital campaign committees. He also works with Cornerstone University's Champions of Character program, the Ryan Fischer Legacy Scholarship Fund, and the Advancing Excellence committee for East Grand Rapids Schools.

GRIFFINS EXECUTIVES

An avid baseball fan and former amateur player, he coached Diamonds travel baseball teams from 2009-13 and serves as a member of the West Michigan Sports Commission's oversight committee for the Art Van Sports Complex. He is also part-owner of Kilwins stores in East Grand Rapids and downtown Grand Rapids.

Kaser and his wife, Rosalie, have two sons. Charlie is entering his first season as the Griffins' assistant equipment manager, and Sam is a two-time national champion hockey player at Aquinas College.

SEAN WRIGHT VICE PRESIDENT OF CORPORATE SALES

Sean Wright began his tenure with DP Fox Sports & Entertainment in 2001 as director of arena advertising sales. Following a promotion with the Griffins in 2008, he now serves as vice president of corporate sales.

Wright oversees arena advertising sales and the Griffins' corporate sales department, which enjoyed a record-setting season for revenue in 2017-18. The Griffins' 2006 Employee of the Year, he has responsibility for maintaining and servicing current clients as well acquiring new business through team sponsorships.



Prior to his time with DP Fox Sports, the Oakland, Calif., native spent two years with Citadel Broadcasting as a radio sales representative. Wright currently is president for the Georgetown Little League and serves on the advisory council for the West Michigan Sports Commission.

He and his wife, Sara, have three daughters, Jessica, Kaitlyn and Allison, and one son, Carson.

MATT BATCHELDER VICE PRESIDENT OF TICKET SALES

A 19-year veteran of the Griffins, **Matt Batchelder** begins his fifth season as vice president of ticket sales. He oversees all of the organization's ticket operations, including group and season ticket sales.

Beginning his tenure with DP Fox Sports & Entertainment in 1999 as a game operations intern, Batchelder has filled many roles while advancing his career with the Griffins, including stints as a ticket sales account executive (2000-03), senior ticket sales account executive (2003-05), group sales manager (2005-08), director of ticket sales (2008-12) and senior director of ticket sales (2012-14).



Batchelder has helped the Griffins attain attendance increases in six of the last eight seasons, and the team's average of 7,960 in 2017-18 ranked sixth in the AHL.

Batchelder's ticket sales team was named the AHL's Ticket Sales Department of the Year in 2013-14, and he received honors as the Griffins' 2013 Employee of the Year, an award he first won in 2005.

Batchelder resides in Grand Rapids with his wife, Wendy, and their three children, Ana, Sam and Isaac.

GRIFFINS HOCKEY STAFF

RYAN MARTIN **GENERAL MANAGER**

Rvan Martin enters his 10th season as assistant general manager of the Detroit Red Wings and his 14th as a member of the franchise's front office team. Martin is primarily responsible for Collective Bargaining Agreement administration and compliance, salary cap management, player contract research and analysis, and salary arbitration preparation. He is also involved extensively in all facets of player contract negotiations, strategic planning and player evaluations at both the professional and amateur levels.



In addition, Martin is currently in his sixth full season as general manager of the two-time Calder Cup champion Griffins. He oversees

all aspects of hockey operations for the AHL franchise, including player personnel decisions, player development, contract negotiations and player movement.

Prior to joining the Red Wings in 2005, Martin practiced law from 1998-99 in Denver, Colo., with the firm of Messner & Reeves, LLC, specializing in corporate, commercial transactional, and taxation law. From 1999-2003 he worked in Denver as an attorney and NHLPA certified player agent with Kurt Overhardt, PC and KO Sports, Inc., representing professional hockey players in all facets of their careers. From 2003-05, Martin served as the in-house corporate counsel for a group of closely held businesses in Massachusetts and also worked as a part-time scout for the Omaha Lancers (USHL).

A native of Connecticut, Martin graduated from Trinity College in 1992 with a bachelor's degree in economics and legal studies. He went on to earn a law degree from the University of Denver, College of Law in 1997 and an LL.M. in taxation from the University of Denver, College of Law in 1998.

Ryan and his wife, Candace, reside in suburban Detroit with their daughter, Ava and son, Cam.



BEN SIMON HEAD COACH

On June 5, 2018, the Detroit Red Wings named **Ben Simon** the 11th head coach in Griffins franchise history.

Simon served the previous three seasons as an assistant in Grand Rapids under Todd Nelson, now an assistant coach with the NHL's Dallas Stars.

The 40-year-old Simon played an integral role in helping the Griffins win the club's second Calder Cup in 2017 and post the third-most regular season wins in the AHL since 2015-16 with a 133-78-4-13 (0.621) record. Grand Rapids reached the Calder Cup Playoffs during each of the last three seasons and tallied the second-most postseason victories on the circuit (22-11 record) since 2016.



Appearing in 21 games and scoring nine points (4-5—9) with the Griffins in 2006-07 as part of an 11-year professional playing career, Simon is the third former Griffins player to serve as Grand Rapids' head coach, joining Nelson (2015-18) and Danton Cole (2002-05).

In six seasons as an AHL assistant coach, Simon showed a 250-168-17-21 (0.590) regular season record between Rockford (2011-13), Toronto (2014-15) and Grand Rapids. He aided in his respective teams qualifying for the Calder Cup Playoffs in four campaigns and tallied a 24-14 (0.632) postseason ledger.

Prior to joining the Griffins, Simon was as an assistant coach and helped the Toronto Marlies reach the postseason in 2014-15 after placing second in the North Division with a 40-27-9-0 (0.586) regular season mark.

In his first stint as a professional head coach in North America in 2013-14, Simon became the second head coach in ECHL history to reach the Kelly Cup Finals in his initial season, as he guided the Cincinnati Cyclones to a 41-23-4-4 (0.625) regular season record – the fifth-best mark in the Eastern Conference – before falling in six games to the Alaska Aces.

Simon spent two seasons (2011-13) as an assistant with the Rockford IceHogs and totaled a 77-63-4-8 (0.532) record, which included a seven-win improvement in the second year.

Simon began his coaching career as a player/head coach of the Elite Ice Hockey League's Sheffield Steelers in 2010-11. Competing in the United Kingdom's top league, he led Sheffield to a 43-10-0-1 record (0.806) and helped the club capture the regular season championship.

A fifth-round draft selection by the Chicago Blackhawks in the 1997 NHL Entry Draft, Simon logged 81 career games in the NHL between Atlanta (2001-04) and Columbus (2005-06) and tallied four points (3-1—4). In total, Simon appeared in 762 regular season pro games from 2000-11 – which included 481 AHL contests – and recorded 297 points (119-178—297) and 771 penalty minutes from his forward position. In 84 postseason appearances, he added 28 points (14-14—28) and 131 PIM. Simon claimed consecutive league championships, as he helped the Orlando Solar Bears win the IHL's Turner Cup in 2001 before hoisting the Calder Cup with the Chicago Wolves in 2002.

Including a second trip to the Calder Cup Finals with Chicago in 2005, Simon has advanced to a professional league championship series a combined five times as a player or coach and won three titles.

Prior to his pro career, Simon played four seasons at Notre Dame (1996-2000), where he posted 130 points (44-86—130) in 144 games. He served as captain his senior season and was later named to Notre Dame's All-Decade First Team for 1990-2000.

A native of Shaker Heights, Ohio, Simon represented Team USA at both the 1997 and 1998 World Junior Championships, earning a silver medal in 1997.

Simon and his wife, Beth, have two daughters, Margaret and Katherine.

Simon's Coaching Record

						Regu	lar Sea	son		Pl	ayo	ffs	
Season	Team	League	Position	GP	W	L	OTL	SOL	PCT	GP	W	L	PCT
2010-11	Sheffield	EIHL	Head Coach	54	43	10	0	1	0.806	3	1	2	0.333
2011-12	Rockford	AHL	Asst. Coach	76	35	32	2	7	0.520				
2012-13	Rockford	AHL	Asst. Coach	76	42	31	2	1	0.572				
2013-14	Cincinnati	ECHL	Head Coach	72	41	23	4	4	0.625	24	14	10	0.583
2014-15	Toronto	AHL	Asst. Coach	76	40	27	9	0	0.586	5	2	3	0.400
2015-16	Grand Rapids	AHL	Asst. Coach	76	44	30	1	1	0.592	9	5	4	0.556
2016-17	*Grand Rapids	AHL	Asst. Coach	76	47	23	1	5	0.658	19	15	4	0.789
2017-18	Grand Rapids	AHL	Asst. Coach	76	42	25	2	7	0.612	5	2	3	0.400
	GRIFFINS TO	TALS	(Asst.)	228	133	78	4	13	0.621	33	22	11	0.667
	AHL TOTALS		(Asst.)	456	250	168	17	21	0.590	38	24	14	0.632
	HEAD COAC	HING TO	OTALS	126	84	33	4	5	0.702	27	15	12	0.556

^{*} Won Calder Cup

Simon's Playing Record

Regular Season Playoffs												
Season	Team	League	GP	Ğ	Α	PTS	PIM	GP	G	Å	PTS	PIM
1995-96	Cleveland	NAHL	45	38	33	71	134					
1996-97	Notre Dame	CCHA	30	4	15	19	79					
1997-98	Notre Dame	CCHA	37	9	28	37	91					
1998-99	Notre Dame	CCHA	37	18	24	42	65					
1999-00	Notre Dame	CCHA	40	13	19	32	53					
2000-01	Orlando	IHL	77	8	12	20	47	16	6	5	11	20
2001-02	*Chicago	AHL	74	11	23	34	56	25	2	3	5	24
	Atlanta	NHL	6	0	0	0	6					
2002-03	Chicago	AHL	69	15	17	32	78	9	0	0	0	6
	Atlanta	NHL	10	0	1	1	9					
2003-04	Atlanta	NHL	52	3	0	3	28					
	Milwaukee	AHL	18	1	3	4	6					
2004-05	Chicago	AHL	53	11	10	21	58	18	1	5	6	44
2005-06	Syracuse	AHL	66	13	24	37	93	3	0	1	1	2
	Columbus	NHL	13	0	0	0	4					
2006-07	Syracuse	AHL	56	9	12	21	77					
	Grand Rapids	AHL	21	4	5	9	28	7	0	0	0	9
2007-08	Springfield	AHL	80	12	10	22	88					
2008-09	Iserlohn	Germany	51	5	10	15	64					
2009-10	Toronto	AHL	44	2	6	8	51					
	Kalamazoo	ECHL	18	4	9	13	16	3	3	0	3	14
<u>2010-11</u>	Sheffield	EIHL	54	21	36	57	62	3	2	0	2	12
	NHL TOTALS		81	3	1	4	47	-				
	GRIFFINS TOT	ΓALS	21	4	5	9	28	7	0	0	0	9
	PRO TOTALS		762	119	178	297	771	84	14	14	28	131

^{*} Won Calder Cup

MATT MACDONALD ASSISTANT COACH

Matt Macdonald was named an assistant coach for the Griffins on July 2, 2018.

Macdonald, 35, spent the last six seasons behind the bench for the ECHL's Cincinnati Cyclones, including the last four as head coach and director of hockey operations. He guided the Cyclones to a winning record during each of his four campaigns (2014-18) as the club's head coach, totaling a 142-116-16-14 record (0.545) and two Kelly Cup Playoff appearances.

In 2017-18, Macdonald helped the Cyclones post a 39-30-3-0 regular season mark (0.563) – due in part to a power play that

placed second on the circuit at 20.1% – before falling in five games to Fort Wayne in the postseason's opening round. Macdonald mentored three Cyclones – defenseman Eric Knodel and forwards Justin Danforth and Jesse Schultz – to spots on the All-ECHL Second Team, while also seeing Danforth named to the All-Rookie Team.

During Macdonald's two seasons as an assistant with the Cyclones from 2012-14, Cincinnati posted a combined 83-45-9-7 record (0.632) and advanced to the playoffs both years. In 2013-14, he served under current Griffins head coach Ben Simon as the Cyclones advanced to the Kelly Cup Finals.

Prior to his coaching career, Macdonald played seven professional seasons as a defenseman from 2005-12. Appearing in 385 career games between the CHL (2005-06), ECHL (2006-09), AHL (2007-09), Italy (2009-10; 2011-12) and Denmark (2010-11), Macdonald combined for 133 points (30-103—133) and 601 penalty minutes. He won the Kelly Cup with Cincinnati in 2008.

A native of Niagara Falls, Ontario, Macdonald played college hockey at St. Lawrence University, where he tallied 30 points (14-16—30) and 131 PIM in 118 contests from 2001-05.

Macdonald and his wife, Erin, have two children, Hazel and Max.

Macdonald's Coaching Record

				Regular Season								Playoffs			
Season	Team	League	Position	GP	W	L	OTL	SOL	PCT	GP	W	L	PCT		
2012-13	Cincinnati	ECHL	Asst. Coach	72	42	22	5	3	0.639	17	9	8	0.529		
2013-14	Cincinnati	ECHL	Asst. Coach	72	41	23	4	4	0.625	24	14	10	0.583		
2014-15	Cincinnati	ECHL	Head Coach	72	31	30	2	9	0.507						
2015-16	Cincinnati	ECHL	Head Coach	72	36	27	5	4	0.563	7	3	4	0.429		
2016-17	Cincinnati	ECHL	Head Coach	72	36	29	6	1	0.549						
2017-18	Cincinnati	ECHL	Head Coach	72	39	30	3	0	0.563	5	1	4	0.200		

Macdonald's Playing Record

				Regu	ılar Se		Playoffs					
Season	Team	League	GP	Ğ	Α	PTS	PIM	GP	G	Á	PTS	PIM
2000-01	Niagara Falls	GHJHL	48	2	19	21	86					
2001-02	St. Lawrence	ECAC	16	0	0	0	16					
2002-03	St. Lawrence	ECAC	32	5	3	8	34					
2003-04	St. Lawrence	ECAC	32	3	1	4	17					
2004-05	St. Lawrence	ECAC	38	6	12	18	64					
2005-06	Lubbock	CHL	64	6	16	22	103					
2006-07	Cincinnati	ECHL	71	1	22	23	131	10	1	0	1	16
2007-08	Cincinnati	ECHL	34	3	11	14	68	22	2	5	7	49
	Rockford	AHL	22	0	2	2	39					
2008-09	Cincinnati	ECHL	14	1	6	7	43	12	2	4	6	6
	Portland	AHL	55	1	4	5	43					
2009-10	Fassa	Italy	40	9	19	28	66					
2010-11	Sonderjyske	Denmark	39	3	9	12	50					
2011-12	Asiago	Italy	46	6	14	20	58	4	0	0	0	6
	AHL TOTALS		77	1	6	7	82					
	PRO TOTALS		385	30	103	133	601	48	5	9	14	77

BRAD TAPPER ASSISTANT COACH

Brad Tapper begins his first season with the Griffins organization, after having been named an assistant coach on July 2, 2018.

In his first season as a professional head coach in 2017-18, Tapper, 40, guided the ECHL's Adirondack Thunder to a 41-24-3-4 regular season record (0.618), a North Division title and an appearance in the Eastern Conference Finals. Forty-one wins tied for the fifthmost victories in franchise history and the Thunder finished fourth in the league in power play percentage at 19.1%.



Prior to joining Adirondack as head coach and director of hockey operations, Tapper spent the previous three seasons as an assistant in the AHL, serving the Chicago Wolves for two campaigns (2014-16) and the Rochester Americans for one (2016-17). He has totaled a 105-105-11-7 record (0.500) as an AHL assistant and helped Chicago reach the 2015 Calder Cup Playoffs.

A native of Scarborough, Ontario, Tapper began his pro coaching career as an assistant in the ECHL from 2010-14. During three seasons with the Florida Everblades from 2010-13, he helped the club post a 115-78-7-16 regular season record (0.586) and qualify three times for the Kelly Cup Playoffs. In the postseason, Florida tallied a 23-12 (0.657) record during that three-year stretch and won the Kelly Cup in 2012. While an assistant with the Orlando Solar Bears in 2013-14, the club recorded a 43-24-2-3 mark (0.632) and advanced to the playoffs.

During a professional playing career as a forward that spanned nine seasons (2000-09) between the NHL, AHL, IHL and Germany, Tapper compiled 289 points (122-167—289) and 787 PIM in 435 games. He contributed 25 points (14-11—25) in 71 NHL games with the Atlanta Thrashers from 2000-03.

Tapper and Griffins head coach Ben Simon were teammates for back-to-back championships, as the duo helped Orlando hoist the IHL's Turner Cup in 2001 before winning the Calder Cup with Chicago in 2002. Tapper and Simon also skated together as members of Iserlohn in Germany during the 2008-09 campaign.

As a collegian, Tapper competed for Rensselaer Polytechnic Institute from 1997-2000 and tallied 116 points (65-51—116) in 106 games. He finished fourth in the NCAA with 31 goals as a junior in 1999-00 before turning pro.

Tapper and his wife, Alison, have two sons, Blake and Hudson, and a daughter, Addison.

Tapper's Coaching Record

				Reg			Play	offs					
Season	Team	League	Position	GP	W	L	OTL	SOL	PCT	GP	W	L	PCT
2009-10	North York	CCHL	Head Coach	50	24	21	1	4	0.530	4	0	4	0.000
2010-11	Florida	ECHL	Asst. Coach	72	37	30	1	4	0.549	4	1	3	0.250
2011-12	Florida	ECHL	Asst. Coach	72	39	26	2	5	0.590	18	15	3	0.833
2012-13	Florida	ECHL	Asst. Coach	72	39	22	4	7	0.618	13	7	6	0.538
2013-14	Orlando	ECHL	Asst. Coach	72	43	24	2	3	0.632	6	2	4	0.333
2014-15	Chicago	AHL	Asst. Coach	76	40	29	6	1	0.572	5	2	3	0.400
2015-16	Chicago	AHL	Asst. Coach	76	33	35	5	3	0.487				
2016-17	Rochester	AHL	Asst. Coach	76	32	41	0	3	0.441				
2017-18	Adirondack	ECHL	Head Coach	72	41	24	3	4	0.618	17	9	8	0.529
	AHL TOTAL	.S		228	105	105	11	7	0.500	5	2	3	0.400

Tapper's Playing Record

		Regular Season Playof								ffs		
Season	Team	League	GP	Ğ	Α	PTS	PIM	GP	G	Å	PTS	PIM
1996-97	Wexford	MetJHL	50	42	70	112	169					
1997-98	R.P.I.	ECAC	34	14	11	25	62					
1998-99	R.P.I.	ECAC	35	20	20	40	60					
1999-00	R.P.I.	ECAC	37	31	20	51	81					
2000-01	Orlando	IHL	45	7	9	16	39	2	0	0	0	2
	Atlanta	NHL	16	2	3	5	6					
2001-02	*Chicago	AHL	50	14	12	26	62	19	3	4	7	42
	Atlanta	NHL	20	2	4	6	43					
2002-03	Chicago	AHL	28	9	14	23	42	9	1	3	4	10
	Atlanta	NHL	35	10	4	14	23					
2003-04	Chicago	AHL	20	1	8	9	26					
	Binghamton	AHL	29	9	12	21	26					
2004-05	Nurnberg	DEL	50	26	23	49	101	6	0	2	2	18
2005-06	Hannover	DEL	46	9	21	30	165	8	2	4	6	64
2006-07	Philadelphia	AHL	5	3	1	4	4					
	Hannover	DEL	25	6	17	23	38	6	2	2	4	18
2007-08	Iserlohn	DEL	49	18	30	48	167	7	1	5	6	26
2008-09	Iserlohn	DEL	17	6	9	15	45					
	NHL TOTALS		71	14	11	25	72					
	AHL TOTALS		132	36	47	83	160	28	4	7	11	52
	PRO TOTALS		435	122	167	289	787	57	9	20	29	180

^{*} Won Calder Cup

GRIFFINS HOCKEY STAFF

MIKE KNUBLE ASSISTANT COACH

A 1997-98 Stanley Cup champion with the Detroit Red Wings and veteran of 1,068 NHL games, **Mike Knuble** earned his first Calder Cup in 2017 as a member of the Griffins' coaching staff. He returns for his sixth season as an assistant coach, having helped guide the team to the playoffs in each of his first five years.

Knuble, a native of Kentwood, Mich., logged 16 NHL seasons after being drafted by Detroit in the fourth round (76th overall) of the 1991 NHL Entry Draft. The 46-year-old made his NHL debut with the Red Wings in 1996-97 and capped off three seasons in the organization by helping the team win its second straight (2000) and the few properties of the New York Page 2000 (2000) (2000)



Cup in 1998, before playing for the New York Rangers (1998-00), Boston Bruins (1999-04), Philadelphia Flyers (2005-09; 2012-13) and Washington Capitals (2009-12).

Born in Toronto, Knuble led the East Kentwood High School Falcons to a Michigan state championship in 1990 and eventually played four seasons at the University of Michigan (1991-95). He even logged one game with the Griffins on Jan. 23, 2013, becoming just the second Greater Grand Rapids native to play for the team.

A 2014 inductee of the Grand Rapids Sports Hall of Fame and a member of the Griffins Youth Foundation's board of directors, Knuble resides in East Grand Rapids with his wife, Megan, and their three children, Cam, Anna and Cole.

Knuble's Coaching Record

					Playoffs								
Season	Team	League	Position	GP	W	Ĺ	OTL	SOL	PCT	GP	W	L	PCT
2013-14	Grand Rapids	AHL	Asst. Coach	76	46	23	2	5	0.651	10	5	5	0.500
2014-15	Grand Rapids	AHL	Asst. Coach	76	46	22	6	2	0.658	16	9	7	0.563
2015-16	Grand Rapids	AHL	Asst. Coach	76	44	30	1	1	0.592	9	5	4	0.556
2016-17	*Grand Rapids	AHL	Asst. Coach	76	47	23	1	5	0.658	19	15	4	0.789
2017-18	Grand Rapids	AHL	Asst. Coach	76	42	25	2	7	0.612	5	2	3	0.400
	GRIFFINS/AHI	TOTALS		380	225	123	12	20	0.634	59	36	23	0.610

^{*} Won Calder Cup



Photo by Sam Iannamico



Knuble's Playing Record

				Regu	ılar Se	ason			ı	Playo	offs	
Season	Team	League	GP	Ğ	Α	PTS	PIM	GP	G	Å	PTS	PIM
1988-89	East Kentwood	MHSAA	28	52	37	89	60					
1989-90	East Kentwood	MHSAA	29	63	40	103	40					
1990-91	Kalamazoo	NAHL	36	18	24	42	30					
1991-92	Michigan	CCHA	43	7	8	15	48					
1992-93	Michigan	CCHA	39	26	16	42	57					
1993-94	Michigan	CCHA	41	32	26	58	71					
1994-95	Michigan	CCHA	34	*38	22	60	62					
	Adirondack	AHL						3	0	0	0	0
1995-96	Adirondack	AHL	80	22	23	45	59	3	1	0	1	0
1996-97	Detroit	NHL	9	1	0	1	0					
	Adirondack	AHL	68	28	35	63	54					
1997-98	#Detroit	NHL	53	7	6	13	16	3	0	1	1	0
1998-99	NY Rangers	NHL	82	15	20	35	26					
1999-00	NY Rangers	NHL	59	9	5	14	18					
	Boston	NHL	14	3	3	6	8					
2000-01	Boston	NHL	82	7	13	20	37					
2001-02	Boston	NHL	54	8	6	14	42	2	0	0	0	0
2002-03	Boston	NHL	75	30	29	59	45	5	0	2	2	2
2003-04	Boston	NHL	82	21	25	46	32	7	2	0	2	0
2004-05	Linkopings	Sweden	49	*26	13	39	40	6	0	1	1	2
2005-06	Philadelphia	NHL	82	34	31	65	80	6	1	3	4	8
	United States	Olympics	6	1	1	2	4					
2006-07	Philadelphia	NHL	64	24	30	54	56					
2007-08	Philadelphia .	NHL	82	29	26	55	72	12	3	4	7	6
2008-09	Philadelphia	NHL	82	27	20	47	62	6	2	1	3	2
2009-10	Washington	NHL	69	29	24	53	59	7	2	4	6	6
2010-11	Washington	NHL	79	24	16	40	36	6	2	0	2	8
2011-12	Washington	NHL	72	6	12	18	32	11	2	1	3	6
2012-13	Grand Rapids	AHL	1	0	1	1	0					
	Philadelphia .	NHL	28	4	4	8	20					
	NHL TOTALS		1,068	278	270	548	641	65	14	16	30	38
	GRIFFINS TOTA	ALS	1	0	1	1	0					
	AHL TOTALS		149	50	59	109	113	6	1	0	1	0
	PRO TOTALS		1,266	354	342	696	794	77	15	17	32	40

^{*} Led league

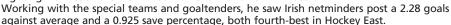
[#] Won Stanley Cup

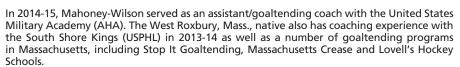
BRIAN MAHONEY-WILSON GOALTENDING DEVELOPMENT COACH

Brian Mahoney-Wilson begins his third season as the Detroit Red Wings' goaltending development coach, working with the Griffins, the ECHL's Toledo Walleye and other Detroit prospects.

In 2016-17, Mahoney-Wilson mentored a Grand Rapids goaltending unit that backstopped a 100-point season before authoring a 15-4 record during the playoffs, resulting in the franchise's second Calder Cup championship.

Before joining the pro ranks, the 32-year-old spent the 2015-16 season as an assistant coach at Notre Dame and helped the Fighting Irish reach the NCAA Tournament with a 19-11-7 record.





San Jose's ninth choice (288th overall) in the 2004 NHL Entry Draft, Mahoney-Wilson appeared in 66 combined games during his junior career from 2004-07 with Walpole (EJHL), Lincoln (USHL), Newmarket (OPJHL) and Georgetown (OPJHL).

Mahoney-Wilson played four seasons (2007-11) at Lake Superior State (CCHA) and compiled a 27-41-15 record, a 2.95 goals against average and a 0.906 save percentage. Following his collegiate career, Mahoney-Wilson played one season as a professional in the Central Hockey League. In 28 games between Allen, Missouri and Bloomington, he totaled a 10-11-1 record, a 3.35 GAA and a 0.895 save percentage.

Mahoney-Wilson has family ties to the Red Wings organization. His grandfather, Larry Wilson, won the 1950 Stanley Cup with Detroit while appearing in 16 career games across two stints with the team (1949-50, 1952-53) and also coached the Red Wings for 36 games during the 1976-77 season. His great uncle, Johnny Wilson, coached the Red Wings for two seasons (1971-73) and played in 379 games with the team (1949-55, 57-59), winning four Stanley Cups (1950, 1952, 1954, 1955).

Brian and his wife, Keri, celebrated their wedding in the summer of 2017, shortly after the Griffins' championship campaign concluded.



Mahoney-Wilson's Coaching Record

						Kegi	ular	Seasor	า		- 1	rıay	OTTS	5
Season	Team	League	Position	GP	W	L	Т	OTL	SOL	PCT	GP	W	L	PCT
2013-14	South Shore	USPHL	Asst./Goalie Coach											
2014-15	Army	AHA	Asst./Goalie Coach	34	8	22	4			0.294				
2015-16	Notre Dame	H-East	Assistant Coach	37	19	11	7			0.608				
2016-17	*Grand Rapids	AHL	Goalie Coach	76	47	23		1	5	0.658	19	15	4	0.789
2017-18	Grand Rapids	AHL	Goalie Coach	76	42	25		2	7	0.612	5	2	3	0.400
	GRIFFINS/AH	IL TOTAL	S	152	89	48	-	3	12	0.635	24	17	7	0.708

^{*} Won Calder Cup

Mahoney-Wilson's Playing Record

				Reg	jular !	Season	1			Pl	ayo	offs		
Season	Team	League	GP	W	L	O/T	GAA	SO	GP	W	L	GAA	SO	
2004-05	Walpole	EJHL	40	17	20	2	3.36	2						
2005-06	Lincoln	USHL	4	2	2	0	2.80	0						
2006-07	Newmarket	OPJHL	19											
	Georgetown	OPJHL	3											
2007-08	Lake Sup. State	CCHA	21	6	10	3	3.00	0						
2008-09	Lake Sup. State	CCHA	25	7	10	6	2.66	1						
2009-10	Lake Sup. State	CCHA	35	13	15	5	2.80	2						
2010-11	Lake Sup. State	CCHA	8	1	5	1	4.30	0						
2011-12	Allen	CHL	4	3	1	0	2.50	0						
	Missouri	CHL	5	2	2	0	3.03	0						
	Bloomington	CHL	19	5	8	1	3.69	0						
	PRO TOTALS		28	10	11	1	3.35	0						




Photo by Sam Iannamico

BILL LEROY VIDEO COACH

Bill LeRoy returns to the Griffins for his 17th season as the team's video coach. He is responsible for tracking on-ice systems and data during games for the two-time Calder Cup champions.

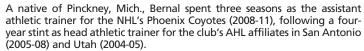
Prior to joining the organization in 2001, LeRoy worked 18 seasons as video coach for the IHL's Kalamazoo Wings, where he compiled statistics for future NHL coaches Ken Hitchcock, Claude Noel and Jim Playfair. He had the opportunity to work with another NHL coach in-the-making, the Red Wings' Jeff Blashill, from 2012-15 on the Griffins' coaching staff.



LeRoy resides in Kalamazoo with his daughter, Becca, a student at Michigan State University. His son, Tyler, was a long-time Griffins locker room attendant and now studies at Lake Superior State University.

JOHN BERNAL ATHLETIC TRAINER

John Bernal embarks on his eighth season as the Griffins' athletic trainer and his 18th in hockey, having helped Grand Rapids to Calder Cups in both 2013 and 2017. He also represented the organization as a trainer during the 2015 and 2018 AHL All-Star Classics.





Bernal, who earned a sports medicine degree from Central Michigan University in 1999 and a master's from Arizona State University in 2001, was also the athletic trainer for the ECHL's Texas Wildcatters (2003-04) and Lake Superior State University's Division I hockey team (2001-03).

John and his wife, Susan, make their home in Caledonia with their children, Madison and Jackson.

ANTHONY POLAZZO ASSISTANT ATHLETIC TRAINER

An athletic trainer for Metro Health assigned to the Griffins, **Anthony Polazzo** begins his first full season with the club after having served several years as a volunteer on game nights.

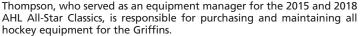
In his expanded role, Polazzo will cover all home games and practices, as well as the team's joint training camps with the Detroit Red Wings in Traverse City.



Polazzo obtained his bachelor's degree in athletic training from Northern Michigan University in 2011 and his master's from Grand Valley State University in 2014. Employed by Metro Health as the athletic trainer at Grand Rapids Christian High School from 2015-18, he also teaches courses in the movement science department at GVSU.

BRAD THOMPSON EQUIPMENT MANAGER

A mainstay in Grand Rapids' locker room since the 1997-98 campaign, **Brad Thompson** begins his 18th season as the Griffins' equipment manager. He spent four seasons as the team's equipment assistant before earning his promotion in 2001.





In recent years, Thompson has had the honor of equipping three championship teams, most notably the Griffins' Calder Cup squads in both 2013 and 2017. He also worked with the Detroit Red Wings' staff during that team's run to the 2008 Stanley Cup, and he assisted the Red Wings during their return to the finals in 2009 as well as their three subsequent playoff runs (2010-12).

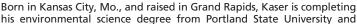
A Grand Rapids native who can be found playing at rinks and softball diamonds throughout the area, he attended Wyoming Park High School and Grand Rapids Community College. He recently became an ordained minister and earned his certification as an ASA Softball umpire.

Thompson, the Griffins' 2007 Employee of the Year, resides in Grand Rapids with his wife, Karrie.

CHARLIE KASER ASSISTANT EQUIPMENT MANAGER

Having grown up around the Griffins organization, **Charlie Kaser** begins his first season as the team's assistant equipment manager.

The son of Griffins vice president of community relations and broadcasting Bob Kaser, Charlie has nearly eight years of experience assisting the Griffins' equipment staff on game days, having served as a stick boy since 2010.



will graduate in 2019. He competed on the Vikings' ACHA D2 hockey team for two seasons from 2013-15 and was employed in the golf industry in the Portland area prior to joining the Griffins full time.



MARCUS KINNEY STRENGTH AND CONDITIONING COORDINATOR

Marcus Kinney begins his sixth season as strength and conditioning coordinator for Griffins, having helped the team earn the 2017 Calder Cup along with playoff appearances during each year of his tenure.

A U.S. Army veteran, Kinney received a bachelor's degree in sports medicine and athletic training from Wilmington College in 1996 and obtained his master's degree in athletic coaching education from West Virginia University in 1997.



Kinney, who has been a Certified Strength and Conditioning Specialist through the National Strength and Conditioning Association for more than 18 years, has experience in strength and conditioning coaching with the U.S. Naval Academy (1998-2000), Kansas State University (2000-2004), WVU (2004-2007) and the University of Tulsa (2007-2008). He also serves as Barwis Methods' Grand Rapids director of operations and head strength coach.

Kinney and his wife, Dawn, have six children: Tyler, Cameron, Isaiah, Brennan, Elijah and Lindsey.



GRIFFINS FRONT OFFICE STAFF



Jessica Albert-Huynh Graphic Designer



Amanda Aldrich Season Ticket Services Coordinator



Samantha Bell Public Relations Intern



Allie Benner Digital Marketing Assistant



Jessica Bishop Season Ticket Sales Development Manager



Jared Brown General Manager Griff's IceHouse West



Zach Buck Ticket Operations Manager



Laney Byler Public Relations Intern



Julia Cardon Game Presentation Intern



Sydney Cebalt Social Media Intern



Randy Cleves Senior Director of Public Relations



Phil Cronin
Director of Game
Presentation



Beth Decker Accounting Assistant



Chad Erwin Director of Ticket Operations



Garrett Gormley Photography Intern



Adam Grumbir Corporate Sales Account Manager



Kyle Guppy Operations Manager Griff's Icehouse West



Abbey Haji-Sheikh Corporate Sales Fulfillment Coordinator



Mike Hatkowski General Manager Griff's Georgetown



John Hoffa Director of Group Sales



GRIFFINS FRONT OFFICE STAFF



Mitchell Hoffman Corporate Sales Intern



Paige Horvath Inside Sales Intern



Deb Huyser Administrative Assistant—Griff's Ice House at Belknap Park



Sam lannamico Graphic Designer/ Photographer




Bonnie Kapushinski Social Media Intern



Chris Malkiewicz
Digital Media
Production
Coordinator



Terry Marshall Facility Manager Griff's IceHouse at Belknap Park



Matt Martinelli Assistant Facilities Manager—Griff's Ice House at Belknap Park



Hannah Nihem Corporate Sales Intern



Ashley Oostindie Director of Digital Marketing



Kelly Pawlak
Executive Assistant



Jason Pearson Public Relations Manager



Peter Piatek Assistant Facilities Manager—Griff's Ice House at Belknap Park



Lynn Rabaut
Executive
Director—Griffins
Youth Foundation



Bre'onna Raymo Group Sales Account Executive



Scott Redman Program Director Griff's IceHouse West



Steve Ritsema Corporate Sales Account Manager



Travis Roper Corporate Sales Account Manager



Jeff Schmidt Operations Manager—Griff's Georgetown



Andrea Steenwyk
Group Sales
Account
Executive



GRIFFINS FRONT OFFICE STAFF



Amanda Trojniak Inside Sales Intern



Peter Van Dame Season Ticket Business Dev. Manager



Benjamin Van Til Corporate Sales Intern



Lisa Vedder Director of Accounting and Tax



Seth Walters Public Relations Intern



Brittney Whitefield Digital Media Production Intern




Joe Yancho Group Sales Account Executive



45 COLIN CAMPBELL

Right Wing

Height: 6'1" Weight: 200 Shoots: Right Born: 4/17/91 in Toronto, Ontario



Sixth season as a Griffin...Fifth year pro...Signed to a two-year entry-level contract by Detroit, 3/16/14...Signed to an amateur tryout, 3/17/14...Assigned by Detroit, 10/2/14... Assigned by Detroit, 10/4/15...Signed to a one-year contract, 7/29/16...Re-signed to a two-year contract, 8/24/17.

Career Highlights: 2017 Calder Cup champion with Grand Rapids...In 2017-18, set career highs in points (35), assists (25) and games played (72) and tied a career mark in goals (10)...Tallied two career hat tricks, 12/26/15 at LE and 4/14/18 vs. CLE... Led Lake Superior State in goals with 14 as a senior in 2013-14...Made his pro debut with Grand Rapids, 3/21/14 at IA.

2017-18: Set new career highs in points (10-25—35), assists (25) and games played (72) with the Griffins...Tied a career high with 10 goals...Placed among the team's leaders in plus/minus rating (+10, 5th), PIM (56, 5th), assists (6th), points (7th) and goals (8th)... Skated in four Calder Cup Playoff games and recorded a plus-two rating and two PIM...Matched a career high with three points (1-2—3) in the season opener, 10/6/17 vs. MB...Combined to post six points (1-5—6) in the season's first three games...Played in his 200th game as a Griffin, 11/18/17 at RFD... Tallied five points (3-2—5) in the season's last two contests, including banking his second career hat trick in the finale, 4/14/18 vs. CLE. 2016-17: Appeared in 57 games with Grand Rapids and established career highs in points (9-11—20) and assists (11)...Ranked eighth on the team with 127 shots...Logged 35 PIM, including three fights...Showed four assists and 15 PIM in 17 postseason games, helping Grand Rapids win the Calder Cup...Recorded a career-high four-game point streak, 11/9/16-11/16/16...Had a three-game assist streak, 11/9/16-11/12/16...Scored a season-high two goals, 11/16/16 vs. TEX. 2015-16: Skated in 70 games with the Griffins and accumulated 18 points (10-8—18)...Ranked eighth on the team with a plus-12 rating...Tied for the team lead with two shorthanded goals...Scored his first goal in the second game of the season, 10/10/15 at SD...Tallied his first career hat trick, 12/26/15 at LE...Played in nine Calder Cup Playoff games and tallied two points (1-1-2)...Scored his first career postseason goal in Game 3 of the Central Division Semifinals, 4/26/16 vs. MIL. 2014-15: Recorded five points (2-3—5) in 44 games during his first full season with the Griffins...Earned his first point of the season with an assist, 11/12/14 vs. LE...Made his AHL postseason debut, 5/14/15 at RFD...Notched his first playoff point behind an assist, 5/17/15 at RFD. 2013-14: Ranked second in scoring on the Lake Superior State Lakers with 29 points (14-15—29) and led the team in shots (150), goals (14) and game-winning goals (3)... Enjoyed a three-point performance (1-2—3), 11/22/13 at Bemidji State...Scored two goals and two assists along a four-game point streak, 11/29/13-12/7/13...Logged his second three-point game (1-2—3), 1/24/14 at BG...Joined the Griffins on an amateur tryout and skated in 13 regular season games...Made his AHL debut, 3/21/14 at IA...Notched his first AHL point with a goal, 3/29/14 vs. RFD...Made three playoff appearances for Grand Rapids, registering one shot on goal and a plus-one rating. 2012-13: Missed 30 games while recovering from off-season surgery...Totaled three points (0-3—3) and four PIM in nine contests for Lake Superior State...Recorded an assist during his first game back, 2/15/13 vs. Alaska. 2011-12: Finished third on the team with 25 points (9-16—25) in 37 games during the regular season... Led LSSU and tied for seventh in the Central Collegiate Hockey Association with 10 power play points (2-8—10)... Recorded seven multiple-point games, including a two-goal game against Michigan State, 10/15/11...Compiled four points (1-3-4) during a series split at home versus Miami, 1/13/12-1/14/12...Scored a goal in both games during the Lakers' second-round playoff series at Western Michigan, 3/9/12-3/10/12. 2010-11: Appeared in 37 of 39 games as a freshman for LSSU...Earned his first collegiate point with a goal during a 5-4 victory over Colgate, 10/23/10... Contributed three points (1-2-3) during the Central Collegiate Hockey Association Playoffs, including a goal during the Lakers' 4-2 season-ending loss at Notre Dame, 3/13/11. 2009-10: Tied for ninth in OJHL scoring after totaling 76 points (32-44—76) in 46 games with Vaughan...Recorded five points (3-2—5) in five playoff games... Voted Team East's player of the game during Game 1 of the Canadian Junior Hockey Prospects Games held in Manitoba in December...Ranked 157th on the 2010 NHL Scouting List and received the OJHL Top Prospects Award. 2008-09: Recorded 66 points (24-42—66) and 39 PIM in 47 games with Vaughan, placing fourth on the club in points, fifth in assists and fourth in goals...Paced the club with seven postseason goals and ranked third in scoring with nine points in nine games.

Personal: Lives in Toronto, Ontario...Earned a business degree from Lake Superior State University...Has one brother...Best friend in hockey is Ryan Sproul...Greatest hockey memory is winning the 2017 Calder Cup with Grand Rapids...Started playing hockey at the age of three...First position was as a forward...Hockey nickname is Soupy...Hockey idol as a youth was Eric Lindros...Greatest influence on his hockey career has been his mom and dad...First job was being a paper boy...Supports breast cancer foundations and the humane society...Most exciting place he's visited is Alaska...An interesting fact about him is he's a foodie...If he could trade places for a day with another occupation, he would be a pro golfer...Also played rugby, baseball, golf and football growing up... Entrepreneurial interests include real estate...Once met the prime minister of Canada...Favorite food is peanut butter...Favorite music artist is Drake...Favorite movie is Wolf of Wall Street...Favorite television show is Ozark... Enjoys vacationing in the Caribbean...Roots for the Toronto Blue Jays and Toronto Raptors...Favorite sport to watch is football...Enjoys golf.



AHL CAREER HIGHS

Games Played: 72, 2017-18 Goals: 10, twice (MR: 2017-18)

Assists: 25, 2017-18 Points: 35, 2017-18 PIM: 58, 2015-16

Assist Streak: 3, three times (MR: 3/25/18-3/30/18) Point Streak: 4, 11/9/16-11/16/16

Goals, Game: 3, twice (MR: 4/14/18 GR vs. CLE) Assists, Game: 2, six times (MR: 4/12/18 GR at SA) Points, Game: 3, three times (MR: 4/14/18 GR vs. CLE)

Goal Streak: 2, three times (MR: 11/12/16-11/16/16) PIM, Game: 17, 12/15/17 vs. CHI

FIRSTS

AHL Game: 3/21/14 GR at IA AHL Goal: 3/29/14 GR vs. RFD (Jason LaBarbera) AHL Point: 3/29/14 GR vs. RFD (goal)

				Regul	ar Se	ason			Playoffs				
Season	Team	League	GP	Ğ	Α	PTS	PIM	GP	G	Á	PTS	PIM	
2006-07	Toronto	GTMMHL	42	9	12	21	38						
2007-08	Pickering	OPJHL	1	0	0	0	2						
2008-09	Vaughan	OJHL	47	24	42	66	39	9	7	2	9	0	
2009-10	Vaughan	OJHL	46	32	44	76	55	5	3	2	5	6	
2010-11	Lake Superior	CCHA	37	4	3	7	12						
2011-12	Lake Superior	CCHA	37	9	16	25	22						
2012-13	Lake Superior	CCHA	9	0	3	3	4						
2013-14	Lake Superior	WCHA	36	14	15	29	26						
	Grand Rapids	AHL	13	1	0	1	5	3	0	0	0	2	
2014-15	Grand Rapids	AHL	44	2	3	5	29	7	0	1	1	2	
2015-16	Grand Rapids	AHL	70	10	8	18	58	9	1	1	2	7	
2016-17	Grand Rapids	AHL	57	9	11	20	35	17	0	4	4	15	
2017-18	Grand Rapids	AHL	72	10	25	35	56	4	0	0	0	2	
	GRIFFINS/AHL/P	RO TOTALS	256	32	47	79	183	40	1	6	7	28	



Photo by Sam Iannamico

19 CARTER CAMPER

Center

Height: 5'9" Weight: 175 Shoots: Right Born: 7/6/88 in Rocky River, Ohio



First season as a Griffin...Eighth year pro...Signed as a free agent by Boston, 4/7/11... Traded to Columbus by Boston in exchange for Blake Parlett, 2/7/14...Signed as a free agent by Ottawa, 7/2/14...Signed as a free agent by Washington, 7/1/15...Signed as a free agent by New Jersey, 7/1/16...Signed as a free agent by Cleveland, 7/10/17...Traded by Cleveland to Tucson in exchange for future considerations, 2/26/18...Acquired from Tucson, 6/25/18.

Career Highlights: Scored a career-high 61 points in 68 games in 2017-18...Led Hershey in postseason scoring while leading the club to the 2016 Calder Cup Finals...Tallied one goal in three career NHL games with Boston during the 2011-12 season...Selected to the 2012 AHL All-Star Game...Two-time All-CCHA First Team selection at Miami University... One of 10 finalists for the Hobey Baker Award during his senior season at Miami.

2017-18: Posted career highs with 61 points (16-45—61) and 45 assists in 68 games between the Cleveland Monsters and Tucson Roadrunners...Ranked among the AHL's leaders in points (T11th), assists (T5th) and power play assists (19, T6th)...Logged 42 points (13-29—42) and 10 PIM in 53 appearances with Cleveland before being traded on Feb. 26...Concluded the season as Cleveland's leader in both points and assists while tying for third in goals and tying for first in power play goals (6)...Tallied 19 points (3-16—19), a plus-six rating and four PIM in 15 regular season contests with Tucson...Led the Roadrunners with seven assists and tied for the team lead with eight points while skating in all nine Calder Cup Playoff games...Tallied a career-high five assists and five points in his first game with Tucson, 3/2/18 at CLE...Became the first player in Tucson history to register five points in a single game. 2016-17: Appeared in 47 games with the Albany Devils and recorded 35 points (6-29—35) and 18 PIM... Ranked among the team's leaders in points (4th), assists (2nd) and points per game (0.74, 5th)...Tied for 17th in the AHL with 18 power play assists...Tallied two goals - the second-most on the team - in four Calder Cup Playoff games...Logged a season-high three points on two occasions, 12/30/16 vs. TOR and 4/14/17 at RCH. 2015-16: Totaled 34 points (9-25—34), a plus-three rating and 16 PIM in 64 games with the Hershey Bears...Placed among the team's leaders in points (T6th) and assists (T4th)...Paced the Bears in postseason scoring with 17 points (6-11– 17) in 21 games as Hershey advanced to the Calder Cup Finals...Placed second on the team in playoff assists and tied for second in goals...Recorded a nine-game playoff point streak, during which he accumulated 13 points (6-7—13), 5/6/16-5/25/16. **2014-15:** Skated in a career-high 75 games with the Binghamton Senators and posted 52 points (15-37—52), a plus-four rating and 16 PIM...Ranked fourth on the team in points, sixth in goals, tied for second in assists and fifth in plus-minus...Tied for 17th in the AHL in assists...Tied a career high with a nine-game point streak, 3/1/15-3/21/15...Notched a season-high four points with a goal and three assists, 3/15/15 at ADK. 2013-14: Totaled 51 points (12-39—51) and 24 PIM in 60 games between the Providence Bruins and Springfield Falcons...Tied for 16th in the AHL in assists and tied for 13th in power play assists with 22...Began the campaign with Providence and provided 31 points (8-23-31) and 16 PIM in 41 appearances before tallying 20 points (4-16-20) and eight PIM in 19 games with Springfield...Tied a team-high with five points (1-4—5) in five Calder Cup Playoff games with the Falcons...Recorded four-straight multi-point games, 11/8/13-11/15/13...Tallied a season-high seven-game point streak, 12/20/13-1/3/14. 2012-13: Recorded 47 points (10-37—47), a plus-two rating and six PIM in 57 games with Providence...Led the team with 18 power play assists while also ranking among the team's leaders in points (2nd), assists (2nd), power play goals (6, 4th) and game-winning goals (3, T3rd)...Tied for 11th in the AHL in assists and tied for 10th in power play assists...In his Calder Cup Playoff debut, led the team with eight goals and a plussix rating while placing second in points (8-5—13) in 12 games...Posted a career-high nine-game assist and point streak, 1/25/13-2/15/13...Banked a hat trick in Game 4 of the Eastern Conference Quarterfinals, 5/5/13 at HER... Logged an eight-game playoff point streak, 4/28/13-5/17/13. 2011-12: In his first full professional season, scored 48 points (18-30—48) and added 18 PIM in 69 games with Providence...Made his NHL debut with Boston and tallied one goal in three appearances...Selected to the AHL All-Star Game...Led Providence with 48 points, 30 assists, 177 shots and six game-winning goals, while also ranking as one of the team's leaders with 10 power play assists (2nd), seven power play goals (T2nd) and 18 goals (3rd)...Ranked among the AHL's rookie skater leaders in points (10th), goals (13th), assists (T10th), power play goals (T8th), power play assists (T19th), shots (T6th) and game-winning goals (T2nd)...Six game-winning goals tied for ninth among all league skaters...Banked his first career hat trick, 2/19/12 vs. CT...Logged 6:21 of ice time in his NHL debut, 2/22/12 at STL...Scored his first NHL goal, which was also his first point, 2/25/12 at OTT. 2010-11: In his final college season at Miami (Ohio), tallied a career-high 57 points (19-38—57) and 27 PIM while playing in all 39 games...Co-captain...Scored at least 40 points in all four seasons on campus...One of 10 finalists for the Hobey Baker Award after finishing fourth in the nation in points...Named an All-CCHA First Team selection...Named to the NCAA West All-America Second Team...Lowe's Senior CLASS Award finalist...Named the CCHA Scholar Athlete of the Year, the first RedHawk to receive the distinction...Made his professional debut with the Providence Bruins after his college campaign concluded and tallied two points (1-1—2) and two PIM in three games...Made his AHL debut, 4/8/11 vs. POR...Scored his first AHL point on an assist, 4/9/11 at SPR...His first AHL goal was the game-winner, 4/10/11 vs. MCH. 2009-10: Ranked third on Miami with 43 points (15-28—43) while playing in all 44 games...All-CCHA Honorable Mention. 2008-09: Posted 42 points (20-22—42) in 40 games with Miami...Led the team in points and goals...One of three finalists for CCHA Player of the Year

honors...Named an All-CCHA First Team selection...Named to the NCAA West All-America Second Team...Led the CCHA with 16 goals in conference-only games...Miami finished runner-up in the NCAA Championship game. **2007-08:** In his freshman campaign at Miami, scored 41 points (15-26—41) in 33 games...Unanimous selection to the CCHA's All-Rookie Team...NCAA's top rookie in points per game average. **2006-07:** Scored 71 points (23-48—71) in 56 games with the USHL's Lincoln Stars...Named to the USHL Second All-Star Team after ranking as one of the league leaders in points (T3rd), goals (T16th) and assists (2nd)...Tallied two points (1-1—2) in four playoff games. **2005-06:** Named to the NAHL First All-Star Team while scoring 82 points (31-51—82) in 57 games with the Cleveland Barons...Placed second in the NAHL in points, tied for 11th in goals and third in assists. **2004-05:** In his first season with the NAHL's Cleveland Barons, scored 37 points (14-23—37) in 54 games...Ranked fifth on the team in both points and goals and fourth in assists.

Personal: Makes his off-season home in Hudson, Ohio...Married his wife, Erika, in 2012...Has two children, Brayden and Wyatt...Has one dog named Dexter...Earned a psychology degree from Miami University...Has two brothers and both played Division I college hockey...Greatest hockey memories are his first NHL call up and first NHL goal...Was a part of league championship teams at Miami...Started playing hockey at the age of three as a forward...Hockey nicknames are Camps and Campy...Hockey idol as a youth was Martin St. Louis...Chose his jersey number because it looks good...Greatest influence on his hockey career has been his family because they are driven and determined with anything they do...Plans to become a coach after his playing career ends...First job was doing yard work...Greatest personal obstacle he's overcome is his height...His proudest achievements are earning his first NHL contract and continuing to play pro hockey...Favorite charities are those that support children or dogs...Most exciting place he's ever visited is Turks and Caicos...An interesting fact about him is he's getting really good at packing UHauls for his family...If he could trade places for a day with another occupation, he would be a pro golfer...Also played baseball, golf and basketball growing up...Most famous non-hockey person he's met is Chad Ochocinco...Favorite quote is "enjoy the journey"...Favorite foods are steak and pizza...Favorite music artists are Kenny Chesney, Dave Matthew Band and OAR...Favorite movie is Dumb & Dumber...Favorite television show is Everybody Loves Raymond...Enjoys vacationing in Hilton Head Island...Favorite sports teams are anything Cleveland...Least favorite sports teams are the Pittsburgh Steelers or Boston Red Sox...Favorite sport to watch other than hockey is football...Enjoys baseball, golf and wine.

AHL CAREER HIGHS

Games Played: 75, 2014-15

Goals: 18, 2011-12 Assists: 45, 2017-18 Points: 61, 2017-18

PIM: 24, 2013-14

Goal Streak: 3. 11/12/11-11/18/11

Assist Streak: 9, 1/25/13-2/15/13

Point Streak: 9, twice (MR: 3/1/15-3/21/15) Goals, Game: 3, 2/19/12 PRO vs. CT Assists, Game: 5, 3/2/18 TUC at CLE

Points, Game: 5, 3/2/18 TUC at CLE

PIM, Game: 4, twice (MR: 12/27/14 BNG at HER)

FIRSTS

AHL Game: 4/8/11 PRO vs. POR

AHL Point: 4/9/11 PRO at SPR (assist)
AHL Goal: 4/10/11 PRO vs. MCH (Jeff Zatkoff)


NHL Game: 2/22/12 BOS at STL NHL Point: 2/25/12 BOS at OTT (goal) NHL Goal: 2/25/12 BOS at OTT (Alex Auld)

				Regu	ılar Se	ason				1 1 2		
Season	Team	League	GP	Ğ	Α	PTS	PIM	GP	G	À	PTS	PIM
2004-05	Cleveland	NAHL	54	14	23	37	12					
2005-06	Cleveland	NAHL	57	31	51	82	26					
2006-07	Lincoln	USHL	56	23	48	71	40	4	1	1	2	2
2007-08	Miami (Ohio)	CCHA	33	15	26	41	20					
2008-09	Miami (Ohio)	CCHA	40	20	22	42	24					
2009-10	Miami (Ohio)	CCHA	44	15	28	43	14					
2010-11	Miami (Ohio)	CCHA	39	19	38	57	27					
	Providence	AHL	3	1	1	2	2					
2011-12	Providence	AHL	69	18	30	48	18					
	Boston	NHL	3	1	0	1	0					
2012-13	Providence	AHL	57	10	37	47	6	12	8	5	13	0
2013-14	Providence	AHL	41	8	23	31	16					
	Springfield	AHL	19	4	16	20	8	5	1	4	5	0
2014-15	Binghamton	AHL	75	15	37	52	16					
2015-16	Hershey	AHL	64	9	25	34	16	21	6	11	17	2
2016-17	Albany	AHL	47	6	29	35	18	4	2	0	2	2
2017-18	Cleveland	AHL	53	13	29	42	10					
	Tucson	AHL	15	3	16	19	4	9	1_	7	8	6
	NHL TOTALS		3	1	0	1	0					
	AHL TOTALS		443	87	243	330	114	51	18	27	45	10
	PRO TOTALS		446	88	243	331	114	51	18	27	45	10

27 JAKE CHELIOS

Defenseman

Height: 6'2" Weight: 200 Shoots: Left Born: 3/8/91 in Chicago, Ill.



First season as a Griffin...Fifth year pro...Signed as a free agent by Carolina, 4/22/16... Signed to a one-year contract by Detroit, 7/1/18...Assigned by Detroit, 9/29/18.

Career Highlights: Picked up a career-high 32 points in 76 games with Charlotte in 2016-17...Named an All-Big Ten Honorable Mention in 2013-14 after leading Michigan State's defensemen in scoring with 21 points.

2017-18: Recorded 14 points (4-10—14) and 41 PIM with Charlotte while being limited to 41 games due to injury...Ranked fifth among team defensemen in points and assists while tying for third in goals...Played in his 200th career AHL game, 10/21/17 at TOR. **2016-17:** Registered career highs in points (4-28—32), assists (28), PIM (54) and games played (76) with Charlotte...Only Charlotte skater to play in all 76 contests...Paced all

team blueliners in points, assists and PIM, while ranking second with a plus-eight rating and tying for third in goals...Placed among the league's defensemen leaders in assists (T16th) and games played (T1st)...Made his Calder Cup Playoff debut, chipping in one assist, a plus-four rating and six PIM in five appearances...Tied a career high with three assists, 12/13/16 vs. MB...Recorded a career-high five-game assist and point streak, 4/4/17-4/12/17. 2015-16: Scored a career-high seven goals as part of a 31-point season (7-24—31) in 73 games with Charlotte...Tied for 17th among league defensemen with 13 power play assists...Placed second among team defensemen in points, assists and power play assists, and tied for second in goals...Posted a career-high three assists in his first game of the season, 10/16/15 at MIL. 2014-15: In his first full professional season, contributed 15 points (1-14—15) and 32 PIM in 41 games with the Chicago Wolves...Also made eight appearances with the ECHL's Kalamazoo Wings and showed three points (1-2-3) and two PIM...Recorded his first multi-point game as a pro with two assists, 11/1/14 vs. MIL...Scored his first AHL goal, 1/2/15 vs. HAM...Made his professional postseason debut by appearing in four Kelly Cup Playoff games with Kalamazoo and producing two points (1-1—2) and two PIM. 2013-14: In his senior season at Michigan State, appeared in all 36 games and scored a career-best 21 points (2-19-21)...Led all team defensemen in scoring and was voted the winner of the Spartans' Most Outstanding Defensive Player Award... Finished third among Big Ten defensemen in scoring and was an All-Big Ten Honorable Mention...Ranked ninth in the conference in blocked shots with 59...Made his professional debut after his college career ended...Appeared in seven games with the ECHL's Toledo Walleye and registered two points (1-1-2) and two PIM...Skated in four games with the Chicago Wolves and had one assist and four PIM...Made his professional debut with the Walleye, 3/22/14 vs. GWT...Made his AHL debut, 4/11/14 at IA...His first AHL point came on an assist to the game-winning goal, 4/18/14 at RFD. 2012-13: Appeared in 42 games as a junior and ranked third among Michigan State's defensemen in scoring with 10 points (5-5-10)...Led the team with 79 PIM. 2011-12: Contributed nine points (2-7—9) and 44 PIM in 39 games as a sophomore with Michigan State...Ranked second on the team in PIM...Also saw time at forward. 2010-11: Tallied 14 points (8-6—14) and 34 PIM as a freshman with Michigan State and was the team's top-scoring first-year player...CCHA All-Rookie Team Honorable Mention...Ranked second among the team's defensemen in scoring...Also saw time at forward. 2009-10: Appeared in 34 games with the USHL's Chicago Steel and recorded 34 points (12-22—34) and 45 PIM in 52 games as a forward...Ranked fifth on the team in both scoring and assists, and sixth in goals.

Personal: His father, Chris Chelios, played in 1,651 NHL games during a 26-year career from 1983-2010, totaled 948 points, won three Stanley Cups and was inducted into the Hockey Hall of Fame in 2013...Born in Chicago but lists Detroit as his hometown and spends his off seasons there...Has a French bulldog named Bruno...Earned a communication degree from Michigan State University...Has three siblings...His two sisters played lacrosse together at Northwestern and his older brother and him played hockey together at Michigan State...Best friend in hockey is Jordan Binnington...Greatest hockey memory is playing an outdoor game at The Big House...Was a part of three national championship teams with Little Caesars Hockey Club... Started playing hockey at the age of five... First position was as a left wing...Hockey nicknames are Soul and Cheli...Hockey idol as a youth was Gary Suter... Chose his jersey number because it was given to him a few years ago and he stuck with it...Greatest influence on his hockey career has been his parents because of their support...Plans to be involved in real estate after his playing career...First job was working as an ice cream distributor...Proudest achievement was earning his college degree...Favorite charity is UNICEF...Most exciting place he's visited is Thailand...An interesting fact about him is he played varsity tennis in high school...If he could trade places for a day with another occupation, he would be in the NBA...Also played baseball, lacrosse, tennis and basketball growing up...Most famous non-hockey person he's met is Kevin Dillon...Favorite foods are pizza and asparagus...Favorite music artist is Kid Rock...Favorite movie is Scarface...Favorite TV show is The Office...Favorite book is The Hunger Games...Enjoys vacationing in Thailand... Roots for the Michigan State Spartans...Least favorite teams are the Michigan Wolverines and Notre Dame Fighting Irish...Favorite sport to watch is football...Enjoys backgammon, baseball and movies.



AHL CAREER HIGHS

Games Played: 76, 2016-17 Goals: 7, 2015-16 Assists: 28, 2016-17 Points: 32, 2016-17

PIM: 54, 2016-17 Goal Streak: N/A

Assist Streak: 5, 4/4/17-4/12/17 Point Streak: 5, 4/4/17-4/12/17

Goals, Game: 1, 16 times (MR: 2/17/18 CHA vs. SYR) Assists, Game: 3, twice (MR: 12/13/16 CHA vs. MB)

Points, Game: 3, twice (MR: 12/13/16 CHA vs. MB) PIM, Game: 5, five times (MR: 12/17/17 CHA vs. LAV)

FIRSTS

AHL Game: 4/11/14 CHI at IA AHL Point: 4/18/14 CHI at RFD (assist) AHL Goal: 1/2/15 CHI vs. HAM (Mike Condon)

				Regul	lar Se	ason						
Season	Team	League	GP	Ğ	Α	PTS	PIM	GP	G	Ă	PTS	PIM
2009-10	Chicago	USHL	52	12	22	34	45					
2010-11	Michigan State	CCHA	37	8	6	14	34					
2011-12	Michigan State	CCHA	39	2	7	9	44					
2012-13	Michigan State	CCHA	42	5	5	10	79					
2013-14	Michigan State	Big 10	36	2	19	21	38					
	Toledo	ECHL	7	1	1	2	2					
	Chicago	AHL	4	0	1	1	4					
2014-15	Chicago	AHL	41	1	14	15	32					
	Kalamazoo	ECHL	8	1	2	3	2	4	1	1	2	2
2015-16	Charlotte	AHL	73	7	24	31	44					
2016-17	Charlotte	AHL	76	4	28	32	54	5	0	1	1	6
2017-18	Charlotte	AHL	41	4	10	14	41					
	AHL TOTALS		235	16	77	93	175	5	0	1	1	6
	PRO TOTALS		250	18	80	98	179	9	1	2	3	8

44 DENNIS CHOLOWSKI

Defenseman (chuh-LAH-skee)

Height: 6'1" **Weight:** 195 **Shoots:** Left **Born:** 2/15/98 in Langley, British Columbia **Drafted:** Detroit's 1st choice, 20th overall, in 2016 NHL Entry Draft



Third season as a Griffin...First year pro...Signed to a three-year entry-level contract by Detroit, 4/5/17...Signed to an amateur tryout, 4/7/17...Reassigned by Detroit from Portland (WHL), 4/17/18.

Career Highlights: Ranked eighth among WHL defensemen in scoring with 66 points in 2017-18...Made his Calder Cup Playoff debut in Game 3 of the Central Division Semifinals, 4/25/18 vs. MB...Made his professional debut with the Griffins, 4/15/17 at MIL...Named to the BCHL Second All-Star Team in 2015-16 after leading all team defensemen in scoring and tying for fifth among league blueliners...Won a gold medal with Canada West at the World Junior A Challenge in 2015-16.

2017-18: Split his first WHL campaign between the Prince George Cougars and Portland Winterhawks and combined for 66 points (14-52—66), a plus-29 rating and 32 PIM in

69 games...Posted 39 points (13-26—39), a plus-nine rating and 14 PIM in 37 games with Prince George before concluding the season with Portland and compiling 27 points (1-26—27), a plus-20 rating and 18 PIM in 32 appearances...Ranked among the WHL's top defensemen in points (8th), goals (T6th), assists (8th), plus-minus rating (T12th), shots (180, 12th) and power play points (32, T3rd)...Skated in all 12 of Portland's postseason contests and led the club with five goals while placing sixth overall in points with seven (5-2—7)...Recorded an eight-game assist and point streak, 1/13/18-1/27/18, and also tallied three other six-game point streaks...Made his Calder Cup Playoff debut with the Griffins in Game 3 of the Central Division Semifinals, 4/25/18 vs. MB. 2016-17: Totaled 12 points (1-11—12) and 14 PIM in 36 games as a freshman at St. Cloud State University...Ranked fourth in points among 1998-born defensemen...Tied for fourth on the team with 33 blocked shots...Debuted professionally with the Griffins in the regular season finale, 4/15/17 at MIL. 2015-16: Scored 40 points (12-28—40) and added 16 PIM in 50 games during his final season with Chilliwack...Named to the BCHL Second All-Star Team after leading all team defensemen in scoring and tying for fifth among league blueliners...Also ranked among the BCHL's top defensemen in goals (4th) and assists (T12th)...Paced all league defensemen in points (4-11—15) and assists (11) in 20 postseason games as Chilliwack lost in six games in the championship round...Captured a gold medal with Canada West at the World Junior A Challenge, notching two assists in four games. 2014-15: Tallied 27 points (4-23—27) and four PIM in 55 games with the Chilliwack Chiefs...Led team defensemen with four goals while ranking second in points and assists...Tied for 16th among BCHL defensemen in power play assists with 11.

AHL CAREER HIGHS

Games Played: 1, 2016-17
Goals: N/A
Assists: N/A
Assists: N/A
Points Streak: N/A
Points: N/A
Points: N/A
Points: N/A
Points N/A
Points, Game: N/A
Points, Game: N/A
Goal Streak: N/A
PIM, Game: N/A

FIRSTS

AHL Game: 4/15/17 GR at MIL AHL Goal: N/A

AHL Point: N/A

				Regul	ar Se	ason				Playo	offs	
Season	Team	League	GP	Ğ	Α	PTS	PIM	GP	G	À	PTS	PIM
2014-15	Chilliwack	BCHL	55	4	23	27	4	12	0	7	7	0
2015-16	Chilliwack	BCHL	50	12	28	40	16	20	4	11	15	4
2016-17	St. Cloud State	NCHC	36	1	11	12	14					
	Grand Rapids	AHL	1	0	0	0	0					
2017-18	Prince George	WHL	37	13	26	39	14					
	Portland	WHL	32	1	26	27	18	12	5	2	7	6
	Grand Rapids	AHL						1	0	0	0	0
	GRIFFINS/AHL/P	RO TOTALS	1	0	0	0	0	1	0	0	0	0

17 MARCUS CRAWFORD

Defenseman

Height: 5'11" Weight: 196 Shoots: Right Born: 3/21/97 in Ajax, Ontario



First season as a Griffin...First year pro...Signed to an amateur tryout and to a two-year contract, 4/3/18.

Career Highlights: Posted career highs in points (53), goals (13), assists (40), PIM (53) and games played (68) during his final junior campaign with Saginaw in 2017-18.

2017-18: In his final season with the OHL's Saginaw Spirit, established career highs in points (13-40—53), goals (13), assists (40), PIM (53) and games played (68)...Paced the Spirit with 40 assists, 228 shots and 15 power play assists, tied for first with seven power play goals and ranked second with 53 points...Placed among the OHL's top defensemen in points (6th), goals (T7th), assists (7th), shots (3rd), power play goals (T4th) and game-winning goals (5, 2nd)...Totaled 13 multi-point outings...Showed 10 PIM in four

postseason games...Joined the Griffins on an amateur tryout on April 3 but did not see game action. 2016-17: Compiled 39 points (6-33—39), a plus-three rating and 34 PIM in 60 games with Saginaw...Tied for 25th among league defensemen in point production...Ranked second among team defensemen in points and assists, and tied for second in goals, trailing Filip Hronek in all three categories...Among all team skaters, placed fifth in points, and second in both assists and power play assists (12)...Recorded a season-high five assists, assisting on all five of Saginaw's goals, 1/29/17 at SAR. 2015-16: Produced 34 points (2-32—34) and 42 PIM in 66 appearances with Saginaw...Tied for 13th in assists and tied for 12th in power play assists (16) among OHL blueliners...Led Saginaw's defensemen in points and assists...Tied for seventh overall on the club in scoring...Contributed a pair of assists in four playoff games. 2014-15: In his first OHL season, recorded 23 points (2-21—23) and 45 PIM in 58 contests with Saginaw...Top scorer among team defensemen...Tied for 10th on the team in scoring...Skated in three playoff games. 2013-14: Banked 21 points (8-12—21) and 58 PIM in 52 games with the OJHL's Whitby Fury...Led the Fury's defensemen with eight goals and placed third in points...Scored four points (1-3—4) in six postseason appearances.

Personal: Lives in Whitby, Ontario, during the off season...Has a dog named Marley...Has one brother...Best friend in hockey is Jake Ringuette...Started playing hockey at the age of five...First position was playing forward... Hockey nicknames are Crow and Crawf...Hockey idol as a youth was Todd Bertuzzi...Chose his jersey number because Dogg gave it to him...Greatest influence on his hockey career has been his dad...Plans to become a coach after his playing career...First job was working at hockey camps...Proudest achievement is signing his first pro contract...Favorite charities are those that support sick kids...Also played soccer growing up...Once met Magic Johnson...Favorite foods are sushi and Chipotle...Favorite television shows are *The Walking Dead* and *Family Guy*... Favorite vacation spot is Barbados...Roots for the Grand Valley State Lakers...Favorite sport to watch is baseball... Enjoys video games and movies.

				Regul	ar Se	ason				Playo	offs	
Season	Team	League	GP	G	Α	PTS	PIM	GP	G	A	PTS	PIM
2013-14	Whitby	OJHĽ	52	8	13	21	58	6	1	3	4	2
2014-15	Saginaw	OHL	58	2	21	23	45	3	0	0	0	0
2015-16	Saginaw	OHL	66	2	32	34	42	4	0	2	2	0
2016-17	Saginaw	OHL	60	6	33	39	34					
2017-18	Saginaw	OHL	68	13	40	53	53	4	0	0	0	10

26 CHRISTOFFER EHN

Center (EHN)

Height: 6'2" Weight: 193 Shoots: Left Born: 4/5/96 in Skara, Sweden Drafted: Detroit's 3rd choice, 106th overall, in 2014 NHL Entry Draft



First season as a Griffin...Fourth year pro...Signed to a three-year entry-level contract by Detroit, 4/20/17.

Career Highlights: Appeared in 164 career pro games in Sweden...Represented Sweden at the 2016 and 2015 World Junior Championships...Helped Frolunda win the league championship in 2015-16.

2017-18: Totaled 17 points (7-10—17), a plus-two rating and 24 PIM in 50 games with Frolunda in the Swedish Elite League...Tied for 10th on the team in points...Skated in six postseason contests. **2016-17:** In his first full season with Frolunda, produced 13 points (4-9—13), a plus-three rating and 10 PIM in 52 games...Led the team in games played... Showed two points (1-1—2) and four PIM in 14 playoff contests. **2015-16:** Appeared in

games for three teams in Sweden...Tallied five points (2-3—5) and eight PIM in 13 games with BIK Karlskoga in Sweden's second-tier league...Recorded 16 points (9-7—16) 14 regular season games with Frolunda's junior squad and banked two goals in one playoff contest...Skated in 37 games with Frolunda, registering two assists and two PIM...Recorded one assist in 16 playoff appearances and helped Frolunda win the league championship... Helped Sweden finish fourth at the World Junior Championship, scoring two points (1-1—2) in seven games. 2014-15: Spent the bulk of the campaign with Frolunda's junior club, posting 36 points (12-24-36) and 61 PIM in 40 appearances...Ranked third on the junior team in points...Skated in four games with IK Oskarshamn of Sweden's second-tier league...Had two PIM in six regular season contests and two PIM in 10 postseason games with Frolunda...Scored two points (0-2-2) in seven games at the World Junior Championship as Sweden placed fourth. 2013-14: Appeared in games with Frolunda's senior, junior and U18 teams...Logged 18 points (8-10—18) and four PIM in 15 regular season games with the U18 club and four points (1-3—4) in five playoff contests...Posted 11 points (4-7—11) and 14 PIM in 45 appearances with the junior team before contributing three goals in three playoff games...Made his debut with Frolunda, skating in two games...Tallied three assists in seven games while representing Sweden at the U18 World Junior Championship. 2012-13: Spent the entire campaign with Frolunda's U18 club and posted 31 points (9-22—31) and 16 PIM in 33 games... Scored one goal in three playoff contests. 2011-12: Split the season between Skovde IK's U18 and junior teams...Played in 25 games with the Ú18 club and posted 11 points (7-4—11) and 16 PIM...Tallied four goals and four PIM in 14 contests with the junior team.

				Regul	lar Se	ason				Playo	offs	
Season	Team	League	GP	Ğ	Α	PTS	PIM	GP	G	Á	PTS	PIM
2011-12	Skovde IK U18	Swe-U18	25	7	4	11	16					
	Skovde IK Jr.	Swe-Jr.	14	4	0	4	4					
2012-13	Frolunda U18	Swe-U18	33	9	22	31	16	3	1	0	1	2
2013-14	Frolunda U18	Swe-U18	15	8	10	18	4	5	1	3	4	0
	Frolunda	Sweden	2	0	0	0	0					
	Frolunda Jr.	Swe-Jr.	45	4	7	11	14	3	3	0	3	0
2014-15	Frolunda Jr.	Swe-Jr.	40	12	24	36	61					
	IK Oskarshamn	Sweden-2	4	0	0	0	0					
	Frolunda	Sweden	6	0	0	0	2	10	0	0	0	2
2015-16	Frolunda Jr.	Swe-Jr.	14	9	7	16	0	1	2	0	2	0
	BIK Karlskoga	Sweden-2	13	2	3	5	8					
	Frolunda	Sweden	37	0	2	2	2	16	0	1	1	0
2016-17	Frolunda	Sweden	52	4	9	13	10	14	1	1	2	4
2017-18	Frolunda	Sweden	50	7	10	17	24	6	0	0	0	0
	PRO TOTALS		164	13	24	37	46	46	1	2	3	6

15 TURNER ELSON

Left Wing

Height: 6'0" Weight: 190 Shoots: Left Born: 9/13/92 in New Westminster, British Columbia



Second season as a Griffin...Sixth year pro...Signed as a free agent by Calgary, 9/22/11... Signed as a free agent by Colorado, 7/1/16...Signed to a one-year contract by Detroit, 7/1/17...Assigned by Detroit, 9/27/17...Signed to a one-year contract, 6/18/18.

Career Highlights: Won the 2014 Kelly Cup with the ECHL's Alaska Aces...Logged an assist during his NHL debut with Calgary, 4/9/16 vs. MIN...Scored a career-high 30 points in back-to-back seasons with Adirondack in 2014-15 and Stockton in 2015-16...Scored a career-high 17 goals in 2014-15 with Adirondack.

2017-18: Skated in 57 games during his first season as a Griffin, posting 21 points (9-12—21), a plus-12 rating and 49 PIM...Plus-12 marked a career high and tied for third on the team...Tied for ninth on the club in goals and placed eighth in PIM...Made his

Calder Cup Playoff debut and tallied two goals while appearing in all five Central Division Semifinals games...In his first game as a Griffin, scored a career-high four points behind a goal and three assists, 10/6/17 vs. MB...Combined to post seven points (3-4-7) in the first three games of the campaign...Recorded a Gordie Howe hat trick with a goal, an assist and a fight, 11/8/17 vs. SA...Missed 16 games due to illness, 12/8/17-1/8/18...Played in his 200th career AHL game, 1/13/18 vs. CLE...Tallied an assist for his 100th point as a pro, 3/25/18 at CHI...Scored a goal in Game 1 of the Central Division Semifinals, his first AHL postseason appearance, 4/21/18 at MB. 2016-17: Totaled three points (1-2-3) and 12 PIM with the San Antonio Rampage while being limited to 13 games due to injury...Notched his first goal of the season, 10/23/16 vs. CHI...Made his return to the lineup, 3/12/17 vs. CLE. 2015-16: In 63 games with the Stockton Heat, tied a career high with 30 points (14-16—30) while setting career bests in assists (16), PIM (59) and shots (159)...As an alternate captain with the Heat, ranked among the team's leaders with 30 points (6th), 14 goals (5th), 16 assists (7th), three shorthanded goals (T1st), 159 shots (4th) and 63 games (2nd)...Tied for fourth in the AHL in shorthanded goals...Converted on his only shootout attempt of the season...Made his NHL debut with the Calgary Flames, 4/9/16 at MIN, picking up an assist and a plus-one rating in 14:54 of ice time...Notched a pair of assists in his season debut, 10/10/15 vs. RFD, his first of seven multi-point games on the season...Scored a season high two goals, 11/14/15 at TEX. 2014-15: Appeared in 59 games with the Adirondack Flames and established career highs in points (17-13—30) and goals (17)...Added a plus-five rating and 52 PIM...Ranked among the team's leaders with four game-winning goals (T1st), 30 points (8th), 17 goals (4th), a plus-five rating (T6th) and 150 shots (2nd)...Totaled four fights...Tallied a career-high three-game assist streak, 12/6/14-12/10/14...Logged a career high four-game point streak on two occasions, 12/6/14-12/12/14 and 4/10/15-4/17/15...Racked up five goals during a career-high three-game goal streak, 2/7/15-2/13/15...Totaled six multi-point games on the season. 2013-14: In his rookie campaign, appeared in 37 games with the Abbotsford Heat (AHL) and 18 games with the Alaska Aces (ECHL)...Tallied three points (2-1—3) and 19 PIM with Abbotsford...Compiled 15 points (5-10—15), a plus-10 rating and 18 PIM with Alaska...Helped Alaska win the ECHL's Kelly Cup after scoring 11 points (7-4—11) in 21 postseason games...Scored his first AHL goal in his third game of the season, 10/11/13 vs. MIL...Registered three penalties for fighting on the season...Made his ECHL debut, 2/7/14 vs. STK...Logged a season-high three assists, 3/22/14 at STK...Enjoyed a five-game point streak in the Kelly Cup Playoffs, 5/23/14-5/30/14. 2012-13: In his final junior season with Red Deer, placed second on the Rebels in goals (26), assists (31) and points (57) while playing in 64 games... Set junior career highs in points, goals and assists...Led the team with a plus-26 rating...Alternate captain...Five game-winning goals placed second on Red Deer...Added nine points (5-4-9) and six PIM in nine WHL playoff games...Recorded a Gordie Howe hat trick, 11/2/12 at SPO...Scored a season-high three points (2-1—3), 1/31/13 vs. KTN...Tallied a season-high five-game point streak, 3/1/13-3/8/13...Played in two games with the Abbotsford Heat after his junior season concluded. 2011-12: Skated in 55 games with Red Deer and ranked among the team's leaders with 46 points (4th), 21 goals (2nd), 25 assists (5th), 59 PIM (7th) and five power play goals (5th)...Made his professional debut with the Abbotsford Heat and recorded two PIM, 4/15/12 vs. TOR...Scored a season-high four points on two occasions, 11/4/11 vs. SEA and 1/21/12 vs. P.G....Tallied a Gordie Howe hat trick, 10/29/11 at LET... Logged a season-high 17 PIM and had one assist, 1/8/12 at EDM...Racked up 16 points (8-8—16) during a seasonhigh nine-game point streak, 10/28/11-11/18/11. 2010-11: In his second season with Red Deer, skated in 68 games and ranked among the team's leaders with 31 points (8th), 16 goals (6th), 15 assists (T9th), a plus-27 rating (T5th) and 124 PIM (3rd)...Added four assists and 23 PIM in nine playoff games...Scored a hat trick and added an assist while tallying five PIM, 1/26/11 vs. LET. 2009-10: In his first season with Red Deer, totaled 17 points (9-8—17) in 66 games...94 PIM ranked third on the club...Recorded four PIM in four postseason contests...Notched a goal, two assists and 10 PIM in his WHL debut, 9/19/09 vs. KTN.

Personal: Lives in Edmonton, Alberta, during the off season...Born in New Westminster, British Columbia...Has four brothers and they all used to play hockey...Best friend in hockey is Alex Petrovic...Greatest hockey memory is getting his first NHL point...Won the Kelly Cup with the Alaska Aces in 2014...Started playing hockey at the age of three and his first position was as a forward...Hockey nicknames are Turkey, Turk, Meat and Els...Hockey idol as a youth was Pavel Bure...Chose his jersey number because he used it when he was young...Greatest influence on his hockey career has been his grandpa, a marathon runner...Plans to stay in the game doing something, perhaps coaching or scouting, after his playing career...First job was working at a car wash...Greatest personal obstacle he's overcome is groin and sports hernia surgery...Proudest achievement is playing in his first NHL game...Supports the Stollery Children's Hospital...An interesting fact about him is he's the best all-around gamer on the team...If he could trade places for a day with another occupation, he would be an actor...Also played baseball, soccer and football growing up...Lists real estate as an entrepreneurial interest...Most famous non-hockey person he's met is LeBron James...Favorite quote is "you can find light even in the darkest of places"...Favorite foods are pizza, donair and poutine...Enjoys listening to music by Kendrick Lamar, Lil Wayne and Kodak Black...Favorite movie is Semi Pro...Favorite television show is Family Guy...Frequents NFL.com...Favorite book is Undisputed Truth by Mike Tyson...Favorite vacation spot is Cabo San Lucas...Roots for the Philadelphia Eagles...Favorite sport to watch is the NFL...Enjoys fantasy sports, video games and basketball.

AHL CAREER HIGHS

Games Played: 63, 2015-16

Goals: 17, 2014-15 Assists: 16, 2015-16

Points: 30, twice (MR: 2015-16)

PIM: 59, 2015-16

Goal Streak: 3. 2/7/15-2/13/15

Assist Streak: 3, 12/6/14-12/10/14

Point Streak: 4, twice (MR: 4/10/15-4/17/15)

Goals, Game: 2, six times (MR: 10/13/17 GR at SJ)

Assists, Game: 3, 10/6/17 GR vs. MB Points, Game: 4, 10/6/17 GR vs. MB

Points, Game: 4, 10/6/17 GR vs. MB PIM, Game: 17, 3/11/18 GR at HER

FIRSTS

AHL Game: 4/15/12 ABB vs. TOR

AHL Point: 10/11/13 ABB vs. MIL (goal)

NHL Point: 4/9/16 CGY at MIN (assist)

AHL Goal: 10/11/13 ABB vs. MIL (Magnus Hellberg) NHL Goal: N/A


m Deer	League	GP	Regular Season							offs	
Deer		UP.	G	Α	PTS	PIM	GP	G	Á	PTS	PIM
	WHL	66	9	8	17	94	4	0	0	0	4
Deer	WHL	68	16	15	31	124	9	0	4	4	23
Deer	WHL	55	21	25	46	59					
otsford	AHL	1	0	0	0	2					
Deer	WHL	64	26	31	57	60	9	5	4	9	6
otsford	AHL	2	0	0	0	0					
otsford	AHL	37	2	1	3	19					
ka	ECHL	18	5	10	15	18	21	7	4	11	16
rondack	AHL	59	17	13	30	52					
kton	AHL	63	14	16	30	59					
ary	NHL	1	0	1	1	0					
Antonio	AHL	13	1	2	3	12					
nd Rapids	AHL	57	9	12	21	49	5	2	0	2	0
TOTALS		1	0	1	1	0					
FFINS TOTALS		57 9 12 21 49				5	2	0	2	0	
. TOTALS		232	43	44	87	193	5	2	0	2	0
TOTALS		251	48	55	103	211	26	9	4	13	16
	Deer Deer Deer Deer Dootsford Deer Dootsford D	Deer WHL Deer WHL Dotsford AHL Deer WHL Dotsford AHL DOTS	Deer WHL 68 Deer WHL 55 potsford AHL 1 Deer WHL 64 potsford AHL 2 potsford AHL 37 potsford AHL 18 rondack AHL 59 pary NHL 1 Antonio AHL 13 nd Rapids AHL 57 L TOTALS 57 L TOTALS 57 L TOTALS 57 L TOTALS 232	Deer WHL 68 16 Deer WHL 55 21 potsford AHL 1 0 Deer WHL 64 26 potsford AHL 2 0 potsford AHL 37 2 potsford AHL 18 5 rondack AHL 59 17 ekton AHL 63 14 gary NHL 1 0 Antonio AHL 13 1 nd Rapids AHL 57 9 L TOTALS 1 0 FFINS TOTALS 57 9 L TOTALS 232 43	Deer WHL 68 16 15	Deer WHL 68 16 15 31	Deer WHL 68 16 15 31 124	Deer WHL 68 16 15 31 124 9 Deer WHL 55 21 25 46 59 potsford AHL 1 0 0 0 2 potsford AHL 2 0 0 0 0 potsford AHL 37 2 1 3 19 potsford AHL 59 17 13 30 52 potsford AHL 63 14 16 30 59 pary NHL 1 0 1 1 0 Antonio	Deer WHL 68 16 15 31 124 9 0	Deer WHL 68 16 15 31 124 9 0 4	Deer WHL 68 16 15 31 124 9 0 4 4 Deer WHL 55 21 25 46 59 -

55 MATTHEW FORD

Right Wing

Height: 6'1" Weight: 205 Shoots: Right Born: 10/9/84 in West Hills, Calif.

Drafted: Chicago's 16th choice, 256th overall, in 2004 NHL Entry Draft



Captain...Third season as a Griffin...11th year pro...Signed to a two-year contract, 7/12/16...Re-signed to a two-year contract, 6/26/18.

Career Highlights: 2017 Calder Cup champion with Grand Rapids...Has tallied 20 or more goals in an AHL season five times...Set career highs in points (59) and goals (29) in 2011-12 while splitting the season between Hershey and Adirondack...Recognized as Oklahoma City's AHL Man of the Year for his community involvement in 2014-15... Helped University of Wisconsin win the 2006 NCAA Championship...Named the USHL Rookie of the Year in 2003-04.

2017-18: As captain of the Griffins, totaled 38 points (22-16—38) and 42 PIM in 72 games...Led the team with 12 power play goals and a 0.148 shooting percentage while

ranking among the team's leaders in goals (4th), assists (T10th), points (6th)...12 power play goals tied a career high, tied for fifth in the AHL and tied for seventh on the franchise's single-season list...Tied for fourth on the club in power play point production (12-6—18) as the Griffins finished fourth in the league in power play efficiency at 20.3%...Played in all five Calder Cup Playoff games and ranked second on the team in point production (2-3—5) while tying for second in both goals and assists...Recorded his 200th and 201st career assists as a pro, 11/8/17 vs. SA...Tallied a season-high three points (2-1-3), 12/15/17 vs. CHI...Tied a career high with a five-game goal streak, 12/15/17-12/29/17, as part of a season-high six-game point streak, 12/13/17-12/29/17...Scored a goal to mark his 400th career point as a pro, 12/22/17 at IA...Played in his 600th pro game, 1/13/18 vs. CLE...Scored his 200th goal as a pro, 1/19/18 at MIL...Played in his 100th game as a Griffin, 2/15/18 at MB...Appeared in his 600th career AHL game, 4/6/18 at TUC. 2016-17: As an alternate captain in his first season as a Griffin, finished 10th on the team in scoring with 35 points (14-21—35) in 51 games...Added 28 PIM and a plus-six rating...Scored a goal in his Griffins debut, 11/16/16 vs. TEX...Played in his 500th career AHL game, 1/21/17 GR vs. CLE...Matched a career best with three assists, 2/15/17 vs. MB...Recorded a season-high four-game point streak, 2/11/17-2/18/17...Ended the regular season on a three-game goal streak, 4/9/17-4/14/17...Notched 12 points (8-4-12) in 19 postseason games and helped Grand Rapids win the Calder Cup...Eight postseason goals tied for third most on the team...Six power play goals led the league and tied for second most in a single postseason in franchise playoff history. 2015-16: In 64 games with Bakersfield, led the Condors in goals (27) and points (27-24—51)...Ranked among the AHL's leaders in qoals (T6th) and power play goals (12, 2nd)...Totaled 12 multi-point games...Accumulated 11 points (6-5—11) during a career-high seven-game point streak, 12/16/15-1/3/16...Recorded a season-high three-point game behind a goal and two assists, 12/27/15 vs. SD...Matched his season-high point total a game later with two goals and an assist, 1/2/16 vs. SJ...Logged another career-high seven-game point streak (4-7—11), 1/29/16-2/12/16...Recorded a goal in three straight contests (3-1-4), 3/12/16-3/19/16. 2014-15: In 69 games with the Oklahoma City Barons, ranked among the team leaders with 53 points (T2nd), 19 goals (T3rd), 34 assists (1st), seven power play goals (4th) and 13 power play assists (4th)...Placed among the team's playoff leaders with nine points (2nd), two goals (T6th), seven assists (T1st) and a plus-two rating (2nd) in 10 games played...Recognized as Oklahoma City's AHL Man of the Year for his community involvement...Logged 10 multi-point games...Āccounted for six points (4-2—6) during a five-game point streak, 11/18/14-11/29/14...Scored two goals and added an assist, 1/3/15 at LE...Notched a fivegame point streak and tallied at least one assist in each contest (2-6—8), 1/17/15-1/30/15... Passed out a career-high three assists, 3/15/15 vs. CHA...Matched a career-high with four points on a goal and three assists, 4/11/15 at CHI... Scored at least one point in the first seven games to open the postseason, 4/23/15-5/13/15. 2013-14: Skated in a team-high 73 games with the Barons and ranked among the team leaders with 25 goals (1st), 47 points (4th), 22 assists (6th) and 12 power play goals (1st)...12 power play goals tied for ninth in the AHL...Logged a three-game point streak and scored a goal in each contest (3-1—4), 10/23/13-10/26/13...Scored twice and added two assists to match a career-high point total, 2/28/14 vs. RFD...Registered a career-high five-game goal streak, 3/15/14-3/29/14. 2012-13: Accumulated 24 points (9-15-24) in 53 games while splitting the season between the Adirondack Phantoms and the Springfield Falcons...In 35 games with the Phantoms, registered 13 points (4-9—13) and 16 PIM before playing in 18 games for the Falcons and totaling 11 points (5-6-11) and 14 PIM...Appeared in four postseason games with Springfield and recorded eight PIM...Scored his first goal of the season, 12/22/12 at BRI... Recorded a season-high three points behind a goal and two assists, 3/28/13 vs. BRI. 2011-12: Totaled 59 points (29-30—59) and 78 PIM in 70 games split between the Hershey Bears and the Adirondack Phantoms... Established career highs in goals and points...Picked up 28 points (10-18—28) and 47 PIM in 39 games with Hershey and 31 points (19-12-31) and 31 PIM in 31 games with Adirondack...In the AHL, ranked second with nine game-winning goals and tied for 11th in overall goals...Registered a total of 16 multi-point games...Tallied 10 points (4-6—10) during a five-game point streak, 12/16/11-12/27/11... Scored his first career hat trick and added an assist to set a career-high point total of four, 4/7/12 at ALB. 2010-11: Skated in a career-high 76 games with the Lake Erie Monsters and led the team with 26 goals...Ranked among the team leaders with 42 points (3rd), six power play goals (T2nd), six game-winning goals (1st) and 193 shots (1st)...Six game-winning goals tied for sixth in the AHL...

In seven playoff games, tied for third on the team in points (3-1—4) while tying for the team lead in goals...Put away the game-winning goal and an assist in the season opener, 10/8/10 vs. SYR...Logged a three-game goal streak (3-0-3), 12/3/10-12/7/10...Accounted for five points (2-3-5) during a five-game point streak, 12/26/10-1/4/11... Enjoyed a three-point night behind two goals, including the game-winner, and an assist, 2/16/11 vs. TEX...Closed the regular season on a four-game point streak, 4/6/11-4/10/11. 2009-10: Appeared in only 45 games with the Lake Erie Monsters, but still ranked among the team leaders with 27 points (10th) and 13 goals (T8th)...Contributed two points (0-2—2) and 6 PIM in three games with the ECHL's Charlotte Checkers...Scored a goal in his first appearance of the season, 10/30/09 vs. PEO...Followed that effort up with a two-point game (1-1—2) the following night, 10/31/09...Registered a point in four straight contests (1-3—4), 12/31/09-1/5/10...Notched two goals, his first AHL multi-goal game, 1/13/10 at HAM...Accounted for eight points (5-3—8) during a six-game point streak, 1/29/10-2/6/10. 2008-09: Played for three teams during his first professional season...Skated in 28 games with the ECHL's Charlotte Checkers and totaled 38 points (21-17—38) and 25 PIM in 28 games...Appeared in 25 games with the Hartford Wolf Pack and contributed three points (1-2—3) and 10 PIM...Also played in five games with the Lake Erie Monsters and recorded two PIM...Scored two goals in his professional debut with Charlotte, 10/18/08 at FLA... Registered a point in his first five games to start the ECHL season (6-3—9), 10/18/08-10/31/08...Made his AHL debut as a member of the Wolf Pack, 11/7/08 vs. WOR...Scored his first AHL goal, 11/22/08 at POR...Upon return to the ECHL, scored at least a point in six straight games (6-3—9), 12/9/08-12/19/08...Logged 10 points (3-7—10) during a second six-game point streak, 1/3/09-1/16/09...Appeared in six Kelly Cup Playoff games with Charlotte and contributed five points (2-3—5) and 21 PIM. 2007-08: In his senior season at Wisconsin (WCHA), totaled nine points (4-5—9) and 30 PIM in 33 games...Named to the WCHA All-Academic Team. 2006-07: As a junior, tied for eighth on the Badgers with 13 points (7-6-13) in 39 games... Thirteen points tied for the most among juniors on the team...Tied for the team lead with three game-winning goals...Netted a season-high three assists in the season opener, 10/6/06 vs. Northern Michigan. 2005-06: Scored seven points (5-2-7) in 31 games and helped Wisconsin capture the NCAA National Championship...Named to the WCHA All-Academic Team...Scored his first goal of the season, 11/4/05 at North Dakota. 2004-05: As a freshman at Wisconsin, totaled 10 points (5-5—10) and 18 PIM in 21 games...Finished as the third-highest scoring freshman on the team...Scored his first collegiate goal, 12/4/04 vs. Minnesota-Duluth...Tallied two goals and an assist, 1/1/05 vs. Ferris State...Recorded three assists (0-3—3) during a two-game sweep at St. Cloud State, 1/7/05 and 1/8/05. 2003-04: In 60 games with the Sioux Falls Stampede (USHL), ranked among the league leaders with 37 goals (T1st) and 68 points (3rd) while being named the league's Rookie of the Year.

Personal: Lives in Chicago during the offseason...Married his wife Cassie, who works in real estate finance, in 2012...Has a son Bennett...Has a Golden Retriever named Cam...Earned a degree in consumer science and consumer affairs from the University of Wisconsin...Best friend in hockey is Brian Sallido...Greatest hockey memories are the 2017 Calder Cup with Grand Rapids and the 2006 NCAA Championship with Wisconsin...Also was a part of Shattuck St. Mary's 2003 Midget AAA championship...Started playing hockey at the age of four or five... First position was defense but he wanted to play goalie...Hockey nicknames are Fordo, Fordy, Chevy and Todd Jr.... Hockey idols as a youth were Adam Oates, Richard Park and Noah Clarke...Chose his jersey number because it was his first number as a kid...Greatest influence on his hockey career has been his dad who played semi pro and he grew up wanting to be him...Plans to stay in hockey after his playing career...First job was working as a machine shop mechanic...Greatest obstacles he's overcome are injuries and earning his way into a career after coming from the ECHL...Proudest achievement is being a dad...Favorite charity is Angel's Way...Most exciting thing he's done is visit Florence with his now wife...Also visited Turks and Caicos on a vacation of a lifetime...An interesting fact about him is he's called 12 different states home to play hockey between pro and amateur...If he could trade places for a day with another occupation, he would be a dog walker...Also played baseball, lacrosse and street hockey growing up...Owns the Matt Ford Hockey School...Favorite quote is "never stop fighting until the fight is done" by Elliot Ness...Favorite foods are donuts and cookies...Listens to all types of music...Favorite movie is Remember the Titans...Favorite television show is The Bachelor...Favorite website is Instagram...Enjoys reading John Grisham books...Favorite vacation spot is Turks and Caicos...Favorite teams are the Griffins, Los Angeles Dodger and Wisconsin Badgers...Least favorite teams are the San Francisco Giants and the Minnesota Golden Gophers...Favorite sport to watch live is baseball.



AHL CAREER HIGHS

Games Played: 76, 2010-11 Goals: 29, 2011-12

Assists: 34, 2014-15 Points: 59, 2011-12 PIM: 78, 2011-12

Goal Streak: 5, twice (MR: 12/15/17-12/29/17)

Assist Streak: 5, twice (MR: 1/29/16-2/9/16) Point Streak: 7, twice (MR: 1/29/16-2/9/16)

Goals, Game: 3, 4/7/12 ADK at ALB

Assists, Game: 3, three times (MR: 2/15/17 GR vs. MB) Points, Game: 4, three times (MR: 4/11/15 OKC at CHI) PIM, Game: 17, twice (MR: 1/24/14 OKC at CHA)

FIRSTS

AHL Game: 11/7/08 HFD at WOR AHL Goal: 11/22/08 HFD at POR (Adam Dennis)
AHL Point: 11/22/08 HFD at POR (goal)

Regular Season Playoffs PIM Season GP PIM GP Team G Α PTS G PTS League Sioux Falls 2003-04 USHL 2004-05 Wisconsin **WCHA** 2005-06 Wisconsin **WCHA** 2006-07 Wisconsin **WCHA** 2007-08 Wisconsin **WCHA** 2008-09 Charlotte **ECHL** Hartford AHL Lake Erie AHL 2009-10 Charlotte **ECHL** AHL Lake Erie 2010-11 Lake Erie AHL 2011-12 Hershey AHL AHI Adirondack 2012-13 AHL Adirondack Springfield AHL 2013-14 Oklahoma City AHI 2014-15 Oklahoma City AHL 2015-16 AHL Bakersfield 2016-17 **Grand Rapids** AHL 2017-18 **Grand Rapids** AHL GRIFFINS TOTALS AHL TOTALS **PRO TOTALS**



Photo by Mark Newman

33 KADEN FULCHER

Goaltender

Height: 6'3" Weight: 182 Catches: Left Born: 9/23/98 in Brigden, Ontario



First season as a Griffin...First year pro...Signed to a three-year entry-level contract by Detroit, 10/3/17.

Career Highlights: Helped Hamilton win the OHL's J. Ross Robertson Cup in 2017-18...Named the Hap Emms Memorial Trophy winner as the CHL Memorial Cup Most Outstanding Goaltender in 2018.

2017-18: Established career highs in GAA (2.86), save percentage (0.899), wins (32), shutouts (3), games played (55), minutes (3207) and saves (1368) as part of a 32-17-6 record with the OHL's Hamilton Bulldogs...Ranked as one of league's top netminders in GAA (7th), save percentage (T20th), wins (T3rd), shutouts (T3rd), games played (6th), minutes (6th) and saves (9th)...Helpoed Hamilton win the OHL's J. Ross Robertson Cup by

posting a 16-5 record, a 2.70 GAA and a 0.905 save percentage in 21 postseason appearances...Paced the OHL in postseason wins and GAA while placing seventh in save percentage and second in games played...Tallied a season-high seven-game winning streak and compiled a 2.43 GAA and a 0.915 save percentage during the run, 12/9/17/18/IR...Recorded 40 or more saves on three occasions...Tallied two five-game winning streaks in the playoffs, 3/27/18-4/7/18 and 4/11/18-4/22/18...Posted a 2-2 record in four Memorial Cup games and led all tournament goalies with a 2.27 GAA and a 0.918 save percentage. 2016-17: Attended both the Red Wings' summer development camp and training camp as a free agent invitee prior to earning his first NHL contract...Skated in 43 games with Hamilton, recording a 19-17-6 mark to go along with a 3.21 GAA, a 0.891 save percentage and two shutouts... Placed among the OHL's top goalies in wins (14th), games played (T15th), minutes (2393, 14th), saves (1051, 15th) and shutouts (T6th)...Appeared in one game while making his OHL playoff debut, stopping 17-of-19 shots in two periods of action, 3/30/17 vs. KGN...Recorded a season-high five-game winning streak, 9/30/16-10/15/16. 2015-16: In his first OHL season, totaled a 6-10-1 record, a 4.25 GAA and a 0.878 save percentage while appearing in games with Sarnia and Hamilton...Tallied a 2-0-1 record, a 3.30 GAA and a 0.890 save percentage in three games with Sarnia...Posted a 4-10-0 record, a 4.48 GAA and a 0.876 save percentage in 14 games with Hamilton.

				Reg	jular	Seaso	n			Pla	yof	fs	
Season	Team	League	GP	W	L	O/T	GAA	SO	GP	W	L	GAA	SO
2015-16	Sarnia	OHL	3	2	0	1	3.30	0					
	Hamilton	OHL	14	4	10	0	4.48	0					
2016-17	Hamilton	OHL	43	19	17	6	3.21	2	1	0	0	3.00	0
2017-18	Hamilton	OHL	55	32	17	6	2.86	3	21	16	5	2.70	0

14 TREVOR HAMILTON

Defenseman

Height: 6'0" Weight: 195 Shoots: Right Born: 3/17/95 in Grosse Pointe Farms, Mich.



First season as a Griffin...First year pro...Signed to a one-year contract, 3/29/18.

Career Highlights: Named the Big Ten's Defensive Player of the Year and a First Team All-Big Ten selection in 2017-18...Made his professional debut with the ECHL's Toledo Walleye in 2017-18...Named to the USHL Second All-Star Team in 2015-16.

2017-18: Appeared in all 38 games for Penn State and was named the Big Ten's Defensive Player of the Year and a First Team All-Big Ten selection after leading all conference blueliners with 29 points (6-23—29)...Among team skaters, tied for the team lead in plus-minus (+13) and tied for third in scoring...Helped Penn State reach the NCAA Tournament for the second consecutive season...Set a Penn State defenseman single-season record with 23 assists...Fell one point shy of tying the program's single-season

record for points by a defenseman...Totaled nine multi-point games...Made his pro debut with the ECHL's Toledo Walleye after his college season ended, playing in four games and tallying one assist... Appeared in his first ECHL game, 3/30/18 vs. WHL...Skated in one Kelly Cup Playoff contest, his pro postseason debut, 5/8/18 at FW. 2016-17: Appeared in all 39 games with Penn State and ranked second among team defenseman with 26 points (6-20—26)... Ranked seventh overall on the team in point production...Finished third among Big Ten blueliners in scoring... Part of the Nittany Lions' first-ever Big Ten Tournament Championship...Began his Penn State career with an eight-game point streak, a program record for a defenseman, 10/6/16-11/3/16...Tallied a season-high three assists, 11/19/16 vs. Arizona State. 2015-16: Combined for 35 points (11-24—35) and 57 PIM in 53 games in the USHL while appearing for Muskegon (6-19—25 and 47 PIM in 32 GP), Chicago (1-0—1 and two PIM in two GP) and Lincoln (4-5—9 and eight PIM in 19 GP)...Showed seven points (3-4—7) in four postseason appearances with Lincoln... Named to the USHL Second All-Star Team after ranking among the league's top defensemen in points (7th), goals (3rd) and assists (18th)...Twice named the USHL Defenseman of the Week, 12/8/15 and 2/22/16...Recorded a season-high five-game point streak, 11/25/15-12/5/15, which included back-to-back three-point outings, 12/2/15 at YNG and 12/5/15 vs. USA. 2014-15: Produced 28 points (9-19—28) and 46 PIM in 44 games with USHL Muskegon... Made one appearance with Miami University at the beginning of the season...Placed as one of the USHL's top blueliners in points (T12th), goals (7th) and assists (T15th)...Contributed one assist and 28 PIM in 12 postseason appearances. 2013-14: In his first season at Miami University, tallied five points (0-5—5) and 16 PIM in 30 games. 2012-13: Logged four points (0-4—4) and 51 PIM in 23 games with the U.S. National Development Team...Ranked third among team defensemen in PIM. 2011-12: In his first season with the U.S. National Development Team, scored eight points (2-6-8) and added 20 PIM in 29 games...Placed among the USHL's top rookie defensemen in points (4th), assists (5th) and PIM (8th).

Personal: Lives in Grosse Pointe Farms, Mich....Earned a bachelor's degree in economics...Has two sisters -Maddison, a freshman on the Boston College softball team, and Morgan, a hockey player...Best friend in hockey is Dante Palecco...Greatest hockey memory is winning the Big 10 Championship with Penn State...Also was a part of championship teams with HoneyBaked...Started playing hockey at the age of four...First position was as a center... Hockey nicknames are Hammy and Hammer...Hockey idol as a youth was Niklas Kronwall...Chose his jersey number because his dad wore it...Greatest influence on his hockey career has been his father Mike, who coached him until juniors and always gave him anything he needed...Plans to be a wealth manager after his playing career... First job was working in a scrap yard...Greatest obstacle he's overcome is his best friend passing away...Proudest achievement is playing hockey for his country...Most exciting thing he's done is test run the Olympic hockey rink in Sochi, Russia...An interesting thing about him is the only meat he eats is chicken...If he could trade places for a day with another occupation, he would be a PGA Tour golfer...Also speaks a little French...Played baseball, golf, roller hockey and lacrosse growing up...Most famous non-hockey person he's met is Kip Moore...Favorite quote is "the more you seek the uncomfortable, the more you will become comfortable" by Conor McGregor...Favorite foods are chicken, pasta and pizza...Favorite music artists are Sam Hunt, Kygo, Mumford and Sons, and Thomas Rhett... Favorite movie is Step Brothers...Favorite television show is The Office...Favorite website is HockeyDB...Favorite book is *Eleven Seconds...*Favorite vacation spot is up north Michigan...Favorite teams are the Detroit Lions, Detroit Tigers and Penn State Nittany Lions...Least favorite teams are the New England Patriots, Green Bav Packers and Michigan Wolverines...Favorite sport to watch is football.



GRIFFINS 2018-19 SEASON

			1	Regul	ar Se	ason				Playo	offs	
Season	Team	League	GP	G	Α	PTS	PIM	GP	G	Α	PTS	PIM
2011-12	U.S. NTDP	USHL	29	2	6	8	20	2	0	0	0	0
2012-13	U.S. NTDP	USHL	23	0	4	4	51					
2013-14	Miami	NCHC	30	0	5	5	16					
2014-15	Miami	NCHC	1	0	0	0	0					
	Muskegon	USHL	44	9	19	28	46	12	0	1	1	28
2015-16	Muskegon	USHL	32	6	19	25	47					
	Chicago	USHL	2	1	0	1	2					
	Lincoln	USHL	19	4	5	9	8	4	3	4	7	0
2016-17	Penn State	Big 10	39	6	20	26	25					
2017-18	Penn State	Big 10	38	6	23	29	35					
	Toledo	ECHL	4	0	1	1	0	1	0	0	0	0
	PRO TOTALS		4	0	1	1	0	1	0	0	0	0

2 JOE HICKETTS

Defenseman

Height: 5'8" Weight: 180 Shoots: Left Born: 5/4/96 in Kamloops, British Columbia



Third season as a Griffin...Third year pro...Signed to a three-year entry-level contract by Detroit, 9/24/14...Reassigned from Victoria (WHL) by Detroit, 4/20/15...Reassigned from Victoria by Detroit, 4/24/16...Assigned by Detroit, 10/8/16...Assigned by Detroit, 10/1/17... Recalled by Detroit, 1/21/18...Assigned by Detroit, 1/23/18...Recalled by Detroit, 3/26/18... Assigned by Detroit, 4/4/18.

Career Highlights: 2017 Calder Cup champion with Grand Rapids...Became the 168th Griffins alumnus to play in the NHL when he made his debut with the Red Wings, 1/22/18 at NJD...Tallied a pair of assists for his first NHL points, 3/27/18 vs. PIT...Two-year captain for Victoria (WHL)...Assistant captain for Canada at the 2016 World Junior Championship in Finland...Earned a gold medal for Canada at the 2015 World Junior Championship.

2017-18: Tallied 12 points (3-9-12) and 32 PIM in 67 games with the Griffins...Added two points (0-2-2) and two PIM in five Calder Cup Playoff games...Played in his 100th game as a Griffin, 12/16/17 vs. MIL...Produced three points (0-3—3), a plus-five rating and two PIM in five games while making his NHL debut with the Red Wings... Averaged 17:20 of ice time with Detroit...Led the Red Wings in plus-minus rating...Became the 168th Griffins alumnus to play in the NHL when he made his debut, 1/22/18 at NJD...Registered a pair of assists for his first NHL points, 3/27/18 vs. PIT. 2016-17: In his rookie campaign, led all Griffins defensemen in scoring with 34 points (7-27—34) in 73 games...Ranked seventh among the AHL's first-year blueliners in point production...Added a plus-15 rating, tied for third best among rookie defensemen, and 40 PIM...Made his professional debut, 10/14/16 vs. CHI...Recorded his first professional point on an assist, 10/15/16 at CHI...His first professional goal was the gamewinner in overtime, 11/12/16 at MIL...Notched his first multi-goal game, 12/7/16 vs. CHI...Registered a season-high three assists on two occasions, 2/15/17 vs. MB and 3/4/17 at TEX...Scored eight points (1-7—8) in 19 playoff games, the most among team defensemen, helping Grand Rapids win the 2017 Calder Cup...Potted his first Calder Cup Playoff goal, 5/6/17 vs. CHI. 2015-16: Served as a black ace for the Griffins during the Calder Cup Playoffs...As captain for Victoria (WHL), ranked seventh among league defensemen in scoring with 61 points (8-53—61) and tied for second with 53 assists in 59 games...Placed among the overall league leaders with a plus-38 rating (10th), 53 assists (T10th) and 27 power play assists (3rd)...Nominated for Outstanding Player of the Year and Top Defenseman awards in the WHL...Named to the Western Conference's First All-Star Team...Finished his career with Victoria's franchise-record for most career points by a defenseman (173) and power play assists (70)...Recorded at least one assist in 36 games during the regular season...Registered 14 multi-assist games on the season...Put together a seven-game point streak (1-8—9) including an assist in five straight, 1/23/16-2/6/16...Good for seven points (1-6—7) in six postseason games...Represented Canada at the World Junior Championships in Finland...As an assistant captain, accounted for three points (1-2—3) in five games during the tournament. 2014-15: As captain for Victoria, ranked second on the team in scoring with 64 points (12-52—64) in 62 games...Ranked as one of the leaders among WHL defensemen with 64 points (2nd), 52 assists (2nd) and 27 power play assists (1st)...Placed among the overall league leaders in assists (T10th) and power play assists (T2nd)...Named to the Western Conference's Second All-Star Team...Logged a six-game point streak, tallying at least one assist in each game (1-8—9), 10/28/14-11/8/14... Passed out a season-high four assists, 11/15/14 at VAN...Recorded an assist in nine straight games (0-12—12), 1/24/15-2/15/15...Accounted for five points (0-5—5) and 10 PIM in 10 postseason games...Contributed three points (0-3-3) in seven games and helped Canada win the gold medal at the World Junior Championship. 2013-14: As an assistant captain with Victoria, recorded 24 points (6-18—24) and 12 PIM in 36 games played...Ranked second in scoring among defensemen on the team and tied for eighth on the club overall...Registered a goal in the second game of the season for his first point of the year, 9/21/13 vs. VAN...Tallied two four-game point streaks, 10/4/13-10/12/13 and 1/31/14-2/5/14...Picked up two points (0-2-2) and nine PIM in nine postseason contests...Scored four points (1-3—4) in seven games and helped Canada win the bronze medal at the U18 World Junior Championship. 2012-13: In his first season with Victoria, recorded 24 points (6-18—24) and 45 PIM in 67 games...Ranked second in scoring among defensemen on the team and ninth overall... Scored the game-winning goal and added an assist in the first game of the season, 9/21/12 at VAN...Appeared in six playoff games and tallied one point (0-1—1).

Personal: Lives in Kamloops, British Columbia...Has a German Shepard named Sascha...Has a younger brother... Greatest hockey memories are winning a gold medal with Canada at the 2015 World Junior Championshp and the 2017 Calder Cup...Started playing hockey at the age of two...Hockey nickname is Hicks...Hockey idol as a youth was Joe Sakic...First job was working as a hockey instructor...Proudest accomplishment is signing an NHL contract being undrafted...Supports ALS charities...If he could trade places for a day with another occupation, he would be a pilot...Also played baseball growing up...Favorite food is steak...Favorite musical artist is Eric Church...Favorite television show is *Prison Break*...Favorite website is YouTube...Enjoys vacationing in Mexico...Favorite sport to watch other than hockey is baseball...Enjoys fishing, golf and hunting.



AHL CAREER HIGHS

Games Played: 73, 2016-17

Goals: 7, 2016-17 Assists: 27, 2016-17 Points: 34, 2016-17 PIM: 40, 2016-17

Goal Streak: 2, 3/12/17-3/17/17

Assist Streak: 2, six times (MR: 12/29/17-12/30/17)

Point Streak: 3, 2/10/17-2/15/17 Goals, Game: 2, 12/7/16 GR vs. CHI

Assists, Game: 3, twice (MR: 3/4/17 GR at TEX) Points, Game: 3, twice (MR: 3/4/17 GR at TEX)

PIM, Game: 9, 4/9/17 GR at CLE

FIRSTS

AHL Game: 10/14/16 GR vs. CHI


AHL Point: 10/15/16 GR at CHI (assist)

NHL Game: 1/22/18 DET at NJD

NHL Point: 3/27/18 DET vs. PIT (assist)

AHL Goal: 11/12/16 GR at MIL (Marek Mazanec) NHL Goal: N/A

				Regul	ar Se	ason				Playo	offs	
Season	Team	League	GP	Ğ	Α	PTS	PIM	GP	G	À	PTS	PIM
2012-13	Victoria	WHL	67	6	18	24	45	6	0	1	1	2
2013-14	Victoria	WHL	36	6	18	24	12	9	0	2	2	9
2014-15	Victoria	WHL	62	12	52	64	48	10	0	5	5	10
2015-16	Victoria	WHL	59	8	53	61	44	6	1	6	7	8
2016-17	Grand Rapids	AHL	73	7	27	34	40	19	1	7	8	8
2017-18	Grand Rapids	AHL	67	3	9	12	32	5	0	2	2	2
	Detroit	NHL	5	0	3	3	2					
	NHL TOTALS		5	0	3	3	2					
	GRIFFINS/AHL TO	OTALS	140	10	36	46	72	24	1	9	10	10
	PRO TOTALS		145	10	39	49	74	24	1	9	10	10



10 AXEL HOLMSTROM

Center/Left Wing

Height: 6'1" Weight: 200 Shoots: Left Born: 6/29/96 in Arvidsjaur, Sweden Drafted: Detroit's 6th choice, 196th overall, in 2014 NHL Entry Draft



Third season as a Griffin...Fifth year pro...Signed to a three-year entry-level contract by Detroit, 6/15/15...Reassigned from Skelleftea by Detroit, 4/2/17...Assigned by Detroit, 10/1/17...Assigned by Detroit, 9/27/18.

Career Highlights: 2017 Calder Cup champion with Grand Rapids...Recorded 26 points (7-19—26) in 66 games during his first full North American season in 2017-18...Named Sweden's junior player of the year in 2014-15...Represented Sweden at the 2015 and 2016 World Junior Championships, including serving as alternate captain in 2016.

2017-18: In his first full North American season, tallied 26 points (7-19—26) and four PIM in 66 appearances with the Griffins...Added one assist in two Calder Cup Playoff games... Missed the final three playoff contests due to injury...Team-high three shootout goals

tied for the most among AHL rookies...Tallied an AHL career-high four-game point streak, 12/29/17-1/3/18...Scored an AHL career-high three points (2-1-3), 1/10/18 at MB...Notched the winning goal in a five-round shootout, 3/28/18 vs. TEX. 2016-17: Notched two points (1-1-2) with Skelleftea while being limited to 16 games due to injury...Led the team in goals (3), assists (4) and points (7) in seven playoff games...Played in seven games with the Griffins, scoring two points (1-1—2) and two PIM...Made his AHL debut, 4/4/17 at MB...His first AHL goal was the game-winner in overtime, 4/5/17 at MB...Totaled one goal in four postseason games and helped Grand Rapids win the Calder Cup...Made his Calder Cup Playoff debut in the Central Division Semifinals, 4/21/17 vs. MIL...Notched his first Calder Cup Playoff goal, 4/23/17 vs. MIL. 2015-16: Tied for sixth on Skelleftea with 23 points (8-15—23) in 48 games...Tied for fifth on the team in power play goals as four of his eight tallies came on the man advantage... Contributed six points (2-4-6), a plus-three rating and two PIM in 10 playoff games. 2014-15: Named the Swedish Junior Hockey Player of the Year...In 44 games with Skelleftea, scored 20 points (10-10—20) to rank second among junior-aged players in the pro league...Scored a league-leading 18 points (7-11—18) in 15 playoff games, setting a new scoring record for a junior player...Contributed seven points (1-6-7) in seven games for Sweden at the World Junior Championship...Scored four points (0-4—4) in three games with Skelleftea's junior team. 2013-14: Spent majority of the season with Skelleftea's junior team, logging $\overline{38}$ points (15-23—38) and 12 PIM in 33 games... Appeared in two postseason games with the junior team...Made his professional debut with Skelleftea, appearing in four games... Skated in three games with the Skelleftea U18 team, scoring four points (1-3—4). 2012-13: Tallied 64 points (16-48—64) in 31 regular season games with the under-18 Skelleftea team and potted 11 points (3-8—11) in eight playoff games...Skated in 10 games with Skelleftea's junior team and notched three points (2-1—3) before adding one assist in four postseason contests. 2011-12: Scored two points (0-2—2) in one game with the under-18 Skelleftea team and banked two points (1-1-2) in four playoff games.

Personal: Lives in Skelleftea, Sweden during the off season...Has one sister...Best friend in hockey is Sebastian Aho...Greatest hockey memory is being a part of the 2017 Calder Cup...Started playing hockey at the age of five as a forward...Hockey nickname is Homer...Hockey idol as a youth was Peter Forsberg...Greatest influence on his hockey career has been his father, who taught him everything...An interesting fact about him is he's a really good two-touch player...If he could trade places for a day with another occupation, he would be a music artist...Also speaks Swedish...Played golf, soccer and floorball growing up...Once met Zlatan Ibrahimovic, a pro soccer player... Favorite food is palt, a Swedish dish...Favorite music artist is Post Malone...Favorite television show is *New Girl*... Frequents YouTube...Enjoys vacationing in Spain...Favorite sport to watch is soccer.



AHL CAREER HIGHS

Games Played: 66, 2017-18 Goals: 7, 2017-18

Assists: 19, 2017-18 Points: 26, 2017-18 PIM: 4, 2017-18 Goal Streak: N/A Assist Streak: 3, 12/29/17-12/31/17 Point Streak: 4, 12/29/17-1/3/18 Goals, Game: 2, 1/10/18 GR at MB

Assists, Game: 2, twice (MR: 1/20/18 GR vs. RFD)

Points, Game: 3, 1/10/18 GR at MB

PIM, Game: 2, three times (MR: 3/11/18 GR at HER)

FIRSTS

AHL Game: 4/4/17 GR at MB AHL Goal: 4/5/17 GR at MB (Jamie Phillips)
AHL Point: 4/5/17 GR at MB (assist)

				Regul	ar Se	ason				Playo	offs	
Season	Team	League	GP	Ğ	Α	PTS	PIM	GP	G	À	PTS	PIM
2011-12	Skelleftea AIK	Swe-U18	1	0	2	2	0	4	1	1	2	0
2012-13	Skelleftea AIK	Swe-U18	31	16	48	64	6	8	3	8	11	4
	Skelleftea AIK Jr.	Swe-Jr.	10	2	1	3	0	4	0	1	1	0
2013-14	Skelleftea AIK Jr.	Swe-Jr.	33	15	23	38	12	2	0	0	0	0
	Skelleftea AIK	Sweden	4	0	0	0	0					
	Skelleftea AIK U18	Swe-U18						3	1	3	4	0
2014-15	Skelleftea AIK Jr.	Swe-Jr.	3	0	4	4	0					
	Skelleftea AIK	Sweden	44	10	10	20	4	15	7	11	18	0
2015-16	Skelleftea AIK	Sweden	48	8	15	23	20	10	2	4	6	2
2016-17	Skelleftea AIK Jr.	Swe-Jr.	2	0	1	1	0					
	Skelleftea AIK	Sweden	16	1	1	2	0	7	3	4	7	0
	Grand Rapids	AHL	7	1	1	2	2	4	1	0	1	0
2017-18	Grand Rapids	AHL	66	7	19	26	4	2	0	1_	11	0
	GRIFFINS/AHL TO	TALS	73 8 20 28 6				6	1	1	2	0	
	PRO TOTALS		185	27	46	73	30	38	13	20	33	2



Photo by Sam Iannamico

13 FILIP HRONEK

(FIHL-ihp H'ROW-nehk)

Height: 6'0" Weight: 178 Shoots: Right Born: 11/2/97 in Hradec Kralove, Czech Republic Drafted: Detroit's 3rd choice, 53rd overall, in 2016 NHL Entry Draft

Third season as a Griffin...Third year pro...Reassigned from Saginaw (OHL) by Detroit, 3/22/17...Assigned by Detroit, 9/30/17.

Career Highlights: 2017 Calder Cup champion with Grand Rapids...Named to the 2017-18 AHL All-Rookie Team, the fourth defenseman in team history to be named to the All-Rookie Team and the eighth Griffin overall to garner such accolades...Tied the franchise's single-season scoring record for rookie defensemen with 39 points in 2017-18...Named an OHL Third Team All-Star in 2016-17...Named Saginaw's MVP in 2016-17 after leading the team in assists and power play points...Represented the Czech Republic at the 2017 and 2016 World Junior Championships, captaining the club in 2017.

2017-18: In his first full professional season, recorded 39 points (11-28—39), a plus-24 rating and 44 PIM in 67 games with the Griffins and was named to the AHL All-Rookie Team...Tied Robbie Russo's mark from 2015-16 as the top single-season rookie defenseman scorer in Griffins history...In addition to leading all team defensemen in points, goals, assists, plus-minus and power play points (3-15—18), ranked among the overall club leaders in points (5th), goals (7th), assists (4th), plus-minus (1st) and power play points (T4th)...Ranked among the league's rookie defensemen leaders in points (2nd), goals (2nd), assists (T2nd), plus-minus (2nd) and power play assists (3rd)...Placed among all AHL defensemen leaders in points (T7th), goals (T8th), assists (T12th), plus-minus (T11th), power play assists (8th), and game-winning goals (4, T1st)...Recorded two assists for his first AHL multi-point game, 11/8/17 vs. SA...Notched an assist and finished with a plus-five rating, 2/4/18 at CLE... Registered a five-game point streak, 2/2/18-2/10/18...Scored his 10th goal of the campaign, 4/12/18 at SA...Notched a career-high four points behind a goal and three assists in the season finale, 4/14/18 vs. CLE... Finished with one assist and 14 PIM in five Calder Cup Playoff games. 2016-17: In his first season in North America, tallied 61 points (14-47—61) and 60 PIM with the OHL's Saginaw Spirit...Named an OHL Third Team All-Star after ranking among the league's top defensemen in scoring (T4th), assists (5th) and goals (T9th)...Led Saginaw in assists, plus/minus rating (+15) and power play points (4-17—21) and was named the Spirit's MVP...Captained the Czech Republic at the World Junior Championship, scoring four points (2-2—4) in five games...Totaled 13 multi-assist games...Scored 15 points (3-12—15) during a season-high seven-game point streak, 1/15/17-1/29/17...Notched a season-high four points (1-3-4), 2/20/17 at SAR...Tallied back-to-back three-point games, 1/28/17 vs. WSR and 1/29/17 at SAR...Made his professional debut with the Griffins after Saginaw's season concluded, recording two points (1-1—2) and four PIM in 10 games...Skated in two postseason games and helped Grand Rapids win the Calder Cup...His first pro goal came on the power play, 3/29/17 vs. MIL. 2015-16: Saw action with three different teams...Scored 16 points (4-12—16) in 13 games with Hradec Kralove's junior team...Appeared in 40 games with Hradec Kralove of the Czech Extraliga and added four assists before leading the team in points (4-5—9) and assists in 10 playoff games... Played in 12 games with Litomerice of the Czech's second-tier league and tallied four points (2-2-4)...Had two points (0-2—2) and four PIM in five games with the Czech Republic at the World Junior Championship. 2014-15: Appeared in games for Hradec Kralove's U18, junior and senior team... Appeared in 33 games with the U18 club, scoring 24 points (5-19—24) and adding 108 PIM...Chipped in nine points (4-5—9) and 35 PIM in nine playoff games...Tallied 17 points (4-13—17) and 26 PIM in 23 games with the junior team and skated in one postseason contest...Debuted with the senior team, tallying two PIM in one game...Represented Czech Republic at the 18U World Junior Championship and compiled three points (0-3—3) and six PIM. 2013-14: Potted 15 points (8-7—15) and had 56 PIM in 43 games with Hradec Kralove's U18 team...Added one point and two PIM in four playoff games.

Personal: Lives in Byst, Czech Republic...Has one sibling...Best friend in hockey is Patrik Hidveghy...Greatest hockey memory is winning the Calder Cup...Started playing hockey at the age of four as a forward...Hockey nickname is Hronas...Hockey idol as a youth was Alex Ovechkin...Greatest influence on his hockey career has been his dad...Wants to be a coach after his playing career ends...Supports the Wounded Warrior charity...If he could trade places for a day with another person, he would be Ronaldo...Also speaks Czech...In addition to hockey, played soccer growing up...Enjoys Italian food...Favorite music artists are Kali, Nautin Gavix, Tiesto and Timmy Trumpet...Enjoys science fiction and fantasy movies...Favorite television show is *Top Gear*...Favorite website is NHL.com...Favorite vacation spot is anywhere warm...Roots for Real Madrid...Other than hockey, enjoys watching soccer and tennis...Enjoys fishing, movies, pool, skiing, soccer, tennis, video games and YouTube.



AHL CAREER HIGHS

Games Played: 67, 2017-18 Goals: 11, 2017-18

Assists: 28, 2017-18 Points: 39, 2017-18 PIM: 44, 2017-18

Goal Streak: 2, twice (MR: 4/12/18-4/14/18)

Assist Streak: 2, seven times (MR: 2/17/18-2/21/18)

Point Streak: 5, 2/2/18-2/10/18

Goals, Game: 1, 12 times (MR: 4/14/18 GR vs. CLE)

Assists, Game: 3, 4/14/18 GR vs. CLE Points, Game: 4, 4/14/18 GR vs. CLE PIM, Game: 6, 2/9/18 GR vs. SA

FIRSTS

AHL Game: 3/24/17 GR vs. RFD AHL Goal: 3/29/17 GR vs. MIL (Marek Mazanec) AHL Point: 3/29/17 GR vs. MIL (goal)

Regular Season Playoffs Season Team GP GP PIM League G PTS PIM G PTS 2013-14 Hr. Kralove U18 Czech U18 2014-15 Hr. Kralove U18 Czech U18 Hr. Kralove Jr. Czech Jr. Hr. Kralove Czech 2015-16 Hr. Kralove Jr. Czech Jr. Hr. Kralove Czech Litomerice Czech-2 OHL 2016-17 Saginaw **Grand Rapids** AHI 2017-18 **Grand Rapids** AHL **GRIFFINS/AHL TOTALS** PRO TOTALS




Photo by Mark Newman

18 BRIAN LASHOFF

Defenseman (LASH-awf)

Height: 6'3" Weight: 221 Shoots: Left Born: 7/16/90 in Albany, N.Y.



Alternate captain...10th season as a Griffin...Ninth year pro...Signed to a three-year entry-level contract by Detroit, 10/1/08...Assigned to Barrie (OHL) by Detroit, 9/30/08... Traded to Kingston (OHL) by Barrie with Mitch Lebar and Colt Kennedy for Josh Brittain and Peter Stevens, 12/4/08...Assigned to Kingston by Detroit, 9/14/09...Reassigned from Kingston by Detroit, 3/20/09...Reassigned from Kingston by Detroit, 4/10...Reassigned to Kingston by Detroit, 4/12/10...Reassigned to Toledo (ECHL) by Detroit, 12/1/10...Reassigned by Detroit, 10/3/10...Reassigned by Detroit, 4/11/11...Assigned by Detroit, 10/2/11...Recalled by Detroit, 4/16/12...Assigned by Detroit, 1/21/13...Recalled by Detroit, 1/21/13...Recalled by Detroit, 1/21/13...Recalled by Detroit, 3/31/13...Resalled by Detroit, 4/3/13...Assigned by Detroit, 5/10/13...Assigned by Detroit, 1/31/15...Assigned by Detroit, 1/31/15...Re-signed to a one-year contract

by Detroit, 6/16/16...Assigned by Detroit, 10/9/16...Recalled by Detroit, 12/3/16...Assigned by Detroit, 12/28/16... Recalled by Detroit and assigned back to Grand Rapids, 3/16/17...Re-signed to a two-year contract by Detroit, 6/29/17...Assigned by Detroit, 10/2/17...Recalled by Detroit, 11/17/17...Assigned by Detroit, 11/18/17.

Career Highlights: Won the 2013 and 2017 Calder Cups with Grand Rapids, one of only three players in franchise history to be a part of both championships (Mitch Callahan, Nathan Paetsch)...Appeared in 73 Calder Cup Playoff games with the Griffins, ranking second in team history...Places second on the franchise's all-time list with 400 regular season games played...Became the 126th Griffins alumnus to play in the NHL when he debuted with Detroit and registered his first goal in the same game, 1/21/13 at CBJ...Appeared in 123 career NHL games with the Red Wings...Won a gold medal with Team USA at the 2010 World Junior Championship.

2017-18: Recorded 15 points (5-10—15) and 29 PIM in 70 games as an alternate captain with the Griffins...Five goals were his most since 2011-12...Appeared in one game with the Red Wings and logged 4:02 of ice time, 11/17/17 vs. BUF...Played in his 366th game as a Griffin to surpass Mitch Callahan for sole possession of second place on the franchise's all-time games played list, 1/12/18 vs. CLE...Played in his 500th pro game, 2/9/18 vs. SA...Tallied an assist while skating in his 400th game as a Griffin, 4/14/18 vs. CLE...Led all team defensemen in playoff scoring with three points (1-2-3) in five games...Skated in his 70th Calder Cup Playoff game with the Griffins, 4/22/18 at MB. 2016-17: Won the Calder Cup with the Griffins...Totaled 11 points (3-8—11) and 32 PIM in 62 games with Grand Rapids...Alternate captain for the Griffins...Skated in five games with the Red Wings and averaged 12:30 of ice time...Added four points (1-3-4), a plus-three rating and 12 PIM in 17 postseason contests and helped Grand Rapids win the Calder Cup...Logged a goal in back-to-back contests, 2/3/17-2/4/17...Played in his 300th game as a Griffin, 1/28/17 at STK. 2015-16: Skated in 74 games with Grand Rapids and registered 16 points (1-15—16), 30 PIM and a plus-four rating...His lone goal of the regular season came in game-winning fashion, 12/19/15 vs. TEX... Recorded a three-game assist streak, 2/19/16-2/23/16...Tallied two assists, 4/3/16...Played in nine Calder Cup Playoff games and produced three points (2-1-3) and a plus-three rating...Potted his first goal of the postseason in Game 3 of the Central Division Semifinals, 4/26/16 vs. MIL...Netted a shorthanded unassisted goal in Game 1 of the Central Division Finals, 5/5/16 vs. LE, and became just the third Griffins defenseman to score either a shorthanded goal or an unassisted goal in a playoff game. 2014-15: Tallied two assists in 11 games with Detroit before being assigned to Grand Rapids for the duration of the season...Appeared in 32 games with Grand Rapids and contributed seven points (1-6—7), 12 PIM and a plus-16 rating...Made his return to the Griffins, 1/31/15 vs. MIL...Tallied his lone goal of the season, the game-winner, while registering a plus-two rating, 2/28/15 at CHI...Skated in all 16 playoff games for Grand Rapids and picked up three assists and eight PIM. 2013-14: Spent his first full NHL season as a member of the Red Wings, tallying six points (1-5-6) and 36 PIM in 75 regular season games...Suited up in five playoff games with Detroit...Collected an assist in his second game of the season, 10/14/13 at BOS...Put away his lone goal of the season, 2/6/14 at FLA...Notched an assist in the season finale, 4/13/14 at STL. 2012-13: Won the Calder Cup with the Griffins...Split his season between Grand Rapids and Detroit...Suited up in 37 regular season AHL games, tallying six points (2-4—6), 23 PIM and a plus-six rating... Appeared in 18 postseason games en route to winning the Calder Cup, tallying one assist and 10 PIM along the way...Skated in 31 regular season games with the Wings and scored five points (1-4—5)...Made his NHL debut and scored his first goal in the same game, 1/21/13 at CBJ...Notched his first NHL assist, 2/17/13 at MIN...Made three postseason appearances with the Wings...Made his Stanley Cup Playoff debut, 5/4/13 vs. ANA. 2011-12: Served as a "black ace" with Detroit during the 2012 Stanley Cup Playoffs...One of three Griffins to skate in all 76 games after being limited to 37 as a first-year pro...Tallied 19 points (8-11—19) and 41 PIM...Ranked second among the team's blueliners in goals...Tied for the team lead with two unassisted goals and tied for fifth with three power play markers...Scored his first AHL goal since 4/20/09 on 11/12/11 vs. RCH...Matched a career high with a four-game point streak, 12/31/11-1/11/12, including a career-best three-game goal streak, 12/31/11-1/7/12...Recorded his first multi-point game of the season, 1/6/12 at ABB and notched the overtime-winning goal against the same club the following night...Registered eight points (5-3-8)

in a 10-game stretch, 12/31/11-1/25/12, **2010-11:** Served as a "black ace" with Detroit during the 2011 Stanley Cup Playoffs...Limited to 37 games as a rookie with the Griffins due to injury, earning three points (0-3—3) and 25 PIM...Notched one assist in a three-game stint with ECHL Toledo in early December. 2009-10: Won a gold medal with the United States following a 6-5 overtime win against host Canada at the World Junior Championship... Registered two assists and a plus-one rating in seven games to help the United States to just its second goal medal (2004) in the history of the tournament...Earned two assists and two PIM in six games with Grand Rapids upon the completion of his final OHL campaign...Named to the OHL Eastern Conference All-Star Team...Captained Kingston and ranked second among Frontenacs' blueliners with 27 points (6-21—27) in 58 games, while his career-high 71 PIM stood sixth overall on the club...Finished among Kingston's playoff leaders with 12 PIM (2nd) and a plus-two rating (T5th) through seven postseason contests. 2008-09: Made his AHL debut with the Griffins at the end of his junior season, tallying five points (1-4-5) in six contests...Earned an assist during his AHL debut, 3/29/09 at PHI, which began a four-game point streak, 3/29/09-4/5/09...Notched his first multi-point game in the AHL with two assists, 4/5/09 at RCH...Helped the Griffins reach the North Division Finals, tying for both the team lead among defensemen and fourth overall on the club with five points (1-4—5) in eight playoff appearances...His four playoff assists finished fifth overall on the club...Tallied two points (1-1—2) in just his third-ever AHL playoff game, 4/20/09 vs. HAM...Began his third OHL campaign with Barrie, where he tallied 13 points (1-12—13) and 19 PIM in 25 games before being traded to Kingston...Registered 19 points (6-13—19) and 32 PIM in 35 games for the Frontenacs, tying for first among team defensemen in goals...His season totals of 60 games played, seven goals, 25 assists and 32 points all marked career highs. 2007-08: Logged 50 games for Barrie, leading Colts' defensemen in each point category with 20 points (5-15-20)...Each of his five goals came on the power play, which led team blueliners and tied for sixth overall on the club...Earned one assist and four PIM through eight playoff contests. 2006-07: Led Barrie's rookie defensemen and placed fourth among the team's first-year players with 12 points (2-10—12) in 47 games...Had one assist and two PIM in five postseason games for the Colts.

AHL CAREER HIGHS

Games Played: 76, 2011-12 Goals: 8, 2011-12

Assists: 15, 2011-12 Points: 19, 2011-12 PIM: 41, 2011-12

Goal Streak: 3, 12/31/11-1/7/12

Assist Streak: 3, 2/19/16-2/23/16

Point Streak: 4, twice (MR: 12/31/11-1/11/12) Goals, Game: 1, 21 times (MR: 4/11/18 GR at TEX) Assists, Game: 2, three times (MR: 4/3/16 GR at RCH)

Points, Game: 2, four times (MR: 4/3/16 GR at RCH) PIM, Game: 15, 1/19/13 GR at RFD

FIRSTS

AHL Game: 3/29/09 GR at PHI NHL Game: 1/21/13 DET at CBJ
AHL Point: 3/29/09 GR at PHI (assist) NHL Point: 1/21/13 DET at CBJ (goal)


AHL Goal: 4/4/09 GR at HAM (Cedrick Desjardins) NHL Goal: 1/21/13 DET at CBJ (Sergei Bobrovsky)

		Regular Season								Playo	offs	
Season	Team	League	GP	G	Α	PTS	PIM	GP	G	A	PTS	PIM
2006-07	Barrie	OHL	47	2	10	12	20	5	0	1	1	2
2007-08	Barrie	OHL	50	5	15	20	44	8	0	1	1	4
2008-09	Barrie	OHL	25	1	12	13	19					
	Kingston	OHL	35	6	13	19	32					
	Grand Rapids	AHL	6	1	4	5	0	8	1	4	5	2
2009-10	Kingston	OHL	58	6	21	27	71	7	0	0	0	12
	Grand Rapids	AHL	6	0	2	2	2					
2010-11	Grand Rapids	AHL	37	0	3	3	25					
	Toledo	ECHL	3	0	1	1	0					
2011-12	Grand Rapids	AHL	76	8	11	19	41					
2012-13	Detroit	NHL	31	1	4	5	15	3	0	0	0	0
	Grand Rapids	AHL	37	2	4	6	23	18	0	1	1	10
2013-14	Detroit	NHL	75	1	5	6	36	5	0	0	0	0
2014-15	Grand Rapids	AHL	32	1	6	7	12	16	0	3	3	8
	Detroit	NHL	11	0	2	2	6					
2015-16	Grand Rapids	AHL	74	1	15	16	30	9	2	1	3	0
2016-17	Grand Rapids	AHL	62	3	8	11	32	17	1	3	4	12
	Detroit	NHL	5	0	0	0	0					
2017-18	Grand Rapids	AHL	70	5	10	15	29	5	1	2	3	2
	Detroit	NHL	1	0	0	0	0					
	NHL TOTALS	123	2	11	13	57	8	0	0	0	0	
	GRIFFINS/AHL TOTALS		400	21	63	84	194	73	5	14	19	34
	PRO TOTALS		526	23	75	98	251	81	5	14	19	34

52 DYLAN McILRATH

Defenseman (MAK-ihl-rath)

Height: 6'4" Weight: 235 Shoots: Right Born: 4/20/92 in Winnipeg, Manitoba Drafted: N.Y. Rangers' 1st choice, 10th overall, in 2010 NHL Entry Draft



Alternate captain...Third season as a Griffin...Seventh year pro...Traded by New York Rangers to Florida in exchange for Steven Kampfer and a conditional third-round pick in the 2018 NHL Draft, 11/8/16...Traded by Florida to Detroit in exchange for Thomas Vanek and a conditional third-round pick in 2017 NHL Entry Draft, 3/1/17...Assigned by Detroit, 3/1/17...Re-signed to a two-year contract by Detroit, 6/29/17...Assigned by Detroit, 10/2/17...Assigned by Detroit, 10/2/17...Assigned by Detroit, 10/2/17...

Career Highlights: 2017 Calder Cup champion with Grand Rapids...Established a career high with seven goals while tying a career mark with 17 points in 2017-18...Led the Griffins with 119 PIM in 2017-18...Made his NHL debut with the New York Rangers, 12/12/13 vs. CBJ...Registered his first NHL fight, 12/15/13 vs. CGY...Notched his first career NHL goal with New York, 12/15/15 vs. EDM...Finished second on the Rangers in regular

season PIM during 2015-16 despite playing only 34 games.

2017-18: In his first full season with the Griffins, set a career high with seven goals and tied a career high with 17 points (7-10—17)...One of two Griffins (Corey Elkins) to play in all 76 games...One of 11 Griffins overall to play in all 76 since the league adopted a 76-game schedule in 2011-12...Team-high 119 PIM ranked fifth among league defensemen and tied for 12th among all skaters...Added a plus-one rating and four PIM in five Calder Cup Playoff games...Scored his first goal as a Griffin in the season opener. 10/6/17 vs. MB...Recorded a goal in his 300th career game as a pro, 12/29/17 vs. CLE...Matched a career-high with three points behind a career-high two goals and an assist while skating in his 300th AHL game, 4/12/18 at SA. 2016-17: Split the season between five teams...Logged four PIM in one game with the New York Rangers and totaled 11 PIM with AHL Hartford in four games...After being traded by New York to Florida on Nov. 8, scored a goal and had 10 PIM with the Panthers before recording four points (1-3-4) and 28 PIM in AHL Springfield...Concluded the season with the Griffins, tallying four points (0-4—4) and 42 PIM in 21 contests...Skated in all 19 postseason games, contributing five points (0-5—5) and 25 PIM and helping Grand Rapids win the Calder Cup... Finished the postseason tied for the team lead and tied for fifth in the AHL with a plus-10 rating...Plus-10 tied for the second-best rating in a single postseason in Griffins history... Made his Griffins debut, 3/3/17 at SA...Recorded his first point as a Griffin on an assist, 3/18/17 at CHI...Notched a season-high two points behind a pair of assists, 3/26/17 at MIL. 2015-16: In his first full NHL season, registered four points (2-2-4), a plus-seven rating and 64 PIM in 34 games with New York...Appeared in one Stanley Cup Playoff game...Tied for fifth among NHL rookie defensemen in plus/minus rating with a plus-seven mark...Finished second on the Rangers in regular season PIM during 2015-16 despite playing only 34 games...Led NHL rookie defensemen and tied for fourth overall among all NHL rookies with 2.7 hits per game...Posted his first NHL point on an assist, 12/11/15 at EDM...Scored his first NHL goal, 12/15/15 vs. EDM, and became the first Rangers rookie defenseman to tally a goal since Ryan McDonagh on April 9, 2011...Made his Stanley Cup Playoff debut, 4/16/16 at PIT. 2014-**15:** Tallied a career-high-tying 17 points (6-11—17) and a plus-five rating in 73 games with Hartford...Totaled 165 PIM to rank third among AHL defensemen...Added two points and 23 PIM in 15 Calder Cup Playoff games... Made one appearance with the New York Rangers and logged nine PIM...Totaled 13 AHL fights...Strung together a season-high three-game point streak, 1/3/15-1/10/15...Notched a season-high three points with a career-high three assists, 2/21/15 at LV. 2013-14: Scored a career-high 17 points (6-11—17) and had a plus-two rating in 62 games with Hartford...165 PIM ranked sixth among AHL defensemen...Two of his six goals were game-winners, the most among team defensemen...Totaled 13 AHL fights...Made his NHL debut with the New York Rangers, appearing in two games and totaling seven PIM...Made his NHL debut, 12/12/13 vs. CBJ...Recorded his first NHL fight, 12/15/13 vs. CGY...Banked his first pro goal, 10/6/13 vs. ALB...Piled up a season-high 27 PIM, 11/23/13 at SPR. 2012-13: In his first full professional season, tallied five points (0-5—5), a plus-seven rating and 125 PIM in 45 games with Connecticut...125 PIM led rookie defensemen and ranked third among all AHL first-year players... Plus-seven rating ranked second among Connecticut rookies and tied for fifth among the team's blueliners...Missed the first 29 games of the season due to injury...Had 13 fights...Recorded his first pro point on an assist, 1/15/13 at POR...Scored a season-high two points with two assists, 3/24/13 vs. BNG. 2011-12: In his final junior campaign with Moose Jaw, appeared in 52 games, logging 23 points (3-20—23), a plus-seven rating and 127 PIM...Among team defensemen, 23 points tied for second while 20 assists placed second...Established a WHL career high in assists...127 PIM finished second on the team...Contributed six points (0-6—6), the most among team defensemen, and 12 PIM in 14 postseason games...Skated in five Calder Cup Playoff games with Connecticut after the WHL season ended and totaled nine PIM...Made his professional playoff debut, 5/4/12 vs. NOR. 2010-11: Posted 23 points (5-18—23), an even rating and 153 PIM in 62 games with Moose Jaw...Added 15 PIM in six playoff games...153 PIM ranked seventh among league defensemen...Appeared in two games with Connecticut after the WHL season concluded and tallied seven PIM...Made his professional debut, 4/9/11 vs. BRI. 2009-10: Totaled 24 points (7-17—24), a plus-20 rating and 169 PIM while playing in 65 games with Moose Jaw...169 PIM led the team while playing third among

league defensemen and seventh overall...One of 10 players leaguewide to have a plus-20 or better rating and 100 or more PIM...24 points tied for third among team defensemen...Contributed one assist and 21 PIM in seven playoff games...Selected to participate in the 2010 Canadian Hockey League Top Prospects Game on Jan. 20 as a member of Team Orr. **2008-09:** Tallied four points (1-3—4) and 102 PIM in 53 games during his first WHL season with Moose Jaw...102 PIM placed ninth among rookies and fourth among first-year blueliners.

Personal: Lives in Winnipeg...Married his wife, Melissa, in 2018...Has a Bernese Mountain Dog named Leo... Has one brother...Best friend in hockey is Calvin Pickard...Greatest hockey memory is winning the 2017 Calder Cup...Started playing hockey at the age of five...First position was as a center...Hockey nicknames are Big Mac and Diesel...Hockey idol as a youth was Mark Messier...Greatest influence on his hockey career has been his dad...Interested in owning a dog ranch after his playing career...Greatest personal obstacle he's overcome is knee surgery...Supports the Children's Wish Foundation...An interesting fact about him is he has a seven-foot wingspan...If he could trade places for a day with another occupation, he would be a cheese tester...Also played football, baseball, volleyball and basketball growing up...Favorite food is tacos...Enjoys listening to the Red Hot Chili Peppers...Favorite movie is *Forrest Gump.*...Favorite television show is *Better Call Saul*...Favorite author is Anthony Bourdain...Favorite vacation place is Spain...Favorite sport team is the Vikings...Favorite sport to watch is football.

AHL CAREER HIGHS

Games Played: 76, 2017-18

Goals: 7, 2017-18

Assists: 11, twice (MR: 2014-15)
Points: 17, three times (MR: 2017-18)

PIM: 165, twice (MR: 2014-15)

Goal Streak: 2, twice (MR: 1/9/15-1/10/15)

Assist Streak: 2, five times (MR: 10/20/17-10/21/17)

Point Streak: 3, 1/3/15-1/10/15 Goals, Game: 2, 4/12/18 GR at SA Assists, Game: 3, 2/21/15 HFD at LV

Points, Game: 3, twice (MR: 4/12/18 GR at SA)

PIM, Game: 27, 11/23/13 HFD at SPR

FIRSTS

AHL Game: 4/9/11 CT vs. BRI NHL Game: 12/12/13 NYR vs. CBJ

AHL Point: 1/15/13 CT at POR (assist)

NHL Point: 12/11/15 NYR at EDM (assist)

AHL Goal: 10/6/13 HFD vs. ALB (Keith Kinkaid) NHL Goal: 12/15/15 NYR vs. EDM (Anders Nilsson)

				Regul	lar Se	ason				Playe	offs	
Season	Team	League	GP	Ğ	Α	PTS	PIM	GP	G	Á	PTS	PIM
2008-09	Moose Jaw	WHL	53	1	3	4	102					
2009-10	Moose Jaw	WHL	65	7	17	24	169	7	0	1	1	21
2010-11	Moose Jaw	WHL	62	5	18	23	153	6	0	0	0	15
	Connecticut	AHL	2	0	0	0	7					
2011-12	Moose Jaw	WHL	52	3	20	23	127	14	0	6	6	12
	Connecticut	AHL						5	0	0	0	9
2012-13	Connecticut	AHL	45	0	5	5	125					
2013-14	Hartford	AHL	62	6	11	17	165					
	New York Rangers	NHL	2	0	0	0	7					
2014-15	Hartford	AHL	73	6	11	17	165	15	0	2	2	23
	New York Rangers	NHL	1	0	0	0	9					
2015-16	New York Rangers	NHL	34	2	2	4	64	1	0	0	0	0
2016-17	New York Rangers	NHL	1	0	0	0	4					
	Hartford	AHL	4	0	0	0	11					
	Florida	NHL	5	1	0	1	10					
	Springfield	AHL	18	1	3	4	28					
	Grand Rapids	AHL	21	0	4	4	42	19	0	5	5	25
2017-18	Grand Rapids	AHL	76	7	10	17	119	5	0	0	0	4
	NHL TOTALS		43	3	2	5	94	1	0	0	0	0
	GRIFFINS TOTALS		97	7	14	21	161	24	0	5	5	29
	AHL TOTALS		301	20	44	64	662	44	0	7	7	61
	PRO TOTALS		344	23	46	69	756	45	0	7	7	61

22 WADE MEGAN

Center (MEE-guhn)

Height: 6'1" Weight: 190 Shoots: Left Born: 7/22/90 in Canton, N.Y.

Drafted: Florida's 6th choice, 138th overall, in 2009 NHL Entry Draft



Alternate captain...First season as a Griffin...Sixth year pro...Signed as a free agent by Portland (AHL), 6/9/15...Signed as a free agent by St. Louis, 7/2/16...Signed to a one-year contract by Detroit, 7/1/18...Assigned by Detroit, 9/28/18.

Career Highlights: In 2016-17, named to the AHL First All-Star Team and won the Willie Marshall Award as the league's leading goal scorer (33)...Totaled one goal in four NHL appearances with St. Louis...Helped Cincinnati reach the ECHL Kelly Cup Finals in 2014.

2017-18: Skated in 63 games with the Chicago Wolves and tallied 33 points (11-22—33), a plus-seven rating and 52 PIM...Ranked among the team's leaders in points (8th), goals (10th), assists (7th), plus-minus (10th), PIM (3rd) and shots (177, 4th)...Totaled a teamhigh two goals in three Calder Cup Playoff games...Registered eight multi-point games

in the regular season...Scored a season-high three points on two occasions, 12/16/17 vs. IA and 12/30/17 vs. RFD... Made his NHL season debut with St. Louis, 10/9/17 at NYI, and recorded 8:21 time on ice...Played in his 300th career AHL game, 1/20/18 vs. BAK. 2016-17: In his first season with the Chicago Wolves, named to the AHL First All-Star Team and won the Willie Marshall Award after pacing the AHL with 33 goals...Skated in 73 games with Chicago, posting career highs in points (33-33—66), goals (33), assists (33), plus-minus rating (+27) and PIM (57)... Placed as one of the AHL's leaders in points (T4th) and plus-minus (T4th)...Led the Wolves in goals, shots (194) and plus-minus, while also ranking as one of the team's leaders in points (2nd), assists (3rd), power play goals (6, T4th) and PIM (T5th)...Registered one assist and four PIM in five Calder Cup Playoff games...Appeared in three games with the St. Louis Blues during his first stint in the NHL and banked one goal while averaging 8:48 of ice time... Scored his first NHL goal in his debut, 12/22/16 at TBL...Logged six multi-goal games and 18 multi-point outings... Tallied his first career hat trick as part of a career-high four-point game, 12/28/16 CHI at RFD...Produced 10 points (5-5—10) during a career-high eight-game point streak, 3/25/17-4/13/17...Scored 10 points (6-4—10) during a fivegame point run, 12/18/16-12/30/16...Tallied two four-game goal streaks, 12/18/16-12/28/16 and 3/25/17-4/1/17... Recorded three-straight two-point games, 2/10/17-2/12/17. 2015-16: In his first full season in the AHL, played in a career-high 75 games with the Portland Pirates and contributed 23 points (14-9—23), a plus-10 rating and 53 PIM...Led the club with seven shorthanded goals while also ranking as one of the team's leaders in overall goals (T4th), plus-minus (T3rd), PIM (8th) and shots (145, 3rd)...Paced the AHL in shorthanded tallies...Showed 10 PIM in five Calder Cup Playoff games. 2014-15: Tallied 13 points (8-5—13) and 44 PIM in 59 games with the San Antonio Rampage...Also appeared in five games with the ECHL's Cincinnati Cyclones and recorded seven points (4-3—7), a plus-four rating and 12 PIM...Skated in three games during his Calder Cup Playoff debut with the Rampage... Appeared in his first Calder Cup Playoff contest, 4/23/15 at OKC...Three shorthanded goals tied for the Rampage team lead and tied for second in the AHL. 2013-14: In his first full professional season, appeared in 43 games with the San Antonio Rampage and 16 with the Cincinnati Cyclones...Registered 17 points (11-6—17) and 18 PIM with San Antonio...Ranked sixth on the Rampage in goals...Produced 20 points (13-7—20), a plus-seven rating and 11 PIM in 16 contests with Cincinnati...Placed second on the Cyclones with 1.25 points/game...Helped Cincinnati reach the ECHL Kelly Cup Finals after scoring 13 points (10-3—13) in 22 playoff games...Ranked fourth on the team in postseason scoring and second in goals...10 playoff goals finished third in the ECHL...Played under Ben Simon in Cincinnati, helping Simon become the second head coach in ECHL history to reach the Kelly Cup Finals in his first season. 2012-13: Served as captain during his senior season at Boston University and tallied 29 points (16-13—29), a plus-four rating and 50 PIM...Led the Terriers with 140 shots and ranked as one of the team's leaders in points (5th), goals (T2nd), assists (T6th) and PIM (4th)...Tied for 19th in Hockey East in points...Made his AHL debut with San Antonio after his college season concluded and scored one goal in 13 games...Potted his first pro goal in his debut, 3/28/13 vs. GR. 2011-12: As a junior at Boston University, played in all 39 games and led the team with 20 goals while placing sixth with 29 points (20-9—29)...57 PIM ranked sixth on the team...Finished seventh in Hockey East in goal scoring...Team-high nine power play goals tied for fourth in the conference...Responsible for nine points (4-5—9) during a season-high five-game point streak, 1/13/12-1/27/12. 2010-11: Tallied 13 points (8-5—13) and 32 PIM in 39 games with Boston University as a sophomore...One of six Terriers to appear in all 39 contests. 2009-10: Showed 12 points (5-7—12) and 22 PIM in 35 games with Boston University as a freshman...Runner-up for Hockey East Rookie of the Month in January.

Personal: Fiancee is Alex Casstevens...Has two dogs, Kita and Millie...Earned a history degree from Boston University...Has five siblings...Greatest hockey memory is scoring his first NHL goal...Started playing hockey at the age of five...First position was as a center...Hockey nickname is Meegs...Hockey idol as a youth was Brett Hull... Greatest influence on his hockey career has been his mom and dad...Plans to continue working with the NoCo Hockey Skill Development Camp after his playing career...First job was as a barback...Greatest personal obstacle he's overcome is starting his own business...Proudest achievement is playing in the NHL...Most exciting places he's visited are the Roman Forum and Colosseum and The Vatican...If he could trade places for a day with another occupation, he would be a real estate investor...Also played soccer, golf and baseball growing up...Owns NoCo Hockey, a skill development camp...Favorite quote is "the world stands aside for those who know where they are going"...Favorite foods are steak and shrimp scampi...Favorite music artist is Eric Church...Favorite television show is The Office...Favorite website is nocohockey.com...Favorite book is The Alchemist by Paulo Coelho...Favorite vacation sports are Italy or the Bahamas...Favorite sports teams are the Boston University Terriers...Favorite sport to watch is soccer.

AHL CAREER HIGHS

Games Played: 75, 2015-16

Goals: 33, 2016-17 Assists: 33, 2016-17 Points: 66, 2016-17 PIM: 57, 2016-17

Goal Streak: 4, twice (MR: 3/25/17-4/1/17)

Assist Streak: 3, three times (MR: 2/15/18-2/18/18)

Point Streak: 8, 3/25/17-4/13/17

Goals, Game: 3, 12/28/16 CHI at RFD

Assists, Game: 2, 12 times (MR: 3/22/18 CHI at CLE)

Points, Game: 4, 12/28/16 CHI at RFD PIM, Game: 17, twice (MR: 11/30/16 CHI vs. TEX)

FIRSTS

AHL Game: 3/28/13 SA vs. GR NHL Game: 12/22/16 STL at TBL
AHL Point: 3/28/13 SA vs. GR (goal) NHL Point: 12/22/16 STL at TBL (goal)


AHL Goal: 3/28/13 SA vs. GR (Petr Mrazek) NHL Goal: 12/22/16 STL at TBL (Andrei Vasilevskiy)

							Playo	offs				
Season	Team	League	GP	Ğ	Α	PTS	PIM	GP	G	Á	PTS	PIM
2009-10	Boston University	H-East	35	5	7	12	22					
2010-11	Boston University	H-East	39	8	5	13	32					
2011-12	Boston University	H-East	39	20	9	29	57					
2012-13	Boston University	H-East	38	16	13	29	50					
	San Antonio	AHL	13	1	0	1	0					
2013-14	Cincinnati	ECHL	16	13	7	20	11	22	10	3	13	12
	San Antonio	AHL	43	11	6	17	18					
2014-15	Cincinnati	ECHL	5	4	3	7	12					
	San Antonio	AHL	59	8	5	13	44	3	0	0	0	0
2015-16	Portland	AHL	75	14	9	23	53	5	0	0	0	10
2016-17	Chicago	AHL	73	33	33	66	57	5	0	1	1	4
	St. Louis	NHL	3	1	0	1	0					
2017-18	St. Louis	NHL	1	0	0	0	0					
	Chicago	AHL	63	11	22	33	52	3	2	0	2	2
	NHL TOTALS		4	1	0	1	0					
	AHL TOTALS		326	78	75	153	224	16	2	1	3	16
	PRO TOTALS		351	96	85	181	247	38	12	4	16	28

32 BRYAN MOORE

Left Wing

Height: 5'11" Weight: 200 Shoots: Left Born: 5/25/94 in Indian Trail, N.C.



First season as a Griffin...Fourth year pro...Signed to a one-year contract, 7/26/18.

Career Highlights: Placed fifth in the ECHL in PIM with 218 in 2017-18...Posted professional career highs in points (51), goals (27) and assists (24) in 50 ECHL games during the 2016-17 season...Played in an AHL career-high 29 games with San Diego as a rookie in 2015-16.

2017-18: Skated in seven games with the San Jose Barracuda and recorded six PIM... Tallied 48 points (21-27—48) and a career-high 218 PIM in 57 games with the ECHL's Allen Americans...Led Allen in PIM and also ranked as one of the club's leaders in points (6th), goals (2nd) and assists (6th)...Placed fifth in the ECHL in PIM...One of three players in the ECHL with 40 or more points and 200 or more PIM...Showed two points (1-1—2)

and 11 PIM in seven Kelly Cup Playoff games...Logged 19 points (8-11—19) during a season-high nine-game point streak, 11/19/17-12/20/17...Tallied a seven-game assist streak, 11/24/17-12/20/17, and a four-game goal streak, 12/1/17-12/19/17, both season highs...Totaled nine games with 10 or more PIM. 2016-17: Appeared in games for four teams, including two each in the AHL and ECHL...Totaled a career-high 51 points (27-24—51), a plus-26 rating and 140 PIM in 50 combined games between the ECHL's Orlando Solar Bears (0-0-0, 27 PIM in six GP) and Allen Americans (27-24—51, plus-28 rating and 113 PIM in 44 GP)...Traded from Orlando to Allen, 11/15/16...Totaled two points (1-1—2), a plus-three rating and 12 PIM in four AHL games between San Jose (1-1—2, plus-two rating and 12 PIM in two GP) and Manitoba (0-0—0 and plus-one rating in two GP)...Skated in five Kelly Cup Playoff contests with Allen, contributing six points (3-3-6) and 17 PIM...Tied for 14th in the ECHL in plus-minus rating...Ranked as one of Allen's team leaders in points (4th), goals (3rd), assists (8th), plus-minus (T2nd) and PIM (2nd)...Logged 18 points (13-5—18) during a season-high 11-game point streak, 12/16/16-1/13/17...Tallied a six-game goal streak, 12/16/16-12/28/16...Recorded three hat tricks on the ECHL season...Made his AHL season debut, 1/21/17 at ONT. 2015-16: In his first professional season, posted seven points (2-5—7) and 35 PIM in 29 games with the San Diego Gulls and 23 points (8-15—23), a plus-10 rating and 42 PIM in 19 contests with the ECHL's Utah Grizzlies...Made his pro postseason debut, skating in nine games with Utah during the Kelly Cup Playoffs and finished with seven points (2-5—7) and 20 PIM...Ranked sixth on the Grizzlies in postseason scoring...Made his AHL debut, 10/10/15 vs. GR...Produced his first AHL point on an assist, 11/5/15 at ONT...Scored his first AHL goal, 2/5/16 vs. STK...Led all Utah rookies in PIM and placed third in points...Posted a season-high five points (2-3—5) in his third career ECHL game, 11/27/15 vs. ALN...Named the ECHL Player of the Week for Nov. 23-29 after picking up seven points (2-5—7) in two games during the week. 2014-15: In his final OHL campaign, tallied 50 points (23-27—50), a plus-27 rating and 110 PIM in 59 games with the Sault Ste. Marie Greyhounds...Ranked among the team's leaders in points (8th), goals (10th) and PIM (3rd)...Placed 18th in the league in PIM...Finished seventh on the club in postseason point production with 13 (7-6—13) in 14 contests. 2013-14: Combined for 63 points (25-38—63), a plus-seven rating and 100 PIM in 58 games between Sarnia (11-24—35 and 67 PIM in 31 GP) and Sault Ste. Marie (14-14—28, a plus-11 rating and 33 PIM in 27 GP) in the OHL...Set OHL career highs in points, goals and assists...Concluded the campaign with Sault Ste. Marie and finished second on the team in points, fourth in goals, second in assists and first in PIM... Showed three points (2-1—3) in seven playoff contests with Sault Ste. Marie...Tallied a season-high 11-game point streak, 12/29/13-1/24/14...Scored a hat trick as part of a four-point game, 2/22/14 vs. ER. 2012-13: In his first OHL season, recorded 30 points (11-19—30) and 45 PIM in 64 appearances with Sarnia...Finished eighth on the team in points, tied for sixth in goals and tied for seventh in assists...Added one goal in three playoff games...Had an assist in his OHL debut, 10/5/12 vs. OS. **2011-12:** In his final season in the USHL, showed 17 points (7-10—17) and 33 PIM in 43 games with the Sioux Falls Stampede...Ranked seventh on the team in points, tied for sixth in goals and fifth in assists. **2010-11:** In his first USHL season with Sioux Falls, compiled 19 points (10-9—19) and 68 PIM in 49 contests... Among league rookies, placed 11th in PIM and tied for 14th in goals...Showed one goal in seven postseason games.



AHL CAREER HIGHS

Games Played: 29, 2015-16

Goals: 2, 2015-16 Assists: 5, 2015-16 Points: 7, 2015-16 PIM: 35, 2015-16

Goal Streak: N/A

Assist Streak: N/A

Point Streak: 2, 2/5/16-2/6/16

Goals, Game: 1, three times (MR: 1/25/17 SJ at STK) Assists, Game: 1, six times (MR: 1/25/17 SJ at STK)

Points, Game: 2, 1/25/17 SJ at STK PIM, Game: 12, 1/25/17 SJ at STK

FIRSTS

AHL Game: 10/10/15 SD vs. GR

AHL Point: 11/5/15 SD at ONT (assist)

AHL Goal: 2/5/16 SD vs. STK (Joni Ortio)

			Regular Season							Playo	offs	
Season	Team	League	GP	Ğ	Α	PTS	PIM	GP	G	Á	PTS	PIM
2010-11	Sioux Falls	USHL	49	10	9	19	68	7	1	0	1	4
2011-12	Sioux Falls	USHL	43	7	10	17	33					
2012-13	Sarnia	OHL	64	11	19	30	45	3	1	0	1	0
2013-14	Sarnia	OHL	31	11	24	35	67					
	Sault Ste. Marie	OHL	27	14	14	28	33	7	2	1	3	10
2014-15	Sault Ste. Marie	OHL	59	23	27	50	110	14	7	6	13	21
2015-16	San Diego	AHL	29	2	5	7	35					
	Utah	ECHL	19	8	15	23	42	9	2	5	7	20
2016-17	Orlando	ECHL	6	0	0	0	27					
	Allen	ECHL	44	27	24	51	113	5	3	3	6	17
	Manitoba	AHL	2	0	0	0	0					
	San Jose	AHL	2	1	1	2	12					
2017-18	Allen	ECHL	57	21	27	48	218	7	1	1	2	11
	San Jose	AHL	7	0	0	0	6					
	AHL TOTALS		40	3	6	9	53					
	PRO TOTALS		166	59	72	131	453	21	6	9	15	48

35 PAT NAGLE

Goaltender

Height: 6'2" Weight: 195 Catches: Left Born: 9/21/87 in Bloomfield, Mich.



Second season as a Griffin...Eighth year pro...Signed to a one-year contract, 7/27/17... Assigned to Toledo (ECHL), 9/30/17...Signed to a one-year contract, 7/12/18.

Career Highlights: Enjoyed his best year as a professional in 2017-18, posting a careerand league-high 37 wins with the ECHL's Toledo Walleye...Recorded a career-best 0.924
save percentage and tied his career-high with a 2.23 GAA in 2017-18...Named to the
2017-18 All-ECHL Second Team...Won the 2012 Kelly Cup with Florida and led the ECHL
with a 1.42 postseason GAA...Ranks among Ferris State's all-time leaders with 45 wins
(3rd), a 2.32 GAA (3rd) and a 0.916 save percentage (T2nd)...Earned NAHL Rookie of the
Year honors with St. Louis in 2006-07...Helped St. Louis win the 2007 Robertson Cup as
NAHL champions.

2017-18: Enjoyed his best year as a professional, setting career highs with 37 wins and a 0.924 save percentage while tying his career-best with a 2.23 GAA as part of a 37-6-4 record in 50 games played with the ECHL's Toledo Walleye...Led the ECHL in wins and games played while placing among the league's leaders in GAA (6th), save percentage (5th) and shutouts (3, T4th)...37 victories established a Toledo record and tied for the third-most in ECHL history, falling just one shy of the record...Named to the All-ECHL Second Team...Helped the Walleye to a Central Division title and the second-best record in the ECHL...Participated in his first ECHL All-Star Game...Named the ECHL Goaltender of the Month for November after finishing 7-1-1 with a 2.66 GAA and a 0.907 save percentage in nine appearances...Selected as the ECHL Goaltender of the Month for February after concluding the month 8-0-0 with one shutout, a 1.72 GAA and a 0.942 save percentage in nine games...Posted a 10-game winning streak, 1/27/18-3/2/18, as part of his franchise-record 17-game point run (15-0-2 from 1/24/18-3/18/18)...Posted a 6-4 mark, a 2.56 GAA and a 0.919 save percentage in 10 Kelly Cup Playoff appearances. 2016-17: Appeared in 25 games with the ECHL's Fort Wayne Komets, tallying a 15-3-4 record, a career-best 2.23 GAA, a 0.916 save percentage and two shutouts...If he had enough minutes to qualify, he would have placed third in the ECHL in GAA and eighth in save percentage...Helped the Komets reach the second round of the Kelly Cup Playoffs, posting a 5-4 record, a 2.58 GAA and a 0.906 save percentage...Appeared in his 200th ECHL game, 10/21/16 at KAL...Won his first three starts of the season before suffering an injury in his fourth game, 10/28/16 vs. ALN...Made a season-high 34 saves while facing a season-high 37 shots to earn the victory in his first start returning from injury, 2/3/17 vs. RC...Stopped all 21 shots for his first shutout of the season, 2/17/17...Shutout kicked off a season-high six-game unbeaten streak (4-0-2), 2/17/17-3/5/17...Won four of his last five starts of the season. 2015-16: Appeared in 51 games with ECHL Fort Wayne and tied for second in the league with 28 wins after posting a 28-12-8 record...Paced the ECHL with five shutouts...51 games played and 2969 minutes both placed second in the league...Ranked 12th on the circuit with a 2.36 GAA and tied for 14th with a 0.915 save percentage...28 wins established a professional career high...Posted a 9-6 mark in the postseason and ranked sixth in the league with a 2.37 GAA...Stopped a season-high 37 saves in a shutout, 12/31/15 vs. IND...Enjoyed a five-game winning streak during which he posted a 1.00 GAA and a 0.960 save percentage, 1/13/16-1/22/16...Notched two shutouts in the postseason, tied for most in the league. 2014-15: Played in 33 games with ECHL Fort Wayne, posting a 23-7-2 record, a 2.48 GAA and a 0.907 save percentage...Appeared in a total of five AHL contests with three different teams, including two in Grand Rapids and Rochester and one in Utica...Posted a 0-2-0 record, a 4.53 GAA and a 0.886 save percentage in two games with Rochester...Tallied a 1-0-0 mark to go along with a 0.78 GAA and a 0.971 save percentage in two games in Grand Rapids...Earned his first AHL victory as a member of the Griffins and stopped 29 of 30 shots, 1/23/15 vs. UTI...Finished 0-1-0 with a 3.07 GAA and a 0.893 save percentage in one game with Utica...Ranked among the ECHL's goaltending leaders in wins (11th) and GAA (9th)...Logged a 1.90 GAA during a season-high five-game winning streak that included three overtime victories, 11/27/14-12/13/14...Appeared in five Kelly Cup Playoff games, showing a 3-2 record, a 2.15 GAA and a 0.913 save percentage...Among playoff goalies, ranked ninth in save percentage and third in GAA. 2013-14: As a member of the Idaho Steelheads, ranked among the ECHL's goaltending leaders with 23 wins (T4th), a 2.70 GAA (14th), a 0.918 save percentage (9th), 43 games (4th) and 2530 minutes (4th)...Finished 1-1 with a 3.40 GAA and a 0.906 save percentage in three postseason appearances...Turned aside all 41 shots he faced for his only shutout of the season, 11/22/13 at SF...Stopped 49 of 50 shots, season highs in both saves and shots faced, during a 4-1 victory, 12/28/13 at LV...Enjoyed a five-game point streak (4-0-1), including four consecutive victories, 1/31/14-2/8/14...Named the ECHL Goaltender of the Week for the period of Feb. 3-9. 2012-13: Posted a 14-9-3 record, a 3.02 GAA and a 0.904 save percentage in 31 games with the ECHL's Florida Everblades...Logged his first two AHL games with the Syracuse Crunch, finishing with a 0-1-0 record, a 3.70 GAA and a 0.875 save percentage... Allowed one goal on 11 shots in a relief effort and earned a no decision during his AHL debut, 3/6/13 at TOR... Named the ECHL Goaltender of the Week for the period of Jan. 7-13 after earning three wins and showing a 2.00 GAA and a 0.941 save percentage in three games during the week. 2011-12: In his rookie campaign, totaled a 20-14-3 record, a 2.87 GAA and a 0.905 save percentage in 39 games with the ECHL's Florida Everblades...Among qualified league goaltenders, ranked ninth in wins, 17th in GAA, tied for 18th in save percentage and 11th in

both games played and minutes (2233)...Among rookie goalies, placed fourth in wins, sixth in GAA, eighth in save percentage and fifth in both games played and minutes...Helped the Everblades win the Kelly Cup, posting a 4-1 record while showing a league-best 1.42 GAA and tying for the league lead with a 0.941 save percentage in six postseason appearances...Stopped 23-of-25 shots to earn the win in his first pro start, 10/14/11 vs. GWT...Secured a season-high six-game winning streak, 12/17/11-12/31/11, 2010-11; In his senior season at Ferris State, was named to All-CCHA First Team after compiling an 18-14-5 record, a 2.02 GAA and a 0.923 save percentage...Ranked fifth in the conference in GAA and 12th in save percentage...Hobey Baker Award candidate...18 wins ranked as the second most in a single season in school history after the season ended...2.02 GAA bested his own mark from a season ago and established the lowest single-season GAA in school history...Named the CCHA's Goaltender of the Week on Nov. 8, after stopping 52-of-55 shots during a win and tie against Miami in a weekend set. 2009-10: Registered a 12-10-3 record, a 2.13 GAA and a 0.923 save percentage in 26 games with Ferris State...At season's end, set a single-season school record with a 2.13 GAA and placed second on the program's charts with a 0.923 save percentage...Among goalies nationally, finished sixth in save percentage and ninth in GAA...Named CCHA Goaltender of the Week on Dec. 14, after turning aside 22 shots in a shutout at Western Michigan, 12/11/09. 2008-09: Appeared in 22 games with the Ferris State Bulldogs, posting a 7-11-3 record, a 2.84 GAA and a 0.909 save percentage. 2007-08: In his freshman campaign, appeared in 16 games and posted an 8-7-0 record, a 2.63 GAA and a 0.900 save percentage...CCHA All-Rookie Honorable Mention. 2006-07: Posted a 24-8-4 record to go along with a 2.28 GAA and a 0.920 save percentage in 36 games with the NAHL's St. Louis Bandits...Earned NAHL Rookie of the Year honors after ranking second in the league in GAA and tied for fifth in save percentage...Helped the Bandits win the 2007 Robertson Cup as NAHL playoff champions after tallying a 9-1 mark, a 2.36 GAA and a 0.910 save percentage in 11 postseason appearances.

AHL CAREER HIGHS

Games Played: 5, 2014-15 Wins: 1, 2014-15 Shutouts: N/A

Consecutive Starts: N/A
Consecutive Games Played: N/A

Winning Streak: N/A

Losing Streak (Regulation): 2, 2/28/15-4/3/15 Winless Streak: 2, 2/28/15-4/3/15

Saves, Game: 39, 1/3/15 RCH at ADK Shots Faced, Game: 42, 1/3/15 RCH at ADK Goals Against, Game: 6, 4/3/15 RCH at IA

FIRSTS

AHL Game: 3/6/13 SYR at TOR AHL Shutout: N/A

AHL Win: 1/23/15 GR vs. UTI

				Reg	gular	Seaso	n			Pla	ayof	fs	
Season	Team	League	GP	w	L	O/T	GAA	SO	GP	W	L	GAA	SC
2006-07	St. Louis	NAHL	36	24	8	4	2.28	1	11	9	1	2.36	(
2007-08	Ferris State	CCHA	16	8	7	0	2.63	1					-
2008-09	Ferris State	CCHA	22	7	11	3	2.84	0					-
2009-10	Ferris State	CCHA	26	12	10	3	2.13	1					-
2010-11	Ferris State	CCHA	37	18	14	5	2.02	3					-
2011-12	Florida	ECHL	39	20	14	0	2.87	1	6	4	1	1.42	(
2012-13	Florida	ECHL	31	14	9	0	3.02	0					-
	Syracuse	AHL	2	0	1	0	3.70	0					-
2013-14	Idaho	ECHL	43	23	14	2	2.70	1	3	1	1	3.40	(
2014-15	Fort Wayne	ECHL	33	23	7	1	2.48	1	5	3	2	2.15	(
	Rochester	AHL	2	0	2	0	4.53	0					-
	Grand Rapids	AHL	2	1	0	0	0.78	0					-
	Utica	AHL	1	0	1	0	3.07	0					-
2015-16	Fort Wayne	ECHL	51	28	12	7	2.36	5	16	9	6	2.37	2
2016-17	Fort Wayne	ECHL	25	15	3	4	2.23	2	9	5	4	2.58	(
2017-18	Toledo	ECHL	50	37	6	4	2.23	3	10	6	4	2.56	(
	GRIFFINS TOTALS		2	1	0	0	0.78	0					-
	AHL TOTALS		7	1	4	0	3.23	0					-
	PRO TOTALS		279	161	69	28	2.56	13	49	28	18	2.37	2

12 DAVID POPE

Left Wing

Height: 6'3" Weight: 205 Shoots: Left Born: 9/27/94 in Edmonton, Alberta Drafted: Detroit's 5th choice, 109th overall, in 2013 NHL Entry Draft



First season as a Griffin...First year pro...Signed to a two-year entry-level contract by Detroit, 5/7/18...Assigned by Detroit, 9/29/18.

Career Highlights: Named to the NCHC First All-Star Team as a senior at Nebraska-Omaha in 2017-18...Four-time NCHC Academic All-Conference Team selection...Named to the 2013-14 BCHL Second All-Star Team with West Kelowna.

2017-18: As a senior with the Nebraska-Omaha Mavericks, tallied career highs in points (20-21—41), goals (20), assists (21) and games played (35)...Selected to the NCHC First All-Star Team and the NCHC Academic All-Conference Team...Led the Mavericks in goals, points, power play goals (12) and shots (123), while tying for the team lead in assists...Led the NCHC in power play goals while ranking sixth in the NCHC in points,

third in goals and tied for 15th in assists...Tied for 28th overall in the nation in scoring and finished second overall in power play tallies...Finished second in school history for power play goals in a season...Placed fourth overall in conference scoring with 28 points (14-14-28) in 23 NCHC games...Totaled 12 multi-point games...Named the NCHC Offensive Player of the Week, 10/30/17...Tied school records by recording four assists and five points, 1/12/18 vs. Miami...Scored his first NCAA hat trick, 2/2/18 at St. Cloud State. 2016-17: As a junior at Nebraska-Omaha, tied for third on the club in scoring with 31 points (13-18—31) in 34 games...Ranked third on the Mavericks in goals, tied for fourth in assists and tied for second in power play goals (2nd)...NCHC Academic All-Conference Team... Tied for 19th in the conference in points, tied for 18th in assists and tied for 19th in goals...Tied a school record with four assists, 11/5/16 vs. Colorado College. 2015-16: Scored eight points (4-4-8) and added eight PIM in 31 games with Nebraska-Omaha...NCHC Academic All-Conference Team. 2014-15: In his freshman campaign with Nebraska-Omaha, posted 14 points (8-6—14) and six PIM in 33 games...NCHC Academic All-Conference Team... Made his college debut, 11/7/14 at Ohio State...Potted his first college goal, 11/8/14 at Ohio State. 2013-14: In his final season in the BCHL, compiled 50 points (27-23-50) and 20 PIM in 45 games with the West Kelowna Warriors...Named to the BCHL Second All-Star Team...Tied for 14th in the BCHL in goals...Paced West Kelowna in goals while also placing fourth in points and eighth in assists...Totaled 15 multi-point games...Compiled 16 points (9-7—16) during an eight-game point streak to close the regular season, 2/11/14-3/1/14...Ranked second on the club in postseason scoring with six points (2-4—6) in six games. 2012-13: Showed 39 points (17-22—39) in 42 games with West Kelowna...His team-high nine power play goals tied for 10th in the league...Placed among the team's leaders in points (5th), goals (T4th) and assists (T7th)...Recorded a hat trick, 2/2/13 vs. CHI...Tallied five points (4-1-5) and two PIM in seven postseason appearances. 2011-12: Split his first BCHL season between Cowichan Valley and Westside and combined for 25 points (8-17—25) in 44 games...Posted seven points (2-5—7) in 24 games with Cowichan Valley and 18 points (6-12—18) in 20 appearances with Westside.

Personal: Earned a kinesiology degree from Nebraska-Omaha...Has an older sister, Amanda...Best friends in hockey are Jake Randolph and Joel Messner...Greatest hockey memory is reaching the Frozen Four during his freshman season...Started playing hockey at the age of three...First position was as a defenseman...Hockey nickname is Poper...Hockey idol as a youth was Pavel Bure...Greatest influence on his hockey career has been his dad because he taught him everything...First job was delivering papers...Favorite charity is St. John's Home... If he could trade places for a day with another occupation, he would be a pro golfer...Also played golf, baseball and soccer growing up...Favorite foods are steak, sushi, crab, lobster, vegetables...Favorite music artists are Kenny Chesney and Tupac...Favorite movie is *The Prestige.*...Favorite television show is *Curb Your Enthusiasm.*..Favorite book is *J.R*. by Jeremy Roenick...Favorite vacation spot is Spain...Favorite sports teams are the Nebraska-Omaha Mavericks and the New England Patriots...Least favorite sport team is North Dakota...Favorite sports to watch are the NFL and the majors in tennis and golf...Enjoys golf, tennis and video games.

				Regu	lar Se	ason				Playo	offs	
Season	Team	League	GP	G	Α	PTS	PIM	GP	G	Α	PTS	PIM
2011-12	Cowichan Valley	BCHL	24	2	5	7	12					
	Westside	BCHL	20	6	12	18	19					
2012-13	West Kelowna	BCHL	42	17	22	39	20	7	4	1	5	2
2013-14	West Kelowna	BCHL	45	27	23	50	20	6	2	4	6	2
2014-15	Omaha	NCHC	33	8	6	14	6					
2015-16	Omaha	NCHC	31	4	4	8	8					
2016-17	Omaha	NCHC	34	13	18	31	14					
2017-18	Omaha	NCHC	35	20	21	41	13					

73 MATT PUEMPEL

Right Wing (PUHM-puhl)

Height: 6'1" Weight: 205 Shoots: Left Born: 1/24/93 in Essex, Ontario Drafted: Ottawa's 3rd choice, 24th overall, in 2011 NHL Entry Draft



Second season as a Griffin...Sixth year pro...Claimed off waivers by the New York Rangers, 11/21/16...Traded by New York to Detroit in exchange for Ryan Sproul, 10/21/17...Assigned by Detroit, 10/21/17...Signed to a two-year contract by Detroit, 9/9/18...Assigned by Detroit, 10/1/18.

Career Highlights: Set AHL career highs in points (57) and assists (34) in 2017-18... Named to the 2018 AHL All-Star Classic, his first pro all-star appearance...Spent the entire 2016-17 season in the NHL, appearing in 40 games between Ottawa and the New York Rangers...Scored his first NHL hat trick, 12/29/16 at ARI, notching all three goals on the power play...Scored his first NHL goal, 3/10/15 vs. BOS...Made his NHL debut with Ottawa, 2/21/15 at FLA...Scored an AHL career-high 30 goals during his first full pro season in 2013-14 with Binghamton...Named the OHL Rookie of the Year and the CHL

Rookie of the Year in 2010 after leading all first-year OHL skaters with 64 points.

2017-18: Produced 57 points (23-34—57), a plus-eight rating and 21 PIM in 62 games between Hartford and Grand Rapids...Set AHL career highs in points and assists...Notched three points (1-2—3) and a plus-two rating in five games with Hartford before being traded to the Red Wings organization on Oct. 21...Tallied 54 points (22-32—54), a plus-six rating and 21 PIM in 57 appearances with the Griffins...Ranked as one of the AHL's leaders with 57 points (T16th) and seven first goals (T4th)...Named to the 2018 AHL All-Star Classic, his first pro all-star appearance...Among Griffins skaters, placed third in points, tied for second in goals, second in assists, tied for second in power play goals (9) and second in power play points (22)...Finished with four points (1-3-4) in five Calder Cup Playoff games...Made his Griffins debut, 10/25/17 vs. TUC...Contributed three assists in his second game as a Griffin, 10/27/17 vs. CHI...Potted his first goal as a Griffin, 10/28/17 at RFD...Posted a career-high four-game goal streak, 12/29/17-1/3/18...Played in his 200th career AHL game, 1/8/18 at MB...Tallied an AHL career-high ninegame point streak, 1/12/18-2/4/18...Went on an 11-game home point streak, 11/29/17-1/27/18...Appeared in his 300th pro game, 3/20/18 at MIL. 2016-17: Spent his first full season in the NHL, combining for nine points (6-3—9) and 11 PIM in 40 games between Ottawa and the New York Rangers...Skated in 13 games with Ottawa and recorded seven PIM before being claimed off waivers by the Rangers on Nov. 21...Produced nine points (6-3—9) and four PIM in 27 appearances with New York...Registered his first career NHL hat trick, 12/29/16 at ARI, scoring all three goals on the power play...Became the first Ranger to tally three power play goals in one game since Mike Gartner on Jan. 31, 1994 vs. PIT...Established his career high for points in a single NHL game with his hat trick... Notched points in back-to-back contests, 12/27/16-12/29/16. 2015-16: Split the campaign between Ottawa and its AHL affiliate in Binghamton...Posted three points (2-1—3) and nine PIM in 26 contests with Ottawa...Showed 30 points (17-13—30) and 15 PIM in 34 appearances with Binghamton...Ranked among Binghamton's leaders in points (T7th) and goals (T3rd)...Logged a season-high seven-game point streak, 12/26/15-1/8/16...Registered his first career NHL game-winning goal, 10/30/15 at DET. 2014-15: Skated in 51 games with Binghamton, notching 32 points (12-20—32) and 31 PIM...Ranked 10th on the team in points, ninth in assists and tied for seventh in goals... Made his NHL debut with Ottawa, tallying three points (2-1—3), a plus-six rating and eight PIM in 13 appearances... Skated in his first NHL game, 2/21/15 vs. FLA...Scored his first NHL goal, which was also his first NHL point, 3/10/15 vs. BOS...Notched his first NHL assist, 3/21/15 vs. TOR. 2013-14: In his first full professional season, recorded 48 points (30-18—48) and 94 PIM in 74 games with Binghamton...Set career highs in goals, PIM and games played... Led all league rookies with 15 power play goals while also ranking among the first-year leaders in points (T8th) and goals (3rd)...30 goals was only one off the league rookie lead...Among all league skaters, tied for third in power play goals and tied for sixth in overall tallies...Picked up a career-high 20 PIM, 12/14/13 at HER...Tallied a season-high eight-game point streak, 3/16/14-4/4/14...Notched a career-high four-game assist streak, 3/21/14-3/29/14...Skated in one Calder Cup Playoff game. 2012-13: In his final OHL season, totaled 47 points (35-12—47), a plus-five rating and 43 PIM in 51 games with Kitchener...Team-high 35 goals set an OHL career high and marked the third time in four junior seasons he surpassed the 30-goal plateau...Ranked among the OHL's leaders in goals (T14th) and with 15 power play tallies (T6th)...Tied for third on the team in postseason scoring with seven points (3-4—7) in 10 games...Recorded seven goals during a season-high five-game goal streak, 11/4/12-11/16/12...Tallied two hat tricks on the season...Skated in two regular season games with Binghamton...In his Calder Cup Playoff debut, posted a team-high two goals in three contests...Scored his first Calder Cup Playoff goal, 4/28/13 vs. WBS... Represented Team OHL at the Canada-Russia Series, tallying one assist in two games. 2011-12: Appeared in 30 games with the OHL's Peterborough Petes, recording 33 points (17-16—33) and 31 PIM...Finished sixth on the team in scoring, fifth in goals, ninth in assists and second in points per game (1.10)...Recorded a season-high 10-game point streak, 10/29/11-11/25/11, which included a six-game goal streak, 10/29/11-11/12/11...Debuted professionally with Binghamton, skating in nine games and scoring one goal...Appeared in his first AHL game, 3/25/12 at ADK... Notched his first AHL goal, which was also his first point, 4/14/12 vs. NOR. 2010-11: In his second OHL season, scored 69 points (34-35—69) to go along with 49 PIM in 55 games with Peterborough...Set OHL career highs in points and

PIM...Tied for sixth in the OHL with 15 power play goals...Led Peterborough in points, tied for the team lead in goals and tied for second in assists...Notched a hat trick in his first game of the season, 9/23/10 vs. OSH...Racked up 18 points (9-9—18) during a season-high nine-game point streak, 12/9/10-1/6/11...Participated in the CHL Top Prospects Game...Helped Canada win the gold medal at the 2010 Ivan Hlinka Memorial Tournament, scoring seven points (3-4—7) in five games. 2009-10: In his rookie OHL campaign, compiled 64 points (33-31—64) and 43 PIM in 59 games with Peterborough...Named the OHL Rookie of the Year and the CHL Rookie of the Year for being the best rookie in the OHL, QMJHL or WHL...Named to the OHL All-Rookie Team and the CHL All-Rookie Team...Paced OHL rookies in points, goals and power play goals (11), and ranked third in assists...Led Peterborough in goals while tying for the team lead in power play goals and ranking second in points and fifth in assists...Accumulated 17 points (7-10—17) during a season-high seven-game point and assist streak, 2/26/10-3/13/10...Recorded a hat trick and three assists for a six-point outing in his last game of the season, 3/13/10 vs. OSH...Made his OHL playoff debut, showing two points (1-1—2) and six PIM in four contests...Picked up a silver medal with Canada-Ontario at the 2010 World U17 Hockey Challenge, recording five points (2-3—5) in six games.

Personal: Lives in Essex, Ontario...Has one brother, Mike...Started playing hockey at the age of three...First position was a left wing...Hockey idol as a youth was Jarome Iginla...Greatest influence on his hockey career has been his brother and parents...Plans to coach hockey after his playing career...First job was doing meat delivery on bike...Proudest achievement is playing in the NHL...Supports Children's Wish Foundation...Most exciting place he's visited is Europe...If he could trade places for a day with another occupation, he would be a brewing company rep...Also played lacrosse growing up...Once met Channing Tatum.

AHL CAREER HIGHS

Games Played: 74, 2013-14

Goals: 30, 2013-14 Assists: 34, 2017-18 Points: 57, 2017-18

PIM: 94, 2013-14

Goal Streak: 4, 12/29/17-1/3/18

Assist Streak: 4, 3/21/14-3/29/14 Point Streak: 9, 1/12/18-2/4/18

Goals, Game: 2, eight times (MR: 11/11/17 GR at TEX) Assists, Game: 3, three times (MR: 1/5/18 GR vs. RFD) Points. Game: 3. seven times (MR: 2/4/18 GR at CLE)

PIM. Game: 20. 12/14/13 BNG at HER

FIRSTS

AHL Game: 3/25/12 BNG at ADK
AHL Point: 4/14/12 BNG vs. NOR (goal)

NHL Game: 2/21/15 OTT vs. FLA
NHL Point: 3/10/15 OTT vs. BOS (goal)


AHL Goal: 4/14/12 BNG vs. NOR (Dustin Tokarski) NHL Goal: 3/10/15 OTT vs. BOS (Tuukka Rask)

							Play	offs				
Season	Team	League	GP	Regu G	Α	PTS	PIM	GP	G	Á	PTS	PIM
2009-10	Peterborough	OHL	59	33	31	64	43	4	1	1	2	6
2010-11	Peterborough	OHL	55	34	35	69	49					
2011-12	Peterborough	OHL	30	17	16	33	31					
	Binghamton	AHL	9	1	0	1	2					
2012-13	Kitchener	OHL	51	35	12	47	43	10	3	4	7	10
	Binghamton	AHL	2	0	0	0	0	3	2	0	2	0
2013-14	Binghamton	AHL	74	30	18	48	94	1	0	0	0	0
2014-15	Binghamton	AHL	51	12	20	32	31					
	Ottawa	NHL	13	2	1	3	8					
2015-16	Ottawa	NHL	26	2	1	3	9					
	Binghamton	AHL	34	17	13	30	15					
2016-17	Ottawa	NHL	13	0	0	0	7					
	New York Rangers	NHL	27	6	3	9	4					
2017-18	Hartford	AHL	5	1	2	3	0					
	Grand Rapids	AHL	57	22	32	54	21	5	1	3	4	0
	NHL TOTALS		79	10	5	15	28					
	GRIFFINS TOTALS		57	22	32	54	21	5	1	3	4	0
	AHL TOTALS		232	83	85	168	163	9	3	3	6	0
	PRO TOTALS		311	93	90	183	191	9	3	3	6	0

42 PATRIK RYBAR

Goaltender (REE-bar)

Height: 6'3" Weight: 185 Catches: Left Born: 11/9/93 in Skalica, Slovakia



First season as a Griffin...Fifth year pro...Signed to a one-year entry-level contract by Detroit, 5/21/18...Assigned by Detroit, 9/29/18.

Career Highlights: Led the Czech Extraliga in both GAA (1.73) and shutouts (7) in 2017-18...Represented Slovakia at the 2018 Winter Olympics and at the 2018 IIHF World Championship...Led the Slovakian Extraliga in save percentage (0.933) in 2015-16.

2017-18: Spent nearly all of the season with Hradec Kralove and posted a 23-13-0 record in 36 appearances...Led the Czech Extraliga in both GAA (1.73) and shutouts (7), while ranking second in save percentage (0.932)...Helped his club reach the semifinals in the Extraliga playoffs, showing a 2.24 GAA and a 0.918 save percentage in 12 postseason contests...Represented Slovakia at the 2018 Winter Olympics but did not see game

action...Appeared in three games for Slovakia at the 2018 IIHF World Championship and tallied a 1-1 record, a 2.49 GAA and a 0.906 save percentage...Made one appearance with HC Stadion Litomerice in Czech's second-tier league and showed a 2.00 GAA and a 0.943 save percentage. 2016-17: Appeared in 37 games with Hradec Kralove and sported a 24-13-0 record, a 2.11 GAA, a 0.922 save percentage and two shutouts...Ranked fourth in the league in GAA and sixth in save percentage...Posted a 1.60 GAA and a 0.940 save percentage in 11 playoff games... Appeared in seven games with HC Stadion Litomerice in Czech's second-tier circuit and posted a 2.02 GAA, a 0.942 save percentage and one shutout. 2015-16: Appeared in 36 games with SHK 37 Piestany in the Slovakian Extraliga and led the circuit with a 0.933 save percentage...Tied for eighth in the league with a 2.62 GAA...Tallied two shutouts...In seven postseason contests, possessed a 2.24 GAA and a 0.935 save percentage. 2014-15: In his first full professional season, skated in 27 games with SHK 37 Piestany in the Slovakian Extraliga and produced a 3.76 GAA and a 0.899 save percentage. 2013-14: Skated in 10 games with HC Slovan Bratislava's U20 club in Slovakia and tallied a 2.71 GAA, a 0.926 save percentage and one shutout...Made four appearances with HC Dukla Senica in Slovakia's second-tier league and posted a 1.00 GAA alongside a 0.965 save percentage... Skated in one playoff game with Dukla Senica and showed a 3.00 GAA and a 0.892 save percentage. 2012-13: Played in 23 games with HC Slovan Bratislava's U20 team in Slovakia and recorded a 1.53 GAA, a 0.946 save percentage and three shutouts... Led the U20 league in GAA and save percentage...Showed a 2.36 GAA and a 0.904 save percentage 13 playoff contests...Appeared in 12 games with HK Trnava in Slovakia's second-tier league and sported a 3.51 GAA and a 0.903 save percentage. 2011-12: Appeared in games with four different clubs in Slovakia...Skated in two games with HK Spisska Nova Ves U20 and recorded a 1.76 GAA and a 0.935 save percentage...In 14 postseason games, showed a 2.12 GAA and a 0.936 save percentage...Made two appearances with HC Slovan Bratislava U20 and tallied a 1.76 GAA and a 0.921 save percentage...In six games with HK Puchov in Slovakia's second-tier league, totaled a 7.46 GAA and a 0.850 save percentage...Logged one contest with HK Spisska Nova Ves in the second-tier circuit and showed a 2.03 GAA and a 0.935 save percentage. 2010-11: Made his pro debut in the Slovakian Extraliga with HC Slovan Bratislava and showed a 1.000 save percentage in seven minutes of action... Skated in 25 games with Slovan Bratislava's U20 club and produced a 3.25 GAA, a 0.921 save percentage and one shutout.

Personal: Lives in Skalica, Slovakia...Has a girlfriend, Aneta...Has a dog named Emma...Attended University in Bratislava...Has one sibling...Best friend in hockey is Tomas Zigo...Greatest hockey memory is participating in the 2018 Olympic Games...Was a part of a championship with his junior team, HC Slovan Bratislava...Started playing hockey at the age of eight...First position was as a goalie...Hockey nicknames are Ryba and Rybs...Hockey idol as a youth was Patrick Roy...Chose his jersey number because that's the number he won a championship with... Greatest influence on his hockey career has been his family...Also speaks Slovakian and Czech...Also played floorball growing up...Once met the president of Slovakia...Favorite foods are pizza and cheese...Favorite movie is *Forrest Gump.*...Favorite television show is *Two and a Half Men.*...Favorite book is *Harry Potter*...Favorite vacation spot is Asia...Favorite sports to watch besides hockey are football and tennis...Enjoys computers, cars and music.




GRIFFINS 2018-19 SEASON

				Reg	jular	Playoffs							
Season	Team	League	GP	w	L	O/T	GAA	so	GP	W	Ĺ	GAA	SO
2010-11	HC Slovan Bratislava	Slovakia U2	0 25				3.25	1					
	HC Slovan Bratislava	Slovakia	1				0.00	0					
2011-12	HK Spisska Nova Ves	Slovakia U2	20 2				1.76	0	14			2.12	
	HC Slovan Bratislava	Slovakia U2	20 2				1.76	0					
	HK Spisska Nova Ves	Slovakia-2	1				2.03	0	2			4.40	
	HK Puchov	Slovakia-2	6				7.46	0					
2012-13	HC Slovan Bratislava	Slovakia U2	0 23				1.53	3	13			2.36	
	HK Trnava	Slovakia-2	12				3.51	0					
2013-14	HC Slovan Bratislava	Slovakia U2	0 10				2.71	1					
	HC Dukla Senica	Slovakia-2	4				1.00		1			3.00	
2014-15	SHK 37 Piestany	Slovakia	27				3.76	0					
2015-16	SHK 37 Piestany	Slovakia	36				2.62	2	7			2.24	
2016-17	Hradec Kralove	Czech	37	24	13	0	2.11	2					
	HC Stadion Litomerice	Czech-2	7				2.02	1					
2017-18	HC Stadion Litomerice	Czech-2	1				2.00	0	11			1.60	
	Hradec Kralove	Czech	36	23	13	0	1.73	7	12			2.24	
	PRO TOTALS		168	47	26	0	2.55	12	33				

9 VILI SAARIJARVI

Defenseman (VIH-lee SAH-ree-YAHR-vee)

Height: 5'10" Weight: 180 Shoots: Right Born: 5/15/97 in Rovaniemi, Finland Drafted: Detroit's 2nd choice, 73rd overall, in 2015 NHL Entry Draft



Second season as a Griffin...Second year pro...Signed to a three-year entry-level contract by Detroit, 7/3/15...Reassigned from Flint (OHL) to Grand Rapids by Detroit, 3/24/16... Reassigned to Toledo (ECHL) by Detroit, 3/28/16...Reassigned from Toledo by Detroit, 4/11/16...Reassigned from Mississauga (OHL) to Grand Rapids by Detroit, 5/17/17... Assigned by Detroit, 10/1/17...Reassigned by Detroit to Toledo, 10/10/17...Reassigned by Detroit from Toledo, 10/22/17...Reassigned by Detroit, 9/29/18.

Career Highlights: Appeared in games with both the Griffins and ECHL's Toledo Walleye during his first professional campaign in 2017-18...Represented Finland at the 2017 and 2016 World Junior Championships, winning a gold medal in 2016...Debuted professionally with the ECHL's Toledo Walleye at the end of the 2015-16 season...Won

a silver medal with Finland at the 2015 U18 World Junior Championship...Named to the 2014-15 USHL All-Rookie Second Team.

2017-18: Appeared in games with the Griffins and ECHL's Toledo Walleye during his first professional season... Tallied 11 points (0-11-11) and 10 PIM in 42 games with the Griffins and six points (2-4-6), a plus-two rating and two PIM in 10 appearances with the Walleye...Picked up his first AHL point on an assist during his AHL debut, 10/28/17 at RFD...Recorded a season-high three-game assist streak, 12/13/17-12/16/17...Logged a multi-goal game with the Walleye, 11/24/17 vs. WOR, as part of a three-game point streak, 11/23/17-11/26/17...Made his Calder Cup Playoff debut, 4/26/18 vs. MB. 2016-17: Appeared in 34 games with the OHL's Mississauga Steelheads, tallying 31 points (11-20—31), a plus-20 rating and 14 PIM...Began the season on injured reserve...151 shots placed second on the Steelheads...Ranked among the team's leaders with a plus-20 rating (7th), 11 power play assists (T2nd) and 13 power play points (T4th)...Totaled 10 multi-point outings in 34 games...Led all team defensemen and placed fifth overall on Mississauga with 15 points (5-10—15) in 20 playoff appearances...Among league defensemen, ranked among the playoff leaders in points (2nd), goals (T2nd), assists (4th) and shots on goal (76, 2nd)...Made his season debut, 11/25/16 vs. SSM...Accumulated 12 points (5-7—12) during a season-high seven-game point streak, 11/29/16-12/10/16...Scored four points (2-2—4) in six games while representing Finland at the World Junior Championship. 2015-16: Skated in 59 games with Flint during his first OHL season and totaled 43 points (12-31—43) and 32 PIM... Made his professional debut with the ECHL's Toledo Walleye after the OHL campaign concluded and scored four points (1-3-4) in five games...Scored four points (0-4-4) in seven games at the World Junior Championship and helped Finland win the gold medal...Ranked among the OHL's top defensemen with 43 points (T9th), 12 goals (T7th), 219 shots (2nd) and eight power play goals (T1st)...Recorded a season-high five-game point streak twice, 10/4/15-10/16/15 and 1/24/16-2/5/16...Notched three assists in his pro debut with Toledo, 4/1/16 vs. MAN...His first pro goal came on the power play, 4/8/16 vs. KAL. **2014-15:** In his first season in North America, played in 57 games with the USHL's Green Bay Gamblers and totaled 23 points (6-17—23) and 14 PIM...Named to the USHL All-Rookie Second Team after ranking fifth among league blueliners in points, second in shots (109), eighth in assists and tied for second in goals...Represented Finland at the U18 World Junior Championship and helped the Finns win the silver medal after posting nine points (3-6-9) in seven games...Led all defensemen at the World Junior Championship in points, goals and assists...Made his USHL season debut, 9/27/14 vs. CHI. 2013-14: Split his last season in Finland between Karpat's U18 and junior team...Logged 10 points (3-7—10) in eight games with the U18 team and 28 points (7-21—28) in 40 games with the junior squad...Added one goal and six PIM in 12 postseason games with the junior team. 2012-13: Saw action with three of Karpat's clubs...Scored 11 points (4-7—11) in 10 regular season games with the U16 team before adding 14 points (5-9—14) in nine postseason appearances... Tallied 30 points (5-25-30) in 38 contests with the U18 team while supplying one point (0-1-1) in three playoff games...Skated in three games with the junior team and scored one point and appeared in two playoff games.

Personal: Lives in Rovaniemi, Finland...Has three siblings...Greatest hockey memory is winning the 2016 World Junior Championship in Finland...Started playing hockey at the age of three...First position was as a forward... Hockey idol as a youth was Teemu Selanne...Greatest influence on his hockey career has been his family because they have always been supporting him...After his playing career, plans to do something with hockey or be a policeman or firefighter...Proudest achievement was being drafted by Detroit...Most exciting places he's visited are the Bahamas and Las Vegas...Two interesting things about him are he brings positive energy and he is the best soccer player on the team...Also speaks Finnish...Also played soccer growing up...Favorite quote is "get comfortable being uncomfortable"...Favorite food is steak...Favorite website is Instagram...Enjoys vacationing in Spain...Favorite sport to watch is golf...Enjoys music, golf and Twitter.



AHL CAREER HIGHS

Games Played: 42, 2017-18

Goals: N/A

Assists: 11, 2017-18 Points: 11, 2017-18 PIM: 10, 2017-18 Goal Streak: N/A Assist Streak: 3, 12/13/17-12/16/17 Point Streak: 3, 12/13/17-12/16/17

Goals, Game: N/A

Assists, Game: 1, 11 times (MR: 3/30/18 GR vs. SJ) Points, Game: 1, 11 times (MR: 3/30/18 GR vs. SJ) PIM, Game: 2, five times (MR: 4/12/18 GR at SA)

FIRSTS

AHL Game: 10/28/17 GR at RFD AHL Point: 10/28/17 GR at RFD (assist) AHL Goal: N/A

				Regul	ason		Playoffs						
Season	Team	League	GP	Ğ	Α	PTS	PIM	GP	G	A	PTS	PIM	
2012-13	Karpat	Finland U16	10	4	7	11	8	9	5	9	14	10	
	Karpat Oulu U18	Finland U18	38	5	25	30	24	3	0	1	1	2	
	Karpat Oulu Jr.	Finland Jr.	3	0	1	1	0	2	0	0	0	4	
2013-14	Karpat Oulu U18	FinlandU18	8	3	7	10	2						
	Karpat Oulu Jr.	Finland Jr.	40	7	21	28	10	12	1	0	1	6	
2014-15	Green Bay	USHL	57	6	17	23	14						
2015-16	Flint	OHL	59	12	31	43	32						
	Toledo	ECHL	5	1	3	4	0						
2016-17	Mississauga	OHL	34	11	20	31	14	20	5	10	15	8	
2017-18	Grand Rapids	AHL	42	0	11	11	10	1	0	0	0	0	
	Toledo	ECHL	10	2	4	6	2						
	GRIFFINS/AHL TOTALS			0	11	11	10	1	0	0	0	0	
	PRO TOTALS			3	18	21	12	1	0	0	0	0	



28 DYLAN SADOWY

Right Wing (SAD-oh-way)

Height: 6'1" Weight: 210 Shoots: Left Born: 4/2/96 in Brampton, Ontario Drafted: San Jose's 5th choice, 81st overall, in 2014 NHL Entry Draft



Third season as a Griffin...Third year pro...Traded to Detroit by San Jose for Detroit's third-round pick (later traded to Arizona) in 2017 NHL Entry Draft, 5/26/16...Signed to a three-year entry-level contract by Detroit, 5/31/16...Assigned by Detroit, 10/6/16... Reassigned by Detroit to Toledo, 2/8/17...Reassigned by Detroit from Toledo, 2/14/17... Reassigned by Detroit from Toledo, 2/26/17... Assigned by Detroit from Toledo, 2/26/17... Assigned by Detroit from Toledo, 2/12/18...Reassigned by Detroit to Toledo, 2/22/18...Reassigned by Detroit from Toledo, 3/7/18...Reassigned by Detroit to Toledo, 4/2/18...Reassigned by Detroit from Toledo, 4/29/18...Reassigned by Detroit from Toledo, 9/25/18...Reassigned by Detroit to Toledo, 5/1/18...Reassigned by Detroit from Toledo, 9/25/18...Reassigned by Detroit to Toledo, 5/1/18...Reassigned by Detroit to Toledo, 9/25/18...

Career Highlights: 2017 Calder Cup champion with Grand Rapids during his rookie season...Tied for fifth in the OHL with 45 goals in 2015-16...Represented the OHL at the 2015 CHL Canada-Russia Series in November...In 2014-15, led Saginaw in points, goals and assists and tied for ninth in the OHL in goals.

2017-18: Skated in 13 games with the Griffins and recorded nine PIM...Made his Calder Cup Playoff debut in Game 5 of the Central Division Semifinals, 4/30/18 vs. MB...In 39 appearances with the ECHL's Toledo Walleye, tallied 29 points (12-17—29) to go along with a plus-nine rating and 20 PIM...Ranked among Toledo's team leaders with five power play goals (T2nd), 128 shots (5th) and 0.74 points/game (7th)...Compiled 11 points (8-3-11) during a nine-game point streak, 2/6/18-3/2/18, which included a six-game goal streak, 2/11/18-3/2/18...Made his Kelly Cup Playoff debut and tallied four points (1-3—4) and six PIM in nine games. 2016-17: In his rookie season, tallied six points (4-2—6) and 18 PIM in 38 games with the Griffins...Appeared in six games with the ECHL's Toledo Walleye, banking four points (1-3—4) and 14 PIM...Made his professional debut, 10/14/16 vs. CHI...Scored his first pro goal, 12/9/16 vs. MIL...Recorded back-to-back multi-point games, 12/15/16 at CHI and 12/17/16 at CHA...Did not see action in the Calder Cup Playoffs. 2015-16: In his final junior season, totaled 70 points (45-25—70) and 65 PIM in 64 games between Saginaw and Barrie (OHL)...Accounted for 34 points (20-14-34) and 31 PIM in 36 games with Saginaw prior to his midseason trade on 1/11/16 to Barrie where he racked up 36 points (25-11—36) and 34 PIM in 28 games...Added five points (2-3-5) in eight postseason games with Barrie...Represented the OHL at the 2015 CHL Canada-Russia Series in November...Tied for fifth in the OHL with 45 goals...Recorded three hat tricks, 10/18/15 vs. OTT, 12/16/15 vs. FLNT, 1/22/16 at SBY...Put together a nine-game point streak, registering a goal in all nine contests (12-3—15), 1/15/16-2/6/16...Chronicled a seven-game point streak to close the season, 3/5/16-3/19/16...Netted two goals in the opening game of the postseason, 3/26/16 vs. MISS. 2014-15: Led Saginaw in goals (42), assists (32) and points (74) in 65 games...Tied for ninth in the OHL in goals...Skated in four postseason games and recorded four PIM...Registered three hat tricks, 12/20/14 vs. WSR, 1/2/15 at PLY, 3/15/15 at PLY...Logged an eight-game point streak, 11/1/14-11/21/14. 2013-14: Skated in 68 games with Saginaw and led the team with 27 goals while ranking ninth on the club in scoring with 36 points (27-9-36)...Led Saginaw with four goals in five postseason games. 2012-13: As a rookie in Saginaw, totaled eight points (2-6—8) and 45 PIM in 61 games... Chipped in one point (0-1-1) and seven PIM in three postseason contests...Scored his first point on an assist, 11/9/12 at OTT...First goal of the season was delivered in game-winning fashion, 1/26/13 at NIAG.

Personal: Lives in Woodbridge, Ontario...Has one sister, Caitlyn, who plays hockey at Robert Morris University... Best friend in hockey is Michael Dal Colle...Greatest hockey memory is winning the 2017 Calder Cup...First started playing hockey at the age of three as a forward...Hockey nickname is Sads...Hockey idol as a youth was Steve Yzerman...Greatest influence on his hockey career has been his dad because he played...Most exciting place he's visited is Europe...Also played volleyball, track and golf growing up...Once met Eric Church...Favorite quote is "the only easy day was yesterday"...Favorite food is steak...Favorite music artist is Eric Church...Favorite movie is *Stepbrothers...*Favorite television show is *Family Guy...*Favorite vacation spot is Cuba...Roots for the Toronto Blue Jays...Favorite sports to watch other than hockey are golf and football...Enjoys his cottage, golf and fishing.



AHL CAREER HIGHS

Games Played: 38, 2016-17 Goals: 4, 2016-17

Assists: 2, 2016-17 Points: 6, 2016-17 PIM: 18, 2016-17

Goal Streak: 2, 12/15/16-12/17/16

PRO TOTALS

Assist Streak: 2, 12/15/16-12/17/16 Point Streak: 2, 12/15/16-12/17/16

Goals, Game: 1, four times (MR: 1/21/17 GR vs. CLE) Assists, Game: 1, twice (MR: 12/17/16 GR at CHA) Points, Game: 2, twice (MR: 12/17/16 GR at CHA)

10 3

PIM, Game: 5, 10/13/17 GR at SJ

FIRSTS

AHL Game: 10/14/16 GR vs. CHI
AHL Goal: 12/9/16 GR vs. MIL (Juuse Saros)
AHL Point: 12/9/16 GR vs. MIL (goal)

Regular Season Playoffs Season Team League GP G Α PTS PIM **GP** PTS **PIM** 2012-13 Saginaw OHL 2013-14 Saginaw OHL 2014-15 OHL Saginaw 2015-16 Saginaw OHL OHL Barrie **Grand Rapids** 2016-17 AHL Toledo **ECHL** 2017-18 **Grand Rapids** AHL Toledo **ECHL GRIFFINS/AHL TOTALS**

96 17 22 39 61



29 HARRI SATERI

Goaltender (HAR-ree seh-TEHR-ee)

Height: 6'1" Weight: 205 Catches: Left Born: 12/29/89 in Toijala, Finland Drafted: San Jose's 3rd choice, 106th overall, in 2008 NHL Entry Draft



First season as a Griffin...11th year pro...Signed as a free agent by Podolsk (KHL), 5/19/14...Signed as a free agent by Florida, 7/1/17...Signed to a one-year contract by Detroit, 7/1/18...Assigned by Detroit, 9/29/18.

Career Highlights: Ranked sixth in the AHL in GAA (2.30) and third in save percentage (0.927) in 2017-18 with Springfield...Made his NHL debut with Florida in 2017-18, showing a 4-4-0 record, a 2.92 GAA and a 0.911 save percentage in nine games... Represented Finland at the 2018 and 2017 IIHF World Championships, 2009 and 2008 World Junior Championships, and 2007 U18 World Junior Championships.

2017-18: In his first season back in North America, appeared in 29 games with the Springfield Thunderbirds and posted a 14-9-3 record, a 2.30 GAA, a 0.927 save

percentage and four shutouts...Ranked as one of the AHL's top netminders in GAA (6th), save percentage (3rd) and shutouts (T7th)...Named the AHL Player of the Week for the period ending April 8 after finishing 3-0-0 in three road games during the week with a 0.67 GAA, a 0.967 save percentage and one shutout...Logged two separate career-high five-game winning streaks, 11/12/17-11/29/17 and 2/18/18-3/4/18...Stopped a season-high 46 shots, 4/13/18 vs. WBS...Made his NHL debut with the Florida Panthers, showing a 4-4-0 record, a 2.92 GAA and a 0.911 save percentage in nine appearances...Recorded 14 saves in a relief effort during his NHL debut, 1/2/18 at MIN... Earned his first NHL victory behind 32 saves, 1/30/18 at NYI...Won four straight games during which he showed a 1.50 GAA and a 0.950 save percentage, 1/30/18-2/6/18...Represented Finland at the 2018 IIHF World Championship and posted a 1.41 GAA and a 0.939 save percentage in five games, 2016-17: In 42 games with Podolsk in the KHL. sported a 20-16-0 record, a 2.50 GAA, a 0.929 save percentage and two shutouts...Ranked ninth in the KHL in save percentage...Finished 0-4 in four playoff appearances with a 5.56 GAA...Represented Finland at the 2017 IIHF World Championship, sporting a 2.26 GAA and a 0.916 save percentage in six appearances. 2015-16: Appeared in 45 games with Podolsk and compiled a 15-23-0 record, a 2.43 GAA, a 0.929 save percentage and four shutouts... Tied for 10th in the KHL in shutouts and sixth in save percentage. 2014-15: In his first campaign in the KHL with Podolsk, registered a 17-21-0 record, a 2.95 GAA, a 0.911 save percentage and three shutouts in 45 games. 2013-14: Posted an 18-24-0 record alongside a 2.95 GAA, a 0.894 save percentage and one shutout in an AHL career-high 45 games with the Worcester Sharks...Tied for ninth in the AHL in games played and placed ninth in minutes (2646:20)...Went on a season-high four-game winning streak, 3/8/14-3/22/14, during which he recorded a 0.954 save percentage, a 1.25 GAA and one shutout. 2012-13: Showed a 14-21-0 record, a 2.89 GAA, a 0.903 save percentage and one shutout in 39 games with Worcester...Tallied a season-high four-game winning streak and compiled a 0.930 save percentage and a 2.37 GAA, 11/23/12-12/9/12...Recorded a career-high 50 saves while facing a career-high 52 shots, 12/2/12 at PRO...Started a career-high 12 consecutive contests, 3/2/13-3/30/13. 2011-12: Skated in 38 games with Worcester and sported a 15-20-0 record, a 2.86 GAA, a 0.908 save percentage and two shutouts...Stopped 99-of-109 shots (0.908) during a season-high four-game winning streak, 12/2/11-12/30/11... Blocked a season-high 49 shots, 4/10/12 vs. MCH...Appeared in a career-high 13 straight games, 3/17/12-4/13/12. 2010-11: Posted a 1-3-0 record, a 2.56 GAA and a 0.918 save percentage in seven games during his AHL debut with Worcester... Skated in 37 games with Tappara in Finland and tallied a 2.96 GAA, a 0.911 save percentage and two shutouts to go with a 9-19-8 record. 2009-10: Appeared in 49 games with Tappara and showed a 21-22-4 record, a 2.73 GAA, a 0.915 save percentage and two shutouts...Posted a 4-5 mark in nine postseason appearances and had a 2.83 GAA and a 0.897 save percentage. 2008-09: In 22 games with Tappara, tallied a 2.30 GAA, a 0.921 save percentage and two shutouts as part of a 6-12-3 record...In three postseason appearances, recorded a 1.68 GAA and a 0.944 save percentage...Also skated in four games with Suomi U20 in Finland's second-tier league and totaled a 2-2 record, 2.91 GAA and a 0.912 save percentage...Represented Finland at the 2009 World Junior Championship and finished with a 3.54 GAA and a 0.870 save percentage in two games. 2007-08: Tallied a 13-17-0 record, a 2.99 and a 0.908 save percentage in 34 games with Tappara's junior team in the Finnish junior league… Finished 0-3 with a 2.70 GAA in three postseason appearances with the club...Skated in four games with Suomi U20 in Finland's second-tier league and recorded a 2.01 GAA and a 0.940 save percentage...Represented Finland at the 2008 World Junior Championship, appearing in three games and showing a 3.98 GAA and a 0.878 save percentage. 2006-07: Skated in 23 games with Tappara's junior club and produced a 2.63 GAA and a 0.924 save percentage... Played in 10 playoff contests with the junior team and concluded with a 3.03 GAA and a 0.913 save percentage... Also went between the pipes for two games with Tappara's U18 team and registered a 2.02 GAA and a 0.932 save percentage...Appeared in four games with Finland at the U18 World Junior Championship and had a 3.27 GAA and a 0.899 save percentage.

Personal: Lives in Tampere, Finland during the off season...Greatest hockey memories are the World Juniors and World Championships...First position was as a goalie...Started playing hockey at the age of five...Hockey idol as a youth was Kari Lehtonen...Chose his jersey number because it's his birthdate...Greatest influence on his hockey career has been his parents...Plans to do something around hockey after his playing career...If he could trade places for a day with another occupation, he would be a golfer...Also speaks Finnish...Also played soccer, golf and tennis growing up...Favorite vacation place is Spain...Favorite sports team is FC Barcelona...Least favorite team is Real Madrid...Enjoys watching golf and soccer.

AHL CAREER HIGHS

Games Played: 45, 2013-14

Wins: 18, 2013-14 Shutouts: 4, 2017-18

Consecutive Starts: 12, 3/2/13-3/30/13 Consecutive Games Played: 13, 3/17/12-4/13/12

Winning Streak: 5, twice (MR: 2/18/18-3/4/18)

17-18

Losing Streak (Regulation): 7, 3/24/13-4/17/13 Winless Streak: 7, 3/24/13-4/17/13

Saves, Game: 50, 12/2/12 WOR at PRO Shots Faced, Game: 52, 12/2/12 WOR at PRO

Goals Against, Game: 8, twice (MR: 2/15/14 WOR at BNG)

FIRSTS

AHL Game: 3/18/11 WOR at PRO (1-4 ND, 22 saves)

AHL Win: 4/3/11 WOR at PRO (2-1 W, 33 saves)

AHL Win: 1/30/18 FLA at MIN (1-5 ND, 13 saves)

NHL Win: 1/30/18 FLA at NYI (4-1 W, 32 saves)

AHL Shutout: 1/8/12 WOR vs. POR (5-0 W. 25 saves)

NHL Shutout: N/A

				Re	Regular Season					Playoffs					
Season	Team	League	GP	w	L	O/T	GAA	so	GP	w	Ĺ	GAA	so		
2006-07	Tappara U18	Finland U1	18 2				2.02	0							
	Tappara Jr.	Finland Jr.	. 23				2.63	2	10			3.03	0		
2007-08	Tappara Jr.	Finland Jr.	. 34	13	17	0	2.99	1	3	0	3	2.70	0		
	Suomi U20	Finland-2	4				2.01								
2008-09	Tappara	Finland	22	6	12	3	2.30	2	3			1.68			
	Suomi U20	Finland-2	4	2	2	0	2.91	0							
2009-10	Tappara	Finland	49	21	22	4	2.73	2	9	4	5	2.83	0		
2010-11	Tappara	Finland	37	9	19	8	2.96	2							
	Worcester	AHL	7	1	3	0	2.56	0							
2011-12	Worcester	AHL	38	15	20	0	2.86	2							
2012-13	Worcester	AHL	39	14	21	0	2.89	1							
2013-14	Worcester	AHL	45	18	24	0	2.95	1							
2014-15	Podolsk	KHL	45	17	21	0	2.95	3							
2015-16	Podolsk	KHL	45	15	23	0	2.43	4							
2016-17	Podolsk	KHL	42	20	16	0	2.50	2	4	0	4	5.56	0		
2017-18	Springfield	AHL	29	14	9	3	2.30	4							
	Florida	NHL	9	4	4	0	2.92	0							
	NHL TOTALS		9	4	4	0	2.92	0							
	AHL TOTALS		158	62	77	3	2.78	8							
	PRO TOTALS		415	156	196	18	2.72	23	16	4	9	3.29	0		

65 DOMINIK SHINE

Right Wing

Height: 5'11" Weight: 180 Shoots: Right Born: 4/18/93 in Detroit, Mich.



Third season as a Griffin...Second year pro...Signed to an amateur tryout for the remainder of the 2016-17 season and to a one-year contract for 2017-18, 3/14/17... Released from amateur tryout, 4/10/17...Signed to an amateur tryout, 4/15/17...Released from amateur tryout, 5/28/17...Re-signed to a one-year contract, 6/18/18.

Career Highlights: Recorded 16 points (8-8—16) in 58 games during his rookie season with Grand Rapids in 2017-18...Made his professional debut with the Griffins, 3/19/17 at MIL...Led the WCHA in goals with 20 in 2016-17 and was named an All-WCHA Third Team selection...Served as an alternate captain during his junior and senior seasons at Northern Michigan...Finished second on Northern Michigan in points in 2015-16 and was named to the All-WCHA Second Team...Totaled three career hat tricks at Northern Michigan...Captained Lincoln (USHL) during his final two seasons.

2017-18: During his first full professional season, posted 16 points (8-8—16), a plus-four rating and 54 PIM in 58 games with the Griffins...54 PIM tied for 16th among AHL rookies...Scored his first pro goal, 10/25/17 vs. TUC... Recorded his first multi-point game as a pro behind two assists, 12/2/17 at CHI...Produced his first career two-goal game, 4/12/18 at SA...Totaled two PIM in five Calder Cup Playoff games. 2016-17: In his senior season at Northern Michigan, skated in 33 games and led the Wildcats in points (20-10—30) and goals (20)...Appeared in eight games with the Griffins after his college season concluded, totaling three points (0-3-3) and seven PIM...Named an All-WCHA Third Team selection after pacing the conference in goals (20) and shots on goal per game (3.82) and tying for seventh in points...0.61 goals per game placed 12th in the NCAA...Alternate captain...20 goals marked the most by a Wildcat since the 2007-08 season...Named the WCHA Offensive Player of the Week on Jan. 9, after collecting four goals, including his first hat trick of the season on Jan. 7, during a two-game split against Lake Superior State...Earned his second WCHA Offensive Player of the Week on Jan. 23 after a two-game series sweep against Alaska-Anchorage saw him register a hat trick on Jan. 20 and conclude the pair of games with four points (3-1-4)...Named the WCHA Player of the Month for January after tallying a conference-best seven goals in six contests, including two hat tricks...One of three players in the WCHA to record multiple hat tricks on the season... Tallied a season-high four points behind two goals and two assists, 3/4/17 at Bemidji State...Made his professional debut with the Griffins, 3/19/17 at MIL...Banked his first pro point on an assist, 3/29/17 vs. MIL...Notched an assist and participated in his first pro fight, 4/1/17 at RFD. 2015-16: As a junior, led Northern Michigan in goals (15) and shots (114) while placing second in points (15-15-30) in 34 games...Named to the All-WCHA Second Team after placing among the conference's leaders in points (T6th) and goals (T7th) and leading the circuit with 88 PIM...Tied for third in the WCHA with 25 points (12-13—25) in 25 conference games, one of four players to average a point or more per game in conference action...Named the WCHA Offensive Player of the Week on Dec. 7 after potting his first career collegiate hat trick, 12/4/15 at Alabama-Huntsville...One of four players in the conference to tally a hat trick...Named the WCHA Player of the Month for December after ranking second in the NCAA with six goals and leading the conference in goals and points (6-2-8) in six games...Named the WCHA Player of the Month for February after leading the conference with 11 points (4-7—11) and registering at least a point in all eight of the month's contests...Accumulated 12 points (4-8—12) during a season-high nine-game point streak, 1/30/16-2/27/16. 2014-15: Skated in 26 games as a sophomore with NMU and ranked among the team's leaders with 20 points (3rd), 13 assists (4th), seven goals (T3rd), 79 shots (2nd), three power play goals (T3rd) and a plus-two rating (2nd)... Produced five multi-point games...Started the season on a three-game goal streak, 10/17/14-10/24/14. 2013-14: As a freshman at Northern Michigan, ranked among the team's leaders with 17 points (T5th), 11 assists (T6th), 65 shots (T5th) and 43 PIM (3rd)...One of four Wildcats to play in all 38 games...Tied for second among team freshmen in scoring...Enjoyed four multi-point games...Notched his first collegiate points during a two-assist night, 11/9/13 at Western Michigan...Potted his first college goal, 11/22/13 vs. Alabama-Huntsville. 2012-13: In his final USHL season, ranked among Lincoln's leaders with 45 points (T5th), 26 goals (2nd), 19 assists (T6th), six game-winning goals (T1st), 158 shots (4th) and 120 PIM (5th) while appearing in 50 games... Established junior career highs in points and goals...Captain...Added three points (1-2-3) and four PIM in five playoff games. 2011-12: Scored 32 points (11-21—32) and 60 PIM in 32 games with Lincoln...Captain...Ranked eighth on the team in scoring and assists and tied for fifth in goals despite playing only 32 games...1.00 points per game average tied for second best on the team... Contributed two points (1-1—2) and 18 PIM in eight playoff games...Accumulated 16 points (7-9—16) during a season-high eight-game point streak, 1/27/12-2/24/12. 2010-11: Skated in 52 games with Lincoln and led the team with 158 PIM while ranking eighth in scoring with 28 points (12-16—28)...Appeared in two playoff games...Placed seventh in the USHL in PIM...Ranked fifth on the team with 117 shots...Enjoyed a season-high seven-game point streak, 1/21/11-2/9/11. 2009-10: In his first season with the Lincoln Stars, ranked among the team's leaders with 29 points (T3rd), 15 goals (T2nd) and 14 assists (7th)...Led USHL rookies with 165 PIM while placing second among all league skaters...Among league rookies, tied for eighth in scoring and tied for fifth in goals...Scored an assist in his Lincoln debut, 10/2/09 at FGO...Registered a hat trick, 2/9/10 vs. SF...Totaled seven games with double-digit PIM.

Personal: Hometown is Allen Park, Mich....Engaged to his fiancée Taylor, with a wedding planned for summer of 2019...Earned a health and fitness management degree from Northern Michigan University...Has one sister, Cecilia, who loves to swim competitively...His cousin is Jessica Hernandez, a singer from Detroit...Best friend in hockey is Zach Aston-Reese...Greatest hockey memory is scoring a goal in front of his grandma while she was sick...Has been a part of two AAA national championship teams in 2007-08 and 2008-09...Started playing hockey at the age of three and his first position was as a forward...Hockey nickname is Shiner...Hockey idol as a youth was Steve Yzerman...Chose his jersey number because it's a combination of 15 and 16...Greatest influence on his hockey career has been his parents because they always helped him be successful...Plans to become a coach after his playing career...First job was as a delivery boy...Greatest personal obstacle he's overcome is the loss of his grandmother...Proudest achievement is earning his college degree...Favorite charity is Kids' Food Basket... An interesting fact about him is he's the only person in his family to play hockey...If he could trade places for a day with another occupation, he would be in pro baseball...Also played baseball, basketball and soccer growing up...Favorite food is steak...Favorite music artist is Post Malone...Favorite movie is Wedding Crashers...Favorite television show is The Office...Favorite website is Google...Favorite author is JK Rowling...Enjoys vacationing in Mexico...Favorite sports team is the Northern Michigan Wildcats...Least favorite team is the Ohio State Buckeyes... Favorite sport to watch is football...Enjoys golf, video games and friends.

AHL CAREER HIGHS

Games Played: 58, 2017-18

Goals: 8, 2017-18 Assists: 8, 2017-18 Points: 16, 2017-18

PIM: 54. 2017-18

Goal Streak: 2. 4/12/18-4/14/18

Assist Streak: 2, 2/2/18-2/4/18

Point Streak: 2, four times (MR: 4/12/18-4/14/18)

Goals, Game: 2, 4/12/18 GR at SA Assists, Game: 2, 12/2/17 GR at CHI

Points, Game: 2, three times (MR: 4/12/18 GR at SA)

PIM, Game: 11, 10/21/17 GR vs. HER

EIDCTC

AHL Game: 3/19/17 GR at MIL AHL Goal: 10/25/17 GR vs. TUC (Hunter Miska)

AHL Point: 3/29/17 GR vs. MIL (assist)

				Regu	lar Se	ason				Playo	offs	
Season	Team	League	GP	Ğ	Α	PTS	PIM	GP	G	À	PTS	PIM
2009-10	Lincoln	USHL	54	15	14	29	165					
2010-11	Lincoln	USHL	52	12	16	28	158	2	0	0	0	0
2011-12	Lincoln	USHL	32	11	21	32	60	8	1	1	2	18
2012-13	Lincoln	USHL	50	26	19	45	120	5	1	2	3	4
2013-14	Northern Michigan	WCHA	38	6	11	17	43					
2014-15	Northern Michigan	WCHA	26	7	13	20	24					
2015-16	Northern Michigan	WCHA	34	15	15	30	88					
2016-17	Northern Michigan	WCHA	33	20	10	30	30					
	Grand Rapids	AHL	8	0	3	3	7	0	0	0	0	0
2017-18	Grand Rapids	AHL	58	8	8	16	54	5	0	0	0	2
	GRIFFINS/AHL/PRO	TOTALS	66	8	11	19	61	5	0	0	0	2

54 GIVANI SMITH

Left Wing (jih-VAH-nee)

Height: 6'2" Weight: 220 Shoots: Left Born: 2/27/98 in Toronto, Ontario Drafted: Detroit's 2nd choice, 46th overall, in 2016 NHL Entry Draft



Second season as a Griffin...First year pro...Signed to a three-year entry-level contract by Detroit, 10/17/16...Reassigned by Detroit from Guelph (OHL), 3/22/17...Assigned by Detroit, 9/29/18.

Career Highlights: Made his professional debut with the Griffins in 2016-17, appearing in three regular season games...Set OHL career highs with 44 points and 26 goals in 64 games with Guelph in 2016-17...Led the OHL in PIM in 2016-17 and 2015-16.

2017-18: Split his final OHL campaign between Guelph and Kitchener, combining for 30 points (17-13—30), a plus-one rating and 50 PIM in 46 games...Tallied 11 points (8-3—11) and 14 PIM in 19 games to begin the season with Guelph...Finished the season with Kitchener and showed 19 points (9-10—19), a plus-six rating and 36 PIM...Recorded a

season-high three points on two occasions, 1/21/18 vs. GUE and 2/27/18 vs. SAR...Produced 18 points (11-7—18), a plus-five rating and 22 PIM in 18 postseason games with Kitchener as the Rangers fell in Game 7 of the conference finals...Ranked among the team's playoff leaders in points (5th), goals (2nd), assists (T8th), plus-minus (T6th), PIM (2nd) and shots (70, 3rd)...Tallied eight points (4-4—8) during a seven-game point streak to open the postseason. 2016-17: Set junior career highs with 44 points (26-18—44) and 26 goals in 64 games with Guelph...Paced the OHL with 139 PIM, his second consecutive season leading the league in PIM...Led Guelph with 214 shots and also ranked among the team's leaders in points (3rd), goals (2nd), assists (T7th) and power play goals (7, T2nd)...Scored a pair of hat tricks, 11/26/16 vs. LDN and 3/4/17 at OS...Appeared in three games with the Griffins after his OHL season concluded, marking his professional debut...Played in his first AHL game, 3/31/17 vs. CHA. 2015-16: Notched 42 points (23-19—42) and 146 PIM in 65 games with Guelph...19 assists set a junior career high...Led the OHL in PIM...Tied for the team lead with seven power play goals while placing fourth on the club in assists, and second in points, goals and shots (185)...Potted a hat trick, 11/1/15 at KIT...Tallied seven points and five goals during a three-game point and goal streak, 1/3/16-1/9/16. 2014-15: Split his first OHL season between Barrie and Guelph and combined for 19 points (7-12—19), a plus-seven rating and 76 PIM in 61 games...Recorded four points (0-4—4), a plus-three rating and 20 PIM in 31 games with Barrie to begin the campaign...Registered 15 points (7-8—15), a plus-four rating and 56 PIM in 30 appearances with Guelph...Made his OHL playoff debut with Guelph and recorded five points (2-3—5) and 18 PIM in nine games...Led the team in postseason PIM and tied for fourth in scoring...Teammates with Tyler Bertuzzi in Guelph...Made his OHL debut, 9/26/14 at NB...Went on a season-high five-game point streak, 1/24/15-2/5/15.

Personal: Hometown is Toronto...Has three siblings...Older brother, Gemel, was selected by Dallas, 104th overall, in the 2012 NHL Entry Draft and has logged 63 games in the NHL with the Stars entering 2018-19...Greatest hockey memory is getting drafted...Started playing hockey at the age of six...Hockey nickname is Smitty...Hockey idol as a youth was Jason Ford...Chose his jersey number because it's the number he wore in junior...Greatest influence on his hockey career has been his father...Plans to own a business after his playing career...First job was selling chocolates...Proudest achievement is signing his first NHL contract...Favorite charities are those that support sick kids...Most exciting place he's visited is the blue lagoon in Jamaica...An interesting fact about him is he used to DJ...If he could trade places for a day with another occupation, he would be an NBA player...Also played basketball growing up...Once met Rafael Nadal...Favorite quote is "no guts, no glory"...Favorite food is ribs... Favorite music artist is Drake...Favorite movie is Talladega Nights...Favorite website is YouTube...Favorite author is Robert Munsch...Enjoys vacationing in Cancun...Favorite pro team is the Toronto Maple Leafs...Favorite sport to watch is basketball.



AHL CAREER HIGHS

Games Played: 3, 2016-17 Goals: N/A

Assists: N/A Points: N/A PIM: 2, 2016-17 Goal Streak: N/A Assist Streak: N/A Point Streak: N/A Goals, Game: N/A Assists, Game: N/A Points, Game: N/A

PIM, Game: 2, 4/1/17 GR at RFD

FIRSTS

AHL Game: 3/31/17 GR vs. CHA

AHL Point: N/A


AHL Goal: N/A

				Regul	ar Se	ason				Playo	offs	
Season	Team	League	GP	Ğ	Α	PTS	PIM	GP	G	À	PTS	PIM
2014-15	Barrie	OHL	31	0	4	4	20					
	Guelph	OHL	30	7	8	15	56	9	2	3	5	18
2015-16	Guelph	OHL	65	23	19	42	146					
2016-17	Guelph	OHL	64	26	18	44	139					
	Grand Rapids	AHL	3	0	0	0	2					
2017-18	Guelph	OHL	19	8	3	11	14					
	Kitchener	OHL	27	9	10	19	36	18	11	7	18	22
	GRIFFINS/AHL/F	RO TOTALS	3	0	0	0	2					

4 LIBOR SULAK

Defenseman (LIH-bohr SHOO-lahk)

Height: 6'2" Weight: 207 Shoots: Left Born: 3/4/94 in Pelhrimov, Czech Republic



Second season as a Griffin...Sixth year pro...Signed to a two-year entry-level contract by Detroit, 5/24/17...Reassigned by Detroit from Lahti Pelicans (Finland) to Grand Rapids, 3/23/18.

Career Highlights: Scored a career-high 32 points and led all team defensemen in scoring with the Lahti Pelicans (Finland) in 2017-18...Made his debut with the Griffins in 2017-18, recording two assists in two games...Represented the Czech Republic at the 2018 and 2017 IIHF World Championships, 2014 IIHF World Junior Championship and 2012 IIHF World Under-18 Championship...Named Rookie of the Year of the Erste Bank Eishockey Liga (Austria) in 2015-16...Helped KLH Chomutov win back-to-back league championships in 2014 and 2015.

2017-18: Led all Lahti Pelicans (Finland) defensemen in scoring with a career-high 32 points (9-23—32) in 42 games...Added a plus-five rating and 66 PIM...Ranked third on the team in scoring, second in assists, ninth in goals and second in PIM...Placed among the league's defenseman leaders in points (7th) and assists (T6th)...Skated in three postseason games and had four PIM...Made his North American debut with the Griffins, skating in two regular season games and recording two assists...Tallied an assist and a plus-three rating in his North American debut, 4/12/18 at SA...Represented the Czech Republic at the 2018 IIHF World Championship and showed three points (1-2—3), a plus-two rating and eight PIM in eight games. 2016-17: Skated in 54 games with Orli Znojmo (Austria) and placed fourth on the team with 28 points (10-18-28) while adding a team-best plus-19 rating... Also ranked among the team leaders in goals (T4th) and assists (5th)...Among league defensemen, tied for eighth in both goals and plus-minus rating...Registered a team-high three goals in four postseason contests...Made his debut with the Czech Republic men's national team, logging one assist in two games at the 2017 IIHF World Championship. 2015-16: In 52 games with Orli Znojmo (Austria), tallied 18 points (6-12—18) and 14 PIM...Named the Erste Bank Eishockey Liga Rookie of the Year...Placed fourth among team blueliners in scoring...Recorded seven points (2-5—7) and 16 PIM in 18 postseason contests. 2014-15: Appeared in games for three different teams in the Czech Republic...Totaled 11 points (6-5-11) and eight PIM in 12 games with KLH Chomutov U20...Helped Chomutov win the league championship...Showed five points (3-2—5) and 10 PIM in nine appearances with SK Kadan in the Czech second-tier league...Posted six points (1-5—6) and 12 PIM in 29 regular season contests with Pirati Chomutov in the Czech second-tier league...Scored seven points (4-3—7) in 22 postseason games with Pirati Chomutov. 2013-14: Skated in games for three different teams in the Czech Republic...Appeared in 19 games with KLH Chomutov U20 and totaled 10 points (4-6-10) and 28 PIM...Showed nine points (8-1-9) and 10 PIM in 11 playoff contests...Helped KLH Chomutov win the league championship...Made one appearance with SK Kadan in the Czech second-tier league... Made his debut with the top league in the Czech Republic, posting four points (2-2-4) and 14 PIM in 32 games with Pirati Chomutov...Played in one playoff with Chomutov...Appeared in five games with the Czech Republic at the World Junior Championship and showed four PIM. 2012-13: Spent the regular season with KLH Chomutov U20 and produced 18 points (9-9—18) and 12 PIM in 40 games...Skated in three playoff games and scored one goal...Appeared in two playoff games with SK Kadan in Czech's second-tier league and had two PIM. 2011-12: Logged 11 points (6-5—11) and 73 PIM in 50 games with Tatranski VIci in the Russian junior league...Produced three assists in six games with the Czech Republic in the 2012 IIHF World Under-18 Championship. 2010-11: Split the season between HC Havlickuv Brod's U18 club and U20 team in the Czech Republic...Notched 11 points (4-7-11) and 34 PIM in 40 games with the U18 team...Added two assists in three playoff games...Skated in nine games with the U20 team and had two PIM. 2009-10: Appeared in games with HC Havlickuv Bod's U16 and U18 teams...Finished with six points (2-4—6) and 47 PIM in 29 games with the U16 club and eight PIM in 16 games with the U18 squad.



AHL CAREER HIGHS

Games Played: 2, 2017-18 Goals: N/A

Assists: 2, 2017-18 Points: 2, 2017-18 PIM: N/A Goal Streak: N/A Assist Streak: 2, 4/12/18-4/14/18 Point Streak: 2, 4/12/18-4/14/18

Goals, Game: N/A

Assists, Game: 1, twice (MR: 4/14/18 GR vs. CLE) Points, Game: 1, twice (MR: 4/14/18 GR vs. CLE)

PIM, Game: N/A

AHL Game: 4/12/18 GR at SA

AHL Point: 4/12/18 GR at SA (assist)

AHL Goal: N/A

				Regul	ar Se	ason				Playe	offs	
Season	Team	League	GP	Ğ	Α	PTS	PIM	GP	G	Á	PTS	PIM
2009-10	HC Havlickuv Brod	Czech U16	29	2	4	6	47					
	HC Havlickuv Brod	Czech U18	16	0	0	0	8					
2010-11	HC Havlickuv Brod	Czech U18	40	4	7	11	34	3	0	2	2	4
	HC Havlickuv Brod	Czech U20	9	0	0	0	2					
2011-12	Tatranski Vlci	Russia Jr.	50	6	5	11	73					
2012-13	KLH Chomutov	Czech U20	40	9	9	18	12	3	1	0	1	0
	SK Kadan	Czech-2						2	0	0	0	2
2013-14	KLH Chomutov	Czech U20	19	4	6	10	28	11	8	1	9	10
	Pirati Chomutov	Czech	32	2	2	4	14	1	0	0	0	0
	SK Kadan	Czech-2	1	0	0	0	0					
2014-15	KLH Chomutov	Czech U20	12	6	5	11	8					
	Pirati Chomutov	Czech-2	29	1	5	6	12	22	4	3	7	14
	SK Kadan	Czech-2	9	3	2	5	10					
2015-16	Orli Znojmo	Austria	52	6	12	18	14	18	2	4	6	16
2016-17	Orli Znojmo	Austria	54	10	18	28	41	4	3	0	3	2
2017-18	Lahti	Finland	42	9	23	32	66	3	0	0	0	4
	Grand Rapids	AHL	2	0	2	2	0	0	0	0	0	0
	GRIFFINS/AHL TO	TALS	2	0	2	2	0					
	PRO TOTALS		221	31	64	95	157	50	9	7	16	38



Photo by Mark Newman

77 EVGENY SVECHNIKOV

Right Wing (yehv-GEH-nee svech-NIH-kawv)

Height: 6'3" Weight: 208 Shoots: Left Born: 10/31/96 in Yuzhno-Sakhalinsk, Russia

Drafted: Detroit's 1st choice, 19th overall, in 2015 NHL Entry Draft



Fourth season as a Griffin...Third year pro...Signed to a three-year entry-level contract by Detroit, 10/2/15...Reassigned from Cape Breton (QMJHL) by Detroit, 4/24/16...Assigned by Detroit, 10/8/16...Recalled by Detroit, 4/3/17...Assigned by Detroit, 10/19/17...Recalled by Detroit, 3/8/18...Assigned by Detroit, 4/4/18.

Career Highlights: 2017 Calder Cup champion with Grand Rapids...Became the 164th Griffins alumnus to play in the NHL when he debuted with Detroit, 4/3/17 vs. OTT... Tallied his first NHL goal, 3/20/18 vs. PHI...Ranked fourth among AHL rookie skaters in points with 51 in 2016-17...Recorded an assist in his AHL debut, which came in Game 5 of the Central Division Finals, 5/14/16 GR at LE...Made his professional debut, appearing in three games for Ak Bars Kazan of the KHL during the 2013-14 season.

2017-18: In his second pro campaign, tallied 23 points (7-16—23) and 58 PIM in 57 regular season games with the Griffins...Added a goal and four PIM in five Calder Cup Playoff contests...Enjoyed his first extended stay in the NHL, appearing in 14 games with the Red Wings, picking up four points (2-2-4) and eight PIM while averaging 8:49 of ice time...Made his Griffins season debut after missing the first four games due to injury, 10/20/17 at RFD... Appeared in his 100th game as a professional, 12/13/17 vs. IA... Played in his 100th career game as a Griffin, 12/23/17 at RFD...Scored a season-high two goals, 12/31/17 vs. MIL...Posted a season-high three points behind a goal and two assists, 2/7/18 vs. MB...Made his Red Wings season debut, 3/8/18 vs. VGK...Banked his first NHL goal, which was also his first NHL point, 3/20/18 vs. PHI...Recorded his first multi-point game in the NHL with a goal and an assist, 3/29/18 at BUF. 2016-17: In his first full professional season, ranked third on the Griffins with 51 points (20-31—51) in 74 games...Placed among the team leaders with 20 goals (4th), 31 assists (2nd), 62 PIM (3rd), six power play goals (T6th) and five game-winning goals (T2nd)...Among rookie skaters in the AHL, placed fourth in points, tied for seventh in goals, ninth in assists, tied for ninth in power play goals and tied for second in game-winning goals...51 points placed fifth among the top single-season rookie scorers in Griffins history...20 goals tied for eighth among the top single-season rookie goal scorers in franchise charts...Became the fifth Griffins rookie skater to amass both 50 points and 20 goals in his initial season...Became the 164th Griffins alumnus to play in the NHL when he debuted with Detroit, 4/3/17 vs. OTT, and notched the shootout-deciding goal...Skated in two games with the Red Wings and averaged 13:08 of ice time...Ranked third among rookies with 12 points (5-7—12) in 19 postseason games and helped Grand Rapids win the Calder Cup...Scored his first professional goal, 10/15/16 at CHI...Logged his first career multi-point game behind a goal and an assist, 12/15/16 at CHI...Notched his first multi-goal game as a pro, 12/21/16 vs. MIL...Recorded a 12-game point streak, 1/20/17-2/17/17, to establish a new record for a point streak by a rookie and tied for the fourth-longest run in franchise history...Tallied a career-high four points with a goal and three assists in the regular season finale, 4/15/17 at MIL...Posted three assists during a 6-3 win in Game 4 of the Central Division Finals, 5/8/17 vs. CHI. 2015-16: Appeared in two Calder Cup Playoff games with the Griffins, tallying one point (0-1—1)...Recorded an assist while making his AHL debut in Game 5 of the Central Division Finals, 5/14/16 at LE...In 50 games with Cape Breton (QMJHL), ranked among the team leaders with 79 points (3rd), 32 goals (3rd), 47 assists (2nd), plus-26 rating (5th), 13 power play goals (1st), 14 power play assists (5th)...Also placed among the league's leaders in points (T18th), assists (17th) and power play goals (T8th)...Notched two goals and two assists in the season opener, 9/25/15 vs. BAT...Logged a six-game point streak while recording at least one goal in each contest (7-3—10), 10/18/15-10/30/15...Used a four-assist game, 11/4/15 vs. CHI, to commence a nine-game point streak (5-15—20), 11/4/15-11/28/15...Potted a hat trick including the game-winning goal, 11/21/15 vs. CHA...Passed out four assists in the season finale, 3/18/16 vs. SNB...In 13 postseason contests, tied for second on the team with 15 points (4-11—15) and tied for first with 11 assists...Recorded an eight-game point streak to begin the postseason (2-10—12), 3/25/16-4/9/16. 2014-15: As a rookie with Cape Breton, played in 55 games and ranked among the team leaders with 78 points (3rd), 32 goals (3rd), 46 assists (T1st), 10 power play goals (3rd), 16 power play assists (T3rd) and a plus-19 rating (2nd)...Among rookies in the QMJHL, ranked second in points, third in goals and fourth in assists...Registered a goal and two assists in the season opener, 9/12/14 at MON, to jumpstart a nine-game point streak (5-12—17), 9/12/14-10/4/14...Closed the season on a 10-game point streak, accumulating 22 points (9-13—22) in that time including eight multi-point efforts...Showed seven points (1-6—7) and 14 PIM in seven postseason games. 2013-14: Recorded 27 points (14-13—27) and 68 PIM in 29 games for Bars Kazan Jr in the Russian junior league...Contributed five points (4-1—5) in six postseason contests...Made his professional debut, appearing in three games for Ak Bars Kazan of the Kontinental Hockey League. 2012-13: Appeared in 34 regular season games with Bars Kazan Jr. and totaled 18 points (9-9-18) and 34 PIM...Skated in four postseason contests and added two points (1-1-2)...In six games with Irbis Kazan Jr., chipped in four points (2-2-4).

Personal: Lives in Kazan, Russia...Has a younger brother, Andrei, who plays for the Barrie Colts...Best friend in hockey is Maxim Tretiak...Greatest hockey memories are winning the 2017 Calder Cup and scoring the gamewinning shootout goal for the Red Wings...Started playing hockey at the age of five as a forward...Hockey



nicknames are Geno and Svech...Hockey idol as a youth was Pavel Bure...Greatest influence on his hockey career has been his mom and dad...First job was unloading trucks...Proudest achievement is scoring with the Red Wings and playing in the NHL...Supports hospitals and Boys & Girls Clubs...Most exciting place he's visited is Las Vegas... An interesting fact about him is he likes to help people...Also speaks Russian and French...Growing up, also played basketball, volleyball, ping pong and tennis...Most famous non-hockey person he's met is Vladimir Putin...Favorite foods are salmon, sweet potatoes and mushrooms...Favorite movie is 21...Favorite television show is Cops... Enjoys vacationing in Las Vegas and The Bahamas...Favorite college teams are the Harvard Crimson and Michigan Wolverines...Least favorite college teams are the Michigan State Spartans and Notre Dame Fighting Irish...Favorite sport to watch other than hockey is ping pong.

AHL CAREER HIGHS

Games Played: 74, 2016-17 Goals: 20, 2016-17 Assists: 31, 2016-17

Points: 51, 2016-17 PIM: 62, 2016-17

Goal Streak: 2, three times (MR: 12/30/17-12/31/17) PIM, Game: 6, twice (MR: 2/17/17 GR vs. SA)

Assist Streak: 4, 1/28/17-2/8/17

Point Streak: 12, 1/20/17-2/17/17 Goals, Game: 2, three times (MR: 12/31/17 GR vs. MIL)

Assists, Game: 3, 4/15/17 GR at MIL Points, Game: 4, 4/15/17 GR at MIL

FIRSTS

AHL Game: 5/14/16 GR at LE (playoffs)
AHL Point: 5/14/16 GR at LE (assist, playoffs)
AHL Goal: 10/15/16 GR at CHI (Ville Husso)

NHL Game: 4/3/17 DET vs. OTT NHL Point: 3/20/18 DET vs. PHI (goal) NHL Goal: 3/20/18 DET vs. PHI (Petr Mrazek)

				Regu	ar Se	ason				Playo	offs	
Season	Team	League	GP	G	Α	PTS	PIM	GP	G	A	PTS	PIM
2012-13	Irbis Kazan Jr.	Russia Jr. B	6	2	2	4	6					
	Bars Kazan Jr.	Russia Jr.	34	9	9	18	34	4	1	1	2	2
2013-14	Ak Bars Kazan	KHL	3	0	0	0	0					
	Bars Kazan Jr.	Russia Jr.	29	14	13	27	68	6	4	1	5	14
2014-15	Cape Breton	QMJHL	55	32	46	78	70	7	1	6	7	14
2015-16	Cape Breton	QMJHL	50	32	47	79	97	13	4	11	15	8
	Grand Rapids	AHL						2	0	1	1	0
2016-17	Grand Rapids	AHL	74	20	31	51	62	19	5	7	12	20
	Detroit	NHL	2	0	0	0	0					
2017-18	Grand Rapids	AHL	57	7	16	23	58	5	1	0	1	4
	Detroit	NHL	14	2	2	4	8					
	NHL TOTALS		16	2	2	4	8					
	GRIFFINS/AHL T	OTALS	131	27	47	74	120	26	6	8	14	24
	PRO TOTALS		150	29	49	78	128	26	6	8	14	24



25 CHRIS TERRY

Left Wing

Height: 5'10" Weight: 195 Shoots: Left Born: 4/7/89 in Brampton, Ontario Drafted: Carolina's 4th choice, 132nd overall, in 2007 NHL Entry Draft

Alternate captain...First season as a Griffin...10th year pro...Signed as a free agent by Montreal, 7/2/16...Signed to a two-year contract by Detroit, 7/1/18...Assigned by Detroit, 9/27/18.

Career Highlights: Won the John B. Sollenberger Trophy as the AHL's leading scorer with a career-high 71 points in 2017-18...Named to the 2017-18 AHL First All-Star Team... Selected to the 2016-17 AHL Second All-Star Team...Two-time selection to the AHL All-Star Game (2018, 2012)...Scored 60 or more points five times in his AHL career...Notched 30 or more goals three times in his AHL career...Tallied 38 points in 152 career NHL games between Carolina and Montreal.

2017-18: Won the John B. Sollenberger Trophy as the AHL's leading scorer with a career-high 71 points (32-39—71) in 62 games with the Laval Rocket...Named to the AHL First All-Star Team... Selected to the AHL All-Star Game, his second appearance... Chosen as Laval's Man of the Year for his community involvement...Ranked as one of the AHL's leaders with 32 goals (T2nd), 39 assists (12th), 14 power play goals (T2nd), 32 power play points (3rd) and 217 shots (3rd)...Enjoyed an 11-game home point streak that tied for the AHL's second-longest this season, 1/10/18-4/6/18...Went on an 11-game road point streak that was the league's second-longest during the season, 11/21/17-1/6/18...Notched a hat trick as part of a four-point game, 10/13/17 vs. BNG...Racked up 11 points (6-5—11) during an eight-game point streak, 10/7/17-10/27/17...Totaled 16 points (6-10—16) during a season-high nine-game point streak, 12/9/17-12/30/17... Recorded a season-high four-game goal streak, 12/20/17-12/27/17...Went on a season-high five-game assist streak, 3/16/18-3/25/18...Registered 16 multipoint games...Banked three points (0-3—3), 12/17/17 at CHA, and then four points (1-3—4) the next game, 12/20/17 vs. SYR...Named the AHL Player of the Month for March after posting a league-leading 21 points ($\bar{7}$ -14—21) in 16 games during the month. 2016-17: Scored 68 points (30-38—68) and added 36 PIM in 58 games with the St. John's IceCaps...Named to the AHL Second All-Star Team...Ranked as one of the AHL's leaders with 68 points (2nd), 30 goals (5th), 38 assists (17th), 19 power play goals (1st) and 190 shots (T13th)...Led the IceCaps in points, goals and assists...Notched one goal in four Calder Cup Playoff games...Accumulated 18 points (7-11—18) during a careerhigh 10-game point streak, 11/12/16-1/21/17...Logged a career-high eight-game assist streak, 12/4/16-1/21/17... Totaled 20 multi-point games...Named the AHL Player of the Month for February after tallying a league-high 18 points (9-9-18) in 12 games with the IceCaps...Appeared in 14 games with the Montreal Canadiens and tallied four points (2-2-4) and four PIM while averaging 9:53 of ice time...Tallied points in back-to-back NHL games, 12/23/16 at CBJ and 12/28/16 at TBL. 2015-16: Played his first full season in the NHL, showing 11 points (8-3—11) and 16 PIM in 68 games with the Carolina Hurricanes...Averaged 11:16 of ice time...Recorded a five-game point streak, 3/17/16-3/26/17, which included a three-game goal streak, 3/19/16-3/24/16...Played a season-high 19:20, 3/29/17 at NYI. 2014-15: Spent nearly all of the campaign with Carolina, tallying 20 points (11-9—20) and 14 PIM in 57 games...Averaged 12:43 of ice time...Recorded a season-high four-game point streak, 3/28/15-4/2/15...Totaled four multi-point outings...Skated in five games with the Charlotte Checkers, totaling two points (1-1—2) and four PIM. 2013-14: Played most of the season in the AHL with Charlotte, compiling 69 points (28-41—69) and 62 PIM in 70 games...Ranked as one of the AHL's leaders with 69 points (T6th), 28 goals (T10th), 41 assists (T11th), 14 power play goals (5th) and 230 shots (T3rd)...Led the Checkers in assists, while placing second in both points and goals... Logged a season-high nine-game point streak to open the season, 10/4/13-10/31/13...Tallied another nine-game point streak, 3/9/14-3/26/14...Recorded goals in five straight games, a career high, 3/12/14-3/21/14...Compiled 17 multi-point games...Appeared in 10 games in the NHL with Carolina and notched two assists while averaging 12:05 of ice time...Potted his first NHL assist as part of a two-assist game, 4/3/14 vs. DAL. 2012-13: Appeared in 70 games with Charlotte and posted 60 points (25-35-60), a plus-one rating and 40 PIM...Showed four points (2-2-4) and eight PIM in five Calder Cup Playoff games...Ranked as one of the AHL's leaders with 60 points (T12th), 25 goals (T18th), 35 assists (19th), 10 power play goals (T13th) and eight game-winning goals (T1st)...Paced the Checkers in points, goals and assists...Tallied a season-high seven-game point streak, 10/21/12-11/16/12...Closed the season on a six-game point streak, 4/11/13-4/20/13, including a four-game assist streak, 4/13/13-4/20/13...Made his NHL debut with Carolina, skating in three games and scoring one goal...In his NHL debut, scored a goal and logged 14:03 of ice time, 3/9/13 vs. NJD. 2011-12: Notched 59 points (16-43-59) and 67 PIM in 74 games with Charlotte...Set career highs with 43 assists and 67 PIM...Selected to the AHL All-Star Game...Tied for eighth in the AHL in assists and tied for fourth in power play assists (26)... Paced Charlotte in points and assists while ranking fourth in goals... Recorded two eight-game point streaks, 11/6/11-11/30/11 and 1/12/12-1/27/12...Tallied a pair of five-game assist streaks, 11/6/11-11/23/11 and 1/20/12-1/27/12. **2010-11:** Posted 64 points (34-30—64) and 52 PIM in 80 games with Charlotte...Set a career high in goals (34) and tied a career high in games played...Ranked as one of the AHL's leaders with 64 points (T14th) and 34 goals (3rd)...Among team skaters, led the club in goals, tied for second in power play goals (10), placed second in points and fifth in assists...Tallied a season-high seven-game point streak, 11/2/10-11/11/10... Posted a season-high four-game goal streak, 2/19/11-2/24/11... Tied for the team lead in

postseason goals with six and tied for third on the team in playoff scoring with nine points (6-3—9) in 16 games. 2009-10: In his rookie AHL season, tallied 47 points (17-30-47), a plus-12 rating and 47 PIM in 80 games with the Albany River Rats...Set career highs for plus-minus rating and games played...Ranked among the River Rats leaders in points (2nd), goals (T4th), assists (3rd) and plus-minus (2nd)...Placed among the AHL's rookie leaders in points (8th), goals (T14th), assists (T11th) and plus-minus rating (T11th)...Scored his first AHL goal, which was also his first point, in the season opener, 10/3/09 vs. MCH...Recorded a seven-game point streak, 2/26/10-3/10/10...Made his Calder Cup Playoff debut, skating in eight games and producing six points (2-4—6)...Tied for third on the team in postseason scoring. 2008-09: In his final junior campaign, registered 94 points (39-55—94), a plus-25 rating and 75 PIM in 53 games with the OHL's Plymouth Whalers...Named to the OHL Third All-Star Team...Won the Mickey Renaud Captain's Trophy as the team captain that best exemplifies leadership on and off the ice...Recognized with the Dan Snyder Trophy as the league's humanitarian of the year...Selected to the OHL All-Star Classic...Ranked as one of the OHL's leaders in points (2nd), goals (T6th) and assists (T6th)...Accumulated 26 points (12-14—26) during a season-high 13-game point streak, 12/13/08-1/30/09...Scored three or more points in a game 16 times, including a season-high five-point effort (1-4—5), 3/1/09 at ER...Tied for the team lead in postseason scoring with 16 points (7-9—16) in 11 games. 2007-08: Scored an OHL career-high 101 points (44-57—101) and added a plus-12 rating and 107 PIM in 68 games with Plymouth...One of three OHL players with more than 100 points and 100 PIM...Ranked among the league's leaders in points (6th), goals (6th) and assists (11th)...Selected to the OHL All-Star Classic... Tallied a season-high 10-game point streak, 11/24/07-12/29/07...Paced Plymouth with seven points (4-3—7) in four playoff appearances...Made his AHL debut with Albany, 4/9/08 vs. NOR. 2006-07: Recorded 66 points (22-44—66), a plus-18 rating and 98 PIM in 68 games with Plymouth...Placed among the team's leaders in points (4th), goals (7th), assists (3rd) and PIM (5th)...Scored 18 points (8-10—18) in 20 playoff games and helped Plymouth win the J. Ross Robertson Cup as OHL champions...Ranked fourth on the team in postseason point production. 2005-06: In his rookie OHL campaign, registered 28 points (9-19—28) and 72 PIM in 64 games with Plymouth...Placed second among team rookie skaters in points...Produced five points (3-2-5) in 11 games during his OHL Playoff debut.

Personal: Makes his off-season home in Northville, Mich....Married his wife Chelsey, a vet tech, in 2015...Has one dog named Nellie...His sister Caitlin attended the University of Windsor and is an active hockey player...His best friends in hockey are Ryan Hayes and Brett Sutter...Greatest hockey memory is scoring his first NHL goal in his first NHL game...Was a part of Plymouth's 2007 OHL Championship team...Began playing hockey at the age of four as a forward...Hockey nicknames are CT and Terrs...Hockey idol as a youth was Steve Yzerman...Chose his jersey number because it was given to him as a first-year pro in Albany and has since adopted it and loved it...Lists both his parents as the greatest influence on his hockey career because through highs and lows they have always been there to support me and help me to continue moving forward...Plans to become a golf pro after his playing career ends...First job was working as a paper boy...Greatest personal obstacle he's overcome is being told he can't play in the NHL...Lists his proudest achievement as making the NHL and then being an NHL regular for two seasons... Supports ALS Michigan charity...An interesting fact about him is he has four first names on his birth certificate (Christopher John Martin Terry)...If he could trade places for a day with another occupation, he would be a PGA Tour player, specifically Tiger Woods...Also speaks French...Played roller hockey, baseball, football and lacrosse growing up...Most famous non-hockey person he's met in Michael Jordan...Favorite quote in "never give up"... Favorite food is steak...Enjoys country music...Favorite movie is Bad Boys 2...Favorite television show is Chicago PD and Fire...Frequents griffinshockey.com...Enjoyed reading Jeremy Roenick's book...Favorite vacation spot is Turks and Caicos...Favorite college team is the Michigan Wolverines and his least favorite team is Ohio State...Favorite sport to watch other than hockey is golf...Enjoys golf, cards and his dog.



AHL CAREER HIGHS

Games Played: 80, twice (MR: 2010-11)

Goals: 34, 2010-11 Assists: 43, 2011-12 Points: 71, 2017-18 PIM: 67, 2011-12

Goal Streak: 5, 3/12/14-3/21/14

Assist Streak: 8, 12/4/16-1/21/17 Point Streak: 10, 11/12/16-1/21/17 Goals, Game: 3, 10/13/17 LAV vs. BNG

Assists, Game: 4, twice (MR: 1/24/14 CHA vs. OKC)
Points, Game: 4, five times (MR: 12/20/17 LAV vs. SYR)
PIM, Game: 15, twice (MR: 11/5/11 CHA at GR)

FIRSTS

AHL Game: 4/9/08 ALB vs. NOR

AHL Point: 10/3/09 ALB vs. MCH (goal)

NHL Game: 3/9/13 CAR vs. NJD NHL Point: 3/9/13 CAR vs. NJD (goal)

AHL Goal: 10/3/09 ALB vs. MCH (Jonathan Bernier) NHL Goal: 3/9/13 CAR vs. NJD (Johan Hedberg)

				Rogi	ılar Se	acon				Playo	offe	
Season	Team	League	GP	G	A A	PTS	PIM	GP	G	A	PTS	PIM
2005-06	Plymouth	OHL	64	9	19	28	72	11	3	2	5	4
2006-07	Plymouth	OHL	68	22	44	66	98	20	8	10	18	21
2007-08	Plymouth	OHL	68	44	57	101	107	4	4	3	7	6
	Albany	AHL	1	0	0	0	0					
2008-09	Plymouth	OHL	53	39	55	94	75	11	7	9	16	18
2009-10	Albany	AHL	80	17	30	47	47	8	2	4	6	0
2010-11	Charlotte	AHL	80	34	30	64	52	16	6	3	9	14
2011-12	Charlotte	AHL	74	16	43	59	67					
2012-13	Charlotte	AHL	70	25	35	60	40	5	2	2	4	8
	Carolina	NHL	3	1	0	1	0					
2013-14	Charlotte	AHL	70	28	41	69	62					
	Carolina	NHL	10	0	2	2	0					
2014-15	Carolina	NHL	57	11	9	20	14					
	Charlotte	AHL	5	1	1	2	4					
2015-16	Carolina	NHL	68	8	3	11	16					
2016-17	St. John's	AHL	58	30	38	68	36	4	1	0	1	4
	Montreal	NHL	14	2	2	4	4					
2017-18	Laval	AHL	62	32	39	71	45					
	NHL TOTALS		152	22	16	38	34					
	AHL TOTALS		500	183	257	440	353	33	11	9	20	26
	PRO TOTALS		652	205	273	478	387	33	11	9	20	26

16 JORDAN TOPPING

Left Wing

Height: 6'1" Weight: 200 Shoots: Left Born: 7/20/97 in Salt Spring Island, British Columbia



First season as a Griffin...First year pro...Signed to a one-year contract, 7/20/18.

Career Highlights: Tallied WHL career highs in points (80), goals (38) and assists (42) with Tri-City in 2017-18...Teammate of Michael Rasmussen, the Red Wings' first-round selection in the 2017 NHL Entry Draft, for three full seasons (2015-18).

2017-18: Posted 80 points (38-42—80), 38 goals and 42 assists – all junior career highs – in 72 appearances during his final WHL campaign with the Tri-City Americans...Scored a team-high 38 goals – the second time in his WHL tenure he surpassed the 30-goal plateau – and tied for 20th on the circuit...Led the club in games played and ranked among the team's leaders in points (2nd), assists (3rd), power play goals (12, 2nd) and power play assists (19, T3rd)...Produced four straight multi-point games, 10/7/17-10/14/17...Totaled

15 points (6-9—15) during a season-high 11-game point streak, 12/13/17-1/7/18...Notched three hat tricks on the season...Tied for sixth on the club in postseason scoring with 14 points (4-10—14) as Tri-City fell in six games in the conference finals...Added a plus-nine rating and 10 PIM in the playoffs. **2016-17:** Appeared in 43 games with Tri-City and tallied 53 points (28-25—53), a plus-17 rating and 33 PIM...Placed among the team's leaders in points (T8th), goals (3rd), assists (8th), plus-minus (T3rd) and power play goals (9, 3rd)...Totaled three hat tricks...Scored a goal and added two assists in his season debut, 12/3/16 vs. SPO...Went on a season-high seven-game point streak, 2/1/17-2/17/17...Scored one goal in four playoff games. **2015-16:** Skated in 72 games with Tri-City and registered 67 points (33-34—67) to go along with a career-high 76 PIM....Ranked as one of the team's leaders in points (2nd), goals (2nd), assists (3rd), PIM (4th) and power play goals (7, T3rd)...Notched a season-high five-game goal streak, 10/24/15-11/3/15...Banked a season-high nine-game point streak, 12/12/15-1/5/16. **2014-15:** Scored 18 points (10-8—18) and added 37 PIM in 56 games with Tri-City during his rookie WHL season...Led all team rookies in points, goals and assists...Tied for 17th among league rookies in goals...Made his WHL playoff debut and showed two points (1-1—2) and four PIM in four contests. **2013-14:** Recorded 15 points (10-5—15) and 45 PIM in 51 games with Cowichan Valley in the BCHL...Ranked seventh on the club in goals.

				Regul	ar Se	ason				Playo	offs	
Season	Team	League	GP	G	Α	PTS	PIM	GP	G	Α	PTS	PIM
2013-14	Cowichan Valley	BCHL	51	10	5	15	45					
2014-15	Tri-City	WHL	56	10	8	18	37	4	1	1	2	4
2015-16	Tri-City	WHL	72	33	34	67	76					
2016-17	Tri-City	WHL	43	28	25	53	33	4	1	0	1	6
2017-18	Tri-City	WHL	72	38	42	80	56	14	4	10	14	10

23 DOMINIC TURGEON

Center (TUHR-zhawn)

Height: 6'2" Weight: 205 Shoots: Left Born: 2/25/96 in Pointe-Claire, Quebec Drafted: Detroit's 2nd choice, 63rd overall, in 2014 NHL Entry Draft



Third season as a Griffin...Third year pro...Signed to a three-year entry-level contract by Detroit, 5/9/15...Assigned by Detroit, 10/1/16...Assigned by Detroit, 10/1/17...Recalled by Detroit, 1/13/18...Assigned by Detroit, 1/23/18...Recalled by Detroit, 1/24/18...Assigned by Detroit, 1/26/18...Assigned by Detroit, 9/29/18.

Career Highlights: 2017 Calder Cup champion with Grand Rapids...Became the 167th Griffins alumnus to play in the NHL when he made his debut with the Red Wings, 1/14/18 at CHI...Nearly doubled his point production from his rookie campaign in 2017-18 with 32 points...Captained Portland (WHL) in 2015-16 and led the team in points and goals... Helped Portland win the 2012-13 WHL Championship.

2017-18: In his second pro season, tallied 32 points (14-18—32), a plus-13 rating and 23 PIM in 69 games with the Griffins...Compared to his rookie year, bettered his outputs in points, goals, assists and plus-minus...Ranked among the team's leaders in points (T8th), goals (6th), assists (9th) and plus-minus (2nd)... Missed the season's final three games and the postseason after undergoing treatment for thoracic outlet syndrome in April...Became the 167th Griffins alumnus to play in the NHL when he debuted with the Red Wings in their 4-0 victory, 1/14/18 at CHI...Appeared in five games with Detroit and recorded two PIM while averaging 9:14 of ice time... Established a career-high three points behind two goals and an assist, 10/13/17 at SJ... Tallied an assist in his 100th career game as a Griffin, 12/21/17 at CHI...Tied a career high with three points, 12/30/17 at CLE... Logged a five-game point and assist streak, 12/21/17-12/30/17... Posted his first career hat trick, 2/17/18 at MB... Totaled six multi-point games. 2016-17: Recorded 18 points (6-12—18) and six PIM in 71 games during his rookie campaign with the Griffins...Ranked fourth on the team in scoring among rookie skaters...Added two points (1-1—2) and two PIM while skating in all 19 playoff games and helped Grand Rapids win the Calder Cup...Made his professional debut, 10/14/16 vs. CHI...Tallied his first pro point on an assist, 11/4/16 vs. IA...Scored his first pro goal, 11/26/16 at CLE...Notched his first multi-point outing as a pro behind two assists, 12/15/16 at CHI...Scored his first career Calder Cup Playoff goal in Game 3 of the Calder Cup Finals, 6/7/17 at SYR, 2015-16: In his fourth and final full season with Portland (WHL), paced the team with 70 points (36-34—70) and 36 goals in 72 games...Also ranked among the team's leaders with 12 power play goals (1st), four game-winning goals (2nd), 34 assists (3rd), a plus-seven rating (4th), and 12 power play assists (4th)...Recorded a point in 46 games on the season including 20 multi-point contests...Piled up 12 points (8-4-12) during a six-game point streak, 10/16/15-10/28/15...Chipped in one assist in two postseason contests. 2014-15: Skating in 67 games with Portland, placed among the team's leaders with 43 points (T6th), 18 goals (5th), 25 assists (8th), a plus-14 rating (9th), three power play goals (8th), six power play assists (8th) and two game-winning goals (T7th)...Ranked third on the team with eight goals while accumulating nine total points (8-1—9) in 17 WHL Playoff games...Accounted for four goals in six games during a first-round series victory against Seattle. 2013-14: Totaled 31 points (10-21—31), 31 PIM and a plus-18 rating in 65 games for Portland...Tied for fourth on the team with two shorthanded markers...Scored a season-high three points in back-to-back games, 2/14/14 at KAM (2-1—3) and 2/15/14 at VAN (1-2—3)...Logged 12 points (4-8—12) during a season-high seven-game point streak, 2/7/14-2/18/14...Showed eight points (2-6—8) while appearing in all 21 playoff contests. 2012-13: In his first full season with Portland, helped the Winterhawks capture the 2013 WHL Championship...Contributed eight points (3-5—8) in 54 regular season games and skated in five postseason contests...Totaled three points (0-3—3) and earned a bronze medal while representing USA at the 2013 U17 World Hockey Championships. 2011-12: Appeared in one game with Portland after wrapping up his midget minor season with the Colorado Thunderbirds (Tier 1, EHL).

Personal: Lives in Denver...Has two sisters...His father, Pierre, was selected first overall by Buffalo in the 1987 NHL Draft and registered 1,327 points (515-812—1,327) in 1,294 career NHL games with six different teams spanning 19 seasons...His uncle, Sylvain, appeared in 669 NHL games with four different teams across 12 seasons...Best friend in hockey is Cale Morris...Greatest hockey memory is winning the Calder Cup...Also was a part of a championship team with the Portland Winterhawks in the WHL...Started playing hockey at the age of four and his first position was center...Hockey nicknames are Turg and Dom...Hockey idol as a youth was his dad...Greatest influence on his hockey career has been his dad, who taught him everything he knows since he was a child...Plans to stay involved in hockey after his playing career...First job was as a hockey player...Greatest personal obstacle he's overcome is multiple surgeries...Proudest achievement is winning the Calder Cup...Supports children's hospitals...The most exciting thing he's done is to visit Europe for the Ivan Hlinka Tournament...If he could trade places for a day with another occupation, he would be a music artist...Favorite quote is "to whom much is given, much is expected"... Favorite food is sushi...Favorite music artists are Migos, Drake and Post Malone...Least favorite music artist is Taylor Swift...Favorite movie is Lone Survivor...Favorite television shows are Sons of Anarchy and Prison Break...Frequents NHL.com...Favorite vacation spot is Cabo San Lucas...Roots for the Denver Broncos...Favorite sport to watch is football...Enjoys video games, fantasy sports and boating.



AHL CAREER HIGHS

Games Played: 71, 2016-17 Assist Streak: 5, 12/21/17-12/30/17 Goals: 14, 2017-18 Point Streak: 5, 12/21/17-12/30/17 Assists: 18, 2017-18 Goals, Game: 3, 2/17/18 GR at MB

Points: 32, 2017-18 Assists, Game: 2, three times (MR: 2/9/18 GR vs. SA) PIM: 23, 2017-18 Points, Game: 3, three times (MR: 2/17/18 GR at MB) Goal Streak: N/A

PIM, Game: 5, 2/4/18 GR at CLE

FIRSTS

AHL Game: 10/14/16 GR vs. CHI NHL Game: 1/14/18 DET at CHI

AHL Point: 11/4/16 GR vs. IA (assist) NHL Point: N/A AHL Goal: 11/26/16 GR at CLE (Anton Forsberg) NHL Goal: N/A

				Regu	lar Se	ason				Playo	offs	
Season	Team	League	GP	G	Α	PTS	PIM	GP	G	Α	PTS	PIM
2011-12	Portland	WHL	1	0	0	0	0					
2012-13	Portland	WHL	54	3	5	8	2	5	0	0	0	0
2013-14	Portland	WHL	65	10	21	31	31	21	2	6	8	18
2014-15	Portland	WHL	67	18	25	43	36	17	8	1	9	0
2015-16	Portland	WHL	72	36	34	70	22	2	0	1	1	0
2016-17	Grand Rapids	AHL	71	6	12	18	6	19	1	1	2	2
2017-18	Grand Rapids	AHL	69	14	18	32	23	0	0	0	0	0
	Detroit .	NHL	5	0	0	0	2					
	NHL TOTALS		5	0	0	0	2					
	GRIFFINS/AHL 1	TOTALS	140	20	30	50	29	19	1	1	2	2
	PRO TOTALS		145	20	30	50	31	19	1	1	2	2



Photo by Sam Iannamico

51 TREVOR YATES

Center

Height: 6'2" Weight: 200 Shoots: Left Born: 3/6/95 in Kassel, Germany



Second season as a Griffin...First year pro...Signed to a one-year contract for 2018-19 and to an amateur tryout for the remainder of 2017-18, 3/29/18.

Career Highlights: Posted collegiate career highs in points (26), goals (13) and assists (13) during his senior campaign at Cornell in 2017-18...Made his pro debut with the Griffins in 2017-18, skating in two games...Ranked fourth on Cornell in scoring in 2016-17.

2017-18: Posted career highs with 26 points, 13 goals, 13 assists and a plus-17 rating in 33 games during his senior season at Cornell University...Alternate captain...Tied for the team lead in both points and goals and tied for third in assists...Tied for tops on the team with eight power play points...Helped the Big Red capture the Cleary Cup as the ECAC's regular season champion and earn a second consecutive bid to the NCAA

Tournament...Named to the ECAC Hockey All-Academic Team...Presented the team's Bill Doran Sportsmanship Award...Appeared in two games with the Griffins while making his professional debut and tallied one assist... Made his pro debut, 4/11/18 at TEX...Picked up his first pro point on an assist, 4/12/18 at SA. 2016-17: As a junior, nearly doubled his production from his sophomore campaign by producing 22 points (12-10—22) in 35 games with Cornell...Ranked among the team's leaders in points (4th), goals (T2nd) and assists (T7th)...Led the Big Red with 13 power play points...Totaled a team-high eight power play goals, which was the most for a Big Red since 2009-10... Helped Cornell advance to the NCAA Tournament. 2015-16: Recorded 13 points (6-7—13) and 12 PIM in 32 games as a sophomore with Cornell...Tied for seventh on the team in scoring and placed fourth in shots (61). 2014-15: Finished with four points (1-3—4), a plus-one rating and zero PIM in 20 games during his freshman season with Cornell...One of four players to end the campaign with a positive plus-minus rating.

Personal: Born in Kassel, Germany...Hometown is Beaconsfield, Quebec...Earned a bachelor of science in applied economics and management from Cornell in 2018...Has an older sister, Jen, and an older brother, Pat...Father, Ross, appeared in seven games with the Hartford Whalers in 1983-84 as part of an 11-year pro career...Ross is the former head coach of the AHL's Syracuse Crunch (2006-10) and the QMJHL's Saint John Sea Dogs (2013-15)... Greatest hockey memory is his first collegiate game...Was a part of a championship team with the Neponset Valley River Rats (18U national champs)...Started playing hockey as soon as he could walk...Hockey nickname is Yatesy... Hockey idol as a youth was Saku Koivu...He chose is jersey number because he used to wear No. 15, so he reversed it...Greatest influence on his hockey career has been his dad, who taught him everything he knows...Plans to be involved in a hockey front office after his playing career...First job was mowing lawns...Proudest achievement is signing his first professional contract...Supports the Montreal Children's Hospital...Most exciting place he's visited is Banff and Lake Louise in Alberta...An interesting thing about him is he was born in Germany...If he could trade places for a day with another occupation, he would be a hedge fund manager...Also speaks French... Also played baseball, box lacrosse and soccer growing up... Entrepreneurial interests are stocks and other types of investments...Most famous non-hockey person he's met is Ken Burns...Favorite quote is "you miss 100% of the shots you don't take" by Wayne Gretzky...Favorite foods are steak and salmon...Favorite music artist is Kenny Chesney...Favorite movie is The Departed...Favorite television show is The Office...Favorite website is Netflix... Favorite author is Ernest Hemingway...Favorite vacation spot is Mont-Tremblant Lake... Favorite sports team is the Cornell Big Red...Least favorite team is the Harvard Crimson and the Quinnipiac Bobcats...Favorite sport to watch is football...Enjoys the stock market and business, cooking and golf.



AHL CAREER HIGHS

Games Played: 2, 2017-18 Goals: N/A

Assists: 1, 2017-18 Points: 1, 2017-18

PIM: N/A Goal Streak: N/A Assist Streak: N/A Point Streak: N/A Goals, Game: N/A

Assists, Game: 1, 4/12/18 GR at SA Points, Game: 1, 4/12/18 GR at SA

PIM, Game: N/A

FIRSTS

AHL Game: 4/11/18 GR at TEX AHL Point: 4/12/18 GR at SA (assist)

AHL Goal: N/A

		Regular Season								Playoffs					
Season	Team	League	GP	Ğ	Α	PTS	PIM	GP	G	À	PTS	PIM			
2011-12	Deerfield Acade	my USHS-Prep	25	9	16	25									
2012-13	Deerfield Acade	my USHS-Prep	24	18	13	31									
2013-14	Deerfield Acade	my USHS-Prep	25	25	23	48									
2014-15	Cornell	ECAC	20	1	3	4	0								
2015-16	Cornell	ECAC	32	6	7	13	12								
2016-17	Cornell	ECAC	35	12	10	22	12								
2017-18	Cornell	ECAC	33	13	13	26	6								
	Grand Rapids	AHL	2	0	1	1	0								
	GRIFFINS/AHL/P	RO TOTALS	2	0	1	1	0								

11 FILIP ZADINA

Right Wing (FIHL-ihp za-DEE-nuh)

Height: 6'0" Weight: 190 Shoots: Left Born: 11/27/99 in Pardubice, Czech Republic Drafted: Detroit's 1st choice, 6th overall, in 2018 NHL Entry Draft

First season as a Griffin...First year pro...Signed to a three-year entry-level contract by Detroit, 7/7/18...Assigned by Detroit, 9/30/18.

Career Highlights: In 2017-18, named to the QMJHL First All-Star Team and the All-Rookie Team and won the Mike Bossy Trophy as the league's best professional prospect...Led all QMJHL rookies in points (82) and goals (44) and tied for tops in assists (38) in 2017-18...Represented the Czech Republic at the 2018 IIHF World Junior Championship and earned a spot on the WJC All-Star Team...Also represented his home country at the 2016 and 2017 World Under-18 Championships...Highest Detroit draft pick to ever play for the Griffins.

2017-18: In his first QMJHL season, racked up 82 points (44-38—82), a plus-23 rating and 36 PIM in 57 games with the Halifax Mooseheads...Named to the OMJHL First All-Star Team and the All-Rookie Team...Won the Mike Bossy Trophy as the league's best professional prospect...Paced all league rookies in points and goals and tied for tops in assists...Among all QMJHL skaters, tied for seventh in points, tied for third in goals and ranked 13th in shots (234)...Led the Mooseheads in goals while placing second in points and tied for third in assists...Tied for the team lead in playoff points (12), goals (5) and assists (7) in nine contests...Tallied a hat trick, 11/3/17 at GAT, and a four-goal outing, 2/6/18 at CHA...Finished with 12 multi-goal contests...Compiled two seven-game point streaks, 9/21/17-10/8/17 and 2/3/18-2/19/18...Represented the Czech Republic at the 2018 IIHF World Junior Championship...Scored eight points, including a team-high seven goals, in seven games and earned a spot on the WJC All-Star Team. 2016-17: Skated in 25 games with HC Pardubice in the top Czech professional league, tallying two points (1-1-2) and four PIM...Appeared in 20 games with the HC Pardubice U20 team and compiled 18 points (9-9-18) and 18 PIM...Scored six points (3-3-6) in five games for the Czech Republic at the World Under-18 Championship...Earned honors as a top-three player on his team...Helped the Czechs win gold at the 2016 Ivan Hlinka Memorial Tournament with a team-high seven points (5-2-7) in four games. 2015-16: Made his professional debut with HC Pardubice, skating in two games...Added 17 points (10-7—17) in 19 games with the HC Pardubice U20 team and 12 points (10-2—12) in six games for the HC Pardubice U18 club...Notched five points (4-1-5) in five games for the Czech Republic at the World Under-18 Championship...Earned honors as a top-three player on his team.

Personal: Lives in Pardubice, Czech Republic...Best friend in hockey is Ostap Safin...Greatest hockey memory is when the Czech Republic won the 2016 Ivan Hlinka Memorial Cup...Also was a part of back-to-back World Under-18 Championships in 2016 and 2017...Started playing hockey at the age of three and his first position was as a forward...Hockey nickname is Zee...Hockey idol as a youth was Patrick Kane...Greatest influence on his hockey career has been his dad, because he used to play hockey too...Greatest personal obstacle he's overcome is when he left the Czech Republic for Halifax for the whole year...Most unique place he's visited is Busch Gardens in Tampa, Fla...If he could trade places for a day with another occupation, he would be a tennis player...Also speaks Czech... Also played soccer and tennis growing up...Once met pro tennis player Petra Kvitova...Favorite food is seafood... Favorite music artist is Drake...Favorite movie is Happy Gilmore...Favorite TV show is Narcos...Favorite book is Harry Potter...Favorite sports to watch are tennis and golf.

				Regul	ar Se	ason				Playo	offs	
Season	Team	League	GP	Ğ	Α	PTS	PIM	GP	G	À	PTS	PIM
2012-13	HC Pardubice U16	Czech U16	8	5	1	6	2					
2013-14	HC Pardubice U16	Czech U16	24	24	13	37	61					
	HC Pardubice U18	Czech U18	27	9	10	19	2					
2014-15	HC Pardubice U16	Czech U16	11	18	16	34	6	5	3	8	11	2
	HC Pardubice U18	Czech U18	20	21	13	34	12	6	1	5	6	10
	HC Pardubice U20	Czech U20	6	4	2	6	2					
2015-16	HC Pardubice U18	Czech U18	6	10	2	12	0	6	5	5	10	6
	HC Pardubice U20	Czech U20	19	10	7	17	8					
	HC Pardubice	Czech	2	0	0	0	0					
2016-17	HC Pardubice U20	Czech U20	20	9	9	18	18					
	HC Pardubice	Czech	25	1	1	2	4					
2017-18	Halifax	QMJHL	57	44	38	82	36	9	5	7	12	0
	PRO TOTALS		27	1	1	2	4					

GRIFFINS NHL AFFILIATE



DETROIT RED WINGS

2525 Woodward Ave. Detroit, MI 48201 detroitredwings.com Phone: (313) 394-7000 Fax: (313) 567-0296 Media Hotline: (313) 471-7599 Press Box: (313) 471-7957

Owner & Secretary-Treasurer Governor, President & CEO

President & CEO, Olympia Entertainment Senior Vice President & Alternate Governor Executive Vice President & General Manager Ken Holland

Assistant General Manager Assistant to the General Manager Director of Player Evaluation Director of Player Development Player Development Assistant

Director of Statistical Analysis &

Hockey Administration

Head Coach **Assistant Coaches**

Assistant Coach/Video Goaltending Coach Strength and Conditioning Coach

Assistant Video Coach Director of Pro Scouting

Pro Scouts

Director of Amateur Scouting Chief Amateur Scout

Amateur Scouts

Part-Time Amateur Scout Director of European Scouting

European Scouts

Executive Assistant & Immigration Manager

Team Travel Coordinator

Athletic Trainer

Assistant Athletic Trainer **Equipment Manager**

Assistant Equipment Managers

Team Masseur

Massage Therapist Team Dietician

Director of Public Relations **Communications Professionals**

Director of Community Relations

& DRW Foundation

Community Relations Manager TV Announcers, Fox Sports Detroit Radio Announcers, 97.1 FM The Ticket

Home Arena (Capacity)

Christopher Ilitch Tom Wilson Jim Devellano

Marian Ilitch

Ryan Martin Kris Draper Jiri Fischer Shawn Horcoff Dan Cleary

Bryan Campbell Jeff Blashill

Dan Bylsma, Doug Houda,

Pat Ferschweiler Adam Nightingale Jeff Salajko Mike Kadar Jeff Weintraub

Glenn Merkosky, Bruce Haralson, Kirk Maltby, Archie Henderson

Tyler Wright Jeff Finley

Mark Howe

Sam Lites, Mario Marois, Andrew Dickson, Kelly Harper, Brendan Flemming, Mark Mullen

Marty Stein

Hakan Andersson

Vladimir Havluj, Nikolai Vakourov, Antonin Routa

Kim Brodie Julie Dailey Piet Van Zant Russ Baumann Paul Boyer

John Remejes, Brady Munger

Sergei Tchekmarev Inar Treguits Lisa McDowell Todd Beam

Kyle Kujawa, Alex DiFilippo

Kevin Brown Anne Bowlby

Ken Daniels, Mickey Redmond Ken Kal, Paul Woods

Little Caesars Arena (19,515)



Ken Holland Executive Vice President/ General Manager



Jeff Blashill Head Coach

2018-19 DETROIT RED WINGS SCHEDULE

oc	TOBER			1	JAI	NUARY		
4	COLUMBUS	7:30 p.m.	FSD		2	CALGARY	7 p.m.	FSD
7	@ Los Angeles	10:30 p.m.	FSD		4	NASHVILLE	7:30 p.m.	FSD
8	@ Anaheim	10 p.m.	FSD		6	WASHINGTON	5 p.m.	FSD
11	TORONTO	7:30 p.m.	FSD		8	MONTREAL	7:30 p.m.	FSD
13	@ Boston	7 p.m.	FSD		11	@ Winnipeg	8 p.m.	FSD
15	@ Montreal	7:30 p.m.	FSD		12	@ Minnesota	8 p.m.	FSD
18	@ Tampa Bay	7:30 p.m.	FSD		15	ANAHEIM	7:30 p.m.	FSD
20	@ Florida	7 p.m.	FSD		18	@ Calgary	9 p.m.	FSD PLUS
22	CAROLINA	7:30 p.m.	FSD		20	@ Vancouver	4 p.m.	FSD
26	WINNIPEG	7:30 p.m.	FSD		22	@ Edmonton	9 p.m.	NBCSN
28	DALLAS	5 p.m.	FSD					
30	@ Columbus	7 p.m.	FSD PLUS		FEI	BRUARY		
					1	TORONTO	7:30 p.m.	FSD
NO	VEMBER				2	@ Ottawa	7 p.m.	FSD PLUS
1	NEW JERSEY	7:30 p.m.	FSD		7	VEGAS	7:30 p.m.	FSD
3	EDMONTON	7 p.m.	FSD		9	@ Buffalo	1 p.m.	FSD
6	VANCOUVER	7:30 p.m.	FSD		10	@ Chicago	3 p.m.	FSD
9	NY RANGERS	7:30 p.m.	FSD		12	@ Nashville	8 p.m.	FSD
10	@ Carolina	7 p.m.	FSD		14	OTTAWA	7:30 p.m.	FSD
13	ARIZONA	7:30 p.m.	FSD		16	@ Philadelphia	1 p.m.	FSD
15	@ Ottawa	7:30 p.m.	FSD		17	PHILADELPHIA	6 p.m.	NBCSN
17	@ New Jersey	1 p.m.	FSD		20	CHICAGO	7:30 p.m.	NBCSN
21	BOSTON	7:30 p.m.	FSD PLUS		22	MINNESOTA	7:30 p.m.	FSD
23	@ Washington	4 p.m.	FSD		24	SAN JOSE	3 p.m.	FSD
24	BUFFALO	7 p.m.	FSD		26	MONTREAL	7:30 p.m.	FSD
26	COLUMBUS	7:30 p.m.	FSD					
28	ST. LOUIS	7 p.m.	NBCSN			ARCH		
					2	@ Arizona	8 p.m.	FSD PLUS
	CEMBER				5	@ Colorado	9 p.m.	FSD
1	@ Boston	7 p.m.	FSD PLUS		7	NY RANGERS	7:30 p.m.	FSD
2	COLORADO	7 p.m.	FSD		9	@ Tampa Bay	7 p.m.	FSD
4	TAMPA BAY	7:30 p.m.	FSD			@ Florida	5 p.m.	FSD
6	@ Toronto	7 p.m.	FSD			@ Montreal	7:30 p.m.	FSD
8	NY ISLANDERS	7 p.m.	FSD			TAMPA BAY	7:30 p.m.	FSD
	LOS ANGELES	7:30 p.m.	FSD PLUS			NY ISLANDERS	1 p.m.	FSD
11		7:30 p.m.	NBCSN			@ NY Rangers	7 p.m.	FSD
	OTTAWA	7:30 p.m.	FSD			@ St. Louis	8 p.m.	FSD
	@ NY Islanders	7 p.m.	FSD PLUS			@ Vegas	10 p.m.	FSD
	@ Philadelphia	7 p.m.	FSD			@ San Jose	10:30 p.m.	FSD
	@ Carolina	7 p.m.	FSD			@ Buffalo	7 p.m.	FSD
	FLORIDA	2 p.m.	FSD			NEW JERSEY	7:30 p.m.	FSD
	@ Toronto	7:30 p.m.	FSD		31	BOSTON	7:30 p.m.	NBCSN
	@ Pittsburgh	7 p.m.	FSD					
29		8 p.m.	FSD			RIL		
31	FLORIDA	7:30 p.m.	FSD		2	PITTSBURGH	7:30 p.m.	FSD
					4	@ Pittsburgh	7 p.m.	FSD
					6	BUFFALO	7 p.m.	FSD
				- 1		mes hroadcast le		

Games broadcast locally on ESPN 96.1 FM and WTKG 1230 AM.

GRIFFINS ECHL AFFILIATE



President & CEO

TOLEDO WALLEYE

406 Washington Street Toledo, OH 43604 toledowalleye.com (419) 725-9255



Executive VP & General Manager Chief Marketing Officer Head Coach Assistant Coach Athletic Trainer Equipment Manager Strength & Conditioning Head Scout/Director of Player Personnel Communications & Media Director **Director of Broadcast Services** Digital Marketing Manager Community Relations & Communications Manager Social Media Coordinator

Manager of Team Operations/ Media Broadcaster

7 p.m.

7 p.m. 7:35 p.m.

7:35 p.m.

Home Arena (Capacity)

Flagship Radio Station

@ Greenville

@ Greenville

@ Cincinnati

@ Indv

OCTOBER 12

13

20

24

Joe Napoli Neil Neukam Kim McBroom Dan Watson Andy Delmore **Brad Fredrick** Dave Aleo Dan Jones Ed Burkholder Andi Roman Greg Tye Nathan Steinmetz

Rob Wiercinski Amanda Jerzykowski

Matt Melzak Huntington Center (7,431) Fox Sports Radio 1230 WCWA



Joe Napoli President & CEO



Dan Watson Head Coach

2018-19 TOLEDO WALLEYE SCHEDULE

26	@ Fort Wayne	8 p.m.
27	FORT WAYNE	7:15 p.m.
30	@ Kalamazoo	10:30 a.m.
NO	VEMBER	
2	IDAHO	7:15 p.m.
3	IDAHO	7:15 p.m.
9	@ Kalamazoo	7:30 p.m.
11	@ Brampton	2 p.m.
13	@ Wheeling	10:45 a.m.
15	KALAMAZŌO	10:35 a.m.
17	FORT WAYNE	7:15 p.m.
21	@ Indy	7:05 p.m.
23	BRAMPTON	7:15 p.m.
24	@ Wheeling	7:05 p.m.
30	@ Fort Wayne	8 p.m.

DECEMBED

DE	CEIVIDEN	
1	INDY	7:15 p.m.
5	CINCINNATI	10:35 a.m.
7	TULSA	7:15 p.m.
8	WHEELING	7:15 p.m.
9	@ Brampton	2 p.m.
14	NORFOLK	7:15 p.m.

15	@ Fort Wayne	7:30 p.m.
19	@ Kalamazoo	7:30 p.m.
21	@ Indy	7:35 p.m.
22	@ Fort Wayne	7:30 p.m.
27	BRAMPTON	7:15 p.m.
29	@ Kalamazoo	7:30 p.m.
30	FORT WAYNE	7:15 p.m.
31	@ Cincinnati	6:05 p.m.

JAN	IUARY	
3	@ Wheeling	7:05 p.m.
4	KALAMAZŌO	7:15 p.m.
5	WHEELING	7:15 p.m.
9	@ Idaho	9:10 p.m.
11	@ Idaho	9:10 p.m.
12	@ Idaho	9:10 p.m.
19	@ Kalamazoo	7:30 p.m.
20	FORT WAYNE	5:15 p.m.
25	CINCINNATI	7:15 p.m.
26	RAPID CITY	7:15 p.m.
27	RAPID CITY	5·15 n m

FERRIIARV

	/IV///III I	
1	TULSA	7:15 p.m.
2	BRAMPTON	7:15 p.m.
9	INDY	7:15 p.m.
10	INDY	5:15 p.m.
15	@ Cincinnati	7:35 p.m.

16	CINCINNATI	7:15 p.m.
17	KALAMAZOO	5:15 p.m.
20	@ Kansas City	8:05 p.m.
22	@ Kansas City	8:05 p.m.
27	@ Kalamazoo	7:30 p.m.

	-
RCH	
WHEELING	7:15 p.m.
FORT WAYNE	7:15 p.m.
INDY	5:15 p.m.
@ Brampton	7:15 p.m.
@ Fort Wayne	7:30 p.m.
@ Indy	3:05 p.m.
KALAMAZOO	7:15 p.m.
WHEELING	7:15 p.m.
@ Kalamazoo	3 p.m.
BRAMPTON	7:15 p.m.
@ Cincinnati	7:30 p.m.
FORT WAYNE	5:15 p.m.
Kansas City	7:15 p.m.
KALAMAZOO	7:15 p.m.
CINCINNATI	5:15 p.m.
	WHEELING FORT WAYNE INDY @ Brampton @ Fort Wayne @ Indy KALAMAZOO WHEELING @ Kalamazoo BRAMPTON @ Cincinnati FORT WAYNE KANSAS CITY KALAMAZOO

AP	RIL	
3	@ Cincinnati	7:35 p.m
5	@ Wheeling	7:05 p.m
6	BRAMPTON	7:15 p.m
7	@ Brampton	2 p.m

LORD STANLEY AND THE GRIFFINS

Thirty Griffins players have had their names engraved on the Stanley Cup at some point during their careers, including 16 who earned the honor after playing for Grand Rapids. The names of Griffins alums were added to the cup in six of the last 11 years and in eight of the last 14 seasons. In addition, former Griffins assistant coach Jim Paek (2005-14) won a pair of cups as a defenseman for the Pittsburgh Penguins in 1991 and 1992.

Player	Position	Stanley Cups	Griffins Season(s)
*Kevyn Adams	C	1 (2006 Carolina)	1996-97
*Dmitry Afanasenkov	LW	1 (2004 Tampa Bay)	2001-02
*Sheldon Brookbank	D	1 (2013 Chicago)	2001-03
Chris Chelios	D	3 (1986 Montreal, 2002 and 2008	3 Detroit) 2008-09
Daniel Cleary	RW	1 (2008 Detroit)	2015-16
Danton Cole	RW/C	1 (1995 New Jersey)	1996-00
Aaron Downey	RW	1 (2008 Detroit)	2008-09
*Mark Eaton	D	1 (2009 Pittsburgh)	2004-05
*Valtteri Filppula	C	1 (2008 Detroit)	2005-07
*Darren Helm	C	1 (2008 Detroit)	2007-09;13-14
*Jiri Hudler	F	1 (2008 Detroit)	2003-06
*Chris Kelly	C	1 (2011 Boston)	2001-02
Mike Knuble	RW	1 (1998 Detroit)	2012-13
*Tomas Kopecky	LW	2 (2008 Detroit, 2010 Chicago)	2002-06
*Niklas Kronwall	D	1 (2008 Detroit)	2003-06
*Brett Lebda	D	1 (2008 Detroit)	2003-06
Manny Legace	G	1 (2002 Detroit)	2005-06
Andreas Lilja	D	1 (2008 Detroit)	2009-10
Brad May	LW	1 (2007 Anaheim)	2009-10
*Darren McCarty	RW	4 (1997-98, 2002 and 2008 Detro	it) 2007-09
Marty McSorley	D	2 (1987-88 Edmonton)	2000-01
*Derek Meech	D	1 (2008 Detroit)	2004-08;10-11
Drew Miller	LW	1 (2007 Anaheim)	2016-17
*Chris Osgood	G	3 (1997-98 and 2008 Detroit)	2005-06
*Kevin Porter	C	1 (2016 Pittsburgh)	2014-15
Pokey Reddick	G	1 (1990 Edmonton)	1996-98
*Darren Rumble	D	1 (2004 Tampa Bay)	1998-00
Mikael Samuelsson	RW	1 (2008 Detroit)	2013-14
Blake Sloan	RW	1 (1999 Dallas)	2003-05
Jason Williams	C	1 (2002 Detroit)	2002-03

^{*} Won a Stanley Cup after playing for the Griffins.

Note: Former Griffins Mark Hartigan (2007 Anaheim) and *Scott Parse (2012 Los Angeles) are credited by the NHL with having won the Cup but did not have their names engraved on the trophy.



Photo: Getty Images

GRIFFINS IN THE OLYMPICS (1984-2018)

The Griffins have a long and storied history with the Olympic Games. Eight former Griffins participated as players or coaches in the 2018 Games in PyeongChang, South Korea, after a record 11 alumni played in the 2014 Games in Sochi. Russia.

A Griffins alum has medaled in each of the last four Olympics. In the 2006 Games in Turin, Italy, Niklas Kronwall became the first Griffins alumnus to earn an Olympic medal, winning gold thanks to Sweden's victory over Finland in the championship game. Valtteri Filppula became the second to medal in 2010 in Vancouver, earning a bronze with Finland. Kronwall then became the only former Griffin to win two Olympic medals by taking silver in Sochi alongside fellow Grand Rapids alumni Jonathan Ericsson, Jonas Gustavson and Gustav Nyquist, completing the Olympic medal spectrum for former Griffins. The 2018 Games in PyeongChang featured two medal winners, as Alexey Marchenko won gold with the Olympic Athletes from Russia* while Chris Kelly scored the game-winning goal for Canada in the bronze medal game.

PyeongChang also saw longtime Griffins assistant coach Jim Paek serve as head coach of the host country's team in its Olympic debut, while former player Chris Chelios was an assistant coach for the United States squad.

Overall, five players have skated in the Olympics while on Grand Rapids' active roster, while 25 alumni have donned their nations' colors after concluding their Griffins careers.

Participated While Playing for the Griffins

Player	Country	Year/Site	Finish
Tomas Jurco	Slovakia	2014/Sochi	11th
Sergei Kolosov	Belarus	2010/Vancouver	9th
Niklas Kronwall	Sweden	2006/Turin	Gold
Ole-Kristian Tollefsen	Norway	2010/Vancouver	10th
Julien Vauclair	Switzerland	2002/Salt Lake City	11th

Participated After Playing for the Griffins

Participated After Playing for the Griffins							
Player	Country	Year/Site	Finish				
Dick Axelsson	Sweden	2018/PyeongChang	5th				
Chad Billins	USA	2018/PyeongChang	7th				
Aigars Cipruss	Latvia	2006/Turin	12th				
Aigars Cipruss	Latvia	2002/Salt Lake City	9th				
Pavol Demitra	Slovakia	2010/Vancouver	4th				
Pavol Demitra	Slovakia	2006/Turin	5th				
Pavol Demitra	Slovakia	2002/Salt Lake City	13th				
Jonathan Ericsson	Sweden	2014/Sochi	Silver				
Valtteri Filppula	Finland	2010/Vancouver	Bronze				
Erich Goldmann	Germany	2002/Salt Lake City	8th				
Jonas Gustavsson	Sweden	2014/Sochi	Silver				
Jimmy Howard	USA	2014/Sochi	4th				
Jani Hurme	Finland	2002/Salt Lake City	6th				
Chris Kelly	Canada	2018/PyeongChang	Bronze				
Tomas Kopecky	Slovakia	2014/Sochi	11th				
Tomas Kopecky	Slovakia	2010/Vancouver	4th				
Niklas Kronwall	Sweden	2014/Sochi	Silver				
Niklas Kronwall	Sweden	2010/Vancouver	5th				
Stefan Liv	Sweden	2010/Vancouver	5th				
Alexey Marchenko	OAR*	2018/PyeongChang	Gold				
Jan Mursak	Slovenia	2018/PyeongChang	9th				
Jan Mursak	Slovenia	2014/Sochi	7th				
Gustav Nyquist	Sweden	2014/Sochi	Silver				
Rastislav Pavlikovsky	Slovakia	2002/Salt Lake City	13th				
Robert Petrovicky	Slovakia	2002/Salt Lake City	13th				
Brock Radunske	Korea	2018/PyeongChang	12th				
Konstantin Shafranov	Kazakhstan	2006/Turin	9th				
Andrei Sryubko	Ukraine	2002/Salt Lake City	10th				
Tomas Tatar	Slovakia	2014/Sochi	11th				
Ole-Kristian Tollefsen	Norway	2014/Sochi	12th				
Julien Vauclair	Switzerland	2014/Sochi	9th				
Julien Vauclair	Switzerland	2006/Turin	6th				

GRIFFINS IN THE OLYMPICS (1984-2018)

Participated Before Playing for the Griffins

Country	Year/Site	Finish
Unified Team	1992/Albertville	Gold
USA	2006/Turin	8th
USA	2002/Salt Lake City	Silver
USA	1998/Nagano	5th
USA		7th
Germany	1998/Nagano	9th
Sweden	2010/Vancouver	5th
Canada	1994/Lillehammer	Silver
Canada	2002/Salt Lake City	Gold
USA	2006/Turin	8th
Sweden	2006/Turin	Gold
USA	1988/Calgary	7th
Sweden	2002/Salt Lake City	5th
Sweden	1998/Nagano	6th
Slovakia	1998/Nagano	10th
Slovakia		6th
USA		8th
USA	1994/Lillehammer	8th
Sweden	2006/Turin	Gold
Kazakhstan	1998/Nagano	8th
	Unified Team USA USA USA USA Germany Sweden Canada USA Sweden USA Sweden USA Sweden Slovakia Slovakia USA USA	Unified Team 1992/Albertville USA 2006/Turin USA 2002/Salt Lake City USA 1998/Nagano USA 1998/Nagano Sweden 2010/Vancouver Canada 1994/Lillehammer USA 2006/Turin Sweden 2006/Turin USA 1988/Calgary Sweden 2002/Salt Lake City USA 2006/Turin USA 1988/Calgary Sweden 1998/Nagano Slovakia 1998/Nagano Slovakia 1998/Nagano Slovakia 1994/Lillehammer USA 1994/Lillehammer USA 1994/Lillehammer USA 1994/Lillehammer USA 1994/Lillehammer Sweden 2006/Turin

^{*} Olympic Athletes from Russia - After the International Olympic Committee suspended the Russian Olympic Committee due to doping allegations, clean Russian athletes were invited to compete as Olympic Athletes from Russia under a neutral flag at the 2018 Olympic Winter Games.



2017-18 SEASON

Regular Season – 2nd of 7 in Central Division, 3rd of 15 in Western Conference, 9th of 30 in AHL

Overall: 42-25-2-7, 93 points Home: 20-15-1-2, 43 points Road: 22-10-1-5, 50 points

<u>Playoffs – Lost in Central Division Semifinals</u> Central Division Semifinals – Lost to #3 Manitoba, 2-3

General Manager (DRW) – Ryan Martin
Head Coach – Todd Nelson
Assistant Coaches – Ben Simon, Bruce Ramsay, Mike Knuble
Goaltending Development Coach – Brian Mahoney-Wilson
Athletic Trainer – John Bernal
Equipment Manager – Brad Thompson



REGULAR SEASON

Player	GP	G	Α	PTS	+/-	PIM	PP	SH	GW	FG	ОТ	UG	SHT	PCT
Street, Ben	73	21	44	65		22	- 5	0	3	4	0	1	207	10.1%
Tangradi, Eric	74	31	33	64	12	51	6	0	5	3	1	5	237	13.1%
Puempel, Matt	57	22	32	54	6	21	9	0	1	7	0	1	165	13.3%
Lorito, Matt	59	23	26	49	-2	28	9	0	5	5	1	3	201	11.4%
Hronek, Filip	67	11	28	39	24	44	3	0	4	2	1	1	113	9.7%
Ford, Matthew	72	22	16	38	-11	42	12	1	4	4	1	0	149	14.8%
Campbell, Colin	72	10	25	35	10	56	0	1	2	4	0	2	139	7.2%
Turgeon, Dominic	69	14	18	32	13	23	1	1	3	1	0	1	112	12.5%
Russo, Robbie	75	9	23	32	6	81	2	0	1	2	0	0	142	6.3%
Holmstrom, Axel	66	7	19	26	-11	4	1	0	1	1	0	1	66	10.6%
Svechnikov, Evgeny	57	7	16	23	-4	58	3	0	0	1	0	0	103	6.8%
Elson, Turner	57	9	12	21	12	49	0	1	0	0	0	2	91	9.9%
Elkins, Corey	76	9	11	20	-1	26	0	2	3	1	0	2	69	13.0%
McIlrath, Dylan	76	7	10	17	8	119	0	0	0	1	0	0	100	7.0%
Shine, Dominik	58	8	8	16	4	54	0	0	1	2	0	0	85	9.4%
Lashoff, Brian	70	5	10	15	0	29	0	0	1	0	0	1	80	6.3%
Bertuzzi, Tyler	16	7	7	14	-5	34	4	0	1	0	0	0	40	17.5%
Hicketts, Joe	67	3	9	12	-10	32	2	0	1	0	0	0	101	3.0%
Renouf, Dan	73	2	10	12	4	83	0	0	0	0	0	0	61	3.3%
Saarijarvi, Vili	42	0	11	11	-1	10	0	0	0	0	0	0	76	0.0%
Esposito, Luke	31	1	7	8	1	10	1	0	0	0	0	0	32	3.1%
Nastasiuk, Zach	20	1	4	5	1	0	0	0	0	0	0	0	21	4.8%
Sproul, Ryan	5	1	3	4	-3	2	1	0	0	1	0	0	11	9.1%
Carey, Matt	8	1	1	2	0	9	1	0	0	0	0	0	14	7.1%
Sulak, Libor	2	0	2	2	2	0	0	0	0	0	0	0	1	0.0%
Yates, Trevor	2	0	1	1	2	0	0	0	0	0	0	0	4	0.0%
Machovsky, Matej	4	0	1	1	0	0	0	0	0	0	0	0	0	0.0%
McCarron, Patrick	3	0	0	0	2	0	0	0	0	0	0	0	0	0.0%
Borkowski, Mike	8	0	0	0	-4	2	0	0	0	0	0	0	10	0.0%
Sadowy, Dylan	13	0	0	0	-1	9	0	0	0	0	0	0	19	0.0%
McCollum, Tom	37	0	0	0	0	0	0	0	0	0	0	0	0	0.0%
Coreau, Jared	38	0	0	0	0	0	0	0	0	0	0	0	0	0.0%
Bench	76	6		6		16								
Griffins Totals	76	237	387	618		914	60	6	36	39	4	20	2455	9.4%
Opponent Totals	76	210				983	46	8	27	37	2		2268	9.0%

REGULAR SEASON

Goalie	GP	MIN	GAA	W	<u>L</u>	SOL	EN	SO	GA	SAVES	SPCT
Machovsky, Matej	4	222:28	2.43	1	1	1	1	0	9	92	0.911
Coreau, Jared	38	2213:48	2.52	21	10	5	3	2	93	979	0.913
McCollum, Tom	37	2162:32	2.64	20	14	3	2	1	95	987	0.912
Griffins Totals	76	4641:59	2.62	42	25	9	6	3	203	2058	0.910
Opponent Totals	76	4641:59	2.99	34	32	10	8	4	231	2218	0.906



2017-18 SEASON

REGULAR SEASON

Scoring by Period

GF	GA	GF	GA	GF	GA	GF	GA	GF	GA	GF	GA	
69	44	92	70	66	87	4	2	6	7	237	210	
					Period							

1st PER 2nd PER 3rd PER OVERTIME SHOOTOUT SA SA SA SF SF SF SF SF SA SF SA SA 842 725 770 719 60 47 6 7 2455 831 716 2268

Power Play: 60-295 (20.3%) 4th of 30 in AHL Penalty Kill: 251-297 (84.5%) 4th of 30 in AHL

PLAYOFFS

								_		_			
				+/-	PIM				FG				PCT
5				1	6	1	0	0	1	0	1	21	19.0%
5						1	0	1	1	0	0	18	11.1%
	2	2	4	2	4	1			0		0	18	11.1%
5	1	3	4	-1	0	1			0	0	0	25	4.0%
5	1			1	2	0			0	0	1	8	12.5%
5	2		2	-3	0	0	0		0	0	0	11	18.2%
5	0		2	0	2	0	0		0	0	0	5	0.0%
5	1		1		0	0			0			7	14.3%
5	1		1		4	0			0				12.5%
2	•	1	1	•	•	0			_				0.0%
		1	1										0.0%
	•	1	1		_	•			-				0.0%
5		1	1			_							0.0%
5	•		1			•			•				0.0%
5					_	_			_			14	0.0%
1	•	-	•	•	0	•	-	-	•	-	-	1	0.0%
1												1	0.0%
1	•		•		_	•			_			_	0.0%
2						_			_				0.0%
					_	_			_				0.0%
													0.0%
-		_		_	_	•		_	•	_		_	0.0%
						_							0.0%
		0	-	-1	_	0	0	0	0	0	0	7	0.0%
		22	36						2		2		7.7%
5	15				136	2	0	3	3	0		133	11.3%
	4 5 5 5 5	5 4 5 2 4 2 5 1 5 1 5 2 5 0 5 1 2 0 5 0 5 0 5 0 5 0 1 0 1 0 2 0 3 0 4 0 5 0 5 0 5 0 1	5 4 4 5 2 3 4 2 2 5 1 3 5 1 2 5 2 0 5 0 2 5 1 0 2 0 1 5 0 1 5 0 1 5 0 1 5 0 1 5 0 1 5 0 1 6 0 1 7 0 0 1 0 0 2 0 0 3 0 0 3 0 0 3 0 0 5 0 0 5 0 0 5 0 1 6 0 0 7 0 0 8 0 0 9	5 4 4 8 8 5 2 3 5 4 2 2 4 5 1 3 4 5 1 2 3 5 5 2 0 2 5 1 0 1 5 1 0 1 1 5 1 0 1 1 5 0 1 1 1 5 0 1 1 1 5 0 1 1 1 5 0 1 1 1 5 0 1 1 1 5 0 1 1 1 5 0 1 1 1 5 0 1 1 1 5 0 1 1 1 5 0 1 1 1 5 0 1 1 1 1	5 4 4 8 1 5 2 3 5 -5 4 2 2 4 2 5 1 3 4 -1 5 1 2 3 1 5 2 0 2 -3 5 0 2 2 0 5 1 0 1 -3 2 0 1 1 0 5 0 1 1 -3 2 0 1 1 0 5 0 1 1 -5 5 0 1 1 2 5 0 1 1 -5 5 0 1 1 2 5 0 1 1 -5 5 0 1 1 -5 1 0 0 0 0 1 0 0 0 0 1 0 0 0 0 1 0 0 0 0	5	5 4 4 8 1 6 1 5 2 3 5 -5 10 1 4 2 2 4 2 4 -1 0 1 5 1 3 4 -1 0 1 -1 0 0 0 5 1 2 0 <td>5 4 4 8 1 6 1 0 5 2 3 5 -5 10 1 0 4 2 2 4 2 4 1 0 5 1 3 4 -1 0 1 0 5 1 2 3 1 2 0 0 0 5 0 2 2 0 2 0</td> <td>5 4 4 8 1 6 1 0 0 5 2 3 5 -5 10 1 0 1 4 2 2 4 2 4 1 0 1 5 1 3 4 -1 0 1 0 0 5 1 2 3 1 2 0 0 0 5 1 2 3 1 2 0 0 0 5 0 2 2 0 2 0 0 0 0 5 1 0 1 -1 0<td>5 4 4 8 1 6 1 0 0 1 5 2 3 5 -5 10 1 0 1 1 4 2 2 4 2 4 1 0 1 0 5 1 3 4 -1 0 1 0 0 0 0 5 1 2 3 1 2 0</td><td>5 4 4 8 1 6 1 0 0 1 0 5 2 3 5 -5 10 1 0 1 0 4 2 2 4 2 4 1 0 1 0</td><td>5 4 4 8 1 6 1 0 0 1 0 1 5 2 3 5 -5 10 1 0 1 1 0 0 4 2 2 4 2 4 1 0 1 0</td><td>5 4 4 8 1 6 1 0 0 1 0 1 21 21 5 2 3 5 -5 10 1 0 1 1 0 0 0 0 0 18 4 2 2 4 2 4 1 0 1 0</td></td>	5 4 4 8 1 6 1 0 5 2 3 5 -5 10 1 0 4 2 2 4 2 4 1 0 5 1 3 4 -1 0 1 0 5 1 2 3 1 2 0 0 0 5 0 2 2 0 2 0	5 4 4 8 1 6 1 0 0 5 2 3 5 -5 10 1 0 1 4 2 2 4 2 4 1 0 1 5 1 3 4 -1 0 1 0 0 5 1 2 3 1 2 0 0 0 5 1 2 3 1 2 0 0 0 5 0 2 2 0 2 0 0 0 0 5 1 0 1 -1 0 <td>5 4 4 8 1 6 1 0 0 1 5 2 3 5 -5 10 1 0 1 1 4 2 2 4 2 4 1 0 1 0 5 1 3 4 -1 0 1 0 0 0 0 5 1 2 3 1 2 0</td> <td>5 4 4 8 1 6 1 0 0 1 0 5 2 3 5 -5 10 1 0 1 0 4 2 2 4 2 4 1 0 1 0</td> <td>5 4 4 8 1 6 1 0 0 1 0 1 5 2 3 5 -5 10 1 0 1 1 0 0 4 2 2 4 2 4 1 0 1 0</td> <td>5 4 4 8 1 6 1 0 0 1 0 1 21 21 5 2 3 5 -5 10 1 0 1 1 0 0 0 0 0 18 4 2 2 4 2 4 1 0 1 0</td>	5 4 4 8 1 6 1 0 0 1 5 2 3 5 -5 10 1 0 1 1 4 2 2 4 2 4 1 0 1 0 5 1 3 4 -1 0 1 0 0 0 0 5 1 2 3 1 2 0	5 4 4 8 1 6 1 0 0 1 0 5 2 3 5 -5 10 1 0 1 0 4 2 2 4 2 4 1 0 1 0	5 4 4 8 1 6 1 0 0 1 0 1 5 2 3 5 -5 10 1 0 1 1 0 0 4 2 2 4 2 4 1 0 1 0	5 4 4 8 1 6 1 0 0 1 0 1 21 21 5 2 3 5 -5 10 1 0 1 1 0 0 0 0 0 18 4 2 2 4 2 4 1 0 1 0

PLAYOFFS

Goalie	GP	MIN	GAA	W	L	EN	SO	GA	SAVES	SPCT
Coreau, Jared	3	156:24	1.92	1	2	3	1	5	61	0.924
McCollum, Tom	3	140:00	3.00	1	1	0	0	7	57	0.891
Griffins Totals	5	300:00	3.00	2	3	3	1	15	118	0.887
Opponent Totals	5	300:00	2.80	3	2	1	0	14	168	0.923

PLAYOFFS

Scoring by Period

1st PI	R	2nd	d PER	3rd	l PER	OVE	RTIME	TOTALS	
GF	GA	GF	GA	GF	GA	GF	GΑ	GF GA	
7	4	5	3	2	8	0	0	14 15	

				Shots I	y Period					
1st PE	ER	2nd	PER	3rd PEI	₹	OVER	RTIME	TO	TALS	
SF	SA	SF	SA	SF :	5A	SF	SA	SF	SA	
58	47	64	55	60	31	0	0	182	133	

Power Play: 4-19 (21.1%) 4th of 16 in AHL Penalty Kill: 13-15 (86.7%) 5th of 16 in AHL

2017-18 RESULTS

			Lu		HEUG	FIU			
GAME	DATE	OPP/HOME ATT.	SCORE	RECORD	GAME	DATE	OPP/HOME ATT.	SCORE	RECORD
1	10/6	MTB (10,834)	5-2 W	1-0-0-0	39	1/10	@ Mtb	5-1 W	18-16-1-4
2	10/7	MTB (4,457)	2-7 L	1-1-0-0	40	1/12	CLE (9,037)	4-2 W	19-16-1-4
3	10/13	@ Si	7-3 W	2-1-0-0	41	1/13	CLE (9,126)	1-2 L	19-17-1-4
4	10/14	@ Stk	0-4 L	2-2-0-0	42	1/17	MIL (6,420)	3-4 L	19-18-1-4
5	10/20	@ Rfd	2-3 SOL	2-2-0-1	43	1/19	@ Mil	5-2 W	20-18-1-4
6	10/21	HER (5,720)	2-4 L	2-3-0-1	44	1/20	RFD (10,259)	4-3 W	21-18-1-4
7	10/25	TUC (4,202)	1-3 L	2-4-0-1	45	1/27	RFD (10,834)	4-1 W	22-18-1-4
8	10/27	CHI (6,248)	5-3 W	3-4-0-1	46	2/1	@ Cle	2-3 SOL	22-18-1-5
9	10/28	@ Rfd	3-4 L	3-5-0-1	47	2/2	@ Cle	4-2 W	23-18-1-5
10	11/1	@ Mil	6-3 W	4-5-0-1	48	2/4	@ Cle	6-3 W	24-18-1-5
11	11/3	CHI (8,018)	0-2 L	4-6-0-1	49	2/7	MTB (4,817)	4-2 W	25-18-1-5
12	11/5	MIL (5,417)	2-1 W	5-6-0-1	50	2/9	SA (10,171)	4-3 OTW	26-18-1-5
13	11/8	SA (5,302)	7-4 W	6-6-0-1	51	2/10	STK (10,234)	2-3 SOL	26-18-1-6
14	11/10	@ Tex	1-2 L	6-7-0-1	52	2/15	@ Mtb	1-0 W	27-18-1-6
15	11/11	@ Tex	5-1 W	7-7-0-1	53	2/17	@ Mtb	5-0 W	28-18-1-6
16	11/14	@ Sa	6-3 W	8-7-0-1	54	2/21	CHI (6,160)	2-5 L	28-19-1-6
17	11/17	@ low	2-4 L	8-8-0-1	55	2/24	IOW (10,221)	2-1 W	29-19-1-6
18	11/18	@ Rfd	2-3 SOL	8-8-0-2	56	2/25	IOW (10,367)	3-2 SOW	30-19-1-6
19	11/24	MTB (9,930)	1-3 L	8-9-0-2	57	2/28	TUC (4,785)	3-2 W	31-19-1-6
20	11/29	TEX (5,738)	2-5 L	8-10-0-2	58	3/2	WBS (7,831)	2-4 L	31-20-1-6
21	12/1	TEX (8,770)	4-5 SOL	8-10-0-3	59	3/3	MIL (10,834)	1-4 L	31-21-1-6
22	12/2	@ Chi	5-2 W	9-10-0-3	60	3/10	@ Wbs	1-2 L	31-22-1-6
23	12/8	RFD (7,560)	1-4 L	9-11-0-3	61	3/11	@ Her	3-0 W	32-22-1-6
24	12/9	@ Rfd	2-7 L	9-12-0-3	62	3/14	IOW (6,803)	2-4 L	32-23-1-6
25	12/10	@ low	1-2 L	9-13-0-3	63	3/16	RFD (10,015)	4-3 OTW	33-23-1-6
26	12/13	IOW (4,625)	4-3 SOW	10-13-0-3	64	3/17	IOW (9,176)	1-2 L	33-24-1-6
27	12/15	CHI (6,191)	3-6 L	10-14-0-3	65	3/20	@ Mil	2-1 W	34-24-1-6
28	12/16	MIL (6,183)	1-2 OTL	10-14-1-3	66	3/23	@ low	5-3 W	35-24-1-6
29	12/21	@ Chi	4-5 L	10-15-1-3	67	3/24	@ low	3-2 SOW	36-24-1-6
30	12/22	@ low	3-2 SOW	11-15-1-3	68	3/25	@ Chi	2-3 SOL	36-24-1-7
31	12/23	@ Rfd	2-3 SOL	11-15-1-4	69	3/28	TEX (8,406)	3-2 SOW	37-24-1-7
32	12/29	CLE (8,637)	5-2 W	12-15-1-4	70	3/30	SJ (9,860)	3-2 SOW	38-24-1-7
33	12/30	@ Cle	5-3 W	13-15-1-4	71	3/31	@ Mil	6-2 W	39-24-1-7
34	12/31	MIL (10,834)	4-3 OTW	14-15-1-4	72	4/6	@ Tuc	0-3 L	39-25-1-7
35	1/3	@ Mil	4-2 W	15-15-1-4	73	4/7	@ Tuc	4-1 W	40-25-1-7
36	1/5	RFD (7,615)	5-3 W	16-15-1-4	74	4/11	@ Tex	2-3 OTL	40-25-2-7
37	1/6	@ Chi	0-2 L	16-16-1-4	75	4/12	@ Sa	6-2 W	41-25-2-7
38	1/8	@ Mtb	3-2 OTW	17-16-1-4	76	4/14	CLE (10,834)	6-4 W	42-25-2-7

Central Division Semifinals - #2 Grand Rapids lost to #3 Manitoba, 2-3

centra	ai Division sem	illinais - #2 Granu Kapius iost to	#3 Manilopa, 2-3	
P1	4/21	@ Mtb	2-3 L	0-1
P2	4/22	@ Mtb	5-1 W	1-1
P3	4/25	MTB (7,448)	3-6 L	1-2
P4	4/26	MTB (7,357)	3-0 W	2-2
P5	4/30	MTB (7.015)	1-5 L	2-3

OPENING NIGHT LINEUP

2	Hicketts	D	26	Tangradi	F
5	Russo	D	28	Lorito	F
7	Sproul	D	29	Sadowy	F
10	Street	F	30	McCollum	G
15	Elson	F	31	Coreau	G
18	Lashoff	D	45	C. Campbell	F
19	Esposito	F	47	Elkins	F
20	Renouf	D	52	McIlrath	D
23	Turgeon	F	55	Ford	F
25	Holmstrom	F	65	Shine	F

SEASON FINALE LINEUP

18 Lashoff D 52 McIlrath D 19 Esposito F 55 Ford F 20 Renouf D 65 Shine F 21 Borkowski F 73 Puempel F	2 5 10 13 15	Hicketts Russo Street Hronek Elson	D D F D		McCollum Coreau Nastasiuk C. Campbell Elkins	G F F
29 Sadowy F 77 Svechnikov F	18	Lashoff	D	52	McIlrath	D
	19	Esposito	F	55	Ford	F
	20	Renouf	D	65	Shine	F
	21	Borkowski	F	73	Puempel	F



2016-17 SEASON

Regular Season - 2nd of 8 in Central Division, 4th of 16 in Western Conference, 6th of 30 in AHL

Overall: 47-23-1-5, 100 points Home: 25-11-0-2, 52 points Road: 22-12-1-3, 48 points

Playoffs - Won Calder Cup

Central Division Semifinals – Defeated #3 Milwaukee, 3-0 Central Division Finals – Defeated #1 Chicago, 4-1 Western Conference Finals – Defeated #1 San Jose, 4-1 Calder Cup Finals – Defeated #1 Syracuse, 4-2

General Manager (DRW) - Ryan Martin

Head Coach - Todd Nelson

Assistant Coaches – Ben Simon, Bruce Ramsay, Mike Knuble Goaltending Development Coach – Brian Mahoney-Wilson

Athletic Trainer – John Bernal

Equipment Manager - Brad Thompson



REGULAR SEASON Player	GP	G	Α	PTS	+/-	PIM	PP	SH	GW	FG	ОТ	UG	SHT	PCT
Lorito, Matt	61	22	34	56	5	25	5	1	4	1	1	0	139	15.8%
Street, Ben	62	25	30	55	4	16	10	2	6	7	i	2	199	12.6%
Svechnikov, Evgeny	74	20	31	51	0	62	6	0	5	4	1	1	187	10.7%
Frk, Martin	65	27	23	50	-4	58	12	0	5	6	i	i	232	11.6%
Tangradi, Eric	54	17	27	44	16	53	8	0	4	1	i	i	134	12.7%
Callahan, Mitch	66	16	27	43	6	57	8	1	2	3	Ó	0	141	11.3%
Criscuolo, Kyle	76	17	24	41	15	14	4	Ó	3	3	0	1	147	11.6%
Nosek, Tomas	51	15	26	41	4	33	7	2	1	2	0	2	94	16.0%
Bertuzzi, Tyler	48	12	25	37	15	37	2	0	3	1	0	1	117	10.3%
Ford, Matthew	51	14	21	35	6	28	6	1	1	1	0	0	123	11.4%
Hicketts, Joe	73	7	27	34	15	40	1	0	2	2	1	1	109	6.4%
Russo, Robbie	58	7	25	32	15	37	3	0	2	1	0	0	119	5.9%
Campbell, Colin	57	9	11	20	-2	35	0	1	1	3	0	1	127	7.1%
Turgeon, Dominic	71	6	12	18	7	6	0	0	1	0	0	0	79	7.1%
Paetsch, Nathan	73	1	17	18	15	30	0	0	0	1	0	1	79	1.3%
Renouf, Dan	67	3	13	16	12	95	0	0	1	1	0	0	50	6.0%
Lashoff, Brian	62	3	8	11	-2	32	0	0	0	0	0	0	73	4.1%
Allen, Conor	56	3 1	10	11	-4	49	0	0	0	0	0	0	73 47	2.1%
		8		10	-4	49	4	0	1	2	0	0	34	23.5%
Mantha, Anthony	10	4	2 5		-1	17	0	1	1	1	0	1	59	
Aubry, Louis-Marc	36			9			-			-	-		59 51	6.8%
Sadowy, Dylan	38 27	4	2 5	6 6	-4 8	18 6	0	0	0	1	0	0	44	7.8% 2.3%
Jensen, Nick		1						0		0	0			
Borkowski, Mike	51	3	2	5	1	2	0	0	0	1	0	1	46	6.5%
McIlrath, Dylan	21	0	4	4	-3 2	42	0	0	0	0	0	0	21	0.0%
Miller, Drew	7	2	1	3		0	0	0	0	0	0	0	8	25.0%
Shine, Dominik	8	0	3	3	-2	7	0	0	0	0	0	0	16	0.0%
Jurco, Tomas	2	1	1	2	0	6	1	0	0	0	0	0	7	14.3%
Holmstrom, Axel	7	1	1	2	-1	2	0	0	1	0	1	0	9	11.1%
Hronek, Filip	10	1	1	2	1	4	1	0	0	0	0	0	11	9.1%
Caito, Matt	13	1	1	2	1	6	1	0	0	0	0	0	20	5.0%
McCarron, Patrick	1	0	1	1	0	0	0	0	0	0	0	0	2	0.0%
Nastasiuk, Zach	7	0	1	1	-2	0	0	0	0	0	0	0	6	0.0%
Pasquale, Eddie	29	0	1	1	0	0	0	0	0	0	0	0	1	0.0%
Cholowski, Dennis	1	0	0	0	1	0	0	0	0	0	0	0	0	0.0%
Spink, Tylor	1	0	0	0	-2	0	0	0	0	0	0	0	1	0.0%
Smith, Givani	3	0	0	0	-2	2	0	0	0	0	0	0	2	0.0%
Howard, Jimmy	4	0	0	0	0	0	0	0	0	0	0	0	0	0.0%
Heeter, Cal	12	0	0	0	0	0	0	0	0	0	0	0	0	0.0%
Coreau, Jared	33	0	0	0	0	0	0	0	0	0	0	0	0	0.0%
Bench	76	3		3		20								
Griffins Totals	76	251	422	670		845	80	9	44	42	7	14	2537	9.8%
Opponent Totals	76	190				1075	46	8	24	34	1		2241	8.3%
REGULAR SEASON Goalie	GP		М	IN	GAA	w	L	SOL	EN	so	GA	S.A	VES	SPCT

Heeter, Cal 723:44 350 2.07 25 0.933 12 10 0 0 Howard, Jimmy 4 227:23 2.11 3 0 0 1 8 92 0.920 77 849 33 1979:02 19 2 0.917 Coreau, Jared 2.33 11 3 5 29 9 760 Pasquale, Eddie 1653:32 2.43 15 3 3 4 0.919 67 **Griffins Totals** 78 4617:15 2.40 47 23 8 8 185 2051 0.917 6 3.22 Opponent Totals 78 4617:15 29 37 10 13 248 2286 0.902



2016-17 SEASON

REGULAR SEASON

Scoring by Period

1st P	1st PER 2nd PER				3rd PER		RTIME	SHOOTOUT		TOTALS		
GF	GA	GF	GA	GF	GΑ	GF	GA	GF	GA	GF	GΑ	
75	53	78	72	88	59	7	1	3	5	251	190	
	Shate by Pariad											

						snots by	Perioa				
1st PI	ER	2nd I	PER	3rd P	ER	OVER	TIME	SHOO	SHOOTOUT		TALS
SF	SA	SF	SA	SF	SA	SF	SA	SF	SA	SF	SA
807	744	888	731	801	716	38	45	3	5	2537	2241

Power Play: 80-328 (24.4%) 1st of 30 in AHL Penalty Kill: 222-268 (82.8%) 11th of 30 in AHL

PLAYOFFS

LATOITS		_	_											
Player	GP	G	A_	PTS	+/-	PIM	PP	SH	GW	FG	OT	UG	SHT	PCT
Nosek, Tomas	19	10	12	22	4	18	5	0	4	1	1	0	56	17.9%
Street, Ben	19	8	13	21	4	2	0	0	2	1	1	0	64	12.5%
Bertuzzi, Tyler	19	9	10	19	1	50	0	0	2	0	0	0	38	23.7%
Tangradi, Éric	19	2	17	19	6	12	0	0	0	1	0	0	57	3.5%
Callahan, Mitch	19	6	10	16	10	18	1	0	2	2	0	0	45	13.3%
Frk, Martin	16	5	10	15	3	20	1	0	1	2	0	0	43	11.6%
Lorito, Matt	19	7	6	13	3	4	3	0	1	0	0	0	55	12.7%
Ford, Matthew	19	8	4	12	-2	24	6	0	1	1	0	0	51	15.7%
Svechnikov, Evgeny	19	5	7	12	0	20	3	0	0	1	0	0	50	10.0%
Criscuolo, Kyle	19	5	4	9	6	14	0	0	1	0	1	1	35	14.3%
Hicketts, Joe	19	1	7	8	8	8	0	0	0	0	0	0	30	3.3%
Paetsch, Nathan	19	2	5	7	1	8	0	0	0	0	0	0	17	11.8%
Russo, Robbie	19	0	7	7	-2	22	0	0	0	0	0	0	41	0.0%
McIlrath, Dylan	19	0	5	5	10	25	0	0	0	0	0	0	16	0.0%
Renouf, Dan	19	2	2	4	7	6	0	0	1	0	0	1	17	11.8%
Lashoff, Brian	17	1	3	4	3	12	0	0	0	1	0	0	12	8.3%
Campbell, Colin	17	0	4	4	0	15	0	0	0	0	0	0	23	0.0%
Turgeon, Dominic	19	1	1	2	-2	2	0	0	0	0	0	0	19	5.3%
Holmstrom, Axel	4	1	0	1	2	0	0	0	0	0	0	0	2	50.0%
Borkowski, Mike	1	0	0	0	-1	0	0	0	0	0	0	0	1	0.0%
Pasquale, Eddie	1	0	0	0	0	0	0	0	0	0	0	0	0	0.0%
Hronek, Filip	2	0	0	0	-2	6	0	0	0	0	0	0	0	0.0%
Coreau, Jared	19	0	0	0	0	2	0	0	0	0	0	0	0	0.0%
Bench	19	0		0		2								
Griffins Totals	19	73	127	200		290	19	0	15	10	3	2	672	10.9%
Opponent Totals	19	55				298	12	3	4	9	0		616	8.9%
• •														

PLAYOFFS

Goalie	GP	MIN	GAA	W	L	EN	SO	GA	SAVES	SPCT
Pasquale, Eddie	1	40:37	0.00	0	0	0	0	0	19	1.000
Coreau, Jared	19	1140:48	2.84	15	4	1	0	54	542	0.909
Griffins Totals	19	1186:37	2.78	15	4	1	0	55	561	0.911
Opponent Totals	19	1186:37	3.69	4	15	5	0	73	599	0.891

PLAYOFFS

Scoring by Period

1st P	ER	2	nd PER	3	rd PER	OVE	RTIME	TO ⁻	ΓALS	
GF	GA	GF	GA	GF	GA	GF	GA	GF	GA	
23	25	23	14	24	16	3	0	73	55	
				c	hate by Day	ind				

				S	hots by Perio	od				
1st P	ER	21	nd PER	3	rd PER	OVE	RTIME	TO	TALS	
SF	SA	SF	SA	SF	SA	SF	SA	SF	SA	
219	204	247	176	182	209	24	27	672	616	

Power Play: 19-89 (21.3%) T2nd of 16 in AHL Penalty Kill: 78-90 (86.7%) T6th of 16 in AHL



2016-17 RESULTS

GAME	DATE	OPP/HOME ATT.	SCORE	RECORD	GAME	DATE	OPP/HOME ATT.	SCORE	RECORD
1	10/14	CHI (10,834)	3-1 W	1-0-0-0	39	1/20	CHI (10,153)	3-2 W	26-10-1-2
2	10/15	@ Chi	4-2 W	2-0-0-0	40	1/21	CLE (10,834)	5-0 W	27-10-1-2
3	10/18	@ low	4-3 W	3-0-0-0	41	1/25	IOW (9,935)	1-2 L	27-11-1-2
4	10/21	RFD (5,236)	1-2 L	3-1-0-0	42	1/27	SJ (8,385)	1-4 L	27-12-1-2
5	10/22	CLE (4,612)	3-2 W	4-1-0-0	43	1/28	STK (8,944)	2-1 W	28-12-1-2
6	10/28	@ Cha	2-4 L	4-2-0-0	44	2/3	@ Chi	5-2 W	29-12-1-2
7	10/29	@ Cha	0-3 L	4-3-0-0	45	2/4 2/8	MIL (10,834)	4-5 L	29-13-1-2
8	11/4 11/5	IOW (7,420) CHI (6,403)	4-1 W 2-4 L	5-3-0-0 5-4-0-0	46 47	2/8	MTB (6,106) @ low	4-1 W 2-4 L	30-13-1-2 30-14-1-2
10	11/9	CLE (4,049)	5-4 SOW	6-4-0-0	48	2/10	@ low	4-3 SOW	31-14-1-2
11	11/11	RFD (8,505)	3-4 30 W	7-4-0-0	49	2/15	MTB (4,403)	7-5 W	32-14-1-2
12	11/12	@ Mil	4-3 OTW	8-4-0-0	50	2/17	SA (9,287)	5-1 W	33-14-1-2
13	11/16	TEX (5,512)	6-3 W	9-4-0-0	51	2/18	SA (9,485)	6-0 W	34-14-1-2
14	11/18	TEX (7,510)	3-4 L	9-5-0-0	52	2/24	MIL (8,573)	3-5 L	34-15-1-2
15	11/23	@ Mil	1-3 L	9-6-0-0	53	2/25	MIL (10,834)	6-2 W	35-15-1-2
16	11/25	CLE (8,901)	5-3 W	10-6-0-0	54	2/28	@ Cle	1-4 L	35-16-1-2
17	11/26	@ Cle	6-2 W	11-6-0-0	55	3/3	@ Sa	4-2 W	36-16-1-2
18	11/30	CLE (6,405)	2-3 SOL	11-6-0-1	56	3/4	@ Tex	5-2 W	37-16-1-2
19	12/2	IOW (8,093)	3-4 SOL	11-6-0-2	57	3/7	@ Sa	3-0 W	38-16-1-2
20 21	12/3 12/6	@ Rfd @ Cle	4-1 W 2-3 OTL	12-6-0-2 12-6-1-2	58 59	3/8 3/11	@ Tex	4-5 L 0-1 SOL	38-17-1-2 38-17-1-3
22	12/7	CHI (4,521)	6-5 OTW	13-6-1-2	60	3/12	@ Sj @ Stk	4-5 SOL	38-17-1-3
23	12/9	MIL (7,748)	3-1 W	14-6-1-2	61	3/12	CHI (8,588)	5-4 OTW	39-17-1-4
24	12/11	@ Chi	1-4 L	14-7-1-2	62	3/18	@ Chi	3-2 OTW	40-17-1-4
25	12/15	@ Chi	7-1 W	15-7-1-2	63	3/19	@ Mil	3-6 L	40-18-1-4
26	12/17	@ Cha	6-1 W	16-7-1-2	64	3/24	RFD (10,236)	5-3 W	41-18-1-4
27	12/18	@ Cha	3-1 W	17-7-1-2	65	3/25	@ Rfd	4-0 W	42-18-1-4
28	12/21	MIL (9,761)	3-0 W	18-7-1-2	66	3/26	@ Mil	3-2 W	43-18-1-4
29	12/28	@ Cle	3-2 W	19-7-1-2	67	3/29	MIL (9,608)	2-3 L	43-19-1-4
30	12/30	@ Cle	0-4 L	19-8-1-2	68	3/31	CHA (8,700)	1-3 L	43-20-1-4
31	12/31	RFD (10,834)	5-2 W	20-8-1-2	69	4/1	@ Rfd	1-4 L	43-21-1-4
32 33	1/4 1/6	IOW (8,515)	6-5 W 1-2 L	21-8-1-2 21-9-1-2	70 71	4/4 4/5	@ Mtb @ Mtb	1-3 L 2-1 OTW	43-22-1-4 44-22-1-4
33 34	1/7	CHA (7,688) RFD (9,502)	6-1 W	22-9-1-2	72	4/8	CLE (10,009)	0-4 L	44-22-1-4
35	1/13	@ Mil	3-0 W	23-9-1-2	73	4/9	@ Cle	3-4 SOL	44-23-1-5
36	1/14	@ Rfd	5-2 W	24-9-1-2	74	4/12	CHA (7,025)	2-1 SOW	45-23-1-5
37	1/16	@ Rfd	1-3 L	24-10-1-2	75	4/14	CHA (9,324)	3-2 OTW	46-23-1-5
38	1/18	@ low		25-10-1-2	76	4/15	@ Mil	5-1 W	47-23-1-5
C4	a Brata		"2 C	d Bandala d		#2 84th			
P1	ai Divisi 4/2	on Semifinals -	MIL (7,5	a Kapias a	етеатеа	#3 IVIIIV	vauкее, 3-0 4-3 OTW		1-0
P2	4/2	23	MIL (6,5	529)			4-3 01 W		
P2 P3	4/2 4/2	26	@ Mil	<i>J</i> _ <i>J</i> ,			5-2 W 3-2 OTW		2-0 3-0
<u>.</u> .									
Centra P4	al Divisi 5/3	on Finals - #2 G	<u>irand Ka</u> p @ Chi	oids defeat	ted #1 C	nicago,	4-1 4-1 W		1-0
P5	5/:	5	@ Chi				3-7 L		1-0
P5 P6	5/6	6	CHI (8,7	764)			4-2 W		2-1
P7	5/8		CHI (6,1	03)			6-3 W		3-1
P8	5/	13	@ Chi	·			5-2 W		4-1
10/		favores Finale	#2 C	d Danisla al		#4 C	less 4.4		
P9	rn Con 5/2	<u>ference Finals -</u> 20	#2 Grand	a Kapias a	етеатеа	# 1 San	3-1 W		1-0
P10	5/2		@ Sj @ Sj				2-4 L		1-1
P11	5/2	24	SJ (6,00	9)			4-2 W 6-2 W		2-1
P12	5/2		SJ (8,70				6-2 W		3-1
P13	5/2	21	SJ (8,87	6)			4-2 W		4-1
Calder	Cup Fi	nals - #2 Grand	Rapids o	lefeated #	1 Syracu	ise, 4-2			
P14	6/2	2	SYR (8,8 SYR (10	857)			3-2 W 6-5 2OTW		1-0
P15	6/3		SYR (10	,834)			6-5 2OTW		2-0
P16	6/		@ Syr				3-5 L		2-1
P17 P18	6/9 6/1	10	@ Syr @ Syr				3-5 L 3-2 W 1-5 L		3-1 3-2
P19	6/		SYR (10	.834)			4-3 W		4-2
-			,				•		•



2016-17 SEASON

OPENING NIGHT LINEUP

2	Hicketts	D	28	Lorito	F
4	Paetsch	D	29	Sadowy	F
5	Russo	D	31	Coreau	G
8	Mantha	F	37	Nastasiuk	F
14	Jensen	D	39	Bertuzzi	F
15	Callahan	F	40	Pasquale	G
18	Lashoff	D	44	Allen	D
22	Aubry	F	45	C. Campbell	F
23	Turgeon	F	51	Criscuolo	F
26	Tangradi	F	77	Svechnikov	F

SEASON FINALE LINEUP

Hicketts	D	27	Frk	F
Paetsch	D	28	Lorito	F
Russo	D	31	Coreau	G
Street	F	39	Bertuzzi	F
Callahan	F	40	Pasquale	G
Lashoff	D	45	C. Campbell	F
Nosek	F	51	Criscuolo	F
Renouf	D	52	McIlrath	D
Turgeon	F	55	Ford	F
Tangradi	F	77	Svechnikov	F
	Paetsch Russo Street Callahan Lashoff Nosek Renouf Turgeon	Paetsch D Russo D Street F Callahan F Lashoff D Nosek F Renouf D Turgeon F	Paetsch D 28 Russo D 31 Street F 39 Callahan F 40 Lashoff D 45 Nosek F 51 Renouf D 52 Turgeon F 55	PaetschD28LoritoRussoD31CoreauStreetF39BertuzziCallahanF40PasqualeLashoffD45C. CampbellNosekF51CriscuoloRenoufD52McIlrathTurgeonF55Ford





2017 CALDER CUP CHAMPIONS – GRAND RAPIDS GRIFFINS

Conor Allen Tyler Bertuzzi Mike Borkowski Mitch Callahan Colin Campbell Daniel Cleary Kyle Criscuolo Matthew Ford Martin Frk Joe Hicketts
Axel Holmstrom
Filip Hronek
Brian Lashoff
Matt Lorito
Dylan McIlrath
Tomas Nosek
Nathan Paetsch
Dan Renouf

Robbie Russo Dylan Sadowy Ben Street Evgeny Svechnikov Eric Tangradi Dominic Turgeon Jared Coreau (G) Cal Heeter (G) Eddie Pasquale (G)



2015-16 SEASON

Regular Season - 4th of 8 in Central Division, 7th of 15 in Western Conference, 12th of 30 in AHL

Overall: 44-30-1-1, 90 points Home: 25-12-1-0, 51 points Road: 19-18-0-1, 39 points

Playoffs - Lost in Central Division Finals

Central Division Semifinals – Defeated #1 Milwaukee, 3-0

Central Division Finals - Lost to #2 Lake Erie, 2-4

General Manager (DRW) – Ryan Martin Head Coach – Todd Nelson Assistant Coaches – Ben Simon, Bruce Ramsay, Mike Knuble Goaltending Development Coach – Jeff Salajko Athletic Trainer – John Bernal Equipment Manager – Brad Thompson



REGULAR SEASON

REGULAR SEASON														
<u>Player</u>	GP	G	Α_	PTS	+/-	PIM	PP	SH	GW	FG	OT	UG	SHT	PCT
Miele, Andy	75	18	44	62	18	77	2	2	3	4	1	2	148	12.2%
Tangradi, Éric	72	28	28	56	17	66	7	0	5	5	1	1	192	14.6%
Zengerle, Mark	72	9	38	47	2	34	1	0	3	1	1	0	89	10.1%
Mantha, Anthony	60	21	24	45	13	32	4	0	4	5	0	3	150	14.0%
Frk, Martin	67	27	17	44	0	89	11	0	4	5	0	0	193	14.0%
Russo, Robbie	71	5	34	39	40	42	1	0	2	2	0	0	126	4.0%
Sproul, Ryan	75	12	23	35	0	22	7	0	2	3	1	2	173	6.9%
Callahan, Mitch	62	19	13	32	3	94	4	0	1	2	1	0	139	13.7%
Nosek, Tomas	70	15	15	30	13	42	0	2	3	4	1	0	129	11.6%
Bertuzzi, Tyler	71	12	18	30	7	133	4	0	1	2	0	1	148	8.1%
Aubry, Louis-Marc	75	12	17	29	8	87	0	1	2	1	0	4	139	8.6%
Ouellet, Xavier	61	4	25	29	18	66	1	0	2	0	1	0	144	2.8%
Paetsch, Nathan	73	4	20	24	14	26	0	0	3	0	0	0	109	3.7%
Jensen, Nick	75	3	16	19	1	17	0	0	1	1	1	0	94	3.2%
Campbell, Colin	70	10	8	18	12	58	0	2	2	0	0	0	132	7.6%
Athanasiou, Andreas	26	8	8	16	-6	9	1	0	1	3	0	0	54	14.8%
Lashoff, Brian	74	1	15	16	4	30	0	0	1	0	0	0	93	1.1%
Cleary, Daniel	35	3	12	15	9	8	0	0	0	0	0	0	41	7.3%
Hoggan, Jeff	67	9	3	12	3	22	0	0	1	1	0	3	103	8.7%
Jurco, Tomas	5	5	4	9	4	4	4	0	0	1	0	0	11	45.5%
Nastasiuk, Zach	27	3	5	8	6	4	0	0	0	0	0	0	31	9.7%
Andersson, Joakim	19	3	2	5	2	2	0	1	1	0	0	0	23	13.0%
Kindl, Jakub	10	3	1	4	-2	12	2	0	0	1	0	1	24	12.5%
Chouinard, Joel	9	1	3	4	3	0	0	0	1	0	0	0	6	16.7%
Jenks, A.J.	5	2	1	3	1	5	0	0	0	1	0	0	6	33.3%
Coreau, Jared	47	0	2	2	0	6	0	0	0	0	0	0	0	0.0%
Hirschfeld, Alden	5	0	1	1	1	2	0	0	0	0	0	0	3	0.0%
Renouf, Dan	6	0	1	1	0	5	0	0	0	0	0	0	5	0.0%
McCollum, Tom	30	0	1	1	0	4	0	0	0	0	0	0	0	0.0%
Tvrdon, Marek	1	0	0	0	0	0	0	0	0	0	0	0	1	0.0%
Czarnowczan, Scott	2	0	0	0	3	0	0	0	0	0	0	0	2	0.0%
Nedomlel, Richard	2	0	0	0	1	20	0	0	0	0	0	0	0	0.0%
Paterson, Jake	2	0	0	0	0	0	0	0	0	0	0	0	0	0.0%
Criscuolo, Kyle	4	0	0	0	2	0	0	0	0	0	0	0	7	0.0%
Marchenko, Alexey	4	0	0	0	-2	2	0	0	0	0	0	0	3	0.0%
Grant, Triston	6	0	0	0	-1	19	0	0	0	0	0	0	7	0.0%
Rechlicz, Joel	12	0	0	0	-1	35	0	0	0	0	0	0	4	0.0%
Bench	76	1		1		22								
Griffins Totals	76	238	399	636		1096	49	8	43	42	8	17	2530	9.4%
Opponent Totals	76	195				1077	49	7	31	34	1		2404	8.1%
REGULAR SEASON														
Goalie	GP		М	INI	GAA	w	L	SOL	EN	so		GA	SAVES	SPCT
McCollum Tom	30		1686:		2 42	15	13	3 <u>0</u> L	4	1		68	818	0 923

Goalie	GP	MIN	GAA	W	L	SOL	EN	SO	GA	SAVES	SPCT
McCollum, Tom	30	1686:03	2.42	15	13	0	4	1	68	818	0.923
Coreau, Jared	47	2741:36	2.43	29	15	2	5	6	111	1314	0.922
Paterson, Jake	2	115:55	3.11	0	2	0	0	0	6	77	0.928
Griffins Totals	76	4589:29	2.54	44	30	2	9	7	194	2209	0.919
Opponent Totals	76	4589:29	3.10	32	35	9	10	8	237	2292	0.906



2015-16 SEASON

REGULAR SEASON

Scoring by Period

1st PE	ER	2nd F	PER	3rd P	ER	OVER	RTIME	SHOO	TOUT	TO	TALS	
GF	GA	GF	GA	GF	GA	GF	GA	GF	GA	GF	GA	
77	68	70	61	82	64	8	1	1	1	238	195	

						Shots by	Period				
1st P	ER	2nd F	PER	3rd P	ER	OVER	RTIME	SHOO	TOUT	TC	TALS
SF	SA	SF	SA	SF	SA	SF	SA	SF	SA	SF	SA
855	792	814	820	838	778	22	13	1	1	2530	2404

Power Play: 49-311 (15.8%) 22nd of 30 in AHL Penalty Kill: 251-300 (83.7%) T13th of 30 in AHL

PLAYOFFS

Player	GP	G	Α	PTS	+/-	PIM	PP	SH	GW	FG	ОТ	UG	SHT	PCT
Mantha, Anthony	9	4	7	11	6	8	2	0	1	1	0	0	25	16.0%
Sproul, Ryan	9	2	7	9	4	8	0	0	0	1	0	1	30	6.7%
Bertuzzi, Tyler	9	7	1	8	7	8	1	0	2	0	0	0	20	35.0%
Miele, Andy	9	2	5	7	7	12	1	0	0	0	0	0	15	13.3%
Athanasiou, Andreas	6	2	3	5	2	2	0	0	1	0	0	0	9	22.2%
Tangradi, Eric	7	2	3	5	4	4	1	0	0	1	0	0	24	8.3%
Russo, Robbie	9	1	4	5	1	9	0	0	0	0	0	0	6	16.7%
Ouellet, Xavier	9	2	2	4	1	6	1	0	0	0	0	0	15	13.3%
Frk, Martin	4	1	3	4	1	2	0	0	1	0	0	0	8	12.5%
Zengerle, Mark	8	0	4	4	1	2	0	0	0	0	0	0	14	0.0%
Lashoff, Brian	9	2	1	3	3	0	0	1	0	0	0	1	11	18.2%
Paetsch, Nathan	9	1	2	3	4	4	1	0	0	0	0	0	11	9.1%
Campbell, Colin	9	1	1	2	-1	7	0	0	0	0	0	1	7	14.3%
Callahan, Mitch	9	0	2	2	-3	9	0	0	0	0	0	0	20	0.0%
Jensen, Nick	9	0	2	2	2	0	0	0	0	0	0	0	11	0.0%
Aubry, Louis-Marc	9	1	0	1	-1	0	0	0	0	0	0	0	12	8.3%
Nosek, Tomas	9	1_	0	1	2	6	0	0	0	0	0	0	11	9.1%
Svechnikov, Evgeny	2	0	1	1	-2	0	0	0	0	0	0	0	3	0.0%
Hoggan, Jeff	9	0	1	1	1	4	0	0	0	0	0	0	8	0.0%
Coreau, Jared	3	0	0	0	0	2	0	0	0	0	0	0	0	0.0%
McCollum, Tom	7	0	0	0	0	2	0	0	0	0	0	0	0	0.0%
Cleary, Daniel	9	0	0	0	-2	6	0	0	0	0	0	0	7	0.0%
Bench	9	0		0		6								
Griffins Totals	9	29	49	78		107	7	1	5	3	0	3	267	10.9%
Opponent Totals	9	21				121	7	0	4	6	2		296	7.1%

PLAYOFFS

PLATUTES										
Goalie	GP	MIN	GAA	W	L	EN	SO	GA	SAVES	SPCT
Coreau, Jared	3	158:46	1.89	2	1	0	0	5	94	0.949
McCollum, Tom	7	401:22	2.39	3	3	0	0	16	181	0.919
Griffins Totals	9	564:55	2.23	5	4	0	0	21	275	0.929
Opponent Totals	9	564:55	3.08	4	5	0	0	29	238	0.891

PLAYOFFS

Scoring by Period

1st PER		2r	2nd PER		3rd PER		ERTIME	TOTALS	
GF	GA	GF	GA	GF	GA	GF	GA	GF GA	
6	9	16	6	7	4	0	2	29 21	

	Shots by Period										
1st PER		2nd	2nd PER		3rd PER		OVERTIME		TOTALS		
SF	SA	SF	SA	SF	SA	SF	SA	SF	SA		
88	100	89	88	79	94	11	14	267	296		

Power Play: Penalty Kill: 7-43 (16.3%) 34-41 (82.9%) 7th of 16 in AHL 11th of 16 in AHL

102

2015-16 RESULTS

GAME	DATE	OPP/HOME ATT.	SCORE	RECORD	GAME	DATE	OPP/HOME ATT.	SCORE	RECORD
1	10/9	@ Bak	0-1 L	0-1-0-0	39	1/22	RCH (8,684)	3-5 L	24-13-1-1
2	10/10	@ Sd	2-4 L	0-2-0-0	40	1/23	RCH (10,834)	0-2 L	24-14-1-1
3	10/16	SA (10,834)	2-3 L	0-3-0-0	41	1/27	TOR (6,001)	0-4 L	24-15-1-1
4	10/17	SA (3,863)	0-4 L	0-4-0-0	42	1/29	TOR (10,128)	2-4 L	24-16-1-1
5	10/21	CHÀ (4,125)	4-3 W	1-4-0-0	43	1/30	@ Mil	3-7 L	24-17-1-1
6	10/23	CHA (5,369)	1-3 L	1-5-0-0	44	2/5	@ Rfd	9-1 W	25-17-1-1
7	10/30	@ Tor	1-6 L	1-6-0-0	45	2/6	RFD (10,191)	4-3 OTW	26-17-1-1
8	11/6	RFD (8,041)	1-4 L	1-7-0-0	46	2/12	@ low	2-4 L	26-18-1-1
9	11/11	IOW (5,277)	5-2 W	2-7-0-0	47	2/13	@ low	4-3 W	27-18-1-1
10	11/13	@ Le	2-3 SOL	2-7-0-1	48	2/14	@ Rfd	2-4 L	27-19-1-1
11	11/14	@ Le	1-5 L	2-8-0-1	49	2/17	MIL (9,376)	4-1 W	28-19-1-1
12	11/18	RFD (6,407)	3-2 W	3-8-0-1	50	2/19	CHA (9,526)	2-4 L	28-20-1-1
13	11/20	SD (8,240)	7-4 W	4-8-0-1	51	2/20	CHA (10,231)	5-2 W	29-20-1-1
14	11/21	@ Chi	2-1 W	5-8-0-1	52	2/23	@ Chi	5-0 W	30-20-1-1
15	11/25	IOW (8,589)	5-1 W	6-8-0-1	53	2/26	IOW (8,280)	4-1 W	31-20-1-1
16	11/27	@ Mil	6-0 W	7-8-0-1	54	2/27	IOW (9,547)	3-0 W	32-20-1-1
17	11/28	LE (7,063)	3-2 OTW	8-8-0-1	55	2/28	CHI (8,036)	4-3 OTW	33-20-1-1
18	12/4	CHI (8,632)	3-1 W	9-8-0-1	56	3/2	RFD (10,017)	2-1 OTW	34-20-1-1
19	12/5	LE (5,750)	4-1 W	10-8-0-1	57	3/4	@ Cha	4-0 W	35-20-1-1
20	12/9	MIL (9,192)	4-1 W	11-8-0-1	58	3/5	@ Cha	2-1 W	36-20-1-1
21	12/12	@ Rfd	4-1 W	12-8-0-1	59	3/11	MTB (9,290)	7-2 W	37-20-1-1
22	12/13	@ low	4-3 OTW	13-8-0-1	60	3/12	MTB (10,834)	5-1 W	38-20-1-1
23	12/16	@ Le	3-2 W	14-8-0-1	61	3/13	@ Chi	4-0 W	39-20-1-1
24	12/18	TEX (7,311)	5-4 W	15-8-0-1	62	3/16	@ Tex	4-1 W	40-20-1-1
25	12/19	TEX (8,028)	6-1 W	16-8-0-1	63	3/19	@ Tex	6-5 OTW	41-20-1-1
26	12/26	@ Le	7-3 W	17-8-0-1	64	3/20	@ Sa	0-2 L	41-21-1-1
27	12/27	@ Le	2-3 L	17-9-0-1	65	3/22	@ Sa	1-2 L	41-22-1-1
28	12/29	@ Mil	0-3 L	17-10-0-1	66	3/26	LE (10,054)	2-5 L	41-23-1-1
29	12/31	MIL (10,834)	3-0 W	18-10-0-1	67	3/29	@ Mil	1-4 L	41-24-1-1
30	1/3	@ Mtb	4-1 W	19-10-0-1	68	4/1	@ Rch	6-1 W	42-24-1-1
31	1/5	@ Mtb	1-2 L	19-11-0-1	69	4/2	@ Tor	3-6 L	42-25-1-1
32	1/8	MIL (7,514)	4-2 W	20-11-0-1	70	4/3	@ Rch	5-2 W	43-25-1-1
33	1/9	LE (9,246)	4-3 SOW	21-11-0-1	71	4/8	CHI (10,834)	4-3 W	44-25-1-1
34	1/12	@ Cha	5-3 W	22-11-0-1	72	4/9	@ Chi	3-4 L	44-26-1-1
35	1/13	@ Cha	3-4 L	22-12-0-1	73	4/11	@ low	0-3 L	44-27-1-1
36	1/15	LE (8,067)	1-0 OTW	23-12-0-1	74	4/13	LE (10,834)	3-5 L	44-28-1-1
37	1/17	CHÌ (9,044)	3-4 OTL	23-12-1-1	75	4/15	@ Rfd	0-4 L	44-29-1-1
38	1/20	@ Le	3-2 OTW	24-12-1-1	76	4/16	BAK (10,506)	2-3 L	44-30-1-1
		ion Semifinals -	#4 Gran	d Rapids d	efeated	#1 Milv			
D1	1/	22	@ Mil				2_1 \//		1_0

P1	4/22	@ Mil	3-1 W	1-0
P2	4/23	@ Mil	2-1 W	2-0
P3	4/26	MIL (7,915)	4-1 W	3-0
		(. / /		

Central Division Finals - #4 Grand Rapids lost to #2 Lake Erie, 2-4

CCITCI GI DI	VISIOII I IIIUIS	## Grana Napias 103t	to #2 Luke Life, 2 4	
P4	5/5	@ Le	2-3 OTL	0-1
P5	5/7	@ Le	3-4 L	0-2
P6	5/8	LE (5,683)	1-2 L	0-3
P7	5/10	LE (6,544)	5-4 W	1-3
P8	5/14	@ Le´	6-1 W	2-3
P9	5/16	LE (6,558)	3-4 OTL	2-4

OPENING NIGHT LINEUP

4	Paetsch	D	18	Lashoff	D
5	Russo	D	19	Nosek	F
7	Sproul	D	21	Miele	F
8	Mantha	F	22	Aubry	F
9	Zengerle	F	26	Tangradi	F
10	Hoggan	F	27	Frk	F
11	Athanasiou	F	30	McCollum	G
14	Jensen	D	31	Coreau	G
15	Callahan	F	39	Bertuzzi	F
16	Ouellet	D	45	C. Campbell	F

SEASON FINALE LINEUP

4	Paetsch	D	16	Ouellet	D
5	Russo	D	18	Lashoff	D
7	Sproul	D	19	Nosek	F
8	Mantha	F	21	Miele	F
9	Zengerle	F	22	Aubry	F
10	Hoggan	F	29	Svechnikov	F
11	Cleary	F	30	McCollum	G
12	Athanasiou	F	31	Coreau	G
14	Jensen	D	39	Bertuzzi	F
15	Callahan	F	45	C. Campbell	F



2014-15 SEASON

Regular Season – 1st of 5 in Midwest Division, 2nd of 15 in Western Conference, 3rd of 30 in AHL

Overall: 46-22-6-2, 100 points Home: 23-10-4-1, 51 points Road: 23-12-2-1, 49 points

Playoffs - Lost in Western Conference Finals

Western Conference Quarterfinals – Defeated #7 Toronto, 3-2 Western Conference Semifinals – Defeated #4 Rockford, 4-1

Western Conference Finals - Lost to #1 Utica, 2-4

General Manager (DRW) - Ryan Martin

Head Coach – Jeff Blashill

Assistant Coaches - Pat Ferschweiler, Dave Noel-Bernier, Mike Knuble

Goaltending Development Coach – Jeff Salajko

Athletic Trainer – John Bernal

Equipment Manager - Brad Thompson

REGULAR	SEASON
---------	--------

Player	GP	G	Α	PTS	+/-	PIM	PP	SH	GW	FG	OT	UG	SHT	PCT
Miele, Andy	71	26	44	70	10	42	8	0	5	5	3	1	145	17.9%
Pulkkinen, Teemu	46	34	27	61	1	30	10	0	6	4	1	2	189	18.0%
Ferraro, Landon	70	27	15	42	14	61	0	3	4	2	1	4	235	11.5%
Porter, Kevin	76	16	23	39	-11	25	2	0	5	6	1	1	133	12.0%
Callahan, Mitch	48	16	22	38	3	24	4	0	2	3	0	1	129	12.4%
Paetsch, Nathan	75	8	30	38	24	42	1	0	1	1	1	0	153	5.2%
Zengerle, Mark	72	15	22	37	17	8	4	0	4	4	0	1	82	18.3%
Nosek, Tomas	55	11	23	34	30	22	1	3	0	2	0	3	111	9.9%
Mantha, Anthony	62	15	18	33	5	64	6	0	1	4	0	3	140	10.7%
Athanasiou, Andreas	55	16	16	32	17	25	1	2	5	0	1	1	117	13.7%
Hoggan, Jeff	76	14	17	31	23	39	3	0	2	3	0	0	131	10.7%
Tvrdon, Marek	51	10	19	29	17	16	3	0	1	1	0	2	98	10.2%
Jensen, Nick	75	6	21	27	30	15	1	0	2	1	0	0	87	6.9%
Sproul, Ryan	66	5	19	24	-5	26	1	0	2	0	1	0	158	3.2%
Marchenko, Alexey	51	3	17	20	22	26	2	0	0	0	0	1	49	6.1%
Aubry, Louis-Marc	67	5	11	16	9	52	0	0	1	2	0	1	83	6.0%
Ouellet, Xavier	52	1	15	16	0	24	0	0	0	1	0	0	110	0.9%
Frk, Martin	32	6	6	12	0	16	0	0	1	2	0	1	46	13.0%
Czarnowczan, Scott	29	2	8	10	11	30	0	0	0	0	0	0	14	14.3%
Lashoff, Brian	32	1	6	7	16	12	0	0	1	1	0	1	35	2.9%
Campbell, Colin	44	2	3	5	7	29	0	0	0	0	0	0	51	3.9%
Bruton, Chris	52	2	2	4	-2	124	0	0	0	0	0	0	31	6.5%
Evans, Brennan	54	1	3	4	10	71	0	0	0	0	0	0	40	2.5%
Backman, Mattias	18	0	4	4	-3	6	0	0	0	0	0	0	22	0.0%
McCollum, Tom	37	0	4	4	0	0	0	0	0	0	0	0	0	0.0%
Weiss, Stephen	3	2	0	2	0	0	1	0	0	1	0	0	4	50.0%
Hirschfeld, Alden	12	1	1	2	-1	10	0	0	1	0	0	0	11	9.1%
Bertuzzi, Tyler	2	1	0	1	-2	0	0	0	0	0	0	0	4	25.0%
Kindl, Jakub	2	1	0	1	2	2	0	0	0	0	0	0	3	33.3%
Mrazek, Petr	13	0	1	1	0	6	0	0	0	0	0	0	0	0.0%
Coreau, Jared	25	0	1	1	0	4	0	0	0	0	0	0	0	0.0%
Barnes, Tyler	2	0	0	0	0	0	0	0	0	0	0	0	1	0.0%
Chouinard, Joel	2	0	0	0	-1	0	0	0	0	0	0	0	2	0.0%
Gustavsson, Jonas	2	0	0	0	0	0	0	0	0	0	0	0	0	0.0%
Nagle, Pat	2	0	0	0	0	0	0	0	0	0	0	0	0	0.0%
Nightingale, Jared	2	0	0	0	0	0	0	0	0	0	0	0	0	0.0%
Bonis, Kyle	3	0	0	0	0	0	0	0	0	0	0	0	0	0.0%
Berschbach, Shane	5	0	0	0	-3	0	-	0	0	0	0	0	_	0.0%
Nastasiuk, Zach	6	0	0	0	-2	0	0	0	0	0	0	0	4	0.0%
Bench Griffins Totals	76 76	2 249	398	2 645		18 869	48	8	44	43	9	23	2422	10.2%
	76 76		298	045			48 36	3		33	6	23	2422	
Opponent Totals	/6	185				1046	56	3	28	33	ь		2243	8.2%

REGULAR SEASON

GP	MIN	GAA	W	L	SOL	EN	SO	GA	SAVES	SPCT
2	77:13	0.78	1	0	0	0	0	1	34	0.971
2	119:04	2.02	1	1	0	1	0	4	59	0.937
13	756:32	2.06	9	2	0	1	3	26	331	0.927
25	1474:39	2.20	16	8	1	3	3	54	685	0.927
37	2171:02	2.40	19	11	1	6	1	87	949	0.916
76	4639:15	2.37	46	28	2	11	7	183	2058	0.918
76	4639:15	3.19	30	44	2	13	4	247	2173	0.898
	25 37 76	2 77:13 2 119:04 13 756:32 25 1474:39 37 2171:02 76 4639:15	2 77:13 0.78 2 119:04 2.02 13 756:32 2.06 25 1474:39 2.20 37 2171:02 2.40 76 4639:15 2.37	2 77:13 0.78 1 2 119:04 2.02 1 13 756:32 2.06 9 25 1474:39 2.20 16 37 2171:02 2.40 19 76 4639:15 2.37 46	2 77:13 0.78 1 0 2 119:04 2.02 1 1 13 756:32 2.06 9 2 25 1474:39 2.20 16 8 37 2171:02 2.40 19 11 76 4639:15 2.37 46 28	2 77:13 0.78 1 0 0 2 119:04 2.02 1 1 0 13 756:32 2.06 9 2 0 25 1474:39 2.20 16 8 1 37 2171:02 2.40 19 11 1 76 4639:15 2.37 46 28 2	2 77:13 0.78 1 0 0 0 2 119:04 2.02 1 1 0 1 13 756:32 2.06 9 2 0 1 25 1474:39 2.20 16 8 1 3 37 2171:02 2.40 19 11 1 6 76 4639:15 2.37 46 28 2 11	2 77:13 0.78 1 0 0 0 0 0 0 2 119:04 2.02 1 1 0 1 0 1 0 1 3 756:32 2.06 9 2 0 1 3 25 1474:39 2.20 16 8 1 3 3 37 2171:02 2.40 19 11 1 6 1 76 4639:15 2.37 46 28 2 11 7	2 77:13 0.78 1 0 0 0 0 1 2 119:04 2.02 1 1 0 1 0 4 13 756:32 2.06 9 2 0 1 3 26 25 1474:39 2.20 16 8 1 3 3 54 37 2171:02 2.40 19 11 1 6 1 87 76 4639:15 2.37 46 28 2 11 7 183	2 77:13 0.78 1 0 0 0 0 1 34 2 119:04 2.02 1 1 0 1 0 4 59 13 756:32 2.06 9 2 0 1 3 26 331 25 1474:39 2.20 16 8 1 3 3 54 685 37 2171:02 2.40 19 11 1 6 1 87 949 76 4639:15 2.37 46 28 2 11 7 183 2058

104



2014-15 SEASON

REGULAR SEASON

Scoring by Period

1st PER		2nd F	2nd PER		3rd PER		RTIME	SHOO	SHOOTOUT		TALS	
GF	GA	GF	GA	GF	GΑ	GF	GA	GF	GA	GF	GA	
77	52	83	66	78	59	9	6	2	2	249	185	

						shots by	Period					
1st PER		2nd PER		3rd F	3rd PER		RTIME	SHOO	TOUT	TO	TALS	
SF	SA	SF	SA	SF	SA	SF	SA	SF	SA	SF	SA	
804	748	806	778	756	658	54	57	2	2	2422	2243	

Power Play: 48-283 (17.0%) T15th of 30 in AHL Penalty Kill: 229-265 (86.4%) 6th of 30 in AHL

PLAYOFFS

Player	GP	G	Α	PTS	+/-	PIM	PP	SH	GW	FG	ОТ	UG	SHT	PCT
Pulkkinen, Teemu	16	14	4	18	-6	22	6	0	2	2	0	1	69	20.3%
Miele, Andy	16	3	11	14	0	20	1	0	0	0	0	0	44	6.8%
Bertuzzi, Tyler	14	7	5	12	4	10	1	0	4	1	1	0	29	24.1%
Zengerle, Mark	16	2	9	11	-2	2	2	0	0	0	0	0	17	11.8%
Athanasiou, Andreas	16	5	4	9	5	6	2	0	1	0	1	1_	27	18.5%
Hoggan, Jeff	16	2	7	9	-13	26	0	0	0	0	0	0	40	5.0%
Nosek, Tomas	12	2	5	7	-10	4	1	1	0	0	0	1	22	9.1%
Tvrdon, Marek	13	2	4	6	0	2	1	0	0	0	0	0	19	10.5%
Ouellet, Xavier	16	1	5	6	6	8	1	0	0	1	0	0	30	3.3%
Larkin, Dylan	6	3	2	5	-1	6	1	0	0	1	0	0	12	25.0%
Mantha, Anthony	16	2	2	4	0	16	0	0	1_	0	0	0	25	8.0%
Porter, Kevin	16	1	3	4	-4	14	0	0	0	1	0	0	19	5.3%
Marchenko, Alexey	11	0	4	4	-2	2	0	0	0	0	0	0	7	0.0%
Paetsch, Nathan	16	0	4	4	-2	2	0	0	0	0	0	0	24	0.0%
Aubry, Louis-Marc	16	3	0	3	2	16	0	0	0	1_	0	0	20	15.0%
Jensen, Nick	16	0	3	3	-6	4	0	0	0	0	0	0	15	0.0%
Lashoff, Brian	16	0	3	3	-2	8	0	0	0	0	0	0	10	0.0%
Frk, Martin	2	0	2	2	-2	0	0	0	0	0	0	0	0	0.0%
Evans, Brennan	16	0	2	2	2	31	0	0	0	0	0	0	6	0.0%
Hirschfeld, Alden	6	1	0	1	1	2	0	0	1	0	0	1	6	16.7%
Campbell, Colin	7	0	1	1	1	2	0	0	0	0	0	0	4	0.0%
Coreau, Jared	1	0	0	0	0	0	0	0	0	0	0	0	0	0.0%
Nastasiuk, Zach	4	0	0	0	0	0	0	0	0	0	0	0	5	0.0%
Sproul, Ryan	5	0	0	0	-3	0	0	0	0	0	0	0	11	0.0%
McCollum, Tom	15	0	0	0	0	0	0	0	0	0	0	0	0	0.0%
Bench	16	0				8							0	
Griffins Totals	16	48	80	128		211	16	1	9	7	2	4	461	10.4%
Opponent Totals	16	46				282	9	1	7	9	0		480	9.6%

PLAYOFFS

Goalie	GP	MIN	GAA	W	L	EN	SO	GA	SAVES	SPCT
McCollum, Tom	15	894:52	2.55	9	6	3	0	38	413	0.916
Coreau, Jared	1	58:02	3.10	0	1	2	0	3	21	0.875
Griffins Totals	16	965:18	2.86	9	7	5	0	46	434	0.904
Opponent Totals	16	965:18	2.98	7	9	3	1	48	413	0.896

PLAYOFFS

Scoring by Period

1st PER		2n	d PER	3rd	d PER	OVE	RTIME	TO	TOTALS		
GF	GA	GF	GA	GF	GA	GF	GA	GF	GΑ		
15	13	15	14	16	19	2	0	48	46		

	Snots by Period											
1st PER		2r	2nd PER		d PER	OVE	RTIME	TO	TOTALS			
SF	SA	SF	SA	SF	SA	SF	SA	SF	SA			
160	158	140	158	157	158	4	6	461	480			

Power Play: 16-66 (24.2%) 4th of 16 in AHL Penalty Kill: 48-57 (84.2%) 7th of 16 in AHL



GRIFFINS 2018-19 SEASON

2014-15 RESULTS

			20	TA TO	UFO	JLIJ			
GAME	DATE	OPP/HOME ATT.	SCORE	RECORD	GAME	DATE	OPP/HOME ATT.	SCORE	RECORD
1	10/10	LE (10,834)	0-4 L	0-1-0-0	39	1/21	CHI (7,037)	2-4 L	19-16-3-1
2	10/11	@ Le	3-2 W	1-1-0-0	40	1/23	UTI (9,504)	5-1 W	20-16-3-1
3	10/17	@ Cha	2-1 W	2-1-0-0	41	1/24	IOW (10,834)	4-3 W	21-16-3-1
4	10/18	@ Cha	4-1 W	3-1-0-0	42	1/29	@ low	6-0 W	22-16-3-1
5	10/24	LE (6.064)	4-5 L	3-2-0-0	43	1/30	@ Mil	3-0 W	23-16-3-1
6	10/29	RFD (3,331)	1-2 L	3-3-0-0	44	1/31	MIL (8,767)	0-4 L	23-17-3-1
7	10/31	CHI (4,244)	5-6 OTL	3-3-1-0	45	2/4	@ Tor	3-1 W	24-17-3-1
8	11/5	CHI (5,278)	1-3 L	3-4-1-0	46	2/6	RCH (6,454)	5-4 OTW	25-17-3-1
9	11/7	@ Mìl	0-4 L	3-5-1-0	47	2/7	RCH (10,834)	3-4 OTL	25-17-4-1
10	11/8	@ Rfd	1-3 L	3-6-1-0	48	2/13	SA (7,168)	4-5 OTL	25-17-5-1
11	11/12	LE (3,798)	5-3 W	4-6-1-0	49	2/14	SA (7,753)	4-2 W	26-17-5-1
12	11/14	TEX (8,183)	3-2 OTW	5-6-1-0	50	2/15	@ Chi	5-1 W	27-17-5-1
13	11/15	TEX (8,009)	2-1 OTW	6-6-1-0	51	2/18	MIL (4,602)	4-3 OTW	28-17-5-1
14	11/21	@ Le	4-5 L	6-7-1-0	52	2/20	HAM (8,388)	3-2 OTW	29-17-5-1
15	11/22	LE (8,067)	5-2 W	7-7-1-0	53	2/21	HAM (10,834)	2-0 W	30-17-5-1
16	11/26	@ Rch	3-1 W	8-7-1-0	54	2/24	@ low	6-2 W	31-17-5-1
17	11/28	@ Rch	3-4 OTL	8-7-2-0	55	2/27	@ Mil	4-0 W	32-17-5-1
18	11/29	@ Adk	6-1 W	9-7-2-0	56	2/28	@ Chi	5-0 W	33-17-5-1
19	12/2	@ Tor	2-4 L	9-8-2-0	57	3/4	OKC (6,306)	7-1 W	34-17-5-1
20	12/5	OKC (8,722)	1-4 L	9-9-2-0	58	3/6	@ Mi	2-3 OTL	34-17-6-1
21	12/6	@ Rfd	4-0 W	10-9-2-0	59	3/7	@ Rfd	3-2 OTW	35-17-6-1
22	12/7	@ Mil	2-1 SOW	11-9-2-0	60	3/10	@ Cha	3-2 W	36-17-6-1
23	12/10	LE (5,488)	2-3 OTL	11-9-3-0	61	3/12	@ Cha	1-2 SOL	36-17-6-2
24	12/12	@ Okc	5-2 W	12-9-3-0	62	3/14	RFD (10,834)	3-1 W	37-17-6-2
25	12/13	@ Okc	2-3 L	12-10-3-0	63	3/20	MIL (10.834)	3-1 W	38-17-6-2
26	12/19	TOR (8,236)	7-1 W	13-10-3-0	64	3/21	@ Le	3-4 L	38-18-6-2
27	12/20	@ Le	4-3 SOW	14-10-3-0	65	3/22	ADK (9,638)	1-4 L	38-19-6-2
28	12/22	@ Chi	3-5 L	14-11-3-0	66	3/27	@ Tex	2-0 W	39-19-6-2
29	12/27	IOW (10,834)	9-2 W	15-11-3-0	67	3/28	@ Tex	4-3 W	40-19-6-2
30	12/30	@ Chi	2-1 OTW	16-11-3-0	68	4/1	RFD (8,024)	6-1 W	41-19-6-2
31	12/31	RFD (10,834)	2-3 SOL	16-11-3-1	69	4/3	@ Rfd	2-6 L	41-20-6-2
32	1/2	MIL (7,421)	4-2 W	17-11-3-1	70	4/4	TOR (9,360)	7-2 W	42-20-6-2
33	1/7	CHA (4,221)	3-2 OTW	18-11-3-1	71	4/8	MIL (10.834)	6-2 W	43-20-6-2
34	1/9	CHA (7,669)	1-2 L	18-12-3-1	72	4/10	@ Sa	0-2 L	43-21-6-2
35	1/10	CHI (8,804)	5-1 W	19-12-3-1	73	4/11	@ Sa	2-1 OTW	44-21-6-2
36	1/14	@ Uti	2-4 L	19-13-3-1	74	4/16	@ Le	6-4 W	45-21-6-2
37	1/16	@ Ham	1-2 L	19-14-3-1	75	4/17	CHA (9,264)	2-1 W	46-21-6-2
38	1/17	@ Ham	2-5 L	19-15-3-1	76	4/18	CHA (9,804)	3-7 L	46-22-6-2
							` , ,		
Weste P1		<u>irterfinals - #2 (</u> 25		<u>pids defea</u>	ted #7 T	oronto,	, <mark>3-2</mark> 4-7 L		0-1
P2		26	@ Tor @ Tor				4-7 L 2-5 L		0-1
P3		29	TOR (6,	727)			5-2 W		1-2
P4	5/		TOR (6,	622			5-2 W		2-2
P5	5/		TOR (4,				3-1 W		3-2
		ifinals - #2 Gra			#4 Rock	cford 4			3 2
P6	5/		RED (3	954)	# + που	tioiu, 1	5-3 W		1-0
P7	5/	8	RFD (3, RFD (7,	593)			5-3 W 5-1 W		2-0
P8		13	@ Rfd	333)			1-4 L		2-1
P9		14	@ Rfd				2-1 OTW		3-1
P10		17	@ Rfd				5-3 W		4-1
		ls - #2 Grand R		t to #1 Utio	ca, 2-4				•
P11	5/	24	@ Uti				1-2 L		0-1
P12	5/	25	@ Uti				4-2 W		1-1
P13		28	UTI (5,1	22)			1-4 L		1-2
P14		29	UTI (8,9 UTI (7,4	967)			3-2 OTW		2-2 2-3
P15		31	UTI (7,4	115)			2-3 L		2-3
P16	6/	2	@ Uti				0-2 L		2-4
	DEN	ING NICH	T I INII	LID	C	EAC	ON FINAL	E I INIE	HID
	/PCIV	ing Nigh	I LIIVI	UP	3	CHO	JIV FIIVAL	C LIIVE	:UP

106

3	Marchenko	D	19	Nosek	F
5	Backman	D	23	Athanasiou	F
6	Pulkkinen	F	26	Berschbach	F
7	Sproul	D	27	Frk	F
10	Hoggan	F	29	Ferraro	F
12	Porter	F	30	McCollum	G
14	Jensen	D	32	Hirschfeld	F
15	Callahan	F	34	Mrazek	G
16	Ouellet	D	44	Evans	D
17	C. Campbell	F	55	Bruton	F

				•
Marchenko	D	17	C. Campbell	F
Paetsch	D	18	Lashoff	D
Pulkkinen	F	21	Miele	F
Mantha	F	22	Aubry	F
Zengerle	F	23	Athanasiou	F
Hoggan	F	25	Larkin	F
Nastasiuk	F	30	McCollum	G
Porter	F	31	Coreau	G
Jensen	D	39	Bertuzzi	F
Ouellet	D	44	Evans	D
	Paetsch Pulkkinen Mantha Zengerle Hoggan Nastasiuk Porter Jensen	Paetsch D Pulkkinen F Mantha F Zengerle F Hoggan F Nastasiuk F Porter F Jensen D	Paetsch D 18 Pulkkinen F 21 Mantha F 22 Zengerle F 23 Hoggan F 25 Nastasiuk F 30 Porter F 31 Jensen D 39	Paetsch D 18 Lashoff Pulkkinen F 21 Miele Mantha F 22 Aubry Zengerle F 23 Athanasiou Hoggan F 25 Larkin Nastasiuk F 30 McCollum Porter F 31 Coreau Jensen D 39 Bertuzzi



2013-14 SEASON

Regular Season – 2nd of 5 in Midwest Division, 3rd of 15 in Western Conference, 5th of 30 in AHL

Overall: 46-23-2-5, 99 points Home: 23-13-0-2, 48 points Road: 23-10-2-3, 51 points

Playoffs - Lost in Western Conference Semifinals

Western Conference Quarterfinals – Defeated #5 Abbotsford, 3-1

Western Conference Semifinals – Lost to #1 Texas, 2-4

General Manager (DRW) – Ryan Martin

Head Coach – Jeff Blashill

Assistant Coaches – Jim Paek, Spiros Anastas, Mike Knuble

Goaltending Development Coach - Jeff Salajko

Athletic Trainer – John Bernal

Equipment Manager - Brad Thompson



REGULAR SEASON														
Player	GP	G	A	PTS	+/-	PIM	PP	SH	GW	FG	OT	UG	SHT	PCT
Pulkkinen, Teemu	71	31	28	59	18	34	9	0	2	4	0	1	201	15.4%
Almquist, Adam	73	4	49	53	9	56	2	0	0	0	0	0	129	3.1%
Emmerton, Cory	53	16	30	46	17	14	2	3	4	7	1	0	110	14.5%
Callahan, Mitch	70	26	18	44	23	51	7	2	5	0	1	2	194	13.4%
Nestrasil, Andrej	70	16	20	36	0	24	7	0	2	5	0	2	115	13.9%
Jarnkrok, Calle	57	13	23	36	19	14	6	0	3	3	0	0	99	13.1%
Jurco, Tomas	32	13	19	32	10	14	6	0	3	2	0	0	91	14.3%
Sproul, Ryan	72	11	21	32	0	49	4	0	2	1	0	0	155	7.1%
Ferraro, Landon	70	15	16	31	-3	52	4	1	2	2	0	1	195	7.7%
Hoggan, Jeff	59	14	17	31	1	31	6	0	0	2	0	2	152	9.2%
Paetsch, Nathan	68	4	27	31	18	40	2	0	0	1	0	0	123	3.3%
McIntyre, David	64	8	13	21	-1	45	0	0	3	2	0	0	99	8.1%
Nyquist, Gustav	15	7	14	21	6	6	1	0	1	2	0	0	36	19.4%
Sheahan, Riley	31	8	10	18	-2	12	4	0	1	1	0	0	51	15.7%
Tootoo, Jordin	51	6	12	18	-1	104	0	0	2	1	0	0	115	5.2%
Marchenko, Alexey	49	3	15	18	11	14	0	0	2	0	0	0	34	8.8%
Evans, Brennan	68	4	13	17	14	111	0	0	1	0	0	0	55	7.3%
Ouellet, Xavier	70	4	13	17	3	22	0	0	1	0	0	0	92	4.3%
Grant, Triston	51	6	10	16	6	103	0	0	2	1	0	0	69	8.7%
Glendening, Luke	18	5	7	12	8	18	0	0	1	0	0	0	26	19.2%
Frk, Martin	50	3	9	12	-12	22	1	0	1	0	0	0	45	6.7%
Parkes, Trevor	36	6	3	9	5	27	0	0	1	0	0	0	51	11.8%
Jensen, Nick	45	0	9	9	12	8	0	0	0	0	0	0	40	0.0%
Eaves, Patrick	8	4	2	6	1	8	1	0	1	0	0	0	23	17.4%
Aubry, Louis-Marc	38	2	2	4	-1	16	0	0	0	0	0	0	48	4.2%
Athanasiou, Andreas	2	1	2	3	0	0	0	0	0	0	0	0	4	25.0%
Novak, Travis	9	1	2	3	3	6	0	0	0	0	0	0	7	14.3%
Hirschfeld, Alden	13	1	1	2	3	7	0	0	0	0	0	0	17	5.9%
Fournier, Gleason	25	0	2	2	4	4	0	0	0	0	0	0	19	0.0%
Mrazek, Petr	32	0	2	2	0	2	0	0	0	0	0	0	0	0.0%
Campbell, Colin	13	1	0	1	-2	5	0	0	1	0	0	0	18	5.6%
Coreau. Jared	5	0	1	1	0	0	0	0	0	0	0	0	0	0.0%
Tvrdon, Marek	1	0	0	0	0	0	0	0	0	0	0	0	3	0.0%
Backman, Mattias	2	0	0	0	-1	0	0	0	0	0	0	0	1	0.0%
Helm, Darren	2	0	0	0	0	0	0	0	0	0	0	0	4	0.0%
Janmark, Mattias	2	0	0	0	1	2	0	0	0	0	0	0	3	0.0%
Samuelsson, Mikael	2	0	0	0	-4	0	0	0	0	0	0	0	8	0.0%
Nedomlel, Richard	3	0	0	0	-2	2	0	0	0	0	0	0	1	0.0%
Nastasiuk, Zach	5	0	0	0	-2	0	0	0	0	0	0	0	6	0.0%
McCollum, Tom	46	0	0	0	0	6	0	0	0	0	0	0	0	0.0%
Bench	76	5		5		16								
Griffins Totals	76	238	410	643		945	62	6	41	34	2	8	2444	9.6%
Opponent Totals	76	187				1047	45	5	25	42	2		2222	8.2%
DECLII AD SEASON														

REGULAR SEASON

Goalie	GP	MIN	GAA	W	L	SOL	EN	SO	GA	SAVES	SPCT
Mrazek, Petr	32	1829:52	2.10	22	9	1	3	3	64	774	0.924
McCollum, Tom	46	2560:46	2.30	24	12	4	2	2	98	1158	0.922
Coreau, Jared	5	205:06	4.39	0	4	0	0	0	15	103	0.873
Griffins Totals	76	4622:56	2.36	46	25	5	5	5	187	2035	0.918
Opponent Totals	76	4622:56	3.02	30	41	5	10	5	238	2206	0.904



OD49 44 CERCON

	2013-14 SEASON																
REGU	REGULAR SEASON Scoring by Period 1st PER 2nd PER 3rd PER OVERTIME SHOOTOUT TOTALS																
1st PI																	
GF 59	GA	GF	GA 60		GF 75		GA (GF 2	GA 2		GF 5		GA 5			GF 238	GA 187
59	57	97	60		/5			_	_		5		5			238	187
					_			ts by I									
1st PI		2nd				PER		OVERT				ООТС				TOT	
SF 794	SA 758	SF 868	SA 718		SF 745	_		SF 32	SA 35		SF 5		SA 5			SF 2444	SA 2222
										2222							
	r Play:		07 (20	,													
Penal	ty Kill:	268-	313 (8	5.6%) 14	th of	f 30 in A	HL									
PLAY					_		DTC	,	B			C14/		~-		61.17	
Playe				GP 10	<u>G</u>	<u>A</u>	PTS	+/-	PIM	PP	SH	GW	FG	OT	UG	SHT	
	kinen, Te			10	5	6 7	11 9	8	10	2	0	0	1	0	0	28 24	
	erton, C o, Tomas			8	5	2	7	-5	11	2	0	0	2	0	0	24	
	rasil, An			10	4	2	6	4	4	0	0	2	0	0	0	26	
	man, Ma			10	1	5	6	-6	2	0	0	0	0	0	0	12	
	gan, Jeff			10	4	1	5	-4	12	1	0	0	0	0	0	23	
	ul, Ryan			10	2	3	5	2	4	1	0	1	0	1	0	24	
	han, Mi	tch		8	1	4	5	-5	6	1	0	0	0	0	0	14	
	han, Rile			8	1	4	5	-5	0	1	0	1	0	0	0	21	
	sch, Nath			10	0	5	5	2	4	0	0	0	0	0	0	12	
	ro, Lanc			9	1	2	3	-4	2	0	0	0	0	0	0	15	
	tyre, Da			10	1	1	2	0	9	0	0	0	0	0	0	13	
	es, Trevo			3	1	Ó	1	2	12	0	0	0	0	0	ő	8	
	nier, Gle			1	Ó	1	1	2	2	0	0	0	0	0	0	0	
	oo, Jord			4	Ő	i	i	-3	4	0	0	0	0	0	Ö	4	
	nasiou.		ς	6	0	1	1	2	6	0	0	0	0	0	0	g	
	nark, Ma		•	6	Õ	i	i	-1	ő	ŏ	Õ	Õ	Õ	Õ	Õ	12	
	asiuk. Za			7	0	1	1	-1	0	0	0	0	0	0	0	11	,.
	en, Nick			10	0	1	1	-3	2	0	0	0	0	0	0	16	
	uist, Ad	lam		1	0	0	0	0	0	0	0	0	0	0	0	0	
	ollum, To			1	0	0	0	0	0	0	0	0	0	0	0	0	0.0%
	pbell, Co			3	0	0	0	1	2	0	0	0	0	0	0	1	0.0%
	Martin			4	0	0	0	-4	0	0	0	0	0	0	0	4	
Gran	t, Tristo	n		4	0	0	0	0	4	0	0	0	0	0	0	4	0.0%
Ouel	let, Xavi	er		8	0	0	0	-5	4	0	0	0	0	0	0	12	0.0%
Evan	s, Brenn	an		10	0	0	0	2	30	0	0	0	0	0	0	7	0.0%
Mraz	ek, Petr			10	0	0	0	0	0	0	0	0	0	0	0	0	0.0%
Benc				10	0		0		0								
	ins Tota			10	28	48	76		132	9	1	5	3	1	1	324	
Oppo	onent To	otals		10	31				145	9	1	5	7	1		333	9.3%
PLAY	OFFC																
Goal			GP		М	INI	GAA	,	w	L	EN		so	GΑ		AVES	SPCT
	ek, Petr		10		599:		2.80		5	5	LIV		0	28		288	0.911
	ollum, To		10		34:		3.50		0	Õ	1		Ö	20		14	0.875
	ins Tota		10		642:		2.89		5	5	1		ŏ	31		302	0.907
Opponent Totals 10 642:45 2.61 5 5 1 1 28 296 0.914																	
PLAY	PLAYOFFS Scoring by Period																
1st P	FR		2nd	PER			3rd	PER			O	VERTI	MF			TOTA	ıs
GF	GA		GF	G/	Δ		GF	GA			GF		iA		(GF	GA .
8	13		14		٦ 8		5	9			1		1			28	31
•	13			,	-				Dau! - !		- 1						J.
4-4-5	Shots by Period																
1st P SF	st PER 2nd PER 3rd PER OVERTIME TOTALS F SA SF SA SF SA																
3r 105	112		эг 102	11			96	3A 86			21		24			эг 24	3A 333
103	112		102	- 11			50	00			21	-	-7		3,	L-T	555

9-44 (20.5%) Power Play: 6th of 16 in AHL 11th of 16 in AHL Penalty Kill: 32-41 (78.0%)



2013-14 RESULTS

GAME I	DATE	OPP/HOME ATT.	SCORE	RECORD	GAME	DATE	OPP/HOME ATT.	SCORE	RECORD
1 1	10/4	@ Rch	8-1 W	1-0-0-0	39	1/15	CHI (5,493)	3-1 W	26-10-1-2
		@ Tor	3-4 OTL	1-0-1-0	40	1/17	ABB (8,098)	3-0 W	27-10-1-2
		@ Ham	4-3 SOW	2-0-1-0	41	1/18	ABB (9,170)	2-3 L	27-11-1-2
		MIL (10,834)	2-3 L	2-1-1-0	42	1/24	@ Tex	4-6 L	27-12-1-2
		@ Rfd	4-5 SOL	2-1-1-1	43	1/25	@ Tex	4-1 W	28-12-1-2
		CHA (5,494)	0-5 L	2-2-1-1	44	1/26	@ Sa	5-6 OTL	28-12-2-2
		@ Chi	3-2 W	3-2-1-1	45	1/31	CHI (10,834)	2-6 L	28-13-2-2
8 1	10/27	@ low	3-2 W	4-2-1-1	46	2/1	@ Mil	3-2 SOW	29-13-2-2
9 1	10/30	CHA (2,974)	5-2 W	5-2-1-1	47	2/5	LE (6,346)	0-4 L	29-14-2-2
10 1	11/1	@ Le `	6-4 W	6-2-1-1	48	2/7	@ Tor	1-4 L	29-15-2-2
11 1	11/3	@ Rfd	3-1 W	7-2-1-1	49	2/8	@ Rch	5-1 W	30-15-2-2
12 1		RFD (6,118)	6-2 W	8-2-1-1	50	2/14	SA (6,724)	1-2 SOL	30-15-2-3
		@ Ham	6-1 W	9-2-1-1	51	2/15	SA (10,018)	0-3 L	30-16-2-3
14 1	11/13	@ Mil	1-2 L	9-3-1-1	52	2/21	OKC (10,834)	2-4 L	30-17-2-3
		RFD (9,260)	5-3 W	10-3-1-1	53	2/22	OKC (8,254)	4-3 W	31-17-2-3
16 1	11/16	@ Chi	3-4 L	10-4-1-1	54	2/23	MIL (8,451)	1-0 SOW	32-17-2-3
	11/20	MIL (5,056)	5-0 W	11-4-1-1	55	2/26	@ Mil	5-1 W	33-17-2-3
		@ low	2-1 W	12-4-1-1	56	2/28	@ Abb	4-3 SOW	34-17-2-3
		@ Chi	2-1 W	13-4-1-1	57	3/1	@ Abb	5-2 W	35-17-2-3
		TEX (8,288)	5-4 W	14-4-1-1	58	3/5	CHI (5,343)	4-2 W	36-17-2-3
		TEX (5,749)	5-1 W	15-4-1-1	59	3/7	IOW (7,705)	4-0 W	37-17-2-3
		RCH (6,901)	5-1 W	16-4-1-1	60	3/8	IOW (10,834)	1-3 L	37-18-2-3
		RCH (5,115)	3-1 W	17-4-1-1	61	3/13	@ Sa	1-2 SOL	37-18-2-4
		CHI (6,290)	2-4 L	17-5-1-1	62	3/14	@ Okc	3-2 W	38-18-2-4
		MIL (5,976)	4-2 W	18-5-1-1	63	3/15	@ Okc	4-3 W	39-18-2-4
		MIL (8,002)	5-0 W	19-5-1-1	64	3/21	@ low	4-1 W	40-18-2-4
		@ low	2-1 OTW	20-5-1-1	65	3/22	@ low	3-2 W	41-18-2-4
		RFD (8,269)	3-2 OTW	21-5-1-1	66	3/23	@ Chi	2-6 L	41-19-2-4
		@ Chi	2-3 L	21-6-1-1	67	3/28	@ Rfd	4-5 L	41-20-2-4
		@ Mil	1-4 L	21-7-1-1	68	3/29	RFD (10,834)	4-1 W	42-20-2-4
		@ Rfd	4-2 W	22-7-1-1	69	3/30	@ Mil	3-1 W	43-20-2-4
		TOR (20,337)*	3-4 SOL	22-7-1-2	70	4/2	IOW (8,077)	6-1 W	44-20-2-4
		TOR (10,834)	1-3 L	22-8-1-2	71	4/4	HAM (10,834)	1-4 L	44-21-2-4
		CHI (6,963)	3-1 W	23-8-1-2	72	4/5	HAM (10,006)	2-1 SOW	45-21-2-4
		@ Rfd	2-4 L	23-9-1-2	73	4/10	@ Cha	0-3 L	45-22-2-4
		RFD (3,672)	4-2 W	24-9-1-2	74	4/13	@ Cha	2-1 W	46-22-2-4
		IOW (7,285)	2-3 L	24-10-1-2	75	4/18	LE (10,834)	2-4 L	46-23-2-4
38 1	1/11	IOW (9,360)	4-1 W	25-10-1-2	76	4/19	@ Le	3-4 SOL	46-23-2-5

* Game played at Comerica Park in Detroit

Western Quarterfinals - #4 Grand Rapids defeated #5 Abbotsford, 3-1

440	sterri Quarterrinais	#4 Grana Rapids acree	ited #5 Abbotsioid, 5 i	
P1	4/25	@ Abb	2-1 2OTW	1-0
P2	4/26	@ Abb	7-2 W	2-0
P3	4/30	ABB (7,193)	1-2 L	2-1
P4	5/2	ABB (7.641)	5-3 W	3-1

Western Semifinals - #4 Grand Rapids lost to #1 Texas, 2-4

P5	5/8	@ Tex	2-5 L	0-1
P6	5/10	@ Tex	0-4 L	0-2
P7	5/13	TEX (4,293)	5-2 W	1-2
P8	5/14	TEX (5,089)	3-2 W	2-2
P9	5/16	TEX (8,057)	2-3 OTL	2-3
P10	5/18	@ Tex	1-7 L	2-4

OPENING NIGHT LINEUP

3	Marchenko	D	16	Ouellet	D
4	Paetsch	D	19	Sheahan	F
5	Almquist	D	23	Grant	F
6	Pulkkinen	F	26	McIntyre	F
7	Sproul	D	28	Jurco	F
10) Hoggan	F	30	McCollum	G
11	l Nestrasil	F	31	Coreau	G
12	2 Jarnkrok	F	33	Glendening	F
13	3 Nyquist	F	39	Tvrdon	F
11	5 Callahan	F	44	Evans	D

4	Paetsch	D	22	Tootoo	F
6	Pulkkinen	F	26	McIntyre	F
7	Sproul	D	27	Frk	F
10	Hoggan	F	28	Jurco	F
11	Nestrasil	F	29	Ferraro	F
14	Jensen	D	30	McCollum	G
15	Callahan	F	34	Mrazek	G
16	Ouellet	D	37	Nastasiuk	F
18	Emmerton	F	44	Evans	D
19	Sheahan	F	46	Backman	D



2012-13 SEASON

Regular Season - 1st of 5 in Midwest Division, 3rd of 15 in Western Conference, 7th of 30 in AHL

Overall: 42-26-4-4, 92 points Home: 21-12-3-2, 47 points Road: 21-14-1-2, 45 points

Playoffs - Won Calder Cup

Western Conference Quarterfinals - Defeated #6 Houston, 3-2 Western Conference Semifinals – Defeated #2 Toronto, 4-2 Western Conference Finals - Defeated #5 Oklahoma City, 4-3

Calder Cup Finals - Defeated #3 Syracuse, 4-2

General Managers (DRW) - Jim Nill, Ryan Martin Head Coach - Jeff Blashill Assistant Coaches – Jim Paek, Spiros Anastas

Athletic Trainer - John Bernal **Equipment Manager** – Brad Thompson





Player	GP	G	Α	PTS	+/-	PIM	PP	SH	GW	FG	OT	UG	SHT	PCT
Nyquist, Gustav	58	23	37	60	10	34	9	0	2	5	1	1	169	13.6%
Tatar, Tomas	61	23	26	49	8	50	7	0	5	3	1	1	205	11.2%
Ferraro, Landon	72	24	23	47	6	44	8	3	2	5	1	3	156	15.4%
Hoggan, Jeff	76	20	25	45	7	31	2	2	2	4	0	3	171	11.7%
Pare, Francis	68	22	22	44	0	37	6	0	1	3	0	0	154	14.3%
Billins, Chad	76	10	27	37	4	40	7	0	2	4	0	3	110	9.1%
Sheahan, Riley	72	16	20	36	5	33	6	2	4	3	0	2	115	13.9%
Almquist, Adam	68	10	21	31	13	34	4	0	3	3	1	0	93	10.8%
Paetsch, Nathan	70	4	27	31	13	32	1	1	1	1	0	0	123	3.3%
Jurco, Tomas	74	14	14	28	6	22	2	0	3	4	0	1	119	11.8%
Andersson, Joakim	36	10	17	27	Ĩ.	55	3	0	5	2	0	Ó	84	11.9%
Glendening, Luke	51	8	18	26	12	50	0	1	1	2	0	0	77	10.4%
Callahan, Mitch	71	11	9	20	-3	93	1	0	0	2	0	0	136	8.1%
Smith, Brendan	32	5	15	20	9	49	3	0	2	0	0	0	88	5.7%
Skinner, Brett	33	4	13	17	9	12	0	1	0	0	0	1	41	9.8%
Mursak, Jan	23	4	12	16	15	12	0	0	0	1	0	1	48	8.3%
Aubry, Louis-Marc	64	4	8	12	-2	60	Õ	Õ	1	Ó	Õ	1	80	5.0%
Grant, Triston	75	4	6	10	1	196	0	0	1	1	0	0	57	7.0%
Parkes, Trevor	36	3	6	9	5	35	0	1	0	0	0	0	43	7.0%
Raedeke, Brent	38	3	6	9	1	43	0	0	Ō	2	0	Ö	29	10.3%
Evans, Brennan	76	0	7	7	9	148	0	0	Õ	0	Õ	0	89	0.0%
Nestrasil, Andrej	25	3	3	6	1	2	0	0	1	1	0	1	28	10.7%
Lashoff, Brian	37	2	4	6	6	23	Õ	0	1	0	1	Ó	40	5.0%
Fournier, Gleason	30	1	5	6	-1	23	1	0	0	0	0	0	24	4.2%
Nicastro, Max	25	1	2	3	0	10	0	Õ	Õ	Õ	Õ	Õ	18	5.6%
Jarnkrok, Calle	9	0	3	3	3	0	0	0	Ö	0	0	0	10	0.0%
Mrazek, Petr	42	0	2	2	0	17	0	0	0	0	0	0	0	0.0%
Knuble, Mike	1	0	1	1	0	0	0	0	0	0	0	0	2	0.0%
Lampl, Cody	1	Õ	1	1	1	Õ	Õ	Õ	Õ	Õ	Õ	Ö	1	0.0%
Pulkkinen, Teemu	2	0	1	1	-1	2	0	0	0	0	0	0	3	0.0%
Pearce, Jordan	4	0	1	1	0	0	0	0	0	0	0	0	0	0.0%
Coetzee, Willie	1	0	0	0	-1	Ö	0	0	Ō	0	0	Ö	0	0.0%
Gustavsson, Jonas	1	0	0	0	0	0	0	0	0	0	0	0	0	0.0%
Spady, Erik	1	0	0	0	0	0	0	0	0	0	0	0	0	0.0%
Colaiacovo, Carlo	2	Õ	Õ	ő	Ö	ő	Õ	0	0	0	Õ	ŏ	4	0.0%
Mitera, Mark	2	0	0	0	-1	0	0	0	0	0	0	0	2	0.0%
Sproul, Ryan	2	0	0	0	-1	2	0	0	0	0	0	Õ	7	0.0%
McCollum, Tom	31	0	0	0	0	6	0	0	0	0	0	0	0	0.0%
Bench	76	5	-	5		24	-	-	-	-	-	-	-	
Griffins Totals	76	234	382	611		1219	60	11	37	46	5	18	2331	10.0%
Opponent Totals	76	205				1338	60	6	30	30	4		2117	9.7%
REGULAR SEASON	-												C 4 1 / E C	CDCT
Goalie	GP		M		GAA	W	<u>L</u>	SOL	<u>EN</u>	SO		GA	SAVES	
Gustavsson, Jonas	1		60:		1.00	1	0	0	0	0		1	26	0.963
Mrazek, Petr	42		2497:		2.33	23	16	2	4	1		97	1053	0.916
McCollum, Tom	31		1846:		2.63	18	11	2	5	2		81	761	0.904
Pearce, Jordan	4		180:		4.32	0	3	0	0	0		13	72	0.847
Griffins Totals	76		1622:		2.61	42	30	4	9	3		205	1912	0.903
Opponent Totals	76	4	1622:	35	2.97	34	37	5	13	5		234	2097	0.900



2012-13 SEASON

REGULAR SEASON

Scoring by Period

1st PE	ER	2nd I	PER	3rd P	ER	OVER	RTIME	SHOO	TOUT	TO.	TALS
GF	GA	GF	GA	GF	GΑ	GF	GA	GF	GA	GF	GA
70	60	84	66	70	71	5	4	5	4	234	205
1st PE	ED.	2nd I	DED	3rd P			Period	SHOO	TOUT	TO	TALS
SF	SA	SF	SA	SF	SA	SF	SA	SF	SA	SF	SA
740	697	801	722	749	659	36	35	5	4	2331	2117

Power Play: 60-325 (18.5%) T8th of 30 in AHL Penalty Kill: 244-304 (80.3%) T28th of 30 in AHL

PLAYOFFS

PLAYOFFS														
Player	GP	G	Α	PTS	+/-	PIM	PP	SH	GW	FG	ОТ	UG	SHT	PCT
Tatar, Tomas	24	16	5	21	-1	23	7	0	0	3	0	0	78	20.5%
Mursak, Jan	23	11	6	17	12	26	1	0	2	1	0	0	57	19.3%
Glendening, Luke	24	6	10	16	8	30	0	1	1	1	0	1	48	12.5%
Ferraro, Landon	24	5	11	16	0	11	0	1	2	0	0	1	46	10.9%
Sheahan, Riley	24	3	13	16	7	10	0	0	1	0	0	0	46	6.5%
Jurco, Tomas	24	8	6	14	1	21	4	0	3	2	0	2	69	11.6%
Billins, Chad	24	2	12	14	5	12	0	0	0	0	0	0	40	5.0%
Hoggan, Jeff	24	5	7	12	2	14	1	0	0	0	0	1	53	9.4%
Pare, Francis	24	3	9	12	-2	12	2	0	2	1	0	0	37	8.1%
Callahan, Mitch	24	6	5	11	1	33	0	1	1	2	0	0	33	18.2%
Paetsch, Nathan	24	0	11	11	5	21	0	0	0	0	0	0	40	0.0%
Almquist, Adam	21	3	7	10	5	12	1	0	1	1	0	0	29	10.3%
Andersson, Joakim	10	3	5	8	-2	0	1	0	1	2	0	0	25	12.0%
Evans, Brennan	24	2	6	8	10	36	0	0	1	1	0	0	31	6.5%
Nyquist, Gustav	10	2	5	7	-4	19	2	0	0	0	0	0	27	7.4%
Skinner, Brett	21	0	6	6	4	6	0	0	0	0	0	0	28	0.0%
Pulkkinen, Teemu	14	3	2	5	2	10	1	0	0	0	0	0	26	11.5%
Grant, Triston	24	2	2	4	3	26	0	0	0	0	0	0	15	13.3%
DeKeyser, Danny	6	0	1	1	0	8	0	0	0	0	0	0	4	0.0%
Fournier, Gleason	6	0	1	1	2	2	0	0	0	0	0	0	3	0.0%
Aubry, Louis-Marc	14	0	1	1	3	0	0	0	0	0	0	0	16	0.0%
Lashoff, Brian	18	0	1	1	-4	10	0	0	0	0	0	0	10	0.0%
Nestrasil, Andrej	1	0	0	0	-2	0	0	0	0	0	0	0	4	0.0%
Mrazek, Petr	24	0	0	0	0	2	0	0	0	0	0	0	0	0.0%
Bench	24	0		0		6								
Griffins Totals	24	80	132	212		350	20	3	15	14	0	5	765	10.5%
Opponent Totals	24	61				382	14	1	9	10	0		664	9.2%

PLAYOFFS

ILATOTIS										
Goalie	GP	MIN	GAA	W	L	EN	SO	GΑ	SAVES	SPCT
Mrazek, Petr	24	1431:18	2.31	15	9	6	4	55	603	0.916
Griffins Totals	24	1440:00	2.54	15	9	6	4	61	603	0.908
Opponent Totals	24	1440:00	3.33	9	15	7	1	80	685	0.895

PLAYOFFS

Scoring by Period

:R	2nd	2nd PER		PER	OVER	RTIME	TO	TOTALS		
GA	GF	GA	GF	GA	GF	GA	GF	GA		
20	32	20	29	21	0	0	80	61		
ER	2nd	PER	3rd	PER	OVER	RTIME	TO	TALS		
SA	SF	SA	SF	SA	SF	SA	SF	SA		
222	292	210	223	232	0	0	765	664		
	GA 20	GA GF 20 32 ER 2nd SA SF	GA GF GA 20 32 20 R 2nd PER SA SF SA	GA GF GA GF 20 32 20 29 Sho R 2nd PER 3rd SA SF SA SF	GA GF GA GF GA 20 32 20 29 21 Shots by Perio GR 2nd PER 3rd PER SA SF SA SF SA	GA GF GA GF GA GF 20 32 20 29 21 0 Shots by Period GR 2nd PER 3rd PER OVER SA SF SA SF	GA GF GA GF GA GF GA 20 32 20 29 21 0 0 Shots by Period FR 2nd PER 3rd PER OVERTIME SA SF SA SF SA	GA GF GA GF GA GF 20 32 20 29 21 0 0 80 Shots by Period CR 2nd PER 3rd PER OVERTIME TOT SA SF SA SF SA SF	GA GF GA GF GA GF GA 20 32 20 29 21 0 0 80 61 Shots by Period GR 2nd PER 3rd PER OVERTIME TOTALS SA SF SA SF SA	

Power Play: 20-101 (19.8%) 6th of 16 in AHL Penalty Kill: 94-108 (87.0%) 4th of 16 in AHL



2012-13 RESULTS

			20	IT II	ML
GAME	DATE	OPP/HOME ATT.	SCORE	RECORD	<u>G</u> A
1	10/12	MIL (10,834)	2-3 L	0-1-0-0	39
2	10/13	HAM (3,880)	3-4 SOL	0-1-0-1	40
2	10/19	@ Rch	3-4 L	0-2-0-1	41
4	10/21	@ Tor	4-3 SOW	1-2-0-1	42
5 6 7	10/26	CHA (6,449)	4-6 L	1-3-0-1	43
6	10/27	RFD (4,118)	5-6 OTL	1-3-1-1	44
	10/28	@ Chi	3-2 OTW	2-3-1-1	45
8	11/2	@ Sa	2-3 L	2-4-1-1	46
9	11/3	@ Tex	4-1 W	3-4-1-1	47
10	11/4	@ Hou	2-1 SOW	4-4-1-1	48
11	11/7	MIL (6,112)	4-2 W	5-4-1-1	49
12	11/9	RFD (8,354)	5-3 W	6-4-1-1	50
13	11/10	@ Peo	5-3 W	7-4-1-1	51
14	11/16	@ Le	6-5 OTW	8-4-1-1	52
15	11/23	CHI (8,368)	4-3 W	9-4-1-1	53
16	11/24	@ Peo	4-1 W	10-4-1-1	54
17	11/25	MIL (3,662)	2-3 L	10-5-1-1	55
18	11/30	TEX (8,619)	1-3 L	10-6-1-1	56
19	12/1	TEX (9,252)	3-2 W	11-6-1-1	57
20	12/5	PEO (3,864)	1-2 L	11-7-1-1	58
21	12/7	@ Chi	3-0 W	12-7-1-1	59
22	12/9	RFD (5,644)	4-2 W	13-7-1-1	60
23	12/14	PEO (7,071)	0-3 L	13-8-1-1	61
24	12/16	@ Tor	0-5 L	13-9-1-1	62
25	12/19	RCH (4,658)	4-2 W	14-9-1-1	63
26	12/21	ABB (5,459)	5-1 W	15-9-1-1	64
27	12/22	CHI (7,596)	2-1 OTW	16-9-1-1	65
28	12/28	TOR (8,333)	3-2 SOW	17-9-1-1	66
29	12/29	TOR (4,658)	1-3 L	17-10-1-1	67
30	12/31	RFD (10,004)	3-1 W	18-10-1-1	68
31	1/4	OKC (7,452)	5-2 W	19-10-1-1	69
32	1/5	@ Chi	4-3 SOW	20-10-1-1	70
33	1/6	@ Mil	2-3 SOL	20-10-1-2	71
34	1/9	@ Rfd	6-3 W	21-10-1-2	72
35	1/11	@ Rfd	2-5 L	21-11-1-2	73
36	1/12	PEO (7,632)	2-3 OTL	21-11-2-2	74
37	1/16	@ Cha	0-1 L	21-12-2-2	75
38	1/17	@ Cha	5-3 W	22-12-2-2	76

GAME	DATE	OPP/HOME ATT.	SCORE	RECORD
39	1/19	@ Rfd	11-6 W	23-12-2-2
40	1/23	OKC (5,531)	5-4 SOW	24-12-2-2
41	1/25	HOU (10,834)	0-1 L	24-13-2-2
42	1/26	HOU (10,834)	2-5 L	24-14-2-2
43	2/1	@ Ham	5-1 W	25-14-2-2
44	2/2	ABB (8,899)	1-0 W	26-14-2-2
45	2/6	HOU (5,936)	2-0 W	27-14-2-2
46	2/8	@ Okc	3-4 L	27-15-2-2
47	2/9	@ Okc	5-7 L	27-16-2-2
48	2/15	LE (10,834)	5-3 W	28-16-2-2
49	2/17	CHA (5,895)	2-1 W	29-16-2-2
50	2/22	@ Rfd	3-4 L	29-17-2-2
51	2/23	SA (7,095)	3-6 L	29-18-2-2
52	2/24	SA (5,699)	7-3 W	30-18-2-2
53	3/1	@ Mil	5-1 W	31-18-2-2
54	3/2	@ Peo	1-4 L	31-19-2-2
55	3/3	@ Mil	5-1 W	32-19-2-2
56	3/8	HAM (10,834)	2-1 W	33-19-2-2
57	3/9	LE (10,834)	2-1 W	34-19-2-2
58	3/10	@ Ham	4-1 W	35-19-2-2
59	3/13	CHI (8,018)	3-2 OTW	
60	3/16	@ Mil	1-3 L	36-20-2-2
61	3/17	@ Peo	2-3 OTL	36-20-3-2
62	3/19	@ Peo	1-4 L	36-21-3-2
63	3/22	LE (9,713)	3-4 SOL	36-21-3-3
64	3/23	@ Le	5-4 OTW	37-21-3-3
65	3/28	@ Sa	1-4 L	37-22-3-3
66	3/29	@ Hou	3-2 W	38-22-3-3
67	3/30	@ Tex	1-3 L	38-23-3-3
68	4/2	@ Hou	5-1 W	39-23-3-3
69	4/5	@ Abb	4-1 W	40-23-3-3
70	4/6	@ Abb	2-3 SOL	40-23-3-4
71	4/10	CHI (8,348)	2-3 L	40-24-3-4
72	4/12	MIL (9,585)	1-4 L	40-25-3-4
73	4/13	PEO (10,155)	3-4 OTL	40-25-4-4
74	4/19	PEO (10,829)	3-1 W	41-25-4-4
75	4/20	@ Le	0-1 L	41-26-4-4
76	4/21	@ Chi	3-1 W	42-26-4-4

OPENING NIGHT LINEUP

1	Pearce	G		Andersson	F
4	Paetsch	D	21	Parkes	F
5	Almquist	D	22	Aubry	F
7	B. Smith	D	23	Grant	F
9	Pare	F	27	Tatar	F
10	Hoggan	F	28	Jurco	F
12	Raedeke	F	29	Ferraro	F
13		F	30	McCollum	G
14	Billins	D	32	Lashoff	D
15	Callahan	F	44	Evans	D

•	PLASON		MAL	L LIIVLO	Г	
3	Skinner	D	27	Tatar	F	
4	Paetsch	D	28	Jurco	F	
9	Pare	F	29	Ferraro	F	
10	Hoggan	F	30	McCollum	G	
13		F	32	Lashoff	D	
	Billins	D	33	Glendening	F	
	Callahan	F	34	Mrazek	G	
18	Andersson	F	39	Mursak	F	
19	Sheahan	F	44	Evans	D	
23	Grant	F	55	DeKeyser	D	



2012-13 PLAYOFF RESULTS

Westerr	n Conference	Quarterfinals - #3 Grand Rapid	ls defeated #6 Houston, 3-2	
P1	4/26	@ Hou	0-3 L	0-1
P2	4/28	@ Hou	3-2 W	1-1
P3	5/1	HOU (4,683)	4-2 W	2-1
P4	5/3	HOU (4,190)	1-4 L	2-2
P5	5/4	HOU (2,290)	7-0 W	3-2
Westerr	n Conference	Semifinals - #3 Grand Rapids o	lefeated #2 Toronto, 4-2	
P6	5/10	@ Tor	7-0 W	1-0
P7	5/11	@ Tor	2-4 L	1-1
P8	5/15	TOR (2,738)	5-4 W	2-1
P9	5/17	TOR (3,774)	4-1 W	3-1
P10	5/18	TOR (3,428)	1-4 L	3-2
P11	5/21	@ Tor	4-3 W	4-2
Westerr	1 Conference	Finals - #3 Grand Rapids defea	ted #5 Oklahoma City, 4-3	
P12	5/24	OKC (5,016)	2-1 W	1-0
P13	5/25	OKC (5,435)	2-4 L	1-1
P14	5/29	@ Okc	1-4 L	1-2
P15	6/1	@ Okc	4-0 W	2-2
P16	6/2	@ Okc	3-0 W	3-2
P17	6/4	OKC (4,926)	3-4 L	3-3
P18	6/5	OKC (4,110)	5-4 W	4-3
		<u> 3 Grand Rapids defeated #3 Sy</u>		
P19	6/8	@ Syr	3-1 W	1-0
P20	6/9	@ Syr	6-4 W	2-0
P21	6/12	SYR (10,102)	4-2 W	3-0
P22	6/14	SYR (10,834)	2-3 L	3-1
P23	6/15	SYR (10,834)	2-5 L	3-2
P24	6/18	@ Syr	5-2 W	4-2



2011-12 SEASON

Regular Season - 4th of 5 in North Division, 13th of 15 in Western Conference, 24th of 30 in AHL

Overall: 33-32-7-4, 77 points Home: 18-15-3-2, 41 points Road: 15-17-4-2, 36 points

Playoffs - Did Not Qualify

General Manager (DRW) – Jim Nill Head Coach – Curt Fraser Assistant Coach – Jim Paek Athletic Trainer – John Bernal Equipment Manager – Brad Thompson



REGULAR SEASON

REGULAR SEASON		_			,									
<u>Player</u>	GP	G	A_	PTS	+/-	PIM	PP	SH	GW	FG	OT	UG	SHT	PCT
Tatar, Tomas	76	24	34	58	4	45	3	0	2	5	0	1	224	10.7%
Nyquist, Gustav	56	22	36	58	7	18	7	0	1	4	0	2	152	14.5%
Johnson, Jamie	76	21	37	58	5	34	7	1	2	5	0	0	126	16.7%
Conner, Chris	57	16	37	53	4	22	3	2	1	4	0	2	132	12.1%
Pare, Francis	75	16	36	52	-5	18	4	0	1	2	0	0	184	8.7%
Andersson, Joakim	73	21	30	51	5	34	6	1	2	2	1	0	145	14.5%
Brunnstrom, Fabian	45	12	23	35	6	41	3	0	3	4	0	1	147	8.2%
Smith, Brendan	57	10	24	34	2	90	3	2	4	3	0	0	113	8.8%
Janik, Doug	67	10	23	33	19	74	2	1	3	1	1	1	121	8.3%
Minard, Chris	39	21	11	32	11	25	2	0	1	3	0	0	148	14.2%
Pyett, Logan	73	2	25	27	-1	54	1	0	0	0	0	0	163	1.2%
Coetzee, Willie	61	11	11	22	-6	25	1	0	0	3	0	1	137	8.0%
Raedeke, Brent	64	11	10	21	1	33	0	1	1	2	0	0	108	10.2%
Exelby, Garnet	75	7	14	21	8	177	0	0	1	0	0	0	105	6.7%
Ferraro, Landon	56	9	11	20	-6	47	0	0	4	0	1	0	87	10.3%
Lashoff, Brian	76	8	11	19	-9	41	3	0	1	1	1	2	107	7.5%
Aubry, Louis-Marc	62	5	11	16	-6	39	1	0	0	0	0	0	91	5.5%
Callahan, Mitch	48	6	3	9	-3	103	0	0	2	0	0	0	58	10.3%
Parkes, Trevor	44	2	6	8	0	23	0	0	0	0	0	0	66	3.0%
Ehrhardt, Travis	41	1	6	7	6	25	0	0	0	0	0	0	48	2.1%
Nestrasil, Andrej	25	3	1	4	-4	6	1	0	0	0	0	0	24	12.5%
Fournier, Gleason	13	1	3	4	0	14	1	0	0	0	0	0	4	25.0%
Piche, Sebastien	22	0	3	3	-7	18	0	0	0	0	0	0	19	0.0%
Amadio, Greg	29	0	3	3	-7	108	0	0	0	0	0	0	14	0.0%
Sheahan, Riley	7	1	1	2	-2	0	1	0	0	0	0	0	6	16.7%
Estoclet, Adam	12	1	1	2	0	4	0	0	0	0	0	0	15	6.7%
Rufenach, Bryan	13	0	2	2	-2	11	0	0	0	0	0	0	15	0.0%
Quine, Alan	3	0	1	1	1	0	0	0	0	0	0	0	0	0.0%
Oslund, Nick	5	0	1	1	0	2	0	0	0	0	0	0	10	0.0%
Mursak, Jan	6	0	1	1	-3	2	0	0	0	0	0	0	12	0.0%
Thomas, Mike	9	0	1	1	-2	15	0	0	0	0	0	0	4	0.0%
McCollum, Tom	28	0	1	1	0	0	0	0	0	0	0	0	0	0.0%
Almquist, Adam	3	0	0	0	-1	0	0	0	0	0	0	0	1	0.0%
Conklin, Ty	12	0	0	0	0	0	0	0	0	0	0	0	0	0.0%
Pearce, Jordan	19	0	0	0	0	0	0	0	0	0	0	0	0	0.0%
MacDonald, Joey	26	0	0	0	0	19	0	0	0	0	0	0	0	0.0%
Bench	76	4		4		16								
Griffins Totals	76	245	418	659		1183	49	8	29	39	4	10	2590	9.5%
Opponent Totals	76	249				1175	58	6	39	37	7		2334	10.7%

Goalie	GP	MIN	GAA	W	L	SOL	EN	SO	GA	SAVES	SPCT
Conklin, Ty	12	724:31	2.40	8	4	0	1	0	29	314	0.915
MacDonald, Joey	26	1412:04	2.63	11	11	3	2	3	62	654	0.913
McCollum, Tom	28	1580:12	3.49	11	16	0	4	0	92	753	0.891
Pearce, Jordan	19	879:35	3.68	3	8	1	1	1	54	364	0.871
Griffins Totals	76	4623:05	3.23	33	39	4	8	4	249	2085	0.893
Opponent Totals	76	4623:05	3.18	43	29	4	6	3	245	2345	0.905



2011-12 SEASON

REGULAR SEASON

Scoring by Period

1st PER		2nd F	2nd PER		3rd PER		RTIME	SHOO	SHOOTOUT		TOTALS		
GF	GA	GF	GA	GF	GΑ	GF	GA	GF	GA	GF	GA		
76	73	81	95	80	70	4	7	4	4	245	249		

	Shots by Period												
1st P	ER	2nd	PER	3rd F	PER	OVER	RTIME	SHOO	TOUT	TOTA	LS		
SF	SA	SF	SA	SF	SA	SF	SA	SF	SA	SF	SA		
866	749	845	847	840	701	35	33	4	4	2590	2334		

Power Play: 49-316 (15.5%) T21st of 30 in AHL Penalty Kill: 260-318 (81.8%) T19th of 30 in AHL

2011-12 RESULTS

2011-12 KESULIS												
GAME	DATE	OPP/HOME ATT.	SCORE	RECORD	GAME	DATE	OPP/HOME ATT.	SCORE	RECORD			
1	10/8	@ Rfd	2-3 L	0-1-0-0	39	1/20	LE (8,462)	5-0 W	16-16-4-3			
2	10/14	TOR (10,834)	3-2 W	1-1-0-0	40	1/21	RCH (9,686)	3-4 SOL	16-16-4-4			
3	10/16	@ Rch	2-7 L	1-2-0-0	41	1/25	RCH (3,950)	4-1 W	17-16-4-4			
4	10/18	@ Ham	3-0 W	2-2-0-0	42	1/27	@ Peo	2-4 L	17-17-4-4			
5	10/21	@ Okc	1-4 L	2-3-0-0	43	1/28	@ Peo	5-3 W	18-17-4-4			
5 6	10/22	@ Okc	3-2 SOW	3-3-0-0	44	2/3	HAM (8,251)	2-5 L	18-18-4-4			
7	10/23	@ Hou	1-3 L	3-4-0-0	45	2/4	HAM (7,789)	5-2 W	19-18-4-4			
8	10/28	ABB (5,486)	1-5 L	3-5-0-0	46	2/10	HOU (6,454)	1-5 L	19-19-4-4			
9	10/29	@ Mil	5-3 W	4-5-0-0	47	2/11	HOU (5,937)	4-5 L	19-20-4-4			
10	11/2	LE (2,639)	3-0 W	5-5-0-0	48	2/12	SA (6,216)	7-4 W	20-20-4-4			
11	11/5	CHA (6,539)	1-2 L	5-6-0-0	49	2/15	@ Chi	3-4 OTL	20-20-5-4			
12	11/9	RFD (5,888)	3-5 L	5-7-0-0	50	2/18	PEO (9,235)	1-3 L	20-21-5-4			
13	11/11	@ Ham	8-0 W	6-7-0-0	51	2/22	HAM (5,836)	4-2 W	21-21-5-4			
14	11/12	@ Rch	1-2 L	6-8-0-0	52	2/24	LE (8,909)	6-1 W	22-21-5-4			
15	11/18	SA (7,623)	4-5 OTL	6-8-1-0	53	2/25	@ Tor	2-1 W	23-21-5-4			
16	11/19	MIL (4,330)	1-3 L	6-9-1-0	54	3/2	RCH (9,275)	4-3 W	24-21-5-4			
17	11/23	HAM (3,825)	5-2 W	7-9-1-0	55	3/3	OKC (8,649)	4-3 SOW	25-21-5-4			
18	11/25	OKC (7,125)	4-5 L	7-10-1-0	56	3/4	@ Ham	0-1 L	25-22-5-4			
19	11/27	OKC (5,605)	4-5 L	7-11-1-0	57	3/7	@ Tex	4-5 OTL	25-22-6-4			
20	11/29	@ Tor	4-3 OTW	8-11-1-0	58	3/10	@ Hou	1-5 L	25-23-6-4			
21	12/2	TOR (7,412)	6-3 W	9-11-1-0	59	3/11	@ Hou	5-2 W	26-23-6-4			
22	12/3	CHI (7,783)	5-4 OTW	10-11-1-0	60	3/13	@ Tex	5-2 W	27-23-6-4			
23	12/9	@ Mil	3-4 SOL	10-11-1-1	61	3/16	TOR (7,198)	0-2 L	27-24-6-4			
24	12/10	@ Rfd	2-3 SOL	10-11-1-2	62	3/17	HAM (6,452)	5-3 W	28-24-6-4			
25	12/11	@ Chi	1-3 L	10-12-1-2	63	3/20	@ Sa	5-4 SOW	29-24-6-4			
26	12/14	RFD (5,586)	5-4 SOW	11-12-1-2	64	3/22	@ Sa	2-4 L	29-25-6-4			
27	12/16	@ Le	3-2 W	12-12-1-2	65	3/24	@ Okc	2-5 L	29-26-6-4			
28	12/17	@ Le	0-3 L	12-13-1-2	66	3/25	@ Okc	4-1 W	30-26-6-4			
29	12/21	ABB (10,549)	3-4 OTL	12-13-2-2	67	3/30	CHA (6,489)	3-5 L	30-27-6-4			
30	12/28	@ Le	5-6 OTL	12-13-3-2	68	3/31	OKC (7,884)	6-2 W	31-27-6-4			
31	12/30	PEO (8,165)	3-4 OTL	12-13-4-2	69	4/1	@ Tor	2-4 L	31-28-6-4			
32	12/31	MIL (10,091)	3-2 W	13-13-4-2	70	4/4	TEX (8,457)	4-2 W	32-28-6-4			
33	1/6	@ Abb	4-3 W	14-13-4-2	71	4/6	TOR (8,261)	2-4 L	32-29-6-4			
34	1/7	@ Abb	2-1 OTW	15-13-4-2	72	4/7	@ Tor	2-3 OTL	32-29-7-4			
35	1/11	HOU (3,754)	2-3 SOL	15-13-4-3	73	4/10	@ Rch	5-4 OTW	33-29-7-4			
36	1/13	TEX (8,791)	4-6 L	15-14-4-3	74	4/13	CHI (10,217)	5-7 L	33-30-7-4			
37	1/15	@ Cha	2-4 L	15-15-4-3	75	4/14	@ Ham	2-5 L	33-31-7-4			
38	1/17	@ Cha	5-6 L	15-16-4-3	76	4/15	@ Ham	2-3 L	33-32-7-4			

OPENING NIGHT LINEUP

1	Pearce	G	18	Andersson	F
2	Exelby	D	19	Amadio	D
3	Pyett	D	21	Parkes	F
4	Ehrhardt	D	22	Aubry	F
8	Coetzee	F	25	Conner	F
9	Pare	F	27	Tatar	F
10	J. Johnson	F	29	Ferraro	F
12	Raedeke	F	31	MacDonald	G
13	Nyquist	F	32	Lashoff	D
15	Callahan	F	33	Janik	D

1	Pearce	G	12	Raedeke	F
2	Exelby	D	14	Minard	F
3	Pyett	D	17	Brunnstrom	F
4	Ehrhardt	D	18	Andersson	F
6	Almquist	D	19	Thomas	F
7	B. Smith	D	22	Aubry	F
8	Coetzee	F	27	Tatar	F
9	Pare	F	30	McCollum	G
10	J. Johnson	F	32	Lashoff	D
11	Nestrasil	F	33	Janik	D



2010-11 SEASON

Regular Season - 6th of 7 in North Division, 14th of 15 in Western Conference, 23rd of 30 in AHL

Overall: 36-34-2-8, 82 points Home: 18-16-1-5, 42 points Road: 18-18-1-3, 40 points

Playoffs - Did Not Qualify

General Manager – Bob McNamara Head Coach – Curt Fraser Assistant Coach – Jim Paek Medical Therapist – Brad Shaw Equipment Manager – Brad Thompson



REGULAR SEASON

REGULAR SEASON														
<u>Player</u>	GP	G	Α	PTS	+/-	PIM	PP	SH	GW	FG	OT	UG	SHT	PCT
Filppula, Ilari	76	20	44	64	0	24	8	1	1	1	0	3	133	15.0%
Tatar, Tomas	70	24	33	57	14	45	6	0	5	3	0	0	163	14.7%
Tardif, Jamie	77	27	27	54	-9	81	10	3	3	5	0	1	230	11.7%
Pare, Francis	80	24	30	54	-18	49	3	0	4	7	0	1	225	10.7%
Emmerton, Cory	65	12	26	38	-1	26	4	0	2	3	0	0	127	9.4%
Johnson, Jamie	78	12	26	38	-18	32	2	0	0	3	0	0	122	9.8%
Meech, Derek	74	10	27	37	17	81	4	1	0	3	0	1	168	6.0%
Minard, Chris	79	18	17	35	-5	45	6	0	4	1	0	0	211	8.5%
Mursak, Jan	54	13	22	35	17	35	3	2	2	1	0	3	129	10.1%
Smith, Brendan	63	12	20	32	7	124	5	1	4	2	0	0	114	10.5%
Pyett, Logan	74	9	13	22	-8	38	3	1	0	1	0	0	144	6.3%
Andersson, Joakim	79	7	15	22	0	30	1	0	1	2	0	1	107	6.5%
Janik, Doug	60	5	17	22	11	77	2	0	0	0	0	0	110	4.5%
Owens, Jordan	60	6	14	20	-12	101	1	1	1	1	1	1	95	6.3%
Ehrhardt, Travis	52	4	11	15	0	36	1	1	0	2	0	1	56	7.1%
Raedeke, Brent	67	8	5	13	-3	17	0	1	1	2	0	2	74	10.8%
Keefe, Adam	40	3	3	6	-6	97	0	1	0	2	0	0	32	9.4%
Amadio, Greg	74	2	4	6	-15	230	0	0	0	1	0	0	41	4.9%
Straub, Brandon	53	3	2	5	-2	147	0	0	1	1	0	0	20	15.0%
Kindl, Jakub	8	1	4	5	-5	6	1	0	1	0	0	0	18	5.6%
Coetzee, Willie	25	0	5	5	-7	8	0	0	0	0	0	0	42	0.0%
Nyquist, Gustav	8	1	3	4	1	2	0	0	0	0	0	0	14	7.1%
Lashoff, Brian	37	0	3	3	-5	25	0	0	0	0	0	0	27	0.0%
Rankin, Evan	10	1	1	2	-2	7	0	0	1	0	0	0	12	8.3%
Lepine, Jason	1	0	2	2	3	2	0	0	0	0	0	0	0	0.0%
Piche, Sebastien	11	0	2	2	-4	13	0	0	0	0	0	0	15	0.0%
Brown, David	2	0	1	1	0	0	0	0	0	0	0	0	0	0.0%
Hedden, Mike	3	0	1	1	0	2	0	0	0	0	0	0	2	0.0%
Kolosov, Sergei	56	0	1	1	-19	48	0	0	0	0	0	0	51	0.0%
Daavettila, Trent	1	0	0	0	0	0	0	0	0	0	0	0	1	0.0%
Landry, Jon	1	0	0	0	-1	0	0	0	0	0	0	0	0	0.0%
Rogers, Kyle	1	0	0	0	0	0	0	0	0	0	0	0	2	0.0%
MacDonald, Joey	20	0	0	0	0	2	0	0	0	0	0	0	0	0.0%
McCollum, Tom	22	0	0	0	0	4	0	0	0	0	0	0	0	0.0%
Pearce, Jordan	44	0	0	0	0	0	0	0	0	0	0	0	0	0.0%
Bench	80	5		5		34								
Griffins Totals	80	227	379	601		1468	60	13	31	41	1	14	2490	9.1%
Opponent Totals	80	254				1417	72	8	36	39	2		2384	10.7%

Goalie	GP	MIN	GAA	W	L	SOL	EN	SO	GA	SAVES	SPCT
MacDonald, Joey	20	1164:14	2.78	10	9	1	3	1	54	457	0.894
Pearce, Jordan	44	2452:26	2.89	20	15	5	2	1	118	1164	0.908
McCollum, Tom	22	1152:19	3.33	6	12	2	0	1	64	465	0.879
Brown, David	2	80:00	3.75	0	0	0	0	0	5	44	0.898
Griffins Totals	80	4871:22	3.13	36	36	8	5	3	254	2130	0.893
Opponent Totals	80	4871:22	2.80	44	31	5	17	7	227	2263	0.909



2010-11 SEASON Scoring by Period

REGULAR SEASON

1st PE	1st PER 2nd PER		3rd P	3rd PER		RTIME	SHOO	TOUT	TOTA	LS	
GF	GA	GF	GA	GF	GA	GF	GA	GF	GA	GF	GA
66	75	76	81	79	88	1	2	5	8	227	254
					S	hots by	Period				
1st PE	R	2nd F	PER	3rd P	ER	OVER	RTIME	SHOO	TOUT	TOTA	LS
SF	SA	SF	SA	SF	SA	SF	SA	SF	SA	SF	SA
846	759	827	767	770	791	42	59	5	8	2490	2384
Power Play: 60-344 (17.4%) 18th of 30 in AH					n AHL						
Penal	ty Kill:	310-3	382 (81.29	%) 21st (of 30 in	AHL					

ONIO_11 DECILITE

GAME	DATE	OPP/HOME ATT.	SCORE	RECORD	GAME	DATE	OPP/HOME ATT.	SCORE	RECORD
1	10/8	ABB (10,834)	2-3 SOL	0-0-0-1	41	1/13	@ Sa	5-2 W	18-18-1-4
2	10/10	@ Rfd	4-5 L	0-1-0-1	42	1/15	@ Hou	1-2 L	18-19-1-4
3	10/15	@ Mtb	1-0 W	1-1-0-1	43	1/16	@ Hou	3-2 SOW	19-19-1-4
4	10/16	@ Mtb	3-2 W	2-1-0-1	44	1/18	@ Tex	4-3 OTW	20-19-1-4
5	10/22	MIL (5,247)	2-3 L	2-2-0-1	45	1/21	CHI (10,261)	1-4 L	20-20-1-4
6	10/23	@ Rch	4-1 W	3-2-0-1	46	1/22	CHI (7,861)	3-5 L	20-21-1-4
7	10/24	@ Tor	6-3 W	4-2-0-1	47	1/26	@ Rch	2-3 SOL	20-21-1-5
8	10/29	OKC (4,571)	4-5 SOL	4-2-0-2	48	1/28	RFD (8,851)	5-2 W	21-21-1-5
9	10/30	MTB (2,909)	4-2 W	5-2-0-2	49	1/29	@ Peo	3-2 W	22-21-1-5
10	11/5	MTB (6,397)	5-6 L	5-3-0-2	50	2/4	HAM (6,580)	1-2 L	22-22-1-5
11	11/6	CHI (6,414)	4-2 W	6-3-0-2	51	2/5	MIL (10,423)	2-6 L	22-23-1-5
12	11/7	@ Le	4-3 SOW	7-3-0-2	52	2/9	@ Chi	7-5 W	23-23-1-5
13	11/10	MIL (6,141)	0-1 SOL	7-3-0-3	53	2/12	@ Le	1-2 SOL	23-23-1-6
14	11/13	@ Ham	1-2 L	7-4-0-3	54	2/13	@ Rch	1-3 L	23-24-1-6
15	11/14	@ Ham	2-1 W	8-4-0-3	55	2/16	HAM (7,429)	5-3 W	24-24-1-6
16	11/17	@ Le	0-3 L	8-5-0-3	56	2/18	TEX (8,509)	2-3 SOL	24-24-1-7
17	11/19	HOU (7,591)	0-5 L	8-6-0-3	57	2/19	@ Tor	3-4 SOL	24-24-1-8
18	11/20	LE (5,394)	1-3 L	8-7-0-3	58	2/20	PEO (6,400)	4-2 W	25-24-1-8
19	11/24	@ Tor	1-3 L	8-8-0-3	59	2/25	LE (8,398)	5-3 W	26-24-1-8
20	11/26	RFD (7,018)	2-3 SOL	8-8-0-4	60	2/26	@ Le	2-3 L	26-25-1-8
21	11/27	@ Chi	10-8 W	9-8-0-4	61	2/27	@ Ham	5-2 W	27-25-1-8
22	11/28	PEO (3,117)	2-3 L	9-9-0-4	62	3/4	RCH (9,055)	5-4 W	28-25-1-8
23	12/3	@ Mil	5-2 W	10-9-0-4	63	3/5	RCH (10,058)	5-2 W	29-25-1-8
24	12/4	SA (8,040)	3-6 L	10-10-0-4	64	3/8	@ Peo	3-0 W	30-25-1-8
25	12/5	SA (4,822)	2-3 OTL	10-10-1-4	65	3/11	@ Okc	5-6 OTL	30-25-2-8
26	12/8	MIL (3,445)	3-2 W	11-10-1-4	66	3/12	@ Okc	5-2 W	31-25-2-8
27	12/10	TEX (7,272)	3-4 L	11-11-1-4	67	3/13	@ Sa	5-4 SOW	32-25-2-8
28	12/11	@ Peo	2-3 L	11-12-1-4	68	3/16	OKC (7,125)	2-1 SOW	33-25-2-8
29	12/12	TEX (3,373)	4-2 W	12-12-1-4	69	3/18	LE (8,530)	2-7 L	33-26-2-8
30	12/15	HOU (4,003)	5-2 W	13-12-1-4	70	3/19	RCH (10,834)	3-1 W	34-26-2-8
31	12/17	PEO (5,931)	2-5 L	13-13-1-4	71	3/20	RFD (8,113)	5-3 W	35-26-2-8
32	12/18	@ Peo	1-2 L	13-14-1-4	72	3/23	TOR (8,905)	1-5 L	35-27-2-8
33	12/22	TOR (8,385)	4-3 W	14-14-1-4	73	3/25	@ Tex	3-5 L	35-28-2-8
34	12/26	LE (8,973)	5-3 W	15-14-1-4	74	3/26	@ Tex	1-5 L	35-29-2-8
35	12/27	@ Chi	3-6 L	15-15-1-4	75	4/1	@ Abb	2-4 L	35-30-2-8
36	12/31	TOR (10,834)	2-1 SOW	16-15-1-4	76	4/2	@ Abb	0-1 L	35-31-2-8
37	1/1	PEO (3,960)	0-2 L	16-16-1-4	77	4/6	@ Mil	2-1 W	36-31-2-8
38	1/5	HAM (6,809)	3-2 W	17-16-1-4	78	4/8	ABB (10,834)	0-6 L	36-32-2-8
39	1/6	@ Mil	1-5 L	17-17-1-4	79	4/9	@ Rfd	2-4 L	36-33-2-8
40	1/8	@ Rfd	0-6 L	17-18-1-4	80	4/10	@ Mil	1-4 L	36-34-2-8

OPENING NIGHT LINEUP

3	Pyett	D	18	Andersson	F
7	B. Smith	D	19	Amadio	D
8	Emmerton	F	22	Owens	F
9	Pare	F	25	Tardif	F
10	J. Johnson	F	27	Tatar	F
12	Raedeke	F	31	MacDonald	G
13	Mursak	F	32	Lashoff	D
14	Minard	F	33	Janik	D
15	I. Filppula	F	35	McCollum	G
17	Coetzee	F	44	Meech	D

1	Pearce	G	14	Minard	F
3	Pyett	D	15	I. Filppula	F
4	Ehrhardt	D	18	Andersson	F
6	Nyquist	F	19	Amadio	D
7	B. Smith	D	20	Straub	F
8	Emmerton	F	25	Tardif	F
9	Pare	F	27	Tatar	F
10	J. Johnson	F	28	Kolosov	D
11	Keefe	F	32	Lashoff	D
12	Raedeke	F	35	McCollum	G

2009-10 SEASON

Regular Season - 7th of 7 in North Division, 14th of 14 in Western Conference, 26th of 29 in AHL

Overall: 34-39-3-4, 75 points Home: 19-19-1-1, 40 points Road: 15-20-2-3, 35 points

Playoffs - Did Not Qualify

General Manager – Bob McNamara Head Coach – Curt Fraser Assistant Coach – Jim Paek Medical Therapist – Rob Snitzer Equipment Manager – Brad Thompson



REGULAR SEASON

Player	GP	G	Α	PTS	+/-	PIM	PP	SH	GW	FG	ОТ	UG	SHT	PCT
Williams, Jeremy	77	32	31	63	-15	55	14	1	2	7	0	2	210	15.2%
Rissmiller, Patrick	63	20	25	45	2	18	9	1	4	3	0	1	121	16.5%
Mursak, Jan	79	24	18	42	12	46	4	0	2	6	0	2	139	17.3%
Ritola, Mattias	73	19	23	42	-3	50	6	1	2	2	0	2	178	10.7%
Pare, Francis	77	16	23	39	19	20	3	1	3	3	0	2	150	10.7%
Emmerton, Cory	76	12	25	37	0	22	1	0	0	2	0	3	114	10.5%
Janik, Doug	66	6	31	37	4	84	0	0	1	0	1	0	116	5.2%
Tardif, Jamie	77	16	17	33	-9	90	6	1	2	2	0	2	162	9.9%
Newbury, Kris	52	11	22	33	-13	144	3	0	3	1	0	0	96	11.5%
Kindl, Jakub	73	3	30	33	-4	59	1	0	0	0	0	0	142	2.1%
Tatar, Tomas	58	16	16	32	8	12	3	0	3	2	0	1	98	16.3%
Pyett, Logan	80	9	21	30	7	41	2	2	0	0	0	1	125	7.2%
Vigilante, John	79	11	14	25	3	31	0	0	2	1	0	0	108	10.2%
Abdelkader, Justin	33	11	13	24	6	86	1	1	3	1	0	0	69	15.9%
Delmore, Andy	54	5	15	20	4	32	0	0	0	0	0	0	125	4.0%
McGrath, Evan	57	8	11	19	-18	25	1	0	2	1	0	0	84	9.5%
Nylander, Michael	24	2	16	18	-8	14	0	0	0	1	0	0	28	7.1%
May, Brad	17	5	5	10	-1	40	1	0	0	1	0	1	34	14.7%
Lemieux, Francis	21	2	8	10	-4	20	0	0	0	0	0	0	35	5.7%
Kolosov, Sergei	66	2	6	8	-7	29	0	0	0	0	0	0	57	3.5%
Armstrong, Riley	17	3	2	5	0	14	0	0	0	1	0	0	31	9.7%
Axelsson, Dick	17	2	3	5	1	6	1	0	0	0	0	1	21	9.5%
Owens, Jordan	17	1	4 5	5	-1 -9	22 38	0	0	0	0	0	0	28	3.6%
Ehrhardt, Travis	42			5	-9 -4		-		-	0	0	0	37	0.0%
Walsh, Mike	18 6	2	0	2	-4 5	5	0	0	0	0	0	0	12	16.7% 0.0%
Lashoff, Brian	58	0	2	2	-11	170	0	0	0	0	0	0	37	0.0%
Crosty, Paul Daavettila, Trent	2	1	0	1	-11	0	0	0	0	0	0	0	3/	33.3%
Tollefsen, Ole-Kristian	16	1	0	1	-1	44	0	0	1	0	0	0	15	6.7%
Wong, Brandon	3	0	1	1	-1	0	0	0	0	0	0	0	4	0.0%
Galvin, Tom	4	0	i	i	-4	2	0	0	0	0	0	0	4	0.0%
Stokes, Ryan	7	0	1	1	-1	11	0	0	0	0	0	0	7	0.0%
McCollum, Tom	32	0	1	1	0	4	0	0	0	0	0	0	0	0.0%
Coetzee, Willie	2	0	0	0	0	0	0	0	0	0	0	0	4	0.0%
Ferraro, Landon	2	0	0	0	0	0	0	0	0	0	0	0	2	0.0%
Kroll, Johann	2	0	0	0	0	2	0	0	0	0	0	0	0	0.0%
Lilja, Andreas	4	0	0	0	-2	6	0	0	0	0	0	Ö	1	0.0%
Pearce, Jordan	5	0	0	0	0	0	0	0	0	0	0	0	0	0.0%
Rohlfs, David	5	0	0	0	-4	2	0	0	0	0	0	0	5	0.0%
Piche, Sebastien	9	0	0	0	-1	4	0	0	0	0	0	0	14	0.0%
Larsson, Daniel	53	0	0	0	0	14	0	0	0	0	0	0	0	0.0%
Bench	80	4		4	J	8	J	J	J	J		J	J	0.0 /0
Griffins Totals	80	244	392	632		1272	56	8	30	34	1	18	2423	10.1%
Opponent Totals	80	265				1229	68	4	42	46	3		2379	11.1%
											_			, 0

Goalie	GP	MIN	GAA	W	L	SOL	EN	SO	GA	SAVES	SPCT
Larsson, Daniel	53	2839:47	2.85	23	24	2	5	1	135	1260	0.903
McCollum, Tom	32	1741:24	3.48	10	16	2	4	0	101	749	0.881
Pearce, Jordan	5	235:43	3.82	1	2	0	1	0	15	105	0.875
Griffins Totals	80	4847:50	3.28	34	42	4	10	1	265	2114	0.889
Opponent Totals	80	4847:50	3.02	46	30	4	13	5	244	2179	0.899



2009-10 SEASON

REGULAR SEASON

Scoring by Period

1st PE	ER	2nd F	PER	3rd PER		OVER	OVERTIME SHO			TOTA	LS
GF	GA	GF	GA	GF	GA	GF	GA	GF	GA	GF	GA
67	85	77	102	95	71	1	3	4	4	244	265
	Shots by Perio										
1st PE	ER	2nd F	PER	3rd P	ER	OVER	RTIME	SHOO	TOUT	TOTA	LS
SF	SA	SF	SA	SF	SA	SF	SA	SF	SA	SF	SA
804	777	826	838	764	736	25	24	4	4	2423	2379
Powe	r Play:	56-32	28 (17.1%)	17th	of 29 in	AHL					
Penal	ty Kill:	274-3	342 (80.1%)	26th	of 29 in	AHL					

2009-10 RESULTS

			20	WY-1U	KESU	JL 15			
GAME	DATE	OPP/HOME ATT.	SCORE	RECORD	GAME	DATE	OPP/HOME ATT.	SCORE	RECORD
1	10/3	@ Peo	3-1 W	1-0-0-0	41	1/15	PEO (9,969)	2-3 L	20-20-0-1
2	10/10	@ Tor	2-3 L	1-1-0-0	42	1/16	HAM (6,859)	3-1 W	21-20-0-1
3	10/15	@ Tex	0-2 L	1-2-0-0	43	1/17	RFD (4,164)	3-4 L	21-21-0-1
4	10/17	@ Sa	4-7 L	1-3-0-0	44	1/22	TOR (9,819)	1-4 L	21-22-0-1
5	10/18	@ Sa	2-7 L	1-4-0-0	45	1/23	@ Rfd	2-5 L	21-23-0-1
6	10/23	ABB (10,834)	5-3 W	2-4-0-0	46	1/24	@ Chi	1-5 L	21-24-0-1
7	10/24	TOR (5,377)	4-3 SOW	3-4-0-0	47	1/29	CHI (8,772)	0-3 L	21-25-0-1
8	10/25	ABB (6,000)	6-1 W	4-4-0-0	48	1/30	RFD (7,121)	2-3 L	21-26-0-1
9	10/29	HOU (2,177)	2-0 W	5-4-0-0	49	2/3	@ Rfd	3-5 L	21-27-0-1
10	10/30	HOU (4,473)	3-1 W	6-4-0-0	50	2/5	TOR (6,771)	6-3 W	22-27-0-1
11	11/6	CHI (7,353)	5-4 W	7-4-0-0	51	2/6	HOU (7,034)	2-3 L	22-28-0-1
12	11/8	@ Le	8-6 W	8-4-0-0	52	2/9	@ Tex	2-1 W	23-28-0-1
13	11/11	LE (7,421)	2-1 SOW	9-4-0-0	53	2/12	@ Hou	7-2 W	24-28-0-1
14	11/13	MIL (6,934)	3-2 OTW	10-4-0-0	54	2/13	@ Hou	0-1 OTL	24-28-1-1
15	11/14	RCH (6,462)	1-3 L	10-5-0-0	55	2/15	@ Rfd	1-2 OTL	24-28-2-1
16	11/20	TEX (7,087)	4-1 W	11-5-0-0	56	2/19	HAM (8,493)	3-4 L	24-29-2-1
17	11/21	@ Tor	6-3 W	12-5-0-0	57	2/20	PEO (9,946)	3-5 L	24-30-2-1
18	11/25	@ Chi	2-3 L	12-6-0-0	58	2/21	TEX (5,687)	5-4 W	25-30-2-1
19	11/27	RFD (8,985)	3-4 L	12-7-0-0	59	2/24	SA (3,935)	2-3 L	25-31-2-1
20	11/28	@ Peo	2-1 W	13-7-0-0	60	2/26	@ Rch	3-5 L	25-32-2-1
21	12/1	@ Le	2-6 L	13-8-0-0	61	2/27	@ Le	3-5 L	25-33-2-1
22	12/4	RFD (6,645)	1-2 L	13-9-0-0	62	2/28	@ Le	5-6 SOL	25-33-2-2
23	12/5	PEO (6,583)	4-1 W	14-9-0-0	63	3/4	@ Peo	3-4 L	25-34-2-2
24	12/9	SA (3,412)	4-2 W	15-9-0-0	64	3/5	MTB (9,561)	4-1 W	26-34-2-2
25	12/11	LE (5,856)	4-3 SOW	16-9-0-0	65	3/6	MTB (10,834)	1-2 OTL	26-34-3-2
26	12/12	MIL (5,639)	1-3 L	16-10-0-0	66	3/12	@ Ham	3-2 W	27-34-3-2
27	12/13	@ Tor	7-2 W	17-10-0-0	67	3/13	@ Ham	3-4 SOL	27-34-3-3
28	12/15	@ Peo	3-4 SOL	17-10-0-1	68	3/14	@ Rch	3-2 W	28-34-3-3
29	12/18	@ Sa	2-4 L	17-11-0-1	69	3/19	@ Mtb	4-3 W	29-34-3-3
30	12/19	@ Tex	4-2 W	18-11-0-1	70	3/21	@ Mtb	0-4 L	29-35-3-3
31	12/20	@ Hou	3-5 L	18-12-0-1	71	3/25	@ Mil	3-2 W	30-35-3-3
32	12/26	CHI (6,698)	4-7 L	18-13-0-1	72	3/26	MIL (10,444)	6-3 W	31-35-3-3
33	12/27	PEO (8,519)	1-5 L	18-14-0-1	73	3/27	TEX (10,503)	4-5 SOL	31-35-3-4
34	12/28	@ Mil	2-5 L	18-15-0-1	74	3/31	RCH (3,801)	0-3 L	31-36-3-4
35	12/31	HAM (7,865)	3-7 L	18-16-0-1	75	4/2	@ Abb	3-4 L	31-37-3-4
36	1/2	@ Rfd	5-4 SOW	19-16-0-1	76	4/3	@ Abb	1-2 L	31-38-3-4
37	1/3	LE (2,880)	2-7 L	19-17-0-1	77	4/7	RCH (5,275)	6-3 W	32-38-3-4
38	1/6	SA (3,605)	2-3 L	19-18-0-1	78	4/9	LE (10,834)	6-1 W	33-38-3-4
39	1/8	@ Rch	6-3 W	20-18-0-1	79	4/10	@ Chi	4-6 L	33-39-3-4
40	1/9	@ Ham	2-5 L	20-19-0-1	80	4/11	@ Mil	2-1 W	34-39-3-4

OPENING NIGHT LINEUP

3	Pyett	D	18	Ritola	F
4	Ehrhardt	D	20	Jeremy Willian	ns F
5	Kindl	D	21	Lemieux	F
8	Emmerton	F	22	Delmore	D
9	McGrath	F	23	Crosty	F
10	Vigilante	F	25	Tardif	F
11	Newbury	F	28	Kolosov	D
12	Axelsson	F	33	Janik	D
13	Mursak	F	35	McCollum	G
17	Pare	F	36	Pearce	G

3	Pyett	D	18	Ritola	F
4	Ehrhardt	D	20	Jeremy Williams	F
5	Kindl	D	21	Wong	F
7	Owens	F	22	Ferraro	F
8	Emmerton	F	23	Crosty	D
9	Coetzee	F	25	Tardif	F
10	Vigilante	F	28	Kolosov	D
12	R. Armstrong	F	31	Larsson	G
13	Mursak	F	32	Lashoff	D
17	Pare	F	35	McCollum	G



2008-09 SEASON

Regular Season - 3rd of 7 in North Division, 4th of 15 in Western Conference, 8th of 29 in AHL

Overall: 43-25-6-6, 98 points Home: 25-8-3-4, 57 points Road: 18-17-3-2, 41 points

Playoffs - Lost in North Division Finals

North Division Semifinals – Defeated #2 Hamilton, 4-2 North Division Finals – Lost to #1 Manitoba, 0-4

General Manager – Bob McNamara Head Coach – Curt Fraser Assistant Coach – Jim Paek Medical Therapist – Rob Snitzer Equipment Manager – Brad Thompson



REGULAR SEASON

REGULAR SEASON		_												
<u>Player</u>	GP	G	Α.	PTS	+/-	PIM	PP	SH	GW	FG	OT	UG	SHT	PCT
Haydar, Darren	79	31	49	80	-22	26	16	1	5	9	0	1	197	15.7%
Abdelkader, Justin	76	24	28	52	-2	102	10	1	2	4	1	0	195	12.3%
Pare, Francis	63	24	24	48	23	14	3	0	3	2	0	2	140	17.1%
McGrath, Evan	68	17	30	47	12	24	5	1	3	2	0	1	112	15.2%
Leino, Ville	57	15	31	46	2	18	6	1	4	2	0	0	125	12.0%
Stafford, Garrett	70	11	34	45	3	50	7	0	0	3	0	1	130	8.5%
Ritola, Mattias	66	15	27	42	-13	32	5	1	3	2	0	2	165	9.1%
Helm, Darren	55	13	24	37	-10	24	4	3	3	3	0	4	156	8.3%
Emmerton, Cory	69	10	25	35	-9	18	2	0	2	0	0	0	152	6.6%
Kindl, Jakub	78	6	27	33	-14	76	3	0	2	4	0	0	116	5.2%
Oulahen, Ryan	73	19	12	31	7	31	3	1	1	4	0	1	137	13.9%
Lemieux, Francis	58	13	16	29	12	48	2	0	3	1	0	0	109	11.9%
Gagnon, Aaron	61	8	11	19	6	28	0	2	2	1	0	0	87	9.2%
Tardif, Jamie	55	9	9	18	-1	43	0	0	0	2	0	1	124	7.3%
Wilson, Landon	15	8	7	15	2	37	7	0	0	3	0	0	41	19.5%
Ericsson, Jonathan	40	2	13	15	12	48	2	0	0	0	0	0	78	2.6%
Galvin, Tom	71	2	13	15	2	40	0	0	0	1	0	0	50	4.0%
Pyett, Logan	61	3	11	14	-1	12	0	0	1	1	0	0	71	4.2%
McCarty, Darren	19	5	6	11	0	21	0	0	1	2	0	1	29	17.2%
Kolosov, Sergei	70	4	7	11	-4	36	1	0	0	1	0	0	55	7.3%
Mursak, Jan	51	2	7	9	0	25	0	0	0	0	0	0	77	2.6%
Downey, Aaron	65	2	7	9	-8	126	0	0	0	1	0	0	46	4.3%
Jozsa, Jason	50	1	6	7	9	30	0	0	1	0	1	0	39	2.6%
Lashoff, Brian	6	1	4	5	1	0	1	0	0	0	0	0	10	10.0%
Walsh, Mike	15	3	1	4	-1	10	0	0	1	0	0	0	11	27.3%
Atherton, P.J.	16	1	2	3	-1	12	0	0	0	0	0	0	16	6.3%
Andersson, Joakim	1	0	1	1	0	2	0	0	0	0	0	0	2	0.0%
Chelios, Chris	2	0	1	1	0	2	0	0	0	0	0	0	4	0.0%
Peterson, Brett	18	0	1	1	0	4	0	0	0	0	0	0	20	0.0%
Pearce, Jordan	1	0	0	0	0	0	0	0	0	0	0	0	0	0.0%
Torquato, Zack	1	0	0	0	0	0	0	0	0	0	0	0	0	0.0%
Raedeke, Brent	2	0	0	0	-1	0	0	0	0	0	0	0	3	0.0%
Charleston, Dan	3	0	0	0	0	4	0	0	0	0	0	0	3	0.0%
Gelech, Randall	5	0	0	0	-1	2	0	0	0	0	0	0	6	0.0%
Larsson, Daniel	40	0	0	0	0	0	0	0	0	0	0	0	0	0.0%
Howard, Jimmy	45	0	0	0	0	6	0	0	0	0	0	0	0	0.0%
Bench	80	6		6		12								
Griffins Totals	80	255	434	683		963	77	11	37	48	2	14	2512	10.2%
Opponent Totals	80	226				1031	51	12	31	32	6		2438	9.3%

Goalie	GP	MIN	GAA	W	L	SOL	EN	SO	GA	SAVES	SPCT
Howard, Jimmy	45	2644:25	2.54	21	18	4	1	4	112	1215	0.916
Larsson, Daniel	40	2152:20	2.76	22	12	2	3	5	99	964	0.907
Pearce, Jordan	1	58:44	5.11	0	1	0	0	0	5	33	0.868
Griffins Totals	80	4877:20	2.78	43	31	6	4	9	226	2212	0.907
Opponent Totals	80	4877:20	3.14	37	37	6	8	1	255	2257	0.898



2008-09 SEASON

		SE	

Scoring	

1st PE	R	2nd P	ER	3rd Pl	ER	OVER	RTIME	SHOO	TOUT	TOTAL	LS
GF	GA	GF	GA	GF	GA	GF	GA	GF	GA	GF	GA
75	62	93	78	79	74	2	6	6	6	255	226
	Shots by Period										
1st PE	R	2nd P	ER	3rd Pl	ER	OVER	RTIME	SHOO	TOUT	TOTAL	LS
SF	SA	SF	SA	SF	SA	SF	SA	SF	SA	SF	SA
816	774	855	884	797	731	38	43	6	6	2512	2438
Powe	r Play:	77-39	1 (19.7%)	4th o	f 29 in <i>A</i>	AHL					
Penal ⁻	ty Kill:	306-3	57 (85.7%)	3rd o	f 29 in <i>A</i>	λHL					

PLAYOFFS

Player	GP	G	Α	PTS	+/-	PIM	PP	SH	GW	FG	ОТ	UG	SHT	PCT
Leino, Ville	10	3	10	13	0	10	2	0	0	0	0	0	24	12.5%
Haydar, Darren	10	4	7	11	5	4	2	0	1	0	0	0	27	14.8%
Abdelkader, Justin	10	6	2	8	2	23	1	0	2	0	0	1	42	14.3%
Lashoff, Brian	8	1	4	5	0	2	1	0	0	0	0	0	8	12.5%
Jozsa, Jason	10	0	5	5	3	7	0	0	0	0	0	0	8	0.0%
Stafford, Garrett	10	0	5	5	-1	4	0	0	0	0	0	0	14	0.0%
McCarty, Darren	10	3	1	4	-6	8	1	0	0	1	0	0	17	17.6%
Pare, Francis	10	2	2	4	1	2	0	0	0	1	0	0	14	14.3%
Kindl, Jakub	10	2	1	3	-2	2	0	1	1	1	0	0	29	6.9%
Andersson, Joakim	10	1	2	3	-4	4	0	0	0	0	0	0	15	6.7%
Gagnon, Aaron	10	1	2	3	2	2	0	0	0	1	0	0	12	8.3%
Galvin, Tom	10	1	2	3	-3	8	1	0	0	1	0	0	6	16.7%
Tardif, Jamie	10	2	0	2	2	8	0	0	0	0	0	0	23	8.7%
Ritola, Mattias	8	0	2	2	-3	0	0	0	0	0	0	0	9	0.0%
Emmerton, Cory	9	1	0	1	2	2	0	0	0	0	0	0	11	9.1%
Peterson, Brett	1	0	1	1	1	0	0	0	0	0	0	0	1	0.0%
Mursak, Jan	6	0	1	1	2	0	0	0	0	0	0	0	11	0.0%
Lemieux, Francis	7	0	1	1	-2	8	0	0	0	0	0	0	8	0.0%
Downey, Aaron	10	0	1	1	0	44	0	0	0	0	0	0	4	0.0%
Pyett, Logan	1	0	0	0	0	0	0	0	0	0	0	0	1	0.0%
Howard, Jimmy	10	0	0	0	0	0	0	0	0	0	0	0	0	0.0%
Kolosov, Sergei	10	0	0	0	4	9	0	0	0	0	0	0	5	0.0%
Bench	10	0		0		0								
Griffins Totals	10	27	49	76		147	8	1	4	5	0	1	289	9.3%
Opponent Totals	10	25	37	62		150	7	2	6	5	1	3	241	10.4%

PLAYOFFS

Goalie	GP	MIN	GAA	W	L	EN	SO	GA	SAVES	SPCT
Howard, Jimmy	10	598:26	2.41	4	6	1	0	24	216	0.900
Griffins Totals	10	602:42	2.49	4	6	1	0	25	216	0.896
Opponent Totals	10	602:42	2.69	6	4	2	0	27	262	0.907

PLAYOFFS

Scoring by Period 2nd PER 3rd PER GF GA 1st PER **OVERTIME TOTALS** GF GA GF GΑ GF GF GΑ GF GΑ 25 6 6 12 9 1 27 0

Shots by Period

1st P	ER	2nd	PER	3rd P	ER	OVE	RTIME	TOTALS	
SF	SA	SF	SA	SF	SA	SF	SA	SF SA	
89	78	92	97	107	65	1	1	289 241	

 Power Play:
 8-45 (17.8%)
 T6th of 16 in AHL

 Penalty Kill:
 36-43 (83.7%)
 7th of 16 in AHL



2008-09 RESULTS

GAME	DATE	OPP/HOME ATT.	SCORE	RECORD	GAME	DATE	OPP/HOME ATT.	SCORE	RECORD
1	10/11	@ Le	3-4 OTL	0-0-1-0	41	1/16	MTB (8,589)	4-6 L	24-9-5-3
2	10/18	@ Le	4-3 SOW	1-0 1-0	42	1/17	@ Rfd	3-2 W	25-9-5-3
3	10/19	@ Tor	7-3 W	2-0-1-0	43	1/19	@ Rfd	1-2 OTL	25-9-6-3
4	10/25	HAM (10,834)	6-4 W	3-0-1-0	44	1/21	TOR (5,884)	3-2 OTW	26-9-6-3
5	10/26	NOR (3,270)	6-3 W	4-0-1-0	45	1/23	QC (7,694)	2-1 SOW	27-9-6-3
6	10/29	SYR (2,854)	1-2 SOL	4-0-1-1	46	1/24	QC (9,370)	1-0 SOW	28-9-6-3
7	10/31	@ Mil	2-3 OTL	4-0-2-1	47	1/30	RCH (7,745)	2-3 SOL	28-9-6-4
8	11/1	MIL (5,144)	4-5 L	4-1-2-1	48	1/31	RCH (8,306)	8-4 W	29-9-6-4
9	11/7	LE (6,794)	5-1 W	5-1-2-1	49	2/4	@ Qc	3-2 W	30-9-6-4
10	11/8	@ Peo	3-5 L	5-2-2-1	50	2/6	CHI (7,718)	6-3 W	31-9-6-4
11	11/11	HOU (7,352)	1-0 W	6-2-2-1	51	2/7	LE (6,096)	1-4 L	31-10-6-4
12	11/14	HFD (7,179)	3-2 W	7-2-2-1	52	2/8	@ Tor	5-10 L	31-11-6-4
13	11/15	@ Qc	3-1 W	8-2-2-1	53	2/10	@ Mil	3-4 L	31-12-6-4
14	11/16	@ Mil	4-5 L	8-3-2-1	54	2/13	@ Syr	1-2 SOL	31-12-6-5
15	11/18	@ Mil	2-3 L	8-4-2-1	55	2/14	@ Tor	4-5 L	31-13-6-5
16	11/21	WBS (7,430)	2-3 SOL	8-4-2-2	56	2/18	@ Rch	2-1 SOW	32-13-6-5
17	11/22	@ Chi	3-6 L	8-5-2-2	57	2/20	MTB (10,834)	5-1 W	33-13-6-5
18	11/23	@ low	5-4 OTW		58	2/21	LE (9,970)	2-4 L	33-14-6-5
19	11/26	MCH (3,129)	2-3 SOL	9-5-2-3	59	2/22	SA (5,517)	5-4 W	34-14-6-5
20	11/28	CHI (7,361)	3-2 W	10-5-2-3	60	2/27	@ Syr	5-6 L	34-15-6-5
21	11/29	RCH (5,392)	3-1 W	11-5-2-3	61	2/28	@ Le	2-3 SOL	34-15-6-6
22	11/30	@ Chi	1-0 W	12-5-2-3	62	3/1	@ Tor	5-4 W	35-15-6-6
23	12/5	TOR (9,117)	2-3 OTL	12-5-3-3	63	3/4	RFD (7,178)	3-1 W	36-15-6-6
24	12/6	HAM (9,628)	2-5 L	12-6-3-3	64	3/5	@ Hou	1-2 L	36-16-6-6
25	12/12	@ Mtb	6-5 W	13-6-3-3	65	3/7	@ Sa	5-1 W	37-16-6-6
26	12/13	@ Mtb	2-4 L	13-7-3-3	66	3/13	PEO (8,759)	4-1 W	38-16-6-6
27	12/17	SYR (2,914)	5-1 W	14-7-3-3	67	3/14	PEO (9,177)	1-3 L	38-17-6-6
28	12/19	MIL (6,658)	6-3 W	15-7-3-3	68	3/15	MIL (10,834)	1-2 L	38-18-6-6
29	12/20	MIL (5,982)	2-0 W	16-7-3-3	69	3/20	TOR (10,834)	2-1 SOW	39-18-6-6
30	12/21	@ Rch	6-0 W	17-7-3-3	70	3/21	TOR (10,834)	3-2 W	40-18-6-6
31	12/26	PEO (6,497)	3-4 OTL	17-7-4-3	71	3/22	@ Le	3-2 W	41-18-6-6
32	12/27	LE (5,881)	2-0 W	18-7-4-3	72	3/25	@ Wbs	3-5 L	41-19-6-6
33	12/30	@ Peo	3-1 W	19-7-4-3	73	3/27	@ Nor	2-1 W	42-19-6-6
34	12/31	IOW (8,084)	6-0 W	20-7-4-3	74	3/28	@ Phi	4-7 L	42-20-6-6
35	1/2	@ Hfd	1-3 L	20-8-4-3	75	3/29	@ Phi	1-4 L	42-21-6-6
36	1/3	@ Mch	2-1 W	21-8-4-3	76	4/3	@ Ham	3-6 L	42-22-6-6
37	1/7	RFD (6,101)	6-5 SOW	22-8-4-3	77	4/4	@ Ham	2-4 L	42-23-6-6
38	1/9	PHI (7,331)	3-4 OTL	22-8-5-3	78	4/5	@ Rch	3-0 W	43-23-6-6
39	1/10	PHI (6,740)	4-0 W	23-8-5-3	79	4/10	HAM (10,834)	2-3 L	43-24-6-6
40	1/14	@ Ham	3-1 W	24-8-5-3	80	4/11	@ Peo	2-5 L	43-25-6-6

North Division Semifinals - #3 Grand Rapids defeated #2 Hamilton, 4-2

NOLLI	DIVISION Semin	<u>illiais - #3 Graffu Napius uefe</u>	ateu #Z nammton, 4-Z	
P1	4/17	@ Ham	4-3 W	1-0
P2	4/18	@ Ham	3-1 W	2-0
P3	4/20	HAM (3,468)	4-5 L	2-1
P4	4/22	HAM (3,990)	3-4 OTL	2-2
P5	4/24	HAM (5,110)	4-1 W	3-2
P6	4/26	@ Ham	4-1 \N/	4-2

North Division Finals - #3 Grand Rapids lost to #1 Manitoba, 0-4

P7	5/1	@ Mtb	1-2 L	0-1
P8	5/2	@ Mtb	1-2 L	0-2
P9	5/4	MTB (2,541)	1-3 L	0-3
P10	5/6	MTB (2.019)	2-3 L	0-4

OPENING NIGHT LINEUP

2	Atherton	D	16	Oulahen	F
3	Pyett	D	18	Ritola	F
4	Ericsson	D	19	Abdelkader	F
5	Kindl	D	20	Haydar	F
7	Stafford	D	23	Tardif	F
8	Emmerton	F	26	L. Wilson	F
9	McGrath	F	28	Kolosov	D
11	Leino	F	30	Reichmuth	G
13	Mursak	F	31	Larsson	G
15	Helm	F	44	Downey	F

_	121 11	_			_
5	Kindl	D	20	Haydar	F
6	Brett Peterson	D	21	Lemieux	F
7	Stafford	D	23	Tardif	F
8	Emmerton	F	25	McCarty	F
10	Jozsa	D	26	Andersson	F
11	Leino	F	27	A. Gagnon	F
12	Galvin	D	28	Kolosov	D
13	Mursak	F	31	Larsson	G
17	Pare	F	33	Howard	G
19	Abdelkader	F	44	Downey	F



2007-08 SEASON

Regular Season - 5th of 7 in North Division, 13th of 15 in Western Conference,

25th of 29 in AHL

Overall: 31-41-2-6, 70 points Home: 18-18-1-3, 40 points Road: 13-23-1-3, 30 points

Playoffs - Did Not Qualify

General Manager - Bob McNamara Head Coach - Mike Stothers Assistant Coach - Jim Paek Medical Therapist - Rob Snitzer Equipment Manager - Brad Thompson



REGULAR SEASON Player	GP	G	Α	PTS	+/-	PIM	PP	SH	GW	FG	ОТ	UG	SHT	PCT
Corazzini, Carl	80) 24	36	60	-19	14	12	1	5	6	1	2	274	8.8%
Cullen, Mark	59	16	31	47	-10	61	8	2	1	2	0	2	158	10.1%
Stafford, Garrett	69) 11	33	44	-4	36	7	1	0	2	0	0	141	7.8%
Hartigan, Mark	48		19	42	-6	76	8	1	4	6	0	2	160	14.4%
McGrath, Evan	78		17	35	-7	26	6	0	2	Õ	1	2	153	11.8%
Tardif, Jamie	80		17	34	-6	90	4	0	1	2	0	2	246	6.9%
Ericsson, Jonathan	69		24	34	4	83	6	Õ	Ö	5	Õ	2	124	8.1%
Helm, Darren	67		15	31	-13	30	2	2	3	3	0	3	181	8.8%
Oulahen, Ryan	75		16	30	-11	47	4	1	3	1	ő	2	165	8.5%
Ritola, Mattias	72		15	22	10	62	0	0	2	1	0	1	117	6.0%
Quincey, Kyle	66		15	20	-6	149	2	Ö	1	Ó	0	i	144	3.5%
Kindl, Jakub	75		14	17	-34	82	2	0	0	0	0	1	80	3.8%
	75		16	17	10	46	0	1	0	0	0	0	49	2.0%
Galvin, Tom	42		8	16	-9	33	3	0	2	1	0	1	101	7.9%
Engelhardt, Brett							1		1					6.4%
Gelech, Randall	70		8	15	-9	37		0		2	0	0	109	
Insana, Jon	65		13	13	-6	39	0	0	0	0	0	0	57	0.0%
Lemieux, Francis	26		5	11	0	28	0	0	1	2	0	1	45	13.3%
McCarty, Darren	13		5	10	-1	21	1	0	1	0	0	0	29	17.2%
Redenbach, Tyler	28		7	10	-4	10	1	0	0	0	0	0	48	6.3%
Ryno, Johan	12		4	7	3	8	1	0	0	0	0	0	20	15.0%
Jozsa, Jason	23		5	6	-8	12	1	0	0	0	0	0	34	2.9%
O'Leary, Mark	16		1	4	-3	29	0	0	0	0	0	0	21	14.3%
Meech, Derek	6		1	2	-7	0	1	0	0	0	0	0	11	9.1%
Ference, Brad	32		1	2	-5	78	0	0	0	0	0	1	32	3.1%
Kinley, Cleve	10		2	2	-2	2	0	0	0	0	0	0	9	0.0%
Fojtik, Josef	13	0	2	2	-4	12	0	0	0	0	0	0	20	0.0%
Howard, Jimmy	54		2	2	0	28	0	0	0	0	0	0	0	0.0%
Walsh, Mike	9) 1	0	1	-5	2	0	0	0	0	0	0	7	14.3%
Torquato, Zack	11	1	0	1	0	8	0	0	0	0	0	0	11	9.1%
Keefe, Adam	32	2 1	0	1	-5	124	0	0	0	0	0	0	17	5.9%
Karlander, Kory	2	2 0	1	1	1	2	0	0	0	0	0	0	4	0.0%
Hay, Darrell	4	1 0	1	1	-3	2	0	0	0	0	0	0	4	0.0%
Emmerton, Cory	7	7 0	1	1	0	0	0	0	0	0	0	0	11	0.0%
Turple, Dan	1	0	0	0	0	0	0	0	0	0	0	0	0	0.0%
Moyer, Russ	2	2 0	0	0	-2	0	0	0	0	0	0	0	0	0.0%
Mueller, Chris	2	2 0	0	0	2	0	0	0	0	0	0	0	3	0.0%
Novotney, Landon	2		0	0	0	0	0	0	0	0	0	Ō	2	0.0%
Rudkowsky, Cody	2		0	0	0	0	0	0	0	0	0	0	0	0.0%
Grigorenko, Igor	5		0	0	-1	4	0	0	0	0	0	0	8	0.0%
Clark, Neil	14		0	Ö	-3	14	0	0	0	0	Ö	Õ	7	0.0%
Berkhoel, Adam	31		Õ	ő	0	2	Õ	Õ	Õ	0	ő	Õ	Ó	0.0%
Bench	80		·	4	Ü	16	·	·	Ū	·	·	Ŭ	·	0.0 /0
Griffins Totals	80		335	545		1313	70	9	27	33	2	23	2606	8.1%
Opponent Totals	80		409	654		1370	74	10	43	47	2	13	2338	10.5%
REGULAR SEASON								_			_			
Goalie	GP	<u>MII</u>		GAA	W	L_	SOI		EN	SO	G		SAVES	SPC
Howard, Jimmy	54	3097:1		2.83	21	28	2		4	2	14		1421	0.907
Berkhoel, Adam	31	1697:0		2.93	10	14	4		3	1	8		657	0.888
Turple, Dan	1	20:0	0	3.00	0	0	(0	0		1	6	0.857
Rudkowsky, Cody	2	14:1	7	8.40	0	1	()	0	0		2	9	0.818
Griffins Totals	80	4860:1	8	3.02	31	43	6	5	7	3	24	5	2093	0.895
Oppopent Totals	90	1060-1	0	2 50	40	27	-	1	Λ	6	21	Λ	2206	0.010

27

210

2396

0.919

49

80

Opponent Totals

4860:18

2.59



2007-08 SEASON

REGULAR SEASON

REGU	ILAR SEA	SON			S	orina k	y Period				
1st P	ER	2nd	PER	3rd F	3rd PER		RTIME	SHO	TUOTC	TOTALS	
GF	GA	GF	GA	GF	GA	GF	GA	GF	GA	GF	GA
68	80	71	73	65	84	2	2	4	6	210	245
1st PER 2nd PER		Shots by Per 3rd PER OVERTIM				SHOC	тоит	тот	ALS		
SF	SA	SF	SA	SF	SA	SF	SA	SF	SA	SF	SA

SF SF SA SF SF SA SA SA SF SF SA 886 739 885 837 796 726 35 30 2606 2338 Power Play: 70-427 (16.4%) 18th of 29 in AHL Penalty Kill: 350-424 (82.5%) 18th of 29 in AHL

			20	107-08	RESL	ILTS			
GAME	DATE	OPP/HOME ATT.	SCORE	RECORD	GAME	DATE	OPP/HOME ATT.	SCORE	RECORD
1	10/6	@ Le	3-2 W	1-0-0-0	41	1/12	PEO (8,912)	1-2 SOL	15-19-2-5
2	10/11	@ Mtb	4-2 W	2-0-0-0	42	1/16	RCH (4,936)	4-3 SOW	16-19-2-5
3	10/13	@ Mtb	4-3 OTW	3-0-0-0	43	1/18	RCH (8,451)	3-1 W	17-19-2-5
4	10/20	RFD (10,834)	1-5 L	3-1-0-0	44	1/20	@ Chi	5-2 W	18-19-2-5
5	10/21	QC (3,406)	2-3 L	3-2-0-0	45	1/25	@ Mil	0-4 L	18-20-2-5
6	10/24	@ Ham	5-3 W	4-2-0-0	46	1/26	CHI (9,802)	3-5 L	18-21-2-5
7	10/27	@ Peo	5-3 W	5-2-0-0	47	1/31	@ Peo	1-4 L	18-22-2-5
8	10/28	PEO (3,232)	1-7 L	5-3-0-0	48	2/1	@ low	0-3 L	18-23-2-5
9	11/1	RCH (4,595)	1-3 L	5-4-0-0	49	2/2	@ low	3-2 W	19-23-2-5
10	11/2	@ Rch	3-5 L	5-5-0-0	50	2/8	@ Le	4-1 W	20-23-2-5
11	11/9	@ Rfd	5-6 SOL	5-5-0-1	51	2/9	@ Le	2-3 L	20-24-2-5
12	11/10	TOR (7,110)	4-5 L	5-6-0-1	52	2/10	@ Rch	0-1 L	20-25-2-5
13	11/13	QC (7,525)	1-3 L	5-7-0-1	53	2/15	LE (10,062)	6-3 W	21-25-2-5
14	11/15	@ Mtb	1-2 L	5-8-0-1	54	2/16	MIL (10,834)	4-6 L	21-26-2-5
15	11/16	@ Mtb	2-4 L	5-9-0-1	55	2/19	SA (5,962)	5-4 W	22-26-2-5
16	11/21	HAM (3,299)	3-6 L	5-10-0-1	56	2/22	MTB (8,117)	1-4 L	22-27-2-5
17	11/23	IOW (4,877)	2-3 SOL	5-10-0-2	57	2/23	MTB (10,834)	1-0 W	23-27-2-5
18	11/24	IOW (4,634)	4-1 W	6-10-0-2	58	2/24	@ Qc	1-6 L	23-28-2-5
19	11/25	@ Rfd	1-3 L	6-11-0-2	59	2/27	@ Ham	3-5 L	23-29-2-5
20	11/28	@ Tor	6-1 W	7-11-0-2	60	2/29	@ Peo	4-2 W	24-29-2-5
21	11/30	@ Sa	1-4 L	7-12-0-2	61	3/2	LE (7,846)	6-4 W	25-29-2-5
22	12/1	@ Hou	3-4 OTL	7-12-1-2	62	3/5	TOR (6,526)	5-3 W	26-29-2-5
23	12/2	@ Mil	1-0 W	8-12-1-2	63	3/6	@ Mil	2-4 L	26-30-2-5
24	12/5	LE (2,911)	3-2 W	9-12-1-2	64	3/8	@ Le	3-5 L	26-31-2-5
25	12/7	SYR (6,376)	2-0 W	10-12-1-2	65	3/12	TOR (6,373)	7-1 W	27-31-2-5
26	12/8	SYR (9,262)	1-2 L	10-13-1-2	66	3/15	LE (9,523)	1-2 L	27-32-2-5
27	12/12	HAM (4,212)	2-1 SOW	11-13-1-2	67	3/16	@ Tor	2-3 L	27-33-2-5
28	12/14	HAM (4,734)	4-3 SOW	12-13-1-2	68	3/19	TOR (6,357)	1-2 L	27-34-2-5
29	12/15	MIL (5,510)	1-2 L	12-14-1-2	69	3/21	@ Rch	2-4 L	27-35-2-5
30	12/18	@ Mil	3-4 L	12-15-1-2	70	3/22	@ Syr	2-5 L	27-36-2-5
31	12/21	RFD (3,270)		13-15-1-2	71	3/26	LE (3,605)	6-1 W	28-36-2-5
32	12/22	CHI (6,396)	3-4 OTL	13-15-2-2	72	3/28	MIL (8,771)	2-3 SOL	28-36-2-6
33	12/26	@ Le	1-2 SOL	13-15-2-3	73	3/29	RCH (10,834)	2-5 L	28-37-2-6
34	12/27	@ Tor	0-2 L	13-16-2-3	74	3/30	@ Chi	4-6 L	28-38-2-6
35	12/29	MIL (4,910)	4-2 W	14-16-2-3	75	4/2	@ Tor	0-2 L	28-39-2-6
36	12/31	HAM (7,701)	0-1 L	14-17-2-3	76	4/4	HOU (10,834)	1-4 L	28-40-2-6
37	1/4	@ Ham	1-4 L	14-18-2-3	77	4/5	@ Rch	3-2 W	29-40-2-6
38	1/5	@ Syr	2-1 W	15-18-2-3	78	4/6	@ Ham	1-3 L	29-41-2-6
39	1/9	@ Qc	4-5 SOL	15-18-2-4	79	4/11	MTB (7,234)	6-3 W	30-41-2-6
40	1/11	PEO (5,735)	4-6 L	15-19-2-4	80	4/12	MTB (9,563)	3-2 OTW	31-41-2-6

OPENING NIGHT LINEUP

					-
2	Ference	D	13	Ryno	F
3	Hartigan	F	14	Corazzini	F
4	Ericsson	D	16	Oulahen	F
5	Kindl	D	17	Cullen	F
6	Ritola	F	19	Grigorenko	F
7	Stafford	D	21	Engelhardt	F
8	Kinley	D	25	Tardif	F
9	McGrath	F	31	Berkhoel	G
11	Gelech	F	33	Howard	G
12	Galvin	D			

•) L/ 13 O I I		47 12		U .
4	Ericsson	D	15	Helm	F
5	Kindl	D	18	Insana	D
6	Redenbach	F	21	Lemieux	F
7	Stafford	D	22	Quincey	D
8	Emmerton	F	25	Tardif	F
9	McGrath	F	26	Ritola	F
10	Mueller	F	31	Berkhoel	G
11	Gelech	F	33	Howard	G
	Galvin	D	34	O'Leary	F
14	Corazzini	F		•	



2006-07 SEASON

Regular Season - 4th of 6 in North Division, 8th of 13 in Western Conference,

17th of 27 in AHL

Overall: 37-32-6-5, 85 points Home: 22-13-2-3, 49 points Road: 15-19-4-2, 36 points

Playoffs - Lost in North Division Semifinals

North Division Semifinals - Lost to #1 Manitoba, 3-4

General Manager – Bob McNamara Head Coach – Greg Ireland Assistant Coach – Jim Paek Medical Therapist – Rob Snitzer Equipment Manager – Brad Thompson



Player	GP	G	Α	PTS	+/-	PIM	PP	SH	GW	FG	ОТ	UG	SHT	PCT
Miller, Kip	78	25	47	72	-5	48	10	0	3	2	1	2	149	16.8%
Ellis, Matt	65	26	23	49	0	44	10	5	5	7	0	2	256	10.2%
Hussey, Matt	75	15	29	44	1	36	4	1	1	3	0	2	225	6.7%
Langfeld, Josh	38	13	19	32	-1	44	6	1	1	2	0	1	138	9.4%
Bootland, Darryl	68	18	13	31	6	222	3	0	6	3	0	0	128	14.1%
Campbell, Jeff	61	10	21	31	3	2	2	1	1	3	0	0	103	9.7%
Himelfarb, Eric	69	15	15	30	-5	60	1	5	1	3	0	1	155	9.7%
Meech, Derek	67	6	23	29	0	40	0	3	0	1	0	0	96	6.3%
Ericsson, Jonathan	67	5	24	29	5	102	5	0	0	0	0	0	78	6.4%
Oulahen, Ryan	79	11	16	27	4	42	0	3	1	2	0	3	120	9.2%
Quincey, Kyle	65	4	18	22	-7	126	1	0	1	2	0	1	121	3.3%
Syvret, Danny	57	4	16	20	-5	16	1	0	2	0	0	0	72	5.6%
Keller, Ryan	38	9	8	17	-4	26	2	0	1	2	0	0	75	12.0%
Brooks, Brendan	51	9	8	17	-7	44	1	1	1	1	0	0	88	10.2%
Tardif, Jamie	27	9	6	15	5	18	2	1	2	2	0	0	70	12.9%
McGrath, Evan	59	6	8	14	-1	41	0	0	1	0	0	1	60	10.0%
Kolanos, Krys	17	6	6	12	4	8	2	0	0	4	0	0	45	13.3%
Barney, Scott	40	4	8	12	-1	26	1	0	0	1	0	0	73	5.5%
Smith, Dan	80	1	10	11	13	97	0	0	0	0	0	0	63	1.6%
Voce, Tony	25	4	6	10	1	37	1	0	0	2	0	0	44	9.1%
Simon, Ben	21	4	5	9	1	28	1	3	1	1	0	1	37	10.8%
Parse, Scott	10	2	5	7	-2	6	0	0	0	0	0	0	26	7.7%
Galvin, Tom	41	0	7	7	7	32	0	0	0	0	0	0	37	0.0%
Insana, Jon	44	3	3	6	12	22	0	0	0	1	0	1	29	10.3%
Johansson, Jonas	12	3	2	5	1	10	2	0	1	1	0	0	27	11.1%
Norton, Brad	43	1	4	5	0	102	0	0	0	0	0	0	16	6.3%
Filppula, Valtteri	3	2	2	4	2	2	0	0	0	0	0	0	6	33.3%
Naumenko, Nick	6	0	3	3	-2	8	0	0	0	0	0	0	13	0.0%
Keefe, Adam	16	Õ	3	3	3	97	0	0	0	0	Õ	Õ	19	0.0%
Radunske, Brock	20	2	0	2	-3	12	0	0	0	1	0	0	26	7.7%
Beckett, Jason	4	1	0	1	1	2	0	0	0	0	0	0	1	100.0%
Howard, Jimmy	49	0	1	i	0	6	0	0	0	0	0	0	0	0.0%
Cyr, Ryan	1	0	Ö	Ö	0	0	0	0	0	0	Õ	Ö	Ö	0.0%
Jackson, Jim	1	0	0	0	0	0	0	0	0	0	0	0	0	0.0%
Kinley, Cleve	1	Õ	Ö	Õ	Ö	2	Ö	Ö	Ö	Ö	ő	Ö	1	0.0%
Plante, Philippe	1	0	0	0	0	2	0	0	0	0	0	0	Ö	0.0%
Vicari, Dominic	i	0	0	0	0	0	0	0	0	0	0	0	0	0.0%
Watt, Mike	i	0	0	0	0	0	0	0	0	0	0	0	1	0.0%
Burke, Gerry	2	0	0	0	0	0	0	0	0	0	0	0	ó	0.0%
Goulet, Stephane	2	0	0	0	0	2	0	0	0	0	0	0	0	0.0%
MacDonald, Joey	2	0	0	0	0	0	0	0	0	0	0	0	0	0.0%
Walsh, Mike	5	0	0	0	-1	0	0	0	0	0	0	0	0	0.0%
Liv, Stefan	35	0	0	0	-1	6	0	0	0	0	0	0	0	0.0%
Bench	80	8	U	8	U	36	U	U	U	U	U	U	U	0.0%
Griffins Totals	80	226	359	585		1454	55	24	29	44	1	15	2406	9.4%
Opponent Totals	80	244		639		1352	85	11	38	35	6	20	2411	10.1%
Opponent rotals	00	244	333	033		1332	03	- 11	30	33	U	20	2411	10.1 /0



2006-07 SEASON													
REGULAR SEASON					_								
Goalie	<u>GP</u> 1	MIN 36:48	<u>GAA</u> 1.63	<u>W</u>	<u>L</u> 0	SOL	. <u>EN</u>		SO	G.		SAVES	9.929
Cyr, Ryan Howard, Jimmy	49	2776:13	2.70	21	21	0			0	125		13 1286	0.929
MacDonald, Joey	2	122:54		1	1	0			0	12.		53	0.898
Liv, Stefan	34	1893:08	3.01	15	15	2			2	95		812	0.895
Vicari, Dominic	1	23:04		0	1	0	0		0	4	1	3	0.429
Griffins Totals	80	4885:04	3.00	37	38	5			8	244		2167	0.899
Opponent Totals	80	4885:04	2.78	43	29	8	7		2	226	5	2180	0.906
REGULAR SEASON			_										
1-4 DED 3	DED	2	So d PER	oring by		d	cuo	ΩТ	OLIT.			TOT 4	
	nd PER			OVER			SHO					TOTA	
GF GA GF	GA	GF	GA	GF	GA		GF		GA			GF	GA
70 61 79	86	68	86	. 1	6		8		5			226	244
4 / DED		LDED	S	hots by		ı	01/5						
1st PER		d PER		3rd I			OVE					TOTA	
SF SA	SF	SA		SF	SA		SF		SA			SF	SA
768 769 Power Play: 5	844	825	27th of	747	765		39		47			2406	2411
Penalty Kill:	55-441 (12 120-505 (8	.5%) 3.2%)	T12th o										
•	0 505 (0	J. 2 / 0 /	. 12010										
PLAYOFFS			A DT/		DINA	חם	מט מ	10/	F.C	OΤ	ш	спт	DCT
Player Ellis, Matt	G	P <u>G</u> 74	A PTS			<u>PP</u>	SH G	2 2	<u>FG</u>	<u> </u>	<u>UG</u>	<u>SHT</u> 36	
Voce, Tony		7 3	2 5			0	0	1	0	1	0	17	17.6%
Miller, Kip		7 0	5 5			Õ	Ö	Ö	Õ	Ö	Ö	3	
Norton, Brad		7 1	2 3			0	0	0	0	0	0	4	
Hussey, Matt	(6 1	1 2		2	0	0	0	0	0	0	15	6.7%
Kindl, Jakub		7 0	2 2			0	0	0	0	0	0	10	
Mursak, Jan		7 0	2 2			0	0	0	0	0	0	7	
Oulahen, Ryan		7 0	2 2			0	0	0	0	0	0	12	
Insana, Jon Bootland, Darryl		5 1 6 1	0 1			0	0	0	0	0	0	5 14	
Himelfarb, Eric		7 1	0 1			0	0	0	0	0	0	21	4.8%
Parse, Scott		7 1	0 1			0	0	0	0	0	0	6	
Meech, Derek		7 0	1 1	1	4	0	0	0	0	0	0	15	
Smith, Dan		7 0	1 1		8	0	0	0	0	0	0	7	
Emmerton, Cory		2 0	0 (0	0	0	0	0	0	0	
Quincey, Kyle		2 0	0 (0	0	0	0	0	0	0	4	
Tardif, Jamie Campbell, Jeff		5 0	0 (-	-	0	0	0	0	0	0	5 5	
Ericsson, Jonathan		7 0	0 (0	0	0	0	0	0	5	
Howard, Jimmy		7 0	0 0			Ö	Ö	0	0	0	0	0	
McGrath, Evan		7 0	0 () 2	0	0	0	0	0	0	0	5	0.0%
Simon, Ben		7 0	0 (0	0	0	0	0	0	15	0.0%
Bench		7 0	(2			_		•	_	200	C 20/
Griffins Totals		7 13 7 16	21 34 26 42		147 97	1 5	1 2	4	1 6	2	1	209 193	6.2% 8.3%
Opponent Totals		/ 10	20 42	•	97	5	2	4	0	U		193	0.5%
PLAYOFFS													
Goalie	GP	MII	V G	AΑ	W	L	EN		SO	GA	S	AVES	SPCT
Howard, Jimmy	7	434:0	8 1.	93	3	4	2		0	14		177	0.927
Griffins Totals	7	436:5		20	3	4	2		0	16		177	0.917
Opponent Totals	7	436:5	91.	78	4	3	1		1	13		196	0.938
PLAYOFFS			Sc	oring b	v Perio	Ч							
1st PER	2nd PE	R	3rd I		y 1 C110		VERTII	ΜE				TOTAL	.S
GF GA	GF	GA	GF	GA		(GF (ŝΑ				GF	GA
4 5	2	3	5	8			2	0				13	16
1-+ DED	2 d DE	D		hots by	Period		VEDTU					TOTAL	
1st PER	2nd PE		3rd I				VERTI					TOTAL	
SF SA 62 59	SF 57	SA 62	SF 82	SA 66			SF ! 8	5A 6			-	SF 209	SA 193
	37 1-29 (3.4%			of 16 in <i>i</i>	ΔНΙ		0	U			2	.09	133
	43-48 (89.6			16 in A									
	, ,,,,,,,,	,											



2006-07 RESULTS

GAME	DATE	OPP/HOME ATT.	SCORE	RECORD	GAME	DATE	OPP/HOME ATT.	SCORE	RECORD
1	10/6	@ Sa	4-5 OTL	0-0-1-0	41	1/12	OMA (6,894)	0-4 L	19-16-4-2
2	10/7	@ Hou	3-1 W	1-0-1-0	42	1/13	WBS (10.834)	4-3 SOW	20-16-4-2
3	10/13	@ Tor	4-2 W	2-0-1-0	43	1/19	@ Ham	1-2 L	20-17-4-2
4	10/14	OMA (10,834)	3-4 L	2-1-1-0	44	1/20	@ Ham	1-5 L	20-18-4-2
5	10/20	HOU (3,056)	2-1 W	3-1-1-0	45	1/24	@ Rch	4-5 L	20-19-4-2
6	10/21	HOU (3,116)	3-4 SOL	3-1-1-1	46	1/26	@ Rch	1-5 L	20-20-4-2
7	10/25	RCH (3,591)	3-4 L	3-2-1-1	47	1/27	TOR (10,834)	6-3 W	21-20-4-2
8	10/27	TOR (3,074)	0-4 L	3-3-1-1	48	2/7	SYR (4,182)	4-3 W	22-20-4-2
9	10/28	PHI (3,412)	6-2 W	4-3-1-1	49	2/9	@ low	4-0 W	23-20-4-2
10	11/3	MTB (3,296)	4-0 W	5-3-1-1	50	2/10	@ low	5-3 W	24-20-4-2
11	11/4	MTB (7,022)	5-4 SOW	6-3-1-1	51	2/16	SA (7,012)	5-2 W	25-20-4-2
12	11/7	@ Mtb	1-2 L	6-4-1-1	52	2/17	SA (10,319)	4-2 W	26-20-4-2
13	11/8	@ Mtb	1-2 L	6-5-1-1	53	2/18	@ Peo	3-7 L	26-21-4-2
14	11/10	MIL (3,543)	2-3 OTL	6-5-2-1	54	2/21	SYR (7,034)	4-3 SOW	27-21-4-2
15	11/11	ALB (5,149)	2-3 L	6-6-2-1	55	2/23	@ Peo	4-3 SOW	28-21-4-2
16	11/14	MIL (8,243)	1-8 L	6-7-2-1	56	2/24	HAM (10,834)	1-0 SOW	29-21-4-2
17	11/17	PEO (3,717)	1-3 L	6-8-2-1	57	2/25	HAM (6,638)	2-3 L	29-22-4-2
18	11/18	@ Chi	3-5 L	6-9-2-1	58	2/28	@ Rch	2-3 OTL	29-22-5-2
19	11/24	CHI (6,531)	6-4 W	7-9-2-1	59	3/3	@ Syr	3-5 L	29-23-5-2
20	11/25	@ Sa	5-3 W	8-9-2-1	60	3/4	@ Rch	3-1 W	30-23-5-2
21	11/26	@ Hou	1-6 L	8-10-2-1	61	3/6	PEO (7,489)	5-3 W	31-23-5-2
22	11/29	HAM (3,153)	2-3 SOL	8-10-2-2	62	3/9	@ Oma	1-0 W	32-23-5-2
23	12/1	RCH (7,051)	4-2 W	9-10-2-2	63	3/10	@ Oma	2-6 L	32-24-5-2
24	12/2	RCH (9,164)	4-1 W	10-10-2-2	64	3/14	IOW (7,546)	4-1 W	33-24-5-2
25	12/8	TOR (5,345)	2-3 L	10-11-2-2	65	3/16	MTB (10,834)	2-3 SOL	33-24-5-3
26	12/9	@ Tor	2-1 W	11-11-2-2	66	3/17	MTB (10,500)	2-3 L	33-25-5-3
27	12/13	@ Mil	2-1 SOW	12-11-2-2	67	3/18	@ Mil	2-3 OTL	33-25-6-3
28	12/15	MIL (5,643)	3-6 L	12-12-2-2	68	3/23	@ Mtb	2-3 SOL	33-25-6-4
29	12/16	@ Peo	2-4 L	12-13-2-2	69	3/24	@ Mtb	3-4 SOL	33-25-6-5
30	12/17	@ Mil	5-8 L	12-14-2-2	70	3/25	@ Tor	3-5 L	33-26-6-5
31	12/20	IOW (4,521)	3-4 OTL	12-14-3-2	71	3/28	MIL (8,449)	3-2 SOW	34-26-6-5
32	12/22	@ Peo	3-2 W	13-14-3-2	72	3/30	@ Ham	1-4 L	34-27-6-5
33	12/26	PEO (4,650)	3-4 L	13-15-3-2	73	3/31	CHI (10,834)	2-1 OTW	35-27-6-5
34	12/29	@ Mil	1-2 OTL	13-15-4-2	74	4/4	@ Syr	1-3 L	35-28-6-5
35	12/30	HAM (6,011)	2-0 W	14-15-4-2	75	4/6	TOŘ (10,834)	4-0 W	36-28-6-5
36	12/31	RCH (8,422)	3-0 W	15-15-4-2	76	4/7	@ Chi	3-5 L	36-29-6-5
37	1/5	@ Wbs	6-5 W	16-15-4-2	77	4/11	@ Ham	4-3 SOW	37-29-6-5
38	1/6	@ Alb	4-3 W	17-15-4-2	78	4/13	@ Ham	1-3 L	37-30-6-5
39	1/8	@ Phi	3-2 W	18-15-4-2	79	4/14	HAM (10,834)	2-4 L	37-31-6-5
40	1/10	PEO (4,212)	3-0 W	19-15-4-2	80	4/15	@ Tor	1-5 L	37-32-6-5

North Division Semifinals - #4 Grand Rapids lost to #1 Manitoba, 3-4

P1	4/19	@ Mtb	0-1 L	0-1
P2	4/21	@ Mtb	4-1 W	1-1
P3	4/23	MTB (2,754)	2-1 OTW	2-1
P4	4/25	MTB (3,153)	1-4 L	2-2
P5	4/27	MTB (3,598)	4-3 OTW	3-2
P6	4/29	@ Mtb	1-2 L	3-3
P7	5/1	@ Mtb	1-4 L	3-4

OPENING NIGHT LINEUP

1	Liv	G	19	Himelfarb	F
2	Beckett	D	21	Langfeld	F
3	Syvret	D	22	Quincey	D
4	Dan Smith	D	23	Ellis	F
8	Naumenko	D	25	Barney	F
9	Kip Miller	F	26	Brooks	F
11	Kolanos	F	27	Bootland	F
14	Matt Hussey	F	28	Meech	D
16	Oulahen	F	33	Howard	G
17	McGrath	F			

11 Mursak F 28 Meech D 13 Voce F 29 Parse F	1 4 5 6 8 9 10 11	No Eri B. Kip O Kir 1 Mu	ırsak	G D D F F D F	16 17 18 19 20 23 27 28 29	Oulahen McGrath Insana Himelfarb Tardif Ellis Bootland Meech Parse	F F D F F D F	
				•				
14 Matt Hussey F 33 Howard G	14	4 Ma	tt Hussey	F	33	Howard	G	



2005-06 SEASON

Regular Season – 1st of 7 in North Division, 1st of 14 in Western Conference,

1st of 27 in AHL

Overall: 55-20-1-4, 115 points Home: 30-6-1-3, 64 points Road: 25-14-0-1, 51 points

Playoffs - Lost in Western Conference Finals

North Division Semifinals – Defeated #4 Toronto, 4-1 North Division Finals – Defeated #3 Manitoba, 4-3 Western Conference Finals – Lost to #1 Milwaukee, 0-4

General Manager – Bob McNamara Head Coach – Greg Ireland Assistant Coach – Jim Paek Medical Therapist – Rob Snitzer Equipment Manager – Brad Thompson



REGULAR SEASON			_											
Player	GP	G	Α	PTS	+/-	PIM	PP	SH		FG	ОТ	UG	SHT	PCT
Hudler, Jiri	76	36	60	96	5	56	11	1	7	5	2	2	242	14.9%
MacLean, Donald	76	56	32	88	18	63	21	0	9	6	2	5	271	20.7%
Manlow, Eric	80	25	48	73	5	44	15	1	2	4	0	0	190	13.2%
Kopecky, Tomas	77	32	40	72	24	123	8	0	3	3	0	2	243	13.2%
Filppula, Valtteri	74	20	50	70	23	30	5	1	4	1	0	0	132	15.2%
McDonell, Kent	77	21	37	58	-11	171	15	1	5	2	0	1	242	8.7%
Bootland, Darryl	77	27	29	56	18	390	11	1	4	6	0	2	150	18.0%
Helmer, Bryan	80	12	44	56	25	138	9	0	3	2	2	0	216	5.6%
DiCasmirro, Nate	72	16	36	52	27	97	3	1	3	4	0	2	100	16.0%
Ellis, Matt	74	20	28	48	18	61	3	3	2	1	0	3	202	9.9%
Wilson, Clay	60	10	27	37	17	40	5	3	3	2	0	1	113	8.8%
Quincey, Kyle	70	7	26	33	15	107	2	0	0	1	0	0	128	5.5%
Himelfarb, Eric	62	10	18	28	-6	60	5	0	3	0	0	0	83	12.0%
Meech, Derek	79	4	16	20	3	85	1	0	0	1	0	0	100	4.0%
Oulahen, Ryan	75	9	10	19	0	20	0	0	0	0	0	0	82	11.0%
Lebda, Brett	25	4	14	18	13	42	2	0	0	0	0	0	55	7.3%
Martens, Nick	67	4	12	16	8	54	3	0	0	1	0	0	53	7.5%
Richards, Travis	13	0	4	4	8	10	0	0	0	0	0	0	6	0.0%
Nelson, Jeff	2	1	2	3	3	6	0	0	1	0	0	0	2	50.0%
Insana, Jon	8	1	2	3	1	6	0	0	0	0	0	0	6	16.7%
Hackert, Michael	16	0	3	3	1	14	0	0	0	0	0	0	20	0.0%
Howard, Jimmy	38	0	3	3	0	17	0	0	0	0	0	0	0	0.0%
Amadio, Greg	64	0	3	3	10	140	0	0	0	0	0	0	26	0.0%
Virtue, Terry	12	1	1	2	2	33	1	0	0	0	0	0	13	7.7%
Keller, Ryan	10	1	0	1	-2	14	0	0	0	0	0	0	21	4.8%
Legace, Manny	1	0	1	1	0	0	0	0	0	0	0	0	0	0.0%
Kindl, Jakub	3	0	1	1	-1	2	0	0	0	0	0	0	2	0.0%
Jackson, Todd	5	0	1	1	1	2	0	0	0	0	0	0	5	0.0%
Bonello, Brad	8	0	1	1	0	12	0	0	0	0	0	0	6	0.0%
MacDonald, Joey	32	0	1	1	0	14	0	0	0	0	0	0	0	0.0%
Koopmans, Logan	1	0	0	0	0	0	0	0	0	0	0	0	0	0.0%
Kronwall, Niklas	1	0	0	0	-1	0	0	0	0	0	0	0	1	0.0%
Cameron, Scott	3	0	0	0	-1	2	0	0	0	0	0	0	4	0.0%
Jorde, Ryan	3	0	0	0	-1	2	0	0	0	0	0	0	3	0.0%
Osgood, Chris	3	0	0	0	0	2	0	0	0	0	0	0	0	0.0%
Angel, Brett	4	0	0	0	1	5	0	0	0	0	0	0	0	0.0%
Adams, John	5	0	0	0	0	0	0	0	0	0	0	0	2	0.0%
MacIntyre, Drew	13	0	0	0	0	0	0	0	0	0	0	0	0	0.0%
Bench	80	6		6		28			6					
Griffins Totals	80	323	550	873		1888	120	12	55	39	6	18	2725	11.9%
Opponent Totals	80	247	413	660		1933	95	11	25	41	1	10	2358	10.5%



2005-06 SEASON													
REGULAR SEASON													
Goalie	GP	MIN	GAA	W	L	SOL	EN	SC		GA	SA	AVES	SPCT
Legace, Manny	1 38	60:00	2.00 2.58	1 27	0 6	0	0		0 2	92		20	0.909
Howard, Jimmy MacIntyre, Drew	13	2141:28 680:37	2.56	8	4	0	2		2	33		927 287	0.910 0.897
MacDonald, Joey	32	1745:10	3.13	17	9	2	5		2	91		789	0.897
Osgood, Chris	3	179:44	3.34	2	1	0	1		0	10		75	0.882
Koopmans, Logan		39:46	7.54	0	1	0	0		0	5		13	0.722
Griffins Totals	80	4872:31	3.04	55	21	4	10		4	247		2111	0.895
Opponent Totals	80	4872:31	3.98	25	49	6	3	•	1	323		2402	0.881
REGULAR SEASON	N		Sco	ring by	, Paria	Ч							
1st PER	2nd PER	3rc	I PER	OVER		u	SHO	отои	т			TOTAL	ς
GF GA G		GF	GA	GF	GA		GF	GA					GA
	05 87	114	71	6	1		6	4	-				247
			Sh	ots by	Period	l							
1st PER	2nd	PER		3rd P	ER		OVE	RTIME				TOTAL	.S
SF SA	SF	SA		SF	SA		SF	SA			S	F_	SA
877 775	910	824		875	729		63	30			2	725	2358
Power Play:	120-550 (2		1st of 27										
Penalty Kill:	467-562 (83	3.1%)	12th of 2	/ in AF	1L								
PLAYOFFS					B/	B.F.	.		_				
Player	GI		A PTS	+/-	PIM						<u>ìĕ</u>	SHT	PCT
Hudler, Jiri	16		16 22	-1	20	3	0	2	0	1	0	60	10.0%
Filppula, Valtteri	16 16		9 16 7 12	-4 1	4 50	2 1	0		0	0	0	27 36	25.9% 13.9%
Bootland, Darryl McDonell, Kent	16		4 9	2	20	2	0	0	2	0	0	54	9.3%
Helmer, Bryan	16		8 9	2	24	1	0		0	0	0	37	2.7%
MacLean, Donald	14		2 8	-1	8	3	0	0	1	0	1	33	18.2%
Virtue, Terry	16		8 8	-1	42	ő	ŏ		ò	ŏ	ò	16	0.0%
Kopecky, Tomas	16		4 7	0	25	2	Ö		0	Õ	Ö	57	5.3%
DiCasmirro, Nate	16		3 6	1	20	0	Ō	0	1	Ō	Ō	31	9.7%
Manlow, Eric	16	5 3	3 6	1	12	0	0	1	1	1	0	33	9.1%
Ellis, Matt	16		1 5	-2	20	0	0	1	2	1	0	43	9.3%
Lebda, Brett	11		4 5	-9	8	0	0		0	0	0	22	4.5%
Wilson, Clay	16		3 3	3	8	0	0		0	0	0	19	0.0%
Meech, Derek	16		2 2	4	4	0	0		0	0	0	24	0.0%
Martens, Nick	16		1 1	1 -7	2 27	0	0		0	0	0	0 17	0.0% 0.0%
Quincey, Kyle Amadio, Greg		3 0	0 0	-/ -1	0	0	0		0	0	0	0	0.0 %
MacIntyre, Drew			0 0	0	0	0	0		0	0	0	0	0.0%
Howard, Jimmy	13		0 0	ő	4	Õ	ŏ		Õ	ŏ	ŏ	ŏ	0.0%
Keller, Ryan	13		0 0	1	0	0	0		0	0	0	9	0.0%
Himelfarb, Eric	16	5 0	0 0	-2	12	0	0	0	0	0	0	16	0.0%
Oulahen, Ryan	16		0 0	-2	2	0	0	0	0	0	0	10	0.0%
Bench	16		0		0		_	_	_	_	_		
Griffins Totals	16		76 120		312	14	0	8	7	3	1	544	8.1%
Opponent Totals	16	5 52	90 142		281	19	4	8	9	0	3	502	10.4%
PLAYOFFS				_									
Goalie	GP	MIN			W	L	EN	SC		GA		VES	SPCT
MacIntyre, Drew	5	259:41			3	1	1	0		7		110	0.940
Howard, Jimmy	13	762:39			5	7	0	C		44		340	0.885
Griffins Totals	16	1029:10			8	8	1	0		52		450	0.896
Opponent Totals	16	1029:10	2.5	/	8	8	1	1		44		500	0.919
PLAYOFFS				ring by	Perio								
1st PER	2nd PE	R	3rd Pl			0/	VERTIN	ΛE				OTALS	•
GF GA		GA	GF	GA				iA			G		GA
17 21	10	17	14	14			3	0			44	4	52
1st PER	2nd DE	D		ots by	Period		VERTIN	/I E			-	OTALS	:
	2nd PE		3rd PI										
SF SA	SF 163	SA	SF 163	SA				A			S		SA
166 182 Power Plav:	163 14-104 (1)	154	163 14th o	141 f 16 in	ΛЫ	5	2	25			544	+ :	502
Penalty Kill:	99-118 (8)		T6th o										
i charty Kill.	JJ-110 (O.	J.J /0)	101110	. 10 111	ALIE								



GRIFFINS 2018-19 SEASON

2005-06 RESULTS

GAME	DATE	OPP/HOME ATT.	SCORE	RECORD	GAME	DATE	OPP/HOME ATT.	SCORE	RECORD
1	10/8	MIL (10.834)	6-3 W	1-0-0-0	41	1/13	CHI (5.579)	5-4 SOW	27-11-1-2
2	10/12	@ Clè	5-2 W	2-0-0-0	42	1/14	MIL (6,666)	3-2 OTW	28-11-1-2
3	10/14	@ Ham	3-1 W	3-0-0-0	43	1/18	IOW (3,709)	6-3 W	29-11-1-2
4	10/15	HOU (3,867)	2-3 L	3-1-0-0	44	1/20	TOR (4,707)	3-5 L	29-12-1-2
5	10/19	@ Sa	6-3 W	4-1-0-0	45	1/21	TOR (10,834)	6-5 W	30-12-1-2
6	10/21	@ Hou	3-7 L	4-2-0-0	46	1/25	SA (4,043)	3-2 W	31-12-1-2
6 7	10/22	OMA (5.206)	3-1 W	5-2-0-0	47	1/27	@ Oma	3-2 W	32-12-1-2
8	10/28	IOW (3,913)	6-2 W	6-2-0-0	48	1/28	@ Peo	4-2 W	33-12-1-2
9	10/29	HOU (4,009)	5-6 SOL	6-2-0-1	49	1/29	@ low	3-4 SOL	33-12-1-3
10	11/4	SYR (4,021)	5-2 W	7-2-0-1	50	2/3	@ Mil	5-4 OTW	34-12-1-3
11	11/5	SYR (10.834)	3-2 W	8-2-0-1	51	2/4	SYR (10,834)	7-1 W	35-12-1-3
12	11/6	@ Ham	3-1 W	9-2-0-1	52	2/10	PHI (5,011)	4-0 W	36-12-1-3
13	11/12	@ Ham	2-5 L	9-3-0-1	53	2/11	PEO (6,165)	4-2 W	37-12-1-3
14	11/15	MTB (6,683)	5-4 SOW	10-3-0-1	54	2/14	MTB (3,590)	3-5 L	37-13-1-3
15	11/18	CLE (4,544)	6-3 W	11-3-0-1	55	2/16	@ Cle	9-2 W	38-13-1-3
16	11/19	@ Cle	5-3 W	12-3-0-1	56	2/17	HAM (5,325)	2-3 L	38-14-1-3
17	11/20	@ Tor	3-1 W	13-3-0-1	57	2/18	MTB (10,834)	2-3 SOL	38-14-1-4
18	11/22	@ Mtb	4-2 W	14-3-0-1	58	2/22	@ Rch	4-0 W	39-14-1-4
19	11/23	@ Mtb	3-2 SOW	15-3-0-1	59	2/24	@ Phi	2-4 L	39-15-1-4
20	11/26	HAM (5,398)	5-6 SOL	15-3-0-2	60	2/25	@ Syr	5-4 SOW	40-15-1-4
21	11/29	@ low	2-3 L	15-4-0-2	61	2/26	@ Her	4-3 W	41-15-1-4
22	12/1	@ Oma	4-3 SOW	16-4-0-2	62	3/1	CLE (3,745)	5-1 W	42-15-1-4
23	12/2	@ Peo	4-7 L	16-5-0-2	63	3/3	@ Chi	2-5 L	42-16-1-4
24	12/3	MIL (10,834)	5-4 OTW	17-5-0-2	64	3/5	RCH (5,785)	6-1 W	43-16-1-4
25	12/7	HAM (3,568)	4-3 W	18-5-0-2	65	3/8	PEO (3,671)	5-4 OTW	44-16-1-4
26	12/9	@ Mil `	2-5 L	18-6-0-2	66	3/12	@ Chì	7-3 W	45-16-1-4
27	12/10	CLE (5,059)	2-4 L	18-7-0-2	67	3/14	@ Mil	5-3 W	46-16-1-4
28	12/14	@ Tor	0-5 L	18-8-0-2	68	3/15	MTB (4,051)	3-2 SOW	47-16-1-4
29	12/16	@ Rch	1-4 L	18-9-0-2	69	3/17	CLE (8,740)	3-2 W	48-16-1-4
30	12/17	@ Tor	3-6 L	18-10-0-2	70	3/18	TOR (10,834)	4-3 OTW	49-16-1-4
31	12/18	@ Syr	4-3 W	19-10-0-2	71	3/23	@ Cle	4-1 W	50-16-1-4
32	12/21	@ Mil	5-0 W	20-10-0-2	72	3/25	RCH (10,834)	4-1 W	51-16-1-4
33	12/22	HER (4,056)	6-4 W	21-10-0-2	73	3/26	RCH (7,466)	3-2 W	52-16-1-4
34	12/23	CLE (4,420)	4-1 W	22-10-0-2	74	3/31	@ Mtb	5-4 OTW	53-16-1-4
35	12/28	OMA (4,650)	5-4 W	23-10-0-2	75	4/1	@ Mtb	2-4 L	53-17-1-4
36	12/30	HAM (5,916)	7-2 W	24-10-0-2	76	4/5	@ Cle	5-6 L	53-18-1-4
37	12/31	CHI (10,004)	3-4 OTL	24-10-1-2	77	4/8	@ Syr	6-0 W	54-18-1-4
38	1/4	@ Ham	1-4 L	24-11-1-2	78	4/9	@ Rch	4-6 L	54-19-1-4
39	1/6	@ Hou	6-5 W	25-11-1-2	79	4/14	SA (10,834)	4-2 W	55-19-1-4
40	1/7	@ Sa	5-2 W	26-11-1-2	80	4/15	MIL (10,834)	3-5 L	55-20-1-4
North [Division (Semifinals - #1 Gra	and Ranide	defeated #	4 Toronto	4-1			
P1	4/2		TOR (3,		4 10101110	4 7 1	6-5 3OTW		1-0
P2	4/2		TOR (4,	267)			3-6 L		1-1
P3	4/2		@ Tor	207)			4-1 W		2-1
P4	4/2		@ Tor				3-2 W		3-1
P5	4/2		@ Tor				2-1 2OTW		4-1
		Finals - #1 Grand F		eated #3 Ma	nitoha 4	-3	2 1 201 11		7.
P6	5/5		MTB (3,	858)	ппсови,		1-3 L		0-1
P7	5/6		MTB (4,	064)			3-2 W		1-1
P8	5/9		@ Mtb	,			5-4 OTW		2-1
P9	5/2		@ Mtb				1-5 L		2-2
P10	5/1		@ Mtb				3-2 W		3-2
P11	5/		MTB (2,	707)			1-3 L		3-3
P12	5/1		MTB (2,				5-4 W		4-3
		#1 Grand Rapids			0-4				
P13	5/1	18	MIL (2,6	20)			0-4 L		0-1
P14	5/2		MIL (5,0				1-2 L		0-2
P15	5/2		@ Mil	-			2-3 L		0-3
P16	5/2	24	@ Mil				4-5 L		0-4

OPENING NIGHT LINEUP

1	MacIntyre	G	20	Helmer	D
2	Amadió	D	22	Quincey	D
7	Manlow	F	23	Ellis	F
9	Kopecky	F	26	Hudler	F
10	MacLean	F	27	Bootland	F
12	McDonell	F	28	Meech	D
13	Lebda	D	35	Koopmans	G
14	DiCasmirro	F		Hackert	F
15	V. Filppula	F	44	Insana	D
19	Himelfarb	F			

•			1/1	L LIIILO	
1	MacIntyre	G	15	V. Filppula	F
2	Amadió	D	16	Oulahen	F
3	C. Wilson	D	19	Himelfarb	F
4	Virtue	D	20	Helmer	D
7	Manlow	F	22	Quincey	D
9	Kopecky	F	23	Ellis	F
10	MacLean	F	26	Hudler	F
12	McDonell	F	27	Bootland	F
13	Lebda	D	28	Meech	D
14	DiCasmirro	F	33	Howard	G



2004-05 SEASON

Regular Season - 5th of 7 in West Division, 9th of 14 in Western Conference, 17th of 28 in AHL

Overall: 41-35-2-2, 86 points Home: 19-18-2-1, 41 points Road: 22-17-0-1, 45 points

Playoffs - Did Not Qualify

General Manager – Bob McNamara

Head Coaches – Danton Cole, Greg Ireland (promoted 2/10/05) Assistant Coaches – Greg Ireland, Chris Cichocki (hired 2/18/05)

Medical Therapist - Rob Snitzer

Equipment Manager – Brad Thompson



REG	ULAK	SEASON
-		

Player	GP	G	Α	PTS	+/-	PIM	PP	SH	GW	FG	ОТ	UG	SHT	PCT
Kronwall, Niklas	76	13	40	53	6	53	3	0	2	0	0	1	150	8.7%
Miller, Kip	50	13	32	45	-3	17	7	0	1	2	1	0	99	13.1%
Himelfarb, Eric	76	19	24	43	-6	59	8	2	3	3	0	2	151	12.6%
Manlow, Eric	61	21	20	41	-4	24	10	0	3	3	1	1	159	13.2%
Ellis, Matt	79	18	23	41	10	59	1	4	1	4	0	1	231	7.8%
Bootland, Darryl	78	14	20	34	5	336	1	1	6	3	1	1	155	9.0%
Hudler, Jiri	52	12	22	34	1	10	4	0	2	0	1	1	111	10.8%
Sloan, Blake	78	15	11	26	-3	68	4	1	3	1	1	2	187	8.0%
Robinson, Todd	40	7	19	26	5	6	3	0	1	1	0	1	70	10.0%
Helmer, Bryan	80	7	18	25	11	64	5	1	2	1	0	0	180	3.9%
Robinson, Nathan	50	8	16	24	-5	10	3	0	2	3	0	0	88	9.1%
Vandermeer, Peter	73	4	13	17	4	310	0	0	0	2	0	0	82	4.9%
Kopecky, Tomas	48	8	8	16	1	35	2	0	2	3	1	0	87	9.2%
Barnes, Ryan	69	7	8	15	1	167	0	0	2	1	0	0	85	8.2%
Meech, Derek	78	6	8	14	-2	40	1	0	1	1	0	1	101	5.9%
Lebda, Brett	80	2	10	12	-1	34	0	0	0	1	0	0	99	2.0%
Groulx, Danny	53	1	11	12	-2	90	0	0	0	0	0	0	79	1.3%
Panzer, Jeff	20	6	3	9	4	11	2	0	1	0	0	0	42	14.3%
Hartlieb, Ernie	44	3	6	9	-4	23	0	0	1	2	0	0	38	7.9%
Kelly, Brent	22	3	4	7	0	4	0	0	0	1	0	0	45	6.7%
Eaton, Mark	29	3	3	6	2	21	1	1	1	0	0	0	50	6.0%
Richards, Travis	35	1	3	4	0	30	0	0	0	0	0	0	26	3.8%
Karlander, Kory	36	1	2	3	-4	34	0	0	0	0	0	0	30	3.3%
MacDonald, Joey	66	0	3	3	0	8	0	0	0	0	0	0	0	0.0%
Jackson, Todd	30	0	2	2	-4	10	0	0	0	0	0	0	22	0.0%
Amadio, Greg	35	0	2	2	0	96	0	0	0	0	0	0	20	0.0%
Hutchins, Jeff	12	1	0	1	1	45	0	0	0	0	0	0	8	12.5%
Bouchard, Robin	4	0	1	1	0	6	0	0	0	0	0	0	11	0.0%
Insana, Jon	8	0	1	1	-7	2	0	0	0	0	0	0	12	0.0%
Ballantyne, Paul	23	0	1	1	0	10	0	0	0	0	0	0	7	0.0%
Ayers, Mike	1	0	0	0	0	0	0	0	0	0	0	0	0	0.0%
Legault, Jay	2	0	0	0	-1	0	0	0	0	0	0	0	0	0.0%
Edwardson, Derek	3	0	0	0	0	0	0	0	0	0	0	0	3	0.0%
Lundbohm, Bryan	3	0	0	0	-2	0	0	0	0	0	0	0	4	0.0%
Parillo, Nick	4	0	0	0	-2	9	0	0	0	0	0	0	6	0.0%
MacIntyre, Drew Bench	24 80	0 7	0	0 7	0	0 30	0	0	0 7	0	0	0	0	0.0%
Griffins Totals	80	200	334	534		1721	55	10	41	32	6	11	2445	8.2%
Opponent Totals	80	200	348	548		1615	63	6	39	48	2	10	2443	8.3%
Opponent rotals	00	200	340	J40		1013	03	U	23	40	_	10	2422	0.5 /0

REGULAR SEASON

Goalie	GP	MIN	GAA	W	L	SOL	EN	SO	GA	SAVES	SPCT
MacDonald, Joey	66	3754:40	2.29	34	29	2	4	5	143	1785	0.926
MacIntyre, Drew	24	1048:33	2.69	7	8	0	2	1	47	431	0.902
Ayers, Mike	1	19:57	6.02	0	0	0	0	0	2	6	0.750
Griffins Totals	80	4856:37	2.47	41	37	2	6	6	200	2222	0.917
Opponent Totals	80	4856:37	2.47	39	34	7	6	9	200	2245	0.918

KEGU	ILAK SEA	SON			Scoring by Period							
1st	PER	21	nd PER	3	Brd PER		OVERTIME		SHOOTOUT	TOT	ALS	
GF	GA	GF	GA	GF	GA	GF	GA	GF	GA	GF	GA	_
63	64	73	73	51	59	6	2	7	2	200	200	

	Shots by Period										
1st I	PER	2nd	PER	3rc	d PER	(OVER	RTIME		TOTA	LS
SF	SA	SF	SA	SF	SA		SF	SA	SF		SA
818	778	798	848	785	754		44	42	2445	2	422
Powe	er Play:	55-393 ((14.0%)	23rd o	f 28 in A	.HL					
Pena	lty Kill:	367-430	(85.3%)	12th o	f 28 in A	HL					

GRIFFINS 2018-19 SEASON

2004-05 RESULTS

GAME	DATE	OPP/HOME ATT.	SCORE	RECORD
1	10/15	CLE (10,834)	3-2 SOW	1-0-0-0
2	10/16	@ Chi	5-1 W	2-0-0-0
3	10/22	@ Sa	3-1 W	3-0-0-0
4	10/24	@ Sa	4-3 OTW	4-0-0-0
5	10/26	RCH (3,810)	4-0 W	5-0-0-0
6	10/29	CHI (5,320)	1-2 L	5-1-0-0
7	10/30	SA (4,226)	3-4 L	5-2-0-0
8	11/5	HOU (5,127)	3-4 OTL	5-2-1-0
9	11/6	HOU (4,735)	0-1 L	5-3-1-0
10	11/12	HOU (5,077)	1-0 W	6-3-1-0
11	11/13	SA (8,084)	3-2 W	7-3-1-0
12	11/16	CIN (5,515)	2-1 W	8-3-1-0
13	11/18	CHI (4,640)	2-6 L	8-4-1-0
14	11/19	@ Cle	3-2 W	9-4-1-0
15	11/20	CLE (5,561)	5-0 W	10-4-1-0
16	11/24	@ Cin	4-3 SOW	11-4-1-0
17	11/26	CHI (7,291)	1-3 L	11-5-1-0
18	11/27	@ Chi	3-2 OTW	12-5-1-0
19	11/28	CIN (3,650)	2-1 SOW	13-5-1-0
20	12/3	@ Mil	1-0 W	14-5-1-0
21	12/4	UTA (7,638)	2-1 W	15-5-1-0
22	12/7	@ Stj	2-3 L	15-6-1-0
23	12/8	@ Stj	5-4 W	16-6-1-0
24	12/10	@ Cin	3-2 W	17-6-1-0
25	12/11	CHI (7,550)	2-3 L	17-7-1-0
26	12/15	@ Uta	4-2 W	18-7-1-0
27	12/17	@ Uta	1-3 L	18-8-1-0
28	12/18	CLE (6,511)	0-2 L	18-9-1-0
29	12/22	@ Cle	2-3 SOL	18-9-1-1
30	12/23	@ Chi	1-3 L	18-10-1-1
31	12/26	CIN (5,020)	1-2 L	18-11-1-1
32	12/28	CIN (6,094)	4-5 L	18-12-1-1
33	12/31	HAM (9,420)	0-5 L	18-13-1-1
34	1/7	@ Ham	2-5 L	18-14-1-1
35	1/8	@ Cle	0-2 L	18-15-1-1
36	1/9	@ Cle	4-0 W	19-15-1-1
37	1/14	STJ (6,035)	2-3 L	19-16-1-1
38	1/15	MIL (8,500)	2-3 L	19-17-1-1
39	1/21	CHI (6,610)	6-3 W	20-17-1-1
40	1/23	@ Hou	4-3 SOW	21-17-1-1

IFIO			
DATE	OPP/HOME ATT.	SCORE	RECORD
1/26	@ Edm	0-3 L	21-18-1-1
1/27	@ Edm	1-3 L	21-19-1-1
1/29	MIL (8,056)	2-3 L	21-20-1-1
1/31	@ Mtb	0-2 L	21-21-1-1
2/1	@ Mtb	5-1 W	22-21-1-1
2/4	@ Phi	4-1 W	23-21-1-1
2/5	@ Rch	2-4 L	23-22-1-1
2/9	HOU (4,050)	3-1 W	24-22-1-1
2/11	UTA (6,629)	2-5 L	24-23-1-1
2/18	MIL (7,074)	3-2 SOW	25-23-1-1
2/19	@ Cin	0-3 L	25-24-1-1
2/20	PHI (5,178)	1-6 L	25-25-1-1
2/25	MIL (5,850)	4-2 W	26-25-1-1
2/26	SA (10,061)	2-1 OTW	27-25-1-1
2/27	@ Cin	3-2 W	28-25-1-1
3/2	STJ (4,056)	2-3 OTL	28-25-2-1
3/5	@ Chi	3-2 OTW	29-25-2-1
3/6	@ Mil	0-1 L	29-26-2-1
3/7	@ Hou	1-3 L	29-27-2-1
3/9	MTB (4,591)	2-4 L	29-28-2-1
3/11	MTB (6,502)	3-2 OTW	30-28-2-1
3/12	HAM (8,065)	4-1 W	31-28-2-1
3/18	EDM (8,511)	0-2 L	31-29-2-1
3/19	@ Chi	4-3 W	32-29-2-1
3/20	EDM (6,683)	4-1 W	33-29-2-1
3/23	@ Mil	4-3 OTW	34-29-2-1
3/25	@ Hou	3-2 SOW	35-29-2-1
3/26	@ Sa	2-1 W	36-29-2-1
3/27	@ Hou	2-3 L	36-30-2-1
3/29	CLE (5,486)	5-0 W	37-30-2-1
4/1	UTA (9,578)	1-2 SOL	37-30-2-2
4/2	UTA (9,119)	4-3 SOW	38-30-2-2
4/3	@ Ham	1-4 L	38-31-2-2
4/7	@ Sa	7-4 W	39-31-2-2
4/8	@ Uta	4-2 W	40-31-2-2
4/9	@ Uta	3-4 L	40-32-2-2
4/12	@ Mil	1-4 L	40-33-2-2
4/15	CIN (9,125)	4-3 W	41-33-2-2
4/16	SA (10,537)	2-6 L	41-34-2-2
4/17	@ Cin	2-3 L	41-35-2-2
	DATE 1/26 1/27 1/29 1/31 2/1 2/4 2/5 2/9 2/11 2/18 2/19 2/20 2/25 2/26 2/27 3/2 3/3 3/3 3/1 3/12 3/18 3/19 3/12 3/18 3/19 3/20 3/25 3/26 3/27 3/29 4/1 4/2 4/3 4/7 4/8 4/9 4/12 4/15 4/16	DATE OPP/HOME ATT. 1/26 @ Edm 1/27 @ Edm 1/29 MIL (8,056) 1/31 @ Mtb 2/1 @ Mtb 2/1 @ Mtb 2/4 @ Phi 2/5 @ Rch 2/9 HOU (4,050) 2/11 UTA (6,629) 2/18 MIL (7,074) 2/19 @ Cin 2/20 PHI (5,178) 2/25 MIL (5,850) 2/26 SA (10,061) 2/27 @ Cin 3/2 STJ (4,056) 3/5 @ Chi 3/6 @ Mil 3/7 @ Hou 3/9 MTB (4,591) 3/11 MTB (6,502) 3/12 HAM (8,065) 3/18 EDM (8,511) 3/19 @ Chi 3/20 EDM (6,683) 3/23 @ Mil 3/25 @ Hou 3/26 @ Sa 3/27 @ Hou 3/26 @ Sa 3/27 @ Hou 3/29 CLE (5,486) 4/1 UTA (9,578) 4/2 UTA (9,119) 4/3 @ Ham 4/7 @ Sa 4/8 @ Uta 4/9 @ Uta 4/12 @ Mil 4/15 CIN (9,125) 4/16 SA (10,537)	DATE OPP/HOME ATT. SCORE 1/26 @ Edm 0-3 L 1/27 @ Edm 1-3 L 1/29 MIL (8,056) 2-3 L 1/31 @ Mtb 0-2 L 2/1 @ Mtb 5-1 W 2/4 @ Phi 4-1 W 2/5 @ Rch 2-4 L 2/9 HOU (4,050) 3-1 W 2/11 UTA (6,629) 2-5 L 2/18 MIL (7,074) 3-2 SOW 2/19 @ Cin 0-3 L 2/20 PHI (5,178) 1-6 L 2/25 MIL (5,850) 4-2 W 2/26 SA (10,061) 2-1 OTW 3/2 STJ (4,056) 2-3 OTL 3/2 STJ (4,056) 2-3 OTL 3/5 @ Chi 3-2 OTW 3/6 @ Mil 0-1 L 3/7 @ Hou 1-3 L 3/9 MTB (4,591) 2-4 L 3/11 MTB (6,502) 3-2 OTW 3/12 HAM (8,065)

OPENING NIGHT LINEUP

1	MacIntyre	G	19	Himelfarb	F
4	Groulx	D	20	Helmer	D
5	Kronwall	D	22	Ballantyne	D
7	Manlow	F	23	Ellis	F
8	N. Robinson	F	24	Richards	D
9	Kopecky	F	26	Hudler	F
11	Sloan	F	28	Meech	D
13	Lebda	D	31	MacDonald	G
17	T. Jackson	F	33	Karlander	F
12	Vandermeer	F			

1 2 3 7 9 11 13 14	MacIntyre Amadio Insana Manlow Kopecky Sloan Lebda Kip Miller	G D F F F D	20 21 23 25 26 27	Himelfarb Helmer B. Kelly Ellis R. Barnes Hudler Bootland Meech	F D F F F F D
14	Kip Miller	F	28	Meech	D
16	Panzer	F	34	Ayers	G
18	Vandermeer	F	44	Eaton	D



2003-04 SEASON

Regular Season - 2nd of 7 in West Division, 2nd of 14 in Western Conference, 5th of 28 in AHL

Overall: 44-28-8-0, 96 points

Home: 24-10-6-0, 54 points Road: 20-18-2-0, 42 points

Playoffs - Lost in West Division Semifinals

West Division Semifinals – Lost to #3 Chicago, 0-4

General Manager – Bob McNamara Head Coach – Danton Cole Assistant Coaches – Greg Ireland, Derek King Medical Therapist – Rob Snitzer Equipment Manager – Brad Thompson



Player	GP	G	Α	PTS	+/-	PIM	PP	SH	GW	GT	FG	ОТ	UG	SHT	PCT
Picard, Michel	75	17	37	54	2	35	8	0	1	1	5	0	0	185	9.2%
Robinson, Nathan	69	24	26	50	8	41	11	2	6	0	2	0	1	160	15.0%
Hudler, Jiri	57	17	32	49	16	46	4	0	4	0	4	1	1	135	12.6%
Miller, Kevin	74	27	21	48	0	22	11	2	10	0	4	3	0	163	16.6%
Nelson, Jeff	64	14	30	44	13	43	4	0	4	0	3	0	1	124	11.3%
King, Derek	77	9	21	30	-1	19	5	0	1	1	5	0	0	136	6.6%
Boisvert, Hugo	80	9	16	25	-8	48	3	2	1	2	1	1	2	100	9.0%
Richards, Travis	76	2	22	24	1	48	1	0	0	0	1	0	0	95	2.1%
Karlander, Kory	67	10	13	23	5	83	2	1	4	1	1	1	1	97	10.3%
Groulx, Danny	79	8	13	21	20	93	2	0	1	0	5	0	0	120	6.7%
Myrvold, Anders	71	0	21	21	3	94	0	0	0	0	0	0	0	101	0.0%
Barnes, Ryan	69	6	13	19	6	175	0	0	1	0	3	0	0	69	8.7%
Ellis, Matt	64	5	10	15	-4	23	0	0	2	0	2	0	2	139	3.6%
Bootland, Darryl	54	12	2	14	-8	175	2	0	2	0	2	0	0	97	12.4%
Mowers, Mark	16	8	6	14	5	4	3	1	3	0	2	0	1	36	22.2%
Kronwall, Niklas	25	2	11	13	6	20	1	0	0	0	1	0	0	45	4.4%
Kopecky, Tomas	48	6	6	12	-3	28	2	0	2	0	1	0	0	78	7.7%
Van Drunen, Dave	80	2	7	9	4	104	0	0	0	0	1	0	0	86	2.3%
Schneekloth, Aaron	56	1	7	8	5	14	0	0	0	0	1	0	0	35	2.9%
Bonni, Ryan	54	1	6	7	4	98	0	0	0	0	0	0	0	38	2.6%
Sloan, Blake	7	4	2	6	4	4	0	0	2	0	2	0	0	32	12.5%
Himelfarb, Eric	7	2	3	5	6	2	0	0	0	0	0	0	1	12	16.7%
Brisson, David	33	3	1	4	-3	2	0	0	0	0	0	0	0	24	12.5%
Henkel, Jim	15	2	1	3	3	4	0	0	0	0	0	0	0	5	40.0%
Skarperud, Tim	18	2	1	3	1	10	0	0	0	0	0	0	1	12	16.7%
MacDonald, Joey	39	0	3	3	0	4	0	0	0	0	0	0	0	0	0.0%
Ballantyne, Paul	9	1	1	2	-1	6	0	0	0	0	0	0	0	9	11.1%
Lamothe, Marc	43	0	2	2	0	2	0	0	0	0	0	0	0	0	0.0%
Baxter, Jim	2	1	0	1	1	0	1	0	0	0	0	0	0	4	25.0%
Bilotto, Nic	4	0	1	1	0	0	0	0	0	0	0	0	0	6	0.0%
Lebda, Brett	6	0	1	1	-1	0	0	0	0	0	0	0	0	10	0.0%
Joseph, Curtis	1	0	0	0	0	0	0	0	0	0	0	0	0	0	0.0%
Rennette, Tyler	2	0	0	0	-2	0	0	0	0	0	0	0	0	0	0.0%
Rivers, Jamie	2	0	0	0	-1	4	0	0	0	0	0	0	0	9	0.0%
Bench	80					38									
Griffins Totals	80	195	336	531		1279	60	8	44	5	46	6	11	2162	9.0%
Opponent Totals	80	166	294	460		1253	50	10	28	3	34	0	5	2334	7.1%



2003-04 SEASON

-	_						_	A	•	$\overline{}$	ь.
к	13			1 4	Δн	S		Δ	•	()	N
ш		v	J	_	ъ.		_	_	_	${}$	

Goalie	GP	MIN	GAA	W	L	Т	EN	SO	GA	SAVES	SPCT
Joseph, Curtis	1	60:00	1.00	1	0	0	0	0	1	20	0.952
MacDonald, Joey	39	2248:49	1.97	22	12	3	2	6	74	1087	0.936
Lamothe, Marc	43	2534:33	2.06	21	16	5	2	4	87	1061	0.924
Griffins Totals	80	4855:49	2.05	44	28	8	4	10	166	2168	0.929
Opponent Totals	80	4855:49	2.41	28	44	8	8	9	195	1967	0.910

REGULAR SEASON

				So	coring by Period					
1st	PER	2nd	PER	3rd		OVER	RTIME	1	OTAL	S
GF	GA	GF	GA	GF	GA	GF	GA	GI		GA
66	55	65	68	58	43	6	0	195	,	166
					hots by Period			_		_

					Shots by	Period				
1st	PER	2nd	PER	3rd	PER	OVE	RTIME	TOT	ALS	
SF	SA	SF	SA	SF	SA	SF	SA	SF	SA	
682	788	776	802	664	720	40	24	2162	2334	
Powe	er Play:	60-362 (16	5.6%)	T5th of 28	in AHL					
Dona	Hy Ville	22/ 20/ /0	27 00/.1	0+h of 20 in	n A LII					

PLAYOFFS

Player	GP	G	Α	PTS	+/-	PIM	PP	SH	GW	FG	ОТ	UG	SHT	PCT
Hudler, Jiri	4	1	- 5	6	-1	2	1	0	0	0	0	0	11	9.1%
Miller, Kevin	4	3	0	3	-4	5	1	0	0	0	0	0	10	30.0%
Himelfarb, Eric	4	0	3	3	-5	0	Ó	0	0	0	0	0	4	0.0%
King, Derek	4	0	2	2	-1	0	0	0	0	0	0	0	7	0.0%
Nelson, Jeff	4	1	0	1	-3	4	0	0	0	1	0	0	7	14.3%
Richards, Travis	4	1	0	1	-6	2	1	0	0	0	0	0	13	7.7%
Bootland, Darryl	4	0	1	1	0	2	0	0	0	0	0	0	12	0.0%
Myrvold, Anders	4	0	1	1	-5	2	0	0	0	0	0	0	9	0.0%
Bilotto, Nic	1	0	0	0	0	0	0	0	0	0	0	0	0	0.0%
Kopecky, Tomas	1	0	0	0	-3	2	0	0	0	0	0	0	1	0.0%
MacDonald, Joey	1	0	0	0	0	2	0	0	0	0	0	0	0	0.0%
Groulx, Danny	3	0	0	0	1	0	0	0	0	0	0	0	5	0.0%
Robinson, Nathan	3	0	0	0	-3	2	0	0	0	0	0	0	4	0.0%
Barnes, Ryan	4	0	0	0	-3	7	0	0	0	0	0	0	2	0.0%
Boisvert, Hugo	4	0	0	0	-3	8	0	0	0	0	0	0	3	0.0%
Bonni, Ryan	4	0	0	0	-4	8	0	0	0	0	0	0	7	0.0%
Ellis, Matt	4	0	0	0	-2	2	0	0	0	0	0	0	9	0.0%
Karlander, Kory	4	0	0	0	-2	0	0	0	0	0	0	0	1	0.0%
Lamothe, Marc	4	0	0	0	0	4	0	0	0	0	0	0	0	0.0%
Lebda, Brett	4	0	0	0	-3	2	0	0	0	0	0	0	9	0.0%
Picard, Michel	4	0	0	0	-5	2	0	0	0	0	0	0	4	0.0%
Van Drunen, Dave	4	0	0	0	-4	8	0	0	0	0	0	0	5	0.0%
Bench	4					0								
Griffins Totals	4	6	12	18		64	3	0	0	1	0	0	123	4.9%
Opponent Totals	4	17	33	50		74	3	1	4	3	1	0	133	12.8%

PLAYOFFS

Goalie	GP	MIN	GAA	W	L	EN	SO	GA	SAVES	SPCT
Lamothe, Marc	4	199:56	3.60	0	3	1	0	12	97	0.890
MacDonald, Joey	1	39:46	6.04	0	1	0	0	4	19	0.826
Griffins Totals	4	240:58	4.23	0	4	1	0	17	116	0.872
Opponent Totals	4	240:58	1.49	4	0	0	1	6	117	0.951

PLAYOFFS

1st	PER	2nd	PER	3rd F	PER	OVER	RTIME	то	TALS	
GF	GA	GF	GA	GF	GA	GF	GA	GF	GA	
2	7	0	5	4	4	0	1	6	17	

1st F	PER	2nd P	ER	Sh 3rd P	nots by Po ER		RTIME	тот	ALS
SF 32	SA 51	SF 41	SA 46	SF 50	SA 35	SF 0	SA 1	SF 123	SA 133
Powe	r Play: ty Kill:	3-20 (15.0%) 19-22 (86.4%	8th o	f 20 in AHI f 20 in AHI		ŭ	'	123	.55



2003-04 RESULTS

GAME	DATE	OPP/HOME ATT.	SCORE	RECORD	GAME	DATE	OPP/HOME ATT.	SCORE	RECORD
1	10/11	@ Chi	3-2 OTW	1-0-0-0	41	1/14	MTB (3,883)	3-3 T	23-12-6-0
2	10/17	@ Cle	0-2 L	1-1-0-0	42	1/16	CHI (5,613)	4-3 OTW	24-12-6-0
3	10/18	HOU (10,834)	4-2 W	2-1-0-0	43	1/17	STJ (9,069)	2-1 OTW	25-12-6-0
4	10/19	@ Ham	4-3 OTW	3-1-0-0	44	1/21	RCH (4,259)	2-2 T	25-12-7-0
5	10/24	UTA (8,031)	4-1 W	4-1-0-0	45	1/23	SA (6,288)	5-0 W	26-12-7-0
6	10/25	@ Cin	1-4 L	4-2-0-0	46	1/24	CLE (7,773)	4-2 W	27-12-7-0
7	10/26	@ Ham	3-1 W	5-2-0-0	47	1/25	@ Mil	1-1 T	27-12-8-0
8	10/29	TOR (4,023)	3-3 T	5-2-1-0	48	1/30	@ Uta	0-1 L	27-13-8-0
9	10/31	@ Cin	3-2 W	6-2-1-0	49	1/31	@ Uta	5-2 W	28-13-8-0
10	11/1	@ Chi	3-4 L	6-3-1-0	50	2/4	CIN (4,239)	1-0 W	29-13-8-0
11	11/5	CIN (3,808)	1-4 L	6-4-1-0	51	2/6	CHI (6,752)	3-2 W	30-13-8-0
12	11/8	HAM (8,010)	2-2 T	6-4-2-0	52	2/7	@ Cin	1-3 L	30-14-8-0
13	11/11	HOU (6,376)	6-2 W	7-4-2-0	53	2/13	MTB (7,519)	4-0 W	31-14-8-0
14	11/13	SA (3,887)	2-2 T	7-4-3-0	54	2/14	HOU (7,076)	3-0 W	32-14-8-0
15	11/14	@ Mil	4-1 W	8-4-3-0	55	2/16	@ Hou	3-1 W	33-14-8-0
16	11/15	SA (7.069)	0-2 L	8-5-3-0	56	2/18	@ Hou	1-4 L	33-15-8-0
17	11/19	HOU (3,926)	1-3 L	8-6-3-0	57	2/20	HAM (7,102)	2-1 OTW	34-15-8-0
18	11/21	@ Stj	3-1 W	9-6-3-0	58	2/21	MIL (9,027)	2-1 W	35-15-8-0
19	11/22	@ Stj	3-3 T	9-6-4-0	59	2/26	UTA (4,314)	2-0 W	36-15-8-0
20	11/23	@ Tor	3-1 W	10-6-4-0	60	2/27	CHI (7,077)	4-2 W	37-15-8-0
21	11/26	@ Chi	3-0 W	11-6-4-0	61	2/29	PHI (7,527)	3-5 L	37-16-8-0
22	11/28	CHI (7,590)	3-2 W	12-6-4-0	62	3/4	@ Sa	2-3 L	37-17-8-0
23	11/30	@ Cin	2-0 W	13-6-4-0	63	3/5	@ Hou	3-1 W	38-17-8-0
24	12/5	MIL (5,158)	2-1 W	14-6-4-0	64	3/6	@ Sa	2-1 W	39-17-8-0
25	12/6	STJ (9,038)	3-1 W	15-6-4-0	65	3/8	@ Hou	1-4 L	39-18-8-0
26	12/10	@ Cle	3-4 L	15-7-4-0	66	3/12	MIL (8,101)	1-2 L	39-19-8-0
27	12/12	HOU (5,517)	1-2 L	15-8-4-0	67	3/13	CIN (10,834)	1-0 W	40-19-8-0
28	12/13	@ Mil	2-1 W	16-8-4-0	68	3/17	TOR (4,596)	0-6 L	40-20-8-0
29	12/17	SA (4,221)	4-1 W	17-8-4-0	69	3/19	@ Rch	1-2 L	40-21-8-0
30	12/19	@ Mtb	0-3 L	17-9-4-0	70	3/21	@ Phi	3-2 W	41-21-8-0
31	12/21	@ Mtb	4-3 W	18-9-4-0	71	3/24	CIN (6,077)	1-2 L	41-22-8-0
32	12/26	CIN (8,304)	3-0 W	19-9-4-0	72	3/26	@ Uta	0-4 L	41-23-8-0
33	12/27	@ Cin	4-1 W	20-9-4-0	73	3/27	@ Uta	3-4 L	41-24-8-0
34	12/31	UTA (9,079)	0-1 L	20-10-4-0	74	3/31	MIL (6,086)	6-3 W	42-24-8-0
35	1/2	@ Chi	1-4 L	20-11-4-0	75	4/2	CHI (8,024)	0-3 L	42-25-8-0
36	1/3	@ Mil	0-7 L	20-12-4-0	76	4/3	@ Chi	1-2 L	42-26-8-0
37	1/9	UTA (6,044)	2-2 T	20-12-5-0	77	4/4	@ Tor	6-0 W	43-26-8-0
38	1/10	CLE (8,024)	4-3 OTW	21-12-5-0	78	4/9	SA (8,919)	3-2 W	44-26-8-0
39	1/11	@ Sa	6-2 W	22-12-5-0	79	4/10	@ Hou	1-3 L	44-27-8-0
40	1/13	@ Sa	2-1 W	23-12-5-0	80	4/11	@ Sa	3-4 L	44-28-8-0

West Division Semifinals - #2 Grand Rapids lost to #3 Chicago, 0-4

P1	4/16	CHI (4,576)	3-4 OTL	0-1
P2	4/18	CHI (4,210)	0-1 L	0-2
Р3	4/21	@ Chi	1-4 L	0-3
P4	4/23	@ Chi	2-8 L	0-4

OPENING NIGHT LINEUP

4	Groulx	D	20	Rivers	D
5	Kronwall	D	21	Brisson	F
7	Picard	F	23	Ellis	F
8	N. Robinson	F	24	Richards	D
9	King	F	25	R. Barnes	F
10	Mowers	F	27	Bootland	F
12	Boisvert	F	31	MacDonald	G
14	Kev. Miller	F	35	Lamothe	G
17	Van Drunen	D	44	Myrvold	D
18	Konecky	F			

	DEAJON	ПП	W/L	E LINEO	
2	Lebda	D	23	Ellis	F
4	Groulx	D	24	Richards	D
7	Picard	F	25	R. Barnes	F
9	King	F	26	Hudler	F
11	Bonni	D	27	Bootland	F
12	Boisvert	F	31	MacDonald	G
14	Kev. Miller	F	33	Karlander	F
16	J. Nelson	F	35	Lamothe	G
17	Van Drunen	D	42	Himelfarb	F
18	Kopecky	F	44	Myrvold	D

2002-03 SEASON

Regular Season – 1st of 5 in Central Division, 1st of 14 in Western Conference,

2nd of 28 in AHL

Overall: 48-22-8-2, 106 points Home: 22-13-5-0, 49 points Road: 26-9-3-2, 57 points

Playoffs - Lost in Western Conference Finals

Western Quarterfinals – Defeated #8 Wilkes-Barre/Scranton, 3-1 Western Semifinals – Defeated #4 Chicago, 4-0 Western Finals – Lost to #2 Houston, 3-4

General Manager – Bob McNamara Head Coach – Danton Cole Assistant Coaches – Todd Nelson, Derek King Medical Therapist – Rob Snitzer Equipment Manager – Brad Thompson



REGULAR SEASOI		_		D.T.C	,	DIE 6			G147			~-		61.IT	D.C=
Player	GP	G	A	PTS	+/-	PIM	PP		GW	GT	FG	OT	UG	SHT	PCT
Picard, Michel	78	32	52	84	8	34	11	2	6	0	8	1	0	231	13.9%
Mowers, Mark	78	34	47	81	26	47	9	2	9	0	11	0	1	204	16.7%
Roest, Stacy	70	24	48	72	18	28	7	3	5	0	2	1	1	186	12.9%
Williams, Jason	45	23	22	45	5	18	9	1	5	0	2	0	0	183	12.6%
King, Derek	59	13	28	41	14	20	3	0	0	0	1	0	1	120	10.8%
Kopecky, Tomas	70	17	21	38	18	32	3	0	2	0	3	0	2	124	13.7%
Boisvert, Hugo	78	18	13	31	2	68	5	2	1	0	3	0	2	103	17.5%
Collins, Rob	73	11	20	31	12	16	4	0	2	2	2	2	0	120	9.2%
Skarperud, Tim	68	12	17	29	10	23	4	0	1	0	4	0	1	131	9.2%
Richards, Travis	73	6	21	27	31	52	2	1	4	1	1	1	0	101	5.9%
Adams, Bryan	74	8	17	25	7	37	1	1	2	0	2	0	1	121	6.6%
Plante, Philippe	57	11	13	24	23	36	3	1	2	1	3	0	1	70	15.7%
Robinson, Nathan	53	3	14	17	3	24	0	0	2	0	1	0	0	63	4.8%
Van Drunen, Dave	80	3	10	13	31	106	0	0	2	0	1	1	0	61	4.9%
Boileau, Patrick	23	2	11	13	2	39	0	0	1	0	0	0	1	50	4.0%
Brookbank, Sheldon	69	2	11	13	11	136	1	0	1	0	1	0	0	83	2.4%
Avery, Sean	15	6	6	12	2	82	2	0	1	0	2	0	0	55	10.9%
Campbell, Ed	80	0	12	12	12	140	0	0	0	0	0	0	0	67	0.0%
Barnes, Ryan	73	5	6	11	12	151	1	0	1	0	0	0	0	64	7.8%
Groulx, Danny	71	3	7	10	7	52	0	0	0	0	1	0	0	91	3.3%
Bootland, Darryl	16	1	4	5	3	41	0	0	0	0	0	0	0	20	5.0%
Knox, Ryan	9	2	1	3	0	4	1	0	1	0	0	0	0	12	16.7%
Greenough, Nick	18	2	1	3	0	51	0	0	0	0	0	0	0	7	28.6%
Parillo, Nick	1	1	0	1	2	0	0	0	0	0	0	0	1	3	33.3%
Luciuk, Andrew	2	1	0	1	1	4	1	0	0	0	0	0	0	3	33.3%
McCarthy, Jeremiah	11	0	1	1	-2	2	0	0	0	0	0	0	0	6	0.0%
MacDonald, Joey	25	0	1	1	0	2	0	0	0	0	0	0	0	0	0.0%
Lamothe, Marc	60	0	1	1	0	6	0	0	0	0	0	0	0	0	0.0%
Dolyny, Rustyn	1	0	0	0	-1	2	0	0	0	0	0	0	0	1	0.0%
Alban, Chad	2	0	0	0	0	0	0	0	0	0	0	0	0	0	0.0%
Eldred, Matt	2	0	0	0	1	0	0	0	0	0	0	0	0	0	0.0%
Schneekloth, Aaron	2	0	0	0	-1	0	0	0	0	0	0	0	0	1	0.0%
Whitecotton, Dustin	2	0	0	0	0	2	0	0	0	0	0	0	0	4	0.0%
Ballantyne, Paul	7	0	0	0	-1	8	0	0	0	0	0	0	0	2	0.0%
Bench	80					24									
Griffins Totals	80	240	405	645		1287	67	13	48	4	48	6	12	2287	10.5%
Opponent Totals	80	177	297	474		1465	59	11	24	4	32	2	10	2208	8.0%



2002-03 SEASON

			SE		

Goalie	GP	MIN	GAA	W	L	Т	EN	SO	GA	SAVES	SPCT
Lamothe, Marc	60	3438:09	2.13	33	18	8	1	6	122	1469	0.923
MacDonald, Joey	25	1336:40	2.20	14	6	0	2	3	49	537	0.916
Alban, Chad	2	77:05	2.34	1	0	0	0	0	3	25	0.893
Griffins Totals	80	4862:16	2.18	48	24	8	3	9	177	2031	0.920
Opponent Totals	80	4862:16	2.96	24	48	8	2	3	240	2047	0.895

REGULAR SEASON

KEG	OLAR SEA	430N		Scoring by							
1st P	1st PER		2nd PER		3rd PER			-	TOTALS		
GF	GA	GF	GA	GF	GA	GF	GA	(GF.	GA	
69	54	90	71	75	50	6	2		240	177	

1st Pi	:R	2nd PER		Shots by 3rd P		OVER	TIME	TOTAI	LS
SF	SA	SF	SA	SF	SA	SF	SA	SF	SA
725	681	802	738	725	757	35	32	2287	2208
	r Play:	67-446 (15.0%)		22nd of 28 in Al					

Power Play: 67-446 (15.0%) 22nd of 28 in AHL **Penalty Kill:** 303-362 (83.7%) 15th of 28 in AHL

PLAYOFFS

Player	GP	G	Α	PTS	+/-	PIM	PP	SH	GW	FG	OT	UG	SHT	PCT
Roest, Stacy	15	10	6	16	6	8	3	1	5	2	2	1	40	25.0%
King, Derek	15	4	10	14	6	6	0	0	0	1	0	1	34	11.8%
Collins, Rob	15	3	8	11	4	10	3	0	1	1	0	0	39	7.7%
Williams, Jason	15	1	7	8	-6	16	0	0	0	0	0	0	46	2.2%
Mowers, Mark	15	3	4	7	-1	4	1	0	1	2	1	2	26	11.5%
Boisvert, Hugo	15	5	1	6	-1	10	0	1	1	2	0	0	19	26.3%
Bootland, Darryl	15	3	2	5	-1	46	1	0	1	1	0	1	21	14.3%
Picard, Michel	15	3	1	4	0	8	1	0	0	0	0	0	23	13.0%
Brookbank, Sheldon	15	1	3	4	0	28	1	0	0	0	0	0	16	6.3%
Richards, Travis	15	0	4	4	3	6	0	0	0	0	0	0	26	0.0%
Robinson, Nathan	8	0	3	3	5	0	0	0	0	0	0	0	6	0.0%
Adams, Bryan	13	2	0	2	-5	4	0	0	1	0	0	0	25	8.0%
Barnes, Ryan	15	1	1	2	-3	17	0	0	0	0	0	0	12	8.3%
Plante, Philippe	15	0	2	2	-3	10	0	0	0	0	0	0	23	0.0%
Skarperud, Tim	6	0	1	1	-2	0	0	0	0	0	0	0	1	0.0%
Groulx, Danny	7	0	1	1	1	7	0	0	0	0	0	0	2	0.0%
McCarthy, Jeremiah	12	0	1	1	-1	6	0	0	0	0	0	0	2	0.0%
Campbell, Ed	15	0	1	1	-1	22	0	0	0	0	0	0	7	0.0%
Van Drunen, Dave	15	0	1	1	1	12	0	0	0	0	0	0	17	0.0%
MacDonald, Joey	1	0	0	0	0	0	0	0	0	0	0	0	0	0.0%
Kopecky, Tomas	14	0	0	0	-4	6	0	0	0	0	0	0	7	0.0%
Lamothe, Marc	15	0	0	0	0	2	0	0	0	0	0	0	0	0.0%
Bench	15					6								
Griffins Totals	15	36	57	93		234	10	2	10	9	3	5	392	9.2%
Opponent Totals	15	30	50	80		245	4	1	5	6	1	2	447	6.7%

PLAYOFFS

Goalie	GP	MIN	GAA	W	L	EN	SO	GA	SAVES	SPCT
Lamothe, Marc	15	944:54	1.84	10	5	0	1	29	414	0.935
MacDonald, Joey	1	7:33	7.95	0	0	0	0	1	3	0.750
Griffins Totals	15	954:15	1.89	10	5	0	1	30	417	0.933
Opponent Totals	15	954:15	2.26	5	10	4	0	36	356	0.908

PLAYOFFS

1st	PER	2nd	PER	3rd	coring by P PER	OVER	TIME	TOT	ALS
GF 10	GA 9	GF 8	GA 8	GF 15	GA 12	GF	GA 1	GF 36	GA 30
	PER	2nd			Shots by Pe	riod OVER	TIME	TOTA	
SF	SA	SF	SA	SF	SA	SF	SA	SF	SA
		121	154	139	137		27	392	447

Power Play: 10-67 (14.9%) 11th of 20 in AHL Penalty Kill: 59-63 (93.7%) 3rd of 20 in AHL



GRIFFINS 2018-19 SEASON

2002-03 RESULTS

GAME	DATE	OPP/HOME ATT.	SCORE	RECORD	GAME	DATE	OPP/HOME ATT.	SCORE	RECORD
1	10/12	CLE (10,834)	4-6 L	0-1-0-0	41	1/11	SYR (10,076)	5-1 W	23-11-5-2
2	10/18 10/19	HOU (5,232) CHI (5,655)	2-4 L 3-3 T	0-2-0-0 0-2-1-0	42 43	1/15 1/17	BNG (5,022) CIN (7,771)	2-2 T 3-0 W	23-11-6-2 24-11-6-2
3 //	10/19	@ Ham	3-3 I	1-2-1-0	43	1/17	SA (9,542)	4-2 W	25-11-6-2
3 4 5	10/24	HOU (4,771)	2-4 L	1-3-1-0	45	1/22	@ Nor	3-3 T	25-11-7-2
	10/25	@ Rch	2-1 OTW	2-3-1-0	46	1/25	@ Phi	3-1 W	26-11-7-2
6 7	10/26	@ Syr	6-2 W	3-3-1-0	47	1/28	HOU (4,526)	7-0 W	27-11-7-2
8	11/1	CHI (5,448)	4-3 W	4-3-1-0	48	1/29	SA (4,628)	1-2 L	27-12-7-2
9	11/2	MIL (7,290)	3-3 T	4-3-2-0	49	1/31	@ Mil	4-3 W	28-12-7-2
10 11	11/7 11/9	@ Hou @ Uta	2-2 T 2-1 W	4-3-3-0 5-3-3-0	50 51	2/5 2/7	@ Uta NOR (8,383)	3-2 W 1-3 L	29-12-7-2 29-13-7-2
12	11/12	MTB (7,344)	4-0 W	6-3-3-0	52	2/8	CHI (10,834)	4-4 T	29-13-7-2
13	11/15	HOU (6,184)	3-0 W	7-3-3-0		2/9	@ Cle	0-1 L	29-14-8-2
14	11/16	MIL (10,048)	3-2 W	8-3-3-0	53 54	2/12	PHI (5,002)	5-2 W	30-14-8-2
15	11/17	@ Cin	4-3 OTW	9-3-3-0	55	2/14	CIN (7,305)	5-2 W	31-14-8-2
16	11/20	CIN (4,313)	2-2 T	9-3-4-0	56	2/16	@ Rch	7-1 W	32-14-8-2
17	11/22	SA (5,512)		10-3-4-0	57	2/17	@ Syr	4-3 W	33-14-8-2
18	11/23	CLE (7,113)	4-2 W	11-3-4-0	58 59	2/21	CLE (10,096)	3-2 W	34-14-8-2
19 20	11/27 11/28	@ Her @ Bng	3-1 W 1-2 OTL	12-3-4-0 12-3-4-1	60	2/22 2/23	UTA (9,328) @ Hou	1-2 L 6-0 W	34-15-8-2 35-15-8-2
21	11/30	@ Chi	1-2 OTL	12-3-4-1	61	2/26	@ Chi	7-4 W	36-15-8-2
22	12/2	@ Sa	3-5 L	12-4-4-2	62	2/28	@ Sa	3-2 W	37-15-8-2
23	12/4	@ Hou	2-3 L	12-5-4-2	63	3/1	RCH (9,603)	3-1 W	38-15-8-2
24	12/6	UTA (5,463)	2-3 L	12-6-4-2	64	3/2	RCH (6,020)	3-2 W	39-15-8-2
25	12/7	UTA (9,310)	3-2 W	13-6-4-2	65	3/5	SA (5,053)	2-4 L	39-16-8-2
26	12/13	HAM (6,338)	0-4 L	13-7-4-2	66	3/7	@ Sa	3-5 L	39-17-8-2
27 28	12/14 12/17	@ Mtb @ Mtb	3-2 W 4-2 W	14-7-4-2 15-7-4-2	67 68	3/8 3/12	@ Sa @ Uta	4-3 OTW 3-4 L	40-17-8-2 40-18-8-2
29	12/17	SA (5,350)	3-1 W	16-7-4-2	69	3/12	@ Hou	2-1 W	41-18-8-2
30	12/21	@ Cle	1-0 W	17-7-4-2	70	3/15	@ Sa	2-0 W	42-18-8-2
31	12/26	CIN (6,131)	6-1 W	18-7-4-2	71	3/16	@ Chi	0-1 L	42-19-8-2
32	12/27	@ Cin	3-2 OTW	19-7-4-2	72	3/18	@ Cle	2-1 W	43-19-8-2
33	12/28	MIL (8,434)	1-6 L	19-8-4-2	73	3/20	MTB (5,726)	4-3 OTW	44-19-8-2
34 35	12/30 12/31	UTA (5,107) UTA (8,134)	6-2 W 3-4 L	20-8-4-2 20-9-4-2	74 75	3/23 3/28	HOU (8,354)	3-1 W 1-3 L	45-19-8-2 45-20-8-2
36	1/3	@ Chi	4-3 W	21-9-4-2	76	3/29	CHI (10,834) @ Cin	3-2 W	46-20-8-2
37	1/4	@ Mil	3-3 T	21-9-5-2	77	3/30	HER (10,478)	2-0 W	47-20-8-2
38	1/5	@ Cin	4-1 W	22-9-5-2	78	4/2	@ Uta	2-0 W	48-20-8-2
39	1/8	@ Mil	1-2 L	22-10-5-2	79	4/4	@ Uta	2-3 L	48-21-8-2
40	1/10	SYR (6,036)	2-3 L	22-11-5-2	80	4/5	@ Hou	3-6 L	48-22-8-2
	n Quarter	finals - #1 Grand R			ces-Barre/	Scranton			
P1	4/1	16	WBS (4,	236)			3-1 W		1-0
P2	4/1		WBS (5,	529)			2-1 W		2-0
P3	4/1		@ Wbs				2-6 L		2-1 3-1
P4	4/2		@ Wbs	al #4 Chinan	- 40		3-2 W		3- I
P5	<u>1 Semitin</u> 4/2	als - #1 Grand Rap			0, 4-0		4-3 OTW		1-0
P6	4/2	0	CHI (4,5 CHI (4,7	88(3-1 W		2-0
P7	5/1		@ Chi	00)			2-1 W		3-0
P8	5/2		@ Chi				2-0 W		4-0
		#1 Grand Rapids lo							
P9	5/1		HOU (3, HOU (3,	853)			2-3 OTL		0-1
P10	5/1		HOU (3,	720)			3-1 W		1-1
P11	5/1		@ Hou				1-2 L		1-2
P12 P13	5/1 5/1		@ Hou @ Hou				1-2 L 5-4 2OTW		1-3 2-3
P14	5/2		HOU (3,	817)			2-1 OTW		3-3
P15	5/2		HOU (4,	330)			1-2 L		3-4
-	-,-		(./	,					

OPENING NIGHT LINEUP

4 7 9	E. Campbell Picard	D F		Collins Richards	F D F
	King	Ξ.		R. Barnes	
10	Mowers	F	27	Van Drunen	D
11	B. Adams	F	31	MacDonald	F
12	Boisvert	F	33	Dolyny	F
18	Greenough	F	35	Lamothe	G
19	Skarperud	F	59	Groulx	D
20	Boileau	D	82	Kopecky	F
22	Ballantyne	D		. ,	

	CASUN	FIIN	۱LC	: LINEUP	
4	E. Campbell	D	25	R. Barnes	F
5 7	Plante ·	D	27	Van Drunen	D
7	Picard	F	31	MacDonald	G
9	King	F	32	McCarthy	D
10	Mowers	F	35	Lamothe	G
12	Boisvert	F	57	Bootland	F
14	Roest	F	59	Groulx	D
17	S. Brookbank	D	73	Jason Williams	F
23	Collins	F	77	N. Robinson	F
24	Richards	D	82	Kopecky	F



2001-02 SEASON

Regular Season - 1st of 5 in West Division, 2nd of 13 in Western Conference, 4th of 27 in AHL

Overall: 42-27-11-0, 95 points Home: 24-12-4-0, 52 points Road: 18-15-7-0, 43 points

Playoffs - Lost in Western Conference Quarterfinals

Western Quarterfinals - Lost to #7 Chicago, 2-3

General Manager – Bob McNamara Assistant Coach – Gene Reilly Equipment Manager – Brad Thompson **Head Coach** – Bruce Cassidy **Medical Therapist** – Rob Snitzer



REGULAR SEASON	GP.	G	٨	PTS	. /	PIM	PP	СП	GW	GT	FG	ОТ	UG	SHT	PCT
Player Miller, Kip	41	21	A 35	56	+/-	27	PP 5	3 3	GW 5	0	2	01	<u> </u>	97	21.6%
Hymovitz, David	80	15	33	48	16	22	4	1	4	1	3	0	1	215	7.0%
Langfeld, Josh	68	21	16	37	10	29	8	1	3	0	6	1	1	159	13.2%
Bala, Chris	70	21	16	37	11	9	2	2	2	0	5	0	4	152	13.8%
Schastlivy, Petr	31	22	13	35	14	10	6	0	5	0	3	1	0	129	17.1%
Martins, Steve	51	10	21	31	4	66	4	2	0	0	2	0	0	77	13.0%
Boisvert, Hugo	74	11	18	29	18	48	1	0	2	1	3	0	0	100	11.0%
Kwiatkowski, Joel	65	8	21	29	21	94	1	0	4	0	2	0	0	139	5.8%
Richards, Travis	72	6	23	29	15	36	2	0	0	0	2	0	0	119	5.0%
Giroux, Alexandre	70	11	16	27	5	74	2	0	4	1	4	0	0	100	11.0%
Ulmer, Jeff	73	9	17	26	3	65	0	2	3	0	3	0	1	142	6.3%
Murphy, Joe	57	8	14	22	5	24	4	0	1	0	0	0	0	103	7.8%
Vauclair, Julien	71	5	14	19	1	18	2	0	0	0	0	0	1	99	5.1%
Doig, Jason	57	1	17	18	13	103	0	0	0	0	0	0	0	82	1.2%
Gruden, John	57	3	14	17	24	48	1	0	1	0	0	0	0	93	3.2%
Black, James	29	6	10	16	-12	10	1	0	1	0	2	0	0	76	7.9%
Dahlman, Toni	50	6	8	14	4	25	0	0	0	0	2	0	1	80	7.5%
Szysky, Chris	42	4	6	10	3	80	2	0	1	0	0	0	0	49	8.2%
Knox, Ryan	18	3	5	8	-1	10	1	0	0	0	0	0	0	30	10.0%
Skarperud, Tim	10	6	1	7	-4	0	2	1	1	0	2	0	1	31	19.4%
Brookbank, Wade	73	1	6	7	2	337	0	0	0	0	0	0	0	44	2.3%
Kelly, Chris	31	3	3	6	0	20	0	1	1	0	0	0	0	45	6.7%
Gove, David	17	2	4	6	2	8	2	0	0	0	0	0	0	21	9.5%
Chaulk, Colin	13	3	1	4	-2	15	0	0	0	2	0	0	0	26	11.5%
Van Drunen, Dave	48	2	2	4	4	56	0	0	0	0	1	0	1	38	5.3%
Richardson, Bryan	12	1	3	4	-2	4	1	0	0	0	0	0	0	25	4.0%
Ciernik, Ivan	2	2	1	3	1	0	1	0	0	0	0	0	0	5	40.0%
Hull, Jody	3	2	1	3	1	2	1	0	1	0	1	0	0	4	50.0%
Afanasenkov, Dmitry	18	1	2	3	2	2	0	0	1	0	0	0	0	34	2.9%
Collins, Rob	5	0	2	2	-2	0	0	0	0	0	0	0	0	8	0.0%
Nelson, Todd	7	0	2	2	0	8	0	0	0	0	0	0	0	7	0.0%
Chouinard, Mathieu	25	0	2	2	0	0	0	0	0	0	0	0	0	1	0.0%
Prusek, Martin	33	0	2	2	0	0	0	0	0	0	0	0	0	0	0.0%
Matzka, Scott	4	1	0	1	1	2	0	0	1	0	0	0	0	6	16.7%
Mason, Wes	6	1	0	1	0	4	1	0	1	0	1	0	0	10	10.0%
Whitecotton, Dustin	8	1	0	1	5	8	0	0	0	0	0	0	1	19	5.3%
Brookbank, Sheldon	6	0	1	1	-3	24	0	0	0	0	0	0	0	6	0.0%
Shockey, Jonathan	6	0	1	1	0	7	0	0	0	0	0	0	0	7	0.0%
Demidov, Ilja	7	0	1	1	-2	8	0	0	0	0	0	0	0	8	0.0%
Plante, Philippe	1	0	0	0	-1	0	0	0	0	0	0	0	0	2	0.0%
Bayrack, Mike	2	0	0	0	0	0	0	0	0	0	0	0	0	0	0.0%
Ruid, J.C.	3	0	0	0	-2	2	0	0	0	0	0	0	0	5	0.0%
Lajeunesse, Simon	26	0	0	0	0	0	0	0	0	0	0	0	0	0	0.0%
Bench	80					30									
Griffins Totals	80	217	352	569		1335	54	13	42	5	44	2	16	2393	9.1%
Opponent Totals	80	178	293	471		1367	51	4	27	5	35	0	10	2027	8.8%



2001-02 SEASON

REGULAR SEASON

Goalie	GP	MIN	GAA	W	L	Т	EN	SO	GA	SAVES	SPCT
Prusek, Martin	33	1903:22	1.83	18	8	5	4	4	58	772	0.930
Lajeunesse, Simon	26	1533:38	2.11	13	7	5	0	3	54	588	0.916
Chouinard, Mathieu	25	1403:51	2.48	11	12	1	4	2	58	489	0.894
Griffins Totals	80	4858:01	2.20	42	27	11	8	9	178	1849	0.912
Opponent Totals	80	4858:01	2.68	27	42	11	10	10	217	2176	0.909

REGULAR SEASON

1st PER		2nd P			ER	OVE	OVERTIME		TOTALS	
GF	GA	GF	GA	GF	GA	GF	GA	GF	GA	
59	56	81	55	75	67	2	0	217	178	
					hote by F)oriod				

Scoring by Period

1st	PER	2nd	d PER	3rd	PER	OVE	RTIME	TO	TALS
SF	SA	SF	SA	SF	SA	SF	SA	SF	SA
766	646	847	695	754	668	26	18	2393	2027

Power Play: 54-350 (15.4%) 22nd of 27 in AHL Penalty Kill: 279-330 (84.5%) 9th of 27 in AHL

PLAYOFFS

PLATUTES															
Player	GP	G	Α	PTS	+/-	PIM	PP	SH	GW	GT	FG	OT	UG	SHT	PCT
Boisvert, Hugo	5	1	3	4	-1	4	0	0	1	0	1	0	0	6	16.7%
Skarperud, Tim	5	2	1	3	0	0	2	0	0	0	0	0	0	17	11.8%
Hymovitz, David	5	1	2	3	2	0	1	0	0	0	0	0	0	10	10.0%
Kwiatkowski, Joel	5	1	2	3	1	12	1	0	1	0	0	0	0	10	10.0%
Langfeld, Josh	5	2	0	2	-2	0	0	0	0	0	0	0	1	8	25.0%
Kelly, Chris	5	1	1	2	0	5	0	0	0	0	0	0	0	8	12.5%
Spezza, Jason	3	1	0	1	1	2	0	0	0	0	0	0	0	3	33.3%
Gruden, John	5	1	0	1	-2	2	0	0	0	0	0	0	0	9	11.1%
Murphy, Joe	5	1	0	1	-1	0	1	0	0	0	0	0	1	6	16.7%
Chaulk, Colin	2	0	1	1	0	2	0	0	0	0	0	0	0	2	0.0%
Brookbank, Wade	3	0	1	1	1	14	0	0	0	0	0	0	0	1	0.0%
Bala, Chris	4	0	1	1	-3	0	0	0	0	0	0	0	0	6	0.0%
Vauclair, Julien	4	0	1	1	-1	4	0	0	0	0	0	0	0	8	0.0%
Richards, Travis	5	0	1	1	-1	2	0	0	0	0	0	0	0	11	0.0%
Szysky, Chris	5	0	1	1	1	14	0	0	0	0	0	0	0	7	0.0%
Ulmer, Jeff	5	0	1	1	-3	11	0	0	0	0	0	0	0	13	0.0%
Knox, Ryan	1	0	0	0	0	2	0	0	0	0	0	0	0	1	0.0%
Whitecotton, Dustin	1	0	0	0	0	0	0	0	0	0	0	0	0	0	0.0%
Lajeunesse, Simon	2	0	0	0	0	0	0	0	0	0	0	0	0	0	0.0%
Martins, Steve	3	0	0	0	-1	0	0	0	0	0	0	0	0	1	0.0%
Dahlman, Toni	4	0	0	0	-1	0	0	0	0	0	0	0	0	6	0.0%
Doig, Jason	5	0	0	0	-4	18	0	0	0	0	0	0	0	7	0.0%
Prusek, Martin	5	0	0	0	0	2	0	0	0	0	0	0	0	0	0.0%
Van Drunen, Dave	5	0	0	0	2	14	0	0	0	0	0	0	0	6	0.0%
Bench	5					0									
Griffins Totals	5	11	16	27		108	5	0	2	0	1	0	2	146	7.5%
Opponent Totals	5	12	17	29		162	4	0	3	0	4	0	2	101	11.9%

PLAYOFFS

Goalie	GP	MIN	GAA	W	L	EN	SO	GA	SAVES	SPCT
Prusek, Martin	5	277:39	2.16	2	3	1	0	10	86	0.896
Lajeunesse, Simon	2	21:16	2.82	0	0	0	0	1	3	0.750
Griffins Totals	5	300:00	2.40	2	3	1	1	12	89	0.881
Opponents Totals	5	300:00	2.20	3	2	1	0	11	135	0.925

PLAYOFFS

PLAT	PLATURES			_						
1st	PER	2nd	PER		coring t PER	oy Period OVE	RTIME	TO'	TALS	
GF	GA	GF	GA	GF	GA	GF	GA	GF	GA	
1	6	3	2	7	4	0	0	11	12	
	Shots by Period									
1st	PER	2nd	PER		PER		RTIME	TO'	TALS	
SF	SA	SF	SA	SF	SA	SF	SA	SF	SA	
45	39	45	28	56	34	0	0	146	101	
Powe	r Play:	5-20 (25.0%	6)	T2nd of 20 i	n AHL					
	ltv Kill:	13-17 (76.5	%)	17th of 20 ir	n AHL					

2001-02 RESULTS

GAME	DATE	OPP/HOME ATT.	SCORE	RECORD	GAME	DATE	OPP/HOME ATT.	SCORE	RECORD
1	10/5	UTA (10,834)	0-3 L	0-1-0-0	41	1/12	HOU (9,634)	5-2 W	24-14-3-0
2	10/12	@ Ham	4-1 W	1-1-0-0	42	1/16	MTB (4,811)	0-4 L	24-15-3-0
3	10/13	HER (5,836)	2-0 W	2-1-0-0	43	1/18	CIN (9,020)	3-2 W	25-15-3-0
4	10/16	@ Cle	5-3 W	3-1-0-0	44	1/19	@ Mil	2-2 T	25-15-4-0
5	10/19	CHI (5,130)	1-4 L	3-2-0-0	45	1/20	@ Chi	1-0 W	26-15-4-0
6	10/24	CIN (4,735)	10-5 W	4-2-0-0	46	1/23	@ Her	2-1 W	27-15-4-0
7	10/26	CLE (6,102)	4-1 W	5-2-0-0	47	1/25	@ Nor	7-1 W	28-15-4-0
8	10/31	@ Mil	6-3 W	6-2-0-0	48	1/29	MIL (5,233)	4-0 W	29-15-4-0
9	11/2	UTA (5,189)	1-3 L	6-3-0-0	49	1/31	@ Hou	3-3 T	29-15-5-0
10	11/3	MTB (6,210)	7-1 W	7-3-0-0	50	2/2	@ Hou	3-1 W	30-15-5-0
11	11/6	@ Uta	3-5 L	7-4-0-0	51	2/3	@ Chi	1-2 L	30-16-5-0
12	11/9	@ Cin	3-2 W	8-4-0-0	52	2/6	UTA (5,022)	2-3 L	30-17-5-0
13	11/13	CHI (6,841)	3-2 W	9-4-0-0	53	2/8	UTA (8,573)	1-3 L	30-18-5-0
14	11/16	MIL (5,834)	0-1 L	9-5-0-0	54	2/9	HAM (10,247)	1-0 W	31-18-5-0
15	11/17	MIL (6,848)	4-0 W	10-5-0-0	55	2/10	@ Chi	2-5 L	31-19-5-0
16	11/18	@ Rch	5-1 W	11-5-0-0	56	2/15	HAM (8,117)	2-0 W	32-19-5-0
17	11/21	@ Wbs	3-0 W	12-5-0-0	57	2/16	UTA (9,331)	2-1 W	33-19-5-0
18	11/23	CHI (8,353)	2-1 W	13-5-0-0	58	2/20	HOU (5,029)	0-2 L	33-20-5-0
19	11/24	@ Cin	3-4 L	13-6-0-0	59	2/22	HOU (7,570)	3-3 T	33-20-6-0
20	11/28	CHI (4,861)	1-3 L	13-7-0-0	60	2/23	@ Mil	1-1 T	33-20-7-0
21	11/30	HOU (5,427)	3-1 W	14-7-0-0	61	2/24	UTA (7,201)	9-1 W	34-20-7-0
22	12/1	HOU (5,713)	6-4 W	15-7-0-0	62	2/27	@ Mtb	2-1 W	35-20-7-0
23	12/5	NOR (4,882)	6-2 W	16-7-0-0	63	3/1	RCH (7,117)	0-1 L	35-21-7-0
24	12/7	CHI (8,536)	5-4 W	17-7-0-0	64	3/2	MIL (8,170)	1-0 W	36-21-7-0
25	12/8	@ Cle	5-7 L	17-8-0-0	65	3/6	@ Hou	0-0 T	36-21-8-0
26	12/9	@ Ham	2-7 L	17-9-0-0	66	3/7	@ Hou	1-2 L	36-22-8-0
27	12/12	@ Uta	2-1 OTW	18-9-0-0	67	3/9	@ Mil	3-3 T	36-22-9-0
28	12/14	@ Uta	2-4 L	18-10-0-0	68	3/13	MTB (5,589)	2-1 W	37-22-9-0
29	12/15	CIN (6,822)	2-2 T	18-10-1-0	69	3/15	@ Mtb	0-5 L	37-23-9-0
30	12/19	@ Mtb	3-2 W	19-10-1-0	70	3/16	@ Uta	1-1 T	37-23-10-0
31	12/21	CHI (6,123)	6-3 W	20-10-1-0	71	3/20	MIL (6,407)	1-1 T	37-23-11-0
32	12/22	CLE (5,714)	1-3 L	20-11-1-0	72	3/22	@ Mil	4-3 OTW	38-23-11-0
33	12/28	@ Cin	0-3 L	20-12-1-0	73	3/23	WBS (9,523)	3-2 W	39-23-11-0
34	12/29	HOU (7,776)	3-3 T	20-12-2-0	74	3/27	@ Rch	0-3 L	39-24-11-0
35	12/31	MIL (8,056)	4-2 W	21-12-2-0	75	3/29	@ Mil	1-3 L	39-25-11-0
36	1/2	@ Chi	3-4 L	21-13-2-0	76	3/30	RCH (10,834)	0-3 L	39-26-11-0
37	1/4	@ Hou	1-3 L	21-14-2-0	77	4/3	@ Uta	1-3 L	39-27-11-0
38	1/6	@ Hou	2-2 T	21-14-3-0	78	4/5	@ Uta	2-1 W	40-27-11-0
39	1/10	@ Chi	7-3 W	22-14-3-0	79	4/6	@ Chi	3-2 W	41-27-11-0
40	1/11	MTB (8,617)	3-1 W	23-14-3-0	80	4/7	@ Mtb	5-2 W	42-27-11-0

Western Quarterfinals - #2 Grand Rapids lost to #7 Chicago, 2-3

P1	4/13	CHI (5,023)	4-1 W	1-0
P2	4/15	CHI (4,418)	1-5 L	1-1
P3	4/17	@ Chi	1-2 L	1-2
P4	4/19	@ Chi	3-0 W	2-2
P5	4/21	CHI (5.165)	2-4 L	2-3

OPENING NIGHT LINEUP

•	JI LITING		.	LINE	
3	Vauclair	D	22	C. Kelly	F
4	Gruden	D	23	Murphy	F
5	W. Brookbank	D	24	Richards	D
9	Kip Miller	F	25	Prusek	G
11	Boisvert	F	26	Bala	F
12	Black	F	29	Doig	D
16	Hymovitz	F	44	Kwiatkowski	D
17	Szysky	F	49	M. Chouinard	G
19	Schastlivy	F	61	Dahlman	F
20	Ulmer	F			

	PLASON	1111		L LINLO	Г
3	Vauclair	D	23	Murphy	F
4	Gruden	D	24	Richards	D
7	Skarperud	F	25	Prusek	G
11	Boisvert	F	26	Bala	F
15	Martins	F	27	Van Drunen	D
16	Hymovitz	F	29	Doig	D
17	Szysky	F	30	Lajeunesse	G
20	Ulmer	F	44	Kwiatkowski	D
21	Langfeld	F	61	Dahlman	F
22	C. Kelly	F	79	Spezza	F



2000-01 SEASON

Regular Season - 1st of 6 in Eastern Conference, 1st of 11 in IHL

Overall: 53-22-7, 113 points Home: 31-7-3, 65 points Road: 22-15-4, 48 points

<u>Playoffs – Lost in Eastern Conference Finals</u> Eastern Semifinals – Defeated #4 Cleveland, 4-0

Eastern Finals - Lost to #2 Orlando, 2-4

General Manager – Bob McNamara Assistant Coach – Danton Cole Equipment Manager – Rob Flahiff **Head Coach** – Bruce Cassidy **Medical Therapist** – Rob Snitzer



REGILIAR SEASON

REGULAR SEASON												
Player	GP	G	Α	PTS	+/-	PIM	PP	SH	GW	FG	SHT	PCT
King, Derek	76	32	51	83	38	19	10	3	3	4	237	13.5%
Butsayev, Viacheslav	75	33	35	68	38	65	5	3	5	5	238	13.9%
Ciernik, Ivan	66	27	38	65	41	53	5	2	6	3	170	15.9%
Roberts, Dave	72	27	36	63	29	47	7	0	5	5	192	14.1%
White, Todd	64	22	32	54	16	20	6	1	5	3	150	14.7%
Patterson, Ed	70	19	23	42	11	90	5	2	3	4	139	13.7%
Neil, Chris	78	15	21	36	17	354	3	1	2	4	91	16.5%
Miller, Kip	34	16	19	35	14	12	4	2	2	5	82	19.5%
Richards, Travis	75	5	30	35	38	42	2	1	2	2	105	4.8%
Oliver, David	51	14	17	31	5	35	2	0	4	1	110	12.7%
Szysky, Chris	70	15	13	28	6	108	1	1	3	2	86	17.4%
Gorovikov, Konstantin	68	7	19	26	2	48	1	0	1	2	119	5.9%
Schastlivy, Petr	43	10	14	24	-5	10	2	1	1	2	135	7.4%
Kwiatkowski, Joel	77	4	17	21	27	58	0	0	2	0	123	3.3%
Gagnon, Sean	70	4	16	20	17	226	0	1	0	1	109	3.7%
Crowley, Mike	22	4	12	16	9	10	2	1	1	1	56	7.1%
Bouchard, Joel	19	3	9	12	7	8	0	0	1	1	42	7.1%
Aldridge, Keith	36	3	8	11	10	99	0	0	1	0	74	4.1%
Berens, Sean	37	3	8	11	11	26	0	0	0	0	49	6.1%
Gruden, John	34	2	6	8	3	18	0	1	0	0	58	3.4%
Van Drunen, Dave	36	2	5	7	25	24	0	0	0	0	43	4.7%
Demidov, Ilja	54	1	4	5	3	65	0	0	0	0	39	2.6%
Millar, Craig	12	1	2	3	-2	2	0	0	0	0	18	5.6%
Fountain, Mike	52	0	3	3	0	4	0	0	0	0	0	0.0%
MacLean, Cail	16	2	0	2	-3	0	0	0	1	1	18	11.1%
Wood, Derek	6	1	1	2	-1	2	0	0	0	0	4	25.0%
Stewart, Bobby	7	0	2	2	0	0	0	0	0	0	3	0.0%
Harrold, Josh	14	0	2	2	0	4	0	0	0	0	21	0.0%
McSorley, Marty	14	0	2	2	6	36	0	0	0	0	9	0.0%
Hall, Mike	7	1	0	1	-2	0	0	0	0	1	10	10.0%
Emmons, John	9	1	0	1	-3	4	0	0	0	0	11	9.1%
Maurice, Mike	6	0	1	1	2	0	0	0	0	0	4	0.0%
DaCosta, Jeff	1	0	0	0	-1	2	0	0	0	0	0	0.0%
Daigle, Sylvain	1	0	0	-	0	0	0	0	0	-	0	0.0%
Pavlikovsky, Rastislav	2	0	0	0	0	0	0	0	0	0	0 4	0.0%
Brule, Eric	2	0	0	0	-1	2	0	0	0	0	6	
Hnidy, Shane	2	0	0	0	3	2	0	0	0	0	3	0.0%
Rivers, Jamie	2	0	0	0	3 1	0	0	0	0	0	0	0.0%
Tremblay, J.F.	3	0	0	0	0	2	0	0	0	0	0	0.0%
Alban, Chad Lambert, Judd	3	0	0	0	0	0	0	0	0	0	0	0.0%
Plante, Philippe	3	0	0	0	2	0	0	0	0	0	6	0.0%
Grimes, Kevin	5	0	0	0	1	4	0	0	0	0	1	0.0%
Hocking, Justin	6	0	0	0	-2	12	0	0	0	0	5	0.0%
Blanchard, Sean	10	0	0	0	4	7	0	0	0	0	9	0.0%
Chouinard, Mathieu	28	0	0	0	0	2	0	0	0	0	0	0.0%
Bench	82	5	U	5	U	18	U	U	5	U	U	0.0 /0
Griffins Totals	82	279	446	725		1540	55	20	53	47	2579	10.8%
Opponent Totals	82	196	320	516		1484	53	8	25	34	2267	8.6%
Opponent rotais	02	130	320	510		1704	23	0	23	J-4	2201	0.0 /0



2000-01 SEASON

GULA		

Goalie	GP	MIN	GAA	W	L	OTP	EN	SO	GA	SAVES	SPCT
Alban, Chad	3	180:00	1.33	2	1	0	0	1	4	81	0.953
Fountain, Mike	52	3004:39	2.08	34	10	6	1	6	104	1269	0.924
Chouinard, Mathieu	28	1566:43	2.64	17	7	1	1	1	69	637	0.902
Lambert, Judd	3	148:02	3.65	0	3	0	0	0	9	55	0.859
Daigle, Sylvain	1	60:00	5.00	0	1	0	0	0	5	29	0.853
Griffins Totals	82	4978:17	2.36	53	22	7	2	8	196	2071	0.914
Opponent Totals	82	4978:17	3.36	25	48	5	11	1	279	2305	0.894

REGULAR SEASON

MEGG	JEAN JEA	15011			Sc	orina h	y Period				
1st P	ER	2nd	PER	3rd I			RTIME	SHOO	TOUT	тот	ALS
GF	GA	GF	GA	GF	GA	GF	GA	GF	GA	GF	GA
80	55	90	82	102	52	2	4	5	3	279	196

					Shots by Per	iod			
1st P	ER	2nd	PER	3rd	PER	OVE	RTIME	TOT	ALS
SF	SA	SF	SA	SF	SA	SF	SA	SF	SA
880	695	879	805	785	734	35	30	2579	2264
Pow	er Plav:	55-300 (1	18.3%)	2nd of	11 in IHL				

Power Play: 55-300 (18.3%) 2nd of 11 in IHL **Penalty Kill:** 299-352 (84.9%) 4th of 11 in IHL

PLAYOFFS

Player	GP	G	Α	PTS	+/-	PIM	PP	SH	GW	FG	SHT	PCT
Miller, Kip	10	5	8	13	0	2	1	0	0	3	25	20.0%
Ciernik, Ivan	10	5	6	11	6	26	0	0	1	1	30	16.7%
King, Derek	10	5	5	10	2	4	3	1	1	1	32	15.6%
Oliver, David	10	6	2	8	3	8	0	0	1	0	22	27.3%
Schastlivy, Petr	7	4	4	8	3	0	1	0	0	0	26	15.4%
White, Todd	10	4	4	8	4	10	0	0	3	0	18	22.2%
Butsayev, Viacheslav	10	1	5	6	2	18	0	0	0	0	31	3.2%
Gagnon, Sean	10	2	3	5	7	30	0	1	0	0	10	20.0%
Gruden, John	10	1	4	5	8	8	0	0	0	0	9	11.1%
Patterson, Ed	10	1	4	5	4	17	0	0	0	0	7	14.3%
Richards, Travis	10	0	5	5	-2	8	0	0	0	0	24	0.0%
Neil, Chris	10	2	2	4	2	22	1	0	0	0	9	22.2%
Roberts, Dave	10	1	2	3	2	8	0	0	0	0	17	5.9%
Szysky, Chris	7	0	2	2	2	13	0	0	0	0	9	0.0%
Fountain, Mike	8	0	2	2	0	0	0	0	0	0	0	0.0%
Aldridge, Keith	10	0	2	2	7	8	0	0	0	0	18	0.0%
Kwiatkowski, Joel	10	1	0	1	0	4	0	0	0	1	18	5.6%
Demidov, Ilja	2	0	1	1	4	21	0	0	0	0	0	0.0%
Van Drunen, Dave	10	0	1	1	7	22	0	0	0	0	7	0.0%
Chouinard, Mathieu	3	0	0	0	0	0	0	0	0	0	0	0.0%
Berens, Sean	4	0	0	0	0	0	0	0	0	0	4	0.0%
Bench	10					0						
Griffins Totals	10	38	62	100		229	6	2	6	6	316	12.0%
Opponent Totals	10	26	37	63		198	7	4	4	4	292	8.9%

PLAYOFFS

Goalie	GP	MIN	GAA	W	L	EN	SO	GΑ	SAVES	SPCT
Chouinard, Mathieu	3	134:46	1.78	1	1	1	0	4	58	0.935
Fountain, Mike	8	521:45	2.41	5	3	0	1	21	208	0.908
Griffins Totals	10	658:18	2.37	6	4	1	1	26	266	0.911
Opponent Totals	10	658:18	3.46	4	6	2	1	38	278	0.880

PLAYOFFS

Scoring by Peri 3rd PER	OVERTIME	TOTALS	
		TOTALS	
GF GA	GF GA	GF GA	
11 10	0 2	38 26	
	11 10	GF GA GF GA 11 10 0 2	

1st PER	2nd	PER	3rd P	PER	OVE	RTIME	TO	TOTALS		
SF SA	SF	SA	SF	SA	SF	SA	SF	SA		
109 86	104	78	78	104	25	24	316	292		

 Power Play:
 6-49 (12.2%)
 5th of 8 in IHL

 Penalty Kill:
 51-58 (87.9%)
 3rd of 8 in IHL



2000-01 RESULTS

GAME	DATE	OPP/HOME ATT.	SCORE	RECORD	GAME	DATE	OPP/HOME ATT.	SCORE	RECORD
1	10/6	CLE (10,834)	4-3 SOW	1-0-0	42	1/20	@ Mil	2-3 SOP	31-7-4
2	10/11	@ Cle	5-4 W	2-0-0	43	1/23	KC (6,114)	4-3 SOW	32-7-4
3	10/13	@ Det	5-4 W	3-0-0	44	1/26	UTA (9,098)	4-1 W	33-7-4
4	10/14	@ Chi	3-1 W	4-0-0	45	1/27	ORL (10,834)	2-3 L	33-8-4
5	10/20	MTB (6,168)	1-3 L	4-1-0	46	2/1	@ Orl	3-2 SOW	34-8-4
6	10/21	ORL (7,614)	1-0 W	5-1-0	47	2/2	@ Orl	1-2 L	34-9-4
7	10/25	@ Mil	1-2 OTP	5-1-1	48	2/4	@ Cle	1-4 L	34-10-4
8	10/27	MIL (6,540)	3-2 W	6-1-1	49	2/6	@ Cin	0-3 L	34-11-4
9	10/28	@ Det	6-2 W	7-1-1	50	2/9	@ Cin	2-4 L	34-12-4
10	11/3	CIN (7,012)	5-1 W	8-1-1	51	2/10	UTA (10,226)	3-1 W	35-12-4
11	11/4	CIN (7,924)	6-3 W	9-1-1	52	2/11	HOU (8,134)	5-2 W	36-12-4
12	11/10	CLE (7,341)	4-2 W	10-1-1	53	2/14	ORL (6,357)	3-4 SOP	36-12-5
13	11/11	UTA (8,111)	4-2 W	11-1-1	54	2/16	@ Kc	7-5 W	37-12-5
14	11/17	MTB (8,034)	1-2 SOP	11-1-2	55	2/17	@ Kc	2-1 W	38-12-5
15	11/18	@ Uta	2-3 L	11-2-2	56	2/18	DET (8,102)	1-2 L	38-13-5
16	11/19	@ Mtb	1-3 L	11-3-2	57	2/21	CIN (6,605)	5-0 W	39-13-5
17	11/22	@ Orl	1-2 OTP	11-3-3	58	2/23	MIL (9,428)	3-5 L	39-14-5
18	11/24	CLE (8,018)	3-1 W	12-3-3	59	2/24	HOU (10,634)	5-2 W	40-14-5
19	11/25	CIN (7,822)	3-0 W	13-3-3	60	2/27	HOU (6,123)	5-2 W	41-14-5
20	11/28	@ Mil	3-2 W	14-3-3	61	3/1	@ Hou	2-3 L	41-15-5
21	12/1	@ Mtb	1-3 L	14-4-3	62	3/3	@ Cle	3-5 L	41-16-5
22	12/2	@ Mtb	3-2 W	15-4-3	63	3/4	@ Mil	6-5 W	42-16-5
23	12/7	CIN (6,244)	5-4 OTW	16-4-3	64	3/7	MTB (6,444)	2-3 L	42-17-5
24	12/8	@ Mil	4-0 W	17-4-3	65	3/9	CHI (9,012)	9-3 W	43-17-5
25	12/10	@ Chi	5-2 W	18-4-3	66	3/10	CHI (10,834)	3-4 L	43-18-5
26	12/13	MIL (6,192)	4-2 W	19-4-3	67	3/13	DET (6,101)	4-1 W	44-18-5
27	12/15	@ Cle	5-4 OTW	20-4-3	68	3/15	ORL (6,793)	4-1 W	45-18-5
28	12/16	KC (9,269)	3-4 L	20-5-3	69	3/17	@ Cle	2-4 L	45-19-5
29	12/20	@ Uta	1-2 L	20-6-3	70	3/18	@ Hou	7-3 W	46-19-5
30	12/22	KC (8,464)	5-3 W	21-6-3	71	3/23	@ Orl	1-4 L	46-20-5
31	12/26	CHI (8,270)	6-3 W	22-6-3	72	3/25	@ Det	4-2 W	47-20-5
32	12/27	@ Chi	6-2 W	23-6-3	73	3/28	UTA (6,991)	2-1 SOW	48-20-5
33	12/28	@ Mil	4-1 W	24-6-3	74	3/29	ORL (7,832)	2-3 OTP	48-20-6
34	12/30	MIL (7,807)	2-1 W	25-6-3	75	3/31	@ Cin	5-2 W	49-20-6
35	12/31	CHI (8,116)	4-1 W	26-6-3	76	4/1	@ Cle	8-0 W	50-20-6
36	1/5	@ Det	5-3 W	27-6-3	77	4/4	@ Uta	3-4 OTP	50-20-7
37	1/10	CIN (6,173)	4-3 W	28-6-3	78	4/6	@ Uta	2-1 W	51-20-7
38	1/12	DET (10,834)	1-0 W	29-6-3	79	4/7	DET (10,834)	6-0 W	52-20-7
39	1/13	@ Chi	2-4 L	29-7-3	80	4/13	@ Det	2-4 L	52-21-7
40	1/17	MTB (6,122)	1-0 SOW		81	4/14	@ Kc	4-2 W	53-21-7
41	1/19	MIL (9,505)	3-1 W	31-7-3	l 82	4/15	@ Kc	4-5 L	53-22-7
		finals - #1 Gran			#4 Cleve	land, 4			
P1	4/		CLE (7,1	44)			5-1 W		1-0
P2	4/		CLE (7,4	.31)			7-4 W		2-0
P3	4/		@ Cle				2-1 W		3-0
P4	4/	25	@ Cle				3-0 W		4-0
<u>Ea</u> ster		s - #1 Grand Raj			ndo, 2-4	<u></u>			
P5	5/:	3	ORL (5,0				3-4 3OTL		0-1
P6	5/		@ Orl	•			4-2 W		1-1
P7	5/		@ Orl				3-5 L		1-2
P8	5/9		ORL (5,4				3-4 OTL		1-3
P9		10	ORL (5,0				8-3 W		2-3
P10	5/	12	@ Orl	*			0-2 L		2-4

OPENING NIGHT LINEUP

7	King	F	23	Patterson	F
8	Neil	F	24	Richards	D
9	Roberts	F	28	Butsayev	F
11	Szysky	F	32	Cierník	F
12	White	F	35	Dimaline	G
17	Emmons	F	42	J. Bouchard	D
18	Gorovikov	F	44	Kwiatkowski	D
19	Schastlivy	F	49	M. Chouinard	J G
20	Crowley	D	77	Demidov	D
22	Harrold	D			

SEASON FINALE LINEUP

_					
4	Gruden	D	26	Oliver	F
5	Aldridge	D	27	Van Drunen	D
6	S. Gagnon	D		Butsayev	F
7	King	F	30	Fountain	G
8	Neil	F	32	Ciernik	F
9	Roberts	F	37	Kip Miller	F
12	White	F	44	Kwiatkowski	D
19	Schastlivy	F	49	M. Chouinard	l G
23	Patterson	F	77	Demidov	D
24	Richards	D			

1999-00 SEASON

Regular Season - 1st of 7 in Eastern Conference, 2nd of 13 in IHL

Overall: 51-22-9, 111 points Home: 26-12-3, 55 points Road: 25-10-6, 56 points

Playoffs - Lost in Turner Cup Finals

Eastern Semifinals - Defeated #4 Cleveland, 4-2 Eastern Finals - Defeated #3 Cincinnati, 4-1 Turner Cup Finals - Lost to #1 Chicago, 2-4

General Manager – Bob McNamara Head Coach – Guy Charron

Assistant Coaches - Curtis Hunt, Danton Cole, Kelly Miller

Medical Therapist – Rob Snitzer Equipment Manager – Tim Paris



REGULAR SEASON

REGULAR SEASON												
Player	GP	G	Α	PTS	+/-	PIM	PP	SH	GW	FG	SHT	PCT
Picard, Michel	65	33	35	68	29	50	3	2	4	8	163	20.2%
Butsayev, Viacheslav	68	28	35	63	21	85	4	2	4	2	207	13.5%
Miller, Kevin	63	20	34	54	15	51	7	0	3	3	175	11.4%
King, Derek	52	19	30	49	20	25	7	0	4	2	164	11.6%
Sarault, Yves	62	17	26	43	9	77	1	1	4	4	192	8.9%
Patterson, Ed	74	20	21	41	19	141	6	1	3	4	142	14.1%
Schastlivy, Petr	46	16	12	28	-2	10	3	0	6	3	142	11.3%
Richards, Travis	71	5	23	28	29	47	2	0	0	1	97	5.2%
Emmons, John	64	10	16	26	10	78	1	1	2	2	102	9.8%
Rachunek, Karel	62	6	20	26	18	64	2	0	2	1	92	6.5%
Ciernik, Ivan	66	13	12	25	5	64	4	Ö	1	3	129	10.1%
Gorovikov, Konstantin	57	9	14	23	15	30	1	1	4	1	78	11.5%
Gruden, John	50	5	17	22	4	24	2	0	1	1	90	5.6%
Neil, Chris	51	9	10	19	9	301	2	Ö	1	2	55	16.4%
Nelson, Todd	73	2	15	17	36	47	ō	ő	Ó	0	78	2.6%
Plante, Philippe	63	3	11	14	17	24	Ö	Ö	1	1	88	3.4%
Rumble, Darren	29	3	10	13	3	20	2	0	ò	Ö	37	8.1%
Shafranov, Konstantin	24	3	8	11	0	15	2	1	1	0	32	9.4%
Karlander, Kory	22	5	5	10	3	31	0	i	ò	1	29	17.2%
Szysky, Chris	32	5	4	9	10	44	1	Ö	0	i	55	9.1%
Petrovicky, Robert	7	5	3	8	-4	4	2	1	0	i	24	20.8%
Miller, Kelly	26	4	4	8	11	8	0	Ö	0	1	45	8.9%
McBain, Jason	16	i	6	7	5	23	ő	0	ő	Ö	37	2.7%
Baseggio, Dave	15	Ö	7	7	7	6	0	0	0	0	15	0.0%
Van Drunen, Dave	36	ő	6	6	6	76	ő	ő	ő	Õ	37	0.0%
Pavlikovsky, Rastislav	15	Ö	5	5	-3	24	Ö	0	0	0	22	0.0%
Maurice, Mike	6	1	2	3	2	5	ő	0	ő	1	7	14.3%
Kenny, Shane	24	i	1	2	-4	38	Ö	0	0	Ö	25	4.0%
Goldmann, Erich	26	i	i	2	-1	15	ő	0	ő	Õ	20	5.0%
Kochan, Dieter	2	Ö	i	1	Ö	0	Ö	Ö	Ö	0	0	0.0%
Wallace, Buddy	4	ő	i	i	3	4	ő	ő	ő	Ŏ	4	0.0%
Sryubko, Andrei	28	0	i	1	-2	109	Ö	0	0	Ö	22	0.0%
Fountain, Mike	36	ő	i	i	0	4	ő	0	ő	Ŏ	0	0.0%
Hurme, Jani	52	0	1	1	0	30	0	0	0	0	0	0.0%
Beaubien, Frederick	1	ő	ò	ò	ő	0	Õ	ő	ő	ő	Ö	0.0%
Pinfold, Dennis	i	0	0	0	-1	7	0	Ö	0	0	0	0.0%
Cole, Danton	2	ő	ő	0	1	ó	0	ő	0	Ö	2	0.0%
Metcalfe, Jason	2	0	0	0	1	9	0	0	0	0	1	0.0%
Shevalier, Jeff	2	0	0	0	Ó	ő	0	ő	0	0	5	0.0%
Norris, Warren	3	0	0	0	-1	0	0	0	0	0	0	0.0%
Grimes, Kevin	4	0	0	0	-1	13	0	0	0	0	0	0.0%
Bench	82	10	U	10	-1	22	U	U	10	U	U	0.0 70
Griffins Totals	82	254	398	652		1625	52	11	51	43	2413	10.5%
Opponent Totals	82	200	336	536		1607	61	6	31	39	2256	8.9%
Opponent rotals	02	200	220	220		1007	01	U	31	22	2230	0.7 /0

REGULAR SEASON

Goalie	GP	MIN	GAA	W	L	SOP	EN	SO	GA	SAVES	SPCT
Kochan, Dieter	2	93:27	0.64	1	0	1	0	0	1	32	0.970
Hurme, Jani	52	2948:21	2.18	29	15	4	2	4	107	1240	0.921
Fountain, Mike	36	1850:43	2.50	21	7	4	3	3	77	780	0.910
Beaubien, Frederick	1	14:45	4.07	0	0	0	0	0	1	4	0.800
Griffins Totals	82	4920:00	2.44	51	22	9	5	7	200	2056	0.911
Opponent Totals	82	4920:00	3.10	31	41	10	11	3	254	2169	0.899



1999-00 SEASON

DEC. AD CEACON		_	,,,	,, ,,		911				
REGULAR SEASON			Scorin	g by Pe	riod					
1st PER	2nd PE	R	3rd PER	•		SHOOT	OUT		TOT	ALS
GF GA		GA	GF GA				GA		GF	GA
74 72	77	70	93 49			10	9		254	200
1-4 DED	2 m al DEI	n		by Per	lod	TOTAL				
1st PER	2nd PE		3rd PER			TOTALS				
SF SA	SF 926	SA	SF SA		2	SF 412 27	SA			
842 776 Power Plav:	826 7 52-363 (14.		745 69! of 13 in IH			413 22	247			
Penalty Kill:	314-375 (83	37%) 311th	of 13 in							
,	311373 (02)., ,o, 11cl	101 13 111							
PLAYOFFS Player	GP	G A	PTS	+/-	PIM	PP	SH	GW	FG SH	т РСТ
	17	11 7		1	30	5	0	1		6 23.9%
Miller, Kevin Picard, Michel	17	8 10		-4	4	2	0	2		0 13.3%
Butsayev, Viaches		4 12		4	24	2	0	0		4 9.1%
Schastlivy, Petr	17	8 7		9	6	1	Ö	2		8 13.8%
King, Derek	17	7 8		-4	8	4	Ō	0	0 7	5 9.3%
Sarault, Yves	17	7 4		8	32	0	1	2		4 13.0%
Richards, Travis	17	1 7	8	2	18	1	0	0		9 3.4%
McBain, Jason	15 6	2 5	7	2 8	12	0	0	0		0 6.7% 1 0.0%
Ciernik, Ivan	15	0 6		8 1	2 6	0	0	0		1 0.0% 8 0.0%
Baseggio, Dave Szysky, Chris	15	2 3		3	45	0	0	1		7 11.8%
Gruden, John	12	1 4		0	8	ő	Ŏ	Ó		4 7.1%
Emmons, John	16	1 4	5	ĭ	28	Ŏ	Ŏ	Ĭ		8 5.6%
Rachunek, Karel	9	0 5	5 5	5 2	6	0	0	0		3 0.0%
Patterson, Ed	5	4 (2	2	2	0	1		2 33.3%
Plante, Philippe	14	2 (9	4	0	0	0		5 13.3%
Maurice, Mike Neil, Chris	3 8	0 2	2 2	1 -1	0 24	0	0	0	0	2 0.0% 8 0.0%
Hurme, Jani	17	0 2		0	4	0	0	0	0	0.0%
Nelson, Todd	17	0 2		7	10	Ö	Ö	Ö		3 0.0%
Gorovikov, Konst		ĭ		ź	4	ŏ	ŏ	ŏ		1 9.1%
Miller, Kelly	7	0 1		-1	2	0	0	0		0.0%
Fountain, Mike	1	0 (0	0	0	0	0	0	0.0%
Van Drunen, Dav		0 (-1	2	0	0	0	0	1 0.0%
Sryubko, Andrei Bench	2 17	0 () 0	1	9	0	0	0	0	2 0.0%
Griffins Totals	17	59 97	156		298	17	1	10	7 57	1 10.3%
Opponent Totals	17	41 69			300	11	4	7	10 49	
							-	-		
PLAYOFFS Goalie	GP	MIN	GAA	W	L	EN	so	GA	SAVES	SPCT
Hurme, Jani	17	1028:02	2.16	10	7	0	1	37	447	
Fountain, Mike	1	20:00	12.00	ő	Ó	ŏ	Ó	4	10	
Griffins Totals	17	1052:37	2.34	10	7	0	1	41	457	0.918
Opponent Totals	17	1052:37	3.36	7	10	1	2	59	512	0.897
PLAYOFFS			Scorin	g by Pe	riod					
1st PER	2nd PE	R	3rd PER			OVERTI	ME		TOT	ALS
GF GA	GF	GA	GF G/	4		GF	GA		GF	GA
16 15	19	15		9		1	2		59	41
1st PER	2nd PE	R	Shots 3rd PER	by Per	iod	OVERTI	ME		тот	ALS
SF SA		SA	SF SA	4		SF	SA		SF	SA
200 177	204 1	175	159 127	7		8	19		571	498
Power Play:	17-96 (17.7		of 10 in It							
Penalty Kill:	79-90 (87.8	%) 4th	of 10 in IF	1L						

OPENING	NIGHT	LIMFLID
OFFINING	INIOILI	LIMEOF

•	OI FIAIIA	~ 111	U III	LIITE	
4	Rumble	D	19	Schastlivy	F
5	Kenny	D	20	Wallace	F
6	Grimes	D	23	Patterson	F
7	Picard	F	24	Richards	D
9	Goldmann	D	25	Shafranov	F
14	Kev. Miller	F	26	Pavlikovsky	F
15	Sarault	F	29	Rachunek	D
16	Cole	F	30	Fountain	G
17	Emmons	F	35	Beaubien	G

SEASON FINALE LINEUP

SEASON	FID	IAL E	: LINEC	אנ
Plante	D	19	Schastlivy	F
McBain	D	22	Gruden	D
Picard	F	24	Richards	D
Neil	F	25	Maurice	F
Szysky	F	28	Butsayev	F
King	F	29	Rachunek	D
Kev. Miller	F	30	Fountain	G
Sarault	F	35	Hurme	G
Emmons	F	44	T. Nelson	D
	Plante McBain Picard Neil Szysky King Kev. Miller Sarault	Plante D McBain D Picard F Neil F Szysky F King F Kev. Miller F Sarault F	Plante D 19 McBain D 22 Picard F 24 Neil F 25 Szysky F 28 King F 29 Kev. Miller F 30 Sarault F 35	McBain D 22 Gruden Picard F 24 Richards Neil F 25 Maurice Szysky F 28 Butsayev King F 29 Rachunek Kev. Miller F 30 Fountain Sarault F 35 Hurme



1999-00 RESULTS

GAME	DATE	OPP/HOME ATT.	SCORE	RECORD	GAME	DATE	OPP/HOME ATT.	SCORE	RECORD
1	10/1	@ Det	4-1 W	1-0-0	42	1/21	ORL (10,834)	3-6 L	27-12-3
2	10/2	@ Cle	1-6 L	1-1-0	43	1/22	CLE (10,834)	5-4 W	28-12-3
3	10/8	MIL (10,834)	2-1 SOW	2-1-0	44	1/28	@ Kc	1-4 L	28-13-3
4	10/9	@ Mil	1-2 SOP	2-1-1	45	1/29	@ Kc	2-3 SOP	28-13-4
5	10/13	CLE (6,782)	2-6 L	2-2-1	46	2/1	@ Cin	1-0 W	29-13-4
6	10/15	@ Lb	4-5 L	2-3-1	47	2/4	@ Uta	3-4 L	29-14-4
7	10/16	@ Lb	5-3 W	3-3-1	48	2/5	@ Hou	1-2 SOP	29-14-5
8	10/22	DET (8,011)	1-4 L	3-4-1	49	2/6	@ Hou	1-3 L	29-15-5
9	10/23	CIN (7,826)	2-1 W	4-4-1	50	2/9	ORL (7,358)	2-3 L	29-16-5
10	10/28	MTB (6,885)	4-1 W	5-4-1	51	2/11	HOU (9,280)	6-3 W	30-16-5
11	10/29	MTB (7,548)	2-1 W	6-4-1	52	2/12	HOU (10,595)	2-3 SOP	30-16-6
12	10/30	@ Cin	4-3 W	7-4-1	53	2/15	@ Mil	4-3 W	31-16-6
13	11/5	LB (10,015)	1-2 L	7-5-1	54	2/16	UTA (7,534)	3-1 W	32-16-6
14	11/6	KC (9,193)	4-5 L	7-6-1	55	2/18	@ Mic	0-1 L	32-17-6
15	11/11	KC (7,051)	4-1 W	8-6-1	56	2/20	DET (8,734)	2-1 SOW	33-17-6
16	11/12	MIL (8,422)	5-0 W	9-6-1	57	2/25	MIC (10,834)	0-2 L	33-18-6
17	11/13 11/18	@ Mil	6-3 W 7-4 W	10-6-1	58 59	2/26	@ Mic	5-2 W	34-18-6
18 19	11/18	MIC (7,315) @ Mic	7-4 VV 2-1 W	11-6-1 12-6-1	60	2/27 3/2	CIN (8,010)	6-1 W 4-5 L	35-18-6 35-19-6
20	11/19		6-2 W	13-6-1	61	3/3	KC (7,682) @ Cle	4-5 L 3-0 W	36-19-6
21	11/20	ORL (10,834) ORL (7,322)	0-2 VV 2-5 L	13-0-1	62	3/4	@ Cle	3-4 SOP	36-19-6
22	11/23	@ Det	3-2 W	14-7-1	63	3/4	CHI (7,596)	1-2 SOP	36-19-8
23	11/24	@ Orl	5-2 W	15-7-1	64	3/10	@ Mic	4-3 SOW	37-19-8
24	11/28	@ Orl	2-3 SOP	15-7-1	65	3/10	CIN (10,834)	5-4 SOW	38-19-8
25	12/3	CLE (8,565)	1-2 L	15-8-2	66	3/16	MIC (7,675)	6-1 W	39-19-8
26	12/4	MIL (10,220)	1-5 L	15-9-2	67	3/17	@ Cin	0-2 L	39-20-8
27	12/8	CLE (7,522)	1-0 W	16-9-2	68	3/18	DET (10,834)	3-4 SOP	39-20-9
28	12/10	@ Mil	1-4 L	16-10-2	69	3/23	DET (7,847)	3-2 SOW	40-20-9
29	12/11	@ Mtb	4-1 W	17-10-2	70	3/24	MIL (9,894)	5-3 W	41-20-9
30	12/12	@ Mtb	2-1 W	18-10-2	71	3/25	@ Mic	3-2 SOW	42-20-9
31	12/18	MIL (10,178)	2-1 W	19-10-2	72	3/29	@ Orl	4-1 W	43-20-9
32	12/22	@ Chi	5-3 W	20-10-2	73	3/30	@ Orl	2-4 L	43-21-9
33	12/23	@ Det	4-1 W	21-10-2	74	3/31	@ Hou	1-0 W	44-21-9
34	12/26	@ Orl	3-5 L	21-11-2	75	4/2	@ Hou	4-3 SOW	45-21-9
35	12/28	@ Orl	3-4 SOP	21-11-3	76	4/5	@ Mic	3-2 SOW	46-21-9
36	12/29	MIC (10,025)	2-1 W	22-11-3	77	4/7	@ Cin	5-2 W	47-21-9
37	1/2	@ Mtb	4-3 SOW	23-11-3	78	4/8	CIN (10,114)	4-3 SOW	48-21-9
38	1/7	@ Chi	3-1 W	24-11-3	79	4/12	MIC (7,427)	5-2 W	49-21-9
39	1/13	CIN (7,506)	4-0 W	25-11-3	80	4/14	CIN (8,710)	2-3 L	49-22-9
40 41	1/15	ORL (10,834)	4-1 W	26-11-3	81	4/15	@ Cin	5-2 W	50-22-9
41	1/20	MIC (7,725)	5-0 W	27-11-3	82	4/16	DET (8,323)	4-2 W	51-22-9
Easter	n Semifi	inals - #1 Grand	Rapids de	efeated #4	Clevela	nd, 4-2			
P1	4/2		CLE (7,1				1-2 OTL		0-1
P2	4/2		CLE (7,1	02)			2-0 W		1-1
P3	4/3		@ Cle				4-3 OTW		2-1
P4	5/2	2	@ Cle				4-1 W		3-1
P5	5/4		CLE (6,0	16)			0-2 L		3-2
P6	5/7		@ Cle				5-2 W		4-2
		- #1 Grand Rapi			innati, 4	<u>-1</u>	4.2.1		0.1
P7	5/1		CIN (5,7				1-2 L		0-1
P8	5/1		CIN (5,6	45)			4-3 W		1-1
P9	5/1		@ Cin @ Cin				10-1 W 4-1 W		2-1 3-1
P10 P11	5/2 5/2		@ CIN CIN (5,8	25)			4-1 W		3-1 4-1
					icana 2	1	O-1 VV		4-1
P12	5/2	<u>nals - #1 Grand I</u>	@ Chi	t to # i Ch	icago, 2-	4	3-4 OTL		0-1
P12	5/2		@ Chi				0-4 L		0-1
P13 P14	5/2 5/3			10)			0-4 L 5-3 W		0-2 1-2
P14 P15	6/1		CHI (7,0 CHI (10,				3-5 L		1-2
P16	6/3		@ Chi	12/)			6-4 W		2-3
P17	6/5		CHI (10,	156)			1-3 L		2-3
/	0/ 5		Ci ii (10,	.50)					2-7

1998-99 SEASON

Regular Season – 4th of 4 in Northeast Division, 7th of 8 in Eastern Conference, 15th of 16 in IHL

Overall: 34-40-8, 76 points Home: 19-18-4, 42 points Road: 15-22-4, 34 points Playoffs – Did Not Qualify

General Manager – Bob McNamara Assistant Coach – Curtis Hunt Equipment Manager – Tim Paris **Head Coach** – Guy Charron **Medical Therapist** – Rob Snitzer

G A 28 53 26 32 24 26 21 27 23 18 16 21 9 23 11 17 9 19 6 22 14 11 8 17 3 18 6 13 12 6 7 5 3 6 7 7 1 7	3 53 81 12 92 5 32 58 15 87 4 26 50 -4 78 4 26 50 -4 78 3 18 -16 24 3 18 41 -1 98 5 21 37 1 70 23 32 -3 84 4 17 28 0 12 9 19 28 -3 58 5 22 28 3 44 4 11 25 -4 48 3 17 25 -4 48 3 18 21 -11 220 3 18 21 -11 220 4 13 19 -3 8 5 2 6 18 -12 177 7 5 12 3 14 8 6 9 -2 8 8 6 9 -2 8 1 7 8 -1 10	PP SH 12 1 4 2 7 2 2 2 7 0 6 2 4 0 3 0 0 4 2 2 3 2 4 0 1 0 2 0 1 0 2 0 0 0 0 0 0 0	GW FG 6 5 4 4 1 2 3 3 3 3 1 0 0 2 0 1 1 1 1 0 0 0 2 0 0 1 1 1 1 1 1 1 1 1 1 1 1 1 1 1 1 1 1	SHT 250 11 166 15 221 10 128 16 117 19 210 7 134 6 74 14 72 12 115 5 130 198 8 94 3 58 10 86 14 44 18 41 17 48 6
28 53 26 32 24 26 21 27 23 18 16 21 1 17 9 23 11 17 9 19 6 22 14 11 8 17 3 18 6 13 12 6 8 6 7 5 3 6 1 7	3 53 81 12 92 5 32 58 15 87 4 26 50 -4 78 4 27 48 -16 24 3 18 41 -1 98 5 21 37 1 70 23 32 -3 84 1 17 28 0 12 9 19 28 -3 58 5 22 28 3 44 4 11 25 -3 50 3 17 25 -4 48 3 18 21 -11 220 3 18 21 -11 20 4 13 19 -3 8 5 6 14 -5 17 7 5 12 3 14 8 6 9 -2 8 1 7 8 -1 10	12 1 4 2 7 2 2 2 7 0 6 2 4 0 3 0 0 4 2 2 3 2 4 0 1 0 1 2 2 2 2 2 2 7 0 0 0 0 1 0 1 0 1 0 1 0 1 0 1 0 1 0 1 0	6 5 4 4 1 2 3 3 3 1 0 2 0 1 1 1 1 0 0 0 2 0 0 0 1 1 1 1 1 1 1 1 1 1 1 1 1 1 1 1 1	250 11 166 15 221 10 128 16 117 19 210 7 134 6 74 14 72 12 115 12 130 10 98 8 94 3 58 10 86 14 44 18 41 17
26 32 24 26 21 27 23 18 16 21 9 23 11 17 9 19 6 22 14 11 8 17 3 18 6 13 12 6 8 6 7 5 3 6 1 7	5 32 58 15 87 4 26 50 -4 78 1 27 48 -16 24 3 18 41 -1 98 5 21 37 1 70 23 32 -3 84 1 17 28 0 12 9 19 28 -3 58 5 22 28 3 44 1 11 25 -3 50 3 18 21 -11 220 1 3 19 -3 8 2 6 18 -12 177 5 12 3 14 8 6 9 -2 8 1 7 8 -1 10	4 2 7 2 2 2 7 0 6 2 4 0 3 0 0 4 2 2 3 2 4 0 1 0 1 2 2 2 2 0 0 0	4 4 1 2 3 3 3 1 0 2 0 1 1 1 1 0 0 0 0 0 0 0 1 0 1 1 1 1 1 1	166 15 221 10 128 16 117 19 210 7 134 6 74 14 72 12 115 130 10 98 8 94 3 58 10 86 14 44 18
24 26 21 27 23 18 16 21 9 23 11 17 9 19 6 22 14 11 8 17 3 18 6 13 12 6 8 6 7 5 3 6 1 7	4 26 50 -4 78 1 27 48 -16 24 1 3 18 41 -1 98 5 21 37 1 70 9 23 32 -3 84 1 17 28 0 12 9 19 28 -3 58 6 22 28 3 44 1 11 25 -3 50 8 17 25 -4 48 8 18 21 -11 220 6 13 19 -3 8 6 14 -5 17 7 5 12 3 14 8 6 9 -2 8 1 7 8 -1 10	7 2 2 2 7 7 0 6 2 4 0 3 0 0 4 2 2 3 2 4 0 1 0 2 0 1 2 2 2 2 0 0 0	1 2 3 3 3 2 3 3 1 0 2 0 1 1 1 1 1 0 0 0 0 0 0 1 1 1 1 1	221 10 128 16 117 19 210 7 134 6 74 14 72 12 115 5 130 10 98 8 94 3 58 10 86 14 44 18
21 27 23 18 16 21 9 23 11 17 9 19 6 22 14 11 8 17 3 18 6 13 12 6 8 6 7 5 3 6 1 7	1 27 48 -16 24 31 18 41 -1 98 32 18 41 -1 98 33 21 -3 84 1 17 28 0 12 34 17 28 0 12 35 22 28 3 44 4 11 25 -3 50 36 18 21 -11 220 36 13 19 -3 8 37 17 25 -4 48 38 18 21 -11 220 39 19 -3 18 40 11 25 -3 50 50 19 -3 18 50 18 -12 177 50 12 3 14 50 19 -2 8 51 7 8 -1 10	2 2 7 0 6 2 4 0 3 0 0 4 2 2 3 2 4 0 1 0 1 2 2 2 2 0 0 0	3 3 3 3 3 3 3 3 1 1 0 2 2 0 1 1 1 1 0 0 0 2 0 0 1 1 1 1	128 16 117 19 210 7 134 6 74 14 72 12 115 5 130 10 98 8 94 3 58 10 86 14 44 14 44 17
23 18 16 21 9 23 11 17 9 19 6 22 14 11 8 17 3 18 6 13 12 6 8 6 7 5 3 6 1 7	3 18 41 -1 98 5 21 37 1 70 9 23 32 -3 84 1 17 28 0 12 9 19 28 -3 58 5 22 28 3 44 4 11 25 -3 50 8 17 25 -4 48 8 18 21 -11 220 13 19 -3 8 2 6 18 -12 177 7 5 12 3 14 8 6 14 -5 17 7 5 12 3 14 8 6 9 -2 8 1 7 8 -1 10	7 0 6 2 4 0 3 0 0 4 2 2 3 2 4 0 1 0 2 0 1 2 2 2 2 2 0 0	2 3 3 1 0 2 0 1 1 1 1 0 0 0 2 0 0 0 1 1 1 1 1 1 1 1 1 1 1 1 1	117 19 210 7 134 6 74 14 72 12 115 5 130 10 98 8 94 3 58 10 86 14 44 18 41 17
16 21 9 23 11 17 9 19 6 22 14 11 8 17 3 18 6 13 12 6 8 6 7 5 3 6 1 7	5 21 37 1 70 223 32 -3 84 1 17 28 0 12 3 19 28 -3 58 5 22 28 3 44 11 25 -3 50 8 17 25 -4 48 8 18 21 -11 220 6 13 19 -3 8 2 6 18 -12 177 7 5 12 3 14 8 6 9 -2 8 1 7 8 -1 10	6 2 4 0 3 0 0 4 2 2 3 2 4 0 1 0 2 0 1 2 2 2 2 0 0 0	3 1 0 2 0 1 1 1 1 0 0 0 2 0 0 0 1 1 1 1 1 4 1 1 1	210 7 134 6 74 14 72 12 115 5 130 10 98 8 94 3 58 10 86 14 44 18 41 17
9 23 11 17 9 19 6 22 14 11 8 17 3 18 6 13 12 6 8 6 7 5 3 6 1 7 1 7	9 23 32 -3 84 17 28 0 12 9 19 28 -3 58 6 22 28 3 44 4 11 25 -3 50 8 17 25 -4 48 8 17 25 -4 48 8 18 21 -11 220 6 13 19 -3 8 2 6 18 -12 177 7 5 12 3 14 8 6 9 -2 8	4 0 3 0 0 4 2 2 3 2 4 0 1 0 2 0 1 2 2 2 2 2 0 0	0 2 0 1 1 1 0 0 0 2 0 0 0 1 1 1 1 1 1 4 1 1 1 0	134 6 74 14 72 12 115 5 130 10 98 8 94 3 58 10 86 14 44 18 41 17
11 17 9 19 6 22 14 11 8 17 3 18 6 13 12 6 7 5 3 6 1 7	1 17 28 0 12 19 28 -3 58 6 22 28 3 44 4 11 25 -3 50 8 17 25 -4 48 3 18 21 -11 220 6 13 19 -3 8 2 6 18 -12 177 3 6 14 -5 17 7 5 12 3 14 8 6 9 -2 8	3 0 0 4 2 2 3 2 4 0 1 0 2 0 1 2 2 2 2 0 0 0	0 1 1 1 1 0 0 0 0 2 0 0 1 0 1 1 1 1 1 4 1 1 1	74 14 72 12 115 5 130 10 98 8 94 3 58 10 86 14 44 18 41 17
9 19 6 22 14 11 8 17 3 18 6 13 12 6 8 6 7 5 3 6 1 7 1 7	9 19 28 -3 58 19 22 28 3 44 11 25 -3 50 17 25 -4 48 18 21 -11 220 18 18 -12 177 18 6 14 -5 17 17 5 12 3 14 18 6 9 -2 8 1 7 8 -1 10	0 4 2 2 3 2 4 0 1 0 2 0 1 2 2 2 2 0 0 0	1 1 0 0 0 0 0 0 0 0 1 0 1 1 1 1 1 1 1 1	72 12 115 5 130 10 98 8 94 3 58 10 86 14 44 18 41 17
6 22 14 11 8 17 3 18 6 13 12 6 8 6 7 5 3 6 1 7 1 7	5 22 28 3 44 4 11 25 -3 50 8 17 25 -4 48 8 18 21 -11 220 5 13 19 -3 8 2 6 18 -12 177 7 5 12 3 14 8 6 9 -2 8 1 7 8 -1 10	2 2 3 2 4 0 1 0 2 0 1 2 2 2 2 2 0 0	0 0 0 2 0 0 0 1 0 1 1 1 1 4 1 1	115 5 130 10 98 8 94 3 58 10 86 14 44 18 41 17
14 11 8 17 3 18 6 13 12 6 8 6 7 5 3 6 1 7 1 7	4 11 25 -3 50 3 17 25 -4 48 3 18 21 -11 220 5 13 19 -3 8 2 6 18 -12 177 3 6 14 -5 17 7 5 12 3 14 6 9 -2 8 1 7 8 -1 10	3 2 4 0 1 0 2 0 1 2 2 2 2 2 0 0	0 2 0 0 0 1 0 1 1 1 1 4 1 1	130 10 98 8 94 3 58 10 86 14 44 18 41 17
8 17 3 18 6 13 12 6 8 6 7 5 3 6 1 7 1 7	3 17 25 -4 48 3 18 21 -11 220 5 13 19 -3 8 2 6 18 -12 177 3 6 14 -5 17 7 5 12 3 14 7 7 8 -1 10	4 0 1 0 2 0 1 2 2 2 2 2 0 0	0 0 0 1 0 1 1 1 1 4 1 1	98 8 94 3 58 10 86 14 44 18 41 17
3 18 6 13 12 6 8 6 7 5 3 6 1 7 1 7	3 18 21 -11 220 13 19 -3 8 2 6 18 -12 177 3 6 14 -5 17 7 5 12 3 14 8 6 9 -2 8 1 7 8 -1 10	1 0 2 0 1 2 2 2 2 0 0 0	0 1 0 1 1 1 1 4 1 1	94 3 58 10 86 14 44 18 41 17
6 13 12 6 8 6 7 5 3 6 1 7 1 7	5 13 19 -3 8 2 6 18 -12 177 3 6 14 -5 17 7 5 12 3 14 3 6 9 -2 8 1 7 8 -1 10	2 0 1 2 2 2 2 0 0 0	0 1 1 1 1 4 1 1 1 0	58 10 86 14 44 18 41 17
12 6 8 6 7 5 3 6 1 7 1 7	2 6 18 -12 177 3 6 14 -5 17 7 5 12 3 14 3 6 9 -2 8 1 7 8 -1 10	1 2 2 2 2 0 0 0	1 1 1 4 1 1 1 0	86 14 44 18 41 17
8 6 7 5 3 6 1 7 1 7	8 6 14 -5 17 7 5 12 3 14 8 6 9 -2 8 1 7 8 -1 10	2 2 2 0 0 0	1 4 1 1 1 0	44 18 41 17
7 5 3 6 1 7 1 7	7 5 12 3 14 3 6 9 -2 8 1 7 8 -1 10	2 0 0 0	1 1	41 17
3 6 1 7 1 7	3 6 9 -2 8 1 7 8 -1 10	0 0	1 0	
1 7 1 7	1 7 8 -1 10			
1 7			0 0	48 6 22 4
	1 7 8 9 84	0 0	0 0	62 1
3 4		1 0	0 0	33 9
1 5		0 0	0 0	16 6
0 6	0 6 6 3 14	0 0	0 0	15 0
0 5		0 0	0 0	41 0
2 2	2 2 4 1 2	0 0	0 1	26 7
1 3		0 0	0 0	18 5
1 2		0 0	ŏ ŏ	26 3
1 2		0 0	1 0	8 12
i i		ŏ ŏ	1 0	18 5
1 1		1 0	0 0	
0 2	2 2 -1 5	Ó Ő	Õ Õ	9 11 3 0
0 2		0 0	0 0	17 0
0 2		0 0	0 0	11 0
0 2		0 0	0 0	0 0
1 0	1 0 1 -5 59	0 0	0 0	11 9
0 1) 1 1 2 6	0 0	0 0	10 0
0 1		0 0	0 0	4 0
0 1		0 0	0 0	14 0
0 1		0 0	0 0	0 0
	1 0 0 1 0		0 0	5 0
		0 0		
0 0	0 0 0 2	0 0	0 0	4 0
0 0	0 0 0 2 2 0 0 -2 2	0 0	0 0	4 0 6 0
0 0 0 0 0 0	0 0 0 0 2 0 0 0 -2 2 0 0 0 -1 2	0 0 0 0 0 0	0 0 0 0 0 0	4 0 6 0 3 0
0 0 0 0 0 0 0 0	0 0 0 0 2 0 0 0 -2 2 0 0 0 -1 2 0 0 0 -1 0	0 0 0 0 0 0 0 0	0 0 0 0 0 0 0 0	4 0 6 0 3 0 3 0
0 0 0 0 0 0 0 0	0 0 0 0 2 0 0 0 -2 2 0 0 0 -1 2 0 0 0 -1 0	0 0 0 0 0 0 0 0	0 0 0 0 0 0 0 0 0 0	4 0 6 0 3 0 3 0 3 0
0 0 0 0 0 0 0 0 0 0	0 0 0 0 2 0 0 0 0 -2 2 0 0 0 0 -1 2 0 0 0 0 -1 0 0 0 0 -2 0 0 0 0 -8 12	0 0 0 0 0 0 0 0 0 0	0 0 0 0 0 0 0 0 0 0	4 0 6 0 3 0 3 0 3 0 3 0
0 0 0 0 0 0 0 0 0 0 0 0	0 0 0 0 2 0 0 0 -2 2 0 0 0 -1 2 0 0 0 -1 0 0 0 0 -2 0 0 0 0 -8 12	0 0 0 0 0 0 0 0 0 0 0 0	0 0 0 0 0 0 0 0 0 0 0 0	4 0 6 0 3 0 3 0 3 0 3 0 3 0
0 0 0 0 0 0 0 0 0 0 0 0 0 0	0 0 0 0 2 0 0 0 -2 2 0 0 0 -1 2 0 0 0 -1 0 0 0 0 -2 0 0 0 0 -8 12 0 0 0 1 9	0 0 0 0 0 0 0 0 0 0	0 0 0 0 0 0 0 0 0 0 0 0 0 0	4 0 6 0 3 0 3 0 3 0 3 0
0 0 0 0 0 0 0 0 0 0 0 0 0 0 0 0 0 0 8	0 0 0 0 2 0 0 0 0 -2 2 0 0 0 0 -1 2 0 0 0 0 -1 0 0 0 0 -2 0 0 0 0 -8 12 0 0 0 1 9 0 0 0 -4 31 8 8 32	0 0 0 0 0 0 0 0 0 0 0 0 0 0	0 0 0 0 0 0 0 0 0 0 0 0 0 0 0 0 8	4 0 6 0 3 0 3 0 3 0 3 0 4 0
0 0 0 0 0 0 0 0 0 0 0 0 0 0 0 0 8	0 0 0 0 2 0 0 0 -2 2 0 0 0 -1 2 0 0 0 -1 0 0 0 0 -2 0 0 0 0 -8 12 0 0 0 0 -8 12 0 0 0 0 -4 31 8 32 8 32 8 396 652 1842	0 0 0 0 0 0 0 0 0 0 0 0 0 0 0 0 0 0	0 0 0 0 0 0 0 0 0 0 0 0 0 0 0 0 8 34 33	4 0 6 0 3 0 3 0 3 0 3 0 4 0
0 0 0 0 0 0 0 0 0 0 0 0 0 0 0 0 0 0 8	0 0 0 0 2 0 0 0 -2 2 0 0 0 -1 2 0 0 0 -1 0 0 0 0 -2 0 0 0 0 -8 12 0 0 0 1 9 0 0 0 -4 31 8 32 8 32 8 32	0 0 0 0 0 0 0 0 0 0 0 0 0 0	0 0 0 0 0 0 0 0 0 0 0 0 0 0 0 0 8	4 0 6 0 3 0 3 0 3 0 3 0 4 0
0 0 0 0 0 0 0 0 0 0 0 0 0 0 0 0 0 0 0 0	0 0 0 0 2 0 0 0 -2 2 0 0 0 -1 2 0 0 0 -1 0 0 0 0 -2 0 0 0 0 -8 12 0 0 0 0 -8 12 0 0 0 0 -4 31 3 8 32 5 396 652 1842 1 471 752 1740	0 0 0 0 0 0 0 0 0 0 0 0 0 0 0 0 0 0 0 0	0 0 0 0 0 0 0 0 0 0 0 0 0 0 0 0 8 34 33 48 48	4 0 6 0 3 0 3 0 3 0 3 0 4 0 2484 10 2402 11
0 0 0 0 0 0 0 0 0 0 0 0 0 0 0 0 8 256 396 281 471	0 0 0 0 2 0 0 0 -2 2 0 0 0 -1 2 0 0 0 -1 0 0 0 0 -2 0 0 0 0 -8 12 0 0 0 1 9 0 0 0 -4 31 3 8 32 6 396 652 1842 1 471 752 1740	0 0 0 0 0 0 0 0 0 0 0 0 0 0 0 0 0 0 0	0 0 0 0 0 0 0 0 0 0 0 0 0 0 0 0 8 34 33 48 48	4 0 6 0 3 0 3 0 3 0 3 0 3 0 4 0 2484 10 2402 11
0 0 0 0 0 0 0 0 0 0 0 0 0 0 0 0 0 0 0	0 0 0 0 2 0 0 0 0 -2 2 0 0 0 0 -1 2 0 0 0 0 -1 0 0 0 0 -2 0 0 0 0 -8 12 0 0 0 0 1 9 0 0 0 0 -4 31 8 32 6 396 652 1842 1 471 752 1740	0 0 0 0 0 0 0 0 0 0 0 0 0 0 0 0 0 0 0	0 0 0 0 0 0 0 0 0 0 0 0 0 0 0 0 0 0 0	4 0 6 0 3 0 3 0 3 0 3 0 4 0 2484 10 2402 11 SAVES S
0 0 0 0 0 0 0 0 0 0 0 0 0 0 0 0 8 396 81 471 MIN 6 739:56 1	0 0 0 0 2 0 0 0 -2 2 0 0 0 -1 2 0 0 0 -1 2 0 0 0 -1 0 0 0 0 -2 0 0 0 0 -8 12 0 0 0 1 9 0 0 0 -4 31 3 8 3 8 32 1 471 752 1842 1 471 752 1740 MIN GAA W L SOI 19:56 3.15 18 21	0 0 0 0 0 0 0 0 0 0 0 0 0 0 0 0 0 0 0	0 0 0 0 0 0 0 0 0 0 0 0 0 0 0 0 0 0 0	4 0 6 0 3 0 3 0 3 0 3 0 4 0 2484 10 2402 11 SAVES S 1218 0. 903 0.
0 0 0 0 0 0 0 0 0 0 0 0 0 0 0 0 8 81 471 MIN 6739:56 149:17 920:00	0 0 0 0 2 0 0 0 -2 2 0 0 0 0 -1 2 0 0 0 0 -1 2 0 0 0 0 -1 0 0 0 0 -2 0 0 0 0 -2 0 0 0 0 -2 1 0 0 0 0 -2 1 0 0 0 0 -3 12 0 0 0 0 -4 31 3 8 32 6 396 652 1842 1 471 752 1740 MIN GAA W L SOI 19:56 3.15 18 21 19:17 3.43 16 19 10:00 3.43 34 40	0 0 0 0 0 0 0 0 0 0 0 0 0 0 0 0 0 0 0	0 0 0 0 0 0 0 0 0 0 0 0 0 0 0 0 0 0 0	4 0 6 0 3 0 3 0 3 0 3 0 4 0 2484 10 2402 11 SAVES S
	56	0 0 0 -2 2 0 0 0 0 -1 2 0 0 0 0 -1 0 0 0 0 -2 0 0 0 0 -2 0 0 0 0 -8 12 0 0 0 1 9 0 0 0 -4 31 8 8 8 32 56 396 652 1842	0 0 0 0 0 2 0 0 0 0 0 -2 2 0 0 0 0 0 -1 2 0 0 0 0 0 -1 2 0 0 0 0 0 -1 0 0 0 0 0 0 -2 0 0 0 0 0 0 -8 12 0 0 0 0 0 -8 12 0 0 0 0 0 -4 31 0 0 8 32 56 396 652 1842 64 21	0 0 0 0 0 2 0 0 0 0 0 0 0 -2 2 0 0 0 0 0 0 0 0 -1 2 0 0 0 0 0 0 0 -1 2 0 0 0 0 0 0 0 -2 0 0 0 0 0 0 0 0 -8 12 0 0 0 0 0 0 0 -8 12 0 0 0 0 0 0 0 1 9 0 0 0 0 0 0 0 -4 31 0 0 0 0 8 8 32 8



1998-99 SEASON

REGULAR SEASON

1st	PER	2nd	PER		coring by PER		SHO	отоит	TOT	ALS
GF	GA	GF	GA	GF	GA		GF	GA	GF	GA
80	93	81	86	87	94		8	8	256	281
					Shots by	Period				
1st	PER	2nd	PER		PER		TOT/	ALS		
SF	SA	SF	SA	SF	SA		SF	SA		
839	810	857	809	788	775	24	184	2394		
	er Play:	64-437 (° 346-425	14.6%)	15th of 1						
Pena					6 in IHL					

			JLTS						
GAME	DATE	OPP/HOME ATT.	SCORE	98-99 RECORD	GAME	DATE	OPP/HOME ATT.	SCORE	RECORD
1	10/9	KC (10.834)	2-0 W	1-0-0	42	1/24	@ Mic	6-4 W	16-19-7
2	10/10	@ Chi	2-3 L	1-1-0	43	1/27	@ Cle	1-5 L	16-20-7
3	10/16	IND (9,052)	5-6 SOL	1-1-1	44	1/29	DET (10,834)	1-3 L	16-21-7
4	10/17	@ Mic	5-2 W	2-1-1	45	1/30	@ Det	1-7 L	16-22-7
5	10/23	LB (9,112)	4-5 L	2-2-1	46	2/4	@ Orl	1-3 L	16-23-7
6	10/24	HOU (9,515)	2-5 L	2-3-1	47	2/6	@ Orl	3-5 L	16-24-7
7	10/27	UTA (8,794)	4-0 W	3-3-1	48	2/10	KC (9,685)	3-5 L	16-25-7
8	10/29	@ Orl	0-4 L	3-4-1	49	2/12	MIL (10,834)	5-3 W	17-25-7
9	10/30	@ Hou	3-4 SOL	3-4-2	50	2/13	@ Mil	3-5 L	17-26-7
10	11/7	MIL (10,604)	5-0 W	4-4-2	51	2/14	IND (8,869)	5-2 W	18-26-7
11	11/10	IND (9,034)	5-3 W	5-4-2	52	2/17	@ Ftw	4-6 L	18-27-7
12	11/12	ORL (8,812)	2-3 L	5-5-2	53	2/18	ORL (9,545)	3-2 W	19-27-7
13	11/13	@ Mil	2-4 L	5-6-2	54	2/20	FTW (10,834)	3-1 W	20-27-7
14	11/14	MIC (10,614)	2-4 L	5-7-2	55	2/21	MIC (9,512)	4-2 W	21-27-7
15	11/17	@ Ind	1-4 L	5-8-2	56	2/23	ORL (9,498)	6-2 W	22-27-7
16	11/20	DET (10,834)	3-5 L	5-9-2	57	2/24	MTB (9,004)	2-3 SOL	22-27-8
17	11/21	ORL (10,619)	1-3 L	5-10-2	58	2/27	CHI (10,834)	3-2 SOW	23-27-8
18	11/24	@ Lb	3-5 L	5-11-2	59	2/28	MIC (9,703)	2-3 L	23-28-8
19	11/25	@ Lvg	5-4 W	6-11-2	60	3/3	@ Ftw	4-2 W	24-28-8
20	11/27	@ Lvg	5-4 W	7-11-2	61	3/4	CLE (9,457)	1-3 L	24-29-8
21	11/28	@ Ftw	4-3 SOW	8-11-2	62	3/6	LB (10,834)	3-5 L	24-30-8
22	12/4	FTW (10,336)	4-3 SOW	9-11-2	63	3/10	ORL (9,762)	3-2 W	25-30-8
23	12/5	DET (10,834)	2-3 L	9-12-2	64	3/12	@ Mic	3-1 W	26-30-8
24	12/6	@ Mil	1-4 L	9-13-2	65	3/13	@ Ind	2-1 SOW	27-30-8
25	12/10	LVG (9,310)	3-6 L	9-14-2	66	3/19	DET (10,418)	1-3 L	27-31-8
26	12/11	@ Kc	4-5 SOL	9-14-3	67	3/20	@ Mic	3-6 L	27-32-8
27	12/12	@ Kc	4-2 W	10-14-3	68	3/23	@ Mtb	2-5 L	27-33-8
28	12/18	CLE (10,644)	1-2 SOL	10-14-4	69	3/25	ORL (10,021)	0-5 L	27-34-8
29	12/19	@ Cin	3-4 SOL	10-14-5	70	3/26	FTW (10,214)	4-2 W	28-34-8
30	12/22	CIN (9,017)	3-4 SOL	10-14-6	71	3/28	@ Mil	4-2 W	29-34-8
31	12/23	@ Det	2-3 SOL	10-14-7	72	3/30	@ Ind	5-4 W	30-34-8
32	12/26	@ Mic	4-0 W	11-14-7	73	3/31	@ Kc	2-4 L	30-35-8
33	12/29	MTB (10,113)	3-4 L	11-15-7	74	4/2	CHI (9,681)	7-6 SOW	31-35-8
34	12/31	MIL (10,834)	3-5 L	11-16-7	75	4/3	DET (10,210)	5-1 W	32-35-8
35	1/5	@ Kc	3-4 L	11-17-7	76	4/7	@ Chi	2-4 L	32-36-8
36	1/8	@ Ftw	3-5 L	11-18-7	77	4/8	@ Orl	5-7 L	32-37-8
37	1/9	MIC (10,834)	3-2 SOW	12-18-7	78	4/10	@ Orl	1-5 L	32-38-8
38	1/15	@ Det	5-4 SOW	13-18-7	79	4/14	@ Chi	4-7 L	32-39-8
39 40	1/16 1/22	@ Ind	4-2 W 6-1 W	14-18-7 15-18-7	80 81	4/16	CIN (10,127)	2-3 L 7-2 W	32-40-8 33-40-8
40	1/22	IND (10,834) @ Mil	6-1 W 3-4 L	15-18-7 15-19-7	81 82	4/17 4/18	CLE (10,042) @ Det	1-0 SOW	33-40-8 34-40-8
41	1/23	₩ IVIII	5-4 L	13-19-/	ı öZ	4/18	₩ Det	1-0 2044	54-4U-ŏ

OPENING NIGHT LINEUP

2	Rumble	D	19	Metropolit	F
6	Tucker	D	20	Petrovicky	F
7	Hlushko	F	21	Bednar	D
8	Spiridonov	F	24	Richards	D
10	Royer	F	27	Ashe	D
11	Ruchty	F	28	Huffman	D
15	Coles	F	29	Ramsay	F
16	Cole	F	31	Little	G
18	Bjork	F	35	Gordon	G

SEASON FINALE LINEUP

	_					
	5	Kuparinen	D	23	Vasilyev	F
7	7	Hlushko	F	24	Richards	D
9	9	MacLean	F	25	Elick	D
•	10	Norris	F	27	Ashe	D
•	11	Brent Peterson	F	29	Ramsay	F
•	17	Szysky	F	31	Little	G
•	18	Karlander	F	33	Frederick	F
•	19	Metropolit	F	35	Gordon	G
2	21	Bednar	D	44	Marc Hussey	D

1997-98 SEASON

Regular Season – 3rd of 4 in Northeast Division, 5th of 9 in Eastern Conference, 11th of 18 in IHL

Overall: 38-31-13, 89 points Home: 19-17-5, 43 points Road: 19-14-8, 46 points

<u>Playoffs – Lost in Eastern Conference Quarterfinals</u> Eastern Quarterfinals – Lost to #4 Cincinnati, 0-3

General Manager - Bob McNamara

Head Coaches - Dave Allison, Bob McNamara (assumed duties 3/3/98)

Assistant Coach – Curtis Hunt Medical Therapist – Rob Snitzer Equipment Manager – Tim Paris

REGULAR SEASON

REGULAR SEASON												
Player	GP	G	Α	PTS	+/-	PIM	PP	SH	GW	FG	SHT	PCT
Picard, Michel	58	28	41	69	5	42	6	1	3	9	206	13.6%
Greig, Mark	69	26	36	62	9	103	9	2	0	5	244	10.7%
Metropolit, Glen	79	20	35	55	19	90	5	1	2	4	186	10.8%
Patterson, Ed	81	12	31	43	-3	226	5	2	4	1	148	8.1%
Richards, Travis	81	12	20	32	10	70	6	0	2	3	155	7.7%
Tallaire, Sean	73	13	17	30	-7	65	3	0	5	1	147	8.8%
Bullock, Greg	35	9	19	28	5	58	5	1	1	3	62	14.5%
Nelson, Todd	75	6	21	27	15	36	5	0	2	0	99	6.1%
Huffman, Kerry	73	4	23	27	4	60	2	0	0	0	150	2.7%
Cole, Danton	81	13	13	26	-5	36	4	0	2	3	145	9.0%
Lindberg, Chris	18	8	14	22	7	25	1	0	0	1	47	17.0%
Ruchty, Matt	64	8	14	22	14	259	2	0	4	0	72	11.1%
Sullivan, Brian	54	12	7	19	0	49	3	0	2	1	79	15.2%
Hnidy, Shane	77	6	12	18	2	210	0	0	1	2	93	6.5%
Boivin, Claude	31	12	5	17	10	69	4	0	0	2	68	17.6%
Ashe, Tom	53	5	8	13	6	38	3	0	1	1	63	7.9%
Clancy, Greg	49	9	3	12	-6	26	0	0	1	1	60	15.0%
Ramsay, Bruce	62	5	6	11	6	310	1	0	1	0	33	15.2%
Weaver, Jason	44	4	5	9	-2	56	1	0	0	0	53	7.5%
Trboyevich, Dean	66	2	5	7	0	94	0	0	0	2	44	4.5%
Simon, Darcy	13	1	3	4	7	56	0	0	0	0	17	5.9%
Nedomansky, Vashi	7	3	0	3	-2	4	1	0	1	0	25	12.0%
Cornforth, Mark	8	1	2	3	0	20	0	0	0	0	9	11.1%
Reddick, Pokey	10	0	2	2	0	0	0	0	0	0	0	0.0%
Batyrshin, Ruslan	22	0	2	2	-6	54	0	0	0	0	9	0.0%
Linden, Jamie	2	0	1	1	0	5	0	0	0	0	1	0.0%
Feasby, Scott	4	0	1	1	1	0	0	0	0	0	0	0.0%
Lavigne, Eric	4	0	1	1	0	13	0	0	0	0	6	0.0%
Gordon, Ian	49	0	1	1	0	4	0	0	0	0	0	0.0%
Manning, Blair	2	0	0	0	0	0	0	0	0	0	0	0.0%
McSween, Don	2	0	0	0	-1	4	0	0	0	0	1	0.0%
Reid, Shawn	2	0	0	0	-1	2	0	0	0	0	1	0.0%
Tucker, Travis	2	0	0	0	-2	7	0	0	0	0	4	0.0%
Drevitch, Scott	3	0	0	0	-4	0	0	0	0	0	9	0.0%
Vilneff, Mark	5	0	0	0	1	0	0	0	0	0	0	0.0%
Johnson, Cory	8	0	0	0	-4	4	0	0	0	0	7	0.0%
Lalime, Patrick	31	0	0	0	0	2	0	0	0	0	1	0.0%
Bench	82	6		6		36			6			
Griffins Totals	82	225	348	573		2133	66	7	38	39	2244	10.0%
Opponent Totals	82	242	390	632		2044	96	5	44	42	2498	9.7%



1997-98 SEASON

REGULAR SEASON

Goalie	GP	MIN	GAA	W	L	SOL	EN	SO	GA	SAVES	SPCT
Lalime, Patrick	31	1749:17	2.61	10	10	9	4	2	76	853	0.918
Gordon, Ian	49	2573:21	2.68	23	16	4	1	1	115	1127	0.907
Reddick, Pokey	10	575:14	3.44	5	5	0	0	0	33	276	0.893
Griffins Totals	82	4920:00	2.95	38	31	13	5	2	242	2256	0.903
Opponent Totals	82	4920:00	2.74	44	32	6	5	7	225	2025	0.902

REGULAR SEASON

KEGU	ILAK SEASON			ς	coring b	v Period			
1st	PER	2nd	PER		PER		OTOUT	TO	TALS
GF	GA	GF	GA	GF	GA	GF	GA	GF	GA
68	77	79	78	72	74	6	13	225	242
					Shots by	Period			
1st	PER	2nd	PER	3rd	PER ´	TOT	ALS		
SF	SA	SF	SA	SF	SA	SF	SA		
736	824	779	856	729	805	2244	2485		
Powe	er Play:	66-403	(16.7%)	12th of 1	8 in IHL				
	ltv Kill:	389-485	(80.2%)	16th of 1					

PLAYOFFS

Player	GP	G	Α	PTS	+/-	PIM	PP	SH	GW	FG	SHT	PCT
Greig, Mark	3	0	4	4	0	4	0	0	0	0	11	0.0%
Patterson, Ed	3	2	1	3	-2	8	2	0	0	1	6	33.3%
Ruchty, Matt	3	1	2	3	0	20	1	0	0	0	7	14.3%
Cole, Danton	3	1	1	2	-2	0	0	0	0	0	12	8.3%
Metropolit, Glen	3	1	1	2	-1	0	1	0	0	0	12	8.3%
Richards, Travis	3	1	1	2	-2	4	0	0	0	0	4	25.0%
Hnidy, Shane	3	0	2	2	2	23	0	0	0	0	9	0.0%
Ashe, Tom	3	1	0	1	-2	6	0	0	0	0	5	20.0%
Weaver, Jason	2	0	1	1	0	0	0	0	0	0	2	0.0%
Bullock, Greg	3	0	1	1	0	4	0	0	0	0	5	0.0%
Lalime, Patrick	1	0	0	0	0	0	0	0	0	0	0	0.0%
Linden, Jamie	1	0	0	0	0	0	0	0	0	0	0	0.0%
Gordon, lan	2	0	0	0	0	0	0	0	0	0	0	0.0%
Boivin, Claude	3	0	0	0	-2	8	0	0	0	0	2	0.0%
Cornforth, Mark	3	0	0	0	-1	17	0	0	0	0	2	0.0%
Huffman, Kerry	3	0	0	0	-1	2	0	0	0	0	9	0.0%
Nedomansky, Vashi	3	0	0	0	-1	0	0	0	0	0	8	0.0%
Nelson, Todd	3	0	0	0	0	2	0	0	0	0	7	0.0%
Spiridonov, Maxim	3	0	0	0	0	0	0	0	0	0	2	0.0%
Bench	3					0						
Griffins Totals	3	7	14	21		98	4	0	0	1	103	6.8%
Opponent Totals	3	13	24	37		93	8	1	3	2	99	13.1%

PLAYOFFS

Goalie	GP	MIN	GAA	W	L	EN	SO	GA	SAVES	SPCT
Lalime, Patrick	1	77:15	3.11	0	1	0	0	4	33	0.892
Gordon, Ian	2	118:48	3.54	0	2	2	0	7	53	0.883
Griffins Totals	3	197:15	3.95	0	3	2	0	13	86	0.869
Opponent Totals	3	197:15	2.13	3	0	0	0	7	96	0.932

PLAYOFFS

	0115			So	oring by	Period			
1st	PER	2nd	PER	3rd l	PER	OVE	RTIME	TOT	ALS
GF	GA	GF	GA	GF	GA	GF	GA	GF	GA
2	3	3	4	2	5	0	1	7	13
				5	hots by F	eriod			
1st	PER	2nd	PER	3rd l	PER	OVE	RTIME	TOT	ALS
SF	SA	SF	SA	SF	SA	SF	SA	SF	SA
38	32	35	32	25	26	5	9	103	99
Pow	er Play:	4-23 (17.	4%)	6th of 16	in IHL				
Pena	lty Kill:	16-24 (66	5.7%)	16th of 16	in IHL				

GRIFFINS 2018-19 SEASON

1997-98 RESULTS

GAME	DATE	OPP/HOME ATT.	SCORE	RECORD	GAME	DATE	OPP/HOME ATT.	SCORE	RECORD
1	10/3	MICH (10,834)	5-3 W	1-0-0	42	1/14	@ Lvq	0-2 L	22-17-3
2	10/4	@ Mich	4-5 L	1-1-0	43	1/16	@ Utah	0-3 L	22-18-3
3	10/10	CLE (10,834)	2-3 L	1-2-0	44	1/17	@ Lb	1-6 L	22-19-3
4	10/11	@ Kc	2-1 W	2-2-0	45	1/20	QUE (10,451)	4-2 W	23-19-3
5	10/17	@ Que	1-5 L	2-3-0	46	1/23	IND (10,834)	2-3 L	23-20-3
6	10/18	@ Que	5-2 W	3-3-0	47	1/24	FTW (10,834)	3-2 W	24-20-3
7	10/24	CHI (10,834)	1-2 L	3-4-0	48	1/27	MICH (10,655)	5-3 W	25-20-3
8	10/25	@ Mich	3-2 SOW	4-4-0	49	1/30	CHI (10,834)	7-1 W	26-20-3
9	10/29	@ Chi	4-2 W	5-4-0	50	1/31	@ Mich	1-2 L	26-21-3
10	10/30	IND (10,657)	3-4 L	5-5-0	51	2/1	@ Mil	2-5 L	26-22-3
11	11/1	CIN (10,834)	3-2 SOW	6-5-0	52	2/6	@ Orl	3-7 L	26-23-3
12	11/7	SAN (10,834)	4-3 W	7-5-0	53	2/7	@ Orl	3-4 SOL	26-23-4
13	11/8	SAN (10,834)	4-1 W	8-5-0	54	2/13	@ Mich	7-5 W	27-23-4
14	11/11	@ Orl	4-3 W	9-5-0	55	2/14	FTW (10,834)	6-5 SOW	28-23-4
15	11/13	MIL (10,624)	4-2 W	10-5-0	56	2/15	@ Ftw	3-4 SOL	28-23-5
16	11/14	MTB (10,834)	3-2 W	11-5-0	57	2/17	ORL (10,561)	0-2 L	28-24-5
17	11/18	MTB (9,806)	6-2 W	12-5-0	58	2/20	ORL (10,834)	2-3 SOL	28-24-6
18	11/21	@ Mtb	4-5 L	12-6-0	59	2/24	MICH (10,834)	2-1 W	29-24-6
19	11/23	@ Mtb	4-2 W	13-6-0	60	2/26	IND (10,560)	3-2 W	30-24-6
20	11/25	HOU (10,388)	0-3 L	13-7-0	61	2/27	CIN (10,834)	3-5 L	30-25-6
21	11/27	@ Ftw	3-1 W	14-7-0	62	2/28	@ Ind	5-6 SOL	30-25-7
22	11/28	DET (10,834)	4-2 W	15-7-0	63	3/3	MTB (10,129)	3-4 SOL	30-25-8
23	11/29	@ Det	4-1 W	16-7-0	64	3/6	@ Hou	3-4 SOL	30-25-9
24	12/4	@ Det	1-4 L	16-8-0	65	3/7	@ San	5-4 SOW	31-25-9
25	12/5	ORL (10,834)	3-5 L	16-9-0	66	3/10	IND (10,565)	2-3 L	31-26-9
26	12/6	ORL (10,834)	4-1 W	17-9-0	67	3/12	MICH (10,644)	1-2 SOL	31-26-10
27	12/12	@ Cle	5-2 W	18-9-0	68	3/13	@ Cin	4-3 W	32-26-10
28	12/14	@ Que	0-1 SOL	18-9-1	69	3/14	FTW (10,834)	1-2 L	32-27-10
29	12/16	@ Que	3-2 SOW	19-9-1	70	3/17	CLE (10,206)	2-1 W	33-27-10
30	12/18	@ Cle	2-5 L	19-10-1	71	3/20	CLE (10,834)	2-1 W	34-27-10
31	12/20	LVG (10,834)	2-4 L	19-11-1	72	3/21	CHI (10,834)	2-3 SOL	34-27-11
32	12/22	FTW (10,834)	2-3 SOL	19-11-2	73	3/22	@ Cin	1-8 L	34-28-11
33	12/26	@ Mich	4-3 W	20-11-2	74	3/25	@ Mil	2-3 SOL	34-28-12
34	12/29	FTW (10,834)	0-1 L	20-12-2	75	3/27	KC (10,834)	1-6 L	34-29-12
35	12/31	DET (10,834)	2-3 L	20-13-2	76	3/28	CIN (10,834)	5-3 W	35-29-12
36	1/2	@ Cle	3-2 W	21-13-2	77	4/1	@ Ind	3-2 SOW	36-29-12
37	1/3	@ Cin	2-0 W	22-13-2	78	4/3	@ Kc	2-4 L	36-30-12
38	1/5	@ Det	0-2 L	22-14-2	79	4/4	@ Kc	2-1 W	37-30-12
39	1/6	QUE (10,316)	1-4 L	22-15-2	80	4/8	@ Cle	3-0 W	38-30-12
40	1/9	DET (10,834)	2-4 L	22-16-2	81	4/10	@ Ind	2-3 SOL	38-30-13
41	1/10	@ Mich	3-4 SOL	22-16-3	82	4/11	QUE (10,834)	1-4 L	38-31-13

Eastern Quarterfinals - #5 Grand Rapids lost to #4 Cincinnati, 0-3

P1	4/17	@ Cin	2-4 L	0-1
P2	4/18	@ Cin	2-5 L	0-2
P3	4/22	CIN (8,751)	3-4 OTL	0-3

OPENING NIGHT LINEUP

4	D. Simon	D	20	Reddick	G
5	McSween	D	21	Hnidy	D
7	Picard	F	23	Patterson	F
9	Tallaire	F	24	Richards	D
11	Ruchty	F	25	Weaver	F
12	Sullivan	F	32	Trboyevich	D
16	Cole	F	34	Clancy	F
17	Greig	F	35	Gordon	G
19	Metropolit	F	44	T. Nelson	D

SEASON FINALE LINEUP

JLAJOI	4 1 114	ALL LINEO	•
9 Spiridonov	F	23 Patterson	F
10 Nedomansk	y F	24 Richards	D
11 Ruchty	F	26 Bullock	F
12 Cornforth	D	27 Ashe	D
16 Cole	F	28 Huffman	D
17 Greig	F	32 Linden	F
19 Metropolit	F	35 Gordon	G
20 Boivin	F	40 Lalime	G
21 Hnidy	D	44 T. Nelson	D

1996-97 SEASON

Regular Season – 5th of 5 in Northeast Division, 6th of 9 in Eastern Conference, 10th of 19 in IHL

Overall: 40-30-12, 92 points 21-13-7, 49 points 19-17-5, 43 points Home:

Road:

<u>Playoffs – Lost in Eastern Conference Quarterfinals</u> Eastern Quarterfinals – Lost to #3 Orlando, 2-3

General Manager – Bob McNamara **Assistant Coach** – Curtis Hunt Equipment Manager - Tim Paris

Head Coach - Dave Allison Medical Therapist - Rob Snitzer

REGULAR SEASON

Player	GP	G	Α	PTS	+/-	PIM	PP	SH	GW	FG	SHT	PCT
	82	46	55	101	14	58	12	1	12	8	246	18.7%
Picard, Michel	82	34	55	89	8	58 85	13	0	3	9	208	16.3%
Nelson, Jeff Demitra, Pavol	42	20	30	50	6	24	2	0	1	4	170	11.8%
Adams, Kevyn	82	22	25	47	2	47	4	3	3	4	207	10.6%
Ruchty, Matt	63	14	20	34	8	364	5	0	1	4	85	16.5%
McCann, Sean	76	8	26	34	-2	46	4	0	0	3	147	5.4%
Hankinson, Ben	68	16	13	29	-4	219	5	0	4	3	189	8.5%
Remackel, Chad	70	9	18	27	1	36	3	0	1	3	96	9.4%
McSween, Don	75	7	20	27	17	66	0	ő	1	1	93	7.5%
Cole, Danton	35	8	18	26	8	24	1	Ö	2	2	79	10.1%
Richards, Travis	77	10	13	23	2	83	5	1	0	0	157	6.4%
Nelson, Todd	81	3	18	21	2	32	0	0	1	1	121	2.5%
Jasecko, Stanislav	62	3	15	18	13	48	0	ő	Ó	i	103	2.9%
Linden, Jamie	48	8	8	16	1	138	0	1	Ö	1	55	14.5%
Simon, Darcy	71	4	12	16	6	327	ŏ	Ó	ő	i	67	6.0%
Dobbin, Brian	29	4	5	9	-5	39	0	0	1	1	34	11.8%
Armstrong, Bill	35	1	8	9	-15	39	0	0	Ó	Ó	47	2.1%
Ramsay, Bruce	66	3	5	8	-6	306	ő	ő	1	0	29	10.3%
Corpse, Keli	19	3	4	7	0	2	Ö	2	i	1	22	13.6%
Gervais, Victor	14	2	4	6	1	16	ő	0	Ö	Ó	15	13.3%
Vasilevski, Alex	10	1	5	6	-1	43	ő	ő	1	ő	12	8.3%
Hachborn, Len	19	2	2	4	-6	6	2	ő	Ó	0	32	6.3%
Traverse, Patrick	10	2	1	3	-1	10	ō	ő	ő	ŏ	29	6.9%
Allison, Scott	12	2	i	3	3	41	ő	Ö	0	0	19	10.5%
Smith, Darin	14	2	i	3	ő	23	ŏ	ŏ	ő	ŏ	15	13.3%
Johnson, Cory	12	1	2	3	-1	4	Ö	1	0	0	15	6.7%
Manning, Blair	8	i	1	2	3	4	ŏ	ó	ő	ŏ	9	11.1%
Trboyevich, Dean	30	i	i	2	-1	73	Õ	Ö	Ŏ	Õ	34	2.9%
Cipruss, Aigars	1	Ó	i	ī	1	0	ŏ	ŏ	ŏ	ŏ	1	0.0%
Maurice, Mike	2	Ö	1	1	1	Ö	Ŏ	Ö	Ö	Ö	2	0.0%
Yule, Steve	3	Ō	1	1	-1	9	Ō	0	Ō	Ō	3	0.0%
Hurd, Kelly	4	Ö	1	1	-2	4	Ŏ	Ö	Ö	Ö	1	0.0%
Reddick, Pokey	61	Ō	1	1	0	19	Ō	Ō	Ō	Ō	Ó	0.0%
Blouin, Jean	1	Ō	0	0	-1	0	Ō	Ō	Ō	Ō	1	0.0%
Rybovic, Lubomir	1	Ō	Ō	Ō	Ó	Ō	Ō	Ō	Ō	Ō	1	0.0%
Solari, Kelvin	1	0	0	0	-1	2	0	0	0	0	0	0.0%
Fair, Quinn	2	Ō	Ō	Ō	Ó	ō	Ō	Ō	Ō	Ö	Ō	0.0%
Muller, Mike	2	Ō	Ō	Ō	-3	4	0	Ō	Ō	Ō	2	0.0%
Frappier, Shawn	3	0	0	0	0	0	0	0	0	0	1	0.0%
Gordon, Ian	5	0	0	0	0	0	0	0	0	0	0	0.0%
Mazzoli, Pat	5	0	0	0	0	0	0	0	0	0	0	0.0%
Lacher, Blaine	11	Ō	Ō	Ō	Ō	18	Ō	Ō	Ō	Ō	Ō	0.0%
Moss, Tyler	15	0	0	0	0	2	0	0	0	0	0	0.0%
Bench	82	7		7		60			7			
Griffins Totals	82	244	391	635		2321	56	9	40	47	2347	10.4%
Opponent Totals	82	246	391	637		2398	65	9	42	34	2452	10.0%

REGULAR SEASON

Goalie	GP	MIN	GAA	W	L	SOL	EN	SO	GA	SAVES	SPCT
Reddick, Pokey	61	3244:50	2.48	30	14	10	4	6	134	1436	0.915
Moss, Tyler	15	715:05	2.94	5	6	1	3	0	35	328	0.904
Gordon, lan	5	257:06	3.50	2	2	0	0	0	15	125	0.893
Mazzoli, Pat	5	168:39	3.56	2	0	0	0	0	10	88	0.898
Lacher, Blaine	11	510:41	3.76	1	8	1	1	0	32	229	0.877
Griffins Totals	82	4920:00	3.00	40	30	12	8	5	246	2206	0.900
Opponent Totals	82	4920:00	2.98	42	33	7	5	5	244	2110	0.899



1996-97 SEASON

REGULAR SEASON

Scoring by Period												
1st	PER	2nd	PER	3rd	3rd PER		SHOOTOUT			TOTALS		
GF	GA	GF	GA	GF	GA		GF	GA		GF	GA	
88	65	75	91	74	78		7	12		244	246	
Shots by Period												
1st	PER	2nd	2nd PER		3rd PER		TOTALS					
SF	SA	SF	SA	SF	SA		SF	SA				
784	831	786	888	777	721	2	2347	2440				
Powe	er Play:	56-379 ((14.8%)	17th of 1	9 in IHL							
Pena	Penalty Kill: 311-37		(82.7%)	10th of 1	9 in IHL							

PLAYOFFS

Player	GP	G	Α	PTS	+/-	PIM	PP	SH	GW	FG	SHT	PCT
Cole, Danton	5	3	1	4	0	2	0	0	1	2	12	25.0%
Hankinson, Ben	5	2	2	4	1	4	1	0	0	0	16	12.5%
Richards, Travis	5	1	3	4	1	2	1	0	0	1	13	7.7%
Nelson, Jeff	5	0	4	4	0	4	0	0	0	0	11	0.0%
Simon, Darcy	5	1	2	3	4	35	0	0	0	0	6	16.7%
Picard, Michel	5	2	0	2	-2	10	0	0	0	0	15	13.3%
Adams, Kevyn	5	1	1	2	-1	4	0	0	0	0	14	7.1%
Linden, Jamie	5	1	1	2	0	4	0	0	0	0	6	16.7%
Nelson, Todd	5	1	0	1	-3	0	1	0	1	0	12	8.3%
Manning, Blair	1	0	1	1	1	0	0	0	0	0	3	0.0%
Traverse, Patrick	2	0	1	1	0	2	0	0	0	0	5	0.0%
McSween, Don	3	0	1	1	-1	8	0	0	0	0	4	0.0%
Reddick, Pokey	5	0	1	1	0	0	0	0	0	0	0	0.0%
Ruchty, Matt	5	0	1	1	1	23	0	0	0	0	6	0.0%
Trboyevich, Dean	5	0	1	1	1	14	0	0	0	0	1	0.0%
Vasilevski, Alex	5	0	1	1	0	19	0	0	0	0	9	0.0%
Gordon, lan	1	0	0	0	0	0	0	0	0	0	0	0.0%
Remackel, Chad	1	0	0	0	0	0	0	0	0	0	3	0.0%
Allison, Scott	4	0	0	0	-1	21	0	0	0	0	7	0.0%
Ramsay, Bruce	4	0	0	0	0	2	0	0	0	0	1	0.0%
McCann, Sean	5	0	0	0	-1	2	0	0	0	0	13	0.0%
Bench	5					0						
Griffins Totals	5	12	21	33		156	3	0	2	3	157	7.6%
Opponent Totals	5	14	26	40		148	5	0	3	2	155	9.0%

PLAYOFFS

Goalie	GP	MIN	GAA	W	L	EN	SO	GA	SAVES	SPCT
Gordon, lan	1	0:32	0.00	0	0	0	0	0	0	0.000
Reddick, Pokey	5	335:51	2.32	2	3	1	0	13	141	0.916
Griffins Totals	5	339:25	2.47	2	3	1	0	14	141	0.910
Opponent Totals	5	339:25	2.12	3	2	0	0	12	145	0.924

PLAYOFFS

Scoring by Period											
1st	PER	2nd	I PER	3rd	PER	OVER	RTIME	TOT	ALS		
GF	GA	GF	GA	GF	GA	GF	GA	GF	GA		
5	4	4	4	2	6	1	0	12	14		

	Shots by Period										
1st	PER	2nd I	PER	3rd	PER	OVE	RTIME	TO [*]	TALS		
SF	SA	SF	SA	SF	SA	SF	SA	SF	SA		
52	60	47	39	46	42	12	14	157	155		
Powe	er Play:	3-28 (10.	7%)	16th of 1	16th of 16 in IHL						
Pena	lty Kill:	23-28 (82	.1%)	6th of 16	in IHL						

IFFINS 2018-19 SEASON

1996-97 RESULTS

GAME	DATE	OPP/HOME ATT.	SCORE	RECORD	GAME	DATE	OPP/HOME ATT.	SCORE	RECORD
1	10/5	@ Ind	1-0 W	1-0-0	42	1/10	UTAH (10,834)	1-0 W	21-16-5
2	10/8	@ Det	6-7 SOL	1-0-1	43	1/11	PHX (10,834)	2-3 SOL	21-16-6
3	10/11	ORL (10,834)	1-3 L	1-1-1	44	1/12	@ Det	3-5 L	21-17-6
4	10/12	CIN (10,834)	3-4 L	1-2-1	45	1/14	@ Chi	7-1 W	22-17-6
5	10/17	@ Hou	2-1 W	2-2-1	46	1/17	@ Mich	3-2 SOW	23-17-6
6	10/19	@ Orl	2-5 L	2-3-1	47	1/18	@ Cin	3-2 SOW	24-17-6
7	10/22	@ San	2-5 L	2-4-1	48	1/22	FTW (10,640)	4-5 L	24-18-6
8	10/24	MICH (10,834)	2-0 W	3-4-1	49	1/24	LB (10,834)	6-1 W	25-18-6
9	10/26	@ Mich	4-2 W	4-4-1	50	1/25	@ Cin	0-3 L	25-19-6
10	10/30	CIN (10,118)	5-4 SOW	5-4-1	51	1/31	CIN (10,834)	5-2 W	26-19-6
11	11/1	CHI (10,834)	4-3 W	6-4-1	52	2/1	CIN (10,834)	2-3 L	26-20-6
12	11/2	SAN (10,834)	0-6 L	6-5-1	53	2/2	@ Cle	2-5 L	26-21-6
13	11/5	@ Que	3-2 SOW	7-5-1	54	2/6	@ Ftw	1-4 L	26-22-6
14	11/7	FTW (10,834)	2-3 L	7-6-1	55	2/8	@ Mich	3-4 SOL	26-22-7
15	11/9	CLE (10,834)	2-3 L	7-7-1	56	2/11	ORL (10,834)	5-1 W	27-22-7
16	11/12	MICH (10,834)	3-4 SOL	7-7-2	57	2/14	DET (10,834)	1-3 L	27-23-7
17	11/15	CLE (10,834)	2-0 W	8-7-2	58	2/21	@ Ftw	4-2 W	28-23-7
18	11/19	@ Que	3-4 L	8-8-2	59	2/22	QUE (10,834)	3-2 W	29-23-7
19	11/22	@ Orl	2-5 L	8-9-2	60	2/23	QUE (10,834)	4-5 L	29-24-7
20	11/23	@ Orl	1-4 L	8-10-2	61	2/27	IND (10,834)	5-2 W	30-24-7
21	11/25	MICH (10,834)	4-1 W	9-10-2	62	3/1	ORL (10,834)	4-3 W	31-24-7
22	11/29	FTW (10,834)	4-3 SOW	10-10-2	63	3/2	QUE (10,834)	3-2 W	32-24-7
23	11/30	@ Ind	2-1 W	11-10-2	64	3/4	@ Utah	1-2 L	32-25-7
24	12/1	@ Cin	3-2 W	12-10-2	65	3/5	@ Phx	3-2 W	33-25-7
25	12/6	MICH (10,834)	5-1 W	13-10-2	66	3/7	@ Cin	3-2 SOW	34-25-7
26	12/7	@ Ftw	4-5 SOL	13-10-3	67	3/8	@ Cin	2-3 SOL	34-25-8
27	12/11	@ Cle	2-5 L	13-11-3	68	3/9	@ Orl	4-6 L	34-26-8
28	12/13	LVG (10,834)	7-4 W	14-11-3	69	3/11	@ Orl	0-4 L	34-27-8
29	12/14	MTB (10,834)	3-2 W	15-11-3	70	3/14	KC (10,834)	2-3 SOL	34-27-9
30	12/17	@ Mil	4-6 L	15-12-3	71	3/15	KC (10,834)	6-3 W	35-27-9
31	12/20	CLE (10,834)	1-2 SOL	15-12-4	72	3/21	@ Que	4-2 W	36-27-9
32	12/21	@ Ind	3-1 W	16-12-4	73	3/23	@ Que	3-1 W	37-27-9
33	12/22	@ Chi	1-3 L	16-13-4	74	3/28	IND (10,834)	0-1 SOL	37-27-10
34	12/26	DET (10,834)	7-0 W	17-13-4	75	3/29	@ Det	2-1 SOW	38-27-10
35	12/27	@ Ftw	8-3 W	18-13-4	76	3/30	@ Det	0-5 L	38-28-10
36	12/30	QUE (10,834)	3-6 L	18-14-4	77	4/1	IND (10,834)	2-3 SOL	38-28-11
37	12/31	CIN (10,834)	4-8 L	18-15-4	78	4/4	CLE (10,834)	3-1 W	39-28-11
38	1/3	IND (10,834)	2-6 L	18-16-4	79	4/5	@ Mich	2-4 L	39-29-11
39	1/4	@ Ind	3-2 W	19-16-4	80	4/11	@ Cle	3-4 SOL	39-29-12
40	1/5	@ Chi	4-3 W	20-16-4	81	4/12	CLE (10,834)	3-5 L	39-30-12
41	1/7	DET (10,834)	2-3 SOL	20-16-5	82	4/13	MICH (10,834)	4-2 W	40-30-12

Eastern Quarterfinals - #6 Grand Rapids lost to #3 Orlando, 2-3

P1	4/17	@ Orl	3-1 W	1-0
P2	4/21	@ Orl	5-4 2OTW	2-0
P3	4/23	ORL (10,137)	1-4 L	2-1
P4	4/26	ORL (10,834)	1-2 L	2-2
P5	4/28	@ Orl	2-3 L	2-3

OPENING NIGHT LINEUP

4	D. Simon	D	16	Gervais	F
5	McSween	D	19	K. Adams	F
7	Picard	F	20	Reddick	G
8	Jasecko	D	21	Hurd	F
9	J. Nelson	F		Rybovic	F
10	McCann	D	24	Richards	D
13	Dobbin	F	27	B. Armstrong	F
14	Darin Smith	F	31	Lacher	G
15	Hachborn	F	44	T. Nelson	D

SEASON FINALE LINEUP

4	D. Simon	D	20	Reddick	G
5	McSween	D	21	Ramsay	F
7	Picard	F	22	Hankinson	F
9	J. Nelson	F	23	Linden	F
10	McCann	D	24	Richards	D
11	Ruchty	F	26	Vasilevski	F
12	Allison	F	27	Trboyevich	D
16	Cole	F	35	Gordon	G
19	K. Adams	F	44	T. Nelson	D



GRIFFINS ALL-TIME ROSTER

				Re	egula	r Seas	on				Playo	offs		
Player Pos	sition	Seasons	GP	G	Ã	PTS	+/-	PIM	GP	G	Á	PTS	+/-	PIM
Abdelkader, Justin	C	2008-10	109	35	41	76	4	188	10	6	2	8	2	23
Adams, Bryan	LW	2002-03	74	8	17	25	7	37	13	2	0	2	-5	4
Adams, John	D	2005-06	5 82	0 22	0 25	0 47	0	0 47	5	1	1	2	1	1
Adams, Kevyn Afanasenkov, Dmitry	LW	1996-97 2001-02	18	1	25	3	2	2	5		1	2	-1	4
Alban, Chad	G	2000-01;02-03	5	0	0	0	0	2						
Aldridge, Keith	D	2000-01	36	3	8	11	10	99	10	0	2	2	7	8
Allen, Conor*	D	2016-17	56	1	10	11	-4	49						
Allison, Scott	LW	1996-97	12	2	1	3	3	41	4	0	0	0	-1	21
Almquist, Adam* Amadio, Greg	D D	2011-14 2004-06;10-12	144 202	14	70 12	84 14	-12	90 574	22	3	7	10	-1	12
Andersson, Joakim*	C	2008-09;10-13;15-		41	65	106	8	123	20	4	7	11	-6	4
Angel, Brett	D	2005-06	4	0	0	0	1	5						
Armstrong, Bill	LW	1996-97	35	1	8	9	-15	39						
Armstrong, Riley	RW	2009-10	17	3	2	5	0	14	_		•		_	_
Ashe, Tom	CUM	1997-99 2013-16	129 83	6 25	15 26	21 51	15 11	122 34	28	1 7	0 8	1 15	-2 9	14
Athanasiou, Andreas Atherton, P.J.	D	2008-09	16	1	20	3	-1	12	20	/	0	15	9	14
Aubry, Louis-Marc*	Č	2011-17	342	32	54	86	7	271	39	4	1	5	4	16
Avery, Sean	C	2002-03	15	6	6	12	2	82						
Axelsson, Dick	LW	2009-10	17	2	3	5	1	6						
Ayers, Mike	G	2004-05	1	0	0	0	0	0	10	1	_	_	_	2
Backman, Mattias Bala, Chris	LW	2013-15 2001-02	20 70	0 21	4 16	4 37	-4 11	6 9	10	1	5 1	6 1	-6 -3	2
Ballantyne, Paul	D	2001-02	39	1	2	3	-2	24	4	U	- 1		-5	U
Barnes, Ryan	LW	2002-05	211	18	27	45	19	493	19	1	1	2	-6	24
Barnes, Tyler	F	2014-15	2	0	0	0	0	0						
Barney, Scott	RW	2006-07	40	4	8	12	-1	26						_
Baseggio, Dave	D	1999-00	15	0	7	7	-6	6 54	15	0	6	6	1	6
Batyrshin, Ruslan Baxter, Jim	D D	1997-98 2003-04	22 2	1	0	1	-o 1	0						
Bayrack, Mike	LW	2001-02	2	0	0	0	0	0						
Beaubien, Frederick	G	1999-00	1	0	Ō	Ō	0	0						
Beckett, Jason	D	2006-07	4	1	0	1	1	2						
Bednar, Jared	D	1998-99	74	3	18	21	-11	220		•	^	•	^	•
Berens, Sean Berkhoel, Adam	C G	2000-01 2007-08	37 31	3	8	11	11	26 2	4	0	0	0	0	0
Berschbach, Shane	RW	2014-15	5	0	0	0	-3	0						
Bertuzzi, Tyler*	LW	2014-18	137	32	50	82	15	204	42	23	16	39	12	68
Bicanek, Radim	D	1998-99	46	8	17	25	-4	48						
Billins, Chad*	D	2012-13	76	10	27	37	4	40	24	2	12	14	5	12
Bilotto, Nic Bjork, Anders	D C	2003-04 1998-99	4 35	0 8	1 6	1 14	-5	0 17	1	0	0	0	0	0
Black, James	RW	2001-02	29	6	10	16	-12	10						
Blanchard, Sean	D	2000-01	10	0	0	0	4	7						
Blouin, Jean	RW	1996-97	1	0	0	0	-1	0						
Boileau, Patrick	D	2002-03	23	2	11	13	2	39	24	_	4	10	_	22
Boisvert, Hugo Boivin, Claude	LW	2001-04 1997-98	232 31	38 12	47 5	85 17	12 10	164 69	24	6	4	10	-5 -2	22 8
Bonello, Brad	C	2005-06	8	0	1	1/	0	12	3	U	U	U	-2	0
Bonis, Kyle	F	2014-15	3	0	0	0	0	0						
Bonni, Ryan	D	2003-04	54	1	6	7	4	98	4	0	0	0	-4	8
Bootland, Darryl	RW	2002-07	293	72	68	140	24	1164	41	9	10	19	-1	130
Borkowski, Mike*	C	2016-18 2000-01	59 19	3	2 9	5 12	-3 7	4 8	3	0	0	0	-2	0
Bouchard, Joel Bouchard, Robin	RW	2004-05	4	0	1	1	0	6						
Brimanis, Aris	D	1998-99	66	16	21	37	1	70						
Brisson, David	RW	2003-04	33	3	1	4	-3	2						
Brookbank, Sheldon	D	2001-03	75	2	12	14	8	160	15	1	3	4	0	28
Brookbank, Wade	D	2001-02	73	1	6	7	2	337	3	0	1	1	1	14
Brooks, Brendan Brown, David	RW G	2006-07 2010-11	51 2	9	8	17 1	-7 0	44 0						
Brule, Eric	D	2000-01	2	0	0	0	0	0						
Brunnstrom, Fabian	LW	2011-12	45	12	23	35	6	41						
Bruton, Chris	LW	2014-15	52	2	2	4	-2	124						
Buckberger, Ashley	RW	1998-99	11	1	2	3	-1	0	_				_	_
Bullock, Greg	C	1997-98	35 2	9	19 0	28 0	5	58	3	0	1	1	0	4
Burke, Gerry Butsayev, Slava	C	2006-07 1999-01	143	61	70	131	59	0 150	27	5	17	22	6	42
Caito, Matt	D	2016-17	13	1	1	2	1	6	_,		.,		,	72



GRIFFINS ALL-TIME ROSTER

				Re	egula	r Seas	on				Playo	ffs		
	sition	Seasons	GP	G	Α	PTS	+/-	PIM	GP	G	A	PTS	+/-	PIM
Callahan, Mitch** F		2011-17 2005-06	365	94	92	186	29	422	60	13	21	34	3	66
Cameron, Scott Campbell, Colin*	LW RW	2013-18	3 256	0 32	0 47	0 79	-1 25	2 183	40	1	6	7	3	28
Campbell, Ed	D	2002-03	80	0	12	12	12	140	15	0	1	1	-1	22
Campbell, Jeff	LW	2006-07	61	10	21	31	3	2	5	0	0	0	0	2
Carey, Matt	LW	2017-18	8	1	1	2	0	9						
Charleston, Dan Chaulk, Colin	F C	2008-09 2001-02	3 13	0	0	0 4	-2	4 15	2	0	1	1	0	2
Chelios, Chris	D	2008-09	2	0	1	1	0	2	_	•	•	•		_
Cholowski, Dennis	D	2016-18	1	0	0	0	1	0	1	0	0	0	0	0
Chouinard, Joel	D	2014-16	11	1	3	4	2	0	2	^	^	^	0	0
Chouinard, Mathieu Ciernik, Ivan	G LW	2000-02 1999-02	53 134	0 42	2 51	2 93	0 47	2 117	3 16	5	0 12	0 17	0 14	0 28
Cipruss, Aigars	C	1996-97	1 1	0	1	1	1	0	10	,	12	17	14	20
Clancy, Greg	C	1997-98	49	9	3	12	-6	26						
Clark, Neil	LW	2007-08	14	0	0	0	-3	14						
Cleary, Daniel*	RW RW	2015-17	35	3 11	12	15	-14	8	9	0	0	0	-2	6
Coetzee, Willie Colaiacovo, Carlo	RVV D	2009-13 2012-13	89 2	0	16 0	27 0	-14	33 0						
Cole, Danton	RW/C	1996-00	190	35	42	77	1	110	8	4	2	6	-2	2
Coles, Bruce	LW	1998-99	15	1	7	8	-1	10						
Collins, Rob	C/RW	2001-03	78	11	22	33	10	16	15	3	8	11	4	10
Conklin, Ty	G	2011-12	12	0	0	0	0	0						
Conner, Chris Corazzini, Carl	RW RW	2011-12 2007-08	57 80	16 24	37 36	53 60	-19	22 14						
Coreau, Jared*	G	2013-18	148	0	4	4	0	10	26	0	0	0	0	6
Cornforth, Mark	Ď	1997-98	8	1	2	3	Õ	20	3	Õ	0	Ö	-1	17
Corpse, Keli	C	1996-97	19	3	4	7	0	2						
Criscuolo, Kyle*	C	2015-17	80	17	24	41	17	14	19	5	4	9	6	14
Crosty, Paul	D/F D	2009-10 2000-01	58 22	0 4	2 12	2 16	-11 9	170 10						
Crowley, Mike Cullen, Mark	C	2007-08	59	16	31	47	-10	61						
Curtin, Luke	LW	1998-99	4	0	0	0	-2	2						
Cyr, Ryan	G	2006-07	1	0	0	0	0	0						
Czarnowczan, Scott	D	2014-16	31	2	8	10	14	30						
Daavettila, Trent	LW	2009-11 2000-01	3	1	0	1	-1	0						
DaCosta, Jeff Dahlman, Toni	D RW	2001-02	1 50	0 6	0	0 14	-1 4	2 25	4	0	0	0	-1	0
Daigle, Sylvain	G	2000-01	1	0	0	0	0	0		•	•	Ū	•	Ū
DeKeyser, Danny*	D	2012-13							6	0	1	1	0	8
Delmore, Andy	D	2009-10	54	5	15	20	4	32		_				
Demidov, Ilja	D	2000-02	61	1	5	6	1	73	2	0	1	1	4	21
Demitra, Pavol DeSantis, Mark	LW D	1996-97 1998-99	42 7	20	30	50 0	6 1	24 9						
DiCasmirro, Nate	RW	2005-06	72	16	36	52	27	97	16	3	3	6	1	20
Dobbin, Brian	RW	1996-97	29	4	5	9	-5	39						
Doig, Jason	D	2001-02	57	1	17	18	13	103	5	0	0	0	-4	18
Dolyny, Rustyn	RW RW	2002-03 2008-09	1 65	0	0 7	0 9	-1 -8	2 126	10	0	1	1	0	44
Downey, Aaron Drevitch, Scott	D	1997-98	3	0	0	0	-4	0	10	U	- '	'	U	44
Eaton, Mark	D	2004-05	29	3	3	6	2	21						
Eaves, Patrick	RW	2013-14	8	4	2	6	1	8						
Edwardson, Derek	C	2004-05	3	0	0	0	0	0						
Ehrhardt, Travis	D D	2009-12 2002-03	135 2	5	22	27 0	-3 1	99 0						
Eldred, Matt Elick, Mickey	D	1998-99	17	3	6	9	-2	8						
Elkins, Corey	Č	2017-18	76	9	11	20	-1	26	5	0	1	1	-2	0
Ellis, Matt	C/LW	2003-07	282	69	84	153	24	187	27	8	4	12	-4	26
Elson, Turner	LW	2017-18	57	9	12	21	12	49	5	2	0	2	-3	0
Emmerton, Cory	C/LW	2006-11;13-14	270	50	107	157	7	80	21	3	7	10	6 1	4
Emmons, John Engelhardt, Brett	C RW	1999-01 2007-08	73 42	11	16 8	27 16	7 -9	82 33	16	1	4	5	- 1	28
Ericsson, Jonathan	D	2006-09	176	17	61	78	21	233	7	0	0	0	-1	8
Esposito, Luke	LW	2017-18	31	1	7	8	1	10	5	0	1	1	1	2
Estoclet, Adam	LW	2011-12	12	1	1	2	0	4						
Evans, Brennan*	D	2012-15	198	5	23	28	33	330	50	2	8	10	14	97
Exelby, Garnet Fair, Quinn	D D	2011-12 1996-97	75 2	7	14 0	21 0	8	177 0						
Feasby, Scott	D	1997-98	4	0	1	1	1	0						
Ference, Brad	Ď		32	1	1	2	-5	78						



GRIFFINS ALL-TIME ROSTER

				Re	egula	ar Seas	on				Playo	offs		
Player	Position	Seasons	GP	G	Α	PTS	+/-	PIM	GP	G	A	PTS	+/-	PIM
Ferraro, Landor		2009-10;11-15	270	75	65	140	11	204	33	6	13	19	-4	13
Fiebelkorn, Jed Filppula, Ilari	RW C	1998-99 2010-11	5 76	0 20	2 44	2 64	-1 0	5 24						
Filppula, Valtte			77	22	52	74	25	32	16	7	9	16	-4	4
Fojtik, Josef	LW	2007-08	13	0	2	2	-4	12						
Ford, Matthew		2016-18	123	36	37	73	-5	70	24	10	7	17	-7	34
Fountain, Mike Fournier, Gleas		1999-01 2011-14	88 68	0	10	4 12	0	8 41	9 7	0	2	2	0	0 4
Frappier, Shawi		1996-97	3	0	0	0	0	0	,	U				7
Frederick, Joe	RW	1998-99	45	23	18	41	-1	98						
Frk, Martin*	RW	2013-17	214	63	55	118	-16	185	26	6	15	21	-2	22
Gagnon, Aaron		2008-09	61	8	11	19	6	28 226	10	1	2	3 5	2 7	2
Gagnon, Sean Galvin, Tom	D D	2000-01 2006-10	70 191	3	16 37	20 40	17 15	120	10 10	1	2	3	-3	30 8
Gelech, Randall		2007-09	75	7	8	15	-10	39	10	•	-		,	J
Gervais, Victor	C		14	2	4	6	1	16						
Giroux, Alexand			70	11	16	27	5	74	2.4	_	40			20
Glendening, Lu		2012-14 1999-00	69 26	13 1	25 1	38 2	20 -1	68 15	24	6	10	16	8	30
Goldmann, Eric Gordon, Ian	II D	1996-99	95	0	2	2	-1	4	3	0	0	0	0	0
Gorovikov, Kon			125	16	33	49	17	78	8	1	0	1	3	4
Goulet, Stephar		2006-07	2	0	0	0	0	2						
Gove, David	C		17	2	4	6	2	8						
Grant, Triston*	LW DW	2012-14;15-16	132	10	16	26	6	318	28	2	2	4	3	30
Greenough, Nic Greig, Mark	k RW RW	2002-03 1997-98	18 69	2 26	1 36	3 62	9	51 103	3	0	4	4	0	4
Grigorenko, Igo		2007-08	5	0	0	0	-1	4	,	U	4	4	U	4
Grimes, Kevin	D	1999-01	9	0	0	0	0	17						
Groulx, Danny	D	2002-05	203	12	31	43	25	235	10	0	1	1	2	7
Gruden, John	D	1999-02	141	10	37	47	31	90	27	3	8	11	6	18
Gustavsson, Jor Hachborn, Len	nas G C	2012-13;14-15 1996-97	3 19	0	0	0	-6	0 6						
Hackert, Micha		2005-06	16	0	3	3	-6 1	14						
Hall, Mike	C C		7	1	0	1	-2	0						
Hankinson, Ben		1996-97	68	16	13	29	-4	219	5	2	2	4	1	4
Harrold, Josh	D	2000-01	14	0	2	2	0	4						
Hartigan, Mark Hartlieb, Ernie	C LW	2007-08 2004-05	48 44	23	19	42 9	-6 -4	76 23						
Hay, Darrell	D	2004-03	44	0	1	1	-3	23						
Haydar, Darren		2008-09	79	31	49	80	-22	26	10	4	7	11	5	4
Hedden, Mike	LW	2010-11	3	0	1	1	0	2						
Heeter, Cal*	G	2016-17	12	0	0	0	0	0						
Helm, Darren Helmer, Bryan	C D	2007-09;13-14 2004-06	124 160	29 19	39 62	68 81	-23 36	54 202	16	1	8	9	2	24
Henkel, Jim	C		15	2	1	3	3	4	10	- 1	0	9		24
Hicketts, Joe*	D	2016-18	140	10	36	46	5	72	24	1	9	10	8	10
Himelfarb, Eric	C		214	46	60	106	-11	181	27	1	3	4	-14	24
Hirschfeld, Alde			30	2	3	5	3	19	6	1	0	1	1	2
Hlushko, Todd	LW D	1998-99 1997-98;00-01	82 79	24 6	26 12	50 18	-4 1	78 212	3	0	2	2	2	23
Hnidy, Shane Hocking, Justin	D	2000-01	6	0	0	0	-2	12	3	U	2	2		23
Hoggan, Jeff*	LW	2012-16	278	57	62	119	34	123	59	11	16	27	-14	56
Holmstrom, Ax			73	8	20	28	-12	6	6	1	1	2	2	0
Howard, Jimmy		2005-09;16-17	190	0	6	6	0	57	30	0	0	0	0	8
Hronek, Filip*	D F	2016-18	77 185	12 65	29 114	41 179	25 22	48 112	7 20	7	1 21	1 28	-7 -2	20 22
Hudler, Jiri Huffman, Kerry		2003-06 1997-99	77	4	24	28	6	66	3	0	0	0	-2 -1	22
Hull, Jody	RW	2001-02	3	2	1	3	1	2					•	_
Hurd, Kelly	RW	1996-97	4	0	1	1	-2	4						
Hurme, Jani	G		52	0	1	1	0	30	17	0	2	2	0	4
Hussey, Marc Hussey, Matt	D LW	1998-99 2006-07	13 75	0 15	6 29	6 44	3	14 36	6	1	1	2	2	2
Hutchins, Jeff	LW		12	15	0	1	1	45	О	1		2	2	
Hymovitz, Davi			80	15	33	48	16	22	5	1	2	3	2	0
Insana, Jon	D		125	4	19	23	0	69	5	1	0	1	-2	4
Jackson, Jim	D	2006-07	_1	0	0	0	0	0						
Jackson, Todd	RW		35	0	3	3	-3	12						
Janik, Doug Janmark, Matti	D as C		193 2	21	71 0	92 0	34 1	235	6	0	1	1	-1	0
Jarnkrok, Calle	as C		66	13	26	39	22	14	U	U		'	-1	U
. , ,														



GRIFFINS ALL-TIME ROSTER

				Re	gula	r Seas	on				Playo	offs		
Player I	Position	Seasons	GP	G	A	PTS	+/-	PIM	GP	G	Á	PTS	+/-	PIM
Jasecko, Stanislav	D	1996-97	62	3	15	18	13	48						
Jenks, A.J. Jensen, Nick	F D	2015-16 2013-17	5 222	2 10	1 51	3 61	1 51	5 46	35	0	6	6	-7	6
Johansson, Jonas	RW	2006-07	12	3	2	5	1	10	33	·	Ü			
Johnson, Cory	LW	1996-98	20	1	2	3	-5	8						
Johnson, Jamie	C	2010-12	154	33	63	96	-13	66						
Jorde, Ryan	D	2005-06	3	0	0	0	-1	2						
Joseph, Curtis Jozsa, Jason	G D	2003-04 2007-09	1 73	0	11	13	0	42	10	0	5	5	3	7
Jurco, Tomas*	LW/RW	2012-14;15-17	113	33	38	71	20	46	32	13	8	21	-4	32
Kaminsky, Yan	LW	1998-99	7	0	2	2	-1	0						
Karlander, Kory	LW/C	1998-00;03-05;07-08		25	40	65	2	208	4	0	0	0	-2	0
Keefe, Adam	RW	2006-08;10-11	88	4	6	10	-8	318	12	^	^	0		_
Keller, Ryan Kelly, Brent	RW C	2005-07 2004-05	48 22	10 3	8	18 7	-6 0	40 4	13	0	0	0	1	0
Kelly, Chris	Č	2001-02	31	3	3	6	0	20	5	1	1	2	0	5
Kenny, Shane	D	1999-00	24	1	1	2	-4	38						
Kindl, Jakub	D	2005-11;14-16	249	17	77	94	-58	239	17	2	3	5	-1	2
King, Derek	LW	1999-01;02-04	264	73	130	203	71 -2	83 4	46	16	25	41	3	18
Kinley, Cleve Knox, Ryan	D D	2006-08 2001-03	11 27	0 5	6	2 11	-2 -1	14	1	0	0	0	0	2
Knuble, Mike	RW	2012-13	1	0	1	1	0	0	_ '	U	U	U	U	
Kochan, Dieter	G	1999-00	2	0	1	1	0	0						
Kolanos, Krys	C	2006-07	17	6	6	12	4	8						
Kolosov, Sergei	D	2008-11	192	6	14	20	-30	113	10	0	0	0	4	9
Koopmans, Logan Kopecky, Tomas	LW/RW	2005-06 2002-06	1 243	0 63	75	0 138	0 40	0 218	31	3	4	7	-7	33
Kordic, Dan	D	1998-99	3	0	0	0	1	0	٦,	,			,	- 55
Kroll, Johann	D	2009-10	2	0	0	0	0	2						
Kronwall, Niklas	D	2003-06	102	15	51	66	11	73						
Kruppke, Gord	D	1998-99	42	0	5	5	-11	93						
Kuparinen, Mikko Kwiatkowski, Joel		1998-99 2000-02	19 142	0 12	2 38	2 50	-2 48	35 152	15	2	2	4	1	16
Lacher, Blaine	G	1996-97	11	0	0	0	0	18	13			4		10
LaFleur, Brian	Ď	1998-99	4	0	0	Ö	-1	2						
Lajeunesse, Simon		2001-02	26	0	0	0	0	0	2	0	0	0	0	0
Lalime, Patrick	G	1997-98	31	0	0	0	0	2	1	0	0	0	0	0
Lambert, Judd Lamothe, Marc	G G	2000-01 2002-04	103	0	0	0	0	0	19	0	0	0	0	6
Lampl, Cody	D	2012-13	103	0	1	1	1	0	15			·	U	Ū
Landry, Jon	D	2010-11	1	0	0	0	-1	0						
Langfeld, Josh	RW	2001-02;06-07	106	34	35	69	0	73	5	2	0	2	-2	0
Larkin, Dylan	C	2014-15	0.2	٨	٥	0	٥	14	6	3	2	5	-1	6
Larsson, Daniel Lashoff, Brian**	G D	2008-10 2008-13;14-18	93 400	0 21	63	0 84	0 16	194	73	5	14	19	1	34
Lavigne, Eric	D	1997-98	4	0	1	1	0	13	,,	,	17	13		J-1
Lebda, Brett	D	2003-06	111	6	25	31	11	76	15	1	4	5	-12	10
Legace, Manny	G	2005-06	1	0	1	1	0	0						
Legault, Jay	RW LW	2004-05 2008-09	2 57	0 15	0 31	0 46	-1 2	0 18	10	3	10	13	0	10
Leino, Ville Lemieux, Francis	LW/RW	2007-10	105	21	29	50	8	96	7	0	1	1	-2	8
Lepine, Jason	D	2010-11	1	0	2	2	3	2	·					ŭ
Leroux, Francois	LW	1998-99	13	1	1	2	-5	22						
Lilja, Andreas	D	2009-10	4	0	0	0	-2	6						
Lindberg, Chris Linden, Jamie	LW RW	1997-98 1996-98	18 50	8	14 9	22 17	7	25 143	6	1	1	2	0	4
Little, Neil	G	1998-99	50	0	2	2	0	6	U	'		2	U	4
Liv, Stefan	G	2006-07	35	0	0	0	0	6						
Lojkin, Alexei	LW	1998-99	10	1	2	3	-6	4						
Lorito, Matt*	LW	2016-18	120	45	60	105	3	53	19	7	6	13	3	4
Luciuk, Andrew Lundbohm, Bryan	C	2002-03 2004-05	2	1	0	1	-2	4						
MacDonald, Joey	G	2002-07;10-12	210	0	8	8	0	49	2	0	0	0	0	2
Machovsky, Matej		2017-18	4	0	1	1	0	0		ŭ			ŭ	Ē
MacIntyre, Drew	G	2004-06	37	0	0	0	0	0	5	0	0	0	0	0
MacLean, Cail	RW	2000-01	16	2	0	107	-3	0	4.4	_	-		4	_
MacLean, Donald Manlow, Eric	LW/C	1998-99;05-06 2004-06	104 141	62 46	45 68	107 114	15 1	71 68	14 16	6	2	8 6	-1 1	8 12
Manning, Blair	C	1996-98	10	1	1	2	3	4	1	0	1	1	1	0
Mantha, Anthony		2014-17	132	44	44	88	20	102	25	6	9	15	6	24
-														



GRIFFINS ALL-TIME ROSTER

			R	egula	r Seas	on		_		Playo	offs		
Player Positio	n Seasons	GP	G	A	PTS	+/-	PIM	GP	G	Α	PTS	+/-	PIM
Marchenko, Alexey	D 2013-16	104	6	32	38	31	42	11	0	4	4	-2	2
	D 2005-06	67	4	12	16	8	54	7	0	1	1	1	2
Martins, Steve Mason, Wes LV	C 2001-02 V 2001-02	51 6	10 1	21	31 1	4	66 4	3	0	0	0	-1	0
	C 2001-02	4	1	0	1	1	2						
	C 1996-97;99-0		1	4	5	5	5	3	0	2	2	1	0
May, Brad L\		17	5	5	10	-1	40						
	G 1996-97	5	0	0	0	0	0	4.5	_	_	_	_	12
,	D 1999-00 D 1996-97	16 76	1	6 26	7 34	-2	23 46	15 5	2	5 0	7 0	-1	12
	D 2016-18	4	0	1	1	2	0)	U	U	U	-1	
	D 2002-03	11	0	1	1	-2	2	12	0	1	1	-1	6
McCarty, Darren R\		32	10	11	21	-1	42	10	3	1	4	-6	8
	G 2009-16;17-1		0	7	7	0	24	26	0	0	0	0	2
McDonell, Kent R\		77 262	21 49	37 66	58 115	-11 -14	171 116	16	5	4	9	2	20
	C 2006-10 D 2016-18	97	7	14	21	-14	161	7 24	0	5	5	11	0 29
	C 2013-14	64	8	13	21	-1	45	10	1	1	2	0	9
	D 2000-01	14	0	2	2	6	36						
	D 1996-98	77	7	20	27	16	70	3	0	1	1	-1	8
	D 2004-08;10-1	1 304	27	75 0	102	11	246 9	23	0	3	3	5	8
	D 1999-00 C 1997-99	156	0 48	88	0 136	31	182	3	1	1	2	-1	0
	C 2014-16	146	44	88	132	28	119	25	5	16	21	7	32
	D 2000-01	12	1	2	3	-2	2						
Miller, Drew L\		7	2	1	3	2	0						
Miller, Kelly L\		26	4	4	8	11	8	7	0	1	1	-1	2
Miller, Kevin C/R\ Miller, Kip	,		47 75	55 133	102 208	15 19	73 104	21 17	14 5	7 13	21 18	-3 -3	35 14
Minard, Chris L\		118	39	28	67	6	70	17	Э	15	10	-5	14
,	D 2012-13	2	0	0	0	-1	0						
	G 1996-97	15	0	0	0	0	2						
Mowers, Mark C/R\		94	42	53	95	31	51	15	3	4	7	-1	4
	D 2007-08	2	0	0 5	0 5	-2 0	0	34	0	0	0	0	2
Mrazek, Petr* Mueller, Chris	G 2012-15 F 2007-08	87 2	0	0	0	2	25 0	34	U	U	0	0	2
	D 1996-97	2	0	0	ő	-3	4						
Murphy, Joe R\		57	8	14	22	5	24	5	1	0	1	-1	0
Mursak, Jan* RW/L\			43	60	103	41	120	36	11	9	20	17	28
	D 2003-04	71	0	21	21	3	94	4	0	1	1	-5	2
Nagle, Pat Nastasiuk, Zach R\	G 2014-15 V 2013-18	2 65	0 4	10	0 14	0	0 4	16	1	1	2	-2	0
	D 2006-07	6	0	3	3	-2	8	10		- '	2		U
Nedomansky, Vashi RV		19	6	4	10	-5	10	3	0	0	0	-1	0
	D 2013-14;15-1		0	0	0	-1	22						
Neil, Chris R\		129	24	31	55	26	655	18 9	1	4	6	1	46
	C 1996-97;03-04; D 1996-98;99-00;		49 11	87 56	136 67	24 53	134 123	25	1	2	5 3	-3 4	8 12
Nestrasil, Andrej* C/R\		120	22	24	46	-3	32	11	4	2	6	2	4
	C 2009-10	52	11	22	33	-13	144						
	D 2012-13	25	1	2	3	0	10						
J . J,	D 2014-15	2	0	0	0	0	0						
	C 1998-99 C 1998-00	6 7	0	1	1	-3 -2	2						
	D 2006-07	43	1	4	5	0	102	7	1	2	3	5	24
	C 2014-17	176	41	64	105	47	97	40	13	17	30	-4	28
Novak, Travis	F 2013-14	9	1	2	3	3	6						
Novotney, Landon L\		2	0	0	0	0	0						
Nylander, Michael Nyquist, Gustav* RW/L\	C 2009-10 V 2010-14	24 137	53	16 90	18 143	-8 24	14 60	10	2	5	7	-4	19
O'Leary, Mark L\		16	3	1	4	-3	29	10	2	,	,	-4	13
Oliver, David RV		51	14	17	31	5	35	10	6	2	8	3	8
Osgood, Chris	G 2005-06	3	0	0	0	0	2						
Oslund, Nick R\		5	0	1	1	0	2	22	_	_	4.0	_	40
Ouellet, Xavier Oulahen, Ryan L\	D 2013-16 V 2005-09	183 302	9 53	53 54	62 107	21	112 140	33 23	3	7	10 2	2	18 6
Owens, Jordan L\		77	7	18	25	-13	123	23	U	2	2	2	0
	D 2012-17	359	21	121	142	84	170	78	3	27	30	10	39
Panzer, Jeff	C 2004-05	20	6	3	9	4	11						
Pare, Francis* R\	V 2008-13	363	102	135	237	19	138	34	5	11	16	-1	14



GRIFFINS ALL-TIME ROSTER

Player					R	egula	ır Seas	on				Playo	offs		
Parkes, Trevor RWLW 2011-14	Player	Position	Seasons	GP		_			PIM	GP	G	A	PTS	+/-	PIM
Parse, Scott F 2006-07 10 2 5 7 -2 6 7 1 0 0 1 0 8 Pasquale, Eddie* G 2016-17 29 0 1 1 0 0 0 0 0 0 Paterson, Jake G 2015-16 2 0 0 0 0 0 0 0 0 0 Paterson, Jake G 2015-16 2 0 0 0 0 0 0 0 0 0 Paterson, Jake G 2015-16 2 0 0 0 0 0 0 0 0 0 Paterson, Jake G 2015-16 2 0 0 0 0 0 0 0 0 0 Paterson, Jake G 2015-16 2 0 0 0 0 0 0 0 0 0 Paterson, Jake G 2015-16 2 0 0 0 0 0 0 0 0 0 Paterson, Jake G 2015-16 2 0 0 0 0 0 0 0 0 0 Paterson, Jake G 2015-16 2 0 0 0 0 0 0 0 0 0 Paterson, Jake G 2015-16 2 0 0 0 0 0 0 0 0 Paterson, Brent LW 1989-99 17 7 7 5 12 3 14 0 0 0 1 1 0 0 Paterson, Brent LW 1989-99 17 7 7 5 12 3 14 1 13 11 24 -11 24 Patroxiva, Robert L 2018-99 17 7 7 5 12 3 14 1 13 11 24 -11 24 Patroxiva, Robert L 2018-99 18 8 1 158 222 380 5 12 12 13 14 1 13 11 24 -11 24 Patroxiva, Robert L 2018-99 18 1 1 1 0 0 0 0 1 1 1 1 0 0 Patroxiva, Robert L 2018-99 18 1 1 0 0 0 0 1 1 1 1 0 0 Patroxiva, Robert L 2018-99 18 1 1 0 0 0 0 0 1 1 0 0 0 0 1 1 0 0 0 0															
Pasquale, Eddie* G 2016-17 29 0 1 1 0 0 0 1 0 0 0 0 0 0 0 0 0 0 0 0											1	-			
Paterson, Jake G 2015-16 22 0 0 0 0 0 0 0 0															
Patterson, Ed					-		-				U	U	U	U	U
Pavlikovsky, Rastislav LW 1999-01										18	7	5	12	4	27
Pearcy, Dirdan*											-	_			
Peterson, Brett D 2008-09 18 0 1 1 0 4 1 0 1 1 1 0 1		G													
Petrovicky, Robert											•				•
Picard, Miche LW 1996-00/20-04 364 158 222 380 59 221 41 13 11 24 -11 24							-	-		1	0	1	1	1	0
Piche, Sebastien										41	13	11	24	-11	24
Pinfold, Dennis			,							71	13	- ' '	27	- ' '	27
Porter, Kevin															
Prusek, Martin G 2001-02 33 0 2 2 0 0 0 5 0 0 0 0 0 0 0 0 0 0 0 0 0	Plante, Philippe			125	14			41		29					
Puempel, Matt															
Pulkkinen, Teemu* RW 2012-15 119 65 56 121 18 66 40 22 12 34 4 42								-		-					
Pyett, Logan								_		_					
Guince, Kyle D 2005-08 201 16 59 75 2 382 18 0 1 1 -8 27 Quine, Alan C 2011-12 3 0 1 1 0 0 5 5 6 Radunske, Brock LW 2006-07 20 2 0 2 3 12 Ramsay, Bruce LW 1996-99 175 9 14 23 3 781 4 0 0 0 2 Remansay, Bruce LW 1996-99 175 9 14 23 3 781 4 0 0 0 2 Remackle, Chad RW 2015-16 12 0 0 -1 3 3 0 19 5 0 1 1 0 0 0 Reddick, Pokey G 1997-98 2 0 0 -1 2 0 0															
Quine, Alan C 2011-12 3 0 1 1 1 0 0 B S 5 6 Rachunske, Brock LW 2006-07 20 2 0 2 3 12 Racdeke, Brent C 2008-09;10-13 171 22 21 43 -2 93 Ramsay, Bruce LW 1996-99 175 9 14 23 -3 781 4 0 0 0 0 2 Racklin, Evan RW 2010-16 12 0 0 0 -1 35 5 -1 1 0 0 0 -1 2 2 781 0 0 0 -1 2 0 0 0 -1 2 0 0 0 -1 2 0 0 0 -1 2 0 0 0 -2 0 0 0 0 0 0 0 0															
Radunske, Brock Redehea, Brock Redehea, Brock Redehea, Brock Redehea, Redeh															
Raedeke, Brent Ramsay, Bruce W 1996-99 175 9 14 23 -3 781 4 0 0 0 0 2 Ramkin, Evan RW 2010-11 10 1 1 1 2 -2 7 7 Rechlicz, Joel RW 2015-16 12 0 0 0 -1 35 Reddick, Pokey G 1996-98 71 0 3 3 0 19 5 0 1 1 0 0 Reddenbach, Tyler C 2007-08 28 3 7 10 -4 10 -2 Remackel, Chad LW 1996-97 70 9 18 27 1 36 1 0 0 0 0 0 Redenbach, Tyler Remackel, Chad LW 1996-97 70 9 18 27 1 36 1 0 0 0 0 0 Redenbach, Tyler Remackel, Chad LW 1996-97 70 9 18 27 1 36 1 0 0 0 0 0 Redenbach, Tyler Remackel, Chad LW 1996-97 70 9 18 27 1 36 1 0 0 0 0 0 Redenbach, Tyler Remackel, Chad LW 1996-97 70 9 18 27 1 36 1 0 0 0 0 0 0 Redenbach, Tyler Remackel, Chad LW 1996-97 70 9 18 27 1 36 1 0 0 0 0 0 0 Redenbach, Tyler Remackel, Chad LW 1996-97 70 9 18 27 1 36 1 0 0 0 0 0 0 Redenbach, Tyler Remackel, Chad LW 1996-97 70 9 18 27 1 36 1 1 0 0 0 0 0 0 Redenbach, Tyler Remouth, Dan* D 2015-18 146 5 24 29 16 183 24 2 3 5 9 25 Richardson, Bryan C 2001-02 12 1 3 4 -2 4 Rissmiller, Patrick C 2009-10 63 20 25 45 2 18 Ritcola, Mattias LW 2000-10 211 41 65 106 6 144 8 0 2 2 2 3 0 Richardson, Bryan D 2000-01(30-04 4 0 0 0 0 2 6 6 Roberts, Dave LW 2000-01 72 27 36 63 29 47 10 1 2 2 3 2 8 Robinson, Nathan LW/C 2002-05 172 35 56 91 6 75 11 0 3 3 3 2 2 Robinson, Todd C 2004-05 40 7 19 26 5 6 Roest, Stacy C 2002-03 70 24 48 72 18 28 15 10 6 16 6 8 Rogers, Kyle RW 2010-11 1 0 0 0 0 0 0 Rockest, Stacy C 2002-03 70 24 48 72 18 28 15 10 6 16 6 8 Rogers, Kyle RW 2010-11 1 0 0 0 0 0 0 Rowley, Gaetan RW 1998-99 52 12 6 6 18 12 177 Ruchty, Matt LW 1996-99 140 23 34 57 17 682 8 1 3 4 1 4 3 Rudkowsky, Cody G 2007-08 2 0 0 0 0 0 0 0 Rucheskoth, Ryan D 2011-12 13 0 2 2 2 2 11 Rud, J.C. LW 2010-02 3 0 0 0 0 0 0 0 0 0 Rucheskoth, Ryan D 2011-12 13 0 2 2 2 11 Rud, J.C. LW 2010-02 3 0 0 0 0 0 0 0 0 0 0 0 0 0 0 0 0 0 0			1999-00	62		20	26	18	64	9	0	5	5	5	6
Ramsay, Bruce LW 1996-99 175 9 14 23 -3 781 4 0 0 0 0 2 Renkin, Evan RW 2010-11 10 1 1 2 -2 7 Rechlicz, Joel RW 2010-11 10 1 1 2 -2 7 Rechlicz, Joel RW 2010-16 12 0 0 0 0 -1 35 Rechlick, Pokey G 1996-98 71 0 3 3 0 0 19 5 0 1 1 0 0 Rechlick, Pokey G 1996-98 71 0 3 3 3 0 19 5 0 1 1 0 0 Rechlick, Pokey G 1996-98 71 0 3 3 3 0 19 5 0 1 1 0 0 Rechlick, Pokey G 1996-99 77 0 9 18 27 1 36 1 0 0 0 0 0 0 Renechle, Chad LW 1996-97 70 9 18 27 1 36 1 0 0 0 0 0 0 Renechlet, Tyler C 2003-04 2 0 0 0 -2 0 Renechlet, Tyler C 2003-04 2 0 0 0 0 -2 0 Renechlet, Tyler Renouf, Dan* D 2015-18 146 5 24 29 16 183 24 2 3 5 9 25 Richards, Travis D 1996-06 655 56 182 238 131 502 59 4 21 25 -5 42 Richardson, Bryan C 2001-02 12 1 3 4 -2 4 Richardson, Bryan C 2001-02 12 1 3 4 -2 4 Richardson, Bryan D 2000-103-04 4 0 0 0 2 6 Richardson, Mattias LW 2007-10 211 41 65 106 -6 144 8 0 2 2 2 3 0 Richards, Mattias LW 2007-10 211 41 65 106 -6 144 8 0 2 2 2 3 0 Roberts, Dave LW 2000-01 72 27 36 63 29 47 10 1 2 3 2 8 Robinson, Nathan LW/C 2002-05 172 35 56 91 6 75 11 0 3 3 2 2 Robinson, Todd C 2004-05 40 7 19 26 5 6 Rosets, Stacy C 2002-03 70 24 48 72 18 28 15 10 6 16 6 8 Rogers, Kyle RW 2010-11 1 0 0 0 0 0 0 Roser, Ryle RW 2010-11 1 0 0 0 0 0 Roser, Ryle RW 2010-11 1 0 0 0 0 0 Roser, Ryle RW 2010-11 1 0 0 0 0 0 Roser, Ryle RW 2010-11 1 1 0 0 0 0 0 Roser, Ryle RW 2010-11 1 1 0 0 0 0 0 Roser, Ryle RW 2010-11 1 1 0 0 0 0 0 Roser, Ryle Ryle Ryle Short Ryle Ryle Ryle Short Ryle Ryle Ryle Short Ryle Ryle Ryle Ryle Ryle Ryle Ryle Ryle															
Rankin, Evan RW 2010-11										1	^	^	0	0	2
Rechlick, Joel RW 2015-16 12 0 0 0 -1 35 S Reddick, Pokey G 1996-98 71 0 3 3 0 19 5 0 1 1 0 0 Redd, Rodel, Pokey G 1996-98 2 0 0 0 -1 2 Remackel, Chad LW 1996-97 70 9 18 27 1 36 1 0 0 0 0 Remouf, Dan* C 2003-04 2 0 0 0 -2 0 2 0 0 0 0 0 0 0 0 0 0 0 0 0 0 0 0										4	U	U	U	U	2
Reddick, Pokey G 1996-98 71 0 3 3 0 19 5 0 1 1 0 0 Redenbach, Tyler C 2007-08 28 3 7 10 -4 10															
Redenbach, Tyler C										5	0	1	1	0	0
Remackel, Chad LW 1996-97 70 9 18 27 1 36 1 0 0 0 0 0 0 Rennette, Tyler C 2003-04 2 0 0 0 0 -2 0 0 0 0 0 0 0 Rennette, Tyler C 2003-04 2 0 0 0 0 -2 0 0 0 0 0 0 0 0 0 0 0 0 0															
Rennette, Tyler C 2003-04 2 0 0 0 -2 0 Renout, Dan* D 2015-18 146 5 24 29 16 183 24 2 3 5 9 25 Renout, Dan* D 2015-18 146 5 24 29 16 183 24 2 3 5 9 25 Renout, Dan* D 1996-06 655 56 182 238 131 502 59 4 21 25 -5 42 Richardson, Bryan C 2001-02 12 1 1 3 4 -2 4 Richardson, Bryan C 2001-02 12 1 1 3 4 4 -2 4 Richardson, Bryan C 2001-02 12 1 1 3 4 4 -2 4 Richardson, Bryan C 2001-02 12 1 1 41 65 106 -6 144 8 0 2 2 2 -3 0 Rivers, Jamie D 2000-01;03-04 4 0 0 0 0 2 6 Rivers, Jamie D 2000-01;03-04 4 0 0 0 0 2 6 Rivers, Jamie D 2000-01;03-04 4 0 0 0 0 2 6 Rivers, Jamie D 2000-01;03-04 4 0 0 0 0 2 6 Rivers, Jamie D 2000-01;03-04 4 0 0 0 0 0 2 6 Rivers, Jamie D 2000-01;03-04 4 0 0 0 0 0 2 6 Rivers, Jamie D 2000-01;03-04 4 0 0 0 0 0 2 6 Rivers, Jamie D 2000-01;03-04 4 0 0 0 0 0 2 6 Rivers, Jamie D 2000-01;03-04 4 0 0 0 0 0 0 2 6 Rivers, Jamie D 2000-01;03-04 4 0 0 0 0 0 0 0 0 0 0 0 0 0 0 0 0 0		D													
Renouf, Dań*										1	0	0	0	0	0
Richards, Travis D 1996-06 655 566 182 238 131 502 59 4 21 25 -5 42 42 Richardson, Bryan C 2001-02 12 1 3 4 -2 4 4 4 5 5 6 82 25 45 2 18 8 4 7 8 8 8 8 8 8 8 8 8										24	2	2		0	25
Richardson, Bryan C 2001-02 12 1 3 4 -2 4 4 Rissmiller, Patrick C 2009-10 63 20 25 45 2 18 Rissmiller, Patrick C 2009-10 63 20 25 45 2 18 Ritola, Mattrias LW 2007-10 211 41 65 106 -6 144 8 0 2 2 2 -3 0 Rivers, Jamie D 2000-01;03-04 4 0 0 0 0 2 6 Roberts, Dave LW 2000-01 72 27 36 63 29 47 10 1 2 3 2 8 Robinson, Nathan LW/C 2002-05 172 35 56 91 6 75 11 0 3 3 3 2 2 Robinson, Nathan LW/C 2002-05 172 35 56 91 6 75 11 0 3 3 3 2 2 Robinson, Todd C 2004-05 40 7 19 26 5 6 Rosets, Stacy C 2002-03 70 24 48 72 18 28 15 10 6 16 6 8 Rogers, Kyle RW 2010-11 1 0 0 0 0 0 0 0 0 0 0 0 0 0 0 0 0															
Rismiller, Patrick										25	4	21	23	-5	42
Ritola, Mattias LW 2007-10 211 41 65 106 -6 144 8 0 2 2 -3 0 Rivers, Jamie D 2000-01;03-04 4 0 0 0 2 6 6 144 8 0 2 2 2 -3 0 Rivers, Jamie D 2000-01;03-04 4 0 0 0 2 6 6 7 14 1 1 2 3 2 8 Robinson, Pathan LW/C 2002-05 172 35 56 91 6 75 11 0 3 3 2 2 8 Robinson, Nathan LW/C 2002-05 172 35 56 91 6 75 11 0 3 3 2 2 8 Robinson, Todd C 2004-05 40 7 19 26 5 6 8 Rogers, Kyle RW 2010-11 1 1 0 0 0 0 0 0 0 Roshinson, Pathan RW 2009-10 5 0 0 0 -4 2 2 8 15 10 6 16 6 8 Rogers, Kyle RW 2010-11 1 1 0 0 0 0 0 0 0 Roshinson, Rothd RW 2009-10 5 0 0 0 -4 2 2 8 15 10 6 16 6 8 Rogers, Kyle RW 2010-11 1 1 0 0 0 0 0 0 0 Roshinson, Rothd RW 2009-10 5 0 0 0 -4 2 2 8 15 10 6 16 6 8 Rogers, Kyle RW 2010-11 1 1 0 0 0 0 0 0 Roshinson, Rothd RW 2009-10 5 0 0 0 0 -4 2 2 8 15 10 8 10 8 10 8 10 8 10 8 10 8 10 8															
Roberts, Dave					41	65			144	8	0	2	2	-3	0
Robinson, Nathan LW/C 2002-05 172 35 56 91 6 75 11 0 3 3 2 2 2 2 2 2 2 3 4 7 19 26 5 6 8 8 8 72 18 28 15 10 6 16 6 8 8 8 8 7 8 8 8 7 8 8				-											
Robinson, Todd C 2004-05															
Roest, Stacy C 2002-03 70 24 48 72 18 28 15 10 6 16 6 8 Rogers, Kyle RW 2010-11 1 0 0 0 0 0 0 0 0										11	0	3	3	2	2
Rogers, Kyle										15	10	6	16	6	8
Rohlfs, Dávid RW 2009-10 5 0 0 0 -4 2 2 2 2 2 2 3 4 1 43 3 4 1 43 43										13	10	Ü	10		Ü
Ruíchty, Matt LW 1996-99 140 23 34 57 17 682 8 1 3 4 1 43 Rudkowsky, Cody G 2007-08 2 0 0 0 0 0 0 0 Rufenach, Bryan D 2011-12 13 0 2 2 2 -2 11 Ruid, J.C. LW 2001-02 3 0 0 0 -2 2 Rumble, Darren D 1998-00 82 9 32 41 6 64 Russo, Robbie* D 2015-18 204 21 82 103 61 160 33 1 12 13 -6 31 Rybovic, Lubomir LW 1996-97 1 0 0 0 0 0 0 Ryno, Johan LW 2007-08 12 3 4 7 3 8 Saarijarvi, Vili D 2017-18 42 0 11 11 -1 10 1 0 0 0 0 0 0 Sadowy, Dylan* RW/LW 2016-18 51 4 2 6 -5 27 1 0 0 0 0 -1 0 Samuelsson, Mikael RW 2013-14 2 0 0 0 0 -4 0 Sasseville, Francois C 1998-99 3 0 0 0 0 0 2 Schastlivy, Petr LW 1999-02 120 48 39 87 7 30 24 12 11 23 12 6 Schneekloth, Aaron D 2002-04 58 1 7 8 4 14 Shafranov, Konstantin RW 1999-00 24 3 8 11 0 15 Shannon, Darrin LW 1998-99 10 1 5 6 3 12 Shannon, Darrin LW 1998-99 10 1 5 6 3 1 12 Shannon, Darrin LW 1998-99 10 1 5 5 6 3 1 2 Shannon, Darrin LW 1998-99 10 1 5 6 6 3 12 Shannon, Darrin LW 1998-99 10 1 5 6 6 3 12 Shannon, Darrin LW 1998-99 10 1 5 6 6 3 12 Shannon, Darrin LW 1998-99 10 1 5 6 6 3 12 Shannon, Darrin LW 1998-99 10 1 5 6 6 3 12 Shannon, Darrin LW 1998-99 10 1 5 6 6 3 12 Shannon, Darrin LW 1998-99 10 1 5 6 6 3 12 Shannon, Darrin LW 1998-99 10 1 5 6 6 3 12 Shannon, Darrin LW 1998-99 10 1 5 6 6 3 12 Shannon, Darrin LW 1998-99 10 1 5 6 6 3 12 Shannon, Darrin LW 1998-99 10 1 5 6 6 3 12 Shannon, Darrin LW 1998-99 10 1 5 6 6 3 12 Shannon, Darrin LW 1998-99 10 1 5 6 6 3 12 Shannon, Darrin LW 1998-99 10 1 5 6 6 3 12 Shannon, Darrin LW 1998-99 10 1 5 6 6 3 12 Shannon, Darrin LW 1998-99 10 1 5 6 6 3 12 Shannon, Darrin LW 1998-99 10 1 5 6 6 3 12 Shannon, Darrin LW 1998-99 10 1 5 6 3 1 2 5 1 2 2 3 4 3 5 5 5 1 2 2 3 4 3 5 5 5 5 2 2 3 3 5 5 2 2 3 4 3 5 5 5 2 2 3 4 3 5 5 5 2 2 3 4 3 5 5 5 5 2 2 3 4 4 3 5 5 5 5 5 2 5 3 5 5 2 2 3 4 4 3 5 5 5 5 5 5 2 5 3 5 5 1 2 2 3 4 4 3 5 5 5 5 5 5 5 5 5 5 5 5 5 5 5 5															
Rudkowsky, Cody G 2007-08 2 0 0 0 0 0 0 0 0 0 0 0 0 0 0 0 0 0 0	Royer, Gaetan		1998-99												
Rufenach, Bryan D 2011-12 13 0 2 2 -2 11 Ruid, J.C. LW 2001-02 3 0 0 0 -2 2 Rumble, Darren D 1998-00 82 9 32 41 6 64 Russo, Robbie* D 2015-18 204 21 82 103 61 160 33 1 12 13 -6 31 Rybovic, Lubomir LW 1996-97 1 0 0 0 0 0 0 Ryno, Johan LW 2007-08 12 3 4 7 3 8 Saarijarvi, Vili D 2017-18 42 0 11 11 -1 10 1 0 0 0 0 0 0 Sadowy, Dylan* RW/LW 2016-18 51 4 2 6 -5 27 1 0 0 0 0 -1 0 Samuelsson, Mikael RW 2013-14 2 0 0 0 0 -4 0 Sarault, Yves LW 1999-00 62 17 26 43 9 77 17 7 4 11 8 32 Sasseville, Francois C 1998-99 3 0 0 0 0 0 2 Schastlivy, Petr LW 1999-02 120 48 39 87 7 30 24 12 11 23 12 6 Schneekloth, Aaron D 2002-04 58 1 7 8 4 14 Shafranov, Konstantin RW 1999-00 24 3 8 11 0 15 Shannon, Darrin LW 1998-99 10 1 5 6 3 12 Shannon, Darrin LW 1998-99 10 1 5 6 3 12 Sheahan, Riley* C 2011-14 110 25 31 56 1 45 32 4 17 21 2 10 Sheahan, Riley* C 2011-14 110 25 31 56 1 45 32 4 17 21 2 10 Sheahan, Riley* C 2011-14 110 25 31 56 1 45 32 4 17 21 2 10 Shexiler, Jeff LW 1999-00 2 6 0 1 1 1 0 7 Simon, Ben LW 2016-07 21 4 5 9 1 28 7 0 0 0 -2 9 Simon, Darcy D 1996-98 84 5 15 20 13 383 5 1 2 3 4 -2 0										8	1	3	4	1	43
Ruid, J.C.															
Rumble, Darren D 1998-00 82 9 32 41 6 64 Russo, Robbie* D 2015-18 204 21 82 103 61 160 33 1 12 13 -6 31 Rybovic, Lubomir LW 1996-97 1 0															
Russo, Robbie* D 2015-18 204 21 82 103 61 160 33 1 12 13 -6 31 Rybovic, Lubomir LW 1996-97 1 0 0 0 0 0 0 0 0 0															
Rybovic, Lubomir LW 1996-97 1 0 0 0 0 0 0 0 0 0 0 0 0 0 0 0 0 0 0										33	1	12	13	-6	31
Saarijarvi, Vili D 2017-18 42 0 11 11 -1 10 1 0 -1 0 0 0 -1 0 0 0 -1 0 <th< td=""><td></td><td>r LW</td><td>1996-97</td><td>1</td><td>0</td><td></td><td>0</td><td>0</td><td>0</td><td></td><td></td><td></td><td></td><td></td><td></td></th<>		r LW	1996-97	1	0		0	0	0						
Sadowy, Dylan* RW/LW 2016-18 51 4 2 6 -5 27 1 0 0 -1 0 Sarault, Yves LW 1999-00 62 17 26 43 9 77 17 7 4 11 8 32 Sasseville, Francois C 1998-99 3 0 0 0 2 2 11 23 12 6 Schastlivy, Petr LW 1999-02 120 48 39 87 7 30 24 12 11 23 12 6 Schastlivy, Petr LW 1999-02 120 48 39 87 7 30 24 12 11 23 12 6 Schastlivy, Petr LW 1999-02 12 48 39 87 7 30 24 12 11 23 12 6 Schafranov, Konstantin RW 1999-00 24															
Samuelsson, Mikael RW 2013-14 2 0 0 -4 0 Sarault, Yves LW 1998-90 62 17 26 43 9 77 17 7 4 11 8 32 Sasseville, Francois C 1998-99 3 0 0 0 0 2 Schastlivy, Petr LW 1999-02 120 48 39 87 7 30 24 12 11 23 12 6 Schneekloth, Aaron D 2002-04 58 1 7 8 4 14 4 -															
Sarault, Yves LW 1999-00 62 17 26 43 9 77 17 7 4 11 8 32 Sasseville, Francois C 1998-99 3 0 0 0 0 2 2 2 1 2 1 2 2 2 2 1 2 3 2 2 1 1 2 2 6 3 1 7 8 4 14 4 1 2 4 1 2 4 1 2 2 1 2 4 1 2 4 1 2 4 1 2 4 1 2 4 1 2 4 1 2 4 1 2 4 1 2 4 1 2 4 1 2 4 1 2 4 1 2 4 1 2 1 2 4										- 1	U	U	U	-1	U
Sasseville, Francois C 1998-99 3 0 0 0 0 2 Season of the control of th										17	7	Δ	11	8	32
Schastlivy, Petr LW 1999-02 120 48 39 87 7 30 24 12 11 23 12 6 Schneekloth, Aaron Shafranov, Konstantin Shafranov, Konstantin Sharinov, Konstantin Sharin										.,	•	•			
Shafranov, Konstantin RW 1999-00 24 3 8 11 0 15 Shannon, Darrin LW 1998-99 10 1 5 6 3 12 Sheahan, Riley* C 2011-14 110 25 31 56 1 45 32 4 17 21 2 10 Shevalier, Jeff LW 1999-00 2 0 <t< td=""><td>Schastlivy, Petr</td><td>LW</td><td></td><td></td><td></td><td></td><td></td><td></td><td></td><td>24</td><td>12</td><td>11</td><td>23</td><td>12</td><td>6</td></t<>	Schastlivy, Petr	LW								24	12	11	23	12	6
Shannon, Darrin LW 1998-99 10 1 5 6 3 12 3 4 17 21 2 10 Sheahan, Riley* C 2011-14 110 25 31 56 1 45 32 4 17 21 2 10 Shevalier, Jeff LW 1999-00 2 0 0 0 0 0 0 5 0 0 -1 2 10 5 5 0 0 0 -1 2 2 5 5 0 0 0 -1 2 2 5 0 0 0 -1 2 2 5 0 0 0 -1 2 2 5 0 0 0 -1 2 2 5 0 0 0 -1 2 2 3 4 3 5 1 2 3 4 35 5 <td< td=""><td></td><td></td><td></td><td></td><td></td><td></td><td></td><td></td><td></td><td></td><td></td><td></td><td></td><td></td><td></td></td<>															
Sheahan, Riley* C 2011-14 110 25 31 56 1 45 32 4 17 21 2 10 Shevalier, Jeff LW 1999-00 2 0 0 0 0 0 0 0 1 2 1 2 1 2 1 2 1 2 1 2 1 2 1 2 1 2 2 1 2 2 6 0 1 1 0 7 7 5 5 9 1 28 7 0 0 0 -2 9 9 5 1 2 3 4 35 5 1 2 3 4 35 5 1 2 3 4 35 5 3 1 2 2 4 -2 0 0 0 -2 9 9 2 0 1 3 3															
Shevalier, Jeff LW 1999-00 2 0 0 0 0 0 Short Family Company C										22		47	24	_	10
Shine, Dominik RW 2016-18 66 8 11 19 2 61 5 0 0 0 -1 2 Shockey, Jonathan D 2001-02 6 0 1 1 0 7 9 Simon, Ben LW 2006-07 21 4 5 9 1 28 7 0 0 -2 9 Simon, Darcy D 1996-98 84 5 15 20 13 383 5 1 2 3 4 35 Skarperud, Tim RW 2001-04 96 20 19 39 7 33 11 2 2 4 -2 0										32	4	17	21	2	10
Shockey, Jonathan Simon, Ben LW D 2001-02 6 0 1 1 0 7 Simon, Ben LW 2006-07 21 4 5 9 1 28 7 0 0 -2 9 Simon, Darcy D 1996-98 84 5 15 20 13 383 5 1 2 3 4 35 Skarperud, Tim RW 2001-04 96 20 19 39 7 33 11 2 2 4 -2 0										5	0	0	0	-1	2
Simon, Ben LW 2006-07 21 4 5 9 1 28 7 0 0 -2 9 Simon, Darcy D 1996-98 84 5 15 20 13 383 5 1 2 3 4 35 Skarperud, Tim RW 2001-04 96 20 19 39 7 33 11 2 2 4 -2 0											•	v	·		_
Skarperud, Ťim RW 2001-04 96 20 19 39 7 33 11 2 2 4 -2 0										7	0	0	0	-2	9
	Skarperud, Tim	RW	2001-04	96			39	7	33	11	2	2	4	-2	0



GRIFFINS ALL-TIME ROSTER

			110 1		• • • • • • • • • • • • • • • • • • • •				•		ь.			
		_			-	r Seaso					Playo			
	<u>ition</u>	Seasons	GP	G	_A_	PTS	+/-	PIM	GP	G	Α_	PTS		PIM
Skinner, Brett*	D	2012-13	33	4	13	17	9	12	21	0	6	6	4	6
Sloan, Blake	RW D	2003-05 1998-99	85 5	19	13	32	-8	72 12						
Smith, Adam Smith, Brendan	D	2010-13	152	27	59	0 86	18	263						
Smith, Dan	D	2006-07	80	1	10	11	13	97	7	0	1	1	-1	8
Smith, Darin	LW	1996-97	14	2	1	3	0	23	•	•	•	•	•	
Smith, Givani	RW	2016-17	3	0	0	0	-2	2						
Solari, Kelvin	LW	1996-97	1	0	0	0	-1	2						
Spady, Erik	D	2012-13	1	0	0	0	0	0						
Spezza, Jason	C	2001-02			_	_	_	_	3	1	0	1	1	2
Spink, Tylor	C	2016-17	1	0	0	0	-2	0	_	^	^	_	_	0
Spiridonov, Maxim Sproul, Ryan	RW D	1997-99 2012-16;17-18	41 220	11 29	17 66	28 95	0 -9	12 101	3 24	0	0 10	0 14	0	0 12
Sryubko, Andrei	D	1999-00	28	0	1	1	-2	101	24	0	0	0	1	9
Stafford, Garrett	D	2007-09	139	22	67	89	-1	86	10	0	5	5	-1	4
Stewart, Bobby	C	2000-01	7	0	2	2	0	0		-	_	-		
Stokes, Ryan	D	2009-10	7	0	1	1	-1	11						
Straub, Brandon	RW	2010-11	53	3	2	5	-2	147						
Street, Ben*	C	2016-18	135	46	74	120	13	38	24	12	17	29	5	8
Sulak, Libor	D	2017-18	2	0	2	2	2	0						
Sullivan, Brian	RW	1997-98	54	12	7	19 74	0 -4	49	20	_	0	1.4	_	2.4
Svechnikov, Evgeny*	RW D	2015-18 2006-07	131 57	27 4	47 16	20	-4 -5	120 16	26	6	8	14	-5	24
Syvret, Danny Szysky, Chris	RW	1998-02	150	25	24	49	14	242	27	2	6	8	6	72
Tallaire, Sean	RW	1997-99	77	13	17	30	-9	65	21		U	Ū	· ·	12
Tangradi, Eric*	LW	2015-18	200	76	88	164	45	170	30	6	22	28	12	20
Tardif, Jamie	RW	2006-11	316	78	76	154	-20	322	12	2	0	2	2	8
Tatar, Tomas*	LW	2009-13	265	87	109	196	34	152	24	16	5	21	-1	23
Thomas, Mike	LW	2011-12	9	0	1	1	-2	15						
Tollefsen, Ole-Kristia		2009-10	16	1	0	.1	-1	44					_	
Tootoo, Jordin	RW	2013-14	51	6	12	18	-1	104	4	0	1	1	-3	4
Torquato, Zack	C	2007-09 1996-97	12 10	1	0	1	-1	8 10	2	0	1	1	0	2
Traverse, Patrick Trboyevich, Dean	D	1996-98	96	3	6	9	-1	167	5	0	1	1	1	14
Tremblay, J.F.	D	2000-01	2	0	0	0	1	0	,	U		- '	- '	14
Tucker, Travis	D	1997-99	12	0	0	0	-6	38						
Turgeon, Dominic*	C	2016-18	140	20	30	50	20	29	19	1	1	2	-2	2
Turple, Dan	G	2007-08	1	0	0	0	0	0						
Tvrdon, Marek	LW	2013-16	53	10	19	29	17	16	13	2	4	6	0	2
Ulmer, Jeff	RW	2001-02	73	9	17	26	3	65	5	0	1	1	-3	11
Van Drunen, Dave	D	1999-04	280	9	30	39	70 4	366	35	0	2	2	5	58
Vandermeer, Peter Vasilevski, Alex	LW RW	2004-05 1996-97	73 10	1	13 5	17 6	-1	310 43	5	0	1	1	0	19
Vasilyev, Andrei	LW	1998-99	59	21	27	48	-16	24)	U		- 1	U	13
Vauclair, Julien	D	2001-02	71	5	14	19	1	18	4	0	1	1	-1	4
Vicari, Dominic	G	2006-07	1	0	0	0	0	0	-	-	-			
Vigilante, John	F	2009-10	79	11	14	25	3	31						
Vilneff, Mark	D	1997-98	5	0	0	0	1	0						
Virtue, Terry	D	2005-06	12	1	1	2	2	33	16	0	8	8	-1	42
Voce, Tony	LW	2006-07	25	4	6	10	1	37	7	3	2	5	3	6
Wallace, Buddy Walsh, Mike L\	C N/RW	1999-00 2006-10	4 47	0 6	1	1 7	-11	4 17						
Watt, Mike	LW	2006-10	1	0	0	0	-11	0						
Weaver, Jason	LW	1997-99	54	4	6	10	0	84	2	0	1	1	0	0
Weiss, Stephen	C	2014-15	3	2	0	2	0	0	_	ŭ			ŭ	ŭ
White, Todd	Č	2000-01	64	22	32	54	16	20	10	4	4	8	4	10
Whitecotton, Dustin	C	2001-03	10	1	0	1	5	10	1	0	0	0	0	0
Williams, Jason	C	2002-03	45	23	22	45	5	18	15	1	7	8	-6	16
Williams, Jeremy	RW	2009-10	77	32	31	63	-15	55						
Wilson, Clay	D	2005-06	60	10	27	37	17	40	16	0	3	3	3	8
Wilson, Landon	LW	2008-09 2009-10	15 3	8	7 1	15 1	2	37 0						
Wong, Brandon Wood, Derek	C	2009-10	6	1	1	2	-1	2						
Yates, Trevor	C	2017-18	2	0	1	1	2	0						
Yule, Steve	D	1996-97	3	0	1	1	-1	9						
Zengerle, Mark	RW	2014-16	144	24	60	84	19	42	24	2	13	15	-1	4

GRIFFINS ALL-TIME GOALTENDER ROSTER Regular Season

			R	Regular S	eason							
Goalie	Seasons	GP	MIN	GAA	W	L	T/SOL	EN	SO	GA	SAVES	SPCT
Alban, Chad	2000-01;0	02-03 5	257:05	1.63	3	1	0	0	1	7	106	0.938
Ayers, Mike	2004-05	1	19:57	6.02	0	0	0	0	0	2	6	0.750
Beaubien, Frederick	1999-00	1	14:45	4.07	0	0	0	0	0	1	4	0.800
Berkhoel, Adam	2007-08	31	1697:07	2.93	10	14	4	3	1	83	657	0.888
Brown, David	2010-11	2	80:00	3.75	0	0	0	0	0	5	44	0.898
Chouinard, Mathieu		53	2970:34	2.57	28	19	2	5	3	127	1126	0.899
Conklin, Ty	2011-12	12	724:31	2.40	8	4	0	1	0	29	314	0.915
Coreau, Jared*	2013-18	148	8614:11	2.44	85	48	11	16	13	350	3930	0.918
Cyr, Ryan	2006-07	1	36:48	1.63	0	0	0	0	0	1	13	0.929
Daigle, Sylvain	2000-01	1	60:00	5.00	0	1	0	0	0	5	29	0.853
Fountain, Mike	1999-01	88	4855:22	2.24	55	17	10	4	9	181	2049	0.919
Gordon, lan	1996-99 2012-13;1	95	4979:44 179:04	3.05 1.68	41 2	37 1	7 0	1	3	253 5	2155 85	0.895 0.944
Gustavsson, Jonas	,	12	723:44	2.07	10	2	0	0	1	25	350	0.944
Heeter, Cal* Howard, Jimmy	2016-17 2005-09;16		10886:40	2.66	93	74	11	11	15	483	4941	0.933
Hurme, Jani	1999-00	52	2948:21	2.18	29	15	4	2	4	107	1240	0.911
Joseph, Curtis	2003-04	1	60:00	1.00	1	0	0	0	0	107	20	0.952
Kochan, Dieter	1999-00	2	93:27	0.64	1	0	1	0	0	i	32	0.970
Koopmans, Logan	2005-06	1	39:46	7.54	Ö	1	Ö	0	0	5	13	0.722
Lacher, Blaine	1996-97	11	510:41	3.76	1	8	1	1	0	32	229	0.877
Lajeunesse, Simon	2001-02	26	1533:38	2.11	13	7	5	0	3	54	588	0.916
Lalime, Patrick	1997-98	31	1749:17	2.61	10	10	9	4	2	76	853	0.918
Lambert, Judd	2000-01	3	148:02	3.65	0	3	0	0	0	9	55	0.859
Lamothe, Marc	2002-04	103	5972:42	2.10	54	34	13	3	10	209	2530	0.924
Larsson, Daniel	2008-10	93	4992:07	2.81	45	36	4	8	6	234	2224	0.905
Legace, Manny	2005-06	1	60:00	2.00	1	0	0	0	0	2	20	0.909
Little, Neil	1998-99	50	2739:56	3.15	18	21	5	3	3	144	1218	0.894
Liv, Stefan	2006-07	34	1893:08	3.01	15	15	2	3	2	95	812	0.895
MacDonald, Joey	2002-07;10)-12 210	11784:31	2.44	109	77	11	19	20	479	5362	0.918
Machovsky, Matej	2017-18	4	222:28	2.43	1	1	1	1	0	9	92	0.911
MacIntyre, Drew	2004-06	37	1729:10	2.78	15	12	0	4	1	80	718	0.900
Mazzoli, Pat	1996-97	5	168:39	3.56	2	0	0	0	0	10	88	0.898
McCollum, Tom*	2009-16;17		14900:25	2.76	123	105	14	27	8	686	6640	0.906
Moss, Tyler	1996-97	15	715:05	2.94	_5	6	1	3	0	35	328	0.904
Mrazek, Petr*	2012-15	87	5083:55	2.21	54	27	3	8	7	187	2158	0.920
Nagle, Pat	2014-15	2	77:13	0.78	1	0	0	0	0	1	34	0.971
Osgood, Chris	2005-06	3	179:44	3.34	2	1	0	1	0	10	75	0.882
Pasquale, Eddie*	2016-17	29	1653:32	2.43	15	9	3	3	4	67	760	0.919
Paterson, Jake	2015-16	2	115:55	3.11	0	2	0	0	0	6	1720	0.928
Pearce, Jordan*	2008-13	73	3806:59	3.23	24	29	6	4	2	205	1738	0.894
Prusek, Martin	2001 02	22									772	0.020
	2001-02	33	1903:22	1.83	18	8	5			58 167	772	0.930
Reddick, Pokey	1996-98	71	3820:04	2.62	35	19	10	4	6	167	1712	0.911
Rudkowsky, Cody	1996-98 2007-08	71 2	3820:04 14:17	2.62 8.40	35 0	19 1	10	4	6	167 2	1712 9	0.911 0.818
Rudkowsky, Cody Turple, Dan	1996-98 2007-08 2007-08	71 2 1	3820:04 14:17 20:00	2.62 8.40 3.00	35 0 0	19 1 0	10 0 0	4 0 0	6 0 0	167 2 1	1712 9 6	0.911 0.818 0.857
Rudkowsky, Cody	1996-98 2007-08	71 2	3820:04 14:17	2.62 8.40	35 0	19 1	10	4	6	167 2	1712 9	0.911 0.818
Rudkowsky, Cody Turple, Dan	1996-98 2007-08 2007-08	71 2 1	3820:04 14:17 20:00	2.62 8.40 3.00 10.40	35 0 0 0	19 1 0	10 0 0	4 0 0	6 0 0	167 2 1	1712 9 6	0.911 0.818 0.857
Rudkowsky, Cody Turple, Dan Vicari, Dominic	1996-98 2007-08 2007-08	71 2 1	3820:04 14:17 20:00 23:04	2.62 8.40 3.00 10.40	35 0 0 0	19 1 0 1	10 0 0 0	4 0 0 0	6 0 0	167 2 1 4	1712 9 6 3	0.911 0.818 0.857 0.429
Rudkowsky, Códy Turple, Dan Vicari, Dominic Goalie	1996-98 2007-08 2007-08 2006-07	71 2 1 1 Seasons	3820:04 14:17 20:00 23:04 GP	2.62 8.40 3.00 10.40 Playo MIN	35 0 0 0	19 1 0 1	10 0 0 0	4 0 0 0	6 0 0 0	167 2 1 4	1712 9 6 3	0.911 0.818 0.857 0.429
Rudkowsky, Códy Turple, Dan Vicari, Dominic Goalie Chouinard, Mathieu	1996-98 2007-08 2007-08 2006-07	71 2 1 1 1 Seasons 2000-02	3820:04 14:17 20:00 23:04 GP	2.62 8.40 3.00 10.40 Playo MIN 134:46	35 0 0 0 0 0 0 0 0 0 0 0 0 7	19 1 0 1 W	10 0 0 0 0	4 0 0 0 0	6 0 0 0 SO	167 2 1 4 GA	1712 9 6 3 SAVES 58	0.911 0.818 0.857 0.429 SPCT 0.935
Rudkowsky, Ćody Turple, Dan Vicari, Dominic Goalie Chouinard, Mathieu Coreau, Jared*	1996-98 2007-08 2007-08 2006-07	71 2 1 1 1 Seasons 2000-02 2013-18	3820:04 14:17 20:00 23:04 GP 3 26	2.62 8.40 3.00 10.40 Playo MIN 134:46 1514:00	35 0 0 0 0 0 0 0 0 0 1.78 2.66	19 1 0 1 W	10 0 0 0 0	4 0 0 0 0	6 0 0 0 0 SO	167 2 1 4 GA 4 67	1712 9 6 3 SAVES 58 718	0.911 0.818 0.857 0.429 SPCT 0.935 0.915
Rudkowsky, Cody Turple, Dan Vicari, Dominic Goalie Chouinard, Mathieu Coreau, Jared* Fountain, Mike	1996-98 2007-08 2007-08 2006-07	71 2 1 1 1 Seasons 2000-02 2013-18 1999-01	3820:04 14:17 20:00 23:04 GP 3 26 9	2.62 8.40 3.00 10.40 Playo MIN 134:46 1514:00 541:45	35 0 0 0 0 0 0 0 0 0 0 0 0 0 0 0 0 0 0 0	19 1 0 1 W 1 18 5	10 0 0 0 0	4 0 0 0 0 EN	6 0 0 0 0 50	167 2 1 4 GA 4 67 25	1712 9 6 3 SAVES 58 718 218	0.911 0.818 0.857 0.429 SPCT 0.935 0.915 0.897
Rudkowsky, Cody Turple, Dan Vicari, Dominic Goalie Chouinard, Mathieu Coreau, Jared* Fountain, Mike Gordon, Ian	1996-98 2007-08 2007-08 2006-07	71 2 1 1 1 Seasons 2000-02 2013-18 1999-01 1996-99	3820:04 14:17 20:00 23:04 GP 3 26 9	2.62 8.40 3.00 10.40 Playo MIN 134:46 1514:00 541:45 119:20	35 0 0 0 0 0 0 0 0 0 0 0 1.78 2.66 2.77 3.52	19 1 0 1 W 1 18 5 0	10 0 0 0 0 L	4 0 0 0 0 0 EN 1 6 0 2	6 0 0 0 0 50 1 1 0	167 2 1 4 GA 4 67 25 7	1712 9 6 3 SAVES 58 718 218 53	0.911 0.818 0.857 0.429 SPCT 0.935 0.915 0.897 0.883
Rudkowsky, Ćody Turple, Dan Vicari, Dominic Goalie Chouinard, Mathieu Coreau, Jared* Fountain, Mike	1996-98 2007-08 2007-08 2006-07	71 2 1 1 2 5easons 2000-02 2013-18 1999-01 1996-99 2005-09	3820:04 14:17 20:00 23:04 GP 3 26 9 3 30	2.62 8.40 3.00 10.40 Playo MIN 134:46 1514:00 541:45 119:20 1795:13	35 0 0 0 0 0 0 0 0 0 0 1.78 2.66 2.77 3.52 2.74	19 1 0 1 1 W 1 18 5 0 12	10 0 0 0 0 1 8 3 2 17	4 0 0 0 0 0 EN 1 6 0 2 3	6 0 0 0 0 50 1 1 0 0	167 2 1 4 GA 4 67 25 7 82	1712 9 6 3 SAVES 58 718 218 53 733	0.911 0.818 0.857 0.429 SPCT 0.935 0.915 0.897 0.883 0.899
Rudkowsky, Cody Turple, Dan Vicari, Dominic Goalie Chouinard, Mathieu Coreau, Jared* Fountain, Mike Gordon, Ian	1996-98 2007-08 2007-08 2006-07	71 2 1 1 1 Seasons 2000-02 2013-18 1999-01 1996-99	3820:04 14:17 20:00 23:04 GP 3 26 9	2.62 8.40 3.00 10.40 Playo MIN 134:46 1514:00 541:45 119:20	35 0 0 0 0 0 0 0 0 0 0 0 1.78 2.66 2.77 3.52	19 1 0 1 W 1 18 5 0	10 0 0 0 0 L	4 0 0 0 0 0 EN 1 6 0 2	6 0 0 0 0 50 1 1 0	167 2 1 4 GA 4 67 25 7	1712 9 6 3 SAVES 58 718 218 53	0.911 0.818 0.857 0.429 SPCT 0.935 0.915 0.897 0.883
Rudkowsky, Ćody Turple, Dan Vicari, Dominic Goalie Chouinard, Mathieu Coreau, Jared* Fountain, Mike Gordon, Ian Howard, Jimmy	1996-98 2007-08 2007-08 2006-07	71 2 1 1 2 5easons 2000-02 2013-18 1999-01 1996-99 2005-09	3820:04 14:17 20:00 23:04 GP 3 26 9 3 30	2.62 8.40 3.00 10.40 Playo MIN 134:46 1514:00 541:45 119:20 1795:13	35 0 0 0 0 0 0 0 0 0 0 1.78 2.66 2.77 3.52 2.74	19 1 0 1 1 W 1 18 5 0 12	10 0 0 0 0 1 8 3 2 17	4 0 0 0 0 0 EN 1 6 0 2 3	6 0 0 0 0 50 1 1 0 0	167 2 1 4 GA 4 67 25 7 82	1712 9 6 3 SAVES 58 718 218 53 733 447 3	0.911 0.818 0.857 0.429 SPCT 0.935 0.915 0.897 0.883 0.899
Rudkowsky, Ćody Turple, Dan Vicari, Dominic Goalie Chouinard, Mathieu Coreau, Jared* Fountain, Mike Gordon, Ian Howard, Jimmy Hurme, Jani	1996-98 2007-08 2007-08 2006-07	71 2 1 1 2 5easons 2000-02 2013-18 1999-01 1996-99 2005-09 1999-00	3820:04 14:17 20:00 23:04 GP 3 26 9 3 30 17	2.62 8.40 3.00 10.40 Playo MIN 134:46 1514:00 541:45 119:20 1795:13 1028:02	35 0 0 0 0 0 offs GAA 1.78 2.66 2.77 3.52 2.74 2.16	19 1 0 1 1 W 1 18 5 0 12 10	10 0 0 0 1 8 3 2 17 7 0 1	4 0 0 0 0 0 1 6 0 2 3 0	50 0 1 1 0 0	167 2 1 4 67 25 7 82 37 1 4	1712 9 6 3 SAVES 58 718 218 53 733 447	0.911 0.818 0.857 0.429 SPCT 0.935 0.915 0.897 0.883 0.899 0.924
Rudkowsky, Ćody Turple, Dan Vicari, Dominic Goalie Chouinard, Mathieu Coreau, Jared* Fountain, Mike Gordon, Ian Howard, Jimmy Hurme, Jani Lajeunesse, Simon	1996-98 2007-08 2007-08 2006-07	71 2 1 1 1 Seasons 2000-02 2013-18 1999-01 1996-99 2005-09 1999-00 2001-02	3820:04 14:17 20:00 23:04 GP 3 26 9 3 30 17 2	2.62 8.40 3.00 10.40 Playc MIN 134:46 1514:40 541:45 119:20 1795:13 1028:02 21:16	35 0 0 0 0 0 0 0 0 0 0 0 1.78 2.66 2.77 3.52 2.74 2.16 2.82	19 1 0 1 1 18 5 0 12 10 0	10 0 0 0 1 8 3 2 17 7 0	4 0 0 0 0 1 6 0 2 3 0 0	50 0 1 1 0 0 1 0	167 2 1 4 67 25 7 82 37	1712 9 6 3 SAVES 58 718 218 53 733 447 3	0.911 0.818 0.857 0.429 SPCT 0.935 0.915 0.897 0.883 0.899 0.924 0.750
Rudkowsky, Cody Turple, Dan Vicari, Dominic Goalie Chouinard, Mathieu Coreau, Jared* Fountain, Mike Gordon, Ian Howard, Jimmy Hurme, Jani Lajeunesse, Simon Lalime, Patrick	1996-98 2007-08 2007-08 2006-07	71 2 1 1 2 1 2 2000-02 2013-18 1999-01 1996-99 2005-09 2001-02 1997-98	3820:04 14:17 20:00 23:04 GP 3 266 9 3 3 30 17 2 2	2.62 8.40 3.00 10.40 Playe MIN 134:46 1514:00 541:45 119:20 1795:13 1028:02 21:16 77:15	35 0 0 0 0 0 0 0 0 0 0 0 1.78 2.66 2.77 3.52 2.74 2.16 2.82 3.11	19 1 0 1 1 18 5 0 12 10 0	10 0 0 0 1 8 3 2 17 7 0 1	4 0 0 0 0 1 6 0 2 3 0 0	50 0 0 0 1 1 0 0 1 0	167 2 1 4 67 25 7 82 37 1 4	1712 9 6 3 SAVES 58 718 218 53 733 447 3	0.911 0.818 0.857 0.429 SPCT 0.935 0.915 0.897 0.883 0.899 0.924 0.750 0.892
Rudkowsky, Cody Turple, Dan Vicari, Dominic Goalie Chouinard, Mathieu Coreau, Jared* Fountain, Mike Gordon, Ian Howard, Jimmy Hurme, Jani Lajeunesse, Simon Lalime, Patrick Lamothe, Marc	1996-98 2007-08 2007-08 2006-07	71 2 1 1 2 1 1 2000-02 2013-18 1999-01 1996-99 2005-09 1999-00 2001-02 1997-98 2002-04	3820:04 14:17 20:00 23:04 GP 3 266 9 3 3 30 17 2 2	2.62 8.40 3.00 10.40 Playe MIN 134:46 1514:40 1795:13 1028:02 21:16 77:15 1144:50	35 0 0 0 0 0 0 0 0 0 0 1.78 2.66 2.77 3.52 2.74 2.16 2.82 3.11 2.15	19 1 0 1 1 1 18 5 0 12 10 0 0	10 0 0 0 1 8 3 2 17 7 0 1 8	4 0 0 0 0 1 6 0 2 3 0 0 0 1	50 0 1 1 0 0 1 0	167 2 1 4 67 25 7 82 37 1 4 41	1712 9 6 3 SAVES 58 718 218 53 733 447 3 33 511	0.911 0.818 0.857 0.429 SPCT 0.935 0.915 0.897 0.883 0.899 0.924 0.750 0.892 0.926
Rudkowsky, Cody Turple, Dan Vicari, Dominic Goalie Chouinard, Mathieu Coreau, Jared* Fountain, Mike Gordon, Ian Howard, Jimmy Hurme, Jani Lajeunesse, Simon Lalime, Patrick Lamothe, Marc MacDonald, Joey MacIntyre, Drew	1996-98 2007-08 2007-08 2006-07	71 2 1 1 1 2 2 1 1 1 2000-02 2013-18 1999-01 1996-99 2005-09 2001-02 1997-98 2002-04 2002-07, 2004-06	3820:04 14:17 20:00 23:04 GP 3 3 26 9 3 3 30 17 2 1 19 :10-12 2 5	2.62 8.40 3.00 10.40 Playe MIN 134:46 1514:00 541:45 119:20 1795:13 1028:02 21:16 77:15 1144:50 47:19 259:41	35 0 0 0 0 0 0 0 0 0 0 0 1.78 2.66 2.77 3.52 2.74 2.16 2.82 3.11 2.15 6.34	19 1 0 1 1 18 5 0 12 10 0 0 10	10 0 0 0 1 8 3 2 17 7 0 1 8 1	4 0 0 0 0 1 6 0 2 3 0 0 0 0	50 0 1 1 0 0 1 0 0	167 2 1 4 67 25 7 82 37 1 4 41 5	1712 9 6 3 SAVES 58 718 218 53 733 447 3 33 511 22 110	0.911 0.818 0.857 0.429 SPCT 0.935 0.915 0.897 0.883 0.899 0.924 0.750 0.892 0.926 0.815 0.940
Rudkowsky, Cody Turple, Dan Vicari, Dominic Goalie Chouinard, Mathieu Coreau, Jared* Fountain, Mike Gordon, Ian Howard, Jimmy Hurme, Jani Lajeunesse, Simon Lalime, Patrick Lamothe, Marc MacDonald, Joey MacIntyre, Drew McCollum, Tom*	1996-98 2007-08 2007-08 2006-07	71 2 1 1 1 2 2000-02 2013-18 1999-01 1996-99 2005-09 1999-00 2001-02 1997-98 2002-04 2002-07; 2004-06 2009-16;	3820:04 14:17 20:00 23:04 GP 3 3 3 26 9 3 30 177 2 11 19 :10-12 2 ::17-18 26	2.62 8.40 3.00 10.40 Player MIN 134:46 1514:00 541:45 119:20 1795:13 1028:02 21:16 77:15 1144:50 47:19 259:41 1470:31	35 0 0 0 0 0 0 0 0 0 0 0 1.78 2.66 2.77 3.52 2.74 2.16 2.82 3.11 2.15 6.34 1.62 2.57	19 1 0 1 1 18 5 0 12 10 0 0 10 0 3 13	10 0 0 0 1 8 3 2 17 7 0 1 8 1 1 1	EN 1 6 0 2 3 0 0 0 1 1 0 1 4	50 0 1 1 0 0 0 1 1 0 0 0	167 2 1 4 67 25 7 82 37 1 41 5 7 63	1712 9 6 3 SAVES 58 718 218 53 733 447 3 33 511 22 110 665	0.911 0.818 0.857 0.429 SPCT 0.935 0.915 0.893 0.899 0.924 0.750 0.892 0.925 0.915
Rudkowsky, Cody Turple, Dan Vicari, Dominic Goalie Chouinard, Mathieu Coreau, Jared* Fountain, Mike Gordon, Ian Howard, Jimmy Hurme, Jani Lajeunesse, Simon Lalime, Patrick Lamothe, Marc MacDonald, Joey MacIntyre, Drew McCollum, Tom*	1996-98 2007-08 2007-08 2006-07	71 2 1 1 1 2 2000-02 2013-18 1999-01 1996-99 2005-09 1999-00 2001-02 1997-98 2002-04 2002-07 2009-16, 2012-15	3820:04 14:17 20:00 23:04 GP 3 266 9 3 3 30 17 2 2 1 19:10-12 2 5:17-18 263 34	2.62 8.40 3.00 10.40 Player MIN 134:46 1514:40 541:45 119:20 27:16 77:15 1144:50 47:19 259:41 1470:31 2030:50	35 0 0 0 0 0 0 0 0 0 1.78 2.66 2.77 3.52 2.74 2.16 2.82 3.11 2.15 6.34 1.62 2.57 2.45	19 1 0 1 1 18 5 0 12 10 0 0 0 0 3 13 20	10 0 0 0 1 8 3 2 17 7 0 1 8 1 1 1 1 0	EN 1 6 0 0 0 0 1 1 4 6 6	50 0 0 0 0 1 1 0 0 0 1 0 0 0	167 2 1 4 67 25 7 82 37 1 4 41 5 7 63 83	1712 9 6 3 SAVES 58 718 218 53 733 447 3 3 33 511 22 110 665 891	0.911 0.818 0.857 0.429 SPCT 0.935 0.915 0.897 0.883 0.899 0.926 0.750 0.892 0.926 0.815 0.913
Rudkowsky, Cody Turple, Dan Vicari, Dominic Goalie Chouinard, Mathieu Coreau, Jared* Fountain, Mike Gordon, Ian Howard, Jimmy Hurme, Jani Lajeunesse, Simon Lalime, Patrick Lamothe, Marc MacDonald, Joey MacIntyre, Drew McCollum, Tom* Mrazek, Petr* Pasquale, Eddie*	1996-98 2007-08 2007-08 2006-07	71 2 1 1 1 2 1 1 2 2000-02 2013-18 1999-01 1996-99 2005-09 1999-00 2001-02 1997-98 2002-04 2002-07, 2004-06 2009-16, 2012-15 2016-17	3820:04 14:17 20:00 23:04 GP 3 26 9 3 3 30 17 2 19 10-12 2 5:17-18 26 34 1	2.62 8.40 3.00 10.40 Playe MIN 134:46 1514:00 541:45 119:20 1795:13 1028:02 21:16 77:15 1144:50 47:19 259:41 1470:31 12030:50 40:37	35 0 0 0 0 0 0 0 0 0 0 0 0 0 1.78 2.66 2.77 3.52 2.74 2.16 2.82 3.11 2.15 6.34 1.62 2.57 2.45 0.00	19 1 0 1 1 1 18 5 0 12 10 0 0 0 10 0 3 3 13 20 0	10 0 0 0 1 1 8 3 2 17 7 0 1 8 1 1 1 1 0	EN 1 6 0 0 0 1 1 4 6 6 0 0	SO 0 1 1 0 0 0 1 0 0 0 4 0 0	167 2 1 4 67 25 7 82 37 1 4 41 5 7 63 83 0	1712 9 6 3 SAVES 58 718 218 53 733 447 3 33 511 22 110 665 891 19	0.911 0.818 0.857 0.429 SPCT 0.915 0.915 0.897 0.883 0.899 0.924 0.750 0.892 0.926 0.815 0.913 0.915
Rudkowsky, Cody Turple, Dan Vicari, Dominic Goalie Chouinard, Mathieu Coreau, Jared* Fountain, Mike Gordon, Ian Howard, Jimmy Hurme, Jani Lajeunesse, Simon Lalime, Patrick Lamothe, Marc MacDonald, Joey MacIntyre, Drew McCollum, Tom*	1996-98 2007-08 2007-08 2006-07	71 2 1 1 1 2 2000-02 2013-18 1999-01 1996-99 2005-09 1999-00 2001-02 1997-98 2002-04 2002-07 2009-16, 2012-15	3820:04 14:17 20:00 23:04 GP 3 266 9 3 3 30 17 2 2 1 19:10-12 2 5:17-18 263 34	2.62 8.40 3.00 10.40 Player MIN 134:46 1514:40 541:45 119:20 27:16 77:15 1144:50 47:19 259:41 1470:31 2030:50	35 0 0 0 0 0 0 0 0 0 1.78 2.66 2.77 3.52 2.74 2.16 2.82 3.11 2.15 6.34 1.62 2.57 2.45	19 1 0 1 1 18 5 0 12 10 0 0 0 0 3 13 20	10 0 0 0 1 8 3 2 17 7 0 1 8 1 1 1 1 0	EN 1 6 0 0 0 0 1 1 4 6 6	50 0 0 0 0 1 1 0 0 0 1 0 0 0	167 2 1 4 67 25 7 82 37 1 4 41 5 7 63 83	1712 9 6 3 SAVES 58 718 218 53 733 447 3 3 33 511 22 110 665 891	0.911 0.818 0.857 0.429 SPCT 0.935 0.897 0.883 0.899 0.926 0.750 0.892 0.926 0.815 0.913

^{*} Won Calder Cup

GRIFFINS COACHING HISTORY

					F	legu	ılar S	easo	n			F	Playo	offs
Season	Head Coach	Assistant Coaches	GP	W	L	T	OTL	SOL	PTS	PCT	GP	W	Ĺ	PCT
1996-97	Dave Allison	Curtis Hunt	82	40	30			12	92	0.561	5	2	3	0.400
1997-98	Dave Allison	Curtis Hunt	62	30	25			7	67	0.540				
	Bob McNamara	Curtis Hunt, Jeff Pyle	20	8	6			6	22	0.550	3	0	3	0.000
1998-99	Guy Charron	Curtis Hunt	82	34	40			8	76	0.463				
1999-00	Guy Charron	Curtis Hunt, Danton Cole, Kelly Miller	82	51	22			9	111	0.677	17	10	7	0.588
2000-01*	Bruce Cassidy	Danton Cole	82	53	22		4	3	113	0.689	10	6	4	0.600
2001-02	Bruce Cassidy	Gene Reilly	80	42	27	11	0		95	0.594	5	2	3	0.400
2002-03	Danton Cole	Todd Nelson, Derek King	80	48	22	8	2		106	0.663	15	10	5	0.667
2003-04	Danton Cole	Greg Ireland, Derek King	80	44	28	8	0		96	0.600	4	0	4	0.000
2004-05**	Danton Cole	Greg Ireland	48	24	22		1	1	50	0.521				
	Greg Ireland	Chris Cichocki	32	17	13		1	1	36	0.563				
2005-06	Greg Ireland	Jim Paek	80	55	20		1	4	115	0.719	16	8	8	0.500
2006-07	Greg Ireland	Jim Paek	80	37	32		6	5	85	0.531	7	3	4	0.429
2007-08	Mike Stothers	Jim Paek	80	31	41		2	6	70	0.438				
2008-09	Curt Fraser	Jim Paek	80	43	25		6	6	98	0.613	10	4	6	0.400
2009-10	Curt Fraser	Jim Paek	80	34	39		3	4	75	0.469				
2010-11	Curt Fraser	Jim Paek	80	36	34		2	8	82	0.512				
2011-12	Curt Fraser	Jim Paek	76	33	32		7	4	77	0.507				
2012-13	Jeff Blashill+	Jim Paek, Spiros Anastas	76	42	26		4	4	92	0.605	24	15	9	0.625
2013-14	Jeff Blashill	Jim Paek, Spiros Anastas Mike Knuble	76	46	23		2	5	99	0.651	10	5	5	0.500
2014-15	Jeff Blashill	Pat Ferschweiler, Dave Noel-Bernier, Mike Knuble	76	46	22		6	2	100	0.658	16	9	7	0.563
2015-16	Todd Nelson	Ben Simon, Bruce Ramsay, Mike Knuble	76	44	30		1	1	90	0.592	9	5	4	0.556
2016-17	Todd Nelson+	Ben Simon, Bruce Ramsay, Mike Knuble	76	47	23		1	5	100	0.658	19	15	4	0.789
2017-18	Todd Nelson	Ben Simon, Bruce Ramsay, Mike Knuble	76	42	25		2	7	93	0.612	5	2	3	0.400
TOTALS		11	742	927	629	27	51	108		0.586	175	96	79	0.549

^{*} In 2000-01, the IHL adopted overtime. Overtime losses and shootout losses were combined in a three-column standings format.

GRIFFINS HEAD COACHING RECORDS

					Rea	ular S	eason				Play	voffs	
Head Coach	Tenure	GP	W	L	T	OTL	SOL	PTS	PCT	GP	W	L	PCT
Dave Allison	6/27/96-3/3/98	144	70	55			19	159	0.552	5	2	3	0.400
Bob McNamara	3/3/98-7/8/98	20	8	6			6	22	0.550	3	0	3	0.000
Guy Charron	7/8/98-6/29/00	164	85	62			17	187	0.570	17	10	7	0.588
Bruce Cassidy	7/17/00-6/25/02	162	95	49	11	4	3	208	0.642	15	8	7	0.533
Danton Cole	6/26/02-2/10/05	208	116	72	16	3	1	252	0.606	19	10	9	0.526
Greg Ireland	2/10/05-6/15/07	192	109	65		8	10	236	0.615	23	11	12	0.478
Mike Stothers	7/18/07-6/18/08	80	31	41		2	6	70	0.438				
Curt Fraser	7/23/08-6/18/12	316	146	130		18	22	332	0.525	10	4	6	0.400
Jeff Blashill+	6/25/12-6/9/15	228	134	71		12	11	291	0.638	50	29	21	0.580
Todd Nelson+	6/19/15-5/31/18	228	133	78		4	13	283	0.621	33	22	11	0.667
Ben Simon	6/5/18-Present												

GRIFFINS GENERAL MANAGER RECORDS

					Regu	ılar Se	ason				Р	layof	fs
General Manager	Tenure	GP	W	L	T	OTL	SOL	PTS	PCT	GP	W	L	PCT
Bob McNamara	1/26/96-6/22/11	1210	627	448	27	28	80	1389	0.574	92	45	47	0.489
Jim Nill+	6/22/11-4/29/13	152	75	58		11	8	169	0.556	2	1	1	0.500
Ryan Martin++	4/29/13-Present	380	225	123		12	20	482	0.634	81	50	31	0.617

⁺ Won Calder Cup

^{**} In 2004-05, the AHL adopted the shootout, eliminating ties.

GRIFFINS ALL-TIME JERSEY NUMBERS

- Pearce, Conklin, Turple, Rudkowsky, Liv, MacIntyre, Alban, Kochan
- 2 Hicketts, Czarnowczan, Sproul, Colaiacovo, Lampl, Exelby, Atherton, Ference, Beckett, Amadio, Lebda, Rumble, Feasby, Frappier
- 3 Cholowski, Marchenko, Skinner, Mitera, Spady, Pyett, Hartigan, Syvret, C. Wilson, Insana, Vauclair, Plante, Pinfold, Brimanis, Vilneff

4 Sulak, Paetsch, Ehrhardt, Ericsson, Dan Smith, Virtue, J. Adams, Groulx, E. Campbell, Gruden, J. Bouchard, Metcalfe, Rumble, Kruppke, LaFleur, DeSantis, Batyrshin, D. Simon

Russo, Kindl, Nightingale, Backman, Almquist, Sheahan, Hedden, Norton, Kronwall, Angel, Jorde, Plante, W. Brookbank, Aldridge, Grimes, Tremblay, Brule, DaCosta, Kwiatkowski, McBain, Kenny, Kuparinen, Drevitch, Reid, McSween

6 Spink, Pulkkinen, Almquist, Nyquist, Lapine, Landry, Rankin, Tollefsen, Kroll, Brett Peterson, Redenbach, Ritola, Ericsson, Martens, Knox, Shockey, S. Gagnon, Sryubko, Grimes, Tucker, LaFleur

7 Sproul, B. Smith, Owens, Delmore, Stokes, Lemieux, Piche, Stafford, Goulet, Manlow, Picard, Skarperud, Shockey, Whitecotton, Bayrack, King, Hlushko

8 Mantha, Coetzee, Emmerton, Kinley, Hay, B. Simon, Naumenko, J. Nelson, Bonello, N. Robinson, Collins, Whitecotton, Hull, Richardson, Neil, Spiridonov, Jasecko

9 Saarijarvi, Holmstrom, Zengerle, Hirschfeld, Eaves, Helm, Pare, Coetzee, McGrath, Kip Miller, Kopecky, King, Roberts, Goldmann, D. MacLean, Spiridonov, Tallaire, J. Nelson

Street, Hoggan, J. Johnson, Vigilante, Jozsa, Mueller, Walsh, Kindl, Radunske, MacLean, T. Robinson, Mowers, Giroux, Berens, Stewart, Kelly Miller, Karlander, Norris, Royer, Nedomansky, C. Johnson, McCann

11 Cleary, Athanasiou, Nastasiuk,
J. Chouinard, Nestrasil, Thomas,
Keefe, Rogers, Newbury, Leino,
Gelech, Mursak, Kolanos, Sloan,
Bonni, B. Adams, Boisvert, Millar,
Hall, Szysky, Brent Peterson,
Nedomansky, Ruchty, Maurice

McCarron, Athanasiou, Porter, Jarnkrok, Raedeke, R. Armstrong, McGrath, Rohlfs, Axelsson, Galvin, McDonell, Edwardson, Boisvert, Black, White, King, Kaminsky, Cornforth, Sullivan, Allison Hronek, Jurco, Andersson, Tvrdon, Nyquist, Mursak, Ryno, Voce, Lebda, Dobbin

14 Jensen, Billins, Minard, Walsh, Raedeke, Gelech, Corazzini, Matt Hussey, DiCasmirro, Kip Miller, Lundbohm, Kevin Miller, Roest, Skarperud, Lojkin, Sasseville, Coles, Tallaire, C. Johnson, Darin Smith

15 Elson, Callahan, I. Filppula, Rissmiller, Helm, Emmerton, V. Filppula, Schneekloth, Knox, Luciuk, Martins, Sarault, Nolan, Coles, Manning, Corpse, Hachborn

16 Ouellet, Piche, Oulahen, Panzer, J. Nelson, Hymovitz, Cole, Solari, Cipruss, Gervais

17 Caito, Jenks, C. Campbell, Hirschfeld, Nicastro, Brunnstrom, Coetzee, Pare, Cullen, McGrath, T. Jackson, B. Kelly, R. Bouchard, Van Drunen, S. Brookbank, Szysky, Emmons,

Shannon, Greig, Remackel
Lashoff, Emmerton, Andersson,
Ritola, Insana, Cameron, Vandermeer,
Kopecky, Greenough, Chaulk,
T. Nelson, Matzka, Plante, Gorovikov,
Karlander, Bjork, Lindberg, Fair, Yule

19 Esposito, Nosek, Sheahan, Thomas, Amadio, Jeremy Williams, Abdelkader, Novotney, Grigorenko, Himelfarb, Skarperud, Schastlivy, Metropolit, K. Adams

20 Renouf, Andersson, Bonis, Fournier, Straub, Daavettila, Jeremy Williams, Haydar, Tardif, Plante, Burke, Helmer, Rivers, Boileau, Ulmer, Crowley, Shevalier, Wallace, Petrovicky, Boivin, Reddick

21 Borkowski, Miele, Parkes,
Daavettila, Wong, Lemieux,
Engelhardt, Kinley, Langfeld, B. Kelly,
Edwardson, Brisson, Whitecotton,
Hocking, Ciernik, Bednar, Hnidy,
Ramsay, Hurd

22 Carey, Aubry, Tootoo, Owens, Ferraro, Delmore, Walsh, Chelios, Quincey, Legault, Ballantyne, Baxter, C. Kelly, Harrold, Gruden, Bicanek, Manning, Hankinson

23 Turgeon, Grant, Athanasiou, Grant, Rufenach, Estoclet, Crosty, Tardif, Torquato, Karlander, Ellis, Collins, Murphy, Patterson, Vasilyev, Linden, Rybovic

*24 Richards

25 Holmstrom, McCarron, Larkin, T. Barnes, Aubry, Jarnkrok, Knuble, Conner, Tardif, McCarty, Johansson, Barney, R. Barnes, Prusek, Blanchard, Maurice, Rivers, Oliver, Shafranov, Elick, Buckberger, Curtin, Fiebelkorn, Kordic, Weaver, Traverse, Muller, Blouin, Remackel

GRIFFINS ALL-TIME JERSEY NUMBERS

- 26 Tangradi, Berschbach, McIntyre, Pulkkinen, Oslund, Meech, Lilja, Stokes, Andersson, L. Wilson, Ritola, Keefe, Brooks, Hudler, Bala, Oliver, Pavlikovsky, Baseggio, Bullock, Vasilevski
- 27 Frk, Tatar, Galvin, A. Gagnon, Keefe, Bootland, Van Drunen, Norris, Ashe, Trboyevich, B. Armstrong
- 28 Lorito, Jurco, Quine, Kolosov, Meech, T. Nelson, Butsayev, Leroux, A. Smith, Huffman
- 29 Sadowy, Svechnikov, Ferraro, May, Galvin, Fojtik, Ryno, Parse, Walsh, J. Jackson, Keller, Hartlieb, Doig, Wood, Plante, Rachunek, Ramsay
- 30 McCollum, Vicari, Osgood, Joseph, Lajeunesse, Fountain
- 31 Coreau, MacDonald, Larsson, Berkhoel, Cyr, Lambert, Little, Moss, Lacher
- 32 D. Miller, Hirschfeld, C. Campbell, Lashoff, Walsh, Watt, Hutchins, Bilotto, Rennette, McCarthy, Eldred, Afanasenkov, Bayrack, Ciernik, Linden, Trboyevich
- 33 Howard, Glendening, Janik, Howard, Karlander, Plante, Dolyny, Richardson, Gove, McSorley, C. MacLean, Frederick, Lavigne, Tucker
- 34 Machovsky, Mrazek, Conklin, Brown, O'Leary, Moyer, Clark, J. Campbell, Bonello, Ayers, Parillo, N. Robinson, Clancy
- 35 Heetér, Nagle, Gustavsson, McCollum, Koopmans, Legace, Lamothe, Daigle, Alban, Hurme, Beaubien, Gordon, Mazzoli

- 36 Paterson, Pearce
- 37 Nastasiuk, Samuelsson, Torquato, Kip Miller, Baseggio
- 38 Janmark, Demitra 39 Bertuzzi, Novak, T
- 39 Bertuzzi, Novak, Tvrdon, Mursak
- 40 Pasquale, Lalime
- 42 Shine, Nedomlel, Hackert, Himelfarb, Avery, J. Bouchard
- 43 G. Smith, Henkel
- 44 Cholowski, Allen, Rechlicz, Evans, Rufenach, Meech, Downey, Insana, Eaton, Myrvold, Kwiatkowski, T. Nelson, Marc Hussey
- 45 C. Campbell
- 46 Criscuolo, Backman, Charleston
- 47 Elkins, Athanasiou
- 49 J. Chouinard, M. Chouinard, Picard
- 50 Gustavsson
- 51 Criscuolo
- 52 McIlrath
- 53 Yates
- 55 Ford, Kindl, Bruton, DeKeyser
- 57 Bootland
- 59 Groulx
- 61 Dahlman 65 Shine
- 73 Puempel, Jason Williams
- 77 Svechnikov, N. Robinson, Demidov
- 79 Spezza, Ruid, S. Brookbank, Mason, Matzka
- 82 Kopecky
- 90 Weiss
- 92 Nylander
- * Retired Nov. 24, 2006

GRIFFINS TEAM RECORDS — REGULAR SEASON

ATTENDANCE

Largest Home Attendance, Season:

Smallest Home Attendance, Season:

Largest Home Attendance Average:

Smallest Home Attendance Average:

Largest Home Attendance Average:

Largest Home Attendance, Game:

Largest Home Attendance, Game – Van Andel Arena:

Smallest Home Attendance, Game:

Largest Home Attendance, Game:

Largest Home Attendance, Game – Van Andel Arena:

Largest Home Attendance, Game:

Largest Home Attendance, Game:

443,284, 1996-97

261,907, 2005-06

26,548, 2005-06

20,337, 12/30/13 vs. Toronto – Comerica Park

Largest Home Attendance, Game:

21,777, 10/29/09 vs. Houston

POINTS

 Most Points, Season:
 115, 2005-06 (55-20-1-4)

 Fewest Points, Season:
 70, 2007-08 (31-41-2-6)

 Most Home Points, Season:
 65, 2000-01 (31-7-3)

 Fewest Home Points, Season:
 40, 2009-10 (19-19-1-1), 2007-08 (18-18-1-3)

 Most Road Points, Season:
 57, 2002-03 (26-9-3-2)

 Fewest Road Points, Season:
 30, 2007-08 (13-23-1-3)

WINS/LOSSES/TIES

55, 2005-06 31, 2007-08 Most Wins, Season: Fewest Wins, Season: Most Home Wins, Season: 31, 2000-01 Fewest Home Wins, Season: 18, 2011-12, 2010-11, 2007-08 26, 2002-03 Most Road Wins, Season: 13, 2007-08 20, 2005-06 Fewest Road Wins, Season: Fewest Regulation Losses, Season: 41, 2007-08 Most Regulation Losses, Season: Fewest Home Regulation Losses, Season: 6, 2005-06 Most Home Regulation Losses, Season: 19, 2009-10 9, 2002-03 Fewest Road Regulation Losses, Season:

Most Road Regulation Losses, Season: 23, 2007-08 Most Ties, Season: 11, 2001-02 Fewest Ties, Season: Most Home Ties, Season: 8, 2003-04, 2002-03 6, 2003-04 4, 2001-02 Fewest Home Ties, Season: Most Road Ties, Season: 7, 2001-02 2, 2003-04 Fewest Road Ties, Season: 0.719 (55-20-1-4), 2005-06 Highest Winning Percentage, Season: Lowest Winning Percentage, Season: 0.438 (31-41-2-6), 2007-08

Highest Home Winning Percentage, Season:
Lowest Home Winning Percentage, Season:
Highest Road Winning Percentage, Season:
Lowest Road Winning Percentage, Season:
Lowe

OVERTIME (Since 2000-01) & SHOOTOUT (1996-01 and 2004-12)

Most Games Decided in Overtime, Season:
Fewest Games Decided in Overtime, Season:
Most Home Games Decided in Overtime, Season:
Fewest Home Games Decided in Overtime, Season:
Most Road Games Decided in Overtime, Season:
Fewest Road Games Decided in Overtime, Se

Most Overtime Wins, Season: 9, 2014-15 Fewest Overtime Wins, Season: 1, 2010-11, 2009-10, 2006-07 Most Home Overtime Wins, Season: 6, 2014-15 Fewest Home Overtime Wins, Season: Most Road Overtime Wins, Season: Fewest Road Overtime Wins, Season: 7, 2011-12 Most Overtime Losses, Season: Fewest Overtime Losses, Season: 0, 2003-04, 2001-02 Most Home Overtime Losses, Season: 4, 2014-15 Fewest Home Overtime Losses, Season:

Most Road Overtime Losses, Season: Fewest Road Overtime Losses, Season:

Most Games Decided in Shootout, Season: Fewest Games Decided in Shootout, Season: Most Home Games Decided in Shootout, Season: Fewest Home Games Decided in Shootout, Season: Most Road Games Decided in Shootout, Season: Fewest Road Games Decided in Shootout, Season: 6, 2014-15
0, 2010-11, 2001-02
4, 2016-17, 2004-05, 2002-03
0, 2009-10, 2006-07
7, 2011-12
0, 2003-04, 2001-02
4, 2014-15
0, 2016-17, 2013-14, 2003-04, 2002-03, 2001-02
4, 2011-12 2006-07
0, 2015-16, 2005-06, 2004-05, 2003-04, 2001-02
19, 1999-00, 1997-98, 1996-97

9, 1996-97 1, 2015-16, 2014-15 12, 1997-98 1, 2015-16

2, 2015-16

Most Shootout Wins, Season: Fewest Shootout Wins, Season: Most Home Shootout Wins, Season: Fewest Home Shootout Wins, Season: Most Road Shootout Wins, Season: Fewest Road Shootout Wins, Season: Most Shootout Losses, Season: Fewest Shootout Losses, Season: Most Home Shootout Losses, Season: Fewest Home Shootout Losses, Season: Most Road Shootout Losses, Season: Fewest Road Shootout Losses, Season:

Most Games Tied After Regulation, Season: Fewest Games Tied After Regulation, Season: Most Home Games Tied After Regulation, Season: Fewest Home Games Tied After Regulation, Season: Most Road Games Tied After Regulation, Season: Fewest Road Games Tied After Regulation, Season:

Consecutive Wins, Start of Season:

Consecutive Regulation Losses, Start of Season:

Consecutive Non-Wins, Start of Season:

Longest Winning Streak:

Longest Home Winning Streak:

Longest Road Winning Streak:

Longest Unbeaten Streak:

Longest Home Unbeaten Streak:

Longest Road Unbeaten Streak:

Longest Point Streak:

Longest Home Point Streak:

Longest Road Point Streak:

Longest Losing Streak (Regulation Only):

Longest Home Losing Streak (Regulation Only): Longest Road Losing Streak (Regulation Only):

Longest Losing Streak (Regulation, OT or SO):

Longest Home Losing Streak (Regulation, OT or SO): Longest Road Losing Streak (Regulation, OT or SO):

Longest Winless Streak:

Longest Home Winless Streak:

Longest Road Winless Streak:

Consecutive Games Decided in Regulation:

Consecutive Home Games Decided in Regulation: Consecutive Road Games Decided in Regulation:

Consecutive Games Tied After Regulation:

Consecutive Home Games Tied After Regulation:

Consecutive Road Games Tied After Regulation:

Consecutive Games Ending in a Tie:

Consecutive Home Games Ending in a Tie:

Consecutive Road Games Ending in a Tie:

Consecutive Games Scoring Goal:

Consecutive Games Allowing Goal:

ONE-GOAL DECISIONS

Most One-Goal Decisions, Season:

Most One-Goal Wins, Season:

Most One-Goal Losses, Season (inc. OT/SO):

SHUTOUTS

Most Shutouts Involved In, Season:

Fewest Shutouts Involved In, Season:

Most Shutouts, Season:

Fewest Shutouts, Season:

Most Home Shutouts, Season:

Fewest Home Shutouts, Season:

Most Road Shutouts, Season:

Fewest Road Shutouts, Season: Most Games Shut-Out, Season:

Fewest Games Shut-Out, Season:

Most Home Games Shut-Out, Season:

Fewest Home Games Shut-Out, Season:

Most Road Games Shut-Out, Season:

Fewest Road Games Shut-Out, Season:

10, 1999-00

1, 2015-16

5, 2006-07, 1999-00

0, 2014-15 5, 1999-00, 1996-97

0, 2015-16, 2007-08 13, 1997-98

1, 2015-16

7, 1996-97

0, 2015-16

8, 1997-98

1, 2015-16, 2014-15, 2005-06, 2004-05,

2000-01

20, 2008-09, 2006-07

11, 2015-16 12, 2008-09

4, 2001-02

12, 1997-98

4, 2015-16, 2003-04

5, 2004-05

4, 2015-16

4, 2015-16 (0-4-0-0)

15, 11/18/15-12/26/15

14, 11/11/15-1/15/16

7, 1/29/15-2/28/15; 10/16/04-12/3/04

15, 11/18/15-12/26/15 (15-0-0-0) 16, 1/9/04-2/27/04 (13-0-3-0)

8, 1/6/02-2/2/02 (5-0-3-0)

19, 2/4/15-3/20/15 (15-0-3-1)

16, 1/9/04-2/27/04 (13-0-3-0)

12. 4/5/02-11/30/02 (9-0-1-2)

7, twice (MR: 1/17/10-2/3/10)

7, three times (MR: 12/12/09-1/15/10)

7. 3/6/08-4/2/08

10. 10/28/07-11/23/07 (0-8-0-2)

8, 10/20/07-11/23/07 (0-7-0-1) 9, 1/5/98-2/7/98 (0-7-2)

10. 10/28/07-11/23/07 (0-8-0-2)

8, 10/20/07-11/23/07 (0-7-0-1)

9, 1/5/98-2/7/98 (0-7-2)

31, 4/6/01-12/9/01

24, 10/13/99-2/11/00

23, 3/1/09-12/13/09

5. 1/19/09-1/30/09 6, 1/9/04-1/21/04

4, 2/15/98-3/7/98

2, three times (MR: 11/2/02-11/7/02)

n/a

87. 4/4/08-10/10/09

76. 1/11/97-1/2/98

43, 2004-05, 1997-98

25, 2004-05 24, 1997-98

19, 2003-04

5, 2005-06

10, 2003-04 1, 2009-10

7, 2003-04

0, 2017-18, 1997-98

6, 2014-15

0, 2013-14, 2009-10

10, 2001-02

1, 2008-09, 2005-06, 2000-01 6, 2001-02

0, 2005-06, 2000-01

5, 2015-16, 2007-08, 2004-05, 2003-04 0, 2008-09, 2006-07



Consecutive Games Shutting-Out Opponent: Consecutive Home Games Shutting-Out Opponent: Consecutive Road Games Shutting-Out Opponent:

Consecutive Games Shut-Out By Opponent:

Consecutive Home Games Shut-Out By Opponent: Consecutive Road Games Shut-Out By Opponent: Longest Shutout Streak:

Longest Home Shutout Streak: Longest Road Shutout Streak:

Most Goals For, Season: Fewest Goals For, Season: Most Goals Against, Season: Fewest Goals Against, Season: Most Goals For, Game: Most Goals For, Home Game: Most Goals For, Road Game: Most Goals For, Loss: Most Goals Against, Game: Most Goals Against, Home Game:

Most Goals Against, Road Game: Most Goals Against, Win: Most Goals For, Period: Most Goals For, Home Period: Most Goals For, Road Period: Most Goals Against, Period: Most Goals Against, Home Period: Most Goals Against, Road Period: Largest Margin of Victory, Game:

Largest Margin of Victory, Home Game: Largest Margin of Victory, Road Game:

Largest Margin of Defeat, Game:

Largest Margin of Defeat, Home Game: Largest Margin of Defeat, Road Game:

Most Goals, Both Teams, Game: Most Goals, Both Teams, Home Game: Most Goals, Both Teams, Road Game: Fastest Two Goals For:

Fastest Two Goals Against:

Fastest Goal For, Start of Game: Fastest Goal Against, Start of Game: Fastest Goal For, Start of Period: Fastest Goal Against, Start of Period:

POWER PLAY/SHORTHANDED GOALS

Highest Power Play Percentage, Season: Lowest Power Play Percentage, Season: Highest Penalty Killing Percentage, Season: Lowest Penalty Killing Percentage, Season: Most Power Play Goals For, Season: Fewest Power Play Goals For, Season: Most Power Play Goals Against, Season: Fewest Power Play Goals Against, Season: Most Power Play Goals For, Game:

Most Power Play Goals Against, Game: Most Power Play Goals For, Period: Most Power Play Goals Against, Period: Most Power Play Opportunities, Game:

Most Power Play Opportunities Against, Game: Most Shorthanded Goals For, Season: Fewest Shorthanded Goals For, Season:

2, 10 times (MR: 2/15/18-2/17/18) 3, 12/30/06-1/10/07 2, 2/15/18-2/17/18; 2/23/16-3/4/16; 2/27/15-2/28/15; 1/29/15-1/30/15; 11/26/03-11/30/03 2, 1/23/16-1/27/16; 12/14/12-12/16/12; 11/17/10-11/19/10; 1/14/98-1/16/98 2, 1/23/16-1/27/16; 11/10/10-11/19/10 2, 4/11/16-4/15/16; 1/14/98-1/16/98 184:07, 3/1/02-3/7/02 204:39, 12/26/06-1/12/07 204:54, 11/23/03-12/10/03 323, 2005-06

195, 2003-04 281, 1998-99 166, 2003-04 11, 1/19/13 at Rockford (11-6) 10, 10/24/01 vs. Cincinnati (10-5) 11, 1/19/13 at Rockford (11-6) 6, 10/8/96 at Detroit (6-7 SOL) 10, 2/8/09 at Toronto (5-10) 8, 11/14/06 vs. Milwaukee (1-8); 12/31/96 vs. Cincinnati (4-8) 10, 2/8/09 at Toronto (5-10) 8, 11/27/10 at Chicago (10-8) 7, 11/27/10 at Chicago (2nd) 7, 11/27/10 at Chicago (2nd)

5, 11 times (MR: 11/25/16 vs. Cleveland, 3rd)

6, four times (MR: 2/9/13 at Oklahoma City, 3rd) 6, 12/31/09 vs. Hamilton (2nd)

6, three times (MR: 2/9/13 at Oklahoma City, 3rd) 8, 2/5/16 at Rockford (9-1); 11/11/11 at Hamilton (8-0); 2/24/02 vs. Utah (9-1); 4/1/01 at Cleveland (8-0) 8, 2/24/02 vs. Utah (9-1)

8, 2/5/16 at Rockford (9-1); 11/11/11 at Hamilton (8-0): 4/1/01 at Cleveland (8-0) 7, 11/14/06 vs. Milwaukee (1-8), 1/3/04 at

Milwaukee (0-7); 3/22/98 at Cincinnati (1-8) 7, 11/14/06 vs. Milwaukee (1-8)

7, 1/3/04 at Milwaukee (0-7); 3/22/98 at Cincinnati (1-8)

18, 11/27/10 at Chicago (10-8) 15, 10/24/01 vs. Cincinnati (10-5) 18, 11/27/10 at Chicago (10-8)

:07, 10/19/96 at Orlando (3rd), Darrin Smith, Ben Hankinson

:07, 12/8/07 vs. Syracuse (1st), Andrew Murray, Jeffrey Szwez

:08, 12/30/08 at Peoria, Jamie Tardif :09, 4/3/09 at Hamilton, Brock Trotter :08, 12/30/08 at Peoria (1st), Jamie Tardif

:09, 4/3/09 at Hamilton (1st), Brock Trotter

24.4, 2016-17 12.5, 2006-07 87.0, 2003-04 80.1, 2009-10 120, 2005-06 48, 2014-15 96, 1997-98 36, 2014-15

5, 2/16/06 at Cleveland (5-8); 2/4/06 vs. Syracuse (5-9); 1/6/06 at Houston (5-10)

6, 12/2/05 at Peoria (6-9) 5, 1/6/06 at Houston (3rd, 5-6) 4, 4/5/06 at Cleveland (2nd, 4-7)

13, 4/9/06 at Rochester (3-13); 12/2/05 at Peoria (2-13); 10/15/05 vs. Houston (1-13) 15, 3/25/07 at Toronto (3-15)

24, 2006-07 6, 2017-18, 2013-14



Most Shorthanded Goals Against, Season: Fewest Shorthanded Goals Against, Season: Most Shorthanded Goals For, Game: Most Shorthanded Goals Against, Game:

Consecutive Games Scoring Power Play Goal: Consecutive Games Not Scoring Power Play Goal: Consecutive Games Allowing Power Play Goal: Consecutive Games Not Allowing Power Play Goal: Consecutive Opponent Power Plays Killed:

Most Shots For, Game: Fewest Shots For, Game: Most Shots For, Home Game: Fewest Shots For, Home Game: Most Shots For, Road Game: Fewest Shots For, Road Game: Most Shots Against, Game: Fewest Shots Against, Game: Most Shots Against, Home Game: Fewest Shots Against, Home Game: Most Shots Against, Road Game: Fewest Shots Against, Road Game: Most Shots For, Period: Fewest Shots For, Period: Most Shots For, Home Period: Fewest Shots For, Home Period: Most Shots For, Road Period: Fewest Shots For, Road Period: Most Shots Against, Period:

Fewest Shots Against, Period: Most Shots Against, Home Period: Fewest Shots Against, Home Period: Most Shots Against, Road Period: Fewest Shots Against, Road Period:

Most Assists. Season:

TOTAL POINTS (GOALS & ASSISTS) Most Points, Season:

PENALTIES Most Penalties, Season: Fewest Penalties, Season: Most Minor Penalties, Season: Fewest Minor Penalties, Season: Most Major Penalties, Season: Fewest Major Penalties, Season: Most Misconducts, Season: Fewest Misconducts, Season: Most Game Misconducts, Season: Fewest Game Misconducts, Season:

PENALTY MINUTES

Most Penalty Minutes, Season: Fewest Penalty Minutes, Season: Most Penalty Minutes, Game: Most Penalty Minutes, Home Game: Most Penalty Minutes, Road Game: Most Opponent Penalty Minutes, Game: Most Opponent Penalty Minutes, Home Game: Most Opponent Penalty Minutes, Road Game:

13, 1998-99 3, 2014-15

3, 2/16/07 vs. San Antonio, 10/17/98 at Michigan 2, 3/8/17 at Texas, 11/16/16 vs. Texas, 11/16/13 at Chicago, 4/9/11 at Rockford (inc. 1 EN), 3/28/09 at Philadelphia, 10/27/06 vs. Toronto (inc. 1 EN), 1/4/06 at Hamilton (inc. 1 EN)

13, 11/9/16-12/7/16; 2/24/06-3/23/06

11, 1/17/01-2/9/01

12, 2/4/05-3/5/05 11, 12/27/08-1/17/09

45, 11/15/03-12/10/03

58. 4/16/05 vs. San Antonio

10, 3/23/03 vs. Houston

58, 4/16/05 vs. San Antonio 10, 3/23/03 vs. Houston

51, 11/11/11 at Hamilton

14. 3/13/03 at Houston

59. 1/24/14 at Texas

12, twice (MR: 10/13/01 vs. Hershey)

50, 12/31/14 vs. Rockford

12, 10/13/01 vs. Hershey 59, 1/24/14 at Texas

12, 3/31/00 at Houston

24, 3/19/11 vs. Rochester (1st)

0, 3/23/03 vs. Houston (3rd)

24, 3/19/11 vs. Rochester (1st) 0, 3/23/03 vs. Houston (3rd)

23, twice (MR, 3/31/06 at Manitoba, 3rd)

1, 4/7/18 at Tucson (3rd); 3/29/00 at Orlando (3rd)

25, 12/31/14 vs. Rockford (1st); 10/16/04 at Chicago (3rd)

0, 3/3/98 vs. Manitoba (3rd)

25, 12/31/14 vs. Rockford (1st) 0, 3/3/98 vs. Manitoba (3rd)

25, 10/16/04 at Chicago (3rd)

1, four times (MR: 12/30/16 at Cleveland, 3rd)

550, 2005-06

873, 2005-06

761, 1997-98 348, 2016-17

656, 2005-06

312, 2014-15

117, 1996-97

21, 2008-09 44, 1996-97

1, 2013-14

14, 2000-01

0, 2008-09

2,321, 1996-97

845, 2016-17

112, 11/24/10 at Toronto

104, 4/11/98 vs. Quebec

112, 11/24/10 at Toronto

139, 1/19/13 at Rockford

102, 2/10/01 vs. Utah

139, 1/19/13 at Rockford



	ALL-I IIVIE PENA	FII JUA	119 - LAI		
Player	Goalie (Team)	Date	Period	Time	Resul
Michel Picard	Jordan Willis (MICH)	10/3/97	2	3:26	N
Michel Picard	David Littman (ORL)	12/5/97	2	1:41	Υ
Toni Dahlman	Wade Flaherty (UTA)	2/24/02	1	2:02	Υ
Bryan Adams	Tyler Moss (MTB)	12/17/02	2	19:12	Υ
Mark Mowers	Seamus Kotyk (CLE)	2/9/03	2	2:48	N
Stacy Roest	Wade Flaherty (SA)	3/8/03	3	8:36	N
Aaron Schneekloth	Dimitri Patzold (CLE)	12/10/03	2	6:30	N
Nathan Robinson	Brian Finley (MIL)	1/3/04	1	17:44	N
Kevin Miller	Tyler Moss (TOR)	3/17/04	2	4:49	N
Kip Miller	Chris Beckford-Tseu (PEO)	3/6/07	1	10:07	N
Eric Himelfarb*	Drew MacIntyre (MTB)	4/23/07	4	11:07	N
Darren Helm	Ondrej Pavelec (CHI)	1/26/08	2	13:53	Υ
Carl Corazzini	Adam Dennis (RCH)	3/21/08	3	18:55	N
Darren Helm	Jason Bacashihua (LE)	10/11/08	1	8:00	N
Ryan Oulahen	Marek Schwarz (PEO)	11/8/08	2	9:03	Υ
Mattias Ritola	Al Montoya (SA)	10/18/09	3	18:43	N
Francis Pare	Josh Tordiman (SA)	12/9/09	2	10:18	Υ
Ilari Filppula	Atte Engren (MIL)	4/10/11	1	13:28	N
Trevor Parkes	Drew MacIntyre (RCH)	10/16/11	2	14:34	N
Chris Conner	Jeremy Smith (MIL)	11/19/11	2	5:25	N
Tomas Tatar	Jeremy Smith (MIL)	11/19/11	3	8:48	N
Francis Pare	Tyler Beskorowany (TEX)	3/13/12	3	12:50	N
Doug Janik	David Leggio (RCH)	4/10/12	4	1:46	Υ
Chad Billins	Danny Taylor (ABB)	2/2/13	1	9:48	N
Luke Glendening	Justin Peters (CHA)	2/17/13	2	7:51	N
Jeff Hoggan	Calvin Pickard (LE)	3/9/13	2	19:28	N
Mitch Callahan	Brian Foster (SA)	3/28/13	3	9:24	N
Tomas Jurco*	Yann Danis (OKC)	6/4/13	3	11:22	N
Martin Frk	Matt Climie (CHI)	10/26/13	2	15:15	N
Andreas Athanasiou*	Doug Carr (ABB)	4/26/14	2	14:18	N
Xavier Ouellet*	Jack Campbell (TEX)	5/16/14	2	15:16	N
Anthony Mantha	Matt Climie (CHI)	1/10/15	3	16:04	N
Nathan Paetsch	Antti Raanta (RFD)	4/1/15	2	4:41	N
Teemu Pulkkinen*	Christopher Gibson (TOR)	4/29/15	2	14:19	N
A	NA NA (NAU)	2/47/46	_	2.24	

2/17/16

5/5/16

11/5/16

11/8/17

2/10/18

1

3

2

3

4

2:24

19:24

2:54

13:26

3:52

Υ

Ν

Ν

Ν

Ν

ALL-TIME DENALTY SHOTS - FOR

Andy Miele*

Matt Lorito

Tomas Nosek

Anthony Mantha

Dominic Turgeon

Marek Mazanec (MIL)

Joonas Korpisalo (LE)

Ville Husso (SA)

Jon Gillies (STK)

Jordan Binnington (CHI)

^{*} Playoff game



Player (Team)	L-TIME PENA				
		Date	Period	Time	Result
Brad Tapper (CHI)	Martin Prusek	10/19/01	3	1:10	N
Jason Williams (CIN)	Martin Prusek	11/9/01	3	19:40	N
Kyle Wanvig (HOU)	Simon Lajeunesse	12/29/01	3	8:26	N
Jimmy Roy (MTB)	Joey MacDonald	12/21/03	3	11:45	N
Brendan Yarema (CHI)*	Marc Lamothe	4/18/04	2	14:02	N
Tomas Phihal (CLE)	Joey MacDonald	11/20/04	1	11:30	N
Raymond Giroux (HOU)	Joey MacDonald	3/25/05	2	16:16	Υ
Brendan Brooks (PEO)	Joey MacDonald	12/2/05	3	16:31	N
Greg Mauldin (SYR)	Joey MacDonald	12/18/05	2	1:53	N
Lucas Lawson (HAM)	Joey MacDonald	1/4/06	1	19:26	Υ
Daniel Paille (RCH)	Jimmy Howard	3/25/06	3	8:40	N
Daniel Paille (RCH)	Logan Koopmans	4/9/06	2	5:01	N
John Pohl (TOR)*	Drew MacIntyre	4/28/06	3	8:56	N
Trent Whitfield (PEO)	Jimmy Howard	2/18/07	3	10:30	N
Brett Engelhardt (TOR)	Stefan Liv	3/25/07	3	4:08	Υ
Tyler Doig (TOR)	Adam Berkhoel	3/5/08	2	19:18	N
J.D. Corbin (LE)	Jimmy Howard	3/8/08	2	11:44	N
Kyle Cumiskey (LE)	Daniel Larsson	10/11/08	1	4:30	N
Kenndal McArdle (RCH)	Jimmy Howard	11/29/08	1	3:07	N
Chris Conner (PEO)	Daniel Larsson	12/30/08	2	12:24	N
Brett Sterling (CHI)	Daniel Larsson	12/26/09	2	19:25	N
Brett Sterling (CHI)	Daniel Larsson	1/29/10	3	11:31	N
Akim Aliu (RFD)	Tom McCollum	1/30/10	3	17:25	Y
Spencer Machacek (CHI)	Tom McCollum	4/10/10	2	8:16	N
Brandon Rogers (LE)	Jordan Pearce	11/7/10	4	0:52	N
Kyle Beach (RFD)	Jordan Pearce	11/26/10	1	2:22	N N
, ,			1	5:14	N N
Travis Morin (TEX)	Joey MacDonald	12/10/10			
Christian Hanson (TOR)	Joey MacDonald	12/22/10	1	17:38	N
Aaron Palushaj (HAM)	Jordan Pearce	2/4/11	3	15:28	N
Aaron Voros (TOR)	Jordan Pearce	3/23/11	1	8:50	Y
Ryan Flynn (MIL)	Jordan Pearce	4/10/11	3	4:10	N
Justin Mercier (LE)	Joey MacDonald	11/2/11	3	18:11	N
Mark Olver (LE)	Joey MacDonald	1/20/12	2	17:55	N
Greg Rallo (SA)	Tom McCollum	3/20/12	2	7:04	N
Jerry D'Amigo (TOR)	Tom McCollum	4/6/12	2	10:58	N
Alex Friesen (CHI)	Petr Mrazek	11/23/12	2	5:47	N
Matt Frattin (TOR)	Petr Mrazek	12/28/12	3	9:26	Υ
Jon Rheault (SA)	Petr Mrazek	2/24/13	1	12:03	Υ
Paul Carey (LE)	Tom McCollum	11/1/13	2	15:31	N
Mark Mancari (CHI)	Petr Mrazek	11/23/13	3	2:37	N
Alex Hutchings (RCH)	Petr Mrazek	12/7/13	3	2:28	N
Joakim Nordstrom (RFD)	Jared Coreau	1/4/14	2	0:43	Υ
Leon Draisaitl (BAK)	Tom McCollum	10/9/15	2	15:15	N
Joe Devin (LE)	Jared Coreau	12/26/15	2	2:41	Υ
Brendan Woods (CHA)	Tom McCollum	2/20/16	2	19:18	N
Julius Honka (TEX)	Tom McCollum	3/16/16	3	14:10	N
Alex Broadhurst (CLE)	Cal Heeter	1/21/17	2	19:15	N
Colin Blackwell (SJ)*	Jared Coreau	5/26/17	1	13:57	Y
	Jared Coreau	6/3/17	3	14:53	N

^{*} Playoff game

GRIFFINS INDIVIDUAL RECORDS REGULAR SEASON

SEASON RECORDS

GOALS

Most Goals, Season: Most Power Play Goals, Season: Most Shorthanded Goals, Season: Most Game-Winning Goals, Season: Most First Goals, Season: Most Goals by a Center, Season:

Most Goals by a Right Wing, Season:

Most Goals by a Left Wing, Season:

Most Goals by a Defenseman, Season: Most Goals by a Rookie, Season:

Goals per Game Avg.:

Most Hat Tricks:

ASSISTS

Most Assists, Season:
Most Assists by a Center, Season:
Most Assists by a Right Wing, Season:
Most Assists by a Left Wing, Season:
Most Assists by a Defenseman, Season:
Most Assists by a Rookie, Season:
Assists per Game Avg.

POINTS

Most Points, Season:
Most Points by a Center, Season:
Most Points by a Right Wing, Season:
Most Points by a Left Wing, Season:
Most Points by a Defenseman, Season:
Most Points by a Rookie, Season:
Points per Game Avg.

PENALTY MINUTES

Most Penalty Minutes, Season:
Most Penalty Minutes by a Center, Season:
Most Penalty Minutes by a Right Wing, Season:
Most Penalty Minutes by a Left Wing, Season:
Most Penalty Minutes by a Defenseman, Season:

SHOTS ON GOAL

Most Shots on Goal, Season: Shots per game avg.

STREAKS

Consecutive Games Played: Consecutive Games with a Goal:

Consecutive Games with an Assist: Consecutive Games with a Point: 56, Donald MacLean, 2005-06 21, Donald MacLean, 2005-06

5, Matt Ellis and Eric Himelfarb, 2006-07

12, Michel Picard, 1996-97 11, Mark Mowers, 2002-03 34, Jeff Nelson, 1996-97

34, Teemu Pulkkinen, 2014-15;

Mark Mowers, 2002-03 56, Donald MacLean, 2005-06

16, Aris Brimanis, 1998-99 31, Teemu Pulkkinen, 2013-14

0.74, Teemu Pulkkinen, 2014-15 (34 goals in

46 games); Donald MacLean, 2005-06 (56 goals in 76 games)

5, Donald MacLean, 2005-06

60, Jiri Hudler, 2005-06

55, Jeff Nelson, 1996-97

49, Darren Haydar, 2008-09 60, Jiri Hudler, 2005-06

49, Adam Almquist, 2013-14

36, Gustav Nyquist, 2011-12

0.85, Kip Miller, 2001-02 (35 assists in 41 games)

101, Michel Picard, 1996-97

81, Glen Metropolit, 1998-99

81, Mark Mowers, 2002-03

101, Michel Picard, 1996-97

56, Bryan Helmer, 2005-06

59, Teemu Pulkkinen, 2013-14

1.37, Kip Miller, 2001-02 (56 points in 41 games)

390, Darryl Bootland, 2005-06

144, Kris Newbury, 2009-10

390, Darryl Bootland, 2005-06

364, Matt Ruchty, 1996-97

337, Wade Brookbank, 2001-02

274, Carl Corazzini, 2007-08 4.11, Teemu Pulkkinen, 2014-15 (189 shots in 46 games)

161, Dave Van Drunen, 4/7/02-4/11/04 8, Teemu Pulkkinen, 12/19/14-1/7/15; Donald MacLean, 2/25/06-3/14/06 8, Valtteri Filppula, 3/26/06-10/13/06 19, Donald MacLean, 1/6/06-2/18/06



GAME RECORDS

GOALS

Most Goals, Game:

Most Goals by a Defenseman, Game:

Most Power Play Goals, Game:

Most Shorthanded Goals, Game:

ASSISTS

Most Assists, Game:

POINTS

Most Points, Game:

PLUS-MINUS

Highest Plus-Minus, Game:

PENALTY MINUTES

Most Penalty Minutes, Game:

GOALS

Most Goals, Period:

Most Power Play Goals, Period:

Most Shorthanded Goals, Period:

ASSISTS

Most Assists, Period:

POINTS

Most Points, Period:

PENALTY MINUTES

Most Penalty Minutes, Period:

- 3, 63 times (MR: Colin Campbell, 4/14/18 vs. Cleveland)
- 3, Adam Almquist, 3/23/13 at Lake Erie; Chad Billins, 2/24/13 vs. San Antonio; Logan Pyett, 2/27/11

at Hamilton

- 3, Anthony Mantha, 10/18/16 at lowa; Tomas Jurco, 11/20/15 vs. San Diego; Teemu Pulkkinen, 1/29/15 at lowa; Joe Murphy, 10/16/01 at Cleveland
- 2, Chris Conner, 10/18/11 at Hamilton; Matt Ellis, 3/12/05 vs. Hamilton; Michel Picard, 4/15/00 at Cincinnati; Ed Patterson, 12/12/97 at Cleveland
- 5, Tomas Tatar, 11/27/10 at Chicago; Jiri Hudler, 2/16/06 at Cleveland; Chris Bala, 1/10/02 at Chicago
- 7, Tomas Tatar, 11/27/10 at Chicago (2-5-7)
- +7, Tomas Tatar, 11/27/10 at Chicago

34, Triston Grant, 1/9/13 at Rockford; Kyle Quincey, 3/26/08 vs. Lake Erie

PERIOD RECORDS

- 3, Logan Pyett, 2/27/11 at Hamilton (2nd); Jeremy Williams, 4/10/10 at Chicago (3rd); Jamie Tardif, 3/3/07 at Syracuse (2nd); Tomas Kopecky, 2/16/06 at Cleveland (2nd); Petr Schastlivy, 11/17/01 vs. Milwaukee (2nd) 2, Anthony Mantha, 10/18/16 at Iowa (3rd); Tomas Jurco, 11/20/15 vs. San Diego (3rd); Teemu Pulkkinen, 1/29/15 at Iowa (1st); Chad Billins, 2/24/13 vs. San Antonio (2nd); Jeremy Williams, 3/5/10 vs. Manitoba (1st); Jamie Tardif, 10/25/09 vs. Abbotsford (3rd); Landon Wilson, 11/1/08 vs. Milwaukee (2nd); Jonathan Ericsson, 11/24/06 vs. Chicago (2nd); Tomas Kopecky, 2/16/06 at Cleveland (2nd); Kent McDonell, 2/4/06 vs. Syracuse (1st); Jiri Hudler, 1/6/06 at Houston (3rd); Eric Himelfarb, 1/21/05 vs. Chicago (1st); Eric Manlow, 11/19/04 at Cleveland (1st); Petr Schastlivy, 12/7/01 vs. Chicago (1st); Joe Murphy, 10/16/01 at Cleveland (3rd); Derek King, 12/26/99 at Orlando (2nd); Travis Richards, 4/8/99 at Orlando (2nd)
- 2, Ed Patterson, 12/12/97 at Cleveland (2nd)
- 3, Robbie Russo, 3/4/16 at Charlotte (2nd);
 Andy Miele, 12/19/14 vs. Toronto (2nd);
 Tomas Tatar, 11/27/10 at Chicago (2nd);
 Darren Haydar, 2/20/09 vs. Manitoba (2nd);
 Evan McGrath, 1/31/09 vs. Rochester (3rd);
 Jiri Hudler, 2/16/06 at Cleveland (3rd);
 Tomas Kopecky, 11/18/05 vs. Cleveland (3rd);
 Kip Miller, 11/17/01 vs. Milwaukee (2nd) and 10/16/01 at Cleveland (3rd); Derek King, 4/7/01 vs. Detroit (3rd);
 Slava Butsayev, 4/16/00 vs. Detroit (3rd);
 Glen Metropolit, 4/2/99 vs. Chicago (3rd)
- 4, Tomas Tatar, 11/27/10 at Chicago (2nd, 1-3—4); Jiri Hudler, 1/6/06 at Houston (3rd, 2-2—4)
- 34, Triston Grant, 1/9/13 at Rockford (3rd)

ALL-TIME OVERTIME GOALS - FOR

Danton Cole	4/21/97 at Orlando*	5-4	39:25	Landon Ferraro	11/29/11 at Toronto	4-3	4:11
Chris Szysky	4/30/00 at Cleveland*	4-3	13:02	Joakim Andersson	12/3/11 vs. Chicago	5-4	3:17
Joel Kwiatkowski	12/7/00 vs. Cincinnati	5-4	3:10	Brian Lashoff	1/7/12 at Abbotsford	2-1	3:59
Todd White	12/15/00 at Cleveland	5-4	4:59	Doug Janik	4/10/12 at Rochester	5-4	1:46
Petr Schastlivy	12/12/01 at Utah	2-1	0:22	Tomas Tatar	10/28/12 at Chicago	3-2	1:58
Josh Langfeld	3/22/02 at Milwaukee	4-3	2:39	Gustav Nyquist	11/16/12 at Lake Erie	6-5	3:38
Travis Richards	10/25/02 at Rochester	2-1	3:08	Brian Lashoff	12/22/12 vs. Chicago	2-1	2:49
Rob Collins	11/17/02 at Cincinnati	4-3	2:00	Landon Ferraro	3/13/13 vs. Chicago	3-2	0:18
Dave Van Drunen	11/22/02 vs. San Antonio	3-2	4:34	Adam Almquist	3/23/13 at Lake Erie	5-4	4:50
Rob Collins	12/27/02 at Cincinnati	3-2	2:53	Cory Emmerton	12/18/13 at Iowa	2-1	3:52
Michel Picard	3/8/03 at San Antonio	4-3	1:07	Mitch Callahan	12/20/13 vs. Rockford	3-2	1:21
Stacy Roest	3/20/03 vs. Manitoba	4-3	4:34	Ryan Sproul	4/25/14 at Abbotsford*	2-1	39:26
Stacy Roest	4/28/03 vs. Chicago*	4-3	16:59	Teemu Pulkkinen	11/14/14 vs. Texas	3-2	6:59
Stacy Roest	5/19/03 at Houston*	5-4	26:35	Kevin Porter	11/15/14 vs. Texas	2-1	6:20
Mark Mowers	5/21/03 vs. Houston*	2-1	5:12	Ryan Sproul	12/30/14 at Chicago	2-1	2:47
Kevin Miller	10/11/03 at Chicago	3-2	1:02	Landon Ferraro	1/7/15 vs. Charlotte	3-2	1:18
Kevin Miller	10/19/03 at Hamilton	4-3	4:16	Nathan Paetsch	2/6/15 vs. Rochester	5-4	2:03
Jiri Hudler	1/10/04 vs. Cleveland	4-3	2:27	Andy Miele	2/18/15 vs. Milwaukee	4-3	2:09
Hugo Boisvert	1/16/04 vs. Chicago	4-3	2:44	Andreas Athanasion	u2/20/15 vs. Hamilton	3-2	4:45
Kevin Miller	1/17/04 vs. St. John's	2-1	2:40	Andy Miele	3/7/15 at Rockford	3-2	1:27
Kory Karlander	2/20/04 vs. Hamilton	2-1	2:40	Andy Miele	4/11/15 at San Antonio	2-1	3:44
Jiri Hudler	10/24/04 at San Antonio	4-3	0:28	Tyler Bertuzzi	5/14/15 at Rockford*	2-1	0:13
Eric Manlow	11/27/04 at Chicago	3-2	1:30	Andreas Athanasion	u5/29/15 vs. Utica*	3-2	5:05
Kip Miller	2/26/05 vs. San Antonio	2-1	1:33	Mitch Callahan	11/28/15 vs. Lake Erie	3-2	2:02
Darryl Bootland	3/5/05 at Chicago	3-2	0:24	Xavier Ouellet	12/13/15 at lowa	4-3	2:33
Blake Sloan	3/11/05 vs. Manitoba	3-2	0:30	Nick Jensen	1/15/16 vs. Lake Erie	1-0	2:08
Tomas Kopecky	3/23/05 at Milwaukee	4-3	1:59	Ryan Sproul	1/20/16 at Lake Erie	3-2	3:32
Jiri Hudler	12/3/05 vs. Milwaukee	5-4	4:40	Tomas Nosek	2/6/16 vs. Rockford	4-3	0:59
Donald MacLean	1/14/06 vs. Milwaukee	3-2	0:35	Andy Miele	2/28/16 vs. Chicago	4-3	4:25
Bryan Helmer	2/3/06 at Milwaukee	5-4	1:24	Mark Zengerle	3/2/16 vs. Rockford	2-1	0:39
Jiri Hudler	3/8/06 vs. Peoria	5-4	4:32	Eric Tangradi	3/19/16 at Texas	6-5	0:42
Donald MacLean	3/18/06 vs. Toronto	4-3	2:59	Joe Hicketts	11/12/16 at Milwaukee	4-3	1:53
Bryan Helmer	3/31/06 at Manitoba	5-4	3:37	Matt Lorito	12/7/16 vs. Chicago	6-5	1:56
Jiri Hudler	4/21/06 vs. Toronto*	6-5	42:21	Martin Frk	1/18/17 at Iowa	3-2	1:34
Matt Ellis	4/28/06 at Toronto*	2-1	20:11	Evgeny Svechnikov	3/17/17 vs. Chicago	5-4	1:51
Eric Manlow	5/9/06 at Manitoba*	5-4	6:38	Ben Street	3/18/17 at Chicago	3-2	3:49
Kip Miller	3/31/07 vs. Chicago	2-1	4:06	Axel Holmstrom	4/5/17 at Manitoba	2-1	2:11
Matt Ellis	4/23/07 vs. Manitoba*	2-1	12:39	Eric Tangradi	4/14/17 vs. Charlotte	3-2	1:33
Tony Voce	4/27/07 vs. Manitoba*	4-3	4:20	Tomas Nosek	4/21/17 vs. Milwaukee*	4-3	9:32
Carl Corazzini	10/13/07 at Manitoba	4-3	1:51	Kyle Criscuolo	4/26/17 at Milwaukee*	3-2	10:03
Evan McGrath	4/12/08 vs. Manitoba	3-2	2:18	Ben Street	6/3/17 vs. Syracuse*	6-5	27:02
Jason Jozsa	11/23/08 at Iowa	5-4	1:20	Matthew Ford	12/31/17 vs. Milwaukee	4-3	1:20
Justin Abdelkader	1/21/09 vs. Toronto	3-2	3:03	Filip Hronek	1/8/18 at Manitoba	3-2	3:21
Doug Janik	11/13/09 vs. Milwaukee	3-2	1:21	Matt Lorito	2/9/18 vs. San Antonio	4-3	3:16
Jordan Owens	1/18/11 at Texas	4-3	3:11	Eric Tangradi	3/16/18 vs. Rockford	4-3	3:53
		-		J			

^{*} Playoff game

ALL-TIME OVERTIME GOALS - AGAINST

Don Biggs	4/22/98 vs. Cincinnati*	3-4	17:15
Sean Berens	4/26/00 vs. Cleveland*	1-2	2:01
Steve Maltais	5/26/00 at Chicago*	3-4	17:34
Bubba Berenzweig	10/25/00 at Milwaukee	1-2	3:22
Curtis Murphy	11/22/00 at Orlando	1-2	2:17
Dean Sylvester	3/29/01 vs. Orlando	2-3	2:01
Brad Lauer	4/4/01 at Utah	3-4	1:00
Hugo Boisvert	5/3/01 vs. Orlando*	3-4	51:12
Brian Pothier	5/9/01 vs. Orlando*	3-4	7:06
leff Ulmer	11/28/02 at Binghamton	1-2	3:25
J.P. Vigier	11/30/02 at Chicago	1-2	0:35
Tony Tuzzolino	5/12/03 vs. Houston*	2-3	5:29
Derek MacKenzie	4/16/04 vs. Chicago*	3-4	0:58
	d11/5/04 vs. Houston	3-4	2:44
Carlo Colaiacovo	3/2/05 vs. St. John's	2-3	2:29
Ramzi Ahid	12/31/05 vs. Chicago	3-4	4.44
Daniel Winnik	10/6/06 at San Antonio	3-4 4-5	3:18
	11/10/06 at San Antonio	4-5 2-3	0:52
Cal O'Reilly	,,		0.52
Joel Lundqvist	12/20/06 vs. lowa	3-4	2:42
Pat Leahy	12/29/06 at Milwaukee	1-2	3:00
Mark Mancari	2/28/07 at Rochester	2-3	1:42
Cal O'Reilly	3/18/07 at Milwaukee	2-3	4:24
Jon Awe	12/1/07 at Houston	3-4	1:30
Brett Sterling	12/22/07 vs. Chicago	3-4	4:39
Brian Willsie	10/11/08 at Lake Erie	3-4	1:18
Robert Dietrich	10/31/08 at Milwaukee	2-3	2:59
Jeremy Williams	12/5/08 vs. Toronto	2-3	1:43
Justin Fletcher	12/26/08 vs. Peoria	3-4	2:51
David Laliberte	1/9/09 vs. Philadelphia	3-4	2:22
Andrew Archer	1/19/09 at Rockford	1-2	1:44
Ryan White	4/22/09 vs. Hamilton*	3-4	2:42

Jean-Michel Daoust	2/13/10 at Houston	0-1	0:55
Brian Connelly	2/15/10 at Rockford	1-2	1:39
Mario Bliznak	3/6/10 vs. Manitoba	1-2	3:55
Mathieu Beaudoin	12/5/10 vs. San Antonio	2-3	2:35
Anthony Aiello	3/11/11 at Oklahoma City	5-6	0:36
Colby Robak	11/18/11 vs. San Antonio	4-5	0:30
Clay Wilson	12/21/11 vs. Abbotsford	3-4	0:52
Tyson Barrie	12/28/11 at Lake Erie	5-6	0:35
Danny Syvret	12/30/11 vs. Peoria	3-4	4:49
Bill Sweatt	2/15/12 at Chicago	3-4	0:18
Michael Forney	3/7/12 at Texas	4-5	2:03
Philippe Dupuis	4/7/12 at Toronto	2-3	0:45
Brandon Pirri	10/27/12 vs. Rockford	5-6	0:58
Sergey Andronov	1/12/13 vs. Rockford	2-3	2:30
Taylor Chorney	3/17/13 at Peoria	2-3	0:30
Jani Hakanpaa	4/13/13 vs. Peoria	3-4	0:20
Trevor Smith	10/5/13 at Toronto	3-4	2:59
John McFarland	1/26/14 at San Antonio	5-6	4:44
Chris Mueller	5/16/14 vs. Texas*	2-3	3:18
Phil Varone	11/28/14 at Rochester	3-4	6:02
Maxim Noreau	12/10/14 vs. Lake Erie	2-3	2:54
Matt MacKenzie	2/7/15 vs. Rochester	3-4	3:06
Rocco Grimaldi	2/13/15 vs. San Antonio	4-5	5:30
Viktor Stalberg	3/6/15 at Milwaukee	2-3	0:15
Pat Cannone	1/17/16 vs. Chicago	3-4	2:29
Oliver Bjorkstrand	5/5/16 at Lake Erie*	2-3	12:23
Zach Werenski	5/16/16 vs. Lake Erie*	3-4	12:32
John Ramage	12/6/16 at Cleveland	2-3	2:28
Bobby Butler	12/16/17 vs. Milwaukee	1-2	3:25
Travis Morin	4/11/18 at Texas	2-3	1:44

^{*} Playoff game

GRIFFINS GOALTENDING RECORDS -REGULAR SEASON

STARTS/GAMES/MINUTES PLAYED

Most Starts, Season: Most Games Played, Season: Most Minutes Played, Season: Consecutive Starts, Season: Consecutive Games Played, Season:

WINS/LOSSES/TIES

Most Wins, Season:

Most Home Wins, Season:

Most Road Wins, Season:

Most Regulation Losses, Season:
Most Home Regulation Losses, Season:
Most Road Regulation Losses, Season:
Most Overtime Wins, Season:
Most Home Overtime Wins, Season:
Most Road Overtime Wins, Season:
Most Overtime Losses, Season:
Most Home Overtime Losses, Season:
Most Road Overtime Losses, Season:

Most Shootout Wins, Season:

Most Road Shootout Wins, Season: Most Shootout Losses, Season: Most Home Shootout Losses, Season: Most Road Shootout Losses. Season:

Most Home Shootout Wins, Season:

Most Ties, Season: Most Home Ties, Season:

Most Road Ties, Season:

STREAKS

Longest Winning Streak: Longest Winning Streak to Start Season:

Longest Home Winning Streak: Longest Road Winning Streak: Longest Unbeaten Streak: Longest Home Unbeaten Streak: Longest Road Unbeaten Streak: Longest Point Streak: Longest Home Point Streak:

Longest Road Point Streak: Longest Losing Streak (Regulation Only): Longest Home Losing Streak (Regulation Only): Longest Road Losing Streak (Regulation Only):

Longest Losing Streak (Regulation, OT or SO): Longest Home Losing Streak (Regulation, OT or SO):

Longest Road Losing Streak (Regulation, OT or SO):

Longest Winless Streak: Longest Home Winless Streak:

Longest Road Winless Streak:

64, Joey MacDonald, 2004-05 66, Joey MacDonald, 2004-05 3,754:40, Joey MacDonald, 2004-05 24, Joey MacDonald, 2/25/05-4/9/05 31, Joey MacDonald, 2/4/05-4/9/05

34, Joey MacDonald, 2004-05; Mike Fountain, 2000-01 19, Marc Lamothe, 2002-03; Mike Fountain, 2000-01 18, Joey MacDonald, 2004-05 28, Joey MacDonald, 2004-05 15, Joey MacDonald, 2004-05 17, Jimmy Howard, 2007-08 6, Joey MacDonald, 2004-05 3, Jared Coreau, 2015-16 4, Joey MacDonald, 2004-05 5, Tom McCollum, 2014-15; Jimmy Howard, 2006-07

4, Tom McCollum, 2014-15 3, Jimmy Howard, 2006-07; Mike Fountain, 2000-01 6, Joey MacDonald, 2004-05; Jani Hurme, 1999-00 4, Jimmy Howard, 2007-08; Mike Fountain, 1999-00;

lan Gordon, 1998-99 5, Jani Hurme, 1999-00 10, Pokey Reddick, 1996-97 7, Pokey Reddick, 1996-97 6, Patrick Lalime, 1997-98

6, Father Lamothe, 1997-96 8, Marc Lamothe, 2002-03 5, Marc Lamothe, 2003-04 and 2002-03 4, Simon Lajeunesse, 2001-02

12, Jimmy Howard, 2/25/06-3/31/06 6, Jared Coreau, 11/29/14-12/20/14; Tom McCollum, 10/4/13-11/6/13; Petr Mrazek, 11/3/12-11/23/12

12, Jared Coreau, 10/21/15-1/15/16 9, Joey MacDonald, 10/20/02-2/28/03 13, Marc Lamothe, 10/19/02-11/27/02 (9-0-4-0) 12, Jared Coreau, 10/21/15-1/15/16 (12-0-0) 9, Joey MacDonald, 10/20/02-2/28/03 (9-0-0-0)

15, Marc Lamothe, 10/19/02-11/30/02 (9-0-4-2) (Overall) 13, Jared Coreau, 10/21/15-1/17/16 (12-0-1); Daniel Larsson, 10/26/08-2/20/09 (11-1-1); Mike Fountain, 2/20/00-12/13/00 (12-0-1) (Single Season) 13, Jared Coreau, 10/21/15-1/17/16

(Single Season) 13, Jared Coreau, 10/21/15-1/17/16 (12-0-1); Daniel Larsson, 10/26/08-2/20/09 (11-1-1, inc.

OTL and SOL) 10, Jimmy Howard, 11/20/05-3/31/06 (9-0-0-1)

8, Tom McCollum, 12/18/09-2/26/10 7, Joey MacDonald, 11/26/04-1/15/05 5, Petr Mrazek, 3/2/13-3/30/13;

Tom McCollum, 12/18/09-2/26/10; Jimmy Howard, 3/8/08-4/6/08; Ian Gordon, 1/5/98-2/6/98 11, Tom McCollum, 12/18/09-3/13/10 (0-9-2)

7, Adam Berkhoel, 10/21/07-1/12/08 (0-5-0-2); Joey MacDonald, 11/26/04-1/15/05 (0-7-0) (Overall) 11, Tom McCollum, 12/18/09-10/10/10 (0-9-2) (Single Season) 10, Tom McCollum, 12/18/09-4/10/10

11, Tom McCollum, 12/18/09-3/13/10 (0-9-2) 7, Adam Berkhoel, 10/21/07-1/12/08 (0-5-0-2); Joey MacDonald, 11/26/04-1/15/05 (0-7-0) (Overall) 11, Tom McCollum, 12/18/09-10/10/10 (0-9-2)

(Single Season) 10, Tom McCollum, 12/18/09-4/10/10 (0-8-2)



GOALS AGAINST

Most Goals Against, Season: Most Goals Against, Game:

Most Goals Against, Period: Lowest Goals Against Average, Season:

SAVES

Most Saves, Season: Most Saves, Game: Most Saves, Home Game: Most Saves, Road Game: Most Saves, Shutout: Most Saves, Period: Most Saves, Home Period: Most Saves, Road Period:

Highest Save Percentage, Season:

SHUTOUTS

Most Shutouts, Season:

Most Home Shutouts, Season: Most Road Shutouts, Season: Longest Shutout Streak: Longest Shutout Streak, Home: Longest Shutout Streak, Road: Consecutive Games with a Shutout:

Consecutive Home Games with a Shutout: Consecutive Road Games with a Shutout:

146, Jimmy Howard, 2007-08 8, Jordan Pearce, 11/27/10 at Chicago; Jimmy Howard, 12/17/06 at Milwaukee; Patrick Lalime, 3/22/98 at Cincinnati 6, Drew MacIntyre, 4/5/06 at Cleveland (2nd) 1.83, Martin Prusek, 2001-02

1,785, Joey MacDonald, 2004-05
52, Marc Lamothe, 3/13/03 at Houston
47, Jared Coreau, 12/31/14 vs. Rockford
52, Marc Lamothe, 3/13/03 at Houston
45, Jared Coreau, 3/13/16 at Chicago
25, Jared Coreau, 12/31/14 vs. Rockford (1st)
25, Jared Coreau, 12/31/14 vs. Rockford (1st)
24, Joey MacDonald, 10/16/04 at Chicago (3rd);
Marc Lamothe, 3/13/03 at Houston (3rd)
0.936, Joey MacDonald, 2003-04

6, Jared Coreau, 2015-16; Jimmy Howard, 2006-07; Joey MacDonald, 2003-04; Marc Lamothe, 2002-03; Mike Fountain, 2000-01; Pokey Reddick, 1996-97 5, Joey MacDonald, 2003-04; Pokey Reddick, 1996-97 4, Jared Coreau, 2015-16 160:06, Jared Coreau, 1/24/15-2/6/15 242:18, Joey MacDonald, 1/16/04-2/20/04 206:31, Jared Coreau, 2/14/16-3/29/16 2, Jared Coreau, 2/15/18-2/17/18; Petr Mrazek, 2/27/15-2/28/15; Jared Coreau, 1/29/15-1/30/15; Daniel Larsson, 12/21/08-12/27/08; Jimmy Howard, 12/31/06-2/9/07; Joey MacDonald, 2/13/04-2/14/04; Marc Lamothe, 11/12/02-11/15/02; Martin Prusek, 11/17/01-11/21/01; Jani Hurme, 1/13/00-1/20/00

3. Joev MacDonald. 1/23/04-2/14/04

3, Jared Coreau, 2/23/16-3/13/16

ALL-TIME HAT TRICKS - FOR

Michel Picard Pavol Demitra Pavol Demitra Kevvn Adams Greg Bullock Glen Metropolit Petr Schastlivv Kevin Miller Kevin Miller Michel Picard Yves Sarault (4 goals) Todd White Slava Butsavev Derek King (4 goals) Joe Murphy Kip Miller Petr Schastlivy Chris Bala Tim Skarperud Jason Williams Nathan Robinson Kevin Miller Jiri Hudler Kip Miller Jiri Hudler Donald MacLean Donald MacLean Donald MacLean Donald MacLean Kent McDonell Tomas Kopecky Darryl Bootland Donald MacLean Matt Fllis Jamie Tardif Matt Ellis

12/17/96 at Milwaukee (4-6 L) 1/14/97 at Chicago (7-1 W) 3/9/97 at Orlando (4-6 L) 3/15/97 vs. Kansas City (6-3 W) 2/13/98 at Michigan (7-5 W) 10/27/98 vs. Utah (4-0 W) 12/22/99 at Chicago (5-3 W) 2/11/00 vs. Houston (6-3 W) 3/24/00 vs. Milwaukee (5-3 W) 5/2/00 at Cleveland (4-1 W)* 5/19/00 at Cincinnati (10-1 W)* 2/11/01 vs. Houston (5-2 W) 4/1/01 at Cleveland (8-0 W) 4/21/01 vs. Cleveland (7-4 W)* 10/16/01 at Cleveland (5-3 W) 10/24/01 vs. Cincinnati (10-5 W) 11/17/01 vs. Milwaukee (4-0 W) 1/25/02 at Norfolk (7-1 W) 3/22/02 at Milwaukee (4-3 OTW) 1/31/03 at Milwaukee (4-3 W) 12/17/03 vs. San Antonio (4-1 W) 4/16/04 vs. Chicago (3-4 OTL)* 10/24/04 at San Antonio (4-3 OTW) 4/7/05 at San Antonio (7-4 W) 10/19/05 at San Antonio (6-3 W) 11/22/05 at Manitoba (4-2 W) 12/22/05 vs. Hershey (6-4 W) 1/14/06 vs. Milwaukee (3-2 OTW) 1/18/06 vs. Iowa (6-3 W) 2/4/06 vs. Syracuse (7-1 W) 2/16/06 at Cleveland (9-2 W) 3/8/06 vs. Peoria (5-4 OTW) 4/8/06 at Syracuse (6-0 W) 2/16/07 vs. San Antonio (5-2 W) 3/3/07 at Syracuse (3-5 L) 4/21/07 at Manitoba (4-1 W)*

Mark Hartigan Darren McCarty Justin Abdelkader Francis Lemieux Francis Lemieux Darren Havdar Jamie Tardif Jeremy Williams Chris Minard Logan Pvett Francis Pare Chris Minard Chris Minard Chris Minard Joakim Andersson Mitch Callahan Tomas Tatar **Chad Billins** Adam Almquist Tomas Jurco Mitch Callahan Tomas Jurco Teemu Pulkkinen Teemu Pulkkinen Teemu Pulkkinen Tomas Jurco Eric Tangradi Colin Campbell Mitch Callahan Anthony Mantha Tvler Bertuzzi Anthony Mantha Mitch Callahan Matt Lorito Dominic Turgeon Colin Campbell

11/9/07 at Rockford (5-6 SOL) 2/15/08 vs. Lake Erie (6-3 W) 10/26/08 vs. Norfolk (6-3 W) 12/19/08 vs. Milwaukee (6-3 W) 1/31/09 vs. Rochester (8-4 W) 2/27/09 at Syracuse (5-6 L) 10/25/09 vs. Abbotsford (6-1 W) 4/10/10 at Chicago (4-6 L) 1/28/11 vs. Rockford (5-2 W) 2/27/11 at Hamilton (5-2 W) 3/5/11 vs. Rochester (5-2 W) 2/12/12 vs. San Antonio (7-4 W) 2/24/12 vs. Lake Erie (6-1 W) 3/31/12 vs. Oklahoma City (6-2 W) 4/4/12 vs. Texas (4-2 W) 1/19/13 at Rockford (11-6 W) 2/1/13 at Hamilton (5-1 W) 2/24/13 vs. San Antonio (7-3 W) 3/23/13 at Lake Erie (5-4 OTW) 11/15/13 vs. Rockford (5-3 W) 11/20/13 vs. Milwaukee (5-0 W) 5/13/14 vs. Texas (5-2 W)* 1/29/15 at Iowa (6-0 W) 3/4/15 vs. Oklahoma City (7-1 W) 5/6/15 vs. Rockford (5-3 W)* 11/20/15 vs. San Diego (7-4 W) 12/5/15 vs. Lake Erie (4-1 W) 12/26/15 at Lake Erie (7-3 W) 2/5/16 at Rockford (9-1 W) 2/17/16 vs. Milwaukee (4-1 W) 5/14/16 at Lake Frie (6-1 W)* 10/18/16 at lowa (4-3 W) 5/8/17 vs. Chicago (6-3 W)* 10/27/18 vs. Chicago (5-3 W) 2/17/18 at Manitoba (5-0 W) 4/14/18 vs. Cleveland (6-4 W)

ALL-TIME HAT TRICKS – AGAINST

Len Barrie Len Barrie Scott Thomas Dave Chyzowski John LeBlanc **Brett Harkins** Marty Flichel Todd White Gilbert Dionne Sean Berens Stan Drulia Mark Mowers Eric Boguniecki (4 goals) Scott Pearson Rob Kenny Dave Chyzowski J.P. Vigier Jonathan Cheechoo Jon Sim Steve Maltais Greg Classen Wyatt Smith Derek MacKenzie

10/22/96 at San Antonio (2-5 L) 11/2/96 vs. San Antonio (0-6 L) 12/31/96 vs. Cincinnati (4-8 L) 1/3/97 vs. Indianapolis (2-6 L) 1/22/97 vs. Fort Wayne (4-5 L) 12/18/97 at Cleveland (2-5 L) 2/13/98 at Michigan (7-5 W) 2/28/98 at Indianapolis (5-6 SOL) 3/22/98 at Cincinnati (1-8 L) 12/10/98 vs. Las Vegas (3-6 L) 1/15/99 at Detroit (5-4 SOW) 1/23/99 at Milwaukee (3-4 L) 2/17/99 at Fort Wayne (4-6 L) 4/2/99 vs. Chicago (7-6 SOW) 4/10/99 at Orlando (1-5 L) 1/28/00 at Kansas City (1-4 L) 5/6/01 at Orlando (3-5 L)* 12/8/01 at Cleveland (5-7 L) 12/14/01 at Utah (2-4 L) 4/15/02 vs. Chicago (1-5 L)* 11/2/02 vs. Milwaukee (3-3 T) 12/28/02 vs. Milwaukee (1-6 L) 4/23/04 at Chicago (2-8 L)* 12/8/04 at St. John's (5-4 W)

Joffrey Lupul **Brad Winchester** Mathias Tjarnqvist Ryan Ramsay Jason Jaffray Jason Krog Tim Stapleton (4 goals) Andre Deveaux Rob Sirianni Jonathan Matsumoto **David Desharnais Brock Trotter David Desharnais** Krys Kolanos Mark Mancari Hugh Jessiman T.J. Brennan Mark McNeill Viktor Stalberg Sven Baertschi Pat Cannone

12/28/04 vs. Cincinnati (4-5 L) Roman Voloshenko (4 goals) 10/21/05 at Houston (3-7 L) 11/26/05 vs. Hamilton (5-6 SOL) 1/18/06 vs. Iowa (6-3 W) 2/23/07 at Peoria (4-3 SOW) 5/1/07 at Manitoba (1-4 L)* 1/16/09 vs. Manitoba (4-6 L) 2/8/09 at Toronto (5-10 L) 2/8/09 at Toronto (5-10 L) 3/28/09 at Philadelphia (4-7 L) 3/28/09 at Philadelphia (4-7 L) 4/3/09 at Hamilton (3-6 L) 1/9/10 at Hamilton (2-5 L) 2/19/10 vs. Hamilton (3-4 L) 10/28/11 vs. Abbotsford (1-5 L) 12/3/11 vs. Chicago (5-4 OTW) 12/28/11 at Lake Erie (5-6 OTL) 10/5/13 at Toronto (3-4 OTL) 11/8/14 at Rockford (1-3 L) 3/6/15 at Milwaukee (2-3 OTL) 5/28/15 vs. Utica (1-4 L)* 1/17/16 vs. Chicago (3-4 OTL) 3/8/17 at Texas (4-5 L) 10/21/17 vs. Hershey (2-4 L)

Brad Leeb

Gemel Smith

Chandler Stephenson

ALL-TIME SHUTOUTS - FOR

Pokev Reddick (30 saves) Pokey Reddick (20) Pokey Reddick (32) Pokey Reddick (28) Pokey Reddick (30) Pokey Reddick (26) Patrick Lalime (29) Ian Gordon (26) Patrick Lalime (33) Ian Gordon (33) Neil Little (38) Ian Gordon (29) Neil Little (41) Neil Little (22) Jani Hurme (25) Jani Hurme (27) Jani Hurme (36) Jani Hurme (27) Mike Fountain (39) Mike Fountain (34) Mike Fountain (12) Jani Hurme (19) Chad Alban (20) Mike Fountain (26) Mike Fountain (39) Mathieu Chouinard (18) Mike Fountain (36) Mike Fountain (17) Mike Fountain (25) Mike Fountain (18) Mike Fountain (32) Mathieu Chouinard (12) Martin Prusek (27) Martin Prusek (29) Simon Lajeunesse (23) Simon Laieunesse (15) Mathieu Chouinard (24) Martin Prusek (13) Simon Lajeunesse (26) Martin Prusek (30) Martin Prusek (17)/ Simon Laieunesse (0) Marc Lamothe (15) Marc Lamothe (34) Marc Lamothe (30) Joey MacDonald (33) Marc Lamothe (32) Joev MacDonald (28) Marc Lamothe (26) Marc Lamothe (32) Joey MacDonald (34) Marc Lamothe (26) Marc Lamothe (17) Marc Lamothe (35) Marc Lamothe (29) Joey MacDonald (26) Marc Lamothe (30) Joev MacDonald (22) Joev MacDonald (35) Joey MacDonald (33) Joev MacDonald (26) Joev MacDonald (39) Joey MacDonald (20) Joev MacDonald (23) Joey MacDonald (33) Joey MacDonald (32) Drew MacIntyre (26) Joey MacDonald (22) Jimmy Howard (23)

10/5/96 at Indianapolis (1-0 W) 10/24/96 vs. Michigan (2-0 W) 11/15/96 vs. Cleveland (2-0 W) 12/26/96 vs. Detroit (7-0 W) 1/10/97 vs. Utah (1-0 W) 3/28/97 vs. Indianapolis (0-1 SOL) 12/14/97 at Quebec (0-1 SOL) 1/3/98 at Cincinnati (2-0 W) 4/8/98 at Cleveland (3-0 W) 10/9/98 vs. Kansas City (2-0 W) 10/27/98 vs. Utah (4-0 W) 11/7/98 vs. Milwaukee (5-0 W) 12/26/98 at Michigan (4-0 W) 4/18/99 at Detroit (1-0 SOW) 11/12/99 vs. Milwaukee (5-0 W) 12/8/99 vs. Cleveland (1-0 W) 1/13/00 vs. Cincinnati (4-0 W) 1/20/00 vs. Michigan (5-0 W) 2/1/00 at Cincinnati (1-0 W) 3/3/00 at Cleveland (3-0 W) 3/31/00 at Houston (1-0 W) 4/27/00 vs. Cleveland (2-0 W)* 10/21/00 vs. Orlando (1-0 W) 11/25/00 vs. Cincinnati (3-0 W) 12/8/00 at Milwaukee (4-0 W) 1/12/01 vs. Detroit (1-0 W) 1/17/01 vs. Manitoba (1-0 SOW) 2/21/01 vs. Cincinnati (5-0 W) 4/1/01 at Cleveland (8-0 W) 4/7/01 vs. Detroit (6-0 W) 4/25/01 at Cleveland (3-0 W)* 10/13/01 vs. Hershey (2-0 W) 11/17/01 vs. Milwaukee (4-0 W) 11/21/01 at Wilkes-Barre/Scranton (3-0 W) 1/20/02 at Chicago (1-0 W) 1/29/02 vs. Milwaukee (4-0 W) 2/9/02 vs. Hamilton (1-0 W) 2/15/02 vs. Hamilton (2-0 W) 3/2/02 vs. Milwaukee (1-0 W) 3/6/02 at Houston (0-0 T) 4/19/02 at Chicago (3-0 W)*

11/12/02 vs. Manitoba (4-0 W) 11/15/02 vs. Houston (3-0 W) 12/21/02 at Cleveland (1-0 W) 1/17/03 vs. Cincinnati (3-0 W) 1/28/03 vs. Houston (7-0 W) 2/23/03 at Houston (6-0 W) 3/15/03 at San Antonio (2-0 W) 3/30/03 vs. Hershey (2-0 W) 4/2/03 at Utah (2-0 W) 5/2/03 at Chicago (2-0 W)* 11/26/03 at Chicago (3-0 W) 11/30/03 at Cincinnati (2-0 W) 12/26/03 vs. Cincinnati (3-0 W) 1/23/04 vs. San Antonio (5-0 W) 2/4/04 vs. Cincinnati (1-0 W) 2/13/04 vs. Manitoba (4-0 W) 2/14/04 vs. Houston (3-0 W) 2/26/04 vs. Utah (2-0 W) 3/13/04 vs. Cincinnati (1-0 W) 4/4/04 at Toronto (6-0 W) 10/26/04 vs. Rochester (4-0 W) 11/12/04 vs. Houston (1-0 W) 11/20/04 vs. Cleveland (5-0 W) 12/3/04 at Milwaukee (1-0 W) 1/9/05 at Cleveland (4-0 W) 3/29/05 vs. Cleveland (5-0 W)

12/21/05 at Milwaukee (5-0 W)

Joev MacDonald (23) Joey MacDonald (33) Jimmy Howard (31) Jimmy Howard (23) Stefan Liv (24) Jimmy Howard (32) Stefan Liv (28) Jimmy Howard (28) Jimmy Howard (25) Jimmy Howard (26) Jimmy Howard (29) Jimmy Howard (22) Jimmy Howard (26) Adam Berkhoel (18) Daniel Larsson (16) Daniel Larsson (29) Jimmy Howard (28) Daniel Larsson (38) Daniel Larsson (23) Jimmy Howard (24) Daniel Larsson (27) Jimmy Howard (43) Jimmy Howard (21) Daniel Larsson (34) Joev MacDonald (25) Tom McCollum (23) Jordan Pearce (36) Joev MacDonald (31) Joey MacDonald (27) Jordan Pearce (29) Joey MacDonald (21) Tom McCollum (20) Petr Mrazek (32) Tom McCollum (28) Petr Mrazek (24) Petr Mrazek (25) Petr Mrazek (40) Petr Mrazek (37) Petr Mrazek (16) Tom McCollum (31) Tom McCollum (35) Petr Mrazek (29) Petr Mrazek (16) Jared Coreau (31) Jared Coreau (38) Jared Coreau (28) Petr Mrazek (26) Petr Mrazek (25) Petr Mrazek (27) Tom McCollum (34) Jared Coreau (22) Jared Coreau (23) Jared Coreau (30) Jared Coreau (28) Tom McCollum (29) Jared Coreau (29) Jared Coreau (45) Jared Coreau (30) Eddie Pasquale (27) Eddie Pasquale (31) Cal Heeter (35) Eddie Pasquale (18) Jimmy Howard (21) Jared Coreau (32) Eddie Pasquale (37) Jared Coreau (28) Jared Coreau (38) Tom McCollum (21) Jared Coreau (25)

2/10/06 vs. Philadelphia (4-0 W) 2/22/06 at Rochester (4-0 W) 4/8/06 at Syracuse (6-0 W) 11/3/06 vs. Manitoba (4-0 W) 12/30/06 vs. Hamilton (2-0 W) 12/31/06 vs. Rochester (3-0 W) 1/10/07 vs. Peoria (3-0 W) 2/9/07 at Iowa (4-0 W) 2/24/07 vs. Hamilton (1-0 SOW) 3/9/07 at Omaha (1-0 W) 4/6/07 vs. Toronto (4-0 W) 12/2/07 at Milwaukee (1-0 W) 12/7/07 vs. Syracuse (2-0 W) 2/23/08 vs. Manitoba (1-0 W) 11/11/08 vs. Houston (1-0 W) 11/30/08 at Chicago (1-0 W) 12/20/08 vs. Milwaukee (2-0 W) 12/21/08 at Rochester (6-0 W) 12/27/08 vs. Lake Erie (2-0 W) 12/31/08 vs. Iowa (6-0 W) 1/10/09 vs. Philadelphia (4-0 W) 1/24/09 vs. Quad City (1-0 SOW) 4/5/09 at Rochester (3-0 W) 10/29/09 vs. Houston (2-0 W) 10/15/10 at Manitoba (1-0 W) 11/10/10 vs. Milwaukee (0-1 SOL) 3/8/11 at Peoria (3-0 W) 10/18/11 at Hamilton (3-0 W) 11/2/11 vs. Lake Erie (3-0 W) 11/11/11 at Hamilton (8-0 W) 1/20/12 vs. Lake Erie (5-0 W) 12/7/12 at Chicago (3-0 W) 2/2/13 vs. Abbotsford (1-0 W) 2/6/13 vs. Houston (2-0 W) 5/4/13 vs. Houston (7-0 W)* 5/10/13 at Toronto (7-0 W)* 6/1/13 at Oklahoma City (4-0 W)* 6/2/13 at Oklahoma City (3-0 W)* 11/20/13 vs. Milwaukee (5-0 W) 12/14/13 vs. Milwaukee (5-0 W) 1/17/14 vs. Abbotsford (3-0 W) 2/23/14 vs. Milwaukee (1-0 SOW) 3/7/14 vs. Iowa (4-0 W) 12/6/14 at Rockford (4-0 W) 1/29/15 at Iowa (6-0 W) 1/30/15 at Milwaukee (3-0 W) 2/21/15 vs. Hamilton (2-0 W) 2/27/15 at Milwaukee (4-0 W) 2/28/15 at Chicago (5-0 W) 3/27/15 at Texas (2-0 W) 11/27/15 at Milwaukee (6-0 W) 12/31/15 vs. Milwaukee (3-0 W) 1/15/16 vs. Lake Erie (1-0 OTW) 2/23/16 at Chicago (5-0 W) 2/27/16 vs. Iowa (3-0 W) 3/4/16 at Charlotte (4-0 W) 3/13/16 at Chicago (4-0 W) 11/11/16 vs. Rockford (3-0 W) 12/21/16 vs. Milwaukee (3-0 W) 1/13/17 at Milwaukee (3-0 W) 1/21/17 vs. Cleveland (5-0 W) 2/18/17 vs. San Antonio (6-0 W) 3/7/17 at San Antonio (3-0 W) 3/11/17 at San Jose (0-1 SOL) 3/25/17 at Rockford (4-0 W) 2/15/18 at Manitoba (1-0 W) 2/17/18 at Manitoba (5-0 W) 3/11/18 at Hershey (3-0 W) 4/26/18 vs. Manitoba (3-0 W)*



ALL-TIME SHUTOUTS - AGAINST

Bruce Racine (28 saves) 11/2/96 vs. San Antonio (0-6 L) Todd MacDonald (24) 1/25/97 at Cincinnati (0-3 L) Allan Bester (23) 3/11/97 at Orlando (0-4 L) Jimmy Waite (24) 3/28/97 vs. Indianapolis (0-1 SOL) Jeff Reese (1)/Rich Parent (19) 3/30/97 at Detroit (0-5 L) Rvan Bach (22) 11/25/97 vs. Houston (0-3 L) Tom Draper (22) 12/14/97 at Quebec (0-1 SOL) 12/29/97 vs. Fort Wayne (0-1 L) Kevin Weekes (36) Jeff Reese (23) 1/5/98 at Detroit (0-2 L) Konstantin Simchuk (21) 1/14/98 at Las Vegas (0-2 L) Philippe DeRouville (27) 1/16/98 at Utah (0-3 L) Allan Bester (23) 2/17/98 vs. Orlando (0-2 L) David Littman (23) 10/29/98 at Orlando (0-4 L) Tyler Moss (30) 3/25/99 vs. Orlando (0-5 L) Andrei Trefilov (19) 4/18/99 at Detroit (1-0 SOW) Mike O'Neill (34) 2/18/00 at Michigan (0-1 L) 2/25/00 vs. Michigan (0-2 L) Marty Turco (34) Jean-Marc Pelletier (26) 3/17/00 at Cincinnati (0-2 L) Ian Gordon (38) 5/4/00 vs. Cleveland (0-2 L)* Andrei Trefilov (32) 5/28/00 at Chicago (0-4 L)* Johan Hedberg (33) 1/17/01 vs. Manitoba (1-0 SOW) Jean-Marc Pelletier (30) 2/6/01 at Cincinnati (0-3 L) Norm Maracle (16) 5/12/01 at Orlando (0-2 L)* Wade Flaherty (32) 10/5/01 vs. Utah (0-3 L) Jan Lasak (32) 11/16/01 vs. Milwaukee (0-1 L) 12/28/01 at Cincinnati (0-3 L) Ilia Bryzgalov (31) Martin Brochu (37) 1/16/02 vs. Manitoba (0-4 L) 2/20/02 vs. Houston (0-2 L) Jamie McLennan (26) Tom Askey (21) 3/1/02 vs. Rochester (0-1 L) Jamie McLennan (27) 3/6/02 at Houston (0-0 T) 3/15/02 at Manitoba (0-5 L) Alfie Michaud (31) Tom Askey (26) 3/27/02 at Rochester (0-3 L) Tom Askey (36) 3/30/02 vs. Rochester (0-3 L) Eric Fichaud (20) 12/13/02 vs. Hamilton (0-4 L) 2/9/03 at Cleveland (0-1 L) Seamus Kotyk (37) Norm Maracle (20) 3/16/03 at Chicago (0-1 L) Dimitri Patzold (19) 10/17/03 at Cleveland (0-2 L) 11/15/03 vs. San Antonio (0-2 L) Travis Scott (22) Tyler Moss (27) 12/19/03 at Manitoba (0-3 L) Jason Bacashihua (37) 12/31/03 vs. Utah (0-1 L) Brian Finley (32) 1/3/04 at Milwaukee (0-7 L) Mike Smith (24) 1/30/04 at Utah (0-1 L) Tyler Moss (23) 3/17/04 vs. Toronto (0-6 L) Dan Ellis (18) 3/26/04 at Utah (0-4 L) Frederic Cassivi (29) 4/2/04 vs. Chicago (0-3 L) Kari Lehtonen (37) 4/18/04 vs. Chicago (0-1 L)* Josh Harding (40) 11/6/04 vs. Houston (0-1 L) Nolan Schaefer (28) 12/18/04 vs. Cleveland (0-2 L) Yann Danis (29) 12/31/04 vs. Hamilton (0-5 L) Nolan Schaefer (33) 1/8/05 at Cleveland (0-2 L) Tyler Moss (32) 1/26/05 at Edmonton (0-3 L) Alex Auld (18) 1/31/05 at Manitoba (0-2 L) Frederic Cassivi (39) 2/19/05 at Cincinnati (0-3 L) Brian Finley (38) 3/6/05 at Milwaukee (0-1 L) 3/18/05 vs. Edmonton (0-2 L) Tyler Moss (36) Jean-Sebastien Aubin (20) 12/14/05 at Toronto (0-5 L) Pekka Rinne (36) 5/18/06 vs. Milwaukee (0-4 L)* 10/27/06 vs. Toronto (0-4 L) Justin Pogge (49)

Curtis McElhinney (39) Dov Grumet-Morris (36) Drew MacIntvre (23) Justin Pogge (31) Jaroslav Halak (22) Pekka Rinne (15) Tobias Stephan (32) Adam Dennis (33) Justin Pogge (24) Matt Keetlev (35) Matt Climie (25) Peter Mannino (32) Barry Brust (22) Corv Schneider (38) Tyler Plante (37) Mark Dekanich (35) Jason Bacashihua (29) Anton Khudobin (28) Jake Allen (30) Alec Richards (22) Leland Irving (22) Leland Irving (27) Cedrick Desjardins (37) Nathan Lawson (25) Ben Scrivens (31) Jake Allen (33) Jussi Rynnas (31) Justin Peters (28) Darcy Kuemper (28) Calvin Pickard (29) Darcy Kuemper (36) John Muse (30) Sami Aittokallio (19) Jacob Markstrom (28) Scott Darling (29) John Muse (30) Cristopher Nilstorp (30) Calvin Pickard (37) Magnus Hellberg (22) Magnus Hellberg (26) Sam Brittain (22) Jacob Markstrom (21) Laurent Brossoit (31) Calvin Pickard (35) Marek Mazanec (30) Nathan Lieuwen (42) Garret Sparks (39) Spencer Martin (31) Leland Irving (37) Mac Carruth (31) Michael Leighton (30) Anton Forsberg (28) Troy Grosenick (22) Brad Thiessen (31) David Rittich (36) Kasimir Kaskisuo (33) Kasimir Kaskisuo (32) Adin Hill (26)

1/12/07 vs. Omaha (0-4 L) 2/24/07 vs. Hamilton (1-0 SOW) 4/19/07 at Manitoba (0-1 L)* 12/27/07 at Toronto (0-2 L) 12/31/07 vs. Hamilton (0-1 L) 1/25/08 at Milwaukee (0-4 L) 2/1/08 at Iowa (0-3 L) 2/10/08 at Rochester (0-1 L) 4/2/08 at Toronto (0-2 L) 1/24/09 vs. Ouad City (1-0 SOW) 10/15/09 at Texas (0-2 L) 1/29/10 vs. Chicago (0-3 L) 2/13/10 at Houston (0-1 OTL) 3/21/10 at Manitoba (0-4 L) 3/31/10 vs. Rochester (0-3 L) 11/10/10 vs. Milwaukee (0-1 SOL) 11/17/10 at Lake Erie (0-3 L) 11/19/10 vs. Houston (0-5 L) 1/1/11 vs. Peoria (0-2 L) 1/8/11 at Rockford (0-6 L) 4/2/11 at Abbotford (0-1 L) 4/8/11 vs. Abbotsford (0-6 L) 12/17/11 at Lake Erie (0-3 L) 3/4/12 at Hamilton (0-1 L) 3/16/12 vs. Toronto (0-2 L) 12/14/12 vs. Peoria (0-3 L) 12/16/12 at Toronto (0-5 L) 1/16/13 at Charlotte (0-1 L) 1/25/13 vs. Houston (0-1 L) 4/20/13 at Lake Erie (0-1 L) 4/26/13 at Houston (0-3 L)* 10/25/13 vs. Charlotte (0-5 L) 2/5/14 vs. Lake Erie (0-4 L) 2/15/14 vs. San Antonio (0-3 L) 2/23/14 vs. Milwaukee (1-0 SOW) 4/10/14 at Charlotte (0-3 L) 5/10/14 at Texas (0-4 L)* 10/10/14 vs. Lake Erie (0-4 L) 11/7/14 at Milwaukee (0-4 L) 1/31/15 vs. Milwaukee (0-4 L) 4/10/15 at San Antonio (0-2 L) 6/2/15 at Utica (0-2 L)* 10/9/15 at Bakersfield (0-1 L) 10/17/15 vs. San Antonio (0-4 L) 12/29/15 at Milwaukee (0-3 L) 1/23/16 vs. Rochester (0-2 L) 1/27/16 vs. Toronto (0-4 L) 3/20/16 at San Antonio (0-2 L) 4/11/16 at Iowa (0-3 L) 4/15/16 at Rockford (0-4 L) 10/29/16 at Charlotte (0-3 L) 12/30/16 at Cleveland (0-4 L) 3/11/17 at San Jose (0-1 SOL) 4/8/17 vs. Cleveland (0-4 L) 10/14/17 at Stockton (0-4 L) 11/3/17 vs. Chicago (0-2 L) 1/6/18 at Chicago (0-2 L) 4/6/18 at Tucson (0-3 L)

GRIFFINS ALL-TIME TOP TEN

	Games Playe	ed		Goals			Assists	
1.	Travis Richards	655	1.	Michel Picard	158	1.	Michel Picard	222
2.	Brian Lashoff	400	2.	Francis Pare	102	2.	Travis Richards	182
3.	Mitch Callahan	365	3.	Mitch Callahan	94	3.	Francis Pare	135
4.	Michel Picard	364	4.	Tomas Tatar	87	4.	Kip Miller	133
5.	Francis Pare	363	5.	Jamie Tardif	78	5.	Derek King	130
6.	Nathan Paetsch	359	6.	Eric Tangradi	76	6.	Nathan Paetsch	121
7.	Louis-Marc Aubry	342	7.	Landon Ferraro	75	7.	Jiri Hudler	114
8.	Jamie Tardif	316		Kip Miller	75	8.	Tomas Tatar	109
9.	Derek Meech	304	9.	Derek King	73	9.	Cory Emmerton	107
10.	Ryan Oulahen	302	10.	Darryl Bootland	72	10.	Mitch Callahan	92

GRIFFINS SINGLE-SEASON TOP TEN

	Games Pla	ayed			Goals				Assists		
1.	Todd Hlushko	*82	1998-99	1.	Donald MacLean	*56	2005-06	1.	Jiri Hudler	60	2005-06
	Travis Richards	*82	1998-99	2.	Michel Picard	46	1996-97	2.	Jeff Nelson	55	1996-97
	Kevyn Adams	*82	1996-97	3.	Jiri Hudler	36	2005-06		Michel Picard	55	1996-97
	Jeff Nelson	*82	1996-97	4.	Teemu Pulkkinen	*34	2014-15	4.	Glen Metropolit	53	1998-99
	Michel Picard	*82	1996-97		Mark Mowers	34	2002-03	5.	Michel Picard	52	2002-03
6.	Danton Cole	81	1997-98		Jeff Nelson	34	1996-97	6.	Derek King	51	2000-01
	Ed Patterson	81	1997-98	7.	Slava Butsayev	33	2000-01	7.	Valtteri Filppula	50	2005-06
	Travis Richards	81	1997-98		Michel Picard	33	1999-00	8.	Adam Almquist	49	2013-14
	Todd Nelson	81	1996-97	9.	Jeremy Williams	32	2009-10		Darren Haydar	49	2008-09
10	. 14 players tied	80			Tomas Kopecky	32	2005-06	10.	Eric Manlow	48	2005-06
					Michel Picard	32	2002-03		Stacy Roest	48	2002-03
					Derek King	32	2000-01				

GRIFFINS YEAR-BY-YEAR LEADERS

	Games Played		Goals		Assists	
2017-18	Elkins/McIlrath	76	Eric Tangradi	31	Ben Street	44
2016-17	Kyle Criscuolo	76	Martin Frk	27	Matt Lorito	34
2015-16	Four players tied	75	Eric Tangradi	28	Andy Miele	44
2014-15	Hoggan/Porter	*76	Teemu Pulkkinen	*34	Andy Miele	44
2013-14	Adam Almquist	73	Teemu Pulkkinen	31	Adam Almquist	49
2012-13	Billins/Evans/Hoggan	*76	Landon Ferraro	24	Gustav Nyquist	37
2011-12	J. Johnson/Lashoff/Tatar	*76	Tomas Tatar	24	Conner/J. Johnson	37
2010-11	Francis Pare	80	Jamie Tardif	27	Ilari Filppula	44
2009-10	Logan Pyett	*80	Jeremy Williams	32	Janik/Jeremy Williams	31
2008-09	Darren Haydar	79	Darren Haydar	31	Darren Haydar	49
2007-08	Corazzini/Tardif	80	Carl Corazzini	24	Carl Corazzini	36
2006-07	Dan Smith	*80	Matt Ellis	26	Kip Miller	47
2005-06	Helmer/Manlow	*80	Donald MacLean	*56	Jiri Hudler	60
2004-05	Helmer/Lebda	80	Eric Manlow	21	Niklas Kronwall	40
2003-04	Boisvert/Van Drunen	*80	Kevin Miller	27	Michel Picard	37
2002-03	Campbell/Van Drunen	*80	Mark Mowers	34	Michel Picard	52
2001-02	David Hymovitz	*80	Petr Schastlivy	22	Kip Miller	35
2000-01	Chris Neil	78	Slava Butsayev	33	Derek King	51
1999-00	Ed Patterson	74	Michel Picard	33	Butsayev/Picard	35
1998-99	Hlushko/Richards	*82	Glen Metropolit	28	Glen Metropolit	53
1997-98	Cole/Patterson/Richards	81	Michel Picard	28	Michel Picard	41
1996-97	K. Adams/J. Nelson/ Picard	*82	Michel Picard	46	J. Nelson/Picard	55

GRIFFINS ALL-TIME TOP TEN

	Points			Plus/Minus			Penalty Mi	nutes
1.	Michel Picard	380	1.	Travis Richards	+131	1.	Darryl Bootland	1164
2.	Travis Richards	238	2.	Nathan Paetsch	+84	2.	Bruce Ramsay	781
3.	Francis Pare	237	3.	Derek King	+71	3.	Matt Ruchty	682
4.	Kip Miller	208	4.	Dave Van Drunen	+70	4.	Chris Neil	655
5.	Derek King	203	5.	Robbie Russo	+61	5.	Greg Amadio	574
6.	Tomas Tatar	196	6.	Slava Butsayev	+59	6.	Travis Richards	502
7.	Mitch Callahan	186		Michel Picard	+59	7.	Ryan Barnes	493
8.	Jiri Hudler	179	8.	Todd Nelson	+53	8.	Ed Patterson	457
9.	Eric Tangradi	164	9.	Nick Jensen	+51	9.	Mitch Callahan	422
10.	Cory Emmerton	157	10.	Joel Kwiatkowski	+48	10.	Darcy Simon	383

GRIFFINS SINGLE-SEASON TOP TEN

	Points				Plus/	Minus			Penalty Mi	nutes	
1.	Michel Picard	101	1996-97	1.	Ivan Ciernik	*+41	2000-01	1.	Darryl Bootland	390	2005-06
2.	Jiri Hudler	96	2005-06	2.	Robbie Russo	*+40	2015-16	2.	Matt Ruchty	364	1996-97
3.	Jeff Nelson	89	1996-97	3.	Slava Butsayev	+38	2000-01	3.	Chris Neil	354	2000-01
4.	Donald MacLean	88	2005-06		Derek King	+38	2000-01	4.	Wade Brookbank	337	2001-02
5.	Michel Picard	84	2002-03		Travis Richards	+38	2000-01	5.	Darryl Bootland	336	2004-05
6.	Derek King	*83	2000-01	6.	Todd Nelson	*+36	1999-00	6.	Darcy Simon	327	1996-97
7.	Mark Mowers	81	2002-03	7.	Travis Richards	+31	2002-03	7.	Peter Vandermeer	310	2004-05
	Glen Metropolit	81	1998-99		Dave Van Drunen	+31	2002-03		Bruce Ramsay	310	1997-98
9.	Darren Haydar	80	2008-09	9.	Nick Jensen	*+30	2014-15	9.	Bruce Ramsay	306	1996-97
10.	Eric Manlow	73	2005-06		Tomas Nosek	*+30	2014-15	10.	Chris Neil	301	1999-00

GRIFFINS YEAR-BY-YEAR LEADERS

	Points		Plus/Minus	i	Penalty Minutes	
2017-18	Ben Street	65	Filip Hronek	+24	Dylan McIlrath	119
2016-17	Matt Lorito	56	Eric Tangradi	+16	Dan Renouf	95
2015-16	Andy Miele	62	Robbie Russo	*+40	Tyler Bertuzzi	133
2014-15	Andy Miele	70	Jensen/Nosek	*+30	Chris Bruton	124
2013-14	Teemu Pulkkinen	59	Mitch Callahan	+23	Brennan Evans	111
2012-13	Gustav Nyquist	60	Jan Mursak	+15	Triston Grant	196
2011-12	J. Johnson/Nyquist/Tatar	58	Doug Janik	+19	Garnet Exelby	177
2010-11	Ilari Filppula	64	Meech/Mursak	+17	Greg Amadio	230
2009-10	Jeremy Williams	63	Francis Pare	+19	Paul Crosty	170
2008-09	Darren Haydar	80	Francis Pare	+23	Aaron Downey	126
2007-08	Carl Corazzini	60	Galvin/Ritola	+10	Kyle Quincey	149
2006-07	Kip Miller	72	Dan Smith	+13	Darryl Bootland	222
2005-06	Jiri Hudler	96	Nate DiCasmirro	+27	Darryl Bootland	390
2004-05	Niklas Kronwall	53	Bryan Helmer	+11	Darryl Bootland	336
2003-04	Michel Picard	54	Danny Groulx	+20	Barnes/Bootland	175
2002-03	Michel Picard	84	Richards/Van Drun	en +31	Ryan Barnes	151
2001-02	Kip Miller	56	John Gruden	+24	Wade Brookbank	337
2000-01	Derek King	*83	Ivan Ciernik	*+41	Chris Neil	354
1999-00	Michel Picard	68	Todd Nelson	*+36	Chris Neil	301
1998-99	Glen Metropolit	81	Robert Petrovicky	+15	Jared Bednar	220
1997-98	Michel Picard	69	Glen Metropolit	+19	Bruce Ramsay	310
1996-97	Michel Picard	101	Don McSween	+17	Matt Ruchty	364

GRIFFINS ALL-TIME TOP TEN

	Power Play Goa	ls	S	horthanded Go	als		Ga	me-Winning Goals	S
1.	Michel Picard	40	1.	Matt Ellis	12	1.	l.	Michel Picard	26
2.	Kip Miller	26	2.	Landon Ferraro	7	2	2.	Darryl Bootland	18
3.	Derek King	25		Eric Himelfarb	7	3.	3.	Tomas Tatar	15
	Eric Manlow	25		Tomas Nosek	7	4	ļ.	Eric Tangradi	14
5.	Mitch Callahan	24	5.	Kory Karlander	6	5	5.	Jiri Hudler	13
	Martin Frk	24		Michel Picard	6			Kevin Miller	13
	Travis Richards	24	7.	Slava Butsayev	5	7.	7.	Mitch Callahan	12
8.	Donald MacLean	23		Darren Helm	5			Landon Ferraro	12
9.	Jamie Tardif	22		Kip Miller	5			Mark Mowers	12
10.	Eric Tangradi	21		Ryan Oulahen	5			Francis Pare	12
				Ed Patterson	5			Petr Schastlivy	12
				Jamie Tardif	5				

GRIFFINS SINGLE-SEASON TOP TEN

	Power Pla	y Go	oals		Shorthand	led Goal	ls		Game-Winnii	ng Go	oals
1.	Donald MacLean	21	2005-06	1.	Matt Ellis	*5	2006-07	1.	Michel Picard	*12	1996-97
2.	Darren Haydar	16	2008-09		Eric Himelfarb	*5	2006-07	2.	Kevin Miller	10	2003-04
3.	Eric Manlow	15	2005-06	3.	Matt Ellis	4	2004-05	3.	Donald MacLean	*9	2005-06
	Kent McDonell	15	2005-06		Kory Karlander	*4	1998-99		Mark Mowers	9	2002-03
5.	Jeremy Williams	14	2009-10	5.	16 players tied	3		5.	Jiri Hudler	7	2005-06
6.	Jeff Nelson	13	1996-97					6.	Ben Street	6	2016-17
7.	Matthew Ford	12	2017-18						Teemu Pulkkinen	6	2014-15
	Martin Frk	12	2016-17						Darryl Bootland	6	2006-07
	Carl Corazzini	12	2007-08						Darryl Bootland	6	2004-05
	Glen Metropolit	12	1998-99						Nathan Robinson	6	2003-04
	Michel Picard	12	1996-97						Michel Picard	6	2002-03
									Ivan Ciernik	6	2000-01
									Petr Schastlivy	6	1999-00
									Glen Metropolit	6	1998-99

GRIFFINS YEAR-BY-YEAR LEADERS

	Power Play Goals	S	Shorthanded Goa	ls	Game-Winning Go	als
2017-18	Matthew Ford	12	Corey Elkins	2	Lorito/Tangradi	5
2016-17	Martin Frk	12	Nosek/Street	2	Ben Street	6
2015-16	Martin Frk	11	Campbell/Miele/Nosek	2	Eric Tangradi	5
2014-15	Teemu Pulkkinen	10	Ferraro/Nosek	3	Teemu Pulkkinen	6
2013-14	Teemu Pulkkinen	9	Cory Emmerton	3	Mitch Callahan	5
2012-13	Gustav Nyquist	9	Landon Ferraro	3	Andersson/Tatar	5
2011-12	J. Johnson/Nyquist	7	Conner/B. Smith	2	Ferraro/B. Smith	4
2010-11	Jamie Tardif	10	Jamie Tardif	3	Tomas Tatar	5
2009-10	Jeremy Williams	14	Logan Pyett	2	Patrick Rissmiller	4
2008-09	Darren Haydar	16	Darren Helm	3	Darren Haydar	5
2007-08	Carl Corazzini	12	Cullen/Helm	2	Carl Corazzini	5
2006-07	Ellis/Kip Miller	10	Ellis/Himelfarb	*5	Darryl Bootland	6
2005-06	Donald MacLean	21	Ellis/Wilson	3	Donald MacLean	*9
2004-05	Eric Manlow	10	Matt Ellis	4	Darryl Bootland	6
2003-04	Kevin Miller/N. Robinson	11	Boisvert/Kevin Miller	2	Kevin Miller	10
2002-03	Michel Picard	11	Stacy Roest	3	Mark Mowers	9
2001-02	Josh Langfeld	8	Kip Miller	3	Kip Miller/Schastlivy	5
2000-01	Derek King	10	Butsayev/King	3	Ivan Ciernik	6
1999-00	King/Kevin Miller	7	Butsayev/Picard	2	Petr Schastlivy	6
1998-99	Glen Metropolit	12	Kory Karlander	*4	Glen Metropolit	6
1997-98	Mark Greig	9	Greig/Patterson	2	Sean Tallaire	5
1996-97	Jeff Nelson	13	Kevyn Adams	3	Michel Picard	*12

GRIFFINS ALL-TIME TOP TEN

	First Goals			Overtime G	oals		Unassisted Goals	
1.	Michel Picard	39	1.	Jiri Hudler	4	1.	Robert Petrovicky	10
2.	Francis Pare	17		Andy Miele	4		Michel Picard	10
3.	Darryl Bootland	14	3.	Landon Ferraro	3	3.	Landon Ferraro	8
	Matt Ellis	14		Kevin Miller	3		Jeff Hoggan	8
5.	Martin Frk	13		Eric Tangradi	3	5.	Louis-Marc Aubry	7
	Mark Mowers	13	6.	Mitch Callahan	2		Darren Helm	7
	Jamie Tardif	13		Rob Collins	2		Kip Miller	7
	Tomas Tatar	13		Bryan Helmer	2		Eric Tangradi	7
9.	Cory Emmerton	12		Doug Janik	2	9.	Matt Ellis	6
	Derek King	12		Brian Lashoff	2		Anthony Mantha	6
	Jeff Nelson	12		Matt Lorito	2		Jan Mursak	6
	Travis Richards	12		Donald MacLean	2		Ryan Oulahen	6
				Kip Miller	2		Jamie Tardif	6
				Ryan Sproul	2			

GRIFFINS SINGLE-SEASON TOP TEN

	First Goals	;			Overtime (Goals			Unassisted Goal	s	
1.	Mark Mowers	11	2002-03	1.	Andy Miele	3	2014-15	1.	Eric Tangradi	5	2017-18
2.	Darren Haydar	9	2008-09		Kevin Miller	3	2003-04		Donald MacLean	5	2005-06
	Michel Picard	9	1997-98	3.	Bryan Helmer	2	2005-06		Robert Petrovicky	5	1999-00
	Jeff Nelson	9	1996-97		Jiri Hudler	2	2005-06		Robert Petrovicky	5	1998-99
5.	Michel Picard	8	2002-03		Donald MacLean	2	2005-06	5.	Louis-Marc Aubry	4	2015-16
	Michel Picard	8	1999-00		Rob Collins	2	2002-03		Landon Ferraro	4	2014-15
	Michel Picard	8	1996-97	7.	60 players tied	1			Darren Helm	4	2008-09
8.	Matt Puempel	7	2017-18						Chris Bala	4	2001-02
	Ben Street	7	2016-17						Kip Miller	4	2001-02
	Cory Emmerton	7	2013-14						Michel Picard	4	1997-98
	Francis Pare	7	2010-11								
	Jeremy Williams	7	2009-10								
	Matt Ellis	7	2006-07								

GRIFFINS YEAR-BY-YEAR LEADERS

	First Goals		Overtime Goals		Unassisted Goals	
2017-18	Matt Puempel	7	Four players tied	1	Eric Tangradi	5
2016-17	Ben Street	7	Seven players tied	1	Nosek/Street	2
2015-16	Frk/Mantha/Tangradi	5	Eight players tied	1	Louis-Marc Aubry	4
2014-15	Kevin Porter	6	Andy Miele	3	Landon Ferraro	4
2013-14	Cory Emmerton	7	Callahan/Emmerton	1	Callahan/Hoggan/Nestrasil	2
2012-13	Ferraro/Nyquist	5	Five players tied	1	Billins/Ferraro/Hoggan	3
2011-12	J. Johnson/Tatar	5	Four players tied	1	Conner/Nyquist/Lashoff	2
2010-11	Francis Pare	7	Jordan Owens	1	I. Filppula/Mursak	3
2009-10	Jeremy Williams	7	Doug Janik	1	Cory Emmerton	3
2008-09	Darren Haydar	9	Abdelkader/Jozsa	1	Darren Helm	4
2007-08	Corazzini/Hartigan	6	Corazzini/McGrath	1	Darren Helm	3
2006-07	Matt Ellis	7	Kip Miller	1	Ryan Oulahen	3
2005-06	Bootland/MacLean	6	Helmer/Hudler/MacLean	2	Donald MacLean	5
2004-05	Matt Ellis	4	Six players tied	1	Himelfarb/Sloan	2
2003-04	Groulx/King/Picard	5	Kevin Miller	3	Boisvert/Ellis	2
2002-03	Mark Mowers	11	Rob Collins	2	Boisvert/Kopecky	2
2001-02	Josh Langfeld	6	Langfeld/Schastlivy	1	Bala/Kip Miller	4
2000-01	Butsayev/Kip Miller/ Roberts	5	Kwiatkowski/White	1	Five players tied	2
1999-00	Michel Picard	8	n/a		Robert Petrovicky	5
1998-99	Glen Metropolit	5	n/a		Robert Petrovicky	5
1997-98	Michel Picard	9	n/a		Michel Picard	4
1996-97	Jeff Nelson	9	n/a		K. Adams/Demitra/Picard	3

GRIFFINS ALL-TIME TOP TEN

	Shootout Goals		Shootout Attempts			Shootout Percentage (Min. 4 SOA)			
1.	Travis Richards	15	1.	Travis Richards	42	1.	Chad Billins	1.000	
2.	Evan McGrath	12	2.	Michel Picard	38		Dave Roberts	1.000	
3.	Tomas Kopecky	11	3.	Evan McGrath	26		Todd Robinson	1.000	
4.	Glen Metropolit	9		Glen Metropolit	26	4.	John Emmons	0.857	
	Gustav Nyquist	9	5.	Danton Cole	22	5.	Joe Frederick	0.833	
	Michel Picard	9		Tomas Kopecky	22	6.	Andy Miele	0.667	
7.	Kip Miller	8		Francis Pare	22	7.	Josh Langfeld	0.600	
	Jeff Nelson	8	8.	Cory Emmerton	21	8.	Valtteri Filppula	0.583	
9.	Slava Butsayev	7		Jiri Hudler	21	9.	Pavol Demitra	0.571	
	Valtteri Filppula	7		Tomas Tatar	21		Kip Miller	0.571	
	Jiri Hudler	7							

GRIFFINS SINGLE-SEASON TOP TEN

	Shootout Goal	S			Shootout At	temp	ts		Shootout I (Min. 3		tage
1.	Kip Miller	8	2006-07	1.	Travis Richards	16	1997-98	1.	Chad Billins	1.000	2012-12
	Jeff Nelson	8	1996-97		Jeff Nelson	16	1996-97		Todd Robinson	1.000	2004-05
3.	Valtteri Filppula	7	2005-06	3.	Glen Metropolit	15	1998-99		Dave Roberts	1.000	2000-01
4.	Tomas Kopecky	6	2005-06	4.	Jiri Hudler	14	2005-06	4.	John Emmons	0.833	1999-00
	Slava Butsayev	6	1999-00		Tomas Kopecky	14	2005-06		Joe Frederick	0.833	1998-99
	Glen Metropolit	6	1998-99		Slava Butsayev	14	1999-00	6.	Andy Miele	0.750	2014-15
	Travis Richards	6	1996-97	7.	Derek King	13	1999-00	7.	Luke Esposito	0.667	2017-18
8.	Eight players tied	5			Michel Picard	13	1999-00		Louis-Marc Aubry	0.667	2011-12
					Andrei Vasilyev	13	1998-99		Kip Miller	0.667	2006-07
					Mark Greig	13	1997-98		Tony Voce	0.667	2006-07
					Michel Picard	13	1996-97				
					Travis Richards	13	1996-97				

GRIFFINS YEAR-BY-YEAR LEADERS

	OI (I		"" D! ! L	,, .		
	Shootout Goals		Shootout Atte	empts	Shootout P (Min. 3	
2017-18	Axel Holmstrom	3	Holmstrom/Hrone	ek 6	Luke Esposito	0.667
2016-17	Evgeny Svechnikov	3	Lorito/Svechnikov	, 7	Evgeny Svechnikov	0.429
2015-16	Andy Miele	1	Frk/Miele	2	n/a	
2014-15	Andy Miele	*3	Andy Miele	4	Andy Miele	0.750
2013-14	Adam Almquist	3	Adam Almquist	8	Brennan Evans	0.500
2012-13	Chad Billins	5	Nyquist/Tatar	7	Chad Billins	1.000
2011-12	Gustav Nyquist	4	Gustav Nyquist	7	Louis-Marc Aubry	0.667
2010-11	Ilari Filppula	5	Ilari Filppula	11	Ilari Filppula	0.455
2009-10	Jeremy Williams	4	Jeremy Williams	8	Jeremy Williams	0.500
2008-09	Ville Leino	4	Ville Leino	10	Ville Leino	0.400
2007-08	Carl Corazzini	4	Carl Corazzini	11	Evan McGrath	0.500
2006-07	Kip Miller	8	Kip Miller	12	Kip Miller/Voce	0.667
2005-06	Valtteri Filppula	7	Hudler/Kopecky	14	Valtteri Filppula	0.583
2004-05	Tomas Kopecky	5	Eric Himelfarb	9	Todd Robinson	1.000
2003-04	n/a		n/a		n/a	
2002-03	n/a		n/a		n/a	
2001-02	n/a		n/a		n/a	
2000-01	Dave Roberts	4	Derek King	5	Dave Roberts	1.000
1999-00	Slava Butsayev	6	Slava Butsayev	14	John Emmons	0.833
1998-99	Glen Metropolit	6	Glen Metropolit	15	Joe Frederick	0.833
1997-98	Travis Richards	5	Travis Richards	16	Michel Picard	0.364
1996-97	Jeff Nelson	8	Jeff Nelson	16	Pavol Demitra	0.571

GRIFFINS ALL-TIME TOP TEN

Shots		Shooting Percentage (Min. 135 Shots)
 Michel Picard 	1057	1. Donald MacLean 0.188
2. Travis Richards	995	2. Kip Miller 0.176
Francis Pare	853	3. Mark Mowers 0.175
4. Jamie Tardif	832	4. Teemu Pulkkinen 0.165
5. Matt Ellis	828	5. Chris Neil 0.164
6. Mitch Callahan	797	6. Robert Petrovicky 0.163
7. Tomas Tatar	690	7. Valtteri Filppula 0.159
8. Landon Ferraro	675	8. Darren Haydar 0.157
9. Derek King	657	9. Jeremy Williams 0.152
10. Nathan Paetsch	587	10. Andy Miele 0.150

GRIFFINS SINGLE-SEASON TOP TEN

Shots	i			Shooting Percenta (Min. 100 Shots)	•
 Carl Corazzini 	*274	2007-08	1. Dona	ld MacLean 0.207	2005-06
2. Donald MacLean	271	2005-06	2. Miche	el Picard 0.202	1999-00
3. Matt Ellis	256	2006-07	3. Joe Fr	rederick 0.197	1998-99
4. Glen Metropolit	250	1998-99	4. Miche	el Picard 0.187	1996-97
Jamie Tardif	246	2007-08	5. Teem	u Pulkkinen 0.180	2014-15
Michel Picard	246	1996-97	Darry	l Bootland 0.180	2005-06
7. Mark Greig	244	1997-98	7. Andy	Miele 0.179	2014-15
8. Tomas Kopecky	243	2005-06	8. Hugo	Boisvert 0.175	2002-03
9. Jiri Hudler	242	2005-06	9. Jan N	Mursak 0.173	2009-10
Kent McDonell	242	2005-06	10. Franc	is Pare 0.171	2008-09
			Petr S	Schastlivy 0.171	2001-02

GRIFFINS YEAR-BY-YEAR LEADERS

	Shots		Shooting Percentage (Min. 100 Shots)	9
2017-18	Eric Tangradi	237	Matthew Ford	0.148
2016-17	Martin Frk	*232	Matt Lorito	0.158
2015-16	Martin Frk	193	Eric Tangradi	0.146
2014-15	Landon Ferraro	235	Teemu Pulkkinen	0.180
2013-14	Teemu Pulkkinen	201	Teemu Pulkkinen	0.154
2012-13	Tomas Tatar	205	Landon Ferraro	0.154
2011-12	Tomas Tatar	224	Jamie Johnson	0.167
2010-11	Jamie Tardif	230	Ilari Filppula	0.150
2009-10	Jeremy Williams	210	Jan Mursak	0.173
2008-09	Darren Haydar	197	Francis Pare	0.171
2007-08	Carl Corazzini	*274	Mark Hartigan	0.144
2006-07	Matt Ellis	256	Kip Miller	0.168
2005-06	Donald MacLean	271	Donald MacLean	0.207
2004-05	Matt Ellis	231	Eric Manlow	0.132
2003-04	Michel Picard	185	Kevin Miller	0.166
2002-03	Michel Picard	231	Hugo Boisvert	0.175
2001-02	David Hymovitz	215	Petr Schastlivy	0.171
2000-01	Slava Butsayev	238	Ivan Ciernik	0.159
1999-00	Slava Butsayev	207	Michel Picard	0.202
1998-99	Glen Metropolit	250	Joe Frederick	0.197
1997-98	Mark Greig	244	Michel Picard	0.136
1996-97	Michel Picard	246	Michel Picard	0.187

GRIFFINS ALL-TIME TOP TEN

	Goalie Games Play	ed	Mi	inutes		Goals Against Av	•
1.	Tom McCollum	263	1. Tom McCollum	14900:25	1.	Martin Prusek	1.83
2.	Joey MacDonald	210	2. Joey MacDonald	11784:31	2.	Marc Lamothe	2.10
3.	Jimmy Howard	190	3. Jimmy Howard	10886:40	3.	Simon Lajeunesse	2.11
4.	Jared Coreau	148	4. Jared Coreau	8614:11	4.	Jani Hurme	2.18
5.	Marc Lamothe	103	5. Marc Lamothe	5972:42	5.	Petr Mrazek	2.21
6.	lan Gordon	95	6. Petr Mrazek	5083:55	6.	Mike Fountain	2.24
7.	Daniel Larsson	93	7. Daniel Larsson	4992:07	7.	Eddie Pasquale	2.43
8.	Mike Fountain	88	8. Ian Gordon	4979:44	8.	Jared Coreau	2.44
9.	Petr Mrazek	87	9. Mike Fountain	4855:22		Joey MacDonald	2.44
10.	Jordan Pearce	73	10.Pokey Reddick	3820:04	10.	Mathieu Chouinard	2.57

GRIFFINS SINGLE-SEASON TOP TEN

	Goalie Games	Playe	ed		Mir	utes			Goals Agair (Min.	n st Ave 15 GP)	erage
1.	Joey MacDonald	*66	2004-05	1.	Joey MacDonald	*3754:40	2004-05	1.	Martin Prusek	*1.83	2001-02
2.	Pokey Reddick	61	1996-97	2.	Marc Lamothe	*3438:09	2002-03	2.	Joey MacDonald	1.97	2003-04
3.	Marc Lamothe	*60	2002-03	3.	Pokey Reddick	3244:50	1996-97	3.	Marc Lamothe	2.06	2003-04
4.	Jimmy Howard	54	2007-08	4.	Jimmy Howard	3097:11	2007-08	4.	Mike Fountain	2.08	2000-01
5.	Daniel Larsson	53	2009-10	5.	Mike Fountain	*3004:39	2000-01	5.	Petr Mrazek	2.10	2013-14
6.	Mike Fountain	*52	2000-01	6.	Jani Hurme	2948:21	1999-00	6.	Simon Lajeunesse	2.11	2001-02
	Jani Hurme	52	1999-00	7.	Daniel Larsson	2839:47	2009-10	7.	Marc Lamothe	2.13	2002-03
8.	Neil Little	50	1998-99	8.	Jimmy Howard	2776:13	2006-07	8.	Jani Hurme	2.18	1999-00
9.	Jimmy Howard	49	2006-07	9.	Jared Coreau	2741:36	2015-16	9.	Jared Coreau	2.20	2014-15
	lan Gordon	49	1997-98	10.	Neil Little	2739:56	1998-99		Joey MacDonald	2.20	2002-03

GRIFFINS YEAR-BY-YEAR LEADERS

	Goalie Games Pla	ayed	Minut	es	Goals Against Ave (Min. 15 GP)	rage
2017-18	Jared Coreau	38	Jared Coreau	2213:48	Jared Coreau	2.52
2016-17	Jared Coreau	33	Jared Coreau	1979:02	Jared Coreau	2.33
2015-16	Jared Coreau	47	Jared Coreau	2741:36	Tom McCollum	2.42
2014-15	Tom McCollum	37	Tom McCollum	2171:02	Jared Coreau	2.20
2013-14	Tom McCollum	46	Tom McCollum	2560:46	Petr Mrazek	2.10
2012-13	Petr Mrazek	42	Petr Mrazek	2497:31	Petr Mrazek	2.33
2011-12	Tom McCollum	28	Tom McCollum	1580:12	Joey MacDonald	2.63
2010-11	Jordan Pearce	44	Jordan Pearce	2452:26	Joey MacDonald	2.78
2009-10	Daniel Larsson	53	Daniel Larsson	2839:47	Daniel Larsson	2.85
2008-09	Jimmy Howard	45	Jimmy Howard	2644:25	Jimmy Howard	2.54
2007-08	Jimmy Howard	54	Jimmy Howard	3097:11	Jimmy Howard	2.83
2006-07	Jimmy Howard	49	Jimmy Howard	2776:13	Jimmy Howard	2.70
2005-06	Jimmy Howard	38	Jimmy Howard	2141:28	Jimmy Howard	2.58
2004-05	Joey MacDonald	*66	Joey MacDonald	*3754:40	Joey MacDonald	2.29
2003-04	Marc Lamothe	43	Marc Lamothe	2534:33	Joey MacDonald	1.97
2002-03	Marc Lamothe	*60	Marc Lamothe	*3438:09	Marc Lamothe	2.13
2001-02	Martin Prusek	33	Martin Prusek	1903:22	Martin Prusek	*1.83
2000-01	Mike Fountain	*52	Mike Fountain	*3004:39	Mike Fountain	2.08
1999-00	Jani Hurme	52	Jani Hurme	2948:21	Jani Hurme	2.18
1998-99	Neil Little	50	Neil Little	2739:56	Neil Little	3.15
1997-98	lan Gordon	49	lan Gordon	2573:21	Patrick Lalime	2.61
1996-97	Pokey Reddick	61	Pokey Reddick	3244:50	Pokey Reddick	2.48

188

GRIFFINS ALL-TIME TOP TEN

	Wins			Shutouts			Save	es
1.	Tom McCollum	123	1.	Joey MacDonald	20	1.	Tom McCollum	6640
2.	Joey MacDonald	109	2.	Jimmy Howard	15	2.	Joey MacDonald	5362
3.	Jimmy Howard	93	3.	Jared Coreau	13	3.	Jimmy Howard	4941
4.	Jared Coreau	85	4.	Marc Lamothe	10	4.	Jared Coreau	3930
5.	Mike Fountain	55	5.	Mike Fountain	9	5.	Marc Lamothe	2530
6.	Marc Lamothe	54	6.	Tom McCollum	8	6.	Daniel Larsson	2224
	Petr Mrazek	54	7.	Petr Mrazek	7	7.	Petr Mrazek	2158
8.	Daniel Larsson	45	8.	Daniel Larsson	6	8.	lan Gordon	2155
9.	lan Gordon	41		Pokey Reddick	6	9.	Mike Fountain	2049
10	Pokey Reddick	35	10.	Jani Hurme	4	10.	Jordan Pearce	1738
				Eddie Pasquale	4			
				Martin Prusek	4			

GRIFFINS SINGLE-SEASON TOP TEN

	Wins				Shutouts				Saves		
1.	Joey MacDonald	34	2004-05	1.	Jared Coreau	6	2015-16	1.	Joey MacDonald	1785	2004-05
	Mike Fountain	*34	2000-01		Jimmy Howard	6	2006-07	2.	Marc Lamothe	1469	2002-03
3.	Marc Lamothe	*33	2002-03		Joey MacDonald	6	2003-04	3.	Pokey Reddick	1436	1996-97
4.	Pokey Reddick	30	1996-97		Marc Lamothe	6	2002-03	4.	Jimmy Howard	1421	2007-08
5.	Jared Coreau	29	2015-16		Mike Fountain	6	2000-01	5.	Jared Coreau	1314	2015-16
	Jani Hurme	29	1999-00		Pokey Reddick	6	1996-97	6.	Jimmy Howard	1286	2006-07
7.	Jimmy Howard	27	2005-06	7.	Daniel Larsson	5	2008-09	7.	Mike Fountain	1269	2000-01
8.	Tom McCollum	24	2013-14		Joey MacDonald	5	2004-05	8.	Daniel Larsson	1260	2009-10
9.	Petr Mrazek	23	2012-13	9.	Eddie Pasquale	4	2016-17	9.	Jani Hurme	1240	1999-00
	Daniel Larsson	23	2009-10		Jimmy Howard	4	2008-09	10.	Neil Little	1218	1998-99
	lan Gordon	23	1997-98		Marc Lamothe	4	2003-04				
					Martin Prusek	4	2001-02				
					Jani Hurme	4	1999-00				

GRIFFINS YEAR-BY-YEAR LEADERS

	Wins		Shutouts		Saves
2017-18	Jared Coreau	21	Jared Coreau	2	Tom McCollum 987
2016-17	Jared Coreau	19	Eddie Pasquale	4	Jared Coreau 849
2015-16	Jared Coreau	29	Jared Coreau	6	Jared Coreau 1314
2014-15	Tom McCollum	19	Coreau/Mrazek	3	Tom McCollum 949
2013-14	Tom McCollum	24	Petr Mrazek	3	Tom McCollum 1158
2012-13	Petr Mrazek	23	Tom McCollum	2	Petr Mrazek 1053
2011-12	MacDonald/McCollum	11	Joey MacDonald	3	Tom McCollum 753
2010-11	Jordan Pearce	20	Three players tied	1	Jordan Pearce 1164
2009-10	Daniel Larsson	23	Daniel Larsson	1	Daniel Larsson 1260
2008-09	Daniel Larsson	22	Daniel Larsson	5	Jimmy Howard 1215
2007-08	Jimmy Howard	21	Jimmy Howard	2	Jimmy Howard 1421
2006-07	Jimmy Howard	21	Jimmy Howard	6	Jimmy Howard 1286
2005-06	Jimmy Howard	27	Howard/MacDonald	2	Jimmy Howard 927
2004-05	Joey MacDonald	34	Joey MacDonald	5	Joey MacDonald 1785
2003-04	Joey MacDonald	22	Joey MacDonald	6	Joey MacDonald 1087
2002-03	Marc Lamothe	*33	Marc Lamothe	6	Marc Lamothe 1469
2001-02	Martin Prusek	18	Martin Prusek	4	Martin Prusek 772
2000-01	Mike Fountain	*34	Mike Fountain	6	Mike Fountain 1269
1999-00	Jani Hurme	29	Jani Hurme	4	Jani Hurme 1240
1998-99	Neil Little	18	Neil Little	3	Neil Little 1218
1997-98	lan Gordon	23	Patrick Lalime	2	Ian Gordon 1127
1996-97	Pokey Reddick	30	Pokey Reddick	6	Pokey Reddick 1436

* Led League

189

GRIFFINS ALL-TIME TOP TEN

Save Percentage (Min. 20 GP)				Shootout Win	5		Shootout Percentage (Min. 10 SOA)			
1.	Martin Prusek	0.930	1.	Jimmy Howard	16	1.	Drew MacIntyre	0.846		
2.	Marc Lamothe	0.924	2.	lan Gordon	11	2.	Tyler Moss	0.800		
3.	Jani Hurme	0.921		Joey MacDonald	11	3.	Ian Gordon	0.765		
4.	Petr Mrazek	0.920	4.	Tom McCollum	9	4.	Mathieu Chouinard	0.727		
5.	Mike Fountain	0.919	5.	Jared Coreau	7	5.	Jani Hurme	0.724		
	Eddie Pasquale	0.919		Mike Fountain	7	6.	Petr Mrazek	0.722		
7.	Jared Coreau	0.918		Petr Mrazek	7	7.	Joey MacDonald	0.712		
	Patrick Lalime	0.918	8.	Jani Hurme	6	8.	Stefan Liv	0.696		
	Joey MacDonald	0.918		Pokey Reddick	6	9.	Jimmy Howard	0.694		
10.	Simon Lajeunesse	0.916	10.	Daniel Larsson	4	10.	Daniel Larsson	0.676		
				Jordan Pearce	4					

GRIFFINS SINGLE-SEASON TOP TEN

		_										
Save Percentage					Shootout Wins				Shootout Percentage			
(Min. 15 GP)									(Min. 7 SOA)			
	 Joey MacDonald 	0.936	2003-04	1.	Joey MacDonald	6	2004-05	1.	Drew MacIntyre	0.875	2005-06	
	2. Martin Prusek	*0.930	2001-02		Jani Hurme	6	1999-00	2.	Tom McCollum	0.857	2011-12	
	3. Jared Coreau	0.927	2014-15	3.	Ian Gordon	5	1998-99	3.	Tyler Moss	0.800	1996-97	
	4. Joey MacDonald	0.926	2004-05		Ian Gordon	5	1997-98	4.	lan Gordon	0.795	1998-99	
	5. Petr Mrazek	0.924	2013-14		Pokey Reddick	5	1996-97	5.	Joey MacDonald	0.778	2004-05	
	Marc Lamothe	0.924	2003-04	6.	Petr Mrazek	4	2013-14	6.	Jared Coreau	0.750	2014-15	
	Mike Fountain	0.924	2000-01		Jordan Pearce	4	2010-11		Petr Mrazek	0.750	2013-14	
	8. Tom McCollum	0.923	2015-16		Jimmy Howard	4	2008-09		Jimmy Howard	0.750	2005-06	
	Marc Lamothe	0.923	2002-03		Jimmy Howard	4	2007-08	9.	Mathieu Chouinard	0.727	2000-01	
	10. Jared Coreau	0.922	2015-16		Jimmy Howard	4	2006-07	10.	Jani Hurme	0.724	1999-00	
	Tom McCollum	0.922	2013-14		Jimmy Howard	4	2005-06					
					Mike Fountain	Δ	1999-00					

GRIFFINS YEAR-BY-YEAR LEADERS

	Save Percentag (Min. 15 GP)	je	Shootout Wins	5	Shootout Percentage (Min. 7 SOA)		
2017-18	Jared Coreau	0.913	Tom McCollum	3	Jared Coreau	0.696	
2016-17	Eddie Pasquale	0.919	Jared Coreau	2	Jared Coreau	0.467	
2015-16	Tom McCollum	0.923	Jared Coreau	1	n/a		
2014-15	Jared Coreau	0.927	Jared Coreau	2	Jared Coreau	0.750	
2013-14	Petr Mrazek	0.924	Petr Mrazek	4	Petr Mrazek	0.750	
2012-13	Petr Mrazek	0.916	Petr Mrazek	3	Tom McCollum	0.722	
2011-12	Joey MacDonald	0.913	Joey MacDonald	2	Tom McCollum	0.857	
2010-11	Jordan Pearce	0.908	Jordan Pearce	4	Jordan Pearce	0.660	
2009-10	Daniel Larsson	0.903	Larsson/McCollum	2	Daniel Larsson	0.684	
2008-09	Jimmy Howard	0.916	Jimmy Howard	4	Jimmy Howard	0.714	
2007-08	Jimmy Howard	0.907	Jimmy Howard	4	Jimmy Howard	0.613	
2006-07	Jimmy Howard	0.911	Jimmy Howard	4	Stefan Liv	0.696	
2005-06	Jimmy Howard	0.910	Jimmy Howard	4	Drew MacIntyre	0.875	
2004-05	Joey MacDonald	0.926	Joey MacDonald	6	Joey MacDonald	0.778	
2003-04	Joey MacDonald	0.936	n/a		n/a		
2002-03	Marc Lamothe	0.923	n/a		n/a		
2001-02	Martin Prusek	*0.930	n/a		n/a		
2000-01	Mike Fountain	0.924	Mike Fountain	3	Mathieu Chouinard	0.727	
1999-00	Jani Hurme	0.921	Jani Hurme	6	Jani Hurme	0.724	
1998-99	Neil Little	0.894	lan Gordon	5	Ian Gordon	0.795	
1997-98	Patrick Lalime	0.918	lan Gordon	5	Ian Gordon	0.714	
1996-97	Pokey Reddick	0.915	Pokey Reddick	5	Tyler Moss	0.800	

GRIFFINS TEAM RECORDS - PLAYOFFS

ATTENDANCE

Largest Home Attendance, Season Smallest Home Attendance, Season Largest Home Attendance Average Smallest Home Attendance Average Largest Home Attendance, Game

Smallest Home Attendance, Game

WINS/LOSSES

Most Wins, Season Most Overtime Wins, Season Fewest Wins, Season Most Home Wins, Season Most Home Overtime Wins, Season Fewest Home Wins, Season Most Road Wins, Season Most Road Overtime Wins, Season Fewest Road Wins, Season Most Losses, Season Most Overtime Losses, Season Fewest Losses, Season Most Home Losses, Season Most Home Overtime Losses, Season Fewest Home Losses, Season Most Road Losses, Season Most Road Overtime Losses, Season Fewest Road Losses, Season Highest Winning Percentage, Season Highest Home Winning Percentage, Season Highest Road Winning Percentage, Season Lowest Winning Percentage, Season Lowest Home Winning Percentage, Season Lowest Road Winning Percentage, Season

STREAKS

Longest Winning Streak

Longest Winning Streak, Season

Longest Home Winning Streak, Season Longest Road Winning Streak, Season Longest Road Winning Streak, Season Longest Losing Streak
Longest Losing Streak, Season Longest Home Losing Streak
Longest Home Losing Streak, Season Longest Road Losing Streak, Season

GOALS

Most Goals, Season Fewest Goals, Season Most Goals Against, Season Fewest Goals Against, Season Most Goals, Game Most Goals, Home Game Most Goals, Road Game Most Goals, Loss

Fewest Goals, Game

Fewest Goals, Home Game

83,017, 2017 (10 games) 8,751, 1998 (1 game) 10,486, 1997 3,168, 2007 10,834, 6/13/17 vs. SYR (G6-CCF); 6/3/17 vs. SYR (G2-CCF); 6/15/13 vs. SYR (G5-CCF); 6/14/13 vs. SYR (G4-CCF); 4/26/97 vs. ORL (G4-ECQ) 2,019, 5/6/09 vs. MB (G4-NDF) 15, 2017, 2013 3, 2017, 2006, 2003 0, 2004, 1998 10, 2017 2, 2017, 2007, 2003 0, 2004, 1998, 1997 8, 2013

2, 2017, 2007, 2003 0, 2004, 1998, 1997 8, 2013 2, 2016, 2001, 2000 3, 2018, 2002, 1998, 1997 6, 2013 2, 2001 0, 2017 5, 2015 1, 2016, 2000 1, 2018, 2002, 1997 0.789, 2017 (15-4) 1.000, 2017 (10-0) 0.750, 2000 (6-2) 0.000, 2004 (0-4), 1998 (0-3) 0.000, 2004 (0-2), 1998 (0-1), 1997 (0-2) 0.000, 2004 (0-2), 1998 (0-2)

5, 5/24/17 to 6/3/17; 4/29/15 to 5/8/15; 4/21/03 to 5/2/03 5, 5/24/17 to 6/3/17; 4/29/15 to 5/8/15; 4/21/03 to 5/2/03 10, 4/21/17 to 6/13/17 10, 4/21/17 to 6/13/17 7, 6/1/13 to 4/26/14 5, 6/1/13 to 6/18/13; 4/30/00 to 5/20/00 7, 4/23/97 to 4/26/00 4, 3 times – MR: 5/4/09 to 5/6/09 4, 4/23/97 to 4/26/00 2, 11 times – MR: 6/14/13 to 6/15/13 6, 5/8/14 to 5/13/15

3, 4/25/15 to 5/13/15; 5/8/14 to 5/18/14

80, 2013 (24 games)
6, 2004 (4 games)
61, 2013 (24 games)
12, 2002 (5 games)
10, 5/19/00 at CIN (10-1, G3-ECF)
8, 5/10/01 vs. ORL (8-3, G5-ECF)
10, 5/19/00 at CIN (10-1, G3-ECF)
4, 4/25/15 at TOR (4-7, G1-WCQ);
4/20/09 vs. HAM (4-5, G3-NDS);
5/24/06 at MIL (4-5, G4-WCF)
0, 6/2/15 at UTI (0-2, G6-WCF);
5/10/14 at TEX (0-4, G2-WCS); 4/26/13 at HOU (0-3, G1-WCQ); 4/19/07 at MB (0-1, G1-NDS); 5/18/06 vs. MIL (0-4, G1-WCF);
4/18/04 vs. CHI (0-1, G2-WDS); 5/12/01 at ORL (0-2, G6-ECF); 5/28/00 at CHI (0-4, G2-TCF);
5/4/100 vs. CLE (0-2, G5-ECS)
0, 5/18/06 vs. MIL (0-4, G1-WCF); 4/18/04 vs. CHI (0-1, G2-WDS); 5/4/00 vs. CLE (0-2, G5-ECS)



Fewest Goals, Road Game

Fewest Goals, Win

Most Goals Against, Game Most Goals Against, Home Game

Most Goals Against, Road Game Most Goals Against, Win

Fewest Goals Against, Game

Fewest Goals Against, Home Game

Fewest Goals Against, Road Game

Fewest Goals Against, Loss

Most Goals, Period Most Goals, Home Period Most Goals, Road Period Most Goals Against, Period

Most Goals Against, Home Period Most Goals Against, Road Period

Most Consecutive Goals, Game Most Consecutive Goals, Home Game Most Consecutive Goals, Road Game Most Consecutive Goals Against, Game Most Consecutive Goals Against, Home Game Most Consecutive Goals Against, Road Game

POWER PLAY/SHORTHANDED GOALS

Most Power Play Goals For, Season Most Power Play Goals For, Game

Most Power Play Goals Against, Season Most Power Play Goals Against, Game Most Power Play Opportunities, Season Most Power Play Opportunities, Game Most Power Play Opportunities Against, Season Most Power Play Opportunities Against, Game Most Shorthanded Goals For, Season Most Shorthanded Goals For, Game Most Shorthanded Goals Against, Season Most Shorthanded Goals Against, Game

Largest Margin of Victory, Game Largest Margin of Victory, Home Game Largest Margin of Victory, Road Game Largest Margin of Defeat, Game

Largest Margin of Defeat, Home Game

Largest Margin of Defeat, Road Game

0, 6/2/15 at UTI (0-2, G6-WCF); 5/10/14 at TEX (0-4, G2-WCS), 4/26/13 at HOU (0-3, G1-WCQ); 4/19/07 at MB (0-1, G1-NDS); 5/12/01 at ORL (0-2, G6-ECF); 5/28/00 at CHI (0-4, G2-TCF) 2, 4/23/16 at MIL (2-1, G2-CDS); 5/14/15 at RFD (2-1, G4-WCS); 4/25/14 at ABB (2-1, G1-WCQ); 5/24/13 vs. OKC (2-1, G1-WCF); 4/23/07 vs. MB (2-1 OT, G3-NDS); 4/28/06 at TOR (2-1 2OT, G5-NDS); 5/21/03 vs. HOU (2-1 OT, G6-WCF); 5/2/03 at CHI (2-0, G4-WCS); 5/1/03 at CHI (2-1, G3-WCS); 4/18/03 vs. WIL (2-1, G2-WCQ); 4/23/01 at CLE (2-1, G3-ECS); 4/27/00 vs. CLE (2-0, G2-ECS) 8, 4/23/04 at CHI (2-8, G4-WDS) 6, 4/25/18 vs. MB (3-6, G3-CDS); 4/22/06 vs. TOR (3-6, G2-NDS) 8, 4/23/04 at CHI (2-8, G4-WDS) 5, 6/3/17 vs. SYR (6-5, G2-CCF); 4/21/06 vs. TOR (6-5, G1-NDS) 0, 4/26/18 vs. MB (3-0, G4-CDS); 6/2/13 at OKC (3-0, G5-WCF); 6/1/13 at OKC (4-0, G4-WCF); 5/10/13 at TOR (7-0, G1-WCS); 5/4/13 vs. HOU (7-0, G5-WCQ); 5/2/03 at CHI (2-0, G4-WCS); 4/19/02 at CHI (3-0, G4-WCQ); 4/25/01 at CLE (3-0, G4-ECS); 4/27/00 vs. CLE (2-0, G2-ECS) (3-6, G4-CDS); 5/4/13 vs. HOU (7-0, G5-WCQ); 4/27/00 vs. CLE (2-0, G2-ECS) 0, 6/2/13 at OKC (3-0, G5-WCF); 6/1/13 at OKC (4-0, G4-WCF); 5/10/13 at TOR (7-0, G1-WCS); 5/2/03 at CHI (2-0, G4-WCS); 4/19/02 at CHI (3-0, G4-WCQ); 4/25/01 at CLE (3-0, G4-ECS) 1, 4/19/07 at MB (0-1, G1-NDS); 4/18/04 vs. CHI (0-1, G2-WDS) 8, 5/19/00 at CIN, 3rd period (G3-ECF) 6, 5/10/01 vs. ORL, 2nd period (G5-ECF) 8, 5/19/00 at CIN, 3rd period (G3-ECF) 5, 6/10/17 at SYR, 1st period (G5-CCF); 4/19/03 at WIL, 3rd period (G3-WCQ) 4, 5/18/06 vs. MIL, 3rd period (G1-WCF) 5, 6/10/17 at SYR, 1st period (G5-CCF); 4/19/03 at WIL, 3rd period (G3-WCQ) 9, 5/19/00 at CIN (10-1, G3-ECF) 7, 5/4/13 vs. HOU (G5-WCQ) 9, 5/19/00 at CIN (10-1, G3-ECF) 8, 4/23/04 at CHI (2-8, G4-WDS)

5, 4/15/02 vs. CHI (1-5, G2-WCQ) 8, 4/23/04 at CHI (2-8, G4-WDS)

3, 6/3/17 vs. SYR (G2-CCF); 5/6/06 vs. MB (G2-NDF); 4/13/02 vs. CHI (G1-WCQ); 5/19/00 at CIN (G3-ECF) 19, 2006 4, 5/11/06 at MB (G4-NDF) 104, 2006 11, 5/6/06 vs. MB (G2-NDF)

118, 2006 12, 4/18/98 at CIN (G2-ECQ) 3, 2013

2, 4/21/01 vs. CLE (G2-ECS) 4, 2006, 2001, 2000

2, 4/25/07 vs. MB (G4-NDS); 5/20/06 vs. MIL (G2-WCF); 5/26/00 at CHI (G1-TCF)

9, 5/19/00 at CIN (10-1, G3-ECF) 7, 5/4/13 vs. HOU (7-0, G5-WCQ) 9, 5/19/00 at CIN (10-1, G3-ECF) 6, 5/18/14 at TEX (1-7, G6-WCS); 4/23/04 at CHI (2-8, G4-WDS) 4, 4/30/18 vs. MB (1-5, G5-CDS); 5/18/06 vs. MIL (0-4, G1-WCF); 4/15/02 vs. CHI (1-5, G2-WCQ) 6, 5/18/14 at TEX (1-7, G6-WCS); 4/23/04 at CHI (2-8, G4-WDS)

SHOTS

Most Shots, Game Most Shots, Home Game Most Shots, Road Game Fewest Shots, Game Fewest Shots, Home Game Fewest Shots, Road Game Most Shots Against, Game

Most Shots Against, Home Game Most Shots Against, Road Game Fewest Shots Against, Game Fewest Shots Against, Home Game Fewest Shots Against, Road Game Most Shots, Period

Most Shots, Home Period

Most Shots, Road Period Fewest Shots, Period

Fewest Shots, Home Period Fewest Shots, Road Period Most Shots Against, Period Most Shots Against, Home Period Most Shots Against, Road Period Fewest Shots Against, Period

Fewest Shots Against, Home Period

Fewest Shots Against, Road Period

63, 4/21/06 vs. TOR (G1-NDS) 63, 4/21/06 vs. TOR (G1-NDS) 46, 4/26/14 at ABB (G2-WCQ) 12, 5/16/03 at HOU (G3-WCF) 21, 5/21/03 vs. HOU (G6-WCF) 12, 5/16/03 at HOU (G3-WCF) 58, 5/3/01 vs. ORL (G1-ECF); 4/21/97 at ORL (G2-ECQ) 58, 5/3/01 vs. ORL (G1-ECF) 58, 4/21/97 at ORL (G2-ECQ) 15, 4/24/09 vs. HAM (G5-NDS) 15, 4/24/09 vs. HAM (G5-NDS) 16, 4/28/97 at ORL (G5-ECQ) 22, 5/8/16 vs. LE, 1st period (G3-CDF); 5/28/15 vs. UTI, 3rd period (G3-WCF) 22, 5/8/16 vs. LE, 1st period (G3-CDF); 5/28/15 vs. UTI, 3rd period (G3-WCF) 21, 4/26/14 at ABB, 1st period (G2-WCQ) 1, 5/16/03 at HOU, 2nd period (G3-WCF); 5/10/01 vs. ORL, 3rd period (G5-ECF) 1, 5/10/01 vs. ORL, 3rd period (G5-ECF) 1, 5/16/03 at HOU, 2nd period (G3-WCF) 20, 5/21/17 at SJ, 1st period (G2-WCF) 20, 5/21/17 at SJ, 13s period (2-G3-TCF) 18, 5/30/00 vs. CHI, 2nd period (G3-TCF) 20, 5/21/17 at SJ, 1st period (G2-WCF) 1, 4/22/18 at MB, 3rd period (G2-CDS), 5/16/06 vs. MB, 3rd period (G7-NDF); 5/15/06 vs. MB, 3rd period (G6-NDF); 4/16/03 vs. WIL, 2nd period (G1-WCQ) 1, 5/16/06 vs. MB, 3rd period (G7-NDF); 5/15/06 vs. MB, 3rd period (G6-NDF); 4/16/03 vs. WIL, 2nd period (G1-WCQ) 1, 4/22/18 at MB, 3rd period (G2-CDS)

GRIFFINS INDIVIDUAL RECORDS - PLAYOFFS

Most Games Played, Season Most Games Played, Career Most Goals, Period

Most Goals, Game

Most Goals, Season Most Goals, Career Most Assists, Period

Most Assists, Game Most Assists, Season Most Assists, Career Most Points, Period

Most Points, Game

Most Points, Season Most Points, Career Highest Plus/Minus Rating, Season Highest Plus/Minus Rating, Career Most Penalty Minutes, Season Most Penalty Minutes, Career Most Power Play Goals, Season Most Power Play Goals, Career Most Shorthanded Goals, Season

Most Shorthanded Goals, Career

Most Game Winning Goals, Season Most Game Winning Goals, Career Most First Goals, Season

Most First Goals, Career

Most Overtime Goals, Season Most Overtime Goals, Career Most Goaltender Games Played, Season Most Goaltender Games Played, Career Most Wins, Season Most Wins, Career Most Minutes Played, Season Most Minutes Played, Career Lowest GAA, Season Lowest GAA, Career Highest Save Percentage, Season Highest Save Percentage, Career Most Saves, Game Most Saves, Home Game Most Saves, Road Game Fewest Saves, Game Fewest Saves, Home Game Fewest Saves, Road Game Most Opponent Saves, Game

Most Opponent Saves, Home Game

Most Opponent Saves, Road Game

Fewest Opponent Saves, Game

24, 13 players, 2013 78, Nathan Paetsch 4, Yves Sarault, 5/19/00 at CIN, 3rd period (G3-ECF) 4, Derek King, 4/21/01 vs. CLE (G2-ECS); Yves Sarault, 5/19/00 at CIN (G3-ECF) 16, Tomas Tatar, 2013 23, Tyler Bertuzzi 25, Tyler Beruzzi 3, Riley Sheahan, 6/9/13 at SYR, 2nd period (G2-CCF); Jiri Hudler, 5/16/06 vs. MB, 3rd period (G7-NDF); Kip Miller, 5/10/01 vs. ORL, 2nd period (G5-ECF); Slava Butsayev, 5/19/00 at CIN, 3rd period (G3-ECF) 5, Jiri Hudler, 5/16/06 vs. MB (G7-NDF) 17, Eric Tangradi, 2017 27, Nathan Paetsch 4, Slava Butsayev and Yves Sarault, 5/19/00 at CIN, 3rd period (G3-ECF) 5, Jiri Hudler, 5/16/06 vs. MB (G7-NDF); Derek King, 4/21/01 vs. CLE (G2-ECS); Slava Butsayev and Yves Sarault, 5/19/00 at CIN (G3-ECF) 22, Tomas Nosek, 2017; Jiri Hudler, 2006 41, Derek King +12, Jan Mursak, 2013 +17, Jan Mursak 50, Tyler Bertuzzi, 2017; Darryl Bootland, 2006 130, Darryl Bootland 7, Tomas Tatar, 2013 9. Teemu Pulkkinen

1, Brian Lashoff, 2016; Tomas Nosek, 2015; Cory Emmerton, 2014; Mitch Callahan, Landon Ferraro and Luke Glendening, 2013; Jakub Kindl, 2009; Matt Ellis, 2007; Hugo Boisvert and Stacy Roest, 2003; Sean Gagnon and Derek King, 2001; Yves Sarault, 2000

1, Hugo Boisvert, Mitch Callahan, Matt Ellis, Cory Emmerton, Landon Ferraro, Sean Gagnon, Luke Glendening, Jakub Kindl, Derek King, Brian Lashoff, Tomas Nosek, Stacy Roest and Yves Sarault

5, Stacy Roest 2003 8, Tyler Bertuzzi

o, Tyler Bei Luzzi 3, Tomas Tatar, 2013; Kip Miller, 2001; Petr Schastlivy, 2000 4, Mitch Callahan, Tomas Jurco

2, Stacy Roest, 2003 2, Matt Ellis, Stacy Roest

24, Petr Mrazek, 2013 34, Petr Mrazek

15, Jared Coreau, 2017; Petr Mrazek, 2013

20, Petr Mrazek

1431:18, Petr Mrazek, 2013 2030:50, Petr Mrazek

1.62, Drew MacIntyre, 2006

1.62. Drew MacIntyre

0.949, Jared Coreau, 2016 0.940, Drew MacIntyre 55, Petr Mrazek, 4/25/14 at ABB (G1-WCQ)

54, Mike Fountain, 5/3/01 vs. ORL (G1-ECF)

55, Petr Mrazek, 4/25/14 at ABB (G1-WCQ)

13, Pokey Reddick, 4/28/97 at ORL (G5-ECQ) 14, Jimmy Howard, 4/24/09 vs. HAM (G5-NDS)

13, Pokey Reddick, 4/28/97 at ORL (G5-ECQ)

57, Jean-Sebastien Aubin, 4/21/06 vs. TOR

(G1-NDS)

57, Jean-Sebastien Aubin, 4/21/06 vs. TOR (G1-NDS)

43, Jean-Sebastien Aubin, 4/28/06 at TOR

(G5-NDS)

11, Johan Holmgvist, 5/16/03 at HOU (G3-WCF)



Fewest Opponent Saves, Home Game

Fewest Opponent Saves, Road Game Most Saves, Period

Most Saves, Home Period

Most Saves, Road Period

Fewest Saves, Period

Fewest Saves, Home Period

Fewest Saves, Road Period

Most Opponent Saves, Period

Most Opponent Saves, Home Period

Most Opponent Saves, Road Period

Fewest Opponent Saves, Period
Fewest Opponent Saves, Home Period
Fewest Opponent Saves, Road Period

16, Derek Gustafson and Zac Bierk, 4/21/01 vs. CLE (G2-ECS)
11, Johan Holmqvist, 5/16/03 at HOU (G3-WCF)
18, Jared Coreau, 5/21/17 at SJ, 1st period (G2-WCF); Jimmy Howard, 4/24/06 at TOR, 3rd period (G3-NDS); Mike Fountain, 4/25/01 at CLE, 3rd period (G4-ECS); Pokey Reddick, 4/21/97 at ORL, 1st period (G2-ECQ)
16, Jared Coreau, 6/3/17 vs. SYR, 1st OT period

(G2-CCF); Jared Coreau, 5/27/17 vs. SJ, 3rd period (G5-WCF); Jani Hurme, 5/30/00 vs. CHI, 2nd period (G3-TCF) 18, Jared Coreau, 5/21/17 at SJ, 1st period (G2-WCF); Jimmy Howard, 4/24/06 at TOR, 3rd period (G3-NDS); Mike Fountain, 4/25/01 at CLE, 3rd period (G4-ECS); Pokey Reddick, 4/21/97 at ORL, 1st period (G2-ECQ) 1, Tom McCollum, 4/22/18 at MB, 3rd period (G2-CDS), Drew MacIntyre, 5/16/06 vs. MB, 3rd period (G7-NDF); Jimmy Howard, 5/15/06 vs. MB, 3rd period (G6-NDF); Marc Lamothe, 4/16/03 vs. WIL, 2nd period (G1-WCQ); Jani Hurme, 6/1/00 vs. CHI, 3rd period (G4-TCF); Jani Hurme, 5/12/00 vs. CIN, 2nd period (G1-ECF)

CIN, 2nd period (G1-ECF)

1, Drew MacIntyre, 5/16/06 vs. MB,
3rd period (G7-NDF); Jimmy Howard,
5/15/06 vs. MB, 3rd period (G6-NDF);
Marc Lamothe, 4/16/03 vs. WIL, 2nd period
(G1-WCQ); Jani Hurme, 6/1/00 vs. CHI,
3rd period (G4-TCF); Jani Hurme,
5/12/00 vs. CIN, 2nd period (G1-ECF)
1, Tom McCollum, 4/22/18 at MB, 3rd period
(G2-CDS)

22, Joonas Korpisalo, 5/8/16 vs. LE, 1st period (G3-CDF)

22, Joonas Korpisalo, 5/8/16 vs. LE, 1st period (G3-CDF)

19, Eric Comrie, 4/21/18 at MB, 1st period (G1-CDS); Ville Husso, 5/3/17 at CHI, 2nd period (G1-CDF); Jean-Sebastien Aubin, 4/28/06 at TOR, 1st overtime (G5-NDS)

0, Marc Denis, 4/26/09 at HAM, 3rd period (G6-NDS)

1, Scott Fankhouser, 5/10/01 vs. ORL, 3rd period (G5-ECF)

0, Marc Denis, 4/26/09 at HAM, 3rd period (G6-NDS)

PLAYOFF HISTORY

OVERALL PLAYOFF RESULTS

Opponent	Series Record	Overall Record	Home Record	Road Record
Abbotsford	1-0	3-1	1-1	2-0
Chicago (AHL & IHL)	2-3	12-12	6-6	6-6
Cincinnati (IHL)	1-1	4-4	2-2	2-2
Cleveland (AHL)*	0-1	2-4	1-2	1-2
Cleveland (IHL)	2-0	8-2	3-2	5-0
Hamilton	1-0	4-2	1-2	3-0
Houston	1-1	6-6	4-3	2-3
Manitoba (AHL)	1-3	9-14	5-7	4-7
Milwaukee	2-1	6-4	3-2	3-2
Oklahoma City	1-0	4-3	2-2	2-1
Orlando (IHL)	0-2	4-7	1-4	3-3
Rockford`	1-0	4-1	2-0	2-1
San Jose	1-0	4-1	3-0	1-1
Syracuse	2-0	8-4	4-2	4-2
Téxas	0-1	2-4	2-1	0-3
Toronto	3-0	11-5	6-2	5-3
Utica	0-1	2-4	1-2	1-2
Wilkes-Barre/Scranton	1-0	3-1	2-0	1-1
Totals	20-14	96-79	49-40	47-39

^{*}Includes Lake Erie Monsters

SERIES RECORDS

Leading 1-0 Leading 2-0 Leading 3-0 Leading 3-1 Leading 3-1 Leading 3-2 Trailing 0-1 Trailing 0-2 Trailing 1-2 Trailing 1-3 Trailing 2-3 Trailing 2-3 Trailing 2-3 Trailing 3-3	11-0 6-0 3-0 10-1 9-0 7-1 3-10 0-6 1-5 0-4 1-5 0-4 3-3 2-2
Best of Five Series	6-4
Leading 1-0	4-2
Leading 2-0	4-1
Leading 2-1	3-1
Trailing 0-1	2-2
Trailing 0-2	1-1
Trailing 1-2	1-2
Tied 1-1	1-2
Tied 2-2	2-3

GAME RECORDSOvertime

16-11
8-9
8-2
10-10
5-0
1-1
14-14
10-7
4-7

Opponent Facing Elimination	20-18
Home	9-13
Road	11-5



PLAYOFF HISTORY

COACHING HISTORY					
Coach	GP	W	L	PCT	Playoff Results
Todd Nelson (2016-18)	33	22	11	0.667	Lost to MB (2-3) in 2018 AHL Central Division Semifinals Defeated SYR (4-2) in 2017 AHL Calder Cup Finals Defeated SJ (4-1) in 2017 AHL Western Conference Finals
					Defeated CHI (4-1) in 2017 AHL Central Division Finals Defeated MIL (3-0) in 2017 AHL Central Division Semifinals
Jeff Blashill (2013-15)	50	29	21	0.580	Lost to LE (2-4) in 2016 AHL Central Division Finals Defeated MIL (3-0) in 2016 AHL Central Division Semifinals Lost to UTI (2-4) in 2015 AHL Western Conference Finals Defeated RFD (4-1) in 2015 AHL Western
					Conference Semifinals Defeated TOR (3-2) in 2015 AHL Western
					Conference Quarterfinals Lost to TEX (2-4) in 2014 AHL Western Conference Semifinals
					Defeated ABB (3-1) in 2014 AHL Western Conference Quarterfinals
					Defeated SYR (4-2) in 2013 AHL Calder Cup Finals Defeated OKC (4-3) in 2013 AHL Western
					Conference Finals Defeated TOR (4-2) in 2013 AHL Western
					Conference Semifinals Defeated HOU (3-2) in 2013 AHL Western Conference Quarterfinals
Curt Fraser (2009)	10	4	6	0.400	Lost to MTB (0-4) in 2009 AHL North Division Finals Defeated HAM (4-2) in 2009 AHL North Division
Greg Ireland (2005-07)	23	11	12	0.478	Semifinals Lost to MTB (3-4) in 2007 AHL North Division Semifinals Lost to MIL (0-4) in 2006 AHL Western Conference Finals Defeated MTB (4-3) in 2006 AHL North Division Finals Defeated TOR (4-1) in 2006 AHL North Division
Danton Cole (2003-04)	19	10	9	0.526	Semifinals Lost to CHI (0-4) in 2004 AHL West Division Semifinals Lost to HOU (3-4) in 2003 AHL Western Conference Finals Defeated CHI (4-0) in 2003 AHL Western
					Conference Semifinals Defeated WIL (3-1) in 2003 AHL Western Conference Quarterfinals
Bruce Cassidy (2001-02)	15	8	7	0.533	Lost to CHI (2-3) in 2002 AHL Western Conference Quarterfinals
					Lost to ORL (2-4) in 2001 IHL Eastern Conference Finals
Guy Charron (2000)	17	10	7	0.588	Defeated CLE (4-0) in 2001 IHL Eastern Conference Semifinals Lost to CHI (2-4) in 2000 IHL Turner Cup Finals
,(••		•	3.200	Defeated CIN (4-1) in 2000 IHL Eastern Conference Finals
Bob McNamara (1998)	3	0	3	0.000	Defeated CLE (4-2) in 2000 IHL Eastern Conference Semifinals Lost to CIN (0-3) in 1998 IHL Eastern Conference
	_	-	_		Quarterfinals
Dave Allison (1997)	5	2	3	0.400	Lost to ORL (2-3) in 1997 IHL Eastern Conference Quarterfinals



PLAYOFF HISTORY

OVERTIME RE	SULTS					
Date	Opponent	Game-Round	Result	Time	GWG	GR/OPP Goalies
Apr. 21, 1997	@ Orl	G2-ECQ	5-4 W (2OT)	39:25	Danton Cole	Reddick/LaGrand
Apr. 22, 1998	CIN	G3-ECQ	3-4 L	17:15	Don Biggs	Lalime/Sarjeant
Apr. 26, 2000	CLE	G1-ECS	1-2 L	2:01	Sean Berens	Hurme/Gordon
Apr. 30, 2000	@ Cle	G3-ECS	4-3 W	13:02	Chris Szysky	Hurme/Lamothe
May 26, 2000	@ Chi	G1-TCF	3-4 L	17:34	Steve Maltais	Hurme/Young
May 3, 2001	ORL	G1-ECF	3-4 L (3OT)	51:12	Hugo Boisvert	Fountain/Maracle
May 9, 2001	ORL	G4-ECF	3-4 L	7:06	Brian Pothier	Fountain/Maracle
Apr. 28, 2003	CHI	G1-WCS	4-3 W	16:59	Stacy Roest	Lamothe/Maracle
May 12, 2003	HOU	G1-WCF	2-3 L	5:29	Tony Tuzzolino	Lamothe/Holmqvist
May 19, 2003	@ Hou	G5-WCF	5-4 W (2OT)	26:35	Stacy Roest	Lamothe/Holmqvist
May 21, 2003	HOU	G6-WCF	2-1 W	5:12	Mark Mowers	Lamothe/Holmqvist
Apr. 16, 2004	CHI	G1-WDS	3-4 L	0:58		Lamothe/Lehtonen
Apr. 21, 2006	TOR	G1-NDS	6-5 W (3OT)	42:21	Jiri Hudler	Howard/Aubin
Apr. 28, 2006	@ Tor	G5-NDS	2-1 W (2OT)	20:11	Matt Ellis	MacIntyre/Aubin
May 9, 2006	@ Mtb	G3-NDF	5-4 W	6:38	Eric Manlow	Howard/Flaherty
Apr. 23, 2007	MTB	G3-NDS	2-1 W	12:39	Matt Ellis	Howard/MacIntyre
Apr. 27, 2007	MTB	G5-NDS	4-3 W	4:20	Tony Voce	Howard/MacIntyre
Apr. 22, 2009	HAM.	G4-NDS	3-4 L	2:42	Ryan White	Howard/Denis
Apr. 25, 2014	@ Abb	G1-WCQ	2-1 W (2OT)	39:26	Ryan Sproul	Mrazek/Ortio
May 16, 2014	TEX	G5-WCS	2-3 L	3:18	Chris Mueller	Mrazek/Nilstorp
May 14, 2015	@ Rfd	G4-WCS	2-1 W	0:13	Tyler Bertuzzi	McCollum/Leighton
May 29, 2015		G4-WCF	3-2 W	5:05		McCollum/Markstrom
May 5, 2016	@_Le	G1-CDF	2-3 L	12:23		McCollum/Korpisalo
May 16, 2016		G6-CDF	3-4 L	12:32	Zach Werenski	Coreau/Forsberg
April 21, 2017		G1-CDS	4-3 W	9:32	Tomas Nosek	Coreau/Mazanec
April 26, 2017	@ Mil	G3-CDS	3-2 W	10:03	Kyle Criscuolo	Coreau/Mazanec
June 3, 2017	SYR	G2-CCF	6-5 W (2OT)	27:02	Ben Street	Coreau/McKenna

GRIFFINS ALL-TIME LEADERS - PLAYOFFS

GRIFFINS ALL-TIME TOP TEN

	Games Played			Goals			Assists	
1.	Nathan Paetsch	78	1.	Tyler Bertuzzi	23	1.	Nathan Paetsch	27
2.	Brian Lashoff	73	2.	Teemu Pulkkinen	22	2.	Derek King	25
3.	Mitch Callahan	60	3.	Derek King	16	3.	Eric Tangradi	22
4.	Jeff Hoggan	59		Tomas Tatar	16	4.	Mitch Callahan	21
	Travis Richards	59	5.	Kevin Miller	14		Jiri Hudler	21
6.	Brennan Evans	50	6.	Mitch Callahan	13		Travis Richards	21
7.	Derek King	46		Tomas Jurco	13	7.	Slava Butsayev	17
8.	Tyler Bertuzzi	42		Tomas Nosek	13		Tomas Nosek	17
9.	Darryl Bootland	41		Michel Picard	13		Riley Sheahan	17
	Michel Picard	41	10.	Petr Schastlivy	12		Ben Street	17
				Ben Street	12			

GRIFFINS SINGLE-SEASON TOP TEN

Games Played					Goals				Assists			
1.	13 players tied	*24	2012-13	1.	Tomas Tatar	*16	2012-13	1.	Eric Tangradi	17	2016-17	
				2.	Teemu Pulkkinen	*14	2014-15	2.	Jiri Hudler	16	2005-06	
				3.	Jan Mursak	11	2012-13	3.	Ben Street	13	2016-17	
					Kevin Miller	11	1999-00		Riley Sheahan	13	2012-13	
				5.	Tomas Nosek	10	2016-17	5.	Tomas Nosek	12	2016-17	
					Stacy Roest	10	2002-03		Chad Billins	12	2012-13	
				7.	Tyler Bertuzzi	9	2016-17		Slava Butsayev	12	1999-00	
				8.	Matthew Ford	8	2016-17	8.	Andy Miele	11	2014-15	
					Ben Street	8	2016-17		Landon Ferraro	11	2012-13	
					Tomas Jurco	8	2012-13		Nathan Paetsch	11	2012-13	
					Michel Picard	8	1999-00					
					Petr Schastlivy	8	1999-00					

GRIFFINS YEAR-BY-YEAR LEADERS

	Games Play	ed	Goals		Assists	
2017-18	15 players tied	5	Ben Street	4	Ben Street	4
2016-17	16 players tied	19	Tomas Nosek	10	Eric Tangradi	17
2015-16	15 players tied	9	Tyler Bertuzzi	7	Mantha/Sproul	7
2014-15	13 players tied	16	Teemu Pulkkinen	*14	Andy Miele	11
2013-14	11 players tied	10	Jurco/Pulkkinen	5	Cory Emmerton	7
2012-13	13 players tied	*24	Tomas Tatar	*16	Riley Sheahan	13
2011-12	n/a		n/a		n/a	
2010-11	n/a		n/a		n/a	
2009-10	n/a		n/a		n/a	
2008-09	15 players tied	10	Justin Abdelkader	6	Ville Leino	10
2007-08	n/a		n/a		n/a	
2006-07	15 players tied	7	Matt Ellis	4	Kip Miller	5
2005-06	15 players tied	16	Valtteri Filppula	7	Jiri Hudler	16
2004-05	n/a		n/a		n/a	
2003-04	17 players tied	4	Kevin Miller		Jiri Hudler	5
2002-03	15 players tied	15	Stacy Roest	10	Derek King	10
2001-02	14 players tied	5	Langfeld/Skarperud	2	Hugo Boisvert	3
2000-01	15 players tied	10	David Oliver	6	Kip Miller	8
1999-00	Nine players tied	17	Kevin Miller	11	Slava Butsayev	12
1998-99	n/a		n/a		n/a	
1997-98	15 players tied	3	Ed Patterson	2	Mark Greig	4
1996-97	14 players tied	5	Danton Cole	3	Jeff Nelson	4

GRIFFINS ALL-TIME LEADERS - PLAYOFFS

GRIFFINS ALL-TIME TOP TEN

	Points			Plus/Minus			Penalty Minutes		
1.	Derek King	41	1.	Jan Mursak	+17	1.	Darryl Bootland	130	
2.	Tyler Bertuzzi	39	2.	Ivan Ciernik	+14	2.	Brennan Evans	97	
3.	Mitch Callahan	34		Brennan Evans	+14	3.	Chris Szysky	72	
	Teemu Pulkkinen	34	4.	Tyler Bertuzzi	+12	4.	Tyler Bertuzzi	68	
5.	Tomas Nosek	30		Petr Schastlivy	+12	5.	Mitch Callahan	66	
	Nathan Paetsch	30		Eric Tangradi	+12	6.	Dave Van Drunen	58	
7.	Ben Street	29	7.	Dylan McIlrath	+11	7.	Jeff Hoggan	56	
8.	Jiri Hudler	28	8.	Nathan Paetsch	+10	8.	Chris Neil	46	
	Eric Tangradi	28	9.	Andreas Athanasiou	+9	9.	Aaron Downey	44	
10.	Jeff Hoggan	27		Dan Renouf	+9	10.	Matt Ruchty	43	

GRIFFINS SINGLE-SEASON TOP TEN

	Points				Plus/	Minus			Penalty Mi	nutes	;
1.	Tomas Nosek	22	2016-17	1.	Jan Mursak	+12	2012-13	1.	Tyler Bertuzzi	*50	2016-17
	Jiri Hudler	22	2005-06	2.	Mitch Callahan	+10	2016-17		Darryl Bootland	50	2005-06
3.	Ben Street	21	2016-17		Dylan McIlrath	+10	2016-17	3.	Darryl Bootland	46	2002-03
	Tomas Tatar	21	2012-13		Brennan Evans	+10	2012-13	4.	Chris Szysky	45	1999-00
5.	Tyler Bertuzzi	19	2016-17	5.	Philippe Plante	+9	1999-00	5.	Aaron Downey	44	2008-09
	Eric Tangradi	19	2016-17		Petr Schastlivy	+9	1999-00	6.	Terry Virtue	42	2005-06
7.	Teemu Pulkkinen	18	2014-15	7.	Joe Hicketts	+8	2016-17	7.	Brennan Evans	36	2012-13
	Kevin Miller	18	1999-00		Teemu Pulkkinen	+8	2013-14	8.	Darcy Simon	35	1996-97
	Michel Picard	18	1999-00		Luke Glendening	+8	2012-13	9.	Mitch Callahan	33	2012-13
10	. Jan Mursak	17	2012-13		John Gruden	+8	2000-01	10.	Darryl Bootland	32	2006-07
					Ivan Ciernik	+8	1999-00		Yves Sarault	32	1999-00
					Yves Sarault	+8	1999-00				

GRIFFINS YEAR-BY-YEAR LEADERS

	Points		Plus/Minus		Penalty Minute	es .
2017-18	Ben Street	8	Three players tied	+2	Dan Renouf	19
2016-17	Tomas Nosek	22	Callahan/McIlrath	+10	Tyler Bertuzzi	*50
2015-16	Anthony Mantha	11	Bertuzzi/Miele	+7	Andy Miele	12
2014-15	Teemu Pulkkinen	18	Xavier Ouellet	+6	Brennan Evans	*31
2013-14	Teemu Pulkkinen	11	Teemu Pulkkinen	+8	Brennan Evans	30
2012-13	Tomas Tatar	21	Jan Mursak	+12	Brennan Evans	36
2011-12	n/a		n/a		n/a	
2010-11	n/a		n/a		n/a	
2009-10	n/a		n/a		n/a	
2008-09	Ville Leino	13	Darren Haydar	+5	Aaron Downey	44
2007-08	n/a		n/a		n/a	
2006-07	Matt Ellis	7	Brad Norton	+5	Darryl Bootland	32
2005-06	Jiri Hudler	22	Derek Meech	+4	Darryl Bootland	50
2004-05	n/a		n/a		n/a	
2003-04	Jiri Hudler	6	Danny Groulx	+1	Three players tied	8
2002-03	Stacy Roest	16	King/Roest	+6	Darryl Bootland	46
2001-02	Hugo Boisvert	4	Hymovitz/Van Drun	ien +2	Jason Doig	18
2000-01	Kip Miller	13	John Gruden	+8	Sean Gagnon	30
1999-00	Kevin Miller/Picard	18	Plante/Schastlivy	+9	Chris Szysky	45
1998-99	n/a		n/a		n/a	
1997-98	Mark Greig	4	Shane Hnidy	+2	Shane Hnidy	23
1996-97	Four players tied	4	Darcy Simon	+4	Darcy Simon	35



GRIFFINS ALL-TIME LEADERS - PLAYOFFS

GRIFFINS ALL-TIME TOP TEN

Po	ower Play Goals	s	Shorthanded Goa	ls	Ga	me-Winning Goals	
1. Te	eemu Pulkkinen	9	 Hugo Boisvert 	1	1.	Tyler Bertuzzi	8
2. M	Natthew Ford	7	Mitch Callahan	1	2.	Stacy Roest	5
D	erek King	7	Matt Ellis	1	3.	Tomas Nosek	4
To	omas Tatar	7	Cory Emmerton	1	4.	Darryl Bootland	3
5. To	omas Jurco	6	Landon Ferraro	1		Mitch Callahan	3
Ke	evin Miller	6	Sean Gagnon	1		Matt Ellis	3
To	omas Nosek	6	Luke Glendening	1		Tomas Jurco	3
8. Jir	ri Hudler	4	Jakub Kindl	1		Todd White	3
Ec	d Patterson	4	Derek King	1	9.	17 players tied	2
10. Ro	ob Collins	3	Brian Lashoff	1			
M	Natt Lorito	3	Tomas Nosek	1			
Do	onald MacLean	3	Stacy Roest	1			
M	Nichel Picard	3	Yves Sarault	1			
Tr	ravis Richards	3					
St	tacy Roest	3					
Εν	vgeny Svechnikov	3					

GRIFFINS SINGLE-SEASON TOP TEN

	Power Play Goals				Shorthanded Goals				Game-Winning Goals			
1.	Tomas Tatar	*7	2012-13	1.	Brian Lashoff	1	2015-16	1.	Stacy Roest	*5	2002-03	
2.	Matthew Ford	*6	2016-17		Tomas Nosek	1	2014-15	2.	Tomas Nosek	*4	2016-17	
	Teemu Pulkkinen	*6	2014-15		Cory Emmerton	1	2013-14		Tyler Bertuzzi	*4	2014-15	
4.	Tomas Nosek	5	2016-17		Mitch Callahan	1	2012-13	4.	Tomas Jurco	3	2012-13	
	Kevin Miller	5	1999-00		Landon Ferraro	1	2012-13		Todd White	3	2000-01	
6.	Tomas Jurco	4	2012-13		Luke Glendening	1	2012-13	6.	16 players tied	2		
	Derek King	4	1999-00		Jakub Kindl	1	2008-09					
8.	Matt Lorito	3	2016-17		Matt Ellis	1	2006-07					
	Evgeny Svechnikov	3	2016-17		Hugo Boisvert	1	2002-03					
	Jiri Hudler	3	2005-06		Stacy Roest	1	2002-03					
	Donald MacLean	3	2005-06		Sean Gagnon	1	2000-01					
	Rob Collins	3	2002-03		Derek King	1	2000-01					
	Stacy Roest	3	2002-03		Yves Sarault	1	1999-00					
	Derek King	3	2000-01									

GRIFFINS YEAR-BY-YEAR LEADERS

	Danier Dlan Caal		Shorthanded Goa		Como Minnina (Casla
	Power Play Goals			115	Game-Winning	Goals
2017-18	Four players tied	1	n/a		Ford/Tangradi	1
2016-17	Matthew Ford	*6	n/a		Tomas Nosek	*4
2015-16	Anthony Mantha	2	Brian Lashoff	1	Tyler Bertuzzi	2
2014-15	Teemu Pulkkinen	*6	Tomas Nosek	1	Tyler Bertuzzi	*4
2013-14	Jurco/Pulkkinen	2	Cory Emmerton	1	Andrej Nestrasil	2
2012-13	Tomas Tatar	*7	Three players tied	1	Tomas Jurco	3
2011-12	n/a		n/a		n/a	
2010-11	n/a		n/a		n/a	
2009-10	n/a		n/a		n/a	
2008-09	Haydar/Leino	2	Jakub Kindl	1	Justin Abdelkader	2
2007-08	n/a		n/a		n/a	
2006-07	Matt Ellis	1	Matt Ellis	1	Matt Ellis	2
2005-06	Hudler/MacLean	3	n/a		Bootland/Hudler	2
2004-05	n/a		n/a		n/a	
2003-04	Three players tied	1	n/a		n/a	
2002-03	Collins/Roest	3	Boisvert/Roest	1	Stacy Roest	5
2001-02	Tim Skarperud	2	n/a		Boisvert/Kwiatkowsk	d 1
2000-01	Derek King	3	Gagnon/King	1	Todd White	3
1999-00	Kevin Miller	5	Yves Sarault	1	Three players tied	2
1998-99	n/a		n/a		n/a	
1997-98	Ed Patterson	2	n/a		n/a	
1996-97	Three players tied	1	n/a		Cole/T. Nelson	1
			201			* Led League

GRIFFINS ALL-TIME LEADERS - PLAYOFFS

GRIFFINS ALL-TIME TOP TEN

	First Goals			Overtime Goals			Unassisted Goals	
1.	Mitch Callahan	4	1.	Matt Ellis	2	1.	Tomas Jurco	2
	Tomas Jurco	4		Stacy Roest	2		Brian Lashoff	2
3.	Hugo Boisvert	3	3.	Andreas Athanasiou	1		Mark Mowers	2
	Matt Ellis	3		Tyler Bertuzzi	1		Philippe Plante	2
	Kip Miller	3		Danton Cole	1		Petr Schastlivy	2
	Teemu Pulkkinen	3		Kyle Criscuolo	1	6.	26 players tied	1
	Petr Schastlivy	3		Jiri Hudler	1			
	Tomas Tatar	3		Eric Manlow	1			
9.	Joakim Andersson	2		Mark Mowers	1			
	Danton Cole	2		Tomas Nosek	1			
	Matthew Ford	2		Ryan Sproul	1			
	Martin Frk	2		Ben Street	1			
	Derek King	2		Chris Szysky	1			
	Kent McDonell	2		Tony Voce	1			
	Mark Mowers	2						
	Stacy Roest	2						
	Ben Street	2						
	Eric Tangradi	2						

GRIFFINS SINGLE-SEASON TOP TEN

	First Goals				Overtime	Goals			Unassisted Go	als	
1.	Tomas Tatar	3	2012-13	1.	Stacy Roest	2	2002-03	1.	Tomas Jurco	2	2012-13
	Kip Miller	3	2000-01	2.	Kyle Criscuolo	*1	2016-17		Mark Mowers	2	2002-03
	Petr Schastlivy	3	1999-00		Tomas Nosek	*1	2016-17		Philippe Plante	2	1999-00
4.	Mitch Callahan	2	2016-17		Ben Street	*1	2016-17	4.	29 players tied	1	
	Martin Frk	2	2016-17		Andreas Athana	asiou*1	2014-15				
	Teemu Pulkkinen	2	2014-15		Tyler Bertuzzi	*1	2014-15				
	Tomas Jurco	2	2013-14		Ryan Sproul	1	2013-14				
	Joakim Andersson	2	2012-13		Matt Ellis	1	2006-07				
	Mitch Callahan	2	2012-13		Tony Voce	1	2006-07				
	Tomas Jurco	2	2012-13		Matt Ellis	1	2005-06				
	Matt Ellis	2	2005-06		Jiri Hudler	1	2005-06				
	Kent McDonell	2	2005-06		Eric Manlow	1	2005-06				
	Hugo Boisvert	2	2002-03		Mark Mowers	1	2002-03				
	Mark Mowers	2	2002-03		Chris Szysky	1	1999-00				
	Stacy Roest	2	2002-03		Danton Cole	1	1996-97				
	Danton Colo	2	1006 07								

GRIFFINS YEAR-BY-YEAR LEADERS

	First Goals		Overtime Goals		Unassisted Goals	
2017-18	Ford/Street	1	n/a		Lashoff/Street	1
2016-17	Callahan/Frk	2	Three players tied	*1	Criscuolo/Renouf	1
2015-16	Three players tied	1	n/a		Three players tied	1
2014-15	Teemu Pulkkinen	2	Athanasiou/Bertuzzi	*1	Four players tied	1
2013-14	Tomas Jurco	2	Ryan Sproul	1	Cory Emmerton	1
2012-13	Tomas Tatar	3	n/a		Tomas Jurco	2
2011-12	n/a		n/a		n/a	
2010-11	n/a		n/a		n/a	
2009-10	n/a		n/a		n/a	
2008-09	Five players tied	1	n/a		Justin Abdelkader	1
2007-08	n/a		n/a		n/a	
2006-07	Matt Ellis	1	Ellis/Voce	1	Matt Ellis	1
2005-06	Ellis/McDonell	2	Three players tied	1	Donald MacLean	1
2004-05	n/a		n/a		n/a	
2003-04	Jeff Nelson	1	n/a		n/a	
2002-03	Three players tied	2	Stacy Roest	2	Mark Mowers	2
2001-02	Hugo Boisvert	1	n/a		Langfeld/Murphy	1
2000-01	Kip Miller	3	n/a		n/a	
1999-00	Petr Schastlivy	3	Chris Szysky	1	n/a	
1998-99	n/a		n/a		n/a	
1997-98	Ed Patterson	1	n/a		n/a	
1996-97	Danton Cole	2	Danton Cole	1	n/a	
* 100 100000						

GRIFFINS ALL-TIME LEADERS - PLAYOFFS

GRIFFINS ALL-TIME TOP TEN

Shots		Shooting Percentage (Min. 1.25 Shots Per Game)
1. Derek King	148	1. Ed Patterson 0.280
2. Jeff Hoggan	124	2. David Oliver 0.273
3. Teemu Pulkkinen	123	3. Valtteri Filppula 0.269
4. Travis Richards	120	4. Tyler Bertuzzi 0.264
5. Mitch Callahan	112	5. Josh Langfeld 0.250
6. Nathan Paetsch	104	Dylan Larkin 0.250
7. Michel Picard	102	Kevin Miller 0.250
8. Eric Tangradi	99	Stacy Roest 0.250
9. Tomas Jurco	93	9. Todd White 0.222
10. Tomas Nosek	89	10. Tomas Tatar 0.205

GRIFFINS SINGLE-SEASON TOP TEN

	,	GKILLINS	SINGLE-SEA	SON IOI				
Shots				Shooting Percentage				
				(Min. 1.25 S	hots Per (Game)		
 Tomas Tatar 	*78	2012-13	1.	Tyler Bertuzzi	0.350	2015-16		
2. Derek King	75	1999-00	2.	Ed Patterson	0.333	1997-98		
3. Teemu Pulkkinen	69	2014-15	3.	Kevin Miller	0.300	2003-04		
Tomas Jurco	69	2012-13	4.	David Oliver	0.273	2000-01		
5. Ben Street	64	2016-17	5.	Hugo Boisvert	0.263	2002-03		
6. Jiri Hudler	60	2005-06	6.	Valtteri Filppula	0.259	2005-06		
Michel Picard	60	1999-00	7.	Stacy Roest	0.250	2002-03		
8. Petr Schastlivy	58	1999-00		Josh Langfeld	0.250	2001-02		
9. Eric Tangradi	57	2016-17		Travis Richards	0.250	1997-98		
Jan Mursak	57	2012-13		Danton Cole	0.250	1996-97		
Tomas Kopecky	57	2005-06						

GRIFFINS YEAR-BY-YEAR LEADERS

	Shots		Shooting Percenta	•
			(Min. 1.25 Shots Per G	iame)
2017-18	Matt Puempel	25	Ben Street	0.190
2016-17	Ben Street	64	Tyler Bertuzzi	0.237
2015-16	Ryan Sproul	30	Tyler Bertuzzi	0.350
2014-15	Teemu Pulkkinen	69	Tyler Bertuzzi	0.241
2013-14	Teemu Pulkkinen	28	Tomas Jurco	0.208
2012-13	Tomas Tatar	*78	Tomas Tatar	0.205
2011-12	n/a		n/a	
2010-11	n/a		n/a	
2009-10	n/a		n/a	
2008-09	Justin Abdelkader	42	Darren McCarty	0.176
2007-08	n/a		n/a	
2006-07	Matt Ellis	36	Tony Voce	0.176
2005-06	Jiri Hudler	60	Valtteri Filppula	0.259
2004-05	n/a		n/a	
2003-04	Travis Richards	13	Kevin Miller	0.300
2002-03	Jason Williams	46	Hugo Boisvert	0.263
2001-02	Tim Skarperud	17	Josh Langfeld	0.250
2000-01	Derek King	32	David Oliver	0.273
1999-00	Derek King	75	Kevin Miller	0.239
1998-99	n/a		n/a	
1997-98	Cole/Metropolit	12	Ed Patterson	0.333
1996-97	Ben Hankinson	16	Danton Cole	0.250

GRIFFINS ALL-TIME LEADERS - PLAYOFFS

GRIFFINS ALL-TIME TOP TEN

			U 1	/ \							
	Goalie Games Pla	yed		Minutes			Goals Against Average				
							(Min. 60 Minutes F	Played)			
1.	Petr Mrazek	34	1.	Petr Mrazek	2030:50	1.	Drew MacIntyre	1.62			
2.	Jimmy Howard	30	2.	Jimmy Howard	1795:13	2.	Mathieu Chouina	rd 1.78			
3.	Jared Coreau	26	3.	Jared Coreau	1514:00	3.	Marc Lamothe	2.15			
	Tom McCollum	26	4.	Tom McCollum	1470:31	4.	Jani Hurme	2.16			
5.	Marc Lamothe	19	5.	Marc Lamothe	1144:50		Martin Prusek	2.16			
6.	Jani Hurme	17	6.	Jani Hurme	1028:02	6.	Pokey Reddick	2.32			
7.	Mike Fountain	9	7.	Mike Fountain	541:45	7.	Petr Mrazek	2.45			
8.	Drew MacIntyre	5	8.	Pokey Reddick	335:51	8.	Tom McCollum	2.57			
	Martin Prusek	5	9.	Martin Prusek	277:39	9.	Jared Coreau	2.66			
	Pokey Reddick	5	10.	Drew MacIntyre	259:41	10.	Jimmy Howard	2.74			

GRIFFINS SINGLE-SEASON TOP TEN

	Goalie Games	Playe	ed		М	Goals Agair (Min. 60 Minu		•			
1.	Petr Mrazek	*24	2012-13	1.	Petr Mrazek	*1431:18	2012-13	1.	Drew MacIntyre	1.62	2005-06
2.	Jared Coreau	19	2016-17	2.	Jared Coreau	1140:48	2016-17	2.	Mathieu Chouinar	d 1.78	2000-01
3.	Jani Hurme	17	1999-00	3.	Jani Hurme	1028:02	1999-00	3.	Marc Lamothe	1.84	2002-03
4.	Tom McCollum	15	2014-15	4.	Marc Lamothe	944:54	2002-03	4.	Jared Coreau	1.89	2015-16
	Marc Lamothe	15	2002-03	5.	Tom McCollum	894:52	2014-15	5.	Jared Coreau	1.92	2017-18
6.	Jimmy Howard	13	2005-06	6.	Jimmy Howard	762:39	2005-06	6.	Jimmy Howard	1.93	2006-07
7.	Petr Mrazek	10	2013-14	7.	Petr Mrazek	599:32	2013-14	7.	Martin Prusek	2.16	2001-02
	Jimmy Howard	10	2008-09	8.	Jimmy Howard	598:26	2008-09		Jani Hurme	2.16	1999-00
9.	Mike Fountain	8	2000-01	9.	Mike Fountain	521:45	2000-01	9.	Petr Mrazek	2.31	2012-13
10	. Tom McCollum	7	2015-16	10.	Jimmy Howard	434:08	2006-07	10). Pokey Reddick	2.32	1996-97
	Jimmy Howard	7	2006-07								

GRIFFINS YEAR-BY-YEAR LEADERS

			_		_				
	Goalie Games Pl	ayed	Minut	tes	•	Goals Against Average (Min. 60 Minutes Played)			
2017-18	Coreau/McCollur	n 3	Jared Coreau	156:24	Jared Coreau	1.92			
2016-17	Jared Coreau	19	Jared Coreau	1140:48	Jared Coreau	2.84			
2015-16	Tom McCollum	7	Tom McCollum	401:22	Jared Coreau	1.89			
2014-15	Tom McCollum	15	Tom McCollum	894:52	Tom McCollum	2.55			
2013-14	Petr Mrazek	10	Petr Mrazek	599:32	Petr Mrazek	2.80			
2012-13	Petr Mrazek	*24	Petr Mrazek	*1431:18	Petr Mrazek	2.31			
2011-12	n/a		n/a		n/a				
2010-11	n/a		n/a		n/a				
2009-10	n/a		n/a		n/a				
2008-09	Jimmy Howard	10	Jimmy Howard	598:26	Jimmy Howard	2.41			
2007-08	n/a		n/a		n/a				
2006-07	Jimmy Howard	7	Jimmy Howard	434:08	Jimmy Howard	1.93			
2005-06	Jimmy Howard	13	Jimmy Howard	762:39	Drew MacIntyre	1.62			
2004-05	n/a		n/a		n/a				
2003-04	Marc Lamothe	4	Marc Lamothe	199:56	Marc Lamothe	3.60			
2002-03	Marc Lamothe	15	Marc Lamothe	944:54	Marc Lamothe	1.84			
2001-02	Martin Prusek	5	Martin Prusek	277:39	Martin Prusek	2.16			
2000-01	Mike Fountain	8	Mike Fountain	521:45	Mathieu Chouinard	1.78			
1999-00	Jani Hurme	17	Jani Hurme	1028:02	Jani Hurme	2.16			
1998-99	n/a		n/a		n/a				
1997-98	Ian Gordon	2	lan Gordon	118:48	Patrick Lalime	3.11			
1996-97	Pokey Reddick	5	Pokey Reddick	335:51	Pokey Reddick	2.32			

204

GRIFFINS ALL-TIME LEADERS - PLAYOFFS

GRIFFINS ALL-TIME TOP TEN

	Wins			Shutouts			Saves	
1.	Petr Mrazek	20	1.	Petr Mrazek	4	1.	Petr Mrazek	891
2.	Jared Coreau	18	2.	Jared Coreau	1	2.	Jimmy Howard	733
3.	Tom McCollum	13		Mike Fountain	1	3.	Jared Coreau	718
4.	Jimmy Howard	12		Jani Hurme	1	4.	Tom McCollum	665
5.	Jani Hurme	10		Marc Lamothe	1	5.	Marc Lamothe	511
	Marc Lamothe	10				6.	Jani Hurme	447
7.	Mike Fountain	5				7.	Mike Fountain	218
8.	Drew MacIntyre	3				8.	Pokey Reddick	141
9.	Martin Prusek	2				9.	Drew MacIntyre	110
	Pokey Reddick	2				10.	Martin Prusek	86

GRIFFINS SINGLE-SEASON TOP TEN

Wins				Shutouts	;		Saves	Saves			
1. Jared Coreau	*15	2016-17	1.	Petr Mrazek	*4	2012-13		1.	Petr Mrazek *	603	2012-13
Petr Mrazek	*15	2012-13	2.	Jared Coreau	1	2017-18		2.	Jared Coreau	542	2016-17
3. Marc Lamothe	10	2002-03		Marc Lamothe	1	2002-03		3.	Jani Hurme	447	1999-00
Jani Hurme	10	1999-00		Mike Fountain	1	2000-01		4.	Marc Lamothe	414	2002-03
5. Tom McCollum	9	2014-15		Jani Hurme	1	1999-00		5.	Tom McCollum	413	2014-15
6. Petr Mrazek	5	2013-14						6.	Jimmy Howard	340	2005-06
Jimmy Howard	5	2005-06						7.	Petr Mrazek	288	2013-14
Mike Fountain	5	2000-01						8.	Jimmy Howard	216	2008-09
9. Jimmy Howard	4	2008-09						9.	Mike Fountain	208	2000-01
10. Tom McCollum	3	2015-16					1	0.	Tom McCollum	181	2015-16
Jimmy Howard	3	2006-07									
Drew MacIntyre	3	2005-06									

GRIFFINS YEAR-BY-YEAR LEADERS

	Wins		Shutouts		Saves	
2017-18	Coreau/McCollum	1	Jared Coreau	1	Jared Coreau	61
2016-17	Jared Coreau	*15	n/a		Jared Coreau	542
2015-16	Tom McCollum	3	n/a		Tom McCollum	181
2014-15	Tom McCollum	9	n/a		Tom McCollum	413
2013-14	Petr Mrazek	5	n/a		Petr Mrazek	288
2012-13	Petr Mrazek	*15	Petr Mrazek	*4	Petr Mrazek	*603
2011-12	n/a		n/a		n/a	
2010-11	n/a		n/a		n/a	
2009-10	n/a		n/a		n/a	
2008-09	Jimmy Howard	4	n/a		Jimmy Howard	216
2007-08	n/a		n/a		n/a	
2006-07	Jimmy Howard	3	n/a		Jimmy Howard	177
2005-06	Jimmy Howard	5	n/a		Jimmy Howard	340
2004-05	n/a		n/a		n/a	
2003-04	n/a		n/a		Marc Lamothe	97
2002-03	Marc Lamothe	10	Marc Lamothe	1	Marc Lamothe	414
2001-02	Martin Prusek	2	n/a		Martin Prusek	86
2000-01	Mike Fountain	5	Mike Fountain	1	Mike Fountain	208
1999-00	Jani Hurme	10	Jani Hurme	1	Jani Hurme	447
1998-99	n/a		n/a		n/a	
1997-98	n/a		n/a		Ian Gordon	53
1996-97	Pokey Reddick	2	n/a		Pokey Reddick	141

205

GRIFFINS ALL-TIME LEADERS - PLAYOFFS

GRIFFINS ALL-TIME TOP TEN

Save Percentage

(Min. 60 Minutes Played)

	,	
1.	Drew MacIntyre	0.940
2.	Mathieu Chouinard	0.935
3.	Marc Lamothe	0.926
4.	Jani Hurme	0.924
5.	Pokey Reddick	0.916
6.	Jared Coreau	0.915
	Petr Mrazek	0.915
8.	Tom McCollum	0.913
9.	Jimmy Howard	0.899
10.	Mike Fountain	0.897

GRIFFINS SINGLE-SEASON TOP TEN

Save Percentage

(Min. 60 Minutes Played)

	(IVIIII. OU IVIIIII	ites Flayeu)	
1.	Jared Coreau	*0.949	2015-16
2.	Drew MacIntyre	0.940	2005-06
3.	Marc Lamothe	0.935	2002-03
	Mathieu Chouinard	0.935	2000-01
5.	Jimmy Howard	0.927	2006-07
6.	Jared Coreau	0.924	2017-18
	Jani Hurme	0.924	1999-00
8.	Tom McCollum	0.919	2015-16
9.	Tom McCollum	0.916	2014-15
	Petr Mrazek	0.916	2012-13
	Pokey Reddick	0.916	1996-97

GRIFFINS YEAR-BY-YEAR LEADERS

Save Percentage

(Min. 60 Minutes Played)

	2017-18	Jared Coreau	0.924
	2016-17	Jared Coreau	0.909
	2015-16	Jared Coreau	*0.949
	2014-15	Tom McCollum	0.916
	2013-14	Petr Mrazek	0.911
	2012-13	Petr Mrazek	0.916
	2011-12	n/a	
	2010-11	n/a	
	2009-10	n/a	
	2008-09	Jimmy Howard	0.900
	2007-08	n/a	
	2006-07	Jimmy Howard	0.927
	2005-06	Drew MacIntyre	0.940
	2004-05	n/a	
	2003-04	Marc Lamothe	0.890
	2002-03	Marc Lamothe	0.935
	2001-02	Martin Prusek	0.896
	2000-01	Mathieu Chouinard	0.935
	1999-00	Jani Hurme	0.924
	1998-99	n/a	
	1997-98	Patrick Lalime	0.892
	1996-97	Pokey Reddick	0.916
Led League			

GRIFFINS ALL-TIME AWARD WINNERS

AHL Calder Cup Champions 2016-17, 2012-13

AHL Western Conference Playoff Champions – Robert W. Clarke Trophy 2016-17, 2012-13

AHL Regular Season Champions – Macgregor Kilpatrick Trophy

AHL Western Conference Regular Season Champions – N.R. (Bud) Poile Trophy 2005-06

AHL Western Conference Regular Season Champions 2002-03

AHL Midwest Division Champions – N.R. (Bud) Poile Trophy 2014-15, 2012-13

AHL North Division Champions – Sam Pollock Trophy 2005-06

AHL Central Division Champions – John Chick Trophy 2002-03

AHL West Division Champions – N.R. (Bud) Poile Trophy 2001-02

AHL Ticket Sales Department of the Year 2013-14, 2010-11

AHL Team Business Services Award for Community Service – Western Conference 2012-13, 2008-09

AHL Team Business Services Award for Digital Media – Western Conference 2017-18, 2014-15, 2013-14

AHL Team Business Services Award for Fan Experience – Western Conference 2015-16. 2009-10

AHL Team Business Services Award for Overall Ticket Sales – Western Conference 2014-15, 2008-09

AHL Team Business Services Award for Season Ticket Sales Growth – Western Conference 2017-18

AHL Outstanding Executive – James C. Hendy Memorial Award 2017-18 Tim Gortsema

AHL Playoff MVP – Jack A. Butterfield Trophy 2016-17 Tyler Bertuzzi

2016-17 Tyler Bertuzzi 2012-13 Tomas Tatar

AHL Coach of the Year - Louis A.R. Pieri Memorial Award 2013-14 Jeff Blashill

2001-02 Bruce Cassidy
AHL Regular Season MVP – Les Cunningham Award

2005-06 Donald MacLean

AHL Outstanding Defenseman – Eddie Shore Award
2004-05 Niklas Kronwall

AHL Outstanding Goaltender - Aldege "Baz" Bastien

Memorial Award
2002-03

Marc Lamothe

2001-02 Martin Prusek

AHL Outstanding Team Goaltending - Harry "Hap"

Holmes Memorial Award
2002-03 Marc Lamothe, Joey MacDonald
2001-02 Martin Prusek, Simon Lajeunesse,

Mathieu Chouinard

AHL Top Goal Scorer – Willie Marshall Award 2014-15 Teemu Pulkkinen 2005-06 Donald MacLean (co-winner) AHL Fred T. Hunt Memorial Award

(player who best exemplifies the qualities of sportsmanship, determination and dedication to hockey) 2014-15 Jeff Hoggan

2011-12 Chris Minard

AHL Outstanding Media Coverage – James H. Ellery Memorial Award 2009-10 Bob Kaser - Radio 2007-08 Tim Doty (Fox 17) - TV

2002-03 Joe Conklin (Grand Rapids Press) -Newspaper

2001-02 WOOD TV8 - TV

AHL Outstanding PR & Marketing Executive – Ken McKenzie Award 2006-07 Randy Cleves

2006-07 Randy Cleves

AHL All-Star Team 2015-16 D Robbie Russo (2nd Team) 2014-15 C Andy Miele (1st Team) RW Teemu Pulkkinen (1st Team) 2013-14 D Adam Almquist (2nd Team) G Petr Mrazek (2nd Team) 2012-13 RW Gustav Nyquist (1st Team) RW Darren Haydar (2nd Team) 2008-09 2005-06 LW Donald MacLean (1st Team) D Bryan Helmer (2nd Team) LW Jiri Hudler (2nd Team) 2004-05 D Niklas Kronwall (1st Team) G Marc Lamothe (1st Team) 2002-03 RW Mark Mowers (2nd Team)

LW Michel Picard (2nd Team)
D John Gruden (1st Team)
G Martin Prusek (1st Team)

AHL All-Rookie Team 2017-18 D Filip Hronek 2015-16 D Robbie Russo 2013-14 RW Teemu Pulkkinen D Ryan Sproul 2011-12 LW Gustav Nyquist 2010-11 D Brendan Smith 2008-09 C Justin Abdelkader 2005-06 G Jimmy Howard

AHL All-Star Classic Participants
2018 LW Matt Lorito
LW Matt Puempel
John Bernal (athletic trainer)

Brad Thompson (equipment manager)
2017 Todd Nelson (coach, Central Division
All-Stars - W)

All-Stars - W) C Matt Lorito D Robbie Russo LW Jeff Hoggan (captain)

D Xavier Ouellet

D Xavier Ouellet+
RW Teemu Pulkkinen*

2016

John Bernal (athletic trainer)
Brad Thompson (equipment manager)

2014 Jeff Blashill (co-coach, AHL All-Stars - W)
D Alexey Marchenko
D Chad Billins

2013 D Chad Billins G Petr Mrazek RW Gustav Nyquist

2012 LW Gustav Nyquist 2011 C llari Filppula# D Brendan Smith+ 2010 C Patrick Rissmiller 2009 D Jakub Kindl*

G Daniel Larsson

2008 D Jonathan Ericsson

G Jimmy Howard

2007 D Derek Meech

C Kip Miller (captain)

2006 C Valtteri Filopula

2006 C Valtteri Filppula LW Jiri Hudler* C Donald MacLean# 2005 D Niklas Kronwall* G Joey MacDonald 2004 LW Jiri Hudler

D Niklas Kronwall+ D Travis Richards (captain)* C Nathan Robinson

Rob Snitzer (medical therapist)
Brad Thompson (equipment manager)
G Marc Lamothe

RW Mark Mowers
2002 Bruce Cassidy (head coach,
PlanetUSA All-Stars)

207

2003

GRIFFINS ALL-TIME AWARD WINNERS

Gene Reilly (assistant coach, PlanetUSA All-Stars) LW Chris Bala#

D John Gruden C Kip Miller@ G Martin Prusek+ LW Petr Schastlivy+

AHL Player of the Month

Feb. 2012 Chris Minard

AHL Player of the Week Feb. 18, 2018 Jared

Jared Coreau Nov. 20, 2016 Matt Lorito Feb. 28, 2016 Nov. 22, 2015 Robbie Russo Tomas Jurco March 1, 2015 Petr Mrazek Feb. 1, 2015 Feb. 3, 2013 Jared Coreau Petr Mrazek Jan. 20, 2013 Joakim Andersson Dec. 13, 2009 Francis Pare Jan. 25, 2009 Jimmy Howard Dec. 21, 2008 Francis Pare Feb. 19, 2007 Matt Ellis March 20, 2006 Jimmy Howard Clay Wilson Dec. 26, 2005 Nov. 21, 2005 Oct. 17, 2005 Valtteri Filppula Jiri Hudler Feb. 16, 2004 Joey MacDonald Dec. 22, 2003 Nov. 18, 2002 Nathan Robinson Marc Lamothe Jan. 14, 2002 Kip Miller Nov. 19, 2001 Petr Schastlivy

AHL Goaltender of the Month

Feb. 2018 Jared Coreau Dec. 2015 Jared Coreau Dec. 2007 Jimmy Howard March 2006 Jimmy Howard Jan. 2002 Simon Laieunesse

AHL Rookie of the Month

Oct. 2008 Justin Abdelkader Feb. 2003 Tomas Kopecky AHL Milestone of the Month

March 2006 Donald MacLean

AHL Man of the Year (Griffins Nominee) 2017-18 Tom McCollum 2016-17 Nathan Paetsch 2015-16 Tom McCollum 2014-15 Tom McCollum 2013-14 Tom McCollum 2012-13 Chad Billins 2011-12 Francis Pare Greg Amadio 2010-11 2009-10 John Vigilante 2008-09 Jimmy Howard Jimmy Howard 2007-08 2006-07 Derek Meech 2005-06 Bryan Helmer 2004-05 Joev MacDonald 2003-04 Travis Richards 2002-03 Marc Lamothe

INTERNATIONAL HOCKEY LEAGUE

Jason Doig

IHL Eastern Conference Playoff Champions -Frank Gallagher Trophy

1999-00

2001-02

IHL Regular Season Champions - Fred A. Huber Trophy 2000-01

IHL Eastern Division/Conference Champions 2000-01, 1999-00

IHL Executive of the Year - Andy Mulligan Trophy 1996-97 Dan DeVos

IHL General Manager of the Year 1996-97 Bob McNamara IHL Coach of the Year - Commissioner's Trophy Guy Charron 1999-00

IHL Regular Season Scoring Champion -Leo P. Lamoureux Trophy

2000-01 Derek King (co-winner) IHL Eastern Conference PR Staff of the Year

2000-01 Randy Cleves, Justin Copertino

IHL All-Star Team

1998-99

1997-98

2000-01 LW Derek King (1st Team) G Mike Fountain (2nd Team) D Travis Richards (2nd Team)

LW Ivan Ciernik (Honorable Mention) D Joel Kwiatkowski (Hon. Men.)

C Todd White (Hon. Men.) 1999-00 G Jani Hurme (2nd Team) LW Derek King (Hon. Men.)

C Kevin Miller (Hon. Men.) D Todd Nelson (Hon. Men.) LW Michel Picard (Hon. Men.) LW Petr Schastlivy (Hon. Men.) C Glen Metropolit (Hon. Men.) LW Michel Picard (Hon. Men.)

LW Michel Picard (1st Team) 1996-97 C Jeff Nelson (Hon. Men.) G Pokey Reddick (Hon. Men.)

IHL All-Star Game Participants

2001 Bruce Cassidy (co-coach) G Mike Fountain* D Joel Kwiatkowski#

D Travis Richards@ C Todd White* 2000 D John Gruden³ G Jani Hurme# C Kevin Miller* LW Petr Schastlivy 1999 C Robert Petrovicky

RW Maxim Spiridonov 1998 G Ian Gordon#

D Kerry Huffman LW Michel Picard# 1997 C Jeff Nelson

I W Michel Picard* G Pokey Reddick*

IHL Player of the Month

Apr. 2001 Derek King Apr. 2000 Slava Butsayev Jan. 2000 Michel Picard Nov. 1998 Robert Petrovicky Nov. 1997 Michel Picard Dec. 1996 Michel Picard

IHL Player of the Week

Apr. 2, 2001 Derek King Mar. 19, 2001 Slava Butsayev Kip Miller Feb. 19, 2001 Jan. 2, 2001 Slava Butsavev Dec. 11, 2000 Chris Neil Todd Hlushko Apr. 5, 1999 Nov. 30, 1998 Maxim Spiridonov Michel Picard Dec. 30, 1996

IHL Goaltender of the Month

Apr. 2001 Mike Fountain

IHL Goaltender of the Week

Apr. 9, 2001 Mike Fountain Jan. 2, 2001 Mike Fountain Mike Fountain Nov. 13, 2000 Feb. 21, 2000 Jani Hurme Dec. 27, 1999 Mike Fountain Jani Hurme Dec. 13, 1999 Nov. 22, 1999 Iani Hurme Nov. 1, 1999 Jani Hurme Oct. 11, 1999 Oct. 12, 1998 Mike Fountain Ian Gordon Nov. 3, 1997 Ian Gordon

Jan. 20, 1997 Pokey Reddick Pokey Reddick Oct. 28, 1996 Oct. 7, 1996 Pokey Reddick

GRIFFINS ALL-TIME AWARD WINNERS

IHL Defenseman of the Month

Mar. 2001 Travis Richards

IHL Defenseman of the Week

Dec. 11, 2000 Dave Van Drunen Oct. 9, 2000 Joel Bouchard

IHL Rookie of the Month

Nov. 1999 Petr Schastlivy

IHL Rookie of the Week

Jan. 29, 2001 Mathieu Chouinard Jan. 17, 2001 Mathieu Chouinard Petr Schastlivy Apr. 3, 2000 Dec. 27, 1999 Nov. 22, 1999 Petr Schastlivy Petr Schastlivy IHL Plus/Minus Player of the Year

2000-01 lvan Ciernik 1999-00 Todd Nelson

IHL Plus/Minus Player of the Month Derek King Apr. 2001 Dec. 2000 Ivan Ciernik Mar. 2000 Todd Nelson

Feb. 2000 Karel Rachunek/Travis Richards

Nov. 1999 Darren Rumble

IHL Plus/Minus Player of the Week Apr. 2, 2001

Slava Butsayev Mar. 12, 2001 Slava Butsayev/Travis Richards

Feb. 19, 2001 Kip Miller Jan. 2, 2001 Derek Kina Dec. 11, 2000 Oct. 16, 2000 Sean Berens Todd White Apr. 17, 2000 Slava Butsayev Apr. 10, 2000 Derek King Mar. 13, 2000 Todd Nelson Feb. 14, 2000 Karel Rachunek Nov. 15, 1999 Philippe Plante Nov. 1, 1999 Karel Rachunek

*Starter

1997

1996 1995

#Replacement

@Selected to start, did not play

+Selected to team, did not play

GRIFFINS ORGANIZATION

Grand Rapids Griffins Founders "Overtime" Award

2016 Bob Kaser 2015 Lisa Vedder 2013 Randy Cleves 2011 Timothy B. Gortsema

DP Fox Sports Employee of the Year

2017 Marissa Malson 2016 Steve Ritsema 2015 Phil Cronin 2014 Mike Myeno Matt Batchelder 2013 2012 Bill Hook 2011 Kevin Curnow 2010 Valisa Maki 2009 Rich Meyers 2008 John Hoffa 2007 Brad Thompson Sean Wright 2006 2005 Matt Batchelder 2004 Terry Marshall 2003 Kyle Janssens John VanderHaagen 2002 2001 Tom Sullivan 2000 Randy Cleves 1999 Dave Berkhof 1998 Lisa Vedder

Tim Kastelic Lourie Boike

Cindy DeMots

GRAND RAPIDS SPORTS HALL OF FAME INDUCTEES

2016 Travis Richards 2014 Mike Knuble

2011 Dan DeVos (Outstanding Team Award

given to DeVos Family)

AMERICAN HOCKEY LEAGUE HALL OF FAME INDUCTEE

2017 Bryan Helmer

U.S. HOCKEY HALL OF FAME INDUCTEE

2011 Chris Chelios

HOCKEY HALL OF FAME INDUCTEE

2013 Chris Chelios



GRIFFINS IN THE NHL

				RE(REGULAR SEASON							PLAYOFFS					
	easons (Span)	Cups	GP	MIN	GAA	W	L	O/T	SO	GP	MIN	GAA	W	L	SO	Grad. #	NHL Debut/Return
Berkhoel, Adam	1 (2005-06)		9	473	3.81	2	4	1	0								
Chouinard, Mathieu ³	1 (2003-04)		1	3	0.00	0	0	0	0							69	2/29/04 LA at ANA
Conklin, Ty	10 (2001-12)		215	11527	2.69	96	67	23	17	2	25	2.38	0	1	0	124	3/21/12 DET at NYR
Coreau, Jared*	2 (2016-18)		21	1092	3.74	5	9	4	2							158	12/3/16 DET at PIT
Fountain, Mike	4 (1996-01)		11	483	3.48	2	6	0	1							19	12/3/99 OTT at NJ
Gustavsson, Jonas (c	s) 8 (2009-17)		179	9721	2.88	72	67	23	7	2	133	2.72	0	2	0	130	2/19/13 DET at NSH
Heeter, Cal	1 (2013-14)		1	64	4.69	0	0	1	0								
Howard, Jimmy*	12 (2005-18)		461	26330	2.49	221	151	63	24	48	2864	2.58	21	26	3	74	11/28/05 DET at LA
Hurme, Jani*	4 (1999-03)		76	4041	2.61	29	25	11	6							26	4/9/00 OTT vs. TB
Joseph, Curtis (cs)	19 (1989-09)		943	54055	2.79	454	352	96	51	133	8106	2.42	63	66	16	59	10/30/03 DET at NSH
Kochan, Dieter*	4 (1999-03)		21	849	3.96	1	11	1	0							25	3/28/00 TB vs. DAL
Lacher, Blaine	2 (1994-96)		47	2636	2.80	22	16	4	4	5	283	2.54	1	4	0		
Lajeunesse, Simon*	1 (2001-02)		1	24	0.00	0	0	0	0							44	3/7/02 OTT at SJ
Lalime, Patrick	12 (1996-11)		444	25241	2.58	200	174	48	35	41	2549	1.77	21	20	5	12	10/2/99 OTT at PHI
Lamothe, Marc	2 (1999-04)		4	241	3.24	2	1	1	0							67	2/23/04 DET at EDM
Legace, Manny (cs)	11 (1998-10)	1	365	20140	2.41	187	99	41	23	11	638	2.54	4	6	0	77	1/5/06 DET vs. STL
Little, Neil*	2 (2001-04)		2	93	3.87	0	2	0	0							47	3/28/02 PHI at CAR
MacDonald, Joey*	8 (2006-14)		133	7331	3.00	44	61	15	2							81	10/19/06 DET at SJ
MacIntyre, Drew*	3 (2007-14)		6	199	2.41	0	2	0	0							88	12/13/07 VAN at SJ
McCollum, Tom*	2 (2010-15)		3	81	2.98	1	0	0	0							117	3/30/11 DET vs. STL
Moss, Tyler*	4 (1997-03)		30	1496	3.25	6	16	1	0							3	10/28/97 CGY vs. PIT
Mrazek, Petr*	6 (2012-18)		183	10068	2.66	78	64	23	14	11	606	1.98	4	6	3	129	2/7/13 DET at STL
Osgood, Chris (cs)	17 (1993-11)	3		42564	2.49	401	216	95	50	129	7651		74	49	15	72	10/29/05 DET at CHI
Prusek, Martin*	4 (2001-06)		57	2898	2.36	31	12	4	3	1	40	1.50	0	0	0	45	3/23/02 OTT vs. ATL
Reddick, Pokey	6 (1986-94)	1	132	7162	3.71	46	58	16	0	4	168	3.57	0	2	0		
Rudkowsky, Cody	1 (2002-03)		1	30	0.00	1	0	0	0								

		REGULAR SEASON							PLAYOFF					
Player NHL S	easons (Span)	Cups		G	A	PTS	PIM	GP	G	Α.	PTS	PIM	Graduate #	NHL Debut/Return
Abdelkader, Justin	11 (2007-18)		619	100	130	230	545	64	6	7	13	140	101	1/31/09 DET at WSH
Adams, Bryan	2 (1999-01)		11	0	1	1	2							
Adams, Kevyn*	10 (1997-08)	1	540	59	77	136	317	67	2	2	4	39	2	10/1/97 TOR vs. WSH
Afanasenkov, Dmitry	5 (2000-07)	1	227	27	27	54	52	28	1	3	4	8	43	2/6/02 TB at FLA
Aldridge, Keith	1 (1999-00)		4	0	0	0	0							
Allen, Conor	2 (2013-15)		7	0	0	0	4							
Almquist, Adam*	1 (2013-14)		2	1	0	1	0						135	11/4/13 DET at WPG
Andersson, Joakim*	5 (2011-16)		205	15	21	36	48	27	2	6	8	14	123	12/27/11 DET vs. STL
Armstrong, Bill	1 (1990-91)		1	0	1	1	0							
Athanasiou, Andreas*	3 (2015-18)		172	43	33	76	49	5	1	0	1	0	151	11/8/15 DET vs. DAL
Avery, Sean	10 (2001-12)		180	90	157	247	1533	28	5	10	15	69	51	10/29/02 DET vs. SJ
Bala, Chris*	1 (2001-02)		6	0	1	1	0						46	3/27/02 OTT at NYI
Barnes, Ryan*	1 (2003-04)		2	0	0	0	0						65	12/15/03 DET vs. FLA
Barney, Scott	3 (2002-06)		27	5	6	11	4							
Batyrshin, Ruslan	1 (1995-96)		2	0	0	0	6							
Bertuzzi, Tyler*	2 (2016-18)		55	7	17	24	39						157	11/8/16 DET at PHI
Bicanek, Radim	7 (1994-02)		122	1	11	12	62	7	0	0	0	8	8	2/1/99 OTT at VAN
Billins, Chad*	1 (2013-14)		10	0	3	3	0						136	11/5/13 CGY at MIN
Black, James	11 (1989-01)		352	58	57	115	84	13	2	1	3	4		
Boileau, Patrick	5 (1996-04)		48	5	11	16	26						54	12/19/02 DET vs. DAL
Boivin, Claude	4 (1991-95)		132	12	19	31	364							
Bonni, Ryan	1 (1999-00)		3	0	0	0	0							
Bootland, Darryl*	3 (2003-08)		32	1	2	3	85						60	11/8/03 DET vs. NSH
Bouchard, Joel	11 (1994-06)		364	22	53	75	264						32	11/29/00 PHX at COL
Brimanis, Aris	7 (1993-04)		113	2	12	14	57						24	2/13/00 NYI at NYR
Brookbank, Sheldon*	8 (2006-14)	1		7	37	44	473	25	0	2	2	32	85	2/6/07 NSH at PIT
Brookbank, Wade*	5 (2003-09)		127	6	3	9	345						56	10/9/03 NSH vs. ANA
Brunnstrom, Fabian	3 (2008-12)		104	19	22	41	22						119	11/5/11 DET vs. ANA
Butsayev, Slava	6 (1992-00)		132	17	26	43	133						23	1/28/00 OTT at BUF
Callahan, Mitch*	2 (2013-17)		5	0	0	0	0						144	3/25/14 DET at CBJ
Carey, Matt	1 (2013-14)	_	2	1	0	1	2	266	24	442		422	00	42/42/00 DET + DUN
Chelios, Chris (cs)	26 (1983-10)	3	1651	185	763	948	2891	266	31	113	144	423	99	12/13/08 DET at PHX
Ciernik, Ivan	5 (1997-04)		89	12	14	26	32	2	0	1	1	6	34	1/23/01 OTT at NYI
Cleary, Daniel	17 (1997-15)	1		165	222	387	492	121	24	28	52	76	424	4/4/42 DET COI
Colaiacovo, Carlo (cs)	13 (2002-16)		470	34	123	157	231	20	0	4	4	20	131	4/1/13 DET vs. COL
Cole, Danton	7 (1989-96)	1	318	58	60	118	125	1	0	0	0	0	76	43/47/05 10/1 601
Collins, Rob*	1 (2005-06)		8	1	1	2	0			_			76	12/17/05 NYI vs. COL
Conner, Chris	9 (2006-15)		180	22	28 1	50	38	9	1	0	1	0	122	12/2/11 DET at BUF
Corazzini, Carl	2 (2003-07)		19	2		3	2							
Cornforth, Mark	1 (1995-96)		6	0	0	0	4						100	44/47/47 DUE -+ DET
Criscuolo, Kyle*	1 (2017-18)		9	0	0	0	4						166	11/17/17 BUF at DET
Crowley, Mike	3 (1997-01)		67	5	15	20							33	12/8/00 ANA at MIN
Cullen, Mark	3 (2005-12)		38	7	10	17	2						121	11/29/11 FLA at CAR
Dahlman, Toni*	2 (2001-03)		22 381	1 24	1 75	2 99	0 179	19	1	1	2	22	39 132	1/3/02 OTT vs. WSH
DeKeyser, Danny	6 (2012-18)		283	43	75 58		105		6	1 2	8	16	132	10/2/13 DET vs. BUF
Delmore, Andy	7 (1998-06)		283 847	304	58 464	101 768	284	20 94	23	36	59	34	1	3/17/97 STL at PHX
Demitra, Pavol	16 (1993-10)		04/	304	404	/06	204	94	23	30	29	34	1	SITIAL SIL ALPHX

210



GRIFFINS IN THE NHL

				R	EGU	LAR S	EASC	ON		Р	LAY	OFFS			
Player	NHL Seas	ons (Span)	Cups	GP	G	Α	PTS	PIM	GP	G	Α	PTS	PIM	Graduate #	NHL Debut/Return
Dobbin, Brian	5	(1986-92)		63	7	8	15	61	2	0	0	0	17		
Doig, Jason		(1995-04)		158	6	18	24	285	6	0	1	1	6	52	12/3/02 WSH at PIT
Downey, Aaron		(1999-09)	1	243	8	10	18	494	5	0	0	0	8	100	1/29/09 DET vs. DAL
Eaton, Mark		(1999-13)	1	650	24	61	85	242	68	4	9	13	24	71	10/5/05 NSH vs. SJ
Elkins, Corey		(2005-18) (2009-10)		626	132	110	242	206 0	83	11	12	23	45	137	12/14/13 DET vs. PIT
Ellis, Matt*		(2009-10)		356	21	28	49	89	4	1	0	1	0	83	12/18/06 DET at CBJ
Elson, Turner		(2015-16)		1	0	1	1	0	-	•	•		0	05	12/10/00 DE1 dt CD7
Emmerton, Cory		(2010-14)		139	12	9	21	22	18	1	1	2	6	115	1/22/11 DET vs. CHI
Emmons, John*	3	(1999-02)		85	2	4	6	64						22	1/6/00 OTT vs. PHX
Ericsson, Jonath		(2007-18)		610	24	96	120	496	76	5	16	21	55	90	2/22/08 DET at CGY
Evans, Brennan		(2003-04)		400	7	42	Ε0.	F04	2	0	0	0	0		
Exelby, Garnet Ference, Brad		(2002-10) (1999-07)		408 250	7	43 30	50 34	584 565	4	0	0	0	6		
Ferraro, Landon		(2013-18)		77	7	5	12	29	7	0	0	0	2	142	3/18/14 DET vs. TOR
Filppula, Valtter		(2005-18)	1	876	168	295	463	294	158	25	57	82	36	75	12/15/05 DET at FLA
Frk, Martin*	2	(2016-18)		70	11	14	25	14						156	10/18/16 CAR at EDM
Gagnon, Aaron		(2009-13)		38	3	2	5	2						103	10/16/09 DAL vs. BOS
Gagnon, Sean		(1997-01)		12	0	1	1	34						31	11/26/00 OTT at NYR
Giroux, Alexand Glendening, Luk		(2005-12) (2013-18)		48 362	6 35	6 44	12 79	26 145	17	3	2	5	8	80 133	3/25/06 NYR at TB 10/12/13 DET vs. PHI
Goldmann, Erich		(1999-00)		1	0	0	0	0	17	3	2	3	0	16	11/11/99 OTT vs. NSH
Gove, David*		(2005-07)		2	0	1	1	0						78	1/31/06 CAR at MTL
Grant, Triston		(2006-10)		11	0	1	1	19							
Greig, Mark	9	(1990-03)		125	13	27	40	90	5	0	1	1	0	7	1/7/99 PHI vs. NYI
Gruden, John		(1993-04)		92	_1	8	9	46	3	0	1	1	0	18	11/30/99 OTT vs. CHI
Hachborn, Len		(1983-86)		102	20	39	59	29	7	0	3	3	7		
Hankinson, Ben Hartigan, Mark		(1992-95) (2001-08)	1	43 102	3 19	3 11	6 30	45 58	2 5	1	0	1	4	87	11/29/07 DET vs. TB
Haydar, Darren		(2001-08)		23	1	7	8	2	,	U			4	109	2/10/10 COL vs. ATL
Helm, Darren*		(2007-18)	1	568	93	117	210	171	82	11	10	21	28	92	3/13/08 DET vs. DAL
Helmer, Bryan		(1998-09)		146	8	18	26	135	6	0	0	0	0	98	11/28/08 WSH vs. MTL
Hicketts, Joe*		(2017-18)		5	0	3	3	2						168	1/22/18 DET at NJ
Hlushko, Todd		(1993-99)		79	8	13	21	84	3	0	0	0	2	11	4/25/99 PIT vs. NJ
Hnidy, Shane*		(2000-11)		550 1	16 0	55 0	71 0	633 0	40	4	2	6	34	27	10/5/00 OTT at BOS
Hocking, Justin Hoggan, Jeff		(1993-94) (2005-10)		107	2	9	11	76							
Hudler, Jiri		(2003-10)	1	708	164	264	428	243	83	16	26	42	40	58	10/29/03 DET vs. STL
Huffman, Kerry		(1986-96)		401	37	108	145	361	11	0	0	0	2		
Hull, Jody (cs)	16	(1988-04)		831	124	137	261	156	69	4	5	9	14	42	2/4/02 OTT at TB
Hussey, Matt		(2003-07)		21	2	2	4	2	_					84	1/26/07 DET at STL
Janik, Doug		(2002-12)		190 154	34	16 29	19 63	154 40	6 12	1	0	1 5	2	105 148	11/3/09 DET vs. BOS
Janmark, Mattia Jarnkrok, Calle*		(2015-18) (2013-18)		316	56	67	123	73	48	2	9	11	6	143	10/8/15 DAL vs. PIT 3/21/14 NSH at CGY
Jensen, Nick*		(2016-18)		130	4	24	28	39	70		,	- ''	U	159	12/20/16 DET at TB
Johansson, Jona		(2005-06)		1	0	0	0	2							
Jurco, Tomas*	5	(2013-18)		201	22	28	50	60	10	1	1	2	2	138	12/15/13 DET vs. TB
Kaminsky, Yan		(1993-95)		26	3	2	5	4	2	0	0	0	4		
Keller, Ryan*		(2009-10)		6	122	160	0 291	417	02	12	20	32	27	106	11/25/09 OTT at NJ
Kelly, Chris* Kindl, Jakub*		l (2003-18) l (2009-17)	1	845 331	123 16	168 58	74	417 181	92 20	12	4	5	37 12	66 107	2/5/04 OTT vs. TOR 12/3/09 DET vs. EDM
King, Derek		(1986-00)		830	261	351	612	417	47	4	17	21	24	107	12/3/03 DET V3. EDIVI
Knuble, Mike		(1996-13)	1	1068	278	270	548	641	65	14	16	30	38	127	1/26/13 PHI at FLA
Kolanos, Krys	6	(2001-12)		149	20	22	42	94	2	0	0	0	6	96	11/4/08 MIN at SJ
Kopecky, Tomas		(2005-15)	2		68	106	174	307	37	5	3	8	25	79	2/28/06 DET at SJ
Kordic, Dan Kronwall, Niklas		i (1991-99) i (2003-18)	1	197 874	4 80	8 325	12 405	584 524	109	12	1 42	0 47	1 89	22 64	12/10/03 DET at BUF
Kruppke, Gord		(1990-94)	- 1	23	0	0	403	324	109	3	42	4/	03	04	12/10/03 DET at BUF
Kwiatkowski, Jo		(2000-08)		282	16	29	45	245	6	0	0	0	2	36	2/19/01 OTT at BUF
Langfeld, Josh*		(2001-08)		143	9	23	32	60	1	0	0	0	0	48	3/30/02 OTT vs. TB
Larkin, Dylan*		(2015-18)		242	56	84	140	132	5	1	0	1	18	149	10/9/15 DET vs. TOR
Lashoff, Brian*		(2012-18)		123	2	11	13	57	8	0	0	0	0	126	1/21/13 DET at CBJ
Lavigne, Eric		(1994-95)	- 1	207	0	0	0	220	62	٥	10	10	40	70	10/E/05 DET 1/2 CTI
Lebda, Brett* Leino, Ville*		(2005-12) (2008-14)	1	397 286	20 40	56 79	76 119	229 70	62 37	0 10	10 18	10 28	40 6	70 102	10/5/05 DET vs. STL 1/31/09 DET at WSH
Leroux, Francois		(1988-98)		249	3	20	23	577	33	1	3	4	34	102	1/31/03 DET at WSIT
Lilja, Andreas (c		(2000-13)	1	580	16	71	87	563	66	1	2	3	58	110	3/1/10 DET at COL
Lindberg, Chris	3	(1991-94)		116	17	25	42	47	2	0	1	1	2		
Linden, Jamie	1	(1994-95)		4	0	0	0	17							
Lorito, Matt*		(2016-17)		2	0	1	1	0	_	•	^	•		165	4/8/17 DET vs. MTL
MacLean, Donal		(1997-07)		41	8	5	13	6	3	0	0	0	0	28	10/14/00 TOR vs. OTT
Manlow, Eric Mantha, Anthor		(2000-04) (2015-18)		37 150	43	44	6 87	8 107						154	3/15/16 DET at PHI
Marchenko, Ale		(2013-18)		121	43	17	21	26	6	0	0	0	10	140	1/4/14 DET at DAL
Martins, Steve				267	21	25	46	142	5	0	1	1	0	40	1/11/02 OTT at FLA
	10	(1995-06)		207	21										
May, Brad McBain, Jason	18	(1995-06) 3 (1991-10) 2 (1995-97)	1	1041	127	161	288	2248	88	4	9	13	112		ITTIOL OTT GETEN



GRIFFINS IN THE NHL

ONIT INS IN THE NILE															
				F	REGU	LAR :	SEASO	ON		P	LAYC	OFFS			
Player NHL S	easons	s (Span)	Cups	GP	G	A_	PTS	PIM	GP	G	Α_	PTS	PIM	Graduate #	NHL Debut/Return
McCarty, Darren		993-09)	4		127	161	288	1477	174	23	26	49	228	95	3/28/08 DET vs. STL
McDonell, Kent		002-04)		32	1	2	3	36		^	•	^	•		
McIlrath, Dylan		013-17)		43 7	3	2	5 2	94	1	0	0	0	0		
McIntyre, David McSorley, Marty		983-00)	2		108	251	359	3381	115	10	19	29	374		
McSween, Don		987-96)		47	3	10	13	55	113	10	13	23	3/7		
Meech, Derek*		006-13)	1		4	13	17	45	2	0	0	0	0	82	12/7/06 DET vs. STL
Metropolit, Glen*	8 (1	999-10)		407	57	102	159	148	30	1	4	5	12	13	10/2/99 WSH at FLA
Miele, Andy		011-14)		15	0	2	2	11							
Millar, Craig		996-01)		114	8	14	22	73	-	_	-	42	40	450	2/20/47 DET/AN
Miller, Drew Miller, Kelly		006-17)	1	571 1057	62 181	60 282	122 463	136 512	60	6 119	7 20	13 34	18 54	160 65	2/28/17 DET at VAN
Miller, Kevin		984-99) 988-04)		620	150	185	335	429	61	7	10	17	49	14	10/31/99 OTT at ATL
Miller, Kip		990-04)		449	74	165	239	105	25	6	11	17	23	41	1/17/02 NYI at SJ
Minard, Chris		007-10)		40	2	4	6	14							
Mowers, Mark		998-08)		278	18	44	62	70	3	0	0	0	0	61	11/19/03 DET vs. CBJ
Mueller, Chris*		010-15)		53	3	7	10	8	4	0	0	0	2	113	12/28/10 NSH vs. DAL
Mursak, Jan*		010-13)		46 33	2	2 5	4 5	8 12						112 68	12/27/10 DET at COL 2/26/04 DET at CGY
Myrvold, Anders Neil, Chris*		995-04)		1026	112	138	250	2522	95	9	10	19	204	38	10/3/01 OTT at TOR
Nelson, Jeff		994-99)		52	3	8	11	20	3	0	0	0	4	5	10/10/98 NSH vs. FLA
Nelson, Todd		991-94)		3	1	0	1	2		4	0	0	0	0	10,10,5011511151115
Nestrasil, Andrej*		014-17)		128	17	31	48	18						146	10/9/14 DET vs. BOS
Newbury, Kris		006-14)		76	4	6	10	139	3	0	0	0	2	108	12/14/09 DET vs. PHX
Norton, Brad		001-07)		124	3	8	11	287	47		_	_	_	450	42/20/4F PET . NO.
Nosek, Tomas*		015-18)		84	8	8	16	18	17	4	2	6	8	152	12/26/15 DET at NSH
Nylander, Michael Nyquist, Gustav*		992-09)		920 419	209 109	470 137	679 246	468 116	47 35	12 4	22 4	34 8	14 10	118	11/1/11 DET vs. MIN
Oliver, David		994-06)		233	49	49	98	84	10	0	0	0	2	29	11/4/00 OTT vs. CBJ
Ouellet, Xavier*		013-18)		141	5	18	23	63	1	0	0	0	0	134	10/21/13 DET vs. SJ
Paetsch, Nathan		005-10)		167	7	35	42	114	1	0	0	0	0		
Parse, Scott*	3 (2	009-12)	1	73	14	16	30	36	6	0	0	0	0	104	10/24/09 LA at PHX
Patterson, Ed		993-97)		68	3	3	6	56							
Peterson, Brent		996-99)		56	9	1	10	6	_	_	_				2/4F/00 TD + NV/
Petrovicky, Robert Picard, Michel		992-01)		208 166	27 28	38 42	65 70	118 103	2 5	0	0	0	0	9	2/15/99 TB at NYI 1/6/98 STL at SJ
Porter, Kevin		990-01)	1	249	29	29	58	60	4	0	0	0	0	150	10/10/15 PIT at ARI
Puempel, Matt		014-17)		79	10	5	15	28	7	0	•	0	•	150	10/10/13 111 46 / 111
Pulkkinen, Teemu*		013-17)		83	13	9	22	32						141	3/14/14 DET vs. EDM
Quincey, Kyle*	13 (2	005-18)		586	36	122	158	548	56	0	9	9	40	73	11/25/05 DET at ANA
Quine, Alan*		015-18)		84	6	16	22	12	10	1	4	5	2	155	4/9/16 NYI vs.PHI
Rachunek, Karel*		999-08)		371	22	118	140	227	26	1	7	8	16	15	10/31/99 OTT at ATL
Rechlicz, Joel Renouf, Dan*		008-12) 016-17)		26 1	0	1	1	105 0						162	3/27/17 DET at CAR
Richards, Travis		994-96)		3	0	0	0	2						102	SIZITIT DET at CAIL
Rissmiller, Pat		003-11)		192	18	28	46	60	30	3	4	7	10	116	2/23/11 ATL at BUF
Ritola, Mattias*		007-12)		43	4	5	9	17	2	0	0	0	0	93	3/15/08 DET vs. NSH
Rivers, Jamie		995-07)		454	17	49	66	385	15	1	1	2	8	30	11/12/00 OTT at CAR
Roberts, Dave		993-98)		125	20	33	53	85		9	0	0	0	16	
Robinson, Nathan*		003-06)		7 244	0 28	0 48	0 76	2 54	2	^	^	0	0	62	11/28/03 DET vs. NYI
Roest, Stacy Royer, Gaetan*		998-03)		3	0	46	0	2	3	0	0	0	0	55 49	2/20/03 DET vs. EDM 4/1/02 TB vs. NYR
Rumble, Darren		990-04)	1	193	10	26	36	216						35	2/6/01 STL at COL
Russo, Robbie*		016-17)		19	0	0	0	210						161	3/7/17 DET at TOR
Samuelsson, Mikael		000-14)	1	699	149	197	346	370	104	23	37	60	62		
Sarault, Yves	8 (1	994-02)		106	10	10	20	51	5	0	0	0	2	17	11/20/99 OTT at NJ
Schastlivy, Petr*		999-04)		129	18	22	40	30	1	0	0	0	0	21	1/3/00 OTT vs. NJ
Shafranov, Konstantin		996-97)		5	2	100	3	0	45	-	4.0	47	20		
Shannon, Darrin		988-98)		506	87 49	163 81	250 130	344 60	45 29	7	10 4	17 7	38 8	125	4/7/12 DET vs. CHI
Sheahan, Riley* Shevalier, Jeff		011-18) 994-00)		365 32	49	9	14	8	29	3	4	/	ð	125	4///12 DET VS. CHI
Simon, Ben		001-06		81	3	1	4	47							
Skinner, Brett		008-09)		11	0	0	0	4							
Sloan, Blake		998-04)	1		11	32	43	162	35	0	2	2	20	63	12/4/03 DAL at LA
Smith, Brendan*	7 (2	011-18)		353	17	62	79	379	39	2	8	10	44	120	11/17/11 DET at SJ
Smith, Dan		998-06)		22	0	0	0	16							
Spezza, Jason*		002-18)		989	324	564	888	525	69	22	43	65	28	50	10/24/02 OTT at BOS
Sproul, Ryan* Stafford, Garrett*		013-18)		44 7	2	10	12	12 0						145 91	4/13/14 DET at STL 2/23/08 DET at VAN
Street, Ben		007-11) 012-17)		35	0	3	3	8						163	3/28/17 DET at CAR
Sullivan, Brian		992-93)		2	0	1	1	0						103	JIZOI II DLI at CAN
Svechnikov, Evgeny*		016-18)		16	2	2	4	8						164	4/3/17 DET vs. OTT
Syvret, Danny	5 (2	005-11)		59	3	4	7	30	10	0	0	0	0	86	2/27/07 EDM vs. PHX
Tangradi, Eric	8 (2	009-16)		144	5	10	15	86	3	0	1	1	0	153	1/25/16 DET at NYI

PLAYOFFS

GRIFFINS IN THE NHL

REGULAR SEASON

		REGULAR SEASON							PLATOTTS						
Player	NHL S	easons (Span)	Cups	GP	G	Α	PTS	PIM	GP	G	Α	PTS	PIM	Graduate #	NHL Debut/Return
Tardif, Jami	e*	1 (2012-13)		2	0	0	0	0						128	2/2/13 BOS at TOR
Tatar, Toma	s*	7 (2010-18)		427	119	109	228	146	25	4	5	9	14	114	12/31/10 DET vs. NY
Tollefsen, O	le-Kristian	5 (2005-10)		163	4	8	12	296							
Tootoo, Jore	din	13 (2003-17)		723	65	96	161	1010	42	3	7	10	65	139	12/19/13 DET vs. CG
Traverse, Pa	trick	7 (1995-06)		279	14	51	65	113	6	0	0	0	2	6	10/10/98 OTT at CO
Turgeon, Do	minic*	1 (2017-18)		5	0	0	0	2						167	1/14/18 DET at CH
Ulmer, Jeff		1 (2000-01)		21	3	0	3	8							
Van Drunen	, Dave*	1 (1999-00)		1	0	0	0	0						20	12/13/99 OTT at TO
Vandermee	r, Peter*	1 (2007-08)		2	0	0	0	0						89	2/10/08 PHX vs. NSI
Vasilevski, A	llex	2 (1995-97)		4	0	0	0	2							
Vasilyev, Ar		4 (1994-99)		16	2	5	7	6						10	3/5/99 PHX vs. DE
Vauclair, Jul	ien*	1 (2003-04)		1	0	0	0	2						57	10/25/03 OTT at MT
Virtue, Terry	/	2 (1998-00)		5	0	0	0	0							
Watt, Mike		5 (1997-03)		157	15	26	41	41							
Weiss, Stepl		13 (2001-15)		732	156	267	423	341	9	3	2	5	6	147	11/24/14 DET vs. OT
White, Todo		13 (1997-11)		653	141	240	381	228	43	8	3	11	16	37	2/19/01 OTT at BU
Williams, Ja		11 (2000-12)	1		94	133	227	157	27	1	2	3	12	53	12/5/02 DET at PH
Williams, Je		5 (2005-11)		32	9	2	11	6						111	10/24/10 NYR vs. N
Wilson, Clay		5 (2007-12)		36	4	4	8	12						94	3/25/08 CBJ at NSI
Wilson, Lan	don	10 (1995-09)		375	53	66	119	352	13	1	1	2	20	97	11/22/08 DAL vs. AN
Coach	ині с	Seasons (Span)	Cuns	GP	G	Α	PTS	PIM	GP	G	Α	PTS	PIM	Graduato #	NHL Debut/Return
Allison, Dave		1 (1983-84)	cups	3	0	0	0	12	- Gi			113	I IIVI	Graduate #	WILL DEDUCTIE CUIT
Cassidy, Brud		6 (1983-90)		36	4	13	17	10	1	0	0	0	0		
Charron, Gu		12 (1969-81)		734	221	309	530	146				-			
Cichocki, Chi		4 (1985-89)		68	11	12	23	27							
Cole. Dantor		7 (1989-96)	1	318	58	60	118	125	1	0	0	0	0		
Fraser, Curt		12 (1978-90)		704	193	240	433	1306	65	15	18	33	198		
King, Derek		14 (1986-00)		830	261	351	612	417	47	4	17	21	24		
Knuble, Mike	۵.	16 (1996-13)	1		278	270	548	641	65	14	16	30	38	127	1/26/13 PHI at FLA
Miller, Kelly	-	15 (1984-99)		1057	181	282	463	512	119	20	34	54	65		
Nelson, Todo	4	2 (1991-94)		3	1	0	1	2	4	0	0	0	0		
Paek, Jim	•	5 (1990-95)	2	_	5	29	34	155	27	1	4	5	8		
Simon, Ben		4 (2001-06)		81	3	1	4	47	21		7	- 3	0		
Stothers, Mil	/ 0	4 (1984-88)		30	0	2	2	65	5	0	0	0	11		
Stotriers, Will	\C	4 (1304-00)		30	U	2	2	03	3	U	U	U	- 11		

Bold = Registered at least one NHL game after playing for the Griffins

Italics = Had name engraved on the Stanley Cup after playing for Grand Rapids

71 14 11 25 72

* = Made NHL debut after playing for the Griffins

(cs) = Joined the Griffins on a conditioning stint from his NHL club

3 (2000-03)

By the Numbers:

Tapper, Brad

- * A Griffins alumnus has had his name engraved on the Stanley Cup in six of the last 11 years (2008-2011; 2013; 2016) and in eight of the last 14 seasons.
- * Three Griffins head coaches Guy Charron, Bruce Cassidy and Jeff Blashill moved on to the NHL after winning Coach of the Year honors in Grand Rapids, while three assistant coaches eventually advanced to coaching positions in the NHL (Curtis Hunt, Kelly Miller and Todd Nelson).
- * 15 former Griffins were on the playoff roster of the 2008 Stanley Cup champion Detroit Red Wings, nine of whom had their names engraved on the Cup: Niklas Kronwall, Jiri Hudler, Valtteri Filppula, Brett Lebda, Darren Helm, Tomas Kopecky, Darren McCarty, Derek Meech and Chris Osgood.
- * 30 Griffins players have had their names engraved on the Stanley Cup at some point during their careers, including 16 who earned the honor after playing for Grand Rapids.
- * All 31 NHL teams have had a former Griffin play for them at some point.
- * 37 Griffins alumni logged ice time with 12 NHL teams during the 2017-18 season.
- * 94 players have made their NHL debuts after first playing for the Griffins, including 64 who made their debut during the same season they played in Grand Rapids.
- * 168 Griffins players have gone on to play in the NHL, including 21 goalies and 147 skaters.

AMERICAN HOCKEY LEAGUE



One Monarch Place Suite 2400 Springfield, MA 01144 theahl.com (413) 781-2030

President and CEO

Executive Vice President, Marketing

and Business Development

Executive Vice President, Hockey Operations

Vice President, Communications

Vice President, Licensing and Corporate Sales

Vice President, Hockey Administration

Vice President, Team Business Services
Director, Finance and Administration

Director, Creative Services

Manager, Marketing Services

Manager, Business Analytics

Manager, Digital and Social Media

Manager, Hockey Administration Coordinator, Marketing Services **David Andrews**

Chris Nikolis

Michael Murray

Jason Chaimovitch

Sean Lavoine

Melissa Caruso

Chris Spano

Drew Griffin

Nolan Richter

Sean Smith

Emily Vance

Hannah Bevis

Casey Litwack

Rachel Bartosz

2018-19 ALIGNMENT WESTERN CONFERENCE

Central Division

Grand Rapids Griffins (DET)

Chicago Wolves (VGK)

Iowa Wild (MIN)

Manitoba Moose (WPG)

Milwaukee Admirals (NSH)

Rockford IceHogs (CHI)

San Antonio Rampage (STL)

Texas Stars (DAL)

Pacific Division

Bakersfield Condors (EDM)

Colorado Eagles (COL)

Ontario Reign (LA)

San Diego Gulls (ANA)

San Jose Barracuda (SJ)

Stockton Heat (CGY)

Tucson Roadrunners (ARI)

EASTERN CONFERENCE

Atlantic Division

Bridgeport Sound Tigers (NYI)

Charlotte Checkers (CAR)

Hartford Wolf Pack (NYR)

Hershey Bears (WSH)

Lehigh Valley Phantoms (PHI)

Providence Bruins (BOS)

Springfield Thunderbirds (FLA)
Wilkes-Barre/Scranton Penguins (PIT)

North Division

Belleville Senators (OTT)

Binghamton Devils (NJ)

Cleveland Monsters (CBJ)

Laval Rocket (MTL)
Rochester Americans (BUF)

Rochester Americans (

Syracuse Crunch (TB)

Toronto Marlies (TOR)

Utica Comets (VAN)

2018-19 CALDER CUP PLAYOFF FORMAT

The top four teams in each division ranked by points percentage (points earned divided by points available) will qualify for the 2019 Calder Cup Playoffs.

- 1. Division Semifinals Best of Five Within each division, the first-place team plays the fourth-place team, while the second-place team faces the third-place team.
- 2. Division Finals Best of Seven
- 3. Conference Finals Best of Seven The winners of the Central and Pacific Divisions will play for the Western Conference title, while the champions of the Atlantic and North Divisions will face off for the Eastern Conference crown.
- 4. Calder Cup Finals Best of Seven





BAKERSFIELD CONDORS

1001 Truxtun Avenue Bakersfield, CA 93301 bakersfieldcondors.com Phone: (661) 324-7825

President: SVP Hockey Operations, Edmonton Oilers: Head Coach: Assistant Coaches:

Athletic Trainer: Equipment Manager: Communications: Broadcaster: Matthew Riley

Craig MacTavish Jay Woodcroft Jean-Francois Houle, Dave Manson Chad Drown Al Oman Kevin Bartl, Ryan Holt Ryan Holt Home Arena:
Capacity:
Began Play:
Entered AHL:
Calder Cups:
Seasons in Playoffs:
Conference:
Division:
Time Zone:

Affiliation:

Team Colors:

Rabobank Arena 8,751 1998-99 (WCHL) 2015-16 None 0 of 3 Western Pacific Pacific Edmonton Oilers

Blue, Orange, Grey

2017-18 Home Attendance: 164,153 (4,828 avg. – 21st in AHL) 2017-18 Regular Season Record: 31-27-9-1, 72 pts., 0.529 (7th in Pacific Division/13th in Western Conference/21st in AHL) 2018 Playoff Record: Did not qualify

2018-19 VS. CONDORS ALL-TIME SERIES VS. CONDORS

No games scheduled

	Home					Roa	nd		Totals				
Season	W	L	OTL	SOL	W	L	OTL	SOL	W	L	OTL	SOL	
2015-16	0	1	0	0	0	1	0	0	0	2	0	0	
TOTALS	0	1	0	0	0	1	0	0	0	2	0	0	



BELLEVILLE SENATORS

265 Cannifton Road Belleville, ON K8N 4V8 bellevillesens.com Phone: (613) 967-8067

President: General Manager: Head Coach: Assistant Coaches: Athletic Therapist: Equipment Manager: Communications: Broadcaster: Eugene Melnyk Pierre Dorion Troy Mann Paul Boutilier, Ryan Murphy Craig Belfer Matthew Mitchell Roger Lajoie Jack Miller Home Arena: Capacity: Entered AHL: Calder Cups: Seasons in Playoffs: Conference: Division: Time Zone: Affiliation: Team Colors: CAA Arena 4,350 2017-18 None 0 of 1 Eastern North Eastern Ottawa Senators Red, Black

2017-18 Home Attendance: 137,102 (3,608 avg. – 30th in AHL) 2017-18 Regular Season Record: 29-42-2-3, 63 pts., 0.414 (6th in North Division/14th in Eastern Conference/28th in AHL) 2018 Playoff Record: Did not qualify

2018-19 VS. SENATORS

10/26 @ Belleville 7 p.m. 10/27 @ Belleville 7 p.m. 1/11 BELLEVILLE 7 p.m. 1/12 BELLEVILLE 7 p.m.



BINGHAMTON DEVILS

1 Stuart Street, 3rd Floor Binghamton, NY 13901 binghamtondevils.com Phone: (607) 722-7367

Chief Executive Officer: General Manager: Head Coach: Assistant Coaches: Athletic Trainer: Equipment Manager: Media Relations/Broadcaster:

Scott O'Neil Tom Fitzgerald Mark Dennehy Sergei Brylin, Ryan Parent Scott Stanhibel Brian Sersch Rob Lippolis Home Arena:

Capacity:
Entered AHL:
Calder Cups:
Seasons in Playoffs:
Conference:
Division:

Time Zone:

Affiliation:

None 4 of 12 Eastern North Eastern New Jersey Devils Red, Black

Memorial Arena

4.696

Floyd L. Maines Veterans

2006-07 (as Lowell Devils)

2017-18 Home Attendance: 148,031 (3,896 avg. – 28th in AHL) Team Colors: 2017-18 Regular Season Record: 25-38-9-4, 63 pts., 0.414 (5th in North Division/13th in Eastern Conference/27th in AHL) 2018 Playoff Record: Did not qualify

2018-19 VS. DEVILS

No games scheduled



BRIDGEPORT SOUND TIGERS

600 Main Street Bridgeport, CT 06604 soundtigers.com Phone: (203) 345-2300

Owners:
Senior Vice President:
General Manager:
Head Coach:
Assistant Coaches:
Athletic Trainer:
Equipment Manager:
Communications/Broadcaster:

Jon Ledecky, Scott Malkin Michael Picker Chris Lamoriello Brent Thompson Eric Boguniecki, Matt Carkner Matt Hunter Jason McGrath Alan Fuehring Home Arena: Capacity: Entered AHL: Calder Cups: Seasons in Playoffs: Conference: Division: Time Zone: Affiliation: Team Colors: Webster Bank Arena 8,412 2001-02 None 8 of 17 Eastern Atlantic Eastern New York Islanders

Orange, Blue

2017-18 Home Attendance: 148,868 (3,918 avg. – 25th in AHL) 2017-18 Regular Season Record: 36-32-5-3, 80 pts., 0.526 (5th in Atlantic Division/9th in Eastern Conference/22nd in AHL) 2018 Playoff Record: Did not qualify

2018-19 VS. SOUND TIGERS





CHARLOTTE CHECKERS

210 E. Trade Street, Suite E480 Charlotte, NC 28202 gocheckers.com Phone: (704) 342-4423

Owner/CEO: Chief Operating Officer: Senior VP of Hockey Business Operations: Head Coach: Assistant Coach: Athletic Trainer: Equipment Managers: Communications:

Broadcaster:

Michael A. Kahn Tera Black

Derek Wilkinson Mike Vellucci Ryan Warsofsky Bryn-Marc Conaway Steve Latin, Donny White Paul Branecky,

Nicholas Niedzielski Jason Shaya Home Arena: Capacity: Began Play:

Entered AHL: Calder Cups: Seasons in Playoffs: Conference:

Division: Time Zone: Affiliation: Team Colors: Bojangles' Coliseum 8,300

1993-94 (ECHL) 2010-11

None 4 of 8 Eastern Atlantic Eastern

Carolina Hurricanes Red, Black, Silver

2017-18 Home Attendance: 238,266 (6,440 avg. – 11th in AHL) 2017-18 Regular Season Record: 46-26-1-3, 96 pts., 0.632

(3rd in Atlantic Division/5th in Eastern Conference/6th in AHL)

2018 Playoff Record: 4-4 (defeated Wilkes-Barre/Scranton 3-0 in Atlantic Division Semifinals; lost to Lehigh Valley 1-4 in Atlantic Division Finals)

2018-19 VS. CHECKERS ALL-TIME SERIES VS. CHECKERS

	Home					Ro	ad			Totals				
Season	W	L	OTL	SOL	W	L	OTL	SOL	V	/ L	OTL	SOL		
2011-12	0	2	0	0	0	2	0	0	(4	0	0		
2012-13	1	1	0	0	1	1	0	0	2	2	0	0		
2013-14	1	1	0	0	1	1	0	0	2	2	0	0		
2014-15	2	2	0	0	3	0	0	1	5	2	0	1		
2015-16	2	2	0	0	3	1	0	0	5	3	0	0		
2016-17	2	2	0	0	2	2	0	0	4	4	0	0		
TOTALS	8	10	0	0	10	7	0	1	1	3 17	0	1		



CHICAGO WOLVES

2301 Ravine Way Glenview, IL 60025 chicagowolves.com Phone: (847) 724-4625

Chairman of the Board: President of Business Operations: General Manager: Assistant General Manager: Senior Advisor/Director of Hockey Operations: Head Coach: Assistant Coaches:

Athletic Trainer: Equipment Manager: Public Relations: Broadcasters: Don Levin Mike Gordon Wendell Young Bill Bentley

Gene Ubriaco Rocky Thompson Chris Dennis, Bob Nardella Kevin Kacer Ryan Shoufer Lindsey Willhite

Jason Shaver, Bill Gardner

Home Arena: Capacity: Began Play: Entered AHL: Calder Cups: Seasons in Playoffs: Conference: Division: Time Zone: Affiliation:

16,692 1994-95 (IHL) 2001-02 Two (2002, 2008) 12 of 17 Western Central Central Vegas Golden Knights Burgundy, Gold, Black

Totals

Allstate Arena

Team Colors:

2017-18 Home Attendance: 302,742 (7,967 avg. – 5th in AHL) 2017-18 Regular Season Record: 42-23-7-4, 95 pts., 0.625 (1st in Central Division/2nd in Western Conference/8th in AHL) 2018 Playoff Record: 0-3 (lost to Rockford 0-3 in Central Division Semifinals)

2018-19 VS. WOLVES

10/13	@ Chicago	8 p.m.
10/20	CHICAGO	7 p.m.
11/24	@ Chicago	8 p.m.
11/28	CHICAGO	7 p.m.
1/16	@ Chicago	8 p.m.
2/10	CHICAGO	4 p.m.
2/23	@ Chicago	8 p.m.
3/29	CHICAGO	7 p.m.

ALL-TIME SERIES VS. WOLVES

	Home						Koad						lotais				
Season	W	L	T		SOL	W	L	T	OTL	SOL	W	L	T		SOL		
1996-97	1	0			0	2	1			0	3	1			0		
1997-98	1	1			1	1	0			0	2	1			1		
1998-99	2	0			0	0	3			0	2	3			0		
1999-00	0	0			1	2	0			0	2	0			1		
2000-01	3	1		0	0	3	1		0	0	6	2		0	0		
2001-02	4	2	0	0		3	3	0	0		7	5	0	0			
2002-03	1	1	2	0		2	1	0	1		3	2	2	1			
2003-04	4	1	0	0		2	3	0	0		6	4	0	0			
2004-05	1	4		0	0	4	1		0	0	5	5		0	0		
2005-06	1	0		1	0	1	1		0	0	2	1		1	0		
2006-07	2	0		0	0	0	2		0	0	2	2		0	0		
2007-08	0	1		1	0	1	1		0	0	1	2		1	0		
2008-09	2	0		0	0	1	1		0	0	3	1		0	0		
2009-10	1	2		0	0	0	3		0	0	1	5		0	0		
2010-11	1	2		0	0	2	1		0	0	3	3		0	0		
2011-12	1	1		0	0	0	1		1	0	1	2		1	0		
2012-13	3	1		0	0	4	0		0	0	7	1		0	0		
2013-14	3	2		0	0	2	3		0	0	5	5		0	0		
2014-15	1	2		1	0	3	1		0	0	4	3		1	0		
2015-16	3	0		1	0	3	1		0	0	6	1		1	0		
2016-17	4	1		0	0	4	1		0	0	8	2		0	0		
2017-18	1_	3		0	0	1	2		0	1	2	5		0	1		
TOTALS	40	25	2	4	2	41	31	0	2	1	81	56	2	6	3		
AHL TOTAL	.S 33	23	2	4	0	33	26	0	2	1	66	49	2	6	1		

Playoffs	Home		Road		Totals
Year	W	L	W	L	W L
2000 - TCF (IHL)	1	2	1	2	2 4
2002 - WCS	1	2	1	1	2 3
2003 - WCS	2	0	2	0	4 0
2004 - WDS	0	2	0	2	0 4
2017 - CDF	2	0	2	1	4 1
TOTALS	6	6	6	6	12 12
AHL TOTALS	5	4	5	4	10 8



CLEVELAND MONSTERS



One Center Ice Cleveland, OH 44115 clevelandmonsters.com Phone: (216) 420-0000

Sr. VP of Franchise Operations/ COO: General Manager:

Head Coach: Assistant Coaches:

Athletic Trainer: Equipment Manager: Communications:

Broadcaster:

Dan Gilbert

Mike Ostrowski Bill Zito John Madden Steve McCarthy, Carey Krug Tom Bourdon Dustin Halstead

Pam Frasco, Tony Brown, Jeff Elston Tony Brown

Home Arena: Capacity:

Entered AHL: Calder Cups: Seasons in Playoffs: Conference: Division: Time Zone:

Affiliation: Team Colors: Quicken Loans Arena 19,665 (10,025 lower bowl)

2007-08 One (2016) 2 of 11 Eastern North Eastern

Columbus Blue Jackets Black, Wine, Gold

2017-18 Home Attendance: 349,503 (9,197 avg. - 2nd in AHL) 2017-18 Regular Season Record: 25-41-7-3, 60 pts., 0.395

(7th in Central Division/15th in Western Conference/29th in AHL)

2018 Playoff Record: Did not qualify

2018-19 VS. MONSTERS

11/4 @ Cleveland 5 p.m. 12/19 CLEVELAND 7 p.m. 12/28 @ Cleveland 7 p.m. 12/29 CLEVELAND 7 p.m.

ALL-TIME SERIES VS. MONSTERS*

		Н	ome				Road			Ţ	otals		
Season	W	L	OTL	SOL	W	L	OTL	SOL	W	L	OTL	SOL	
2007-08	4	1	0	0	2	2	0	1	6	3	0	1	
2008-09	2	2	0	0	2	0	1	1	4	2	1	1	
2009-10	3	1	0	0	1	2	0	1	4	3	0	1	
2010-11	2	2	0	0	1	2	0	1	3	4	0	1	
2011-12	3	0	0	0	1	1	1	0	4	1	1	0	
2012-13	2	0	0	1	2	1	0	0	4	1	0	1	
2013-14	0	2	0	0	1	0	0	1	1	2	0	1	
2014-15	2	2	1	0	3	2	0	0	5	4	1	0	
2015-16	4	2	0	0	3	2	0	1	7	4	0	1	
2016-17	4	1	0	1	2	2	1	1	6	3	1	2	
2017-18	3	1	0	0	3	0	0	1	6	1	0	11	
TOTALC	20	11	4	2	21	4.4	-		EO	20	4	10	

Playoffs	Hon	ne	Road	Totals
Year	W	L	W L	W L
2016 - CDF	1	2	1 2	2 4
TOTALS	1	2	1 2	2 4

^{*} Lake Erie Monsters (2007-16)



COLORADO EAGLES

1625 Pelican Lakes Point, Suite 100 Windsor, CO 80550 coloradoeagles.com (970) 686-7468

President: General Manager: Head Coach: Assistant Coaches: Athletic Trainer: Equipment Manager: Media Relations/Broadcaster: Chris Stewart Craig Billington Greg Cronin Aaron Schneekloth, Rvan Tobler **Brent Woodside** Tony Devnzer Kevin McGlue

Home Arena: Capacity: Began Play: Entered AHL: Conference:

Division: Time Zone: Affiliation: Team Colors: **Budweiser Events Center** 5.289 2003-04 (CHL) 2018-19

Western **Pacific** Mountain Colorado Avalanche Red, Yellow, Blue

2018-19 VS. EAGLES



HARTFORD WOLF PACK

One Civic Center Plaza Hartford, CT 06103 hartfordwolfpack.com Phone: (860) 249-6333

Governor: General Manager: Assistant GM: Head Coach: Assistant Coach: Athletic Trainer: Equipment Manager: Public Relations/Broadcaster: Glen Sather Chris Drury Pat Boller Keith McCambridge Joe Mormina Brian Fairbrother Russell Holdredge Bob Crawford Home Arena: Capacity: Entered AHL: Calder Cups: Seasons in Playoffs: Conference: Division: Time Zone:

Affiliation: Team Colors: XL Center 15,635 1997-98 One (2000) 15 of 21 Eastern Atlantic Eastern New York Rangers Navy Blue. Red. Silver

2017-18 Home Attendance: 157,243 (4,138 avg. – 23rd in AHL) 2017-18 Regular Season Record: 34-33-6-3, 77 pts., 0.507

(6th in Atlantic Division/10th in Eastern Conference/24th in AHL) 2018 Playoff Record: Did not qualify

2018-19 VS. WOLF PACK

No games scheduled

ALL-TIME SERIES VS. WOLF PACK

		Home				Road					Totals			
Season	W	L	OTL	SOL	W	L	OTL	SOL	W	L	OTL	SOL		
2008-09	1	0	0	0	0	1	0	0	1	1	0	0		
TOTALS	1	0	0	0	0	1	0	0	1	1	0	0		



HERSHEY BEARS

550 West Hersheypark Drive Hershey, PA 17033 hersheybears.com Phone: (717) 534-3380

President/CEO: VP of Hockey Operations: Head Coach: Assistant Coaches:

Head Trainer: Equipment Manager: Media Relations/Broadcaster: John Lawn Bryan Helmer Spencer Carbery Patrick Wellar, Mike Eastwood Murphy Luatua Josh Carter Zack Fisch Home Arena: Capacity: Entered AHL: Calder Cups: Giant Center 10,500 1938-39

11 (1947, 1958, 1959, 1969, 1974, 1980, 1988, 1997, 2006, 2009, 2010) 67 of 80

Seasons in Playoffs: 67 of 80
Conference: Eastern
Division: Atlantic
Time Zone: Eastern

Affiliation: Washington Capitals Team Color: Chocolate Brown

2017-18 Home Attendance: 345,748 (9,099 avg. – 3rd in AHL) 2017-18 Regular Season Record: 30-37-4-5, 69 pts., 0.454 (8th in Atlantic Division/12th in Eastern Conference/ 26th in AHL)

2018 Playoff Record: Did not qualify

2018-19 VS. BEARS

10/12 HERSHEY 7 p.m. 1/5 @ Hershey 7 p.m.

ALL-TIME SERIES VS. BEARS

	Home						ad		Totals						
Season	W	L	Т	OTL	SOL	W	L	Т	OTL	SOL	W	L	Т	OTL	SOL
2001-02	1	0	0	0		1	0	0	0		2	0	0	0	
2002-03	1	0	0	0		1	0	0	0		2	0	0	0	
2005-06	1	0		0	0	1	0		0	0	2	0		0	0
2017-18	0	1		0	0	1	0		0	0	1	1		0	0
TOTALS	3	1		0	0	4	n		0	0	7	1		0	0





IOWA WILD

730 Third Street Des Moines, IA 50309 iowawild.com Phone: (515) 564-8700

General Manager: President: Head Coach: Associate Coach: Assistant Coach: Athletic Trainer: Equipment Manager: Communications: Broadcaster:

Tom Kurvers Todd Frederickson Tim Army David Cunniff Brett McLean Masa Takaiwa Mike Lefczik Alexi Spector, Jacob Born Joe O'Donnell

Capacity: Entered AHL: Calder Cups: Seasons in Playoffs: Conference: Division: Time Zone: Affiliation: Team Colors:

Home Arena:

Wells Fargo Arena 8.356 2013-14 None 0 of 5 Western Central Central Minnesota Wild Green, Red, Gold

2017-18 Home Attendance: 233,803 (6,153 avg. - 12th in AHL) 2017-18 Regular Season Record: 33-27-10-6, 82 pts., 0.539 (5th in Central Division/11th in Western Conference/19th in AHL) 2018 Playoff Record: Did not qualify

2018-19 VS.WILD

11/2	IOWA	7 p.m.
11/26	@ lowa	8 p.m.
12/8	@ lowa	8 p.m.
3/8	IOWA	7 p.m.
3/26	@ lowa	8 p.m.
4/10	IOWA	7 p.m.

ALL-TIME SERIES VS. WILD

	Home			!		Ro	oad			Totals				
Season	W	L	OTL	SOL	W	L	OTL	SOL	W	L	OTL	SOL		
2013-14	3	2	0	0	5	0	0	0	8	2	0	0		
2014-15	2	0	0	0	2	0	0	0	4	0	0	0		
2015-16	4	0	0	0	2	2	0	0	6	2	0	0		
2016-17	2	1	0	1	3	1	0	0	5	2	0	1		
2017-18	3	2	0	0	3	2	0	0	6	4	0	0		
TOTALS	14	5	0	1	15	5	0	0	29	10	0	1		



LAVAL ROCKET

1950 rue Claude-Gagne Laval, QC H7N 5H9 rocketlaval.com Phone: (855) 595-2200

VP of Hockey Operations: Director of Player Personnel: Head Coach: Assistant Coaches: Athletic Therapist: Equipment Manager: Communications: Broadcaster:

John Sedgwick Larry Carriere Joel Bouchard Daniel Jacob, Alex Burrows Seasons in Playoffs: Glenn Kinney Eric Levesque **Charles Saindon-Courtois** Sean Campbell

Home Arena: Capacity: Entered AHL: Calder Cups: Conference: Division: Time Zone: Affiliation: Team Colors:

Place Bell 10.062 2017-18 None 0 of 1 Eastern North Eastern Montreal Canadiens Blue, Red

2017-18 Home Attendance: 254,251 (6,691 avg. - 9th in AHL) 2017-18 Regular Season Record: 24-42-7-3, 58 pts., 0.382 (7th in North Division/15th in Eastern Conference/30th in AHL) 2018 Playoff Record: Did not qualify

2018-19 VS. ROCKET



LEHIGH VALLEY PHANTOMS

701 Hamilton Street Allentown, PA 18101 lehighvalleyphantoms.com Phone: (610) 224-4625

Co-Owners:
Manager of Hockey Operations:
Head Coach:
Assistant Coach:
Athletic Trainer:
Equipment Manager:
Media Relations:
Broadcaster:

Rob Brooks, Jim Brooks Bill Downey Scott Gordon Kerry Huffman Brian Grogesky Andy Rannells Russ Hryvnak Bob Rotruck

Home Arena: Capacity: Entered AHL: Calder Cups: Seasons in Playoffs: Conference: Division:

Time Zone:

Affiliation:

Team Colors:

PPL Center 8,420 1996-97 (as Philadelphia Phantoms) Two (1998, 2005) 12 of 22 Eastern Atlantic Eastern Philadelphia Flyers Orange, Black

2017-18 Home Attendance: 299,250 (7,875 avg. – 7th in AHL) 2017-18 Regular Season Record: 47-19-5-5, 104 pts., 0.684

(1st in Atlantic Division/2nd in Eastern Conference/2nd in AHL)
2018 Playoff Record: 7-6 (defeated Providence 3-1 in Atlantic Division Semifinals:

defeated Charlotte 4-1 in Atlantic Division Finals; lost to Toronto 0-4 in Eastern Conference Finals)

2018-19 VS. PHANTOMS ALL-TIME SERIES VS. PHANTOMS*

	Home								Ro	ad			Totals				
Season		W	L	Т	OTL	SOL	W	L	Т	OTL	SOL	W	L	Т	OTL	SOL	
2002-03		1	0	0	0		1	0	0	0		2	0	0	0		
2003-04		0	1	0	0		1	0	0	0		1	1	0	0		
2004-05		0	1		0	0	1	0		0	0	1	1		0	0	
2005-06		1	0		0	0	0	1		0	0	1	1		0	0	
2006-07		1	0		0	0	1	0		0	0	2	0		0	0	
2008-09		1	0		1	0	0	2		0	0	1	2		1	0	
TOTALS		4	2		1	0	4	3		0	0	8	5		1	0	

^{*} Philadelphia Phantoms (2002-09)



MANITOBA MOOSE

3969 Portage Avenue Winnipeg, MB R3K 1W4 moosehockey.com Phone: (204) 987-7825

Executive Chairman: General Manager: Senior Director of Hockey Operations: Head Coach: Assistant Coaches:

Athletic Trainer: Equipment Manager: Communications:

Broadcaster:

Mark Chipman Craig Heisinger

Brad Andrews Pascal Vincent Eric Dubois, Marty Johnston Jake Wolff Graham Watt Daniel Fink, Colin Peterson Mitch Peacock Home Arena: Capacity: Began Play: Entered AHL:

Re-Entered AHL: Calder Cups: Seasons in Playoffs: Conference: Division: Time Zone: Affiliation: Team Colors: Bell MTS Place 8,812 1994-95 (IHL) 2001-02 (played through 2010-11) 2015-16 None 10 of 13 Western Central Central Winnipeg Jets

Blue, Grey

Totale

2017-18 Home Attendance: 200,530 (5,277 avg. – 18th in AHL)
2017-18 Regular Season Record: 42-26-4-4, 92 pts., 0.605
(3rd in Central Division/4th in Western Conference/10th in AHL)
2018 Playoff Record: 3-6 (defeated Grand Rapids 3-2 in Central Division Semifinals; lost to Rockford 0-4 in Central Division Finals)

2018-19 VS. MOOSE

4/12	MANITOBA	7 p.m.
2/6	MANITOBA	7 p.m.
1/23	MANITOBA	7 p.m.
12/22	@ Manitoba	3 p.m.
12/21	@ Manitoba	8 p.m.
11/17	MANITOBA	7 p.m.
11/10	@ Manitoba	7 p.m.
11/8	@ Manitoba	8 p.m.

ALL-TIME SERIES VS. MOOSE

			поі	me				RΟ	au				106	ais	
Season	W	L	T	OTL	SOL	W	L	T	OTL	SOL	W	L	<u>T</u>	OTL	SOL
1996-97	1	0			0	0	0			0	1	0			0
1997-98	2	0			1	1	1			0	3	1			1
1998-99	0	1			1	0	1			0	0	2			1
1999-00	2	0			0	3	0			0	5	0			0
2000-01	1	2		0	1	1	2		0	0	2	4		0	1
2001-02	3	1	0	0		3	1	0	0		6	2	0	0	
2002-03	2	0	0	0		2	0	0	0		4	0	0	0	
2003-04	1	0	1	0		1	1	0	0		2	1	1	0	
2004-05	1	1		0	0	1	1		0	0	2	2		0	0
2005-06	2	1		0	1	3	1		0	0	5	2		0	1
2006-07	2	1		0	1	0	2		0	2	2	3		0	3
2007-08	3	1		0	0	2	2		0	0	5	3		0	0
2008-09	1	1		0	0	1	1		0	0	2	2		0	0
2009-10	1	0		1	0	1	1		0	0	2	1		1	0
2010-11	1	1		0	0	2	0		0	0	3	1		0	0
2015-16	2	0		0	0	1	1		0	0	3	1		0	0
2016-17	2	0		0	0	1	1		0	0	3	1		0	0
2017-18	2	2		0	0	4	0		0	0	6	2		0	0
TOTALS	29	12	1	1	5	27	16	0	0	2	56	28	1	1	7
AHL TOTAL	S 23	9	1	1	2	22	12	0	0	2	45	21	1	1	4

Playoffs	Ho	me	Road	Totals			
Year	W	L	W L	W L			
2006 - NDF	2	2	2 1	4 3			
2007 - NDS	2	1	1 3	3 4			
2009 - NDF	0	2	0 2	0 4			
2018 - CDS	1	2	1 1	2 3			
TOTALS/AHL TOTALS	5	7	4 7	9 14			



MILWAUKEE ADMIRALS

510 W. Kilbourn Ave., Suite B Milwaukee, WI 53203 milwaukeeadmirals.com Phone: (414) 227-0550

Governor: President: General Manager: Head Coach: Assistant Coaches: Athletic Trainer: Equipment Manager: Communications:

Broadcaster:

Harris Turer Jon Greenberg Scott Nichol Karl Taylor Scott Ford, Greg Rallo Doug Agnew Kris Steirwalt Charlie Larson Aaron Sims

Home Arena:

Capacity: Began Play: Entered AHL: Calder Cups: Seasons in Playoffs: Conference: Division: Time Zone: Affiliation:

UW-Milwaukee Panther Arena 9 450 1977-78 (IHL) 2001-02 One (2004) 14 of 17 Western Central Central Nashville Predators

Team Colors: Navy Blue, Ice Blue, Grav

2017-18 Home Attendance: 210,735 (5,546 avg. - 15th in AHL) 2017-18 Regular Season Record: 38-32-4-2, 82 pts., 0.539

(6th in Central Division/12th in Western Conference/20th in AHL) 2018 Playoff Record: Did not qualify

2018-19 VS. ADMIRALS

11/3 MILWAUKEE 7 p.m. MILWAUKEE 7 p.m. 11/23 12/11 @ Milwaukee 8 p.m. 12/15 MILWAUKEE 7 p.m.

@ Milwaukee 8 p.m. 1/9 MILWAUKEE 7 p.m. 1/19 3/9 @ Milwaukee 8 p.m. 3/16 @ Milwaukee 7 p.m. MILWAUKEE 4 p.m. 3/31 4/13 @ Milwaukee 7 p.m.

ALL-TIME SERIES VS. ADMIRALS

			Но						oad			1	Γota		
Season	W	L	_T_	OTL	SOL	W	L	T	OTL	SOL	W	L	T	OTL	SOL
1996-97	0	0			0	0	1			0	0	1			0
1997-98	1	0			0	0	1			1	1	1			1
1998-99	2	1			0	1	4			0	3	5			0
1999-00	4	1			0	2	1			1	6	2			1
2000-01	4	1		0	0	4	0		1	1	8	1		1	1
2001-02	4	1	1	0		2	1	3	0		6	2	4	0	
2002-03	1	1	1	0		1	1	1	0		2	2	2	0	
2003-04	3	1	0	0		2	1	1	0		5	2	1	0	
2004-05	2	2		0	0	2	2		0	0	4	4		0	0
2005-06	3	1		0	0	3	1		0	0	6	2		0	0
2006-07	1	2		1	0	1	1		2	0	2	3		3	0
2007-08	1	2		0	1	1	3		0	0	2	5		0	1
2008-09	2	2		0	0	0	3		1	0	2	5		1	0
2009-10	2	1		0	0	2	1		0	0	4	2		0	0
2010-11	1	2		0	1	2	2		0	0	3	4		0	1
2011-12	1	1		0	0	1	0		0	1	2	1		0	1
2012-13	1	3		0	0	2	1		0	1	3	4		0	1
2013-14	4	1		0	0	3	2		0	0	7	3		0	0
2014-15	4	1		0	0	3	1		1	0	7	2		1	0
2015-16	4	0		0	0	1	3		0	0	5	3		0	0
2016-17	3	3		0	0	4	2		0	0	7	5		0	0
2017-18	2	2		1	0	5	0		0	0	7	2		1	0
TOTALS	50	29	2	2	2	42	32	5	5	5	92	61	7	7	7
AHL TOTAL	5 39	26	2	2	2	35	25	5	4	2	74	51	7	6	4

Playoffs	Hor	ne	Road	Totals
Year	W	L	W L	W L
2006 - WCF	0	2	0 2	0 4
2016 - CDS	1	0	2 0	3 0
2017 - CDS	2	0	1 0	3 0
TOTALS/AHL TOTALS	3	2	3 2	6 4





ONTARIO REIGN

901 Via Piemonte, Suite 370 Ontario, CA 91764 ontarioreign.com Phone: (909) 941-7825

General Manager: President: Head Coach: Assistant Coaches: Athletic Trainer: Equipment Manager: Communications: Broadcaster:

Richard Seelev Darren Abbott Mike Stothers David Bell, Jaroslav Modry Jeff Andrews Luke Eichas Zach Doolev Cameron Close

Home Arena: Capacity: Began Play: Entered AHL: Calder Cups: Seasons in Playoffs: Conference: Division: Time Zone: Affiliation: Team Colors:

Citizens Business Bank Arena 9,491 2008-09 (ECHL) 2015-16 None 3 of 3 Western Pacific Pacific Los Angeles Kings Ontario Black, Ontario Flat Aluminum

2017-18 Home Attendance: 259,956 (7,646 avg. – 8th in AHL) 2017-18 Regular Season Record: 36-25-4-3, 79 pts., 0.581 (3rd in Pacific Division/6th in Western Conference/13th in AHL) 2018 Playoff Record: 1-3 (lost to Texas 1-3 in Pacific Division Semifinals)

2018-19 VS. REIGN

11/16 ONTARIO 7 p.m. 4/3 @ Ontario 10 p.m.



PROVIDENCE BRUINS

1 LaSalle Square Providence, RI 02903 providence bruins.com Phone: (401) 273-5000

Owner: General Manager: Chief Executive Officer: Head Coach: Assistant Coach: Athletic Trainer: Equipment Manager: Public Relations:

H. Larue Renfroe John Ferguson Jeff Fear Jay Leach Trent Whitfield Mark Grotzinger Anthony Pelleccione Eddie Pannone

Home Arena:

Team Colors:

Capacity: Entered AHL: Calder Cups: Seasons in Playoffs: Conference: Division: Time Zone: Affiliation:

Dunkin' Donuts Center Providence

11 075 1992-93 One (1999) 21 of 26 Fastern Atlantic Fastern **Boston Bruins** Black, Gold

2017-18 Home Attendance: 317,563 (8,357 avg. - 4th in AHL) 2017-18 Regular Season Record: 45-26-3-2, 95 pts., 0.625 (4th in Atlantic Division/6th in Eastern Conference/7th in AHL)

2018 Playoff Record: 1-3 (lost to Lehigh Valley 1-3 in Atlantic Division Semifinals)

2018-19 VS. BRUINS





ROCHESTER AMERICANS

1 War Memorial Square Rochester, NY 14614 amerks.com Phone: (585) 454-5335

Owner: President: General Manager: Head Coach: Assistant Coaches: Athletic Trainer: Equipment Manager: Public Relations:

Broadcaster:

Terrence M. Pegula Kim Pegula Randy Sexton Chris Taylor Gord Dineen, Toby Petersen Bob Mowry Andrew Stegehuis Warren Kosel Home Arena:

Capacity:
Entered AHL:
Calder Cups:
Seasons in Playoffs:

Conference: Division: Time Zone: Affiliation: Team Colors: Blue Cross Arena at the Rochester War Memorial

10,662 1956-57

Six (1965, 1966, 1968, 1983, 1987, 1996)

Totale

45 of 62 Eastern North Eastern Buffalo Sabres Red. Blue

2017-18 Home Attendance: 197,394 (5,195 avg. – 19th in AHL) 2017-18 Regular Season Record: 37-22-11-6, 91 pts., 0.599 (3rd in North Division/7th in Eastern Conference/11th in AHL) 2018 Playoff Record: 0-3 (lost to Syracuse 0-3 in North Division Semifinals)

Don Stevens

2018-19 VS. AMERICANS

No games scheduled

ALL-TIME SERIES VS. AMERICANS

	Home						Koad						lotais				
Season	W	L	Т	OTL	SOL	W	L	Т	OTL	SOL	W	L	Т	OTL	SOL		
2001-02	0	2	0	0		1	1	0	0		1	3	0	0			
2002-03	2	0	0	0		2	0	0	0		4	0	0	0			
2003-04	0	0	1	0		0	1	0	0		0	1	1	0			
2004-05	1	0		0	0	0	1		0	0	1	1		0	0		
2005-06	3	0		0	0	1	2		0	0	4	2		0	0		
2006-07	3	1		0	0	1	2		1	0	4	3		1	0		
2007-08	2	2		0	0	1	3		0	0	3	5		0	0		
2008-09	2	0		0	1	3	0		0	0	5	0		0	1		
2009-10	1	2		0	0	2	1		0	0	3	3		0	0		
2010-11	3	0		0	0	1	1		0	1	4	1		0	1		
2011-12	2	0		0	1	1	2		0	0	3	2		0	1		
2012-13	1	0		0	0	0	1		0	0	1	1		0	0		
2012-13	1	0		0	0	0	1		0	0	1	1		0	0		
2013-14	2	0		0	0	2	0		0	0	4	0		0	0		
2014-15	1	0		1	0	1	0		1	0	2	0		2	0		
2015-16	0	2		0	0	2	0		0	0	2	2		0	0		
TOTALS	23	9	1	1	2	18	15	0	2	1	41	24	1	3	3		



ROCKFORD ICEHOGS

300 Elm Street Rockford, IL 61101 icehogs.com Phone: (815) 986-6465

Executive Director: General Manager: Head Coach: Assistant Coaches:

Athletic Trainer: Equipment Manager: Communications:

Broadcaster:

Troy Flynn
Mark Bernard
Jeremy Colliton
Derek King,
Sheldon Brookbank
D.J. Jones
Russ Holden
Chris Robinson,
Joseph Zakrzewski
Joseph Zakrzewski

Home Arena:
Capacity:
Began Play:
Entered AHL:
Calder Cups:
Seasons in Playoffs:
Conference:
Division:
Time Zone:
Affiliation:
Team Colors:

BMO Harris Bank Center 5,895 1999-00 (UHL) 2007-08 None 6 of 11 Western Central Central Chicago Blackhawks Red, Black, Blue

2017-18 Home Attendance: 148,758 (3,915 avg. – 27th in AHL) 2017-18 Regular Season Record: 40-28-4-4, 88 pts., 0.579

(4th in Central Division/7th in Western Conference/14th in AHL)

2018 Playoff Record: 9-4 (defeated Chicago 3-0 in Central Division Semifinals; defeated Manitoba 4-0 in Central Division Finals; lost to Texas 2-4 in Western Conference Finals)

2018-19 VS. ICEHOGS ALL-TIME SERIES VS. ICEHOGS

11/14	ROCKFORD	11 a.m.
12/7	@ Rockford	8 p.m.
12/14	ROCKFORD	7 p.m.
12/16	@ Rockford	6 p.m.
12/31	ROCKFORD	6 p.m.
1/18	@ Rockford	8 p.m.
2/20	ROCKFORD	7 p.m.
3/1	@ Rockford	8 p.m.
3/15	ROCKFORD	7 p.m.
3/30	@ Rockford	7 p.m.

	Home						Koad					lotais				
Season	W	L	OTL	SOL	W	L	OTL	SOL	١	N	L	OTL	SOL			
2007-08	1	1	0	0	0	1	0	1		1	2	0	1			
2008-09	2	0	0	0	1	0	1	0		3	0	1	0			
2009-10	0	4	0	0	1	2	1	0		1	6	1	0			
2010-11	2	0	0	1	0	3	0	0		2	3	0	1			
2011-12	1	1	0	0	0	1	0	1		1	2	0	1			
2012-13	3	0	1	0	2	2	0	0		5	2	1	0			
2013-14	5	0	0	0	2	2	0	1		7	2	0	1			
2014-15	2	1	0	1	2	2	0	0		4	3	0	1			
2015-16	3	1	0	0	2	2	0	0		5	3	0	0			
2016-17	4	1	0	0	3	2	0	0		7	3	0	0			
2017-18	4	1	0	0	0	2	0	3		4	3	0	3	_		
TOTALS	27	10	1	2	13	19	2	6	4	ın	29	3	8			

Playoffs Year	Home	Road	Totals
Year	W L	W L	W L
2015 - WCS	2 0	2 1	4 1
TOTALS	2 0	2 1	4 1

SAN ANTONIO RAMPAGE



One AT&T Center San Antonio, TX 78219 sarampage.com Phone: (210) 444-5554

Chairman: President: General Manager: Head Coach: Assistant Coaches: Athletic Trainer: Equipment Manager:

Media Relations:

Broadcaster:

Julianna Hawn Holt Rick Pych Kevin McDonald Drew Bannister

J.J. Daigneault, Daniel Tkaczuk Koryd Lavimoniere

Steve Passineau Brian McCormack, Ryan O'Keefe

Brian McCormack

Home Arena: Capacity:

Entered AHL: Calder Cups: Seasons in Playoffs: Conference: Division:

Time Zone: Affiliation: Team Colors: AT&T Center 6,374 (lower bowl)

2002-03 None 4 of 16 Western Central St. Louis Blues Black, Grey, Silver

2017-18 Home Attendance: 231,563 (6,094 avg. – 13th in AHL) 2017-18 Regular Season Record: 35-31-10-0, 80 pts., 0.526 (8th in Pacific Division/14th in Western Conference/23rd in AHL) 2018 Playoff Record: Did not qualify

2018-19 VS. RAMPAGE

10/6 11/30 12/5 2/1 2/15 2/16 3/19	@ San Antonio SAN ANTONIO SAN ANTONIO @ San Antonio SAN ANTONIO @ San Antonio	8 p.m. 7 p.m. 7 p.m. 8:30 p.m 7 p.m. 7 p.m. 8 p.m.
3/19 3/24	@ San Antonio @ San Antonio	8 p.m. 4 p.m.

ALL-TIME SERIES VS. RAMPAGE

	Home						Road						Totals				
Season	W	L	Т	OTL	SOL	W	L	Τ	OTL	SOL	W	L	Т	OTL	SOL		
2002-03	3	2	0	0		3	2	0	0		6	4	0	0			
2003-04	3	1	1	0		3	2	0	0		6	3	1	0			
2004-05	2	2		0	0	4	0		0	0	6	2		0	0		
2005-06	2	0		0	0	2	0		0	0	4	0		0	0		
2006-07	2	0		0	0	1	0		1	0	3	0		1	0		
2007-08	1	0		0	0	0	1		0	0	1	1		0	0		
2008-09	1	0		0	0	1	0		0	0	2	0		0	0		
2009-10	1	2		0	0	0	3		0	0	1	5		0	0		
2010-11	0	1		1	0	2	0		0	0	2	1		1	0		
2011-12	1	0		1	0	1	1		0	0	2	1		1	0		
2012-13	1	1		0	0	0	2		0	0	1	3		0	0		
2013-14	0	1		0	1	0	0		1	1	0	1		1	2		
2014-15	1	0		1	0	1	1		0	0	2	1		1	0		
2015-16	0	2		0	0	0	2		0	0	0	4		0	0		
2016-17	2	0		0	0	2	0		0	0	4	0		0	0		
2017-18	2	0		0	0	2	0		0	0	4	0		0	0_		
TOTALS	22	12	1	3	1	22	14	0	2	1	44	26	1	5	2		



SAN DIEGO GULLS

7676 Hazard Center Drive, Suite 1075 San Diego, CA 92108 sandiegogulls.com Phone: (619) 359-4700

Owners: President, Hockey Operations: General Manager: Head Coach: Assistant Coaches:

Athletic Trainer: Equipment Manager: Communications: Broadcaster: Henry and Susan Samueli Bob Murray Bob Ferguson Dallas Eakins Brett Ferguson, Sylvain Lefebvre, David Urquhart Mike Ermatinger Joey Guilmet Steve Brown, Joe Spurrier

Steve Brown, Joe Spurrier Andy Zilch Home Arena: Valley View Casino Center Capacity: 12,920

Entered AHL: 2015-16 Calder Cups: None Seasons in Playoffs: 2 of 3 Conference: Western Division: Pacific Time Zone: Pacific Affiliation: Anaheim Ducks Team Colors: Orange, Blue, Black

2017-18 Home Attendance: 316,368 (9,305 avg. – 1st in AHL) 2017-18 Regular Season Record: 36-28-3-1, 76 pts., 0.559 (5th in Pacific Division/9th in Western Conference/17th in AHL) 2018 Playoff Record: Did not qualify

2018-19 VS. GULLS

No games scheduled

ALL-TIME SERIES VS. GULLS

	Home						Road	ŀ	Totals				
Season	W	L	OTL	SOL	W	L	OTL	SOL	W	L	OTL	SOL	
2015-16	1	0	0	0	0	1	0	0	1	1	0	0	
TOTALS	1	0	0	0	0	1	0	0	1	1	0	0	



SAN JOSE BARRACUDA

525 West Santa Clara Street San Jose, CA 95113 sjbarracuda.com Phone: (408) 287-7070

Chief Operating Officer: Vice President: General Manager: Head Coach: Assistant Coaches:

Athletic Trainer: Equipment Manager: Public Relations/Broadcaster: John Tortora Jon Gustafson Joe Will Roy Sommer Jimmy Bonneau, Michael Chiasson Will Leonard Mike Murphy Nick Nollenberger Home Arena: Capacity: Entered AHL: Calder Cups: Seasons in Playoffs: Conference: Division: Time Zone: Affiliation: Team Colors: SAP Center at San Jose 6,123 (curtained) 2015-16 None 3 of 3 Western Pacific Pacific San Jose Sharks Teal, Grey, Orange, Black

T-4-1-

2017-18 Home Attendance: 138,387 (4,070 avg. – 24th in AHL) 2017-18 Regular Season Record: 34-26-4-4, 76 pts., 0.559 (4th in Pacific Division/8th in Western Conference/16th in AHL) 2018 Playoff Record: 1-3 (lost to Tucson 1-3 in Pacific Division Semifinals)

2018-19 VS. BARRACUDA ALL-TIME SERIES VS. BARRACUDA

 1/25
 SAN JOSE
 7 p.m.

 1/26
 SAN JOSE
 7 p.m.

 4/5
 @ San Jose
 10 p.m.

 4/6
 @ San Jose
 4:15 p.m.

		п	ome			n	uau			- 10	Jiais		
Season	W	L	OTL	SOL	W	L	OTL	SOL	W	L	OTL	SOL	
2016-17	0	1	0	0	0	0	0	1	0	1	0	1	
2017-18	1	0	0	0	1	0	0	0	2	0	0	0	
TOTALS	1	1	0	0	1	0	0	1	2	1	0	1	

Playoffs Year	Home W L	Road W L	Totals W L
2017 - WCF	3 0	1 1	4 1
TOTALS	3 0	1 1	1 1



SPRINGFIELD THUNDERBIRDS

45 Bruce Landon Way Springfield, MA 01103 springfieldthunderbirds.com Phone: (413) 739-4625

Executive Vice President:
General Manager:
Head Coach:
Assistant Coach:
Athletic Trainer:
Equipment Manager:
Media Relations/Broadcaster:

Nathan Costa Eric Joyce Geordie Kinnear Doug Janik Alex Ambrose Ralph Calvanese Rvan Smith Home Arena: Capacity: Entered AHL: Calder Cups: Seasons in Playoffs: Conference: Division: Time Zone: Affiliation: Team Colors:

MassMutual Center 6,784 2016-17 None 0 of 2 Eastern Atlantic Eastern Florida Panthers Blue, Red, Yellow

2017-18 Home Attendance: 189,435 (4,985 avg. – 20th in AHL) 2017-18 Regular Season Record: 32-37-5-2, 71 pts., 0.467 (7th in Atlantic Division/11th in Eastern Conference/25th in AHL) 2018 Playoff Record: Did not qualify

2018-19 VS. THUNDERBIRDS

No games scheduled



STOCKTON HEAT

248 West Fremont Street Stockton, CA 95203 stocktonheat.com Phone: (209) 373-1500

General Manager: CEO: Head Coach: Assistant Coach: Athletic Trainer: Equipment Manager: Communications: Broadcaster: Brad Pascall Brian Petrovek Cail MacLean Domenic Pittis, Joe Cirella James Borrelli Peter Bureaux

James Borrelli Peter Bureaux Brandon Kisker, Chris Picher Brandon Kisker Home Arena: Capacity: Entered AHL: Calder Cups: Seasons in Playoffs: Conference: Division: Time Zone: Affiliation:

Team Colors:

Stockton Arena 6,705 2015-16 None 1 of 3 Western Pacific Pacific Calgary Flames Red, Black, Yellow

2017-18 Home Attendance: 125,094 (3,679 avg. – 29th in AHL) 2017-18 Regular Season Record: 34-28-2-4, 74 pts., 0.544 (6th in Pacific Division/10th in Western Conference/18th in AHL) 2018 Playoff Record: Did not qualify

2018-19 VS. HEAT

No games scheduled

ALL-TIME SERIES VS. HEAT

Home						Ro	oad			Totals				
Season	W	L	OTL	SOL	W	L	OTL	SOL	W	L	OTL	SOL		
2016-17	1	0	0	0	0	0	0	1	1	0	0	1		
2017-18	0	0	0	1	0	1	0	0	0	1	0	1		
TOTALS	1	0	0	1	0	1	0	1	1	1	0	2		



SYRACUSE CRUNCH

800 South State Street Syracuse, NY 13202 syracusecrunch.com Phone: (315) 473-4444

President/CEO/Governor: Senior VP of Business Operations: Chief Operating Officer: General Manager: Head Coach: Assistant Coaches: Athletic Trainer: Equipment Manager: Public Relations: Broadcaster:

Howard Dolgon Vance Lederman Jim Sarosy Julien BriseBois Benoit Groulx Ken Klee, Gilles Bouchard Conference: **Brad Chavis** Colten Wilson Megan Cahill Lukas Favale

Home Arena: War Memorial Arena Capacity: 6,110 Entered AHL: 1994-95 Calder Cups: None 14 of 24 Seasons in Playoffs: Eastern Division: North Time Zone: Eastern Affiliation: Tampa Bay Lightning Team Colors: Crunch Blue. Gray, Black

2017-18 Home Attendance: 207,717 (5,466 avg. - 16th in AHL) 2017-18 Regular Season Record: 46-22-3-5, 100 pts., 0.658 (2nd in North Division/3rd in Eastern Conference/4th in AHL) 2018 Playoff Record: 3-4 (defeated Rochester 3-0 in North Division Semifinals; lost to Toronto 0-4 in North Division Finals)

No games scheduled

2018-19 VS. CRUNCH ALL-TIME SERIES VS. CRUNCH

	Home						Road					Totals				
Season	W	L	Т	OTL	SOL	W	L	Τ	OTL	SOL	W	L	Т	OTL	SOL	_
2002-03	1	1	0	0		2	0	0	0		3	1	0	0		
2005-06	3	0		0	0	3	0		0	0	6	0		0	0	
2006-07	2	0		0	0	0	2		0	0	2	2		0	0	
2007-08	1	1		0	0	1	1		0	0	2	2		0	0	
2008-09	1	0		0	1	0	1		0	1	1	1		0	2	_
TOTALS	8	2		0	1	6	4		0	1	14	6		0	2	

Playoffs Year	Home W L	Road W L	Totals W L
2013 - CCF	1 2	3 0	4 2
2017 - CCF	3 0	1 2	4 2
TOTALS	1 2	4.2	9 /1



TEXAS STARS

2100 Avenue of the Stars Cedar Park, TX 78613 texasstars.com Phone: (512) 467-8277

Owner: President: General Manager: Head Coach: Assistant Coach: Athletic Trainer: Equipment Manager:

Media Relations/

Broadcaster:

Tom Gaglardi Brad Alberts Scott White Derek Laxdal Bob Jones Shay McGlynn Brian Garcia

Home Arena: Capacity: Entered AHL: Calder Cups: Seasons in Playoffs:

Conference: Division: Time Zone: Affiliation: Team Colors: H-E-B Center at Cedar Park

6,863 2009-10 One (2014) 7 of 9 Western Central Central Dallas Stars Victory Green,

Victory Green, Black, Silver

2017-18 Home Attendance: 201,006 (5,290 avg. – 17th in AHL) 2017-18 Regular Season Record: 38-24-8-6, 90 pts., 0.592

Brian Tosti

(2nd in Pacific Division/5th in Western Conference/12th in AHL)

2018 Playoff Record: 14-8 (defeated Ontario 3-1 in Pacific Division Semifinals; defeated Tucson 4-1 in Pacific Division Finals; defeated Rockford 4-2 in Western Conference Finals; lost to Toronto 3-4 in Calder Cup Finals)

2018-19 VS. STARS

10/5	@ Texas	8 p.m.
10/17	TEXAS	7 p.m.
12/1	TEXAS	7 p.m.
1/31	@ Texas	8 p.m.
2/22	TEXAS	7 p.m.
3/6	TEXAS	7 p.m.
3/20	@ Texas	8 p.m.
3/23	@ Texas	8 p.m.

ALL-TIME SERIES VS. STARS

			Hom	ie			Road		Totals					
Season	W	L	OTL	SOL	W	L	OTL	SOL	W	L	OTL	SOL		
2009-10	2	0	0	1	2	1	0	0	4	1	0	1		
2010-11	1	1	0	1	1	2	0	0	2	3	0	1		
2011-12	1	1	0	0	1	0	1	0	2	1	1	0		
2012-13	1	1	0	0	1	1	0	0	2	2	0	0		
2013-14	2	0	0	0	1	1	0	0	3	1	0	0		
2014-15	2	0	0	0	2	0	0	0	4	0	0	0		
2015-16	2	0	0	0	2	0	0	0	4	0	0	0		
2016-17	1	1	0	0	1	1	0	0	2	2	0	0		
2017-18	1_	1	0	11	1	1	1	0	2	2	11	1		
TOTALS	13	5	0	3	12	7	2	0	25	12	2	3		

Playoffs	Home	Road	Totals
Year	W L	W L	W L
2014 - WCS	2 1	0 3	2 4
TOTALS	2 1	0.3	2 4



45 Manitoba Drive Toronto, Ontario M6K 3C3 marlies.ca Phone: (416) 263-3900



General Manager: Director of Minor League Operations: Head Coach: Assistant Coaches: Athletic Therapist: Equipment Manager: Media Relations: Broadcaster:

Laurence Gilman Mike Dixon Sheldon Keefe A.J. MacLean, Rob Davison

Jordan Aube Chris McKeage Kate Bascom Todd Crocker

Home Arena: Capacity: Entered AHL: Calder Cups: Seasons in Playoffs: Conference: Division: Time Zone:

Affiliation: Team Colors: Ricoh Coliseum 7,851 2005-06 One (2018) 10 of 13 Eastern North Eastern

Toronto Maple Leafs Dark Blue, Light Blue

2017-18 Home Attendance: 254,022 (6,685 avg. - 10th in AHL) 2017-18 Regular Season Record: 54-18-2-2, 112 pts., 0.737 (1st in North Division/1st in Eastern Conference/1st in AHL) 2018 Playoff Record: 15-5 (defeated Utica 3-2 in North Division Semifinals; defeated Syracuse 4-0 in North Division Finals; defeated Lehigh Valley 4-0 in Eastern Conference Finals; defeated Texas 4-3 in Calder Cup Finals)

2018-19 VS. MARLIES ALL-TIME SERIES VS. MARLIES

			Home	9		Road					Totals					
Season	W	L	OTL	SOL	V	/ L	0	TL S	OL		W	L	OTL	SOL		
2005-06	2	1	0	0	1	2	()	0		3	3	0	0		
2006-07	2	2	0	0	2	2	()	0		4	4	0	0		
2007-08	2	2	0	0	1	3	()	0		3	5	0	0		
2008-09	3	0	1	0	2	2	()	0		5	2	1	0		
2009-10	2	1	0	0	2	. 1	()	0		4	2	0	0		
2010-11	2	1	0	0	1	1	()	1		3	2	0	1		
2011-12	2	2	0	0	2	. 1	1		0		4	3	1	0		
2012-13	1	1	0	0	1	1	()	0		2	2	0	0		
2013-14	0	1	0	1	0	1	1		0		0	2	1	1		
2014-15	2	0	0	0	1	1	()	0		3	1	0	0		
2015-16	0	2	0	0	0	2	()	0		0	4	0	0		
TOTALS	18	13	1	1	13	3 1	7 2	2	1		31	30	3	2		

Playoffs	Home		Road	Totals				
Year	W	L	W L	W L				
2006 - NDS	1	1	3 0	4 1				
2013 - WCS	2	1	2 1	4 2				
2015 - WCQ	3	0	0 2	3 2				
TOTALS	6	2	5 3	11 5				



TUCSON ROADRUNNERS

175 W. Broadway Blvd. Tucson, AZ 85701 tucsonroadrunners.com Phone: (866) 774-6253

President: General Manager: Head Coach: Assistant Coaches:

Athletic Trainer: Equipment Manager: Media Relations: Broadcaster:

Bob Hoffman Steve Sullivan Jav Varadv John Slaney, Steve Potvin Todd Daniels Eric Bechtol Walt Ruff Tom Callahan

Home Arena: Capacity: Entered AHL: Calder Cups: Seasons in Playoffs: Conference: Division: Time Zone: Affiliation:

Team Colors:

1 of 2 Western Pacific Mountain Arizona Covotes Brick Red, Desert Sand, Copper, Black

Tucson Arena

6.521

None

2016-17

2017-18 Home Attendance: 143,370 (4,217 avg. – 22nd in AHL) 2017-18 Regular Season Record: 42-20-5-1, 90 pts., 0.662 (1st in Pacific Division/1st in Western Conference/3rd in AHL) 2018 Playoff Record: 4-5 (defeated San Jose 3-1 in

Pacific Division Semifinals; lost to Texas 1-4 in Pacific Division Finals)

2018-19 VS. ROADRUNNERS ALL-TIME SERIES VS. ROADRUNNERS

No games scheduled

	Home						Roa	d		Totals						
Season	W	L	OTL	SOL	W	L	OTL	SOL	W	L	OTL	SOL				
2017-18	1	1	0	0	1	1	0	0	2	2	0	0				
TOTALS	1	1	0	0	1	1	0	0	2	2	0	0				



UTICA COMETS

400 Oriskany St. W. Utica, NY 13502 uticacomets.com Phone: (315) 790-9070

General Manager: Director of Hockey Operations: Head Coach: Associate Coach: Assistant Coach: Athletic Trainer: Equipment Manager: Communications: Broadcaster:

President/Chairman:

Robert Esche Ryan Johnson Pat Conacher Trent Cull Gary Agnew Jason King Toby Blosser Damion Parmelee Lindsay Mogle Joe Roberts

Home Arena: Capacity: Entered AHL: Calder Cups: Seasons in Playoffs: Conference: Division: Time Zone:

Auditorium 3.917 2013-14 None 3 of 5 Eastern North Eastern

Utica Memorial

Affiliation: Vancouver Canucks Blue, Green, Silver Team Colors:

2017-18 Home Attendance: 148,846 (3,917 avg. - 26th in AHL) 2017-18 Regular Season Record: 38-26-8-4, 88 pts., 0.579 (4th in North Division/8th in Eastern Conference/15th in AHL) 2018 Playoff Record: 2-3 (lost to Toronto 2-3 in North Division Semifinals)

ALL-TIME SERIES VS COMETS 2018-19 VS. COMETS

ALL I IIIVI			\IL.	, v J.	COIV	-							
		H	ome				Totals						
Season	W	L	OTL	SOL	W	L	OTL	SOL		W	L	OTL	SOL
2014-15	1	0	0	0	0	1	0	0		1	1	0	0
TOTALS	1	0	0	0	0	1	0	0		1	1	0	0
Playoffs		Но	me		Roa	ad				Tot	als		
Year		W	L		W	L			- 1	W	L		
2015 - WCF		1	2		1	2				2	4		
TOTALS		1	2		1	2				2	4		



WILKES-BARRE/SCRANTON PENGUINS

40 Coal Street Wilkes-Barre, PA 18702 wbspenguins.com Phone: (570) 208-7367

CEO/Governor: General Manager: Head Coach: Assistant Coaches: Athletic Trainer: Equipment Manager: Media Relations/Broadcaster: Jeff Barrett
Bill Guerin
Clark Donatelli
J.D. Forrest, Jarrod Skalde
Seamus McKelvey
Jared Mycyk
Nick Hart

Jeff Barrett
Home Arena:
Capacity:
Entered AHL:
Calder Cups:
Seasons in Pla
Conference:
Division:

Home Arena: Mohegan Sun Arena at Casey Plaza Capacity: 8,050 1999-00 Calder Cups: None Seasons in Playoffs: 17 of 19 Conference: Eastern Division: Atlantic Time Zone: Eastern Pittsburgh Penguins Affiliation: Team Colors: Black, Las Vegas Gold, Red

2017-18 Home Attendance: 211,166 (5,557 avg. – 14th in AHL) 2017-18 Regular Season Record: 45-22-6-3, 99 pts., 0.651 (2nd in Atlantic Division/4th in Eastern Conference/5th in AHL)

2018 Playoff Record: 0-3 (lost to Charlotte 0-3 in Atlantic Division Semifinals)

2018-19 VS. PENGUINS

1/4 @ W-B/Scranton 7:05 p.m. 2/9 W-B/SCRANTON 7 p.m.

ALL-TIME SERIES VS. PENGUINS

Home						ıd		Totals							
Season	W	L	Т	OTL	SOL	W	L	Т	OTL	SOL	W	L	Т	OTL	SOL
2001-02	1	0	0	0		1	0	0	0		2	0	0	0	
2006-07	1	0		0	0	1	0		0	0	2	0		0	0
2008-09	0	0		0	1	0	1		0	0	0	1		0	1
2017-18	0	1		0	0	0	1		0	0	0	2		0	0
TOTALS	2	1		0	1	2	2		0	0	4	3		0	1

Playoffs	Home	Road	Totals
Year	W L	W L	W L
2003 - WCQ	2 0	1 1	3 1
TOTALS	2 0	1 1	3 1

GRIFFINS ALL-TIME RECORDS VERSUS OPPONENTS

REGULAR SEASON			юм	F				ROAI	0				тот	ΔΙς	
	w	· i	T	OTL	SOL	W		T	OTL	SOL	. W		T	OTL	SOL
Abbotsford Heat	5	3	-	1	1	5	4		0	1	10		-	1	2
Adirondack Flames	0	1		Ó	Ó	1	0		Ō	Ó	1	1		Ó	0
Albany River Rats	0	1		0	0	1	0		0	0	1	1		0	0
Bakersfield Condors	0	1_		0	0	0	1		0	0				0	0
Belleville Senators	0	0		0	0	0	0		0	0	C			0	0
Binghamton Devils	0	0		0	0	0	0		0	0				0	0
Binghamton Senators	0	0	1	0	0	0	0	0	1	0	C		1	1	0
Bridgeport Sound Tigers	0	0		0	0	0	0		0	0				0	0
Charlotte Checkers	8	10		0	0	10	7		0	1	18			0	1
Chicago Wolves*	40	25	2	4	2	41	31	0	2	1	81		2	6	3
Cincinnati Cyclones (IHL)	15	6		0	1	10	5		0	2	25			0	3
Cincinnati Mighty Ducks	11	4	2	0	0	11	6	0	0	0	22		2	0	0
Cleveland Barons	12			•	0	7	6		0	2	21 17			•	1
Cleveland Lumberjacks (IHL)	10 29	6 14		0	2	21	8 14		0	8	50			0 4	10
Cleveland Monsters*** Colorado Eagles	0	0		0	0	0	0		0	Ô	0			0	0
Detroit Vipers (IHL)	9	9		0	2	11	6		0	2	20			0	4
Edmonton Road Runners	1	1		0	0	0	2		0	0	1			0	0
Fort Wayne Komets (IHL)	6	4			1	5	3			2	11	_			3
Hamilton Bulldogs	22	14	1	0	3	18	21	0	0	1	40		1	0	4
Hartford Wolf Pack	1	Ö		ŏ	Õ	0	1		ŏ	Ó	1			ŏ	Ö
Hershey Bears	3	1		ŏ	ŏ	4	ó		ŏ	ő	,			ŏ	ŏ
Houston Aeros*	21	16	2	1	4	19	18	4	2	3	40		6	3	7
Indianapolis Ice (IHL)	- 5	4			3	8	1			2	13				5
Iowa Chops	1	0		0	0	1	0		0	0	2			0	Ō
Iowa Stars	4	0		1	1	3	2		0	1	7	2		1	2
Iowa Wild	14	5		0	1	15	5		0	0	29	10		0	1
Kansas City Blades (IHL)	5	5		0	1	6	5		0	2	11	10		0	3
Las Vegas Thunder (IHL)	1	2			0	2	1			0	3				0
Laval Rocket	0	0		0	0	0	0		0	0				0	0
Lehigh Valley Phantoms**	4	2		1	0	4	3		0	0	8			1	0
Long Beach Ice Dogs (IHL)	1	3			0	1	3			0	2				0
Manchester Monarchs	0	0		0	1	1	0		0	0	_1			0	1
Manitoba Moose*	29	12	1	1	5	27	16	0	0	2	56		1	1	7
Michigan K-Wings (IHL)	14	3			2	14	5			2	28				4
Milwaukee Admirals*	50	29	2	2	2	42	32	5	5	5	92		7	7	7
Norfolk Admirals	2 7	1	0	0	0	2	0	1	0	0			1	0	0
Oklahoma City Barons	2	2		0	0	6	5 1		0	0	13			0	1
Omaha Ak-Sar-Ben Knights Ontario Reign	0	Ó		0	0	0	Ó		0	0	Č			0	0
Orlando Solar Bears (IHL)	10	10		1	2	4	15		1	3	14			2	5
Peoria Rivermen	8	14		4	1	13	12		1	1	21			5	2
Phoenix Roadrunners (IHL)	Ő	0			1	1	0			Ó	1				1
Providence Bruins	ŏ	ŏ		0	Ó	Ó	Õ		0	ŏ	Ċ			0	Ó
Quad City Flames	2	2		0	0	2	1		0	1	4	. 3		0	1
Quebec Kafales (IHL)	3	4			0	5	2			1	8	6			1
Rochester Americans	23	9	1	1	2	18	15	0	2	1	41	24	1	3	3
Rockford IceHogs	27	10		1	2	13	19		2	6	40			3	8
St. John's Maple Leafs	2	1	0	1	0	2	1	1	0	0	4		1	1	0
San Antonio Dragons (IHL)	2	1			0	1	1			0	3				0
San Antonio Rampage	22	12	1	3	1	22	14	0	2	1	44		1	5	2
San Diego Gulls	1	0		0	0	0	1		0	0	1			0	0
San Jose Barracuda	1	1		0	0	1	0		0	1	2			0	1
Springfield Thunderbirds	0	0		0	0	0	0		0	0	Ç			0	0
Stockton Heat	1	0		0	1	0	1		0	1	1			0	2
Syracuse Crunch	8	2		0	1	6	4		0	1	14			0	2
Texas Stars	13 18	5 13		0	1	12 13	7 17		2		25 31			2	3
Toronto Marlies Toronto Roadrunners	18	13		0	-1	2	0	0	0	1	21		1	0	
Tucson Roadrunners	1	1	1	0	0	1	1		0	0	2			0	0
Utah Grizzlies*	15	9	1	0	1	9	15	1	1	0	24		2	1	1
Utica Comets	1	0		0	Ó	0	1		Ó	0	1			Ó	Ó
Wilkes-Barre/Scranton Penguins		1		0	1	2	2		0	Ö	4			0	1
Worcester Sharks	0	Ö		0	Ö	0	0		0	0	ā			0	Ö
TOTALS	492		15	24	52	435	341	12	27	56	927		27	51	108
-			_					_					-		

236

GRIFFINS ALL-TIME RECORDS VERSUS OPPONENTS

PLAYOFFS	HO W	ME _.	ROA W	AD TOT L W	ALS
Abbotsford Heat	VV 1	1	2	0 3	
Chicago Wolves*	6	6	6	6 12	12
Cincinnati Cyclones (IHL)	2	2	ž	2 4	4
Cleveland Lumberjacks (IHL)	3	2	5	0 8	2
Cleveland Monsters***	1	2	1	2 2	4
Hamilton Bulldogs	1	2	3	0 4	2
Houston Aeros	4	3	2	3 6	6
Manitoba Moose	5	7	4	7 9	14
Milwaukee Admirals	3	2	3	2 6	4
Oklahoma City Barons	2	2	2	1 4	3
Orlando Solar Bears (IHL)	1	4	3	3 4	7
Rockford IceHogs	2	0	2	1 4	1
San Jose Barracuda	3	0	1	1 4	1
Syracuse Crunch	4	2	4	2 8	4
Texas Stars	2	1	0	3 2	4
Toronto Marlies	6	2	5	3 11	5
Utica Comets	1	2	1	2 2	4
Wilkes-Barre/Scranton Penguins	2	0	1_	1 3	
TOTALS	49	40	47	39 96	79

Current AHL teams in bold

^{*}Includes IHL records (1996-01) **Includes records vs. Philadelphia Phantoms (2002-09)

^{***}Includes records vs. Lake Erie Monsters (2007-16)

GRIFFINS MEDIA INFORMATION

CREDENTIALS: Members of the media must email requests for single-game credentials to the Griffins public relations office no later than 24 hours prior to game time. The names of individuals covering the game must be specified. Freelancers must provide proof of assignment. Credentials will be left at the media (service) entrance on the southeast side of Van Andel Arena. Pre-game information and notes, between-period statistics, out-of-town scores and final statistics will be made available. Media displaying game credentials will also have access to the Griffins media room, the press box and both home and visiting team dressing rooms.

Credentials will not be issued to family members, non-working media, or anyone not associated with accredited media organizations. Requests for credentials received on game day will not be granted. Season credentials will be granted only to print, television and radio media members who cover the Griffins on a regular basis.

Individuals possessing official National Hockey League or American Hockey League credentials will be granted full access to the arena. Call or email the public relations office to reserve parking and press box seating.

PARKING: Limited reserved parking is available to media in the Louis-Campau parking ramp at 43 Monroe Ave. NW, a few blocks from the arena. To request parking, contact the public relations office by 5 p.m. ET the day before the game.

MEDIA ENTRANCE: The media will call table is located at the southeast service entrance of Van Andel Arena (off Ionia Street). Media, scouts and broadcasters must use this entrance on game nights and should be prepared to present photo identification if requested. Credentials are available from two hours prior to game time until 20 minutes before faceoff. After that time, credentials may be picked up at the public will call windows in the main (Fulton St.) lobby of the arena.

PRESS BOX: The press box at Van Andel Arena is located on the fourth floor above the upper-level suites on the east side of the building. It can be accessed by taking the elevator at the media entrance to level 3, then turning left and walking up the flight of stairs. The press box can seat a maximum of 36 people for Griffins home games, and all seating is assigned. Please call ahead to reserve seating. Complimentary wireless Internet access is available.

MEDIA ROOM: The media room at Van Andel Arena is a source of pre-game information and is located on the locker room (west) side of the building on the first floor. A limited number of telephones are available for media use in the media room and the press box.

MEDIA MEAL: Complimentary arena concession vouchers are available to all credentialed media and scouts. They may be obtained from the attendant at the media entrance from two hours prior to game time until 20 minutes before faceoff. After that time, please see the Griffins PR staff in the press box.

PHOTOGRAPHERS: Photographers wishing to cover Griffins home games should follow the aforementioned procedure for media, submitting their emailed request no later than 24 hours prior to game time. Photographers may shoot only from areas designated by the public relations office, and on a space-available basis. Freelance photographers must provide proof of assignment. Fans and others without photo credentials may not use cameras that extend over 80 mm, detachable lenses over 80 mm, or flash.

DRESSING ROOMS: Per AHL policy, players and coaches will be made available for interviews within the locker rooms after a 10-minute cooling-off period. The training room and weight room are off-limits to media personnel at all times.

INTERVIEWS: Requests for all Griffins player and coach interviews, pre-game or otherwise, should be made to the Griffins public relations office. Requests for interviews such as live shots on a game night should be made that day during the Griffins' morning skate (usually held at 10 a.m. ET at Van Andel Arena). Please do not enter the Griffins locker room unless accompanied by a Griffins public relations staff member.

PRACTICES: Griffins practices are held at either Van Andel Arena or at Griff's IceHouse at Belknap Park (30 Coldbrook Road NE) and are open to the media. Consult the public relations office for exact dates and times.

PUBLIC RELATIONS/BROADCASTING PERSONNEL:

Office Cell E-Mail
Randy Cleves, Sr. Dir. Public Rel. (616) 774-4585 ext. 3046 (616) 550-3665 rcleves

Randy Cleves, Sr. Dir. Public Rel.(616) 774-4585 ext. 3046(616) 550-3665rcleves@griffinshockey.comJason Pearson, Public Rel. Mgr.(616) 774-4585 ext. 3026(616) 443-5896jpearson@griffinshockey.comBob Kaser, VP Broadcasting(616) 774-4585 ext. 3027bkaser@griffinshockey.com

PUBLIC RELATIONS FAX: (616) 336-5464

PRESS BOX PHONE: (616) 742-6410

GRIFFINS PRIMARY MEDIA DIRECTORY

NEWSPAPERS

Grand Rapids Press (PM)/MLive.com – 169 Monroe NW, Suite 100, Grand Rapids, MI 49503; Main: (616) 459-1400; Sports Department: (616) 222-5400; Sports Coordinator: Pete Wallner; Reporter: Steve Kaminski; mlive.com/grand-rapids

Holland Sentinel (AM) – 54 W. Eighth Street, Holland, MI 49423; Main: (800) 968-3497; Sports Editor: Dan D'Addona; Asst. Sports Editor: Chris Zadorozny; hollandsentinel.com

Advance Newspapers (Weekly) – P.O. Box 9, Jenison, MI 49429; Main: (616) 669-2700; Sports Department: (616) 669-8605; Sports Editor: Larry Hirt; mlive.com/advancenewspapers

TELEVISION STATIONS

WWMT Ch. 3 (CBS) – 590 W. Maple St., Kalamazoo, MI 49008; (269) 388-4717; Sports Director: Andy Pepper; Reporter: Mike McCann; wwmt.com

WOOD Ch. 8 (NBC) – 120 College Ave. SE, Grand Rapids, MI 49508; (616) 235-4317; Sports Director: Jack Doles; Reporters: Larry Figurski, Joe Aulisio; woodtv.com

WZZM Ch. 13 (ABC) – 645 Three Mile Rd., Grand Rapids, MI 49544; (616) 559-1432; Sports Director: Jamal Spencer; Reporter: Mike Lacett; wzzm13.com

WXMI Ch. 17 (FOX) – 3117 Plaza Dr. NE, Grand Rapids, MI 49525; (616) 447-5127; Sports Director: Jason Hutton; fox17online.com

RADIO STATIONS

WOOD 106.9 FM & 1300 AM (flagship)/ESPN 96.1/WTKG 1230 AM – 77 Monroe Center NW, Suite 1000, Grand Rapids, MI 49503; (616) 459-1919; Contacts: Bret Bakita and Steve Kelly (WOOD), Jim Costa and Drew McCarthy (ESPN)

WBBL 107.3 FM (All Sports)/WJRW 1340 AM/WLAV 96.9 – 60 Monroe Center NW, Grand Rapids, MI 49503; (616) 456-5461; Contacts: Eric Zane and Bill Simonson (WBBL), Tony Gates and Michelle McKormick (WLAV)

WGRD 97.9 FM/WTRV 100.5 FM – 50 Monroe NW, Suite 500, Grand Rapids, MI 49503; (616) 451-4800; Contact: Andy Rent (WTRV)

GRIFFINS ON THE AIR

LARRY FIGURSKI - COLOR COMMENTATOR

One of Grand Rapids' most popular television personalities, multi Emmy Award-winning Larry Figurski settles in for his 19th season providing radio color commentary for Griffins home games on WOOD 106.9 FM & 1300 AM. He and Griffins play-by-play broadcaster Bob Kaser received Michigan AP's award for Best Live Sports/Class II Radio in 2006, 2005 and 2002.

Figurski, a sports and news anchor for WOOD TV8 since 2000, became a household name in West Michigan during his time at WZZM-TV 13. He is a 10-time winner of the Michigan AP Best Sportscast award and a two-time recipient of the Michigan AP Best Sports Feature honor.

Prior to moving to Grand Rapids, the Detroit native and Central Michigan University grad also plied his trade in the Michigan television markets of Alpena, Cadillao/Traverse City, along with Springfield, Mo.

Larry and his wife, Lisa, have two daughters, Raychel and Samantha.



A partner at Warner Norcross & Judd L.L.P., Lou Rabaut has spent a lifetime around the sport of hockey, including serving as a radio color commentator alongside Bob Kaser for Griffins home games since 2002. Over the past 30 years, Rabaut has served as a high school and youth hockey coach in Grand Rapids. The president of the Griffins Youth Foundation from its founding in 1995 until 2006, Rabaut has remained active in coaching and other volunteer roles for the organization.

Rabaut, who graduated from the Detroit Institute of Technology and the University of Detroit/Mercy School of Law, has practiced law since 1982 and has been named in the Best Lawyers in America every year since 2005.

Lou and his wife Lynn, a former Grand Rapids city commissioner and current executive director of the Griffins Youth Foundation, have two children and six grandchildren.





GRIFFINS COMMUNITY PROGRAMS

The Grand Rapids Griffins take great pride in our relationship with the West Michigan community. In addition to having developed many unique and successful programs, we make nearly 300 player, coach and mascot appearances each season. These include regularly scheduled visits to the Boys & Girls Clubs of Grand Rapids, Helen DeVos Children's Hospital, Kids' Food Basket, and youth hockey practices around West Michigan.

As our efforts have evolved, the Griffins have focused on developing a variety of programs to raise money for charity. These endeavors have enabled us to generate more than \$5.2 million for various schools, organizations and non-profits during the past 16 seasons and earned our franchise the AHL's Western Conference community service award for both 2012-13 and 2008-09.

The Griffins will continue striving to enhance our community by touching thousands of lives through our dynamic programs, which include:



I. GREAT SKATE WINTERFEST - JAN. 19-20, 2019

The Great Skate debuted in 2002 as a 24-hour ice skating marathon held at the outdoor Rosa Parks Circle ice rink in downtown Grand Rapids, with every Griffins player and coach skating for at least one hour around the clock with fans. In 2009, the event expanded into a two-day, 34-hour Winterfest, with skating, winter sports demonstrations, games and activities as part of a celebration of winter in our city. The 2019 Winterfest will begin at noon on

Saturday, Jan. 19 and conclude with The Great Skate, which will run from 10 p.m. on Jan. 19 until 10 p.m. on Sunday, Jan. 20. Proceeds will once again benefit the Griffins Youth Foundation. For more information, visit griffinshockey.com/greatskate.

II. GROWING WITH THE GRIFFINS

Growing With The Griffins supports Grand Rapids-area youth hockey programs and the Griffins Youth Foundation. As part of this initiative, Griffins players make several visits to youth hockey practices to hand out t-shirts and help teach fundamentals of hockey. Most importantly, they emphasize the five core values of Cornerstone University's Champions of Character program: Respect, Responsibility, Integrity, Servant Leadership and Sportsmanship. The players touch the lives of youngsters in eight area youth



hockey associations (Grand Rapids Blades, Grand Rapids Amateur Hockey, Grand Valley Amateur Hockey, Hockey Association of West Kent, Holland Amateur Hockey, Kentwood Amateur Hockey, Fox Motors Hockey, and Rockford Amateur Hockey) as well as those who participate in various Griffins Youth Foundation programs. Sponsors provide opportunities for these youth hockey teams to play at Van Andel Arena on Saturday afternoons and attend Griffins games on those nights.



III. PUT A LID ON IT

The Griffins, in recognition of the importance of wearing helmets during bicycling and other outdoor activities, eagerly take that message to the streets and kids of West Michigan. Helen DeVos Children's Hospital is the presenting sponsor of Put A Lid On It, whose ultimate goal is to help prevent brain and neurological injuries among pre-K through middle school children. In recognition of its success, the program earned the 2007 Prevention Award from the Michigan Brain Injury Association. Each year, posters

promoting the program and helmet safety are distributed to and displayed in hundreds of West Michigan schools, libraries, pediatricians' offices, bike and skate shops and other public and retail establishments. Other aspects of the program include a ticket reward program for kids who wear their helmets, and donations of helmets through our Lids at the Library events and to Safe Kids Greater Grand Rapids. Kids who want to make a pledge to always wear their helmet will receive a voucher for two free Griffins tickets during the 2018-19 season. Visit griffinshockey.com/putalidonit.

IV. CHARITABLE GOALS

Local companies team with Griffins players to help raise money for various charities. Every time the player scores a goal or records a point,



the company makes a donation toward a mutually agreed upon charity. Last season's partnerships and recipients included: Centennial Securities and Dominic Turgeon, \$50 per goal to Pursuing a Dream; Fox Motors and Ben Street, \$100 per goal to the Griffins Youth Foundation; Meijer and Colin Campbell, \$50 per goal to MET/MESP; Yo Chef and Brian Lashoff, \$50 per goal to Easterseals Michigan; and the Carlin Group and Griffins goaltenders, \$1 per save to Kids' Food Basket.



V. YOUTH FOUNDATION GOLF TOURNAMENT - OCT. 1, 2018

The 24th annual Griffins Youth Foundation Golf Classic returns to Egypt Valley Country Club. The event raises more than \$70,000 each year for the Griffins Youth Foundation and the 350 underprivileged and underserved kids it supports. In addition to Griffins players, coaches and alumni, several other celebrities from the hockey world have attended this premier event, including current and former

NHL players Landon Ferraro, Luke Glendening, Mike Knuble, Darren McCarty and Chris Summers; Detroit Red Wings GM Ken Holland, coach Jeff Blashill and broadcaster Ken Kal; and Jack O'Callahan and Ken Morrow, members of the 1980 "Miracle on Ice" U.S. Olympic Team.

VI. GRIFFINS / SLED WINGS GAME - FEB. 26, 2019

In one of the most unique events anywhere involving a professional sports team, the Griffins each season play a friendly but spirited game of sled hockey with and against the Grand Rapids Sled Wings, a talented team of children and young adults with physical disabilities that is sponsored by the Griffins Youth Foundation in partnership with Mary Free Bed Rehabilitation Hospital. This season's 14th annual game

will again benefit both the Griffins Youth Foundation and the Sled Wings.





Griffins players and coaches will visit all six Uccello's locations in West Michigan to serve food and wait tables, with tips and proceeds benefiting the Griffins Youth Foundation. In its 11 previous editions, Tip-A-Griffin has raised nearly \$100,000 for various local charities.

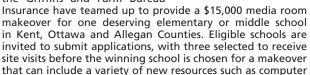
VIII. HOCKEY, HOPS & HOPE - MARCH 12, 2019

This wine and beer tasting benefit for Easterseals Michigan returns for its eighth year. Griffins players serve craft beer and wine samples to more than 150 guests, who also enjoy live music and hors-d'oeuvres.



IX. MEDIA ROOM MAKEOVER

Each of the last four years, the Griffins and Farm Bureau



hardware, software, books, furniture, paint, carpet and light construction. Previous winners of the Media Room Makeover contest were William C. Abney Academy (2018), New Branches Charter Academy (2017), Ken-O-Sha Park Elementary School (2016) and the Grand Rapids Child Discovery Center (2015).

X. COLLEGE SPORTS SCRIBES EXPERIENCE

For the fourth consecutive season, 24 journalism students and newspaper writers from colleges and universities throughout Michigan will receive the opportunity to cover a professional sporting event and learn from members of the local media, thanks to the Michigan Office Solutions (MOS) College Sports Scribes Experience. Every scribe writes a recap of that night's Griffins game on deadline; the best entry is then selected,

ine; the best entry is then selected, with its author earning the chance to return to another game to write a bylined story for MLive.com.





XI. GRIFF'S READING GOALS

Twice each season, the Griffins reward young readers through the Griff's Reading Goals program. In cooperation with Kent ISD and the Ottawa Area Intermediate School District, special bookmarks are distributed to Pre-K through eighth grade students, offering

rewards for every hour that they read. Local businesses such as Pepsi, Craig's Cruisers and Celebration! Cinema offer prizes for the first and second hours of reading, while kids who total three hours of reading receive two free tickets to a select Griffins game.



XII. STICK WITH SCHOOL

Players and staff make several visits to local schools each season as part of the "Stick with School" program. They relate their life

stories and how they came to be professional athletes, while preaching the importance of working hard in school. The players sign a stick and ask that it be displayed in a prominent area so that students are reminded to "Stick with School."

XIII. YOUTH HOCKEY CAMP - JULY 22-26, 2019

The Griffins Youth Hockey Camp, held each summer at Griff's IceHouse at Belknap Park, features current and former Griffins players teaming up to share their experiences, both on and off the ice, with children 6-16 years of age. Past and present Griffins assistant coaches and players direct the hockey instruction, and local products Luke Glendening and Justin Abdelkader of the Detroit Red Wings and former NHLer Mike Knuble typically make appearances.

XIV. FLAGSTAR FLOOR HOCKEY

Introduced in 2016, the Griffins and Flagstar Bank team up to grow the great game of hockey while benefiting the Boys & Girls Club of Grand Rapids and the Griffins Youth Foundation. A year-round program, Flagstar Floor Hockey is run by the Boys & Girls Clubs during the winter months at their three locations and by the Griffins Youth Foundation throughout the summer months at Griff's IceHouse. Griffins players make frequent in-season visits to the local Boys & Girls Clubs and participate in floor hockey games with the kids in addition to teaching them hockey rules and fundamentals.



XV. BETTER HALVES

Introduced in 2003, players' wives and girlfriends team up to assist the Griffins in their community endeavors. For example, in 2011-12, the Better Halves sold bracelets to help raise money for the families who lost loved ones in the tragic Russian plane crash on Sept. 7, 2011 that claimed the lives of the Lokomotiv Yaroslavl hockey team, including former Griffins players Pavol Demitra, Karel Rachunek and Stefan Liv.



XVI. SUMMER READING REWARDS

Each year since 2008, 20,000 children throughout seven West Michigan counties have turned their summer reading enjoyment into wintertime fun, thanks to partnerships between the Grand Rapids Griffins and more than 50 branches of the Grand Rapids Public Library, the Kent District Library and the Lakeland Library Cooperative. The Griffins reward kids who complete their local library's summer reading program with two free tickets to a regular season game.

XVII. PLAYER/ALUMNI TICKET DONATIONS

In yet another example of their passion to give back to the West Michigan community, several Griffins players and alumni purchase Griffins season tickets that are donated to local charities, to help provide the children and families they serve with an enjoyable night out. For the 13th straight season, Detroit Red



Wings goalie Jimmy Howard has donated four season tickets to Helen DeVos Children's Hospital through his "Howard's Heroes" initiative.

To get involved with any of the Griffins' community endeavors, please call (616) 774-4585 ext. 3027.

GRIFFINS YOUTH FOUNDATION

OPPORTUNITIES...

To have fun * To be part of a team * To grow * To compete * To make friends * To win with class * To lose with grace * To achieve * To give back * To score a goal * To learn * To overcome challenges * To be active * To be a good sport

Established in 1995 by Dan and Pamella DeVos, the Griffins Youth Foundation promotes academic excellence, community involvement and healthy lifestyles among the youth of West Michigan, enhancing their lives through hockey

and ice-related sports.

For more than two decades, we have eliminated the high financial and logistical barriers that prevent children from playing hockey. Our 350 children – many of whom are underprivileged, at-risk, underserved or have other special needs – also receive life lessons that help them succeed far from the ice.

All of our programs are FREE, with equipment and ice time provided by the foundation. We are proud to call Griff's IceHouse (30 Coldbrook NE, Grand Rapids) our home.

GRIFFINS YOUTH FOUNDATION – BY THE NUMBERS

\$0 - Participation cost per player/family

1 – Number of practices and games per team per week (Nov.-March)

5 – Members of the Grand Rapids Sled Wings who have gone on to play for either the U.S. National

Developmental Sled Hockey Team or the U.S. Women's Sled Hockey

Team

34 – Pints donated annually to the Michigan Blood Center through our drive

180 – Volunteers whose time and talents make our programs possible 350 – Players in our program, ranging from first graders to high school seniors

\$500 – Annual cost per player that we incur for equipment, ice time and staffing

1,900 – Hours of reading achieved by our "Read to Lead" participants in 2015-16

1995 – Year the Griffins Youth Foundation was established (one year before the Grand Rapids Griffins started playing!)

\$5,000 - Value of each of two college scholarships we award annually to past program participants

\$8,300 – Amount raised by our players and donated to four charities – Gilda's Club, Helen DeVos Children's Hospital, Leukemia & Lymphoma Society, and Susan G. Komen – through our inaugural Cancer Cup tournament in 2016

35,000 – Annual visitors to downtown Grand Rapids' Rosa Parks Circle ice rink, whose free loaner skates we provide

OUR PROGRAMS

Olympic Division

Co-ed hockey instruction and games for children in grades 1-3

Adams Division

Co-ed hockey instruction and games for children in grades 4-6

Norris and Patrick Divisions

Co-ed hockey instruction and games for students in grades 7-12

Girls Hockey

Hockey instruction and games for girls in grades 6-12, featuring an all-female coaching staff

Sled Hockey

Co-ed hockey instruction and games for children and teens who have physical disabilities. Sled hockey rules are virtually identical to traditional hockey, except participants are on bladed sleds.

The Grand Rapids Sled Wings junior team is sponsored by the foundation in partnership with Mary Free Bed Rehabilitation Hospital.

It became the first junior-level sled hockey team in Michigan upon its founding in 2001 and has gained a national reputation by winning prestigious tournaments and developing high-caliber players for various U.S. national teams. The Sled Wings captured their first Division A National Championship in 2015.



In addition to hockey programming, we offer various ice skating opportunities, including holiday lunch skates and Special Olympics speed skating.







SO MUCH MORE THAN HOCKEY! Academic Excellence

- Education/community room
- "Read to Lead" program
- Tutoring
- College visits and financial planning for parents
- Career fair
- College scholarships

Community Involvement

- Charitable fundraising
- Blood drives
- Special Olympics ice time
- Donation of skates to Rosa Parks Circle ice rink

Healthy Lifestyles

Nutrition education
 Concussion awareness
 Strength and conditioning



OUR PARTNERS



















OUR EVENTS



GRIFFINS YOUTH FOUNDATION GOLF CLASSIC



GRIFFINS/ SLED WINGS SLED GAME



GREAT SKATE WINTERFEST



GRIFFIN

JOIN OUR TEAM!

Play – Submit an application for your child. They are never too old to start playing hockey!

Donate – Make a tax-deductible donation, or donate usable hockey equipment or books for our kids.

Volunteer – Assist us at the rink on weekday practice nights or Saturday game days, serve as an academic tutor, or help sell 50/50 raffle tickets during Griffins games at Van Andel Arena.

Sponsor – Many of the best companies and organizations in West Michigan support the Griffins Youth Foundation, our programs and events. Sponsorship opportunities start as low as \$500!

OUR PEOPLE

Board of Directors

Pam DeVos, Chair/Co-Founder / President and Designer - PAMELLA ROLAND

Bob Kaser, President / VP of Community Relations and Broadcasting - Grand Rapids Griffins

Randy Cleves / Senior Director of Public Relations - Grand Rapids Griffins

Terri DeBoer / Meteorologist - WOOD TV8Jim Gaudette / Team Velocity Marketing

Scott Jacobs / Blu House Properties

Mike Knuble / Assistant Coach - Grand Rapids Griffins / 16-Year NHL Veteran

Kirk Morgan / Attorney - Smith Haughey Rice & Roegge

Kevin Muntter / Audit Partner - BDO

Dave Turcotte / Principal - Knapp Charter Academy

Executive Director

Lynn Rabaut / Former Grand Rapids city commissioner

Grand Rapids Griffins Youth Foundation 130 W. Fulton, Suite 111, Grand Rapids, MI 49503 griffinskids.org / (616) 970-5437 / director@griffinskids.org



The Grand Rapids Griffins Youth Foundation is a 501(c)3 non-profit organization (EIN 38-3238277).

VAN ANDEL ARENA

Located in the heart of Michigan's fastest growing city, Van Andel Arena consistently ranks among the top arena venues in the world in industry publications *Billboard* and *Pollstar*.

Completed in 1996, the \$75-million facility seats 10,834 spectators for hockey and has a maximum event capacity of more than 12,000, including 44 private suites. Van Andel Arena has hosted some of the biggest



names in entertainment, including Garth Brooks, Lady Gaga, Katy Perry, Elton John, Kenny Chesney, Keith Urban, Paul McCartney and Kid Rock.

The arena's newest amenities are its state-of-the-art LED lighting system and public wi-fi service, both of which were installed in 2016. Other improvements in recent years have included an HD video board on the south end of the lower bowl, an LED ribbon that encircles the arena on the façade of the upper bowl, as well as the Amway "Section A" expansion of the arena's northwest concourse.

The Griffins' official team store, The Zone, is located on the building's west side and carries an extensive selection of official team souvenirs and merchandise, including a number of items not available anywhere else. The store

also serves as the primary ticket outlet for the Griffins.

Van Andel Arena is connected via skywalk to the Amway Grand Plaza Hotel, the JW Marriott, the Courtyard by Marriott Hotel and other downtown Grand Rapids buildings. It also houses the Griffins' administrative and staff offices on its east side. In addition to serving as the Griffins' home, Van Andel Arena has demonstrated its versatility and excellence by hosting a variety of other sporting events, including:

- 2017 and 2013 AHL Calder Cup Finals
- 2017 Michigan State University vs. University of Georgia men's basketball exhibition game
- 2016 and 2014 WCHA Final Five Tournament
- 2011, 2003, 2002 and 2000 Detroit Red Wings Red & White Games
- 2004 Pepsi AHL All-Star Classic
- 2001 Ottawa Senators vs. Florida Panthers preseason game
- ArenaBowl XV in 2001
- 2000 IHL Turner Cup Finals
- 1999 Atlanta Thrashers vs. St. Louis Blues preseason game
- NBA exhibition games
- NCAA Hockey Regional Finals
- Big 10 Women's Basketball Tournament
- Title fights featuring Floyd Mayweather Jr.

GRIFF	INS YEA		AR HO	ME ATTE		CE
Season	Re Games	gular Season Total	Avg.	Games	Playoffs Total	Avg.
1996-97	41	443,284	10,811	2	20,971	10,485
1997-98	41	438,924	10,705	1	8,751	8,751
1998-99	41	410,498	10,012	DNQ		
1999-00	41	361,592	8,819	9	64,744	7,194
2000-01	41	328,919	8,022	5	30,105	6,021
2001-02	40	281,867	7,046	3	14,606	4,868
2002-03	40	288,628	7,215	8	34,868	4,358
2003-04	40	269,094	6,727	2	8,786	4,393
2004-05	40	266,399	6,659	DNQ	·	
2005-06	40	261,907	6,548	8	28,519	3,565
2006-07	40	274,657	6,866	3	9,505	3,168
2007-08	40	275,905	6,898	DNQ		
2008-09	40	297,905	7,448	5	17,128	3,426
2009-10	40	280,627	7,016	DNQ		
2010-11	40	289,646	7,241	DNQ		
2011-12	38	275,632	7,253	DNQ		
2012-13	38	291,892	7,681	13	72,360	5,566
2013-14	38	*312,355	*8,220	5	32,273	6,455
2014-15	38	307,110	8,082	8	50,939	6,367
2015-16	38	324,629	8,543	4	26,700	6,675
2016-17	38	313,312	8,245	10	83,017	8,302
2017-18	38	302,471	7,960	3	21,820	7,273
TOTALS	871	6,897,253	7,919	89	525,092	5,900

^{*}Includes 20,337 for Dec. 30 outdoor game at Comerica Park in Detroit. The average for the 37 home games at Van Andel Arena was 7,892.

247