

Grand Rapids Griffins 2012-13 MEDIA GUIDE

THE GRAND RAPIDS GRIFFINS	
2012-13 Schedule	2
Ticket Information	
Team Directory	
Owners	
Executives	
Hockey Staff	10
Hockey StaffFront Office Staff	15
Player Biographies	17
Detroit Red Wings	
Toledo Walleve	63
Lord Stanley and the Griffins	64
	0 .
SEASONS IN REVIEW	٥-
Griffins Hockey Mythology	65
2011-12 Season	
2010-11 Season	
2009-10 Season	
2008-09 Season	
2007-08 Season	
2006-07 Season	
2005-06 Season	
2004-05 Season	
2003-04 Season	
2002-03 Season	
2001-02 Season	
2000-01 Season	
1999-00 Season	
1998-99 Season	.106
1997-98 Season	.108
1996-97 Season	.111
RECORD BOOK	
All-Time Roster	11/
All-Time Goaltender Roster	
Coaching History and Records	120
All-Time Jersey Numbers	121
Team Records	122
All-Time Penalty Shots	123
Individual Records	120
All-Time Overtime Goals	120
Goaltending Records	130
All-Time Hat Tricks	
All Time Shutouts	
All Time Leaders	
All-Time Award Winners	
Griffing in the NHI	146

AHL Staff Directory1	150
2012-13 Alignment1	150
2012-13 Playoff Format1	150
Abbotsford Heat1	151
Adirondack Phantoms	151
Albany Devils1	152
Binghamton Senators1	
Bridgeport Sound Tigers1	153
Charlotte Checkers1	
Chicago Wolves1	154
Connecticut Whale1	155
Hamilton Bulldogs1	155
Hershey Bears1	156
Houston Aeros1	
Lake Erie Monsters1	157
Manchester Monarchs1	157
Milwaukee Admirals1	
Norfolk Admirals1	
Oklahoma City Barons1	
Peoria Rivermen1	
Portland Pirates1	160
Providence Bruins1	
Rochester Americans1	
Rockford IceHogs1	161
San Antonio Rampage1	162
Springfield Falcons1	162
St. John's IceCaps1	
Syracuse Crunch1	
Texas Stars1	164
Toronto Marlies	164
Wilkes-Barre/Scranton Penguins Worcester Sharks	165
Worcester Sharks	165
Griffins All-Time Versus Opponents1	166
MEDIA INFORMATION	
Media Information1	167
Griffins Media Directory1	
Griffins On the Air1	168
Griffins Community Programs1	
Griffins Youth Foundation1	
Van Andel Arena1	
Home Attendance1	174

AMERICAN HOCKEY LEAGUE

Editor:

Graphic Design: Photography: Other Images Courtesy of:

CD Production: Copyright 2012 by:

Assistant Editor:

Randy Cleves Kyle Kujawa Jessica Albert Mark Newman

Detroit Red Wings, Ferris State University, Getty Images, Pittsburgh Penguins, Laszlo Regos Photography, Toledo Walleye, USA Hockey and WOOD TV-8 Digital Video Services

Grand Rapids Griffins 130 W. Fulton, Suite 111 Grand Rapids, MI 49503

griffinshockey.com (616) 774-4585 Fax: (616) 336-5464

Additional CD copies of the Grand Rapids Griffins 2012-13 Media Guide may be obtained by sending a check or money order for \$10.00 (includes shipping & handling) to Grand Rapids Griffins, c/o The Zone, at the above address.

2012-13 Grand Rapids Griffins Schedule

ОСТОЕ				RUARY		
	I2 MILWAU			1	@ Hamilton	7:30
	I3 HAMILTO			2	ABBOTSFORD	7:00
	19 @ Roches			. 6	HOUSTON	7:00
	21 @ Toront			8	@ Oklahoma City	8:00
	26 CHARLO			9	@ Oklahoma City	8:00
	27 ROCKFO		· FI.	15	LAKE ERIE	7:00
Sun. 2	28 @ Chicag	o 5:0	⁰ ∣ Sun.	17	CHARLOTTE	4:00
NOVE	MDED		Fri.	22	@ Rockford	8:05
Fri. 2		ntonio 8:3	∩ Sat.	23	SAN ANTONIO	7:00
Sat. 3	B @ Texas	8:0		24	SAN ANTONIO	4:00
Sun. 4			-	DCII		
Wed. 7		KEE 11:00 a.m	IVIA		0.441	
Fri. 9			n Fri.	1	@ Milwaukee	8:00
Sat. 10) @ Peoria	8:0	Sat.	2	@ Peoria	8:05
Fri. 16			n Sun.	3	@ Milwaukee	4:00
Fri. 23	CHICAGO	7:0	ŏ Fri.	8	HAMILTON	7:00
Sat. 24	1 @ Peoria	8:3	Sat.	9	LAKE ERIE	7:00
Sun. 25	MILWAU	JKEE 4:0	Sun.	10	@ Hamilton	5:00
Fri. 30) TEXAS	7:0			CHICAGO	7:00
DECEN	/IDED		Sat.	16	@ Milwaukee	8:00
Sat. 1		7:0	Sun.	17	@ Peoria	4:05
Wed. 5		7:0 7:0	n lue.	19	@ Peoria	8:05
Fri. 7			n Fri.	22	LAKE ERIE	7:00
Sun. 9			n Saτ.	23	@ Lake Erie	7:30
Fri. 14		7:0	n Inu.	28	@ San Antonio	8:00
Sun. 16			n Fri.	29	@ Houston	8:05
Wed. 19				30	@ Texas	8:00
Fri. 21	I ABBOTSI	FORD 7:0	O APR	211		
Sat. 22		7:0	O Tue.	2	@ Houston	8:05
Fri. 28		O 7:0	Fri.	5	@ Abbotsford	10:00
Sat. 29			0 52+	6	@ Abbotsford	10:00
Mon. 31	I ROCKFO	RD 6:0	0 Wed	-	CHICAGO	7:00
JANUA	RV		Fri.	12	MILWAUKEE	7:00
Fri. 4		MA CITY 7:0		13	PEORIA	7:00
Sat.				19	PEORIA	7:00
Sun. 6				20	@ Lake Erie	7:30
Wed.				21	@ Chicago	5:00
Fri. 11	l @ Rockfo	ord 8:0	5 5011.	21	e cilicago	5.00
Sat. 12	2 PEORIA	7:0	O All Tir	nes Easteri	า	
Wed. 16		tte 7:0	0 Dates	Opponen	ts and Times Subject to	Change
Thu. 17		tte 7:0	^ '	, ,	t on WOOD 106.9 FM/13	
Sat. 19			5 and A	HLLive.com		
Wed. 23		MA CITY 7:0	U		•	
Fri. 25			-			
Sat. 26	6 HOUSTO	N 7:0	0			

Griffins Ticket Information

Tickets for all 2012-13 Grand Rapids Griffins home games may be purchased through the following methods:

- In person at Star Tickets outlets, West Michigan Meijer locations and The Zone on the west side of Van Andel Arena (advance sales), or at the Van Andel Arena box office (game night only);
- By phone through Star Tickets at (616) 222-4000 or (800) 585-3737;
- Online at griffinshockey.com or startickets.com. Print your tickets at home!

Advance single-game ticket prices are \$14, \$16 and \$18 in the arena's upper level, and \$18, \$22, \$26 and \$32 in the lower level. (Additional \$2 per ticket on day of game.) Full-season, partial-season and group tickets may be purchased by calling the Griffins at (616) 774-4585 or (800) 2-HOCKEY.



Grand Rapids Griffins

130 West Fulton, Suite 111 Grand Rapids, MI 49503

griffinshockey.com facebook.com/grgriffins twitter.com/griffinshockey

Phone: (616) 774-4585 or (800) 2-HOCKEY

Fax: (616) 336-5464

Tickets: (616) 222-4000 or (800) 585-3737

Press Box: (616) 742-6410



Executive

Co-Owner/President & CEO/Governor

Co-Owner/Chairman

Chief Operating Officer/Alternate Governor

Senior Vice President of Business Operations

Vice President of Community Relations and Broadcasting

Vice President of Corporate Sales

Dan DeVos

David Van Andel

Scott Gorsline

Tim Gortsema

Bob Kaser

Sean Wright

Hockey Operations

Head Coach Jeff Blashill Assistant Coach Jim Paek John Bernal Athletic Trainer Equipment Manager Brad Thompson Assistant Equipment Manager Andrew Stegehuis Executive Assistant Kelly Pawlak Video Coach Bill LeRov Athletic Training Intern Justin Carroll

Public & Community Relations

Senior Director of Public Relations
Public Relations Manager
Graphic Designer
Executive Director – Griffins Youth Foundation
Public Relations Interns

Community Relations Intern

Sales & Marketing

Corporate Sales Account Managers

Corporate Sales Activation Coordinator
Director of Game Operations
Senior Director of Ticket Sales
Group Ticket Sales Manager
Social Media Sales and Marketing Manager
Season Ticket Sales and Customer Service Executives
Group Sales Account Executives

Video Coordinator
Corporate Sales Interns

Randy Cleves Kyle Kujawa Jessica Albert Lynn Rabaut Alan Cross, Andrea Nelson, Kelsey Perras Tyler Anderson

Jamie Law, Steve Ritsema, Travis Roper Annette Niergarth Rich Meyers Matt Batchelder John Hoffa John VanderHaagen Bill Hook, Mike Myeno Ashley Binning, Zack Krywyj, Andrew Rubinstein Ryan Gajewski Tara Bouma, Cameron Crowe, Jessica Eckler

Game Operations Intern Ticket Sales, Service and Database Interns Social Media Intern Video Intern Game Night Interns

Finance & Administration/Ticket Operations

Director of Accounting and Tax Accounting Assistant Director of Ticket Operations Ticket Operations Manager Ticket Operations Interns

Griff's IceHouse at Belknap Park

Facility Manager Assistant Facilities Managers

Administrative Assistant

DP Fox Management Group

Senior VP, Chief Financial Officer, COO Senior VP, General Counsel VP, Project Development VP, Finance Associate General Counsel

Director of Accounting and Tax

Director of Dealership Development and Operations

Director of Information Technology

Network Administrator

IT Professional

E-Marketing & Website Coordinator Director of Human Resources

Human Resources Coordinator Accounting & HR Coordinator Paralegal/Executive Assistant

Executive Assistant

Receptionist

Medical Staff

Orthopaedic Associates of Michigan

Metro Health

Team Dentist

Family and Pediatric Eye Care

Kevin Fisher Kristina Gentile, Lucas Palmer Michael Corn Derek Stek Lucas Chase, Evan Diakow,

Marnie Ellis, Rachel Schraft, Mitchell Thornton, Robyn Veltkamp

Lisa Vedder Donna Boersma Chad Erwin Amanda Gillard

Steve Brown, Jamie Simon

Terry Marshall Matt Martinelli Peter Piatek Deb Huvser

Diane Maher Monica Sekulich Thomas Rothwell Jana Bulthuis Nancy Connor Mike Lown Susan Howe Grant Zondervan Jestin Simon Nick Remley Sarah Raymond Sherri Menard Michelle Hagley Katie Gulliver Jane Frey Jill Parker

Amy Draft

Dr. William W. Schwab, M.D.

Dr. Thomas M. Matelic, M.D.

Dr. Peter C. Theut, M.D.

Dr. Michael R.F. Jabara, M.D.

Dr. Ed Kornoelje, D.O.

Dr. Kristi Kern, D.O.

Dr. Aryn Johnson, D.O.

Dr. Matthew Boyd, M.D.

Dr. John R. Ludwig, D.D.S.

Dr. Kiersten Coon, O.D.

Dr. Gene Fonger, O.D.

Game Night Staff

Supervisor of Off-Ice Officials Off-Ice Officials – Regulars

Off-Ice Officials - Primary Alternates

Photographer Videographers Public Address Announcer Arena Emcee Locker Room Attendants

Detroit Red Wings Hockey Operations

Executive Vice President/General Manager Vice President/Assistant General Manager Assistant General Manager/Hockey Administration Advisor to Hockey Operations Special Assistant to the General Manager Director of Player Development Goaltending Coach Goaltending Development Coach Strength and Conditioning Coach Team Information

Began Play/Entered AHL Home Arena (Capacity) NHL Affiliate ECHL Affiliate AHL Division/Conference Time Zone Team Colors

Practice Rink Radio Flagship Walter Clarke Bill Brengle, Bill Carmean, Clare Harrington, Norm Kolenda, Dan O'Hara, Harold Pierce, Jamie Pilbeam, Sandy Reale, Greg Smith, Jim Spars, Skip Spencer, Mark Steenbergen, Dan Sundberg, Bob Thompson Bob Blaskis, Chris Bond, Jan Clarke, Jared DePaul, Kory Fry, Kyle Fry, Doug MacNeil, Turner Novak, Josie Sundberg Mark Newman Eric Nacke, Sam Reatini Eric Zane Josh Pettenger Tim Glasscock, Charlie Kaser, Tyler LeRoy, Shane Mooney

Ken Holland Jim Nill Ryan Martin Chris Chelios Kris Draper Jiri Fischer Jim Bedard Chris Osgood Peter Renzetti

1996-97/2001-02 Van Andel Arena (10,834) Detroit Red Wings Toledo Walleye Midwest/Western Eastern Navy Blue, Red, Metallic Silver, Metallic Gold

Griff's IceHouse at Belknap Park WOOD 106.9 FM & 1300 AM



Griffins Owners

DAN DEVOS CO-OWNER/PRESIDENT & CEO/GOVERNOR

A Grand Rapids native, **Dan DeVos** led the way for the return of professional hockey to West Michigan in 1996. Since then, the Griffins organization has strived to meet a standard of excellence in everything it does, while providing a fan experience focused on family fun and entertainment. That excellence begins on the ice, where the team has won five division titles in either the AHL or the International Hockey League over the last 13 seasons.

DeVos is president and CEO of DP Fox Ventures, LLC, a Grand Rapids-based business development and management firm that employs nearly 1,000 professionals through companies including

Fox Insurance Agency, Fox Powersports and Fox Motor Group, a retail automotive group representing 40 brands at 21 locations.



DeVos, a member of the West Michigan Sports Commission's board of directors since 2007, is also chairman and part owner of the Orlando Magic, and he serves on both the AHL's executive committee and the NBA's Board of Governors. He was named the IHL's Executive of Year in 1997 and served as the league's chairman of the board during its final two seasons (1999-2001).

In honor of the impact that he, his brothers and their father, Rich, have made on the sports landscape both locally and nationally, the DeVos family was inducted into the Grand Rapids Sports Hall of Fame in the team category in 2011.

DeVos is involved in a variety of local business and civic organizations, including Hope Network and the Grand Valley State University Foundation. He also serves as a trustee for Northwood University, his alma mater.

His wife, Pamella, is president and designer of PAMELLA ROLAND. They have two daughters and one son.

DAVID VAN ANDEL CO-OWNER/CHAIRMAN

David Van Andel played a prominent role in bringing professional hockey back to Grand Rapids in 1996. He is co-owner and chairman of the Grand Rapids Griffins.

Van Andel is chairman/CEO of The Van Andel Institute for Education and Medical Research. Van Andel serves as chairman of Twinlab Corp. In this role, he is leading the company to become the world's pre-eminent supplier of natural and organic products. He is also a member of Amway's Board of Directors and serves on its Executive, Governance and Audit committees.

Van Andel is active in many business and community organizations in Grand Rapids, including the Grand Rapids Right Place Program, the Hope College Board of Directors and the Economic Club of Grand Rapids.

He and his wife. Carol, have four children.



Griffins Executives

SCOTT GORSLINE CHIEF OPERATING OFFICER/ ALTERNATE GOVERNOR

Scott Gorsline is responsible for overseeing the operational aspects of the Griffins and DP Fox Sports & Entertainment.

Gorsline most notably helped negotiate the Griffins' original affiliation agreement with the Detroit Red Wings in 2002 along with its five-year extensions in both 2007 and 2012. He serves as the team's alternate governor to the AHL Board of Governors and has been involved in numerous franchise start-ups during his years



with DP Fox, including the Griffins (1995-96), IHL Kansas City Blades (1996), AFL Grand Rapids Rampage (1997-98) and Oklahoma Wranglers (1999-2000), and af2 Wichita Stealth (2000-01). Gorsline also oversees Griff's IceHouse at Belknap Park, the Griffins' practice facility, on behalf of DP Fox.

Gorsline has had operational roles with other DP Fox-affiliated companies, including Powell Pointe at Cape Eleuthera, a high-end resort development in The Bahamas. Gorsline currently serves as COO of PAMELLA ROLAND, a high-end, New York-based design house run by designer/president Pamella DeVos. In addition, he oversees Fox Insurance Agency, along with DP Fox's human resources and IT departments.

Gorsline has been with DP Fox Ventures, LLC, parent company of the Griffins, since 1995. He graduated from Alma College with a bachelor's degree in business administration and history, and received his JD and MBA from the University of Detroit, where he was editor of the *Law Review*.

He and his wife. Mary, are the parents of triplets Grace. Elizabeth and Isabel.

TIM GORTSEMA SENIOR VICE PRESIDENT OF BUSINESS OPERATIONS

A member of the Griffins' original 1995 staff, **Tim Gortsema** began his career with DP Fox Sports & Entertainment as vice president of finance and administration. In February 2007, he was promoted to senior vice president of business operations, becoming just the second person to direct the Griffins' front office.

Now in his 17th season with the club, Gortsema oversees all business-related activities for the Griffins, including finance and administration, sales and marketing, public relations, community



relations, arena advertising and Griff's IceHouse. Under his watch, the Griffins have achieved attendance increases in five of the last six seasons, finishing sixth out of 30 AHL teams in 2011-12.

Instrumental in the successful management of what has become a multi-million dollar business venture, Gortsema received his bachelor's degree from Hope College in Holland and later earned his MBA from Western Michigan University. Prior to joining DP Fox Sports, he was a manager in the audit department at Deloitte & Touche, LLP.

He and his wife, Suzanne, have two daughters, Danielle and Madelyn, and one son, Justin.

Griffins Executives

BOB KASER VICE PRESIDENT OF COMMUNITY RELATIONS AND BROADCASTING

Named the Griffins' vice president of community relations and broadcasting in March 2007, **Bob Kaser** begins his 13th season as the team's play-by-play voice and his sixth assisting with the oversight of the Griffins' business operations. While calling every Griffins game on the team's flagship station, Newsradio WOOD 106.9 FM & 1300 AM, he also supervises the team's extensive community relations efforts and directs all major fundraising events for the Griffins Youth Foundation, of which he was named president in June 2006.



Kaser received the AHL's 2009-10 Ellery Award for excellence in radio broadcasting, the latest in a string of honors he's earned behind the Griffins' microphone. Each year from 2001-2004 and more recently in 2006, Griffins hockey on WOOD was awarded a Broadcast Excellence Award from the Michigan Association of Broadcasters. Kaser and color commentator Larry Figurski are also three-time winners (2002, 2005 and 2006) of Michigan AP's award for Best Live Sports/Class II Radio.

Kaser serves as director for both the Griffins Youth Foundation Golf Classic and the Griffins Youth Hockey Camp, as well as co-chair for the Great Skate Winterfest, which he founded in 2002. He has also developed several of the team's innovative community programs, including Growing with the Griffins and Charitable Goals. Under his leadership, the Griffins have raised more than \$3.1 million for local charities over the last 10 seasons, and the franchise won the AHL's 2008-09 Western Conference award for community service.

In his free time, Kaser assists with several other worthy causes in West Michigan, serving as a board member for Cornerstone University's Champions of Character program, as well as a member of the Advancing Excellence committee for East Grand Rapids Schools and the food procurement committee for Kid's Food Basket. An avid baseball fan and former amateur player, he has coached Diamonds travel baseball teams for the last four years and is set to coach next season's 15U team.

A Kalamazoo native who grew up in Flint, Kaser has been involved in hockey since 1979, most notably spending 10 seasons (1990-2000) as director of communications and broadcasting for the IHL's Kansas City Blades. He was twice awarded the Bob Chase Award as IHL Broadcaster of the Year (1993-94 and 1997-98), and his public relations staff earned recognition as the best in the Western Conference on four occasions (1994-95, 1995-96, 1997-98 and 1999-00).

Kaser lives in East Grand Rapids with his wife, Rosalie, and their two sons, Charlie and Sam.

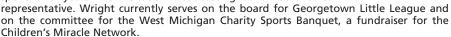
Griffins Executives

SEAN WRIGHT VICE PRESIDENT OF CORPORATE SALES

Sean Wright began his tenure with DP Fox Sports & Entertainment in 2001 as director of arena advertising sales. Following a promotion in 2008, he now serves as the Griffins' vice president of corporate sales.

Wright oversees arena advertising sales and the Griffins' corporate sales department, having responsibility for maintaining and servicing current clients as well acquiring new business through team sponsorships.

Prior to his time with DP Fox Sports, the Oakland, Calif., native spent two years with Citadel Broadcasting as a radio sales



He and his wife, Sara, have three daughters, Jessica, Kaitlyn and Allison, and one son, Carson.





JEFF BLASHILL HEAD COACH

Jeff Blashill was named by the Detroit Red Wings as the ninth head coach in Griffins history on June 25, 2012.

Blashill, 38, served as an assistant coach for the parent Red Wings in 2011-12, when he helped the team to its 12th consecutive 100-point season and 21st consecutive postseason appearance. Prior to joining the organization, he served as the head coach of the CCHA's Western Michigan Broncos in 2010-11, earning several national coach of the year honors.



Born in Detroit and raised in Sault Ste. Marie, Mich., Blashill has rapidly ascended hockey's coaching ladder, joining his fourth team in four seasons. He began his head coaching career with the USHL's Indiana Ice in 2008-09, capturing a franchise-record 39 wins and a Clark Cup championship. He compiled a 72-43-5 mark in two seasons as the Ice's head coach and general manager before departing for Western Michigan in 2010.

While in Kalamazoo, Blashill led the Broncos to a 19-13-10 record, doubling the team's win total from the previous season and leading it to its best conference finish (4th) since 1995-96. Additionally, the Broncos played in the CCHA championship game for the first time since 1986 and earned their first NCAA Tournament berth since 1996. Blashill was named a finalist for CCHA Coach of the Year and was named National Coach of the Year by College Hockey News, Inside College Hockey and USCHO.com.

Blashill began his coaching career by spending four seasons (1998-02) as an assistant at Ferris State University, his alma mater. He also spent six seasons (2002-08) with Miami University, helping the CCHA's RedHawks qualify for the NCAA Tournament four times while recruiting three Hobey Baker Finalists, four CCHA All-Rookie Team members, 11 first or second team All-CCHA players and six All-Americans.



Blashill has also been a member of Team USA's coaching staff three times: at the 2009 World Junior 'A' Challenge, the 2009 IIHF World Junior Championship and the 2006 U-18 Junior World Cup.

The former goaltender spent four seasons between the pipes for Ferris State, earning the Bulldogs' Rookie of the Year award in 1994-95 and a spot on the CCHA's All-Academic Team for 1996-97. He also garnered the Ferris State University President's Award for three straight years for having the highest grade point average on the Bulldogs.

Blashill and his wife, Erica, live in East Grand Rapids with their three children, Teddy, Josie and Owen.

Griffins Kockey Staff Blashill's Coaching Record

					R	egula	r Seas	son	Pla	yoff:	5	
Season	Team	League	Position	GP	W	Ĺ	T	OTL PCT	GP	W	L	PCT
1998-99	Ferris State	CCHA	Asst. Coach	36	14	16	6	0.472				
1999-00	Ferris State	CCHA	Asst. Coach	39	21	16	2	0.564				
2000-01	Ferris State	CCHA	Asst. Coach	39	13	22	4	0.385				
2001-02	Ferris State	CCHA	Asst. Coach	36	15	20	1	0.431				
2002-03	Miami (OH)	CCHA	Asst. Coach	41	21	17	3	0.549				
2003-04	Miami (OH)	CCHA	Asst. Coach	41	23	14	4	0.610				
2004-05	Miami (OH)	CCHA	Asst. Coach	38	15	18	5	0.461				
2005-06	Miami (OH)	CCHA	Asst. Coach	39	26	9	4	0.718				
2006-07	Miami (OH)	CCHA	Asst. Coach	42	24	14	4	0.619				
2007-08	Miami (OH)	CCHA	Asst. Coach	42	33	8	1	0.798				
2008-09	Indiana	USHL	Head Coach	60	39	19		2 0.667	13	9	4	0.692
2009-10	Indiana	USHL	Head Coach	60	33	24		3 0.575	9	4	5	0.444
2010-11	W. Michigan	CCHA	Head Coach	42	19	13	10	0.571				
2011-12	Detroit	NHL	Asst. Coach	82	48	28		6 0.622	5	1	4	0.200
HEAD CO	ACHING TOTA	ALS		162	91	56	10	5 0.608	22	13	9	0.591

Blashill's Playing Record

			Reg	gula	r Season			Pl	ayo	ffs	
Season Team	League	GP	W	L	O/T GAA	SO	GP	W	L	GAA	SO
1991-92 Des Moines	USHL	10	7	0	0 2.16	0					
1992-93 Des Moines	USHL	25	18	4	0 3.43	0					
1993-94 Des Moines	USHL	26									
1994-95 Ferris State	CCHA	26	10	10	3 3.90	0					
1995-96 Ferris State	CCHA	32	11	18	2 3.52	2					
1996-97 Ferris State	CCHA	16	5	8	0 4.79	0					
1997-98 Ferris State	CCHA	4	1	0	0 4.07	0					



Photo: Getty Images

JIM PAEK ASSISTANT COACH

The longest-tenured coach in franchise history, Jim Paek begins his eighth season as the Griffins' assistant coach. He joined the organization on Aug. 11, 2005.

Paek, 45, helped guide Grand Rapids to the AHL's regular season championship in 2005-06 and additional playoff berths in 2006-07 and 2008-09, when the Griffins notched their first-ever playoff upset by eliminating Hamilton in the North Division Semifinals. He even took a turn as the team's bench boss for one game in 2008-09, a 4-0 home victory over Philadelphia on Jan. 10, 2009.



In 2008, Paek earned the right to hoist Lord Stanley's Cup for the third time after coaching the Detroit Red Wings' "black aces" during the parent club's title run. Ironically, that privilege came at the expense of the Pittsburgh Penguins, with whom he won consecutive Stanley Cups as a defenseman in 1991 and 1992. During five seasons in the NHL (1990-95), he tallied 34 points (5-29—34) and 155 penalty minutes in 217 games with Pittsburgh, the Los Angeles Kings and Ottawa Senators.



Born in Seoul, South Korea, and raised in Toronto, Paek became a U.S. citizen on March 16, 2011. As the first Korean to both play in the NHL and have his name engraved on the Stanley Cup, his Penguins jersey is displayed in the Hockey Hall of Fame in Toronto.

While in Pittsburgh, he was named the team's 1992 rookie of the year and was the co-winner of its 1993 community service award.

Traded to Los Angeles with former Griffin Marty McSorley for Tomas Sandstrom and Shawn McEachern on Feb. 16, 1994, Paek had the distinction of counting both Mario Lemieux and Wayne Gretzky as teammates. During his 16-year playing career, he also learned from some of hockey's most accomplished coaches, including the legendary Scotty Bowman, "Badger" Bob Johnson, and Phoenix Coyotes head coach Dave Tippett.

Paek began his professional career with a threeyear stint in Muskegon, Mich., during which he helped the IHL's Lumberjacks win the 1989

Turner Cup. He added a fourth and final cup to his resume in 1999 as a member of the IHL's Houston Aeros.

Upon retiring in 2003, Paek was named head coach of the WHA2's Orlando Seals, guiding the club to a 27-25-5 record in 2003-04 and coaching in the league's all-star game. In 2004, he returned to Cleveland and served as an assistant coach for the St. Edwards High School team that won the Ohio state championship, and co-coach of the Cleveland Panthers bantam minor squad that captured the Eastern Elite Amateur Hockey League title.

Paek and his wife, Kortney, have two children, Megan and Kyler.

Paek's Professional Coaching Record

		Regular Season Playoffs							ts			
Season	Team	League	Position	GP	W	L	*T	PCT	GP	W	L	PCT
2003-04	Orlando	WHA2	Head Coach	57	27	25	5	0.518				
2005-06	Grand Rapids	AHL	Asst. Coach	80	55	20	5	0.719	16	8	8	0.500
2006-07	Grand Rapids	AHL	Asst. Coach	80	37	32	11	0.531	7	3	4	0.429
2007-08	Grand Rapids	AHL	Asst. Coach	80	31	41	8	0.438				
2008-09	Grand Rapids	AHL	Asst. Coach	80	43	25	12	0.613	10	4	6	0.400
2009-10	Grand Rapids	AHL	Asst. Coach	80	34	39	7	0.469				
2010-11	Grand Rapids	AHL	Asst. Coach	80	36	34	10	0.512				
2011-12	Grand Rapids	AHL	Asst. Coach	76	33	32	11	0.507				
	GRIFFINS/AHL	TOTALS		556	269	223	64	0.541	33	15	18	0.455
	PRO TOTALS			613	296	248	69	0.539	33	15	18	0.455

^{*} Includes ties, overtime losses and shootout losses

Paek's Playing Record

				Re	gular S	Season	1		F	Playo	offs		
Season	Team	League	GP	G	Α	PTS	PIM	GP	G	Ā	PTS	PIM	
1984-85	Oshawa	OHL	54	2	13	15	57	5	1	0	1	9	
1985-86	Oshawa	OHL	64	5	21	26	122	6	0	1	1	9	
1986-87	Oshawa	OHL	57	5	17	22	75	26	1	14	15	43	
1987-88	Muskegon	IHL	82	7	52	59	141	6	0	0	0	29	
1988-89	#Muskegon	IHL	80	3	54	57	96	14	1	10	11	24	
1989-90	Muskegon	IHL	81	9	41	50	115	15	1	10	11	41	
1990-91	Canadian Nati	onal Team	48	2	12	14	24						
	*Pittsburgh	NHL	3	0	0	0	9	8	1	0	1	2	
1991-92	*Pittsburgh	NHL	49	1	7	8	36	19	0	4	4	6	
1992-93	Pittsburgh	NHL	77	3	15	18	64						
1993-94	Pittsburgh	NHL	41	0	4	4	8						
	Los Angeles	NHL	18	1	1	2	10						
1994-95	Ottawa	NHL	29	0	2	2	28						
1995-96	Houston	IHL	25	2	5	7	20						
	Minnesota	IHL	42	1	11	12	54						
1996-97	Manitoba	IHL	9	0	2	2	12						
	Cleveland	IHL	74	3	25	28	36	14	0	1	1	2	
1997-98	Cleveland	IHL	75	7	9	16	48	10	2	1	3	4	
1998-99	Cleveland	IHL	65	4	11	15	34						
	#Houston	IHL	11	0	3	3	2	19	2	4	6	10	
1999-00	Cleveland	IHL	69	2	20	22	27	9	0	2	2	2	
2000-01	Nottingham	Britain	47	3	21	24	28	6	1	2	3	2	
2001-02	Anchorage	WCHL	40	1	28	29	12						
	Nottingham	Britain	5	0	0	0	4	6	0	1	1	4	
2002-03	Nottingham	Britain	32	1	10	11	10	17	0	4	4	18	
_	NHL TOTALS		217	5	29	34	155	27	1	4	5	8	
	PRO TOTALS		954	48	321	369	794	143	8	39	47	144	

^{*} Won Stanley Cup # Won Turner Cup

JOHN BERNAL ATHLETIC TRAINER

John Bernal embarks on his second season as the Griffins' athletic trainer and his 11th in hockey.

A native of Pinckney, Mich., Bernal spent three seasons as the assistant athletic trainer for the NHL's Phoenix Coyotes (2008-11), following a four-year stint as head athletic trainer for the club's AHL affiliates in San Antonio (2005-08) and Utah (2004-05).



Bernal, who earned a sports medicine degree from Central Michigan University in 1999 and a master's from Arizona State University in 2001, was also the athletic trainer for the ECHL's Texas Wildcatters (2003-04) and Lake Superior State University's Division I hockey team (2001-03).

John and his wife, Susan, make their home in Caledonia with their children, Madison and Jackson.

BRAD THOMPSON EQUIPMENT MANAGER

A mainstay in the Griffins' locker room since the 1997-98 campaign, **Brad Thompson** begins his 12th season as the team's equipment manager.

Thompson, who is responsible for the purchasing and maintenance of all hockey equipment for the team, served four seasons as an equipment assistant before earning his promotion in 2001. A Grand Rapids native who can be found playing at rinks throughout the area, Thompson attended Wyoming Park High School and Grand Rapids Community College.



In 2008, Thompson was able to live a childhood dream, as he worked with the Detroit Red Wings' equipment staff during the team's run to the 2008 Stanley Cup championship. He also assisted the Red Wings during their return to the finals in 2009 as well as their last three playoff runs.

Brad and his wife, Karrie, reside in Grand Rapids.

ANDREW STEGEHUIS ASSISTANT EQUIPMENT MANAGER

After serving as a locker room attendant for the Griffins from 2004-11, **Andrew Stegehuis** begins his first season as the team's assistant equipment manager.

Stegehuis joined the Griffins full-time after spending the 2011-12 season as the equipment manager for the USHL's Chicago Steel. He has also assisted the Chicago Blackhawks during the team's prospect camps, training camps and playoff runs, including their 2010 Stanley Cup championship. The Grandville, Mich., native is currently pursuing a degree in sports management from Davenport University.



Griffins Front Office Staff



Jessica Albert Graphic Designer



Tyler Anderson Community Relations Intern



Matt Batchelder Senior Director of Ticket Sales



Ashley Binning
Group Sales
Account Executive



Donna Boersma Accounting Assistant



Tara Bouma Corporate Sales Intern



Steve Brown Ticket Operations Intern



Justin Carroll Athletic Training Intern



Randy Cleves Senior Director of Public Relations



Michael Corn Social Media Intern



Alan Cross Public Relations Intern



Cameron Crowe Corporate Sales Intern



Chad Erwin Director of Ticket Operations



Kevin Fisher Game Operations Intern



Ryan Gajewski Video Coordinator



Kristina Gentile Ticket Sales, Service and Database Intern



Amanda Gillard Ticket Operations Manager



John Hoffa Group Ticket Sales Manager



Bill Hook Season Ticket Sales and Customer Service Executive



Deb Huyser Administrative Assistant Griff's IceHouse

Griffins Front Office Staff



Zack Krywyj Group Sales Account Executive



Kyle KujawaPublic Relations
Manager



Jamie Law Corporate Sales Account Manager



Bill LeRoy Video Coach



Terry Marshall Facility Manager Griff's IceHouse



Matt Martinelli Assistant Facilities Manager Griff's IceHouse



Rich Meyers Director of Game Operations



Mike Myeno Season Ticket Sales and Customer Service Executive



Andrea Nelson Public Relations Intern



Annette Niergarth
Corporate Sales
Activation
Coordinator



Lucas Palmer Ticket Sales, Service and Database Intern



Kelly Pawlak Executive Assistant



Peter Piatek Assistant Facilities Manager Griff's IceHouse



Lynn Rabaut Executive Director Griffins Youth Foundation



Steve Ritsema Corporate Sales Account Manager



Travis Roper Corporate Sales Account Manager



Andrew Rubinstein Group Sales Account Executive



Jamie Simon Ticket Operations Intern



John VanderHaagen Social Media Sales and Marketing Manager



Lisa Vedder Director of Accounting and Tax

5 ADAM ALMQUIST

Defenseman (AHLM-kwihst)

Height: 5'11" **Weight:** 173 **Shoots:** Left **Born:** 2/27/91 in Huskvarna, Sweden **Drafted:** Detroit's 7th choice, 210th overall, in 2009 NHL Entry Draft



Second season as a Griffin...Fourth year pro...Signed to a three-year entry-level contract by Detroit, 5/27/11...Assigned to HV 71 (Sweden) by Detroit, 7/14/11...Reassigned from HV 71 by Detroit, 3/26/12...Assigned by Detroit, 9/14/12.

2011-12: Made his North American debut with Grand Rapids, 3/30/12 vs. Charlotte... Appeared in three late-season contests with the Griffins after being reassigned from the Swedish Elite League (SEL)...Recorded 11 points (3-8—11) and 26 penalty minutes in 42 games with HV 71...Posted a team-best plus-16 rating, which tied for seventh in the league. **2010-11:** Skated in 52 contests during his first full season in the SEL...Notched 16 points (0-16—16) and helped HV 71 earn a share of the regular season title...Led the league with a plus-20 rating. **2009-10:** Amassed 34 points (5-29—34) in just 15 games at the under-20 level before earning a promotion to the SEL with HV 71...Led his junior

team's defensemen and finished third among league blueliners in scoring despite playing in 15 of 41 games...His offensive output represented the best point-per-game average in league history (2.27)...Registered eight points (2-6—8) in 28 games after moving up to the top league in Sweden at age 18...Tied for fourth on the club with a plus-11 rating...Helped top-seeded HV 71 capture the league championship...Tied with two of his teammates for the most points by a defenseman in the playoffs with 11 points (1-10—11) in 16 games...Led all players under 20 in postseason scoring...Represented Sweden at the World Junior A Challenge in Prince Edward Island and recorded two goals in four contests. **2008-09:** Spent the entire season in Sweden's top junior league...Placed second among league defensemen with 36 points (8-28—36) in 41 games...Tied for 11th in the circuit with 28 assists... Contributed six points (1-5—6) in six postseason games. **2007-08:** Split the season between HV 71's under-18 and under-20 clubs...Tallied 20 points (8-12—20) in 18 contests at the under-18 level, leading the team's defenseman in all three offensive categories...Appeared in 23 games at the under-20 level, chipping in seven points (1-6—7) and 12 penalty minutes.

Personal: Lives in Jonkoping, Sweden...Greatest hockey memory and proudest achievement is winning the Swedish Elite League championship with HV71 in 2010...Began playing hockey at the age of four...Hockey nickname is Almer...Hockey idol as a youth was Johan Akerman...First job was as a hockey player...Favorite charitable causes are cancer foundations...If he could trade occupations for one day, he would trade with Tiger Woods...Also speaks Swedish...Played soccer and wrestled growing up...Favorite food is sea bass...Favorite music artist is Eminem...Favorite movie is 300...Favorite TV show is *Californication*...Favorite vacation spot is Spain... Cheers for Liverpool, the English soccer club...Enjoys card games, fishing and soccer.

	AHL CAREER HIGHS	
Games Played: 3, 2011-12 Goals: n/a Assists: n/a Points: n/a PIM: n/a Goal Streak: n/a	Assist Streak: n/a Point Streak: n/a Goals, Game: n/a Assists, Game: n/a Points, Game: n/a PIM, Game: n/a	
	FIRSTS	
		•

AHL Game: 3/30/12 GR vs. CHA AHL Goal: n/a AHL Point: n/a

				Regul	ar Se	ason				Playo	ffs	
Season	Team	League	GP	Ğ	Α	PTS	PIM	GP	G	À	PTS	PIM
2006-07	HV 71 U18	Swe-U18	1	0	0	0	0	1	0	0	0	0
2007-08	HV 71 U18	Swe-U18	18	8	12	20	28					
	HV 71 Jr.	Swe-Jr.	23	1	6	7	12	3	0	0	0	4
2008-09	HV 71 Jr.	Swe-Jr.	41	8	28	36	44	6	1	5	6	4
2009-10	HV 71 Jr.	Swe-Jr.	15	5	29	34	14					
	HV 71	Sweden	28	2	6	8	10	16	1	10	11	8
2010-11	HV 71	Sweden	52	0	16	16	32	2	0	0	0	0
	HV 71 Jr.	Swe-Jr.						5	2	0	2	4
2011-12	HV 71	Sweden	42	3	8	11	26	3	0	1	1	4
	Grand Rapids	AHL	3	0	0	0	0					
	GRIFFINS/AHL 1	TOTALS	3	0	0	0	0	0	0	0	0	0
	PRO TOTALS		125	5	30	35	68	21	1	11	12	12

18 JOAKIM ANDERSSON

Center (YOH-ah-kihm AN-duhr-suhn)

Height: 6'2" Weight: 207 Shoots: Left Born: 2/5/89 in Munkedal, Sweden Drafted: Detroit's 2nd choice, 88th overall, in 2007 NHL Entry Draft



Alternate Captain...Third season as a Griffin...Fourth year pro...Signed to an amateur tryout, 4/9/09...Signed to a three-year entry-level contract by Detroit, 4/13/10...Assigned by Detroit, 10/3/10...Recalled by Detroit, 4/11/11...Assigned by Detroit, 10/2/11...

2011-12: Served as a "black ace" with Detroit during the 2012 Stanley Cup Playoffs... Made his NHL debut on 12/27/11 vs. St. Louis...Appeared in five total games with Detroit, recording three shots and a plus-one rating while averaging 6:40 in ice time....Enjoyed a breakout campaign with Grand Rapids, besting his AHL rookie season totals in goals (21), assists (30), points (51) and penalty minutes (34)...Ranked among team leaders in games played (73, T6th), goals (3rd), assists (6th), points (6th), power play goals (6, 3rd) and shooting percentage (0.145, T2nd)...Had 13 multi-point games...Tied a career

best with an early-season three-game assist streak, 10/14/11-10/18/11...Appeared in his 200th professional game, 10/22/11 at Oklahoma City...Tallied his first AHL two-goal game, 11/18/11 vs. San Antonio...Recorded the overtimewinning goal, 12/3/11 vs. Chicago, in his second two-goal game of the season...Registered his first-ever hat trick, 4/4/12 vs. Texas, which also served as his second-ever three-point game...Enjoyed a pair of career-best four-game point streaks, picking up five points (2-3—5) from 2/15/12-2/24/12 and six points (4-2—6) from 3/31/12-4/6/12... Named an alternate captain for Grand Rapids during the season. 2010-11: Served as a "black ace" with Detroit during round one of the 2011 Stanley Cup Playoffs...Appeared in 79 contests during his first full AHL campaign with Grand Rapids, missing just one game and posting 22 points (7-15—22), 30 penalty minutes and an even plus/ minus rating...Tallied his first regular-season goal as a Griffin, 10/16/10 at Manitoba...Notched an AHL careerhigh three-point night (1-2-3), 12/27/10 at Chicago, to close out a three-game scoring streak, 12/22/10-12/27/10. 2009-10: Logged 55 games with Frolunda of the Swedish Elite League, finishing eighth in team scoring with 18 points (6-12—18) and ranking seventh with 42 penalty minutes. 2008-09: Helped the Griffins reach the North Division Finals, registering three points (1-2-3) and four PIM through 10 playoff contests...Scored his first AHL goal during Game 1 of the North Division Semifinals, 4/17/09 at Hamilton...Earned an assist during his AHL debut and lone regular season contest with Grand Rapids, 4/11/09 at Peoria... Tallied four points (2-2—4) in four games for Boras at Sweden's second level before breaking into the SEL on a permanent basis with Frolunda, where he recorded 12 points (6-6—12) and 22 PIM in 49 games. 2007-08: Played majority of season with Boras at Sweden's second level, posting 23 points (6-17—23) and 26 PIM in 33 outings...Tallied 10 points (8-2—10) in just six games at Sweden's junior level with Frolunda, where he also notched nine points (6-3—9) in five playoff contests en route to winning a championship...Appeared in nine SEL contests with Frolunda, netting one goal...Also skated in four SEL playoff games with Frolunda, earning two points (1-1—2)...Won a silver medal with Sweden at the World Junior Championship in the Czech Republic, notching six assists during the tournament. 2006-07: Helped lead Frolunda's junior team to a championship, ranking second on the team with seven points (0-7-7) in eight playoff games... Set career highs in all point categories with 46 points (20-26—46) in 41 regular season contests...His 60 PIM also marked a career high...Made his SEL debut in one game with Frolunda...Won a bronze medal with Sweden at the World U18 Championship in Finland, earning one assist during the tournament. 2005-06: Helped lead Frolunda's junior squad to within one game of a title, posting seven points (2-5—7) in seven playoff games...Earned 20 points (9-11—20) and 10 PIM in 35 regular season games...Also appeared in one regular season contest and two playoff games with Frolunda's U18 team...Represented Sweden at the World U18 Championship.

Personal: Lives in Gothenburg, Sweden...Greatest hockey memory is winning the Swedish junior league championship two seasons in a row with Frolunda...Began playing hockey at the age of four as a defenseman... Hockey nickname is Andy...Hockey idol as a youth was Peter Forsberg...Greatest influence on his hockey career is his older brother...Interested in coaching hockey after his playing career...First job was working at a factory... Favorite charity is the Make-A-Wish Foundation...Most exciting places he's visited are Rome and Monaco...If he could trade occupations for one day, he would trade with Bruce Springsteen...Also speaks Swedish...Played soccer growing up....Favorite food is lasagna...Favorite music artist is Bruce Springsteen...Favorite movie is *Gladiator*... Favorite TV show is *How I Met Your Mother*....Favorite website is YouTube...Favorite vacation spot is Rome... Cheers for Arsenal, the English soccer club...Enjoys fishing, soccer and video games.

AHL CAREER HIGHS

Games Played: 79, 2010-11 Goals: 21, 2011-12 Assists: 30, 2011-12

Points: 51, 2011-12 PIM: 34, 2011-12

Goal Streak: 3, 12/22/10-12/27/10

Assist Streak: 3, twice (MR: 10/14/11-10/18/11)
Point Streak: 4, twice (MR: 3/31/12-4/6/12)

Goals, Game: 3, 4/4/12 GR vs. TEX

Assists, Game: 2, seven times (MR: 4/13/12 GR vs. CHI) Points, Game: 3, twice (MR: 4/4/12 GR vs. TEX)

PIM, Game: 4, 10/16/10 GR at MTB

FIRSTS

AHL Game: 4/11/09 GR at PEO NHL Game: 12/27/11 DET vs. STL

AHL Goal: 4/17/09 GR at HAM (playoffs, Marc Denis)

AHL Point: 4/11/09 GR at PEO (assist)

NHL Point: n/a

				Regu	lar Se	ason				Playe	offs	
Season	Team	League	GP	G	Α	PTS	PIM	GP	G	A	PTS	PIM
2005-06	Frolunda	Swe-U18	1	0	0	0	0	2	0	1	1	0
	Frolunda	Swe-Jr.	35	9	11	20	10	7	2	5	7	4
2006-07	Frolunda	Swe-U18	2	1	2	3	2	6	3	2	5	28
	Frolunda	Swe-Jr.	41	20	26	46	60	8	0	7	7	4
	Frolunda	Sweden	1	0	0	0	0					
2007-08	Boras HC	Swe-2	33	6	17	23	26					
	Frolunda	Swe-Jr.	6	8	2	10	30	5	6	3	9	4
	Frolunda	Sweden	9	1	0	1	2	4	1	1	2	0
2008-09	Boras HC	Swe-2	4	2	2	4	2					
	Frolunda	Sweden	49	6	6	12	22	11	0	0	0	4
	Grand Rapids	AHL	1	0	1	1	2	10	1	2	3	4
2009-10	Frolunda	Sweden	55	6	12	18	42	7	1	2	3	0
2010-11	Grand Rapids	AHL	79	7	15	22	30					
2011-12	Grand Rapids	AHL	73	21	30	51	34					
	Detroit	NHL	5	0	0	0	0					
	NHL TOTALS		5	0	0	0	0	0	0	0	0	0
	GRIFFINS/AHL 1	TOTALS	153	28	46	74	66	10	1	2	3	4
	PRO TOTALS		272	41	64	105	132	32	3	5	8	8



22 LOUIS-MARC AUBRY

Center

(LOO-ee-MAHRK AW-bree)

Height: 6'4" Weight: 208 Shoots: Left Born: 11/11/91 in Arthabaska, Quebec Drafted: Detroit's 3rd choice, 81st overall, in 2010 NHL Entry Draft



Second season as a Griffin...Second year pro...Signed to a three-year entry-level contract by Detroit, 11/9/10...Assigned by Detroit, 9/26/11...Recalled by Detroit, 4/16/12... Assigned by Detroit, 9/14/12.

2011-12: Served as a "black ace" with Detroit during the 2012 Stanley Cup Playoffs... Tallied 16 points (5-11—16) in 62 games in his first professional season...Made his professional debut, 10/8/11 at Rockford, and recorded scored his first professional goal against the same team on 11/9/11...Scored goals in back-to-back games, 11/9/11-11/11/11... Posted a three-point night (1-2—3) and was named first star, 12/2/11 vs. Toronto...Tied for the fifth-best shootout percentage in franchise history by capitalizing on two of three attempts (0.667), including a shootout-winning goal on 3/20/11 at San Antonio... Notched six points (1-5—6) in a six-game stretch, 1/17/12-2/12/12. **2010-11:** Limited to just

35 appearances for QMJHL Montreal due to injury...Produced 25 points (13-12—25) during the regular season... Scored at just under a point-per-game pace before injury (11-9—20 in 21 games)...Skated in all 10 playoff games for Montreal, finishing third on the team with five goals (5-1—6)...Represented the QMJHL in Canada-Russia Subway Super Series. 2009-10: Recorded 33 points (15-18—33) in 66 games with Montreal in draft season...Ranked among team leaders with 15 goals (T5th), 69 PlM (4th) and 124 hits (1st)...Scored a goal for Team Cherry in the 2010 CHL Top Prospects Game. 2008-09: Played in 65 games for Montreal as a 16-year-old rookie, chipping in 22 points (10-12—22).

Personal: Lives in Trois-Rivieries, Quebec...His father, Pierre, played in the NHL from 1980-85 for Quebec and Detroit and won a Calder Cup with the Adirondack Red Wings in 1986...Greatest hockey memory is being drafted by the Red Wings...Began playing hockey at the age of four...Hockey idol as a youth was Joe Sakic...Greatest influence on his hockey career is his father, because he played hockey and knows what it takes to succeed...Interested in medicine or finance after his playing career...Greatest personal obstacle he's overcome was dealing with injuries resulting from a growth spurt that saw him grow eight inches in four years...Favorite charitable cause is helping sick children...Most exciting place he's visited is Paris...If he could trade occupations for one day, he would be the president of a big company or a doctor...Also speaks French...Played golf and tennis growing up...Favorite food is steak...Favorite music artist is Drake...Favorite movie is *The Rocket*...Favorite web site is YouTube...Favorite vacation spots are The Bahamas or a cottage on a lake in Quebec...Enjoys watching tennis and playing video games.

AHL CAREER HIGHS

Games Played: 62, 2011-12 Goals: 5, 2011-12 Assists: 11, 2011-12

Points: 16, 2011-12 PIM: 39, 2011-12

Goal Streak: 2, 11/9/11-11/11/11

Assist Streak: 2, 1/27/12-2/4/12

Point Streak: 2, twice (MR: 1/27/12-2/4/12) Goals, Game: 1, five times (MR: 3/2/12 GR vs. RCH) Assists, Game: 2, twice (MR: 2/12/12 GR vs. SA)

Points, Game: 3, 12/2/11 GR vs. TOR PIM, Game: 7, 3/20/12 GR at SA

FIRSTS

AHL Game: 10/8/11 GR at RFD AHL Goal: 11/9/11 GR vs. RFD (Alexander Salak)


AHL Point: 11/9/11 GR vs. RFD (goal)

				Regul	ar Se	Playoffs						
Season	Team	League	GP	G	Α	PTS	PIM	GP	G	A	PTS	PIM
2006-07	Trois-Rivieres	QAAA	41	7	10	17						
2007-08	Trois-Rivieres	QAAA	20	9	20	29	30	7	1	1	2	20
2008-09	Montreal	QMJHL	65	10	12	22	53	10	2	2	4	8
2009-10	Montreal	QMJHL	66	15	18	33	69	7	1	1	2	6
2010-11	Montreal	QMJHL	35	13	12	25	26	10	5	1	6	2
2011-12	Grand Rapids	AHL	62	5	11	16	39					
	GRIFFINS/AHL/P	RO TOTALS	62	5	11	16	39	0	0	0	0	0

14 CHAD BILLINS

Defenseman

Height: 5'10" Weight: 182 Shoots: Left Born: 5/26/89 in Marysville, Mich.



First season as a Griffin...First year pro...Signed to an amateur tryout, 4/12/12...Released from tryout, 4/13/12...Signed to a one-year contract, 7/11/12.

2011-12: Served as a co-captain for Ferris State's run to the 2012 NCAA Frozen Four, where it was defeated in the championship game by Boston College...Won the CCHA Scholar-Athlete of the Year award and was named to the All-CCHA First Team..Finalist for the Lowe's Senior CLASS award and earned a spot on the Senior CLASS All-America Team for academic success and honoring his four-year commitment to the university... Nominated for CCHA's RBC Player of the Year and Best Offensive Defenseman awards... Named to the NCAA Midwest Region All-Tournament Team prior to the Frozen Four... Finished fourth on the Bulldogs and led all defensemen with 29 points (7-22—29) in 43 games...Tied for second on the team with five power play goals and ranked first with

15 power play points (5-10—15)...Enjoyed a career-high 12-game point streak, tallying 16 points (6-10—16) from 1/20/12-2/24/12...Ranked second among CCHA defensemen with 25 points (7-18—25) in 31 conference games... Signed a late-season tryout with Grand Rapids but did not appear in game action. 2010-11: Logged 39 games for Ferris State as a junior, finishing second among defensemen and tying for fifth on the team overall with 16 points (5-11—16)...Selected as CCHA Defenseman of the Week on two occasions, 10/11/10 and 11/29/10...Named the Bulldogs' CCHA Scholar-Athlete of the Year...Tied for the team lead with three game-winning goals and for third with three power play goals. 2009-10: Matched his freshman season totals with 11 points (3-8—11) in 40 games as a sophomore...Helped Ferris State to a third-place conference finish after placing ninth in the 12-team CCHA the year before...Ranked third on the team with 54 blocked shots...Scored two shootout-clinching goals, including an 11th round winner, 11/14/09 at Miami. 2008-09: Led all Ferris State freshman with 11 points (2-9—11) in 27 games and tied for third among defenseman...Notched a season-high three points (0-3-3), 1/10/09 at Western Michigan...Nine of his 11 points came on the power play, placing him third on the Bulldogs in power play points (1-8—9). 2007-08: Spent the season with the USHL's Waterloo Black Hawks and finished fourth among league blueliners with 36 points (10-26—36) in 60 games...Ranked among USHL defensive leaders with 10 goals (T5th), 26 assists (T4th), eight power play goals (3rd), 17 power play assists (T2nd) and 124 shots (T7th)...Tied for fifth on Waterloo with a plus-four rating...Produced nine multi-point games...Led his team with five goals in 11 postseason games. 2006-07: Skated in 61 contests for the NAHL's IceDiggers in Alpena, Mich., registering 25 points (7-18—25)...Ranked fifth on the team with 98 penalty minutes...Placed second among the team's defenseman with 16 power play points (4-12—16).

Personal: Lives in Marysville, Mich....Has a cat named Little Guy...Earned a degree in marketing from Ferris State University...Has two younger brothers, Tyler and Dylan...Greatest hockey memory is winning the regular season championship with Ferris State and advancing to the Frozen Four in 2012...Began playing hockey at the age of six as a left wing...Hockey nicknames are Bills and Billy...Hockey idol as a youth was Nicklas Lidstrom...Chose his jersey number because his previous number (4) was taken, and he wanted to keep a four in his number...Greatest influence on his hockey career is his family because of their support and passion for hockey that they passed to him...Plans to go into sports marketing after his playing career...First job was in the pro shop at Glacier Pointe Ice Complex in Port Huron, Mich....Greatest obstacle he's overcome was not getting drafted...Proudest achievements were getting a college degree and turning professional...Favorite charitable cause is any that helps young children...Most exciting thing he's done is travel to the Grand Canyon, Mount Rushmore and Yellowstone National Park with friends and family when he was younger...If he could trade occupations for one day, he would be a professional baseball player...Played baseball and golf growing up...Once met George Wendt, who played Norm on Cheers...Favorite foods are steak and potatoes...Favorite music artist is Tiesto...Favorite movie is Law Abiding Citizen... Favorite TV show is Dexter...Favorite book is The Last Lecture by Randy Pausch...Favorite vacation spot is Fletcher's Pond in northern Michigan...Roots for the Detroit Tigers...Enjoys fishing, ping-pong and golf.


				Playoffs								
Season	Team	League	GP	G	Α	PTS	PIM	GP	G	A	PTS	PIM
2005-06	Alpena	NAHL	1	0	0	0	0					
2006-07	Alpena	NAHL	61	7	18	25	98					
2007-08	Waterloo	USHL	60	10	26	36	81	11	5	4	9	(
2008-09	Ferris State	CCHA	27	2	9	11	38					
2009-10	Ferris State	CCHA	40	3	8	11	26					
2010-11	Ferris State	CCHA	39	5	11	16	20					-
2011-12	Ferris State	CCHA	43	7	22	29	24					_

15 MITCH CALLAHAN

Right Wing

Height: 6'0" Weight: 200 Shoots: Right Born: 8/17/91 in Whittier, Calif.

Drafted: Detroit's 6th choice, 180th overall, in 2009 NHL Entry Draft



Second season as a Griffin...Second year pro...Signed to a three-year entry-level contract by Detroit, 5/4/10...Assigned to Kelowna (WHL) by Detroit, 9/21/10...Assigned by Detroit, 9/26/11...Assigned by Detroit, 9/14/12.

2011-12: Posted nine points (6-3—9) and 103 penalty minutes during his first professional season, which was limited to 48 games due to two separate injuries...Finished second among AHL rookies with 14 fighting majors...Scored his first professional goal, 11/23/11 vs. Hamilton...Recorded the game-winning goal and was named first star, 12/16/11 at Lake Erie...Earned points in consecutive games for the first time as a pro, 12/14/11-12/30/11. **2010-11:** Helped WHL Kelowna to a B.C. Division title by placing among team leaders with 23 goals (2nd), 31 assists (T3rd), 54 points (4th) and 87 penalty minutes (3rd)...Named

WHL Player of the Week after notching 12 points (5-7—12) in four games, 11/2/10-11/6/10...Won a bronze medal with the United States at the World Junior Championship in Buffalo...Scored the game-winning goal against Switzerland to give the team a bye into the medal round...Finished second in Rockets playoff scoring with nine points (5-4—9) in 10 games, including four goals and three assists in a first-round sweep of Prince George. 2009-10: Improved offensive totals from rookie season by scoring 47 points (20-27—47) in 72 games with Kelowna, finishing fourth on the team in scoring...Led the team with 147 PIM and 19 fighting majors, ranking ninth and fourth in the WHL in those categories, respectively...Only Rocket to appear in every regular season game...Notched six points (2-4—6) in 12 playoff games. 2008-09: Made the eventual WHL champion Rockets as an undrafted tryout... Contributed 27 points (14-13—27) in 70 regular season games and four points (1-3—4) in 22 playoff games...Played in 2009 Memorial Cup, Iosing to the OHL's Windsor Spitfires in the championship game.

Personal: Lives in Whittier, Calif....Has an older sister....Greatest hockey memory is winning the bronze medal with the United States at the 2011 World Junior Championship...Began playing hockey at the age of seven... Hockey nickname is Cally...Hockey idols as a youth were Darcy Tucker and Mario Lemieux...Chose his jersey number because his previous number (24, Travis Richards) is retired in Grand Rapids...Greatest influence on his hockey career is his father...First job was working for his father's plumbing business...Greatest obstacle he's overcome was making the WHL's Kelowna Rockets as an undrafted tryout...Proudest achievement is graduating high school... Favorite charity is House 9 Hockey, a foundation started by former Griffin Aaron Downey...Most exciting place he's visited is Hawaii...Most interesting fact about him is that his real name is John...If he could trade occupations for one day, he would trade with professional street skateboarder Nyjah Huston...Once met Rod Stewart...Favorite foods are Mexican and Japanese...Favorite music genre is hip hop...Favorite movie is *Lord of Dogtown.*...Favorite TV show is *Jersey Shore.*...Favorite website is YouTube...Favorite book is *Of Mice and Men* by John Steinbeck... Favorite vacation spot is Newport Beach, Calif....Roots for the San Diego Chargers...Enjoys bowling, golfing and dancing.

AHL CAREER HIGHS

Games Played: 48, 2011-12

Goals: 6, 2011-12 Assists: 3, 2011-12 Points: 9, 2011-12

PIM: 103, 2011-12 Goal Streak: n/a Assist Streak: n/a Point Streak: 2, 12/14/11-12/16/11

Goals, Game: 1, six times (MR: 3/17/12 GR vs. HAM) Assists, Game: 1, three times (MR: 1/27/12 GR at PEO) Points, Game: 1, nine times (MR: 3/7/12 GR vs. HAM)

PIM, Game: 15, 10/18/11 GR at HAM

FIRSTS

AHL Game: 10/8/11 GR at RFD AHL Goal: 11/23/11 GR vs. HAM (Robert Mayer)
AHL Point: 11/23/11 GR vs. HAM (qoal)

			Regular Season							Playoffs					
Season	Team	League	GP	Ğ	Α	PTS	PIM	GP	G	A	PTS	PIM			
2007-08	Los Angeles	Minor-CA	52	32	37	69	62								
2008-09	Kelowna	WHL	70	14	13	27	188	22	1	3	4	43			
2009-10	Kelowna	WHL	72	20	27	47	165	12	2	4	6	10			
2010-11	Kelowna	WHL	62	23	31	54	87	10	5	4	9	17			
2011-12	Grand Rapids	AHL	48	6	3	9	103								
	GRIFFINS/AHL/F	PRO TOTALS	48	6	3	9	103	0	0	0	0	0			

8 WILLIE COETZEE

Right Wing (KOHT-zee)

Height: 5'10" Weight: 185 Shoots: Right Born: 11/7/90 in Johannesburg, South Africa



Fourth season as a Griffin...Third year pro...Signed to a three-year entry-level contract by Detroit, 9/18/09...Assigned to Red Deer (WHL) by Detroit, 9/18/09...Reassigned from Red Deer by Detroit, 3/30/10...Reassigned to Red Deer by Detroit, 4/12/10...Assigned by Detroit, 9/29/10...Recalled by Detroit, 10/1/10...Assigned by Detroit, 10/3/10...Reassigned to Toledo (ECHL) by Detroit, 12/1/10...Reassigned from Toledo by Detroit, 12/6/10... Reassigned to Toledo by Detroit, 1/28/11...Reassigned from Toledo by Detroit, 4/5/11... Assigned by Detroit, 9/26/11...Assigned by Detroit, 9/14/12...Reassigned to Toledo by Detroit, 10/9/12.

2011-12: Notched 22 points (11-11—22) in 61 games with Grand Rapids as a second-year pro...Recorded his first AHL goal, 10/8/11 at Rockford...Tallied goals in each of the team's first two games, 10/8/11-10/14/11...Enjoyed a career-best three-game point streak

(2-1—3) from 10/29/11-11/2/11 and matched that streak with four points (2-2—4) in three games from 1/13/12-1/17/12...Registered his first AHL two-goal game, 12/14/11 vs. Rockford...Scored in back-to-back games on four occasions. 2010-11: Split first professional season between Grand Rapids and Toledo...Recorded his first AHL point with an assist, 10/23/10 vs. Rochester...Finished the season with five points (0-5—5) in 25 games with the Griffins... Tallied his first multi-point game (0-2—2), 11/27/10 at Chicago...Debuted with ECHL Toledo on 12/3/10 and notched six points (3-3—6) in his first six games...Earned 20 points (9-11—20) in 36 total contests with the Walleye. 2009-10: Made AHL debut, 4/3/10 at Abbotsford, and appeared in two games with Grand Rapids...Tied for 18th in the Western Hockey League with 81 points (29-52—81) in 72 games for Red Deer...His 52 assists tied for 14th in the league...Paced the Rebels in assists, points and plus-minus (plus-10), while standing second in goals and third in power play tallies (10)...Netted one goal in four playoff games with Red Deer...Was a teammate of current Griffin Landon Ferraro. 2008-09: Skated in 72 contests for Red Deer, ranking among the Rebels' leaders with 18 goals (3rd), 24 assists (T3rd), 42 points (2nd) and 10 power play goals (2nd). 2007-08: Played 56 games between Cowichan Valley (33) of the British Columbia Hockey League and Red Deer (23)...Tallied 16 points (5-11—16) for Cowichan Valley, tying for ninth in assists and 12th in points...Netted two goals during his time with Red Deer.

Personal: Lives in Maple Ridge, British Columbia...Has a Shetland Sheepdog named Annie...Has one older sister, Val...Best friend in hockey is Griffins equipment manager Brad Thompson...Greatest hockey memory is playing in a preseason game with the Red Wings against the Toronto Maple Leafs...Began playing hockey at the age of four... Hockey nicknames are Bill and Cotez...Hockey idol as a youth was Pavel Bure...Chose his jersey number because he admires Teemu Selanne and Justin Abdelkader...Greatest influence on his hockey career is his family because they push him through the good and bad...Plans on staying involved in hockey after his playing career...First job was doing construction...Greatest obstacle he's overcome was not getting drafted...Proudest achievements are signing with the Red Wings and playing for the Griffins...Favorite charities are Love for Lokomotiv and anything related to cancer...Most unique thing he's done is travel to South Africa to visit family...Most interesting fact about him is that he's the only professional South African-born hockey player ever...If he could trade occupations for one day, he would trade with a professional golfer, Derek Jeter or Brad Pitt...Also speaks Afrikaans...Played soccer, golf and baseball growing up...Once met Brad Pitt...Favorite food is chicken and rice...Favorite music artists are Mumford & Sons and Anberlin...Favorite movie is Saving Private Ryan...Favorite TV show is The Walking Dead...Favorite web site is YouTube...Favorite book is The Hunger Games by Suzanne Collins...Favorite vacation spot is Mexico...Roots for the Detroit Tigers and New York Giants...Enjoys watching golf, football and soccer.

AHL CAREER HIGHS

Games Played: 61, 2011-12

Assist Streak: n/a Point Streak: 3, twice (MR: 1/13/12-1/17/12) Goals: 11, 2011-12 Assists: 11, 2011-12 Goals, Game: 2, 12/14/11 GR vs. RFD Points: 22, 2011-12 Assists, Game: 2, 11/27/10 GR at CHI

PIM: 25, 2011-12 Points, Game: 2, three times (MR: 1/13/12 GR vs. TEX)

Goal Streak: 2, four times (MR: 4/13/12-4/14/12) PIM, Game: 5, 11/2/11 GR vs. LE

FIRSTS

AHL Game: 4/3/10 GR at ABB AHL Goal: 10/8/11 GR at RFD (Alec Richards) AHL Point: 10/23/10 GR at RCH (assist)

				Regu		Playoffs						
Season	Team	League	GP	Ğ	Α	PTS	PIM	GP	G	À	PTS	PIM
2006-07	Vancouver NE	BCMML	40	22	25	47	56					
2007-08	Cowichan Valley	BCHL	33	5	11	16	19					
	Red Deer	WHL	23	2	0	2	14					
2008-09	Red Deer	WHL	72	18	24	42	42					
2009-10	Red Deer	WHL	72	29	52	81	32	4	1	0	1	0
	Grand Rapids	AHL	2	0	0	0	0					
2010-11	Grand Rapids	AHL	25	0	5	5	8					
	Toledo	ECHL	36	9	11	20	4					
2011-12	Grand Rapids	AHL	61	11	11	22	25					
	GRIFFINS/AHL TO	TALS	88	11	16	27	33	0	0	0	0	0
	PRO TOTALS		124	20	27	47	37	0	0	0	0	0




Photo by Mark Newman

44 BRENNAN EVANS

Defenseman

Height: 6'4" Weight: 230 Shoots: Left Born: 1/6/82 in North Battlefield, Saskatchewan



Alternate captain...First season as a Griffin...10th year pro...Traded to Kootenay (WHL) by Seattle with Bret DeCecco for Dion Lassu and Bradley Tutschek, 10/31/00...Signed as a free agent by Calgary, 9/30/03...Assigned to Lowell by Calgary, 9/22/03...Recalled from Lowell by Calgary, 4/27/04...Assigned to Lowell by Calgary, 9/15/04...Signed to a one-year contract by Ottawa, 9/30/05...Sasigned to Binghamton by Ottawa, 9/30/05...Signed to a one-year contract by San Jose, 10/4/06...Assigned to Worcester by San Jose, 10/4/06...Re-signed to a one-year contract by San Jose, 7/18/07...Assigned to Worcester by San Jose, 9/25/07...Signed to a two-year contract by Anaheim, 7/11/08...Assigned to lowa by Anaheim, 10/2/08...Loaned to Toronto (AHL) by Anaheim, 10/3/09...Signed to a two-year contract by St. Louis, 7/9/10...Assigned to Peoria by St. Louis, 9/24/11...Signed to a one-year contract, 7/24/12.

2011-12: Skated in all 76 games in his second season with Peoria, recording seven points (2-5—7) and 125 penalty minutes, the second-highest total on the Rivermen...Reached 1,300 penalty minutes in the AHL, 1/12/12 vs. Lake Erie, and skated in his 600th professional game two nights later, 1/14/12 vs. Houston...Notched his 100th AHL point, 3/14/12 at Chicago. 2010-11: Served as an alternate captain for the Peoria Rivermen and skated in 66 games... Registered 14 points (3-11—14) and ranked fifth on the team with 113 penalty minutes...Opened the season with assists in back-to-back games, 10/8/10-10/10/10...Played in his 500th AHL game, 10/17/10 at Texas...Recorded his first-ever hat trick, 2/23/11 vs. Texas, accounting for all of the goals he scored on the season, matching his career season-high and equaling his combined goals over his previous 288 games. 2009-10: Skated in a team-high 79 games with the Toronto Marlies after being loaned by Anaheim...Chipped in eight points (1-7—8) and 199 penalty minutes...Placed second on the team and 12th in the league in penalty minutes...Logged his 1,000th professional penalty minute, 12/14/09 vs. Milwaukee, after a fighting major against current Griffin Triston Grant...Matched a career high when he recorded assists in three straight games, 4/3/10-4/10/10. 2008-09: Tied a career high with 14 assists and came one point shy of equaling his career best in points with 15 (1-14-15) in 75 games for the Iowa Chops...Ranked third among his team's defensemen in scoring...Led the Chops and placed 16th in the AHL with 189 penalty minutes...Registered a career-high 24 penalty minutes, 10/28/08 at Houston...Set a new career high with a three-game assist streak (0-3—3), 1/20/09-1/24/09. 2007-08: Set a career high by playing in all 80 games for Worcester...Led the team and placed 15th in the AHL with 211 penalty minutes...Recorded 14 points (1-13—14) for the Sharks. 2006-07: Led the Worcester Sharks with 170 penalty minutes in 75 games... Enjoyed the best offensive season of his professional career with career highs in assists (14) and points (16)...Owned a team-best plus-23 rating which tied for ninth in the AHL...Tied a career high with two assists, 2/2/07 vs. Bridgeport...Set a franchise record after recording a plus-5 rating, 4/11/07 vs. Lowell...Notched an assist and 21 penalty minutes in five playoff games. 2005-06: Tallied nine points (3-6—9) in 70 games for the Binghamton Senators...Scored his first goal since his AHL rookie season, 11/30/05 at Norfolk...Ranked fifth on the club with 198 penalty minutes and 28th overall in the league...Had a season-high 19 penalty minutes on 1/14/06 vs. Bridgeport...Contributed three multi-point games. 2004-05: Logged 51 games for Lowell, tallying seven points (0-7—7) and 79 penalty minutes... Skated in five playoff games for the Lock Monsters. 2003-04: Spent his first professional season with the Lowell Lock Monsters, recording 10 points (1-9-10) and 65 penalty minutes in 64 games...Made his professional debut on 10/10/03 vs. Portland...Notched his first pro point/goal and assist, 10/25/03 at Providence...Made his NHL debut during the first round of Calgary's run to the 2004 Stanley Cup Finals after being called up by the Flames on an emergency basis, 4/27/04 vs. Detroit...Appeared in two games during the playoffs – both against the Red Wings – but did not register on the scoresheet. 2002-03: Enjoyed a career year in his final season of junior hockey, recording a career-high 23 points (6-17—23) in 67 games with Kootenay...Ranked second among Ice defensemen in points and place ninth on the team overall...Led the club with 182 penalty minutes. 2001-02: Played in all 72 regular season games for Kootenay and notched five points (2-3—5)...Ranked fourth on the team with 121 penalty minutes...Had more points in 22 postseason games (0-6—6) than the regular season...Won the 2002 Memorial Cup after capturing the Ed Chynoweth Cup as the WHL's champion. 2000-01: Scored one goal in 11 games with the WHL's Seattle Thunderbirds before a midseason trade to Kootenay...Notched nine points (2-7—9) in 55 games with the Ice and helped the team to the second-best record in the WHL...Tied for sixth on the team with 105 penalty minutes... Skated in all 11 postseason contests. 1999-00: Registered three points (1-2—3) in 52 games in his first full WHL season with Seattle. 1998-99: Spent the season with the AJHL's Camrose Kodiaks in Canada's Junior A circuit and recorded seven points (1-6-7) and 98 penalty minutes in 47 games...Appeared in one postseason contest as a 16-year-old with the Thunderbirds.

Personal: Lives in Edmonton, Alberta...Has an Alaskan Malamute named Ammo...Has two siblings, Britt and Josh...Best friend in hockey is Justin Taylor...Greatest hockey memories are winning the 2002 Memorial Cup with Kootenay and playing in the NHL playoffs with Calgary...Began playing hockey at the age of five...Hockey nickname is Evs...Hockey idol as a youth was Scott Stevens...Greatest influence on his hockey career is his father... Plans to sell insurance after his playing career...First job was on a paper route...Greatest obstacle he's overcome is his foot speed...Most exciting place he's ever visited is Edinburgh, Scotland...Most interesting fact about him is that he's often confused with Christian Bale...If he could trade occupations for one day, he would be a Navy Seal... Played baseball growing up...Once met Kirk Hammett, the lead guitarist of Metallica...Favorite food is steak... Favorite music artists are pink Floyd, Pearl Jam, Neil Young and Mumford & Sons...Favorite movies are *Inception* and *Act of Valor*...Favorite TV shows are *Sons of Anarchy* and *The Walking Dead*...Favorite website is TheChive. com...Favorite author is Lee Child...Favorite vacation spot is Gull Lake, Alberta...Roots for the New England Patriots...Enjoys wakeboarding and watching World Cup and Euro Cup soccer.

AHL CAREER HIGHS

Games Played: 80, 2007-08 Goals: 3, twice (MR: 2010-11) Assists: 14. twice (MR: 2008-09)

Assists: 14, twice (MR: 2008-09) Points: 16, 2006-07 PIM: 211, 2007-08

Goal Streak: n/a

Assist Streak: 3, twice (MR: 4/3/10-4/10/10) Point Streak: 3, twice (MR: 4/3/10-4/10/10) Goals, Game: 3, 2/23/11 PEO vs. TEX

Assists, Game: 2, five times (MR: 11/29/08 IOW at MTB)

Points, Game: 3, 2/23/11 PEO vs. TEX PIM, Game: 24, 10/28/08 IOW at HOU

FIRSTS

AHL Game: 10/10/03 LOW vs. POR NHL Game: 4/27/04 CGY vs. DET (playoffs)

AHL Point: 10/25/03 LOW at PRO (goal)

NHL Point: n/a
AHL Goal: 10/25/03 LOW at PRO (Hannu Toivonen)


NHL Goal: n/a

				Regu	lar Se	ason				Playe	offs	
Season	Team	League	GP	G	Α	PTS	PIM	GP	G	A	PTS	PIM
1998-99	Camrose	AJHĹ	47	1	6	7	98	5	0	2	2	0
	Seattle	WHL						1	0	0	0	0
1999-00	Seattle	WHL	52	1	2	3	40	1	0	0	0	0
2000-01	Seattle	WHL	11	1	0	1	25					
	Kootenay	WHL	55	2	7	9	105	11	0	0	0	25
2001-02	Kootenay	WHL	72	2	3	5	121	22	0	6	6	38
2002-03	Kootenay	WHL	67	6	17	23	182	11	1	1	2	24
2003-04	Lowell	AHL	64	1	9	10	65					
	Calgary	NHL						2	0	0	0	0
2004-05	Lowell	AHL	51	0	7	7	79	5	0	0	0	2
2005-06	Binghamton	AHL	70	3	6	9	198					
2006-07	Worcester	AHL	75	2	14	16	170	5	0	1	1	21
2007-08	Worcester	AHL	80	1	13	14	211					
2008-09	lowa	AHL	75	1	14	15	189					
2009-10	Toronto	AHL	79	1	7	8	199					
2010-11	Peoria	AHL	66	3	11	14	113	4	0	0	0	6
2011-12	Peoria	AHL	76	2	5	7	125					
	NHL TOTALS		0	0	0	0	0	2	0	0	0	0
	AHL TOTALS		636	14	86		1349	14	0	1	1	29
	PRO TOTALS		636	14	86	100	1349	16	0	1	1	29

29 LANDON FERRARO

Center (fuh-RAHR-oh)

Height: 6'0" Weight: 179 Shoots: Right Born: 8/8/91 in Trail, British Columbia Drafted: Detroit's 1st choice, 32nd overall, in 2009 NHL Entry Draft



Third season as a Griffin...Second year pro...Signed to an amateur tryout, 3/30/10... Traded to Everett (WHL) by Red Deer for Byron Froese, 7/26/10...Signed to a three-year entry-level contract by Detroit, 11/2/10...Assigned by Detroit, 10/2/11...Assigned by Detroit, 9/14/12.

2011-12: Ranked second among Griffins rookies with 20 points (9-11—20) in 55 games... Tied for the team lead with four game-winning goals...Also placed among team leaders with 47 penalty minutes (7th), a 0.333 shootout percentage (6th) and a 0.103 shooting percentage (T7th)...Recorded his first pro assist/point in the team's season opener, 10/8/11 at Rockford...Scored his first professional goal, 11/11/11 at Hamilton...Notched an overtime-winning goal, 11/29/11 at Toronto, and a shootout-clinching tally, 12/14/11 vs. Rockford...Registered a pair of four-game point streaks, tallying four points (2-2—4) from 11/27/11-12/3/11 and four more (1-3—4) from 1/11/12-1/20/12...Scored goals in

back-to-back games on two occasions, 11/27/11-11/29/11 and 3/7/12-3/10/12. 2010-11: Joined WHL Everett after an offseason trade from Red Deer and served as captain...Finished sixth in team scoring despite missing 29 games with injuries...Registered 27 points (10-17-27) in 41 games with the Silvertips...Posted 10 points (4-6-10) in a career-high nine-game scoring streak to start the season...Racked up another nine points (4-5-9) in a six-game scoring streak in late January before losing the next six weeks to a sports hernia injury...Returned to tally three assists in four postseason contests. 2009-10: Ranked among Red Deer's leaders with 16 goals (4th), 30 assists (3rd) and 46 points (4th)...Was a teammate of current Griffin Willie Coetzee...Joined the Griffins after the season on an amateur tryout and made his professional debut, 4/9/10 vs. Lake Erie. 2008-09: Lit up the WHL for 37 goals, tying for ninth in the league...Added 18 assists to lead Red Deer in scoring with 55 points...Finished third on the club with 99 penalty minutes...Led the Rebels with 12 power play tallies...Appeared at the 2009 CHL Top Prospects Game and won the fastest skater event during the skills competition...Represented Canada at the World U18 Championship and recorded four points (2-2-4). 2007-08: Skated in 54 games in his first full junior season and finished fourth on Red Deer as a 16-year-old with 24 points (13-11-24). 2006-07: Played midget hockey for the Vancouver NW Giants and registered 34 points (21-13—34) in 25 games...Made his junior debut late in the season, going scoreless in four games with Red Deer. 2005-06: Selected second overall by Red Deer in the 2006 WHL Bantam Draft.

Personal: Lives in Vancouver, British Columbia...Has three siblings, Matt, Riley and Reese...His father, Ray, played 18 seasons in the NHL for six different teams, and his stepmother, Cammi Granato, is a Hockey Hall of Fame inductee...Best friend in hockey is Craig Cunningham...Greatest hockey memory is getting drafted by the Red Wings...Began playing hockey at the age of four...Hockey nickname is Lando...Hockey idol as a youth was Mats Sundin...Greatest influences on his hockey career are his father because he played in the NHL and his mother because of the hours she put in helping him...Plans to coach hockey after his playing career...First job was at a sporting goods store...Most unique thing he's done is visit where his grandfather grew up in England...If he could trade occupations for one day, he would be a singer...Played baseball and soccer growing up...Once met Evander Holyfield...Favorite food are chicken parmesan and meatballs...Favorite music artists are John Mayer and City and Colour...Favorite movie is *The Usual Suspects*...Favorite TV show is *How I Met Your Mother*...Favorite vacation spot is Christina Lake, British Columbia...Enjoys golfing, movies and cooking.

AHL CAREER HIGHS

Games Played: 56, 2011-12 Goals: 9, 2011-12

Assists: 11, 2011-12 Points: 20, 2011-12 PIM: 47, 2011-12

Goal Streak: 2, twice (MR: 3/7/12-3/10/12)

Assist Streak: 3, 1/13/12-1/20/12

Point Streak: 4, twice (MR: 1/11/12-1/20/12) Goals, Game: 1, nine times (MR: 3/31/12 GR vs. OKC) Assists, Game: 1, 11 times (MR: 4/1/12 GR at TOR)

Points, Game: 1, 20 times (MR: 4/1/12 GR at TOR) PIM, Game: 7, twice (MR: 3/10/12 GR at HOU)

FIRSTS

AHL Game: 4/9/10 GR vs. LE AHL Goal: 11/11/11 GR at HAM (Robert Mayer)
AHL Point: 10/8/11 GR at RFD (assist)

			Regular Season						Playoffs					
Season	Team	League	GP	Ğ	Α	PTS	PIM	GP	G	À	PTS	PIM		
2006-07	Vancouver NW	BCMML	25	21	13	34	77							
	Red Deer	WHL	4	0	0	0	0	1	0	0	0	0		
2007-08	Red Deer	WHL	54	13	11	24	65							
2008-09	Red Deer	WHL	68	37	18	55	99							
2009-10	Red Deer	WHL	53	16	30	46	55	3	0	0	0	2		
	Grand Rapids	AHL	2	0	0	0	0							
2010-11	Everett	WHL	41	10	17	27	51	4	0	3	3	13		
2011-12	Grand Rapids	AHL	56	9	11	20	47							
	GRIFFINS/AHL/P	RO TOTALS	ALS 58 9 11 20 47					0	0	0	0	0		



Photo by Mark Newman

20 GLEASON FOURNIER

Defenseman (FOHR-nyay)

Height: 6'0" Weight: 191 Shoots: Left Born: 9/8/91 in Rimouski, Quebec

Drafted: Detroit's 4th choice, 90th overall, in 2009 NHL Entry Draft



Second season as a Griffin...Second year pro...Signed to a three-year entry-level contract by Detroit, 11/29/10...Assigned by Detroit, 9/26/11...Reassigned to Toledo (ECHL) by Detroit, 10/5/11...Reassigned from Toledo by Detroit, 11/17/11...Reassigned to Toledo by Detroit, 11/12/11...Reassigned to Toledo by Detroit, 11/28/11...Reassigned from Toledo by Detroit, 3/1/12...Reassigned to Toledo by Detroit, 3/1/12...Reassigned from Toledo by Detroit, 3/1/12...Reassigned by Detroit, 9/14/12...Assigned by Detroit, 9/14/14/12...Assigned by Detroit, 9/14/12...A

2011-12: Began the season in ECHL Toledo and recorded 18 points (2-16—18) in 55 games for the Walleye...Tied for seventh on the Walleye in assists and ranked sixth with 101 shots...Notched his first pro point in his second game, 10/21/11 at Kalamazoo, and scored his first professional goal three games later, 11/3/11 at Greenville...Had points in eight of his first 12 games with the Walleye...Appeared in 13 games with the Griffins.

contributing four points (1-3—4)...Scored a goal in his AHL debut, 11/18/11 vs. San Antonio and recorded points in two of his first three games with the Griffins. **2010-11:** Ranked among QMJHL Rimouski's leaders in points (5th) and points by a defenseman (2nd) with 44 (12-32—44) in 57 games...Finished the season positioned 13th overall in QMJHL scoring among defensemen...Became the ninth defenseman in Oceanic history to hit 100 career points and the third to register 100 assists...Scored 11 of his 12 goals on the power play and tied for the team lead in that department...Registered two points (1-1—2) in Rimouski's four playoff games. **2009-10:** Nearly doubled his point total of the previous season, improving from 28 to 50 points (13-37—50)...His 37 assists ranked third on the team and his 50 points ranked fifth...Scored at a point-per-game clip in the playoffs with 12 points (2-10—12) in 12 games. **2008-09:** Participated in the 2009 Memorial Cup with the host Oceanic, playing four games...Contributed 28 points (3-25—28) in 66 games during the regular season...Limited to four games in the postseason due to injury. **2007-08:** Chipped in 11 points (3-8—11) in 56 games as a rookie with Rimouski...Skated in three postseason contests...Contributed a plus-three rating as the youngest player on the team.

Personal: Lives in Quebec City, Quebec...Has one sister...Best friend in hockey is Alex Belzile...Greatest hockey memory is the 2010 QMJHL playoffs with the Rimouski Oceanic...Began playing hockey at the age of three... Hockey nickname is Fourns...Hockey idol as a youth was Joe Sakic...Chose his jersey number because it was his age when he was a rookie last season...Greatest influence on his hockey career is Donald Dufresne, current assistant coach of the Hamilton Bulldogs, because he taught him to play defensively with Rimouski...Plans to own a hockey-related business after his playing career...Greatest obstacle he's overcome was shoulder surgery...Proudest achievement is being drafted by the Red Wings...Favorite charitable causes are ones related to children or cancer... Most exciting places he's visited are New York City, Cancun and San Antonio...Most interesting fact about him is that he was a good baseball player but chose to play hockey instead...If he could trade occupations for one day, he would be a professional golfer...Also speaks French...Played baseball, tennis and golf growing up...Favorite food is T-bone steak...Favorite music artist is Jason Aldean...Favorite movies are the Bourne movies...Favorite TV show is Sons of Anarchy...Favorite website is NHL.com...Favorite author is Stephen King...Favorite vacation spot is Mexico...Enjoys watching baseball.

AHL CAREER HIGHS

Games Played: 13, 2011-12 Goals: 1, 2011-12 Assists: 3, 2011-12

Assists: 3, 2011-12 Points: 4, 2011-12 PIM: 14, 2011-12

PIM: 14, 2011-12 Goal Streak: n/a Assist Streak: n/a Point Streak: n/a

Goals, Game: 1, 11/18/11 GR vs. SA

Assists, Game: 1, three times (MR: 3/20/12 GR at SA) Points, Game: 1, four times (MR: 3/20/12 GR at SA) PIM. Game: 4. twice (MR: 3/10/12 GR at HOU)

FIRSTS

AHL Game: 11/18/11 GR vs. SA AHL Goal: 11/18/11 GR vs. SA (Jacob Markstrom)

AHL Point: 11/18/11 GR vs. SA (goal)

			Regular Season							Playoffs					
Season	Team	League	GP	G	Α	PTS	PIM	GP	G	A	PTS	PIM			
2006-07	Ecole Notre Dame	QAAA	44	3	17	20	32	13	0	2	2	30			
2007-08	Rimouski	QMJHL	56	3	8	11	26	3	0	0	0	0			
2008-09	Rimouski	QMJHL	66	3	25	28	64	4	0	0	0	0			
2009-10	Rimouski	QMJHL	58	13	37	50	76	12	2	10	12	10			
2010-11	Rimouski	QMJHL	57	12	32	44	58	4	1	1	2	12			
2011-12	Toledo	ECHL	55	2	16	18	32								
	Grand Rapids	AHL	13	1_	3	4	14								
	GRIFFINS/AHL TO	TALS	ALS 13 1 3 4 14					0	0	0	0	0			
	PRO TOTALS		68	3	19	22	46	0	0	0	0	0			

33 LUKE GLENDENING

Right Wing

Height: 5'11" Weight: 200 Shoots: Right Born: 4/28/89 in Grand Rapids, Mich.



First season as a Griffin...First year pro...Signed to an amateur tryout by Providence, 4/4/12...Released by Providence, 4/15/12...Signed to a one-year contract, 6/19/12... Assigned to Toledo, 10/9/12.

2011-12: Became one of eight players to captain Michigan in multiple seasons...Named CCHA Best Defensive Forward, beating out current Griffin Riley Sheahan for the honors... Earned Michigan's Howard Colby Award for sportsmanship for the second straight year... Tied a career high with 21 points (10-11—21) in 41 contests with the Wolverines as a senior...Set new career bests in goals (10) and plus-minus (plus-18)...Notched his first collegiate hat trick, 10/13/11 vs. St. Lawrence...Bested his career-best point streak with five points (2-3—5) in his final five collegiate games, 3/9/12-3/23/12...Signed a tryout with Providence in April and made his AHL debut, 4/13/12 vs. Bridgeport...Appeared in

three games with the Bruins overall, registering two shots. **2010-11:** Co-captained Michigan to a CCHA regular season championship and an appearance in the NCAA Frozen Four championship game, where it lost in overtime to Minnesota-Duluth...Named a National Strength and Conditioning All-American and earned the team's Howard Colby Award for sportsmanship...Earned MVP honors at the Great Lakes Invitational at Joe Louis Arena after scoring three goals during the tournament, including two in the championship game vs. Colorado College, 12/30/10...Received Michigan's Athletic Academic Achievement award. **2009-10:** Bested his freshman season totals with a career-high 21 points (7-14—21) in 45 games as a sophomore...Ranked among team leaders in games played (T1st), goals (T6th), assists (7th) and points (T8th)...Named an alternate captain by the team one month into the season. **2008-09:** Joined the University of Michigan as a walk-on and eventually earned a scholarship...Tallied 10 points (6-4—10) in 35 games for the Wolverines...Three of his six goals were game-winners, tying for fourth on the team in that department...Received CCHA Rookie of the Week honors after picking up three goals in two games against Nebraska Omaha, 2/13/09-2/14/09...Won Michigan's Alton D. Simms Award as the team's most improved player. **2007-08:** Attended Hotchkiss School in Connecticut after graduating from East Grand Rapids High School in 2007...Registered 28 points (8-20—28) in 24 games.

Personal: Lives in East Grand Rapids, Mich....Earned a degree in political science from the University of Michigan... Has a Great Dane named Lucy...Has two siblings, Mackenzie and Joe, who is a running back at Hillsdale College... Best friends in hockey are Dave Wohlberg and Shawn Hunwick...Greatest hockey memory is playing in the Big Chill at the Big House, an outdoor game between the University of Michigan and Michigan State University at Michigan Stadium...Began playing hockey at the age of five...Hockey idol as a youth was Steve Yzerman...Greatest influence on his hockey career is his family...Plans to teach or coach after his playing career...First job was at a landscaping company...Most exciting thing he's done is go on a canoe trip with his college head coach, Red Berenson, in northwest Ontario...If he could trade occupations for one day, he would be a country singer...Played football and baseball growing up...Favorite food is burritos...Favorite music artists are Luke Bryan and Jason Aldean...Favorite movie is *Remember the Titans*...Favorite TV show is *Modern Family*...Favorite book is *The Kite Runner* by Khaled Hosseini...Roots for the Michigan Wolverines...Enjoys fishing and watching baseball and football.

AHL CAREER HIGHS

Games Played: 3, 2011-12 Goals: n/a Assists: n/a Points: n/a PIM: n/a Goal Streak: n/a Assist Streak: n/a Point Streak: n/a Goals, Game: n/a Assists, Game: n/a Points, Game: n/a PIM, Game: n/a

FIRSTS

AHL Game: 4/13/12 PRO vs. BRI AHL Goal: n/a
AHL Point: n/a

				Regul	ar Se	ason				Playo	offs	
Season	Team	League	GP	Ğ	Α	PTS	PIM	GP	G	À	PTS	PIM
2007-08	Hotchkiss	High-CT	24	8	20	28						
2008-09	Michigan	CCHA	35	6	4	10	33					
2009-10	Michigan	CCHA	45	7	14	21	39					
2010-11	Michigan	CCHA	44	8	10	18	26					
2011-12	Michigan	CCHA	41	10	11	21	24					
	Providence	AHL	3	0	0	0	0					
	AHL/PRO TOTA	ALS	3	0	0	0	0	0	0	0	0	0

23 TRISTON GRANT

Left Wing

Height: 6'2" Weight: 218 Shoots: Left Born: 2/2/84 in Neepawa, Manitoba Drafted: Philadelphia's 10th choice, 286th overall, in 2004 NHL Entry Draft



First season as a Griffin...Eighth year pro...Traded to Vancouver (WHL) by Lethbridge with Warren McCutcheon for David Selthun and Brandon Sadlowski, 1/8/02...Signed to a three-year entry-level contract by Philadelphia (NHL), 7/27/05...Assigned to Philadelphia (AHL) by Philadelphia (NHL), 9/26/06...Assigned to Philadelphia (AHL) by Philadelphia (NHL), 10/24/06...Assigned to Philadelphia (AHL) by Philadelphia (NHL), 11/22/06...Assigned to Philadelphia (AHL) by Philadelphia (NHL), 9/27/07...Traded to Nashville by Philadelphia with Philadelphia's 7th round choice (later traded to St. Louis - St. Louis selected Maxwell Tardy) in the 2009 NHL Entry Draft for Janne Niskala, 6/24/08...Re-signed to a one-year contract by Nashville, 8/5/08...Assigned to Milwaukee by Nashville, 10/4/08...Re-signed to a one-year contract by Nashville,

6/9/09...Assigned to Milwaukee by Nashville, 9/29/09...Recalled from Milwaukee by Nashville, 10/7/09...Assigned to Milwaukee by Nashville, 10/13/09...Signed to a one-year contract by Florida, 7/1/2010...Assigned to Rochester by Florida, 9/28/10...Signed to a professional tryout by Oklahoma City, 10/1/11...Released from tryout and signed to a one-year contract by Oklahoma City, 12/2/11...Signed to a one-year contract, 7/9/12.

2011-12: Helped Oklahoma City to a regular season Western Conference championship, joining the team in early October on a tryout before signing a one-year contract in December...Recorded 15 points (11-4—15) in 53 games for the Barons...Paced the team with 163 penalty minutes and finished seventh in goals...Tied for 17th in the AHL in penalty minutes and was one of two players (along with Norfolk's Radko Gudas) in the league to have more than 150 penalty minutes and a double-digit plus-minus rating...Scored two goals and was a teambest plus-four in his second game with the Barons, 10/15/11 vs. Texas...Set a career high with a four-game point streak, 11/25/11-12/3/11... Scored four goals over a six-game span, 12/10/11-12/27/11... Skated in seven playoff games with the Barons, recording 29 penalty minutes...Set a new career high with 27 penalty minutes, 5/18/12 vs. Toronto. 2010-11: Appeared in 56 games with Rochester, totaling 13 points (7-6—13) and 144 penalty minutes, which ranked second on the team...Tied for fifth on the Amerks with two game-winning goals...Set a new career best with an early-season three-game point streak, picking up three points (1-2-3), 10/10/10-10/16/10...Reached 1,000 AHL penalty minutes, 10/17/10 vs. Adirondack...Was briefly a teammate of current Griffin Nathan Paetsch. 2009-10: Bested his career highs with 74 games played, 12 goals, 13 assists, 25 points and 236 penalty minutes, which ranked ninth in the AHL...Ranked among Milwaukee's leaders in games played (T6th), goals (8th), plus-minus (plus-10, T9th) and penalty minutes (1st)...Had his first-ever multi-assist game, 2/28/10 at Peoria, and had another in one of his five postseason games, 4/23/10 vs. Chicago...Recalled by Nashville in early October and played his first NHL game in nearly three years, 10/8/09 vs. Colorado...Recorded nine penalty minutes and two shots in three games with the Predators. 2008-09: Logged 55 games for the West Division-champion Milwaukee Admirals, chipping in 11 points (3-8—11) and 153 penalty minutes...Placed second on the team in penalty minutes and third with a plus-11 rating...Was one of just four players in the AHL to post more than 150 penalty minutes and a double-digit plus-minus rating...Contributed two points (1-1—2) and 12 penalty minutes in 11 playoff games. 2007-08: Nearly doubled his previous career highs by recording 21 points (10-11—21) in his third season with the Phantoms...Led the team with 181 penalty minutes and ranked among team leaders with 10 goals (8th), 21 points (T10th), a plusnine rating (4th) and one shorthanded goal (T2nd)...Surpassed 500 AHL penalty minutes, 1/26/08 at Bridgeport... Registered two assists and 34 penalty minutes in 12 postseason games. 2006-07: Tallied 11 points (5-6—11) in 61 games with the Phantoms...Led the club and placed 12th in the AHL with 199 penalty minutes...Named first star and scored two goals for his first professional multi-point game, 12/17/06 vs. Toronto...Was called up early in the season by the parent Flyers and made his NHL debut, 10/26/06 vs. Atlanta...Recorded his first NHL point with an assist, 11/15/06 at Anaheim...Appeared in eight total NHL games, recording one point and 10 penalty minutes. 2005-06: Skated in 64 games for the Philadelphia Phantoms as a first-year pro, recording five points (2-3—5) and 190 penalty minutes, which ranked fifth on the team...Notched an assist in his first professional game, 10/8/05 vs. Binghamton...Scored his first professional goal, 11/4/05 vs. Hershey...Had a season-high 22 penalty minutes, 1/7/06 at Wilkes-Barre/Scranton. 2004-05: Set career highs in all offensive categories during his final season of junior with 32 points (20-12—32) in 70 games...Placed among team leaders with 20 goals (4th), 32 points (6th) and 193 penalty minutes (2nd)...Had four multi-point games over a five-game stretch, totaling eight points (5-3—8), 10/5/04-10/15-04. 2003-04: Ranked second in the WHL with 267 penalty minutes...Logged 69 games for Vancouver, recording 18 points (10-8—18)...Tied for seventh on the team in goals...Appeared in 11 postseason games with the Giants, recording two points (1-1—2) and 33 penalty minutes. 2002-03: Played in all 72 games with Vancouver and recorded 20 points (10-10—20) and 200 penalty minutes...Led the team in penalty minutes and tied for ninth in goals...Scored in back-to-back games to start the season, 9/19/03-9/20/03...Recorded a hat trick, 11/12/03 vs. Everett. 2001-02: Split the season between Lethbridge and the expansion Vancouver Giants, totaling 15 points (10-5—15) and 163 penalty minutes in 57 total games... Spent the first 36 games of the season with the Hurricanes,

contributing nine points (8-1—9)...Finished third on Lethbridge with 110 penalty minutes despite a midseason trade...Picked up six points (2-4—6) and 53 penalty minutes in 21 games with the Giants. **2000-01:** Debuted in the WHL with the Lethbridge Hurricanes as a 16-year-old...Scored two goals and ranked ninth on the team with 75 penalty minutes despite being limited to 23 games played...Skated in five postseason contests.

Personal: Lives in Neepawa, Manitoba...Has one sister, Alayna...Greatest hockey memory is his first NHL game... Began playing hockey at the age of six as a defenseman...Hockey nicknames are Granter, T-Bird and Fozzie Bear... Hockey idols as a youth were Scott Stevens, Brendan Shanahan and Tie Domi...Chose his jersey number because it has a three in it...Greatest influences on his hockey career are his parents and his uncle, who played hockey...Plans to coach or open a car wash after his playing career...First job was as a plumber...Favorite charities are any local charities...Most interesting fact about him is that he can fix anything...If he could trade occupations for one day, he would be an astronaut...Played baseball, soccer and golf growing up...Favorite music genres are '80s metal and classic rock...Favorite movie is *Predator*...Favorite TV show is *Breaking Bad*...Favorite website is Barstool Sports... Enjoys watching football and baseball.

AHL CAREER HIGHS

Games Played: 74, 2009-10 Assist Streak: 3, 11/27/11-12/3/11 Goals: 12, 2009-10 Point Streak: 4, 11/25/11-12/3/11

Assists: 13, 2009-10 Goals, Game: 2, four times (MR: 10/15/11 OKC vs. TEX)
Points: 25, 2009-10 Assists, Game: 2, twice (MR: 4/23/10 MIL vs. CHI, playoffs)
PIM: 236, 2009-10 Points, Game: 2, nine times (MR: 10/15/11 OKC vs. TEX)

FIRSTS

AHL Game: 10/8/05 PHI vs. BNG
AHL Point: 10/8/05 PHI vs. BNG (assist)

NHL Game: 10/26/06 PHI vs. ATL
NHL Point: 11/15/06 PHI at ANA (assist)

Goal Streak: 2, three times (MR: 12/20/11-12/27/11) PIM, Game: 27, 5/18/12 OKC vs. TOR, playoffs

AHL Goal: 11/4/05 PHI vs. HER (Frederic Cassivi) NHL Goal: n/a

				lar Se		Playoffs						
Season	Team	League	GP	G	Α	PTS	PIM	GP	G	A	PTS	PIM
2000-01	Lethbridge	WHL	23	2	0	2	75	5	0	0	0	11
2001-02	Lethbridge	WHL	36	8	1	9	110					
	Vancouver	WHL	21	2	4	6	53					
2002-03	Vancouver	WHL	72	10	10	20	200	4	0	0	0	10
2003-04	Vancouver	WHL	69	10	8	18	267	11	1	1	2	33
2004-05	Vancouver	WHL	70	20	12	32	193	6	1	0	1	8
2005-06	Philadelphia	AHL	64	2	3	5	190					
2006-07	Philadelphia	AHL	61	5	6	11	199					
	Philadelphia	NHL	8	0	1	1	10					
2007-08	Philadelphia	AHL	72	10	11	21	181	12	0	2	2	34
2008-09	Milwaukee	AHL	55	3	8	11	153	11	1	1	2	12
2009-10	Milwaukee	AHL	74	12	13	25	236	5	0	2	2	16
	Nashville	NHL	3	0	0	0	9					
2010-11	Rochester	AHL	56	7	6	13	144					
2011-12	Oklahoma City	AHL	53	11	4	15	163	7	0	0	0	29
	NHL TOTALS		11	0	1	1	19	0	0	0	0	0
	AHL TOTALS		435	50	51	101	1266	35	1	5	6	91
	PRO TOTALS		446	50	52	102	1285	35	1	5	6	91

10 JEFF HOGGAN

Left Wing (HOH-guhn)

Height: 6'1" Weight: 190 Shoots: Left Born: 2/1/78 in Hope, British Columbia



Captain...First season as a Griffin...11th year pro...Signed to a professional tryout by Houston, 4/4/02...Signed to a two-year entry-level contract by Minnesota, 8/20/02... Assigned to Houston by Minnesota, 9/19/02...Assigned to Houston by Minnesota, 9/19/03...Signed to a one-year contract by Worcester, 10/11/04...Signed to a one-year contract by Boston, 7/21/06...Assigned to Providence by Boston, 11/11/06...Recalled from Providence by Boston, 12/3/06... Assigned to Providence by Boston, 12/5/06...Recalled from Providence by Boston, 12/6/06...Assigned to Providence by Boston, 13/107...Recalled from Providence by Boston, 3/8/07...Assigned to Providence by Boston, 4/10/07...Resigned to a one-year contract by Boston, 7/23/07...Assigned to Providence by Boston, 10/2/07...Recalled from Providence by Boston, 3/29/08...Assigned to Providence by Boston, 3/31/08...Signed to a one-year contract by Phoenix, 7/15/08...Assigned to San Antonio by Phoenix, 9/29/08...Recalled

from San Antonio by Phoenix, 2/4/09...Assigned to San Antonio by Phoenix, 2/13/09...Re-signed to a one-year contract by Phoenix, 7/20/09...Assigned to San Antonio by Phoenix, 9/24/09...Recalled from San Antonio by Phoenix, 12/27/09...Assigned to San Antonio by Phoenix, 1/10/10...Recalled from San Antonio by Phoenix, 2/9/10...Assigned to San Antonio by Phoenix, 2/14/10...Signed to a one-year contract by EHC Wolfsburg (DEL), 7/29/10...Signed to a one-year contract by Hannover (DEL), 6/14/11...Signed to a professional tryout, 9/28/12...Signed to a one-year contract, 10/9/12.

2011-12: Tallied 28 points (14-14-28) in 43 contests for the DEL's Hannover Scorpions...Placed third on the Scorpions in scoring and goals. 2010-11: Recorded 21 points (11-10—21) in 38 games for Wolfsburg Grizzly Adams in Germany...Tied for ninth on the team in points and fifth in goals...Skated in two postseason contests for the club. 2009-10: Notched 33 points (13-20—33) in 70 games as captain of the Rampage...Recorded five multi-point games, including a two-goal game on 12/3/09 at Houston to match a career best...Led San Antonio with three shorthanded goals and finished third on the club with 197 shots...Appeared in four games for Phoenix, logging two penalty minutes. 2008-09: Led the San Antonio Rampage with 22 goals and tied for sixth overall in scoring with 35 points...Racked up nine points (7-2—9) over a career-high seven-game point streak, 12/19/08-1/7/09, which included a personal-best six-game goal streak, 12/27/08-1/7/09...Matched his career single-game high of two goals on three occasions, 11/28/08 at Quad City, 1/7/09 at Chicago and 2/20/09 at Quad City...Skated in four games with the Phoenix Coyotes, logging an assist and seven penalty minutes on 2/7/09 vs. Carolina...Played in his 100th NHL game on 2/4/09 at Detroit. 2007-08: Set professional career highs in goals (29), assists (31) and points (60) to help Providence finish first in the AHL with 117 points...Skated in one game for Boston...Led the AHL with a plus-39 rating...Finished third on the team in points and second in goals...Recorded six points (3-3—6) in his first five games of the season, including back-to-back two point games, 10/6/07-10/21/07...Recorded six multi-point games over an eight-game span, 1/18/08-2/6/08 as part of a stretch that saw him rack up 16 points (7-9—16) in 10 games, 1/13/08-2/8/08...Notched a career-high three points (1-2—3) on three occasions, 2/6/08 vs. Milwaukee, 2/21/08 at Hartford and 4/19/08 at Manchester (playoffs)...Recorded 17 multi-point games overall...Appeared in five postseason games and had at least a point in each, finishing with seven (3-4-7). 2006-07: Split the season between Boston and Providence, suiting up in 46 games in the NHL and 22 in the AHL...Notched two assists and 33 penalty minutes during his time with the parent Bruins and tallied 11 points (4-7—11) in the AHL...Also tallied seven points (4-3—7) in 13 playoff games with Providence and scored in three straight games during its playoff series against Manchester, 5/9/07-5/14/07. 2005-06: Signed with St. Louis in the offseason and spent the whole season in the NHL, recording eight points (2-6-8) in 52 games...Made his NHL debut, 10/5/05 at Detroit...Scored his first NHL goal, 10/8/05 vs. San Jose and notched his second NHL goal six games later, 10/25/05 at Phoenix...Logged a season-high 14:55 in the Blues' season finale, 4/18/06 at Chicago. 2004-05: Joined the Worcester IceCats and recorded 25 points (16-9—25) in 47 contests...Missed 30 games with an ankle injury...Finished fifth on the team in goals and ninth in points... Named Worcester's Man of the Year for his community efforts, 2003-04: Tripled his AHL rookie season totals with 36 points (21-15—36) in 77 games as a second-year pro...Ranked second on the team in goals, sixth in points, sixth in penalty minutes (88) and second in plus-minus (plus-6)...Recorded his first professional two-goal game, 3/21/04 at Norfolk...Tallied goals in five straight games, 3/17/04-3/26/04. 2002-03: Won the Calder Cup with Houston in his first full professional season...Appeared in 65 games with the Aeros, recording 11 points (6-5—11) and 45 penalty minutes...Recorded his first AHL goal/point, 11/3/02 at San Antonio, and recorded his first AHL assist in the same game...Scored in back-to-back games for the first time as a pro, 12/28/02-12/30/02, both games vs. Cincinnati... Chipped in one goal and two assists in 14 postseason contests. 2001-02: Made his professional debut with Houston, playing in four postseason games against Utah after his collegiate season...Left Nebraska-Omaha as the school's all-time leader in goals (61), power play goals (18), shorthanded goals (8), shots (560) and penalty minutes (294)... Paced the Mavericks as a senior with 24 goals, 45 points, eight power play goals, four shorthanded goals, 185 shots and 92 penalty minutes. 2000-01: Finished second on the Mavericks as a junior with 29 points and 17 assists to go along with 12 goals (T2nd)...Tied for the team lead in shots (151)...Also recorded five power play goals and a

plus-nine rating. **1999-00**: Notched 25 points (16-9—25) and 82 penalty minutes in 34 games as a sophomore...Led the Mavericks in penalty minutes and game-winning goals (5)...Ranked second on the club in goals, shots (125) and power play goals (5)...Helped his school reach the championship round of the CCHA Tournament, where it lost to Michigan State...Named to the CCHA All-Tournament Team. **1998-99**: Tallied 14 points (9-5—14) in 36 games as a freshman at the University of Nebraska-Omaha...Finished third on the team in goals and tied for fourth in penalty minutes (42). **1997-98**: Led the BCHL's Powell River Kings in scoring with 72 points (38-34—72) in 59 games.

Personal: Lives in Omaha, Nebraska...Married to Chevonne, a nurse...Has two sons, Hunter and Cam, and a bulldog named Howie...Studied real estate land use economics at the University of Nebraska-Omaha...Has two brothers, Aaron, a member of the Royal Canadian Mounted Police, and Mark, an immigration officer...Best friend in hockey is former Griffin Mark Cullen...Greatest hockey memory is winning the Calder Cup with Houston in 2003...Began playing hockey at the age of three...Hockey idol as a youth was Doug Gilmour...Greatest influence on his hockey career is Todd McLellan, the current head coach of the San Jose Sharks, who was his first pro coach in Houston...Plans to go into real estate after his playing career...First job was on a paper route...Greatest obstacles he's overcome are playing the CCHA playoffs on a torn ACL and being cut across his wrist by a skate blade... Proudest achievement is having two sons...Favorite charity is Parent Project Muscular Dystrophy...Most exciting thing he's done is tour Ireland and walk the Cliffs of Moher...Most interesting fact about him is that the film Rambo: First Blood was filmed in his hometown...If he could trade occupations for one day, he would be a storm chaser...Played baseball, basketball and golf growing up...Once met Erik Stolhanske, who played Robert "Rabbit" Roto in the movie Super Troopers...Favorite food is Steak...Favorite music artists are Mumford & Sons...Favorite movie is Braveheart...Favorite TV show is The Office...Favorite website is cbssports.com...Favorite book is Lone Survivor by Marcus Luttrell...Favorite vacation spot is Hawaii...Enjoys watching soccer, lifting weights and reading.

AHL CAREER HIGHS

Games Played: 77, 2003-04

Goals: 29, 2007-08 Assists: 31, 2007-08 Points: 60, 2007-08 PIM: 88, 2003-04

Goal Streak: 6, 12/27/08-1/7/09

Assist Streak: 4, twice (MR: 3/14/08-3/19/08)

Point Streak: 7, 12/19/08-1/7/09

Goals, Game: 2, nine times (MR: 12/3/09 SA at HOU) Assists, Game: 2, nine times (MR: 1/30/10 SA at LE)

Points, Game: 3, three times (MR: 4/19/08 PRO at MCH, playoffs) PIM, Game: 17, 11/6/03 HOU vs. MIL

FIRSTS

AHL Game: 4/18/02 HOU at UTA (playoffs)

AHL Point: 11/3/02 HOU at SA (goal)

NHL Game: 10/5/05 STL at DET

NHL Point: 10/8/05 STL vs. SJ (goal)

AHL Goal: 11/3/02 HOU at SA (Chris Mason) NHL Goal: 10/8/05 STL vs. SJ (Evgeni Nabokov)

				Regu	ılar Se	ason			Playoffs					
Season	Team	League	GP	Ğ	Α	PTS	PIM	GP	G	A	PTS	PIM		
1997-98	Powell	BCHL	59	38	34	72	85							
1998-99	Nebraska-Omaha	NCAA	35	9	5	14	42							
1999-00	Nebraska-Omaha	CCHA	34	16	9	25	82							
2000-01	Nebraska-Omaha	CCHA	42	12	17	29	78							
2001-02	Nebraska-Omaha	CCHA	41	24	21	45	92							
	Houston	AHL						4	0	0	0	2		
2002-03	Houston	AHL	65	6	5	11	45	14	1	2	3	23		
2003-04	Houston	AHL	77	21	15	36	88	2	0	1	1	4		
2004-05	Worcester	AHL	47	16	9	25	55							
2005-06	St. Louis	NHL	52	2	6	8	34							
2006-07	Boston	NHL	46	0	2	2	33							
	Providence	AHL	22	4	7	11	27	13	4	3	7	17		
2007-08	Providence	AHL	71	29	31	60	59	5	3	4	7	7		
	Boston	NHL	1	0	0	0	0							
2008-09	San Antonio	AHL	60	22	13	35	64							
	Phoenix	NHL	4	0	1	1	7							
2009-10	San Antonio	AHL	70	13	20	33	44							
	Phoenix	NHL	4	0	0	0	2							
2010-11	EHC Wolfsburg	DEL	38	11	10	21	63	2	0	0	0	2		
2011-12	Hannover	DEL	43	14	14	28	14							
	NHL TOTALS		107	2	9	11	76	0	0	0	0	0		
	AHL TOTALS		412	111	100	211	382	38	8	10	18	50		
	PRO TOTALS		600	138	133	271	535	40	8	10	18	52		

28 TOMAS JURCO

Right Wing (toh-MAHS YUHR-koh)

Height: 6'2" Weight: 195 Shoots: Left Born: 12/28/92 in Kosice, Slovakia Drafted: Detroit's 1st choice, 35th overall, in 2011 NHL Entry Draft

First season as a Griffin...First year pro...Signed to a three-year entry-level contract by Detroit, 8/7/12...Assigned by Detroit, 9/14/12.

2011-12: Amassed 68 points (30-38—68) in 48 games to help Saint John win the QMJHL's President's Cup in back-to-back years while reaching the league finals in three consecutive seasons...Capped off his junior career by helping the club to its third straight 100-point season and a winning percentage of 0.811 during his three seasons...Ranked among team leaders with 30 goals (T2nd), 38 assists (5th), 68 points (4th), a plus-46 rating (T4th), seven power play goals (3rd), two shorthanded goals (T2nd), five game-winning goals (3rd) 186 shots (3rd), two shootout goals (2nd) and a 1.000 shootout percentage (T1st)...Tied for fourth in the league in plus-minus and for ninth in game-winning goals...Ranked fourth on his team and in the OMJHL with 29 points (13-16—29) in 16

postseason games...Fell to Shawinigan in the Memorial Cup semifinal in his bid to help the Sea Dogs win two straight titles...Starred for Slovakia at the World Junior Championship in Calgary and Edmonton, Alberta, pacing his country with eight points (1-7-8) in five games and finishing 11th overall in tournament scoring. 2010-11: Logged 60 games for Saint John and helped the team to a dominant season, where it piled up a 58-7-0-3 regular season record, captured the President's Cup with a 16-3 postseason record and won the 2011 CHL Memorial Cup... Placed sixth on the team with 56 points (31-25-56)...Ranked sixth in the league with a plus-46 rating...Led the QMJHL in shootout goals for the second straight year, tying with teammate Jonathan Huberdeau with five...Tied for fourth in the league with seven game-winning goals...Tied for fourth on the team with 18 points (6-12—18) in 19 playoff games during the team's championship run...Shared the Memorial Cup lead with four goals among his five points (4-1—5) in four contests...Represented Slovakia at the World Junior Championship in Buffalo, N.Y., recording one goal in six games. 2009-10: Made the move to North America and finished fifth on the Sea Dogs with 51 points (26-25-51) in 64 games...Also ranked among team leaders with 26 goals (4th), 25 assists (9th), a plus-34 rating (7th), seven power play goals (T5th), a 0.186 shooting percentage (3rd), nine shootout goals (1st) and a 0.818 shootout percentage (2nd)...Led the league with nine shootout markers and tied for first with three shootout winners...Ranked fifth among QMJHL rookies in scoring...Registered 17 points (7-10—17) in 21 playoff games to help Saint John reach the QMJHL finals, where it fell to Moncton in six games. 2008-09: Piled up 13 points (8-5—13) in five games for HC Kosice at the under-18 level before graduating to the under-20 level...Led the under-20 team in assists and finished second in points with 49 (19-30—49) in 48 games...Paced his team with five goals in three playoff games...Debuted for his country at the World U18 Championships in Fargo, N.D., and tied for the team lead with five points (2-3—5) in six contests. 2007-08: Finished second on HC Kosice's under-18 club in scoring as a 15-year-old with 52 points (28-24—52) in 57 games.

Personal: Lives in Kosice, Slovakia...Has an older sister, Petra, who played hockey for Slovakia at the 2010 Olympics...Best friend in hockey is Tomas Varholik...Greatest hockey memory is winning the Memorial Cup with Saint John in 2011...Began playing hockey at the age of five...Hockey idols as a youth were Sidney Crosby, John Tavares and Marian Hossa...Plans to go into business after his playing career...If he could trade occupations for one day, he would be an actor...Also speaks Slovak and Czech...Played soccer growing up...Favorite foods are anything his mother makes...Favorite music artists are Coldplay...Favorite movies are *The Hangover*, *The Vow* and 21 Jump Street...Favorite TV show is *Prison Break*...Favorite website is Facebook...Enjoys movies, soccer and music.

				Regul	ar Se	ason						
Season	Team	League	GP	G	Α	PTS	PIM	GP	G	A	PTS	PIM
2007-08	HC Kosice U18	Svk-U18	57	28	24	52	30					
2008-09	HC Kosice U18	Svk-U18	5	8	5	13	2					
	HC Kosice Jr.	Slovak-Jr.	48	19	30	49	20	3	5	0	5	0
2009-10	Saint John	QMJHL	64	26	25	51	24	21	7	10	17	8
2010-11	Saint John	QMJHL	60	31	25	56	17	19	6	12	18	8
2011-12	Saint John	QMJHL	48	30	38	68	37	16	13	16	29	12

32 BRIAN LASHOFF

Defenseman (LASH-awf)

Height: 6'3"

Weight: 216

Shoots: Left

Born: 7/16/90 in Albany, N.Y.



Alternate captain...Fifth season as a Griffin...Third year pro...Signed to a three-year entry-level contract by Detroit, 9/30/08...Assigned to Barrie (OHL) by Detroit, 9/30/08...Traded to Kingston by Barrie with Mitch Lebar and Colt Kennedy for Josh Brittain and Peter Stevens, 12/4/08...Assigned to Kingston by Detroit, 9/14/09...Reassigned from Kingston by Detroit, 4/1/10...Reassigned to Kingston by Detroit, 4/12/10...Assigned by Detroit, 10/3/10...Reassigned to Toledo (ECHL) by Detroit, 12/1/10...Reassigned from Toledo by Detroit, 12/5/10...Recalled by Detroit, 4/11/11...Assigned by Detroit, 10/2/11...Recalled by Detroit, 4/16/12...Assigned by Detroit, 9/14/12.

2011-12: Served as a "black ace" with Detroit during the 2012 Stanley Cup Playoffs...One of three Griffins to skate in all 76 games after being limited to 37 as a first-year pro...

Tallied 19 points (8-11—19) and 41 penalty minutes...Ranked second among the team's blueliners in goals...Tied for the team lead with two unassisted goals and tied for fifth with three power play markers...Scored his first AHL goal since 4/20/09 on 11/12/11 vs. Rochester...Matched a career-high four-game point streak when he tallied five points (3-2—5) in four games, 12/31/11-1/11/12, including a career-best three-game goal streak, 12/31/11-1/7/12... Recorded his first multi-point game of the season, 1/6/12 at Abbotsford and notched the overtime-winning goal against the same club the following night...Registered eight points (5-3—8) in a 10-game stretch, 12/31/11-1/25/12. 2010-11: Served as a "black ace" with Detroit during the 2011 Stanley Cup Playoffs...Battled injuries and appeared in just 37 games as a rookie with the Griffins, earning three points (0-3—3) and 25 penalty minutes...Notched one assist in a three-game stint with Toledo (ECHL) in early December. 2009-10: Won a gold medal with Team USA thanks to a thrilling 6-5 overtime win against host Canada at the World Junior Championship...Registered two assists and a plus-one rating in seven games to help the United States to just its second goal medal (2004) in the history of the prestigious tournament...Earned two assists and two penalty minutes in six games with Grand Rapids upon the completion of his final OHL campaign...Named to the OHL Eastern Conference All-Star Team...Captained Kingston and ranked second among Frontenacs' blueliners with 27 points (6-21—27) in 58 games, while his careerhigh 71 PIM stood sixth overall on the club...Finished among Kingston's playoff leaders with 12 PIM (2nd) and a plus-two rating (T5th) through seven postseason contests. 2008-09: Made his AHL debut with the Griffins at the end of his junior season, tallying five points (1-4—5) in six contests...Earned an assist during his AHL debut, 3/29/09 at Philadelphia, which kicked off a four-game point streak (1-4-5) (3/29/09-4/5/09)...Notched his first multi-point game in the AHL with two assists, 4/5/09 at Rochester...Helped the Griffins reach the North Division Finals, tying for both the team lead among defensemen and fourth overall on the club with five points (1-4—5) in eight playoff appearances...His four playoff assists finished fifth overall on the club...Tallied two points (1-1—2) in just his thirdever AHL playoff game, 4/20/09 vs. Hamilton...Began his third OHL campaign with Barrie, where he tallied 13 points (1-12—13) and 19 PIM in 25 games before being traded to Kingston...Registered 19 points (6-13—19) and 32 PIM in 35 games for the Frontenacs, tying for first among team defensemen in goals...His season totals of 60 games played, seven goals, 25 assists and 32 points all marked career highs. 2007-08: Logged 50 games for Barrie, leading Colts' defensemen in each point category with 20 points (5-15—20)...Each of his five goals came on the power play, which led team blueliners and tied for sixth overall on the club...Earned one assist and four PIM through eight playoff contests. 2006-07: Led Barrie's rookie defensemen and placed fourth among the team's first-year players with 12 points (2-10—12) in 47 games...Had one assist and two PIM in five postseason games for the Colts.

Personal: Lives in Albany, N.Y....Best friend in hockey is Brendan Smith...Greatest hockey memory is winning a gold medal at the 2010 World Junior Championship with Team USA...Began playing hockey at the age of four... Hockey nickname is Smash...Hockey idol as a youth was Bobby Orr...Greatest influences on his hockey career are his brother and father...Plans to own a business after his playing career...Proudest achievement is signing with the Red Wings after going undrafted...Favorite charitable cause is breast cancer...If he could trade occupations for one day, he would be a rock star...Played baseball and lacrosse growing up...Favorite music artists are Stevie Ray Vaughan, The Black Crowes and Tom Petty...Favorite movie is *The Departed*...Favorite TV show is *Sons of Anarchy*...Favorite author is Jon Krakauer...Roots for the New York Yankees...Enjoys watching baseball and playing guitar.

AHL CAREER HIGHS

Games Played: 76, 2011-12 Goals: 8, 2011-12 Assists: 11, 2011-12

Points: 19, 2011-12 PIM: 41, 2011-12

Goal Streak: 3, 12/31/11-1/7/12

Assist Streak: 2, three times (MR: 3/25/12-3/30/12) Point Streak: 4, twice (MR: 12/31/11-1/11/12) Goals, Game: 1, nine times (MR: 4/15/12 GR at HAM)

Assists, Game: 2, 4/5/09 GR at RCH

Points, Game: 2, twice (MR: 1/6/12 GR at ABB) PIM, Game: 9, 11/17/10 GR at LE

FIRSTS

AHL Game: 3/29/09 GR at PHI AHL Goal: 4/4/09 GR at HAM (Cedrick Desjardins)
AHL Point: 3/29/09 GR at PHI (assist)

				Regul	ar Se	ason				Playo	offs	
Season	Team	League	GP	Ğ	Α	PTS	PIM	GP	G	Á	PTS	PIM
2006-07	Barrie	OHL	47	2	10	12	20	5	0	1	1	2
2007-08	Barrie	OHL	50	5	15	20	44	8	0	1	1	4
2008-09	Barrie	OHL	25	1	12	13	19					
	Kingston	OHL	35	6	13	19	32					
	Grand Rapids	AHL	6	1	4	5	0	8	1	4	5	2
2009-10	Kingston	OHL	58	6	21	27	71	7	0	0	0	12
	Grand Rapids	AHL	6	0	2	2	2					
2010-11	Grand Rapids	AHL	37	0	3	3	25					
	Toledo	ECHL	3	0	1	1	0					
2011-12	Grand Rapids	AHL	76	8	11	19	41					
	GRIFFINS/AHL	TOTALS	125	9	20	29	68	8	1	4	5	2
	PRO TOTALS		128	9	21	30	68	8	1	4	5	2



30 TOM MCCOLLUM

Goaltender

Height: 6'2" **Weight:** 215 **Catches:** Left **Born:** 12/7/89 in Sanborn, N.Y. **Drafted:** Detroit's 1st choice, 30th overall, in 2008 NHL Entry Draft



Fourth season as a Griffin...Fourth year pro...Ranks among the Griffins' all-time goaltending leaders with 82 games played (7th), 4473:55 minutes (7th), 27 wins (10th), 1,967 saves (7th) and three shootout wins (19th)...Signed to a three-year entry-level contract by Detroit, 10/3/08...Traded to Brampton by Guelph for Brandon Foote, Josh Shalla and two second-round picks in the OHL Priority Selection, 1/9/09...Assigned by Detroit, 9/27/09...Reassigned to Toledo (ECHL) by Detroit, 1/2/10...Reassigned from Toledo by Detroit, 1/2/10...Reassigned by Detroit, 10/3/10...Reassigned to Toledo by Detroit, 1/2/210...Reassigned from Toledo by Detroit, 1/2/210...Reassigned from Toledo by Detroit, 1/2/210...Reassigned from Toledo by Detroit, 1/19/11...Recalled by Detroit, 2/22/11...Recalled from Toledo by Detroit, 3/28/11...Assigned by Detroit, 3/31/11...Recalled by Detroit, 4/16/11...Assigned by Detroit, 9/26/11...Reassigned

to Toledo by Detroit, 10/5/11...Reassigned from Toledo by Detroit, 11/7/11...Reassigned to Toledo by Detroit, 12/7/11...Reassigned from Toledo by Detroit, 12/31/11...Reassigned to Toledo by Detroit, 2/27/12...Recalled by Detroit, 4/16/12...Assigned by Detroit, 9/14/12.

2011-12: Served as a "black ace" with Detroit during the Stanley Cup Playoffs...Began the season with ECHL Toledo, where he posted a 6-6-2 record with a team-best 2.62 goals against average and a 0.909 save percentage... Earned his first win of the season with a 37-save victory on 10/22/11 vs. South Carolina...Led the Griffins to a 4-3 overtime win, 11/29/11 at Toronto, after being recalled by the team earlier in the month...Set a new career best when he won five straight games between 11/29/11-1/7/12...Won six of seven starts, 11/23/11-1/7/12...Posted three victories in late March where he saw 40 or more shots, including a 41-save effort with six saves on seven shootout attempts, 3/20/12 at San Antonio...Named First Star after a career-high 43 saves in a 4-1 win, 3/25/12 at Oklahoma City...Set a new career high in wins (11) with a 5-4 overtime victory, 4/10/12 at Rochester...Led all Griffins goalies with 28 games played and tied for the team lead with 11 victories...Also posted a 3.49 GAA and a 0.891 save percentage. 2010-11: Served as a "black ace" with Detroit during the first round of the 2011 Stanley Cup Playoffs... Split the season between Grand Rapids and ECHL Toledo...Made his NHL debut, making five saves in a relief effort on 3/30/11 vs. St. Louis...Posted a 6-12-2 record for the Griffins with a 3.33 GAA and 0.879 save percentage... Recorded his first AHL shutout with 23 saves in a 1-0 shootout loss, 11/10/10 vs. Milwaukee...Notched a season-high 39 saves on 42 shots in a 3-2 overtime loss. 12/5/10 at San Antonio...Backstopped the Griffins to their first home win of the season with a 28-save effort, 10/30/10 vs. Manitoba...Posted an 11-9-2 record with Toledo and led the team in wins (11) and save percentage (0.909)...Tied for third in the ECHL with three shutouts...Made at least 40 saves in four of five straight outings with the Walleye, 3/4/11-3/12/11. 2009-10: Recalled by Detroit midway through the first round of the 2010 Stanley Cup Playoffs to serve as a "black ace"...Made 23 saves on 24 shots to earn a 3-1 win during his Griffins/pro debut, 10/3/09 at Peoria, becoming the youngest goalie to ever play for the Griffins (19 years, nine months)...Enjoyed a season-high four-game winning streak, during which he posted a 2.92 GAA and a 0.894 save percentage (10/24/09-11/13/09)...Made 40 saves on 43 shots and stopped five of six shooters in the shootout to lead Grand Rapids to a 4-3 win over Lake Erie, 12/11/09...Made 40 saves during a 4-3 shootout loss at Hamilton, 3/13/10...Made 25 saves on 26 shots during the Griffins' 6-1 home-finale win over Lake Erie, 4/10/10... Went 2-2 in shootouts, stopping 13 of 21 attempts (61.9%)...Registered a 2-1-0 record with a 4.48 GAA and 0.864 save percentage in four games with Toledo, 1/2/10-1/16/10. 2008-09: Named to the OHL Eastern Conference All-Star Team and earned the victory in the OHL All-Star Game, 2/4/09...Selected as an OHL Second-Team All-Star...Was runner-up for OHL Goaltender of the Year, finishing just 37 voting points behind winner Mike Murphy...Earned a 17-10-4 record with a 2.23 GAA, a 0.926 save percentage and three shutouts through 31 games with Guelph.... Traded mid-season to Brampton, where he registered a 17-6-0 mark with a 1.94 GAA, a 0.929 save percentage and four shutouts through 23 outings...With his combined numbers, he paced the OHL with seven shutouts and ranked second in the league with a 2.11 GAA and a 0.927 save percentage...Tied for fourth in the OHL with 34 wins and 54 games played...Led Brampton to the OHL Finals, where it fell to Windsor in five games...Led all OHL goaltenders during the playoffs with 21 games played and 1,284 minutes played, while ranking sixth with a 2.90 GAA...Played for the United States at the World Junior Championship in Ottawa prior to joining Brampton...Received OHL Goaltender of the Month honors for January... Tied a Brampton record with a nine-game winning streak, 1/11/09-2/6/09. 2007-08: Named Guelph's Most Valuable Player after earning a 25-17-6 record with four shutouts, a 2.50 GAA and a 0.914 save percentage in 51 games...Tied for the OHL lead in shutouts and ranked among the leaders in GAA (4th), save percentage (6th), wins (8th) and games played (T5th)...Honored as the Storm's nominee for the OHL's Bobby Smith Award as the league's top academic player for the second straight season...Named an OHL Third Team All-Star for the second straight year... Selected as the OHL Goaltender of the Month for December... Registered a 1.91 GAA through 10 playoff contests with Guelph to rank second in the league. 2006-07: Named to the OHL's All-Rookie Team after posting a 26-18-10 mark and tying for the league lead with five shutouts in 55 games for Guelph...Placed among the OHL's goaltending leaders with a 2.39 GAA (2nd) and a 0.918 save percent-

age (4th)...Tied for eighth in the league in wins and ninth in games played...Played for the silver medal-winning United States squad at the World U18 Championship in Finland...Was a member of the OHL Western Conference All-Star Team...Named to the OHL Scholastic Team.

Personal: Lives in Toronto, Ontario...Has one sibling...Best friend in hockey is Griffins equipment manager Brad Thompson...Greatest hockey memory is playing in his first NHL game...Began playing hockey at the age of four as a forward...Hockey inicknames are Tomcat and Bullwinkle...Hockey idol as a youth was Dominik Hasek...Greatest influence on his hockey career is Brian Dowd, who taught him how to play the game properly...Plans to coach or scout after his playing career...First job was as a scorekeeper...Favorite charity is the National MS Society...Most exciting place he's visited is Sweden...If he could trade occupations for one day, he would be a PGA golfer...Played baseball, basketball and soccer growing up...Once met comedian Gerry Dee...Favorite food is chicken parmesan. Favorite music artists are Garth Brooks and Brad Paisley...Favorite movie is *Inception*...Favorite TV show is *Criminal Minds*...Favorite website is nhl.com...Favorite author is Tom Rob Smith...Enjoys reading, stand-up comedy and golf.

AHL CAREER HIGHS

Games Played: 32, 2009-10 Wins: 11, 2011-12

Shutouts: 1, 2010-11 Consecutive Starts: 12, 3/20/12-4/13/12

Consecutive Games Played: 12, 3/20/12-4/13/12 Winning Streak: 5, 11/29/11-1/7/12

Losing Streak (Regulation): 6, 1/23/10-2/26/10

Winless Streak: 11, 12/18/09-3/13/10 Saves, Game: 43, 3/25/12 GR at OKC Shots Faced, Game: 45, 3/20/12 GR at SA Goals Against, Game: 7, 10/18/09 GR at SA

FIRSTS

AHL Game: 10/3/10 GR at PEO (3-1 W, 23 saves)
AHL Win: 10/3/10 GR at PEO (3-1 W, 23 saves)
AHL Shutout: 11/10/10 GR at MIL (1-0 SOL. 23 saves)

NHL Game: 3/30/11 DET vs. STL (3-10 ND, 5 saves) NHL Win: n/a

NHL Win: n/a
NHL Shutout: n/a

				R	legul	ar Sea	son				Play	offs (
Season	Team	League	GP	W	L	O/T	GAA	SO	GP	W	L	GAA	SO
2005-06	Wheatfield	EmJHL	24	2	19	3	4.52	1					
2006-07	Guelph	OHL	55	26	18	10	2.39	*5	4	0	4	4.38	0
2007-08	Guelph	OHL	51	25	17	6	2.50	*4	10	5	5	1.91	1
2008-09	Guelph	OHL	31	17	10	4	2.23	*3					
	Brampton	OHL	23	17	6	0	1.94	*4	*21	13	8	2.90	*1
2009-10	Grand Rapids	AHL	32	10	16	2	3.48	0					
	Toledo	ECHL	4	2	1	0	4.48	0					
2010-11	Grand Rapids	AHL	22	6	12	2	3.33	1					
	Toledo	ECHL	23	11	9	2	2.76	3					
	Detroit	NHL	1	0	0	0	12.00	0					
2011-12	Toledo	ECHL	15	6	6	2	2.62	0					
	Grand Rapids	AHL	28	11	16	0	3.49	0					
	NHL TOTALS		1	0	0	0	12.00	0	0	0	0	0.00	0
	GRIFFINS/AHI	L TOTALS	82	27	44	4	3.45	1	0	0	0	0.00	0
	PRO TOTALS		25	46	60	8	3.26	4	0	0	0	0.00	0
*led leagu	e												



Photo by Mark Newman



34 PETR MRAZEK

Goaltender (M'RAZ-ihk)

Height: 6'1" Weight: 187 Catches: Left Born: 2/14/92 in Ostrava, Czech Republic Drafted: Detroit's 5th choice, 141st overall, in 2010 NHL Entry Draft



First season as a Griffin...First year pro...Signed to an amateur tryout, 4/4/11...Signed to a three-year, entry-level contract by Detroit, 10/19/11...Assigned by Detroit, 9/14/12... Reassigned to Toledo (ECHL) by Detroit, 10/6/12...Reassigned from Toledo by Detroit, 10/7/12...Reassigned to Toledo by Detroit, 10/9/12.

2011-12: Appeared in 50 games with the Ottawa 67's and posted a 30-13-6 record, a 2.84 goals against average, a 0.917 save percentage and three shutouts...Ranked among the OHL's goaltending leaders in wins (4th), GAA (9th), save percentage (8th), shutouts (T6th) and saves (1,577, 6th)...Paced the OHL with a 5-2 shootout record, stopping 31 of 39 attempts...Led Ottawa to the Eastern Conference Final, posting a 9-8 record with a 2.59 GAA and a 0.926 save percentage...Made more than 30 saves in 11 of his 17 postseason appearances, including a pair of 44-save wins and a 49-save overtime loss, 4/20/12 at Niagara...Starred for the Czech Republic at the World Junior Championship in

Calgary and Edmonton, Alberta, earning a spot on the tournament's All-Star Team, winning the IIHF Directorate Top Goaltender award and being named a top-three player on his team...Made 52 saves in a 5-2 win to help his country upset the United States, 12/30/11...Stopped 43 shots, 1/2/12 vs. Russia, nearly leading the Czechs into the medal round in a 2-1 overtime loss...Led his country with a 29-save effort against Slovakia in a 5-2 win to capture fifth place...Ranked fourth in the tournament with a 0.927 save percentage alongside a 2.49 GAA in six games... Debuted with the men's national team at the World Championship in Finland and Sweden, allowing no goals in 9:12 of game action. 2010-11: Led all OHL goaltenders with a 0.920 save percentage and ranked near the top of the league with 33 wins (3rd), a 2.84 goals against average (5th), four shutouts (T2nd), 1,684 saves (2nd), four shootout wins (T2nd) and a 0.824 shootout percentage (3rd)...Led Ottawa to an East Division championship with a 33-15-3 record...Named to the OHL Third All-Star Team...Rattled off eight straight wins, 11/12/10-12/3/10, and lost just once in regulation from 11/12/10-1/9/11, going 15-1-1-1...Joined Grand Rapids on a tryout after his season ended but did not see game action. 2009-10: Topped all OHL rookies with a 3.00 goals against average, a 0.905 save percentage and three shutouts in 30 games with the Ottawa 67's...Won the league's F.W. "Dinty" Moore Trophy for the top rookie GAA and earned a spot on the OHL Second All-Rookie Team...Sported a 12-9-1 record... Took over the team's starting role in the postseason, logging a 4-4 record with a 2.39 GAA and a 0.928 save percentage in eight contests. 2008-09: Split the season between the under-18 and under-20 level with HC Vitkovice and earned league championships at each level...Led the Czech under-18 league in both goals against average (1.99) and save percentage (0.946) while posting five shutouts...Posted even better numbers in four postseason games with a 0.93 GAA, a 0.972 save percentage and two shutouts...Sported a 2.49 GAA with a 0.924 save percentage with the under-20 team. 2007-08: Posted the best save percentage in the Czech under-18 circuit (0.932) alongside his 2.46 goals against average in 34 games with HC Vitkovice...Made his professional debut when he briefly appeared in a relegation contest with HC Vitkovice's senior club. 2006-07: Logged 23 games for HC Vitkovice's under-18 squad, posting a 2.40 goals against average, a 0.923 save percentage and two shutouts...Appeared in nine playoff games with a 1.85 GAA and a 0.942 save percentage.

Personal: Lives in Ostrava, Czech Republic...Has a Pomeranian named Misko...Has one sister...Best friends in hockey are Jakub Stepanek and Dominik Uher...Greatest hockey memories are playing for his country at the 2012 World Junior Championship and the 2012 World Championship...Began playing hockey at the age of four...Hockey nickname is Mrazo...Hockey idols as a youth were Dominik Hasek and Marc-Andre Fleury...Greatest influences on his hockey career are his parents and Petr Bolek, his goalie coach in the Czech Republic...Most exciting place he's visited is Dubai...Also speaks Czech...Played tennis and golf growing up...Favorite food is chicken alfredo... Favorite movies are *The Italian Job* and *The Hangover*...Favorite TV show is *Prison Break*...Enjoys watching golf and tennis.

			R	egula	r Sea	ason				Play	offs/		
Season	Team	League	GP	W	L	O/T	GAA	SO	GP	W	L	GAA	SO
2006-07	HC Vitkovice	CzR-U17	23				2.40	2	9			1.85	1
2007-08	HC Vitkovice	CzR-U17	34				2.46	3	3			2.68	0
	HC Vitkovice	Czech							1			10.00	0
2008-09	HC Vitkovice	CzR-U17	28				*1.99	5	4			0.93	2
	HC Vitkovice	CzRep-Jr.	13				2.49	0	1			1.00	0
2009-10	Ottawa	OHL	30	12	9	1	3.00	2	8	4	4	2.39	0
2010-11	Ottawa	OHL	52	33	15	3	2.84	4	4	0	3	5.63	0
2011-12	Ottawa	OHL	50	30	13	6	2.84	3	17	9	8	2.59	0
*led leagu	е												

11 ANDREJ NESTRASIL

Right Wing (ahn-DRAY NEHS-tra-shihl)

Height: 6'2" Weight: 210 Shoots: Left Born: 2/2/91 in Prague, Czech Republic Drafted: Detroit's 3rd choice, 75th overall, in 2009 NHL Entry Draft



Second season as a Griffin...Second year pro...Traded to P.E.I. (QMJHL) by Victoriaville with Travis McIsaac for Vincent Richer and five QMJHL Entry Draft selections, 6/4/10... Signed to a three-year entry-level contract by Detroit, 6/30/11...Assigned by Detroit, 9/26/11...Reassigned to Toledo (ECHL) by Detroit, 10/5/11...Reassigned from Toledo by Detroit, 10/19/11...Reassigned from Toledo by Detroit, 3/19/12...Assigned by Detroit, 9/14/12...Reassigned to Toledo by Detroit, 10/9/12.

2011-12: Split his first professional season between Grand Rapids and ECHL Toledo... Made his professional debut with the Walleye, 10/15/11 vs. Chicago, before being called up to Grand Rapids...Debuted for the Griffins, 10/21/11 at Oklahoma City, and earned first star honors the following night after picking up his first two professional points (1-1—2) against the Barons...Scored again the following night to give him three points

(2-1—3) in his first three AHL contests...Recorded four points (3-1—4) in 25 total games with the Griffins...Skated in 51 games for the Walleye, tying for fifth in team scoring with 29 points (7-22—29)...Racked up eight points (1-7—8) over a four-game stretch with Toledo, 1/27/12-27/1/12. 2010-11: Amassed 70 points (19-51—70) in 58 games for QMJHL Prince Edward Island, finishing second in team scoring...Ranked first on his team and tied for 11th in the league with 51 assists...Tied for second on his team with a plus-13 rating...Led P.E.I. in playoff scoring with six points (1-5—6) in five games...Represented the Czech Republic at the World Junior Championship, contributing three points (1-2—3) in six contests. 2009-10: Racked up 37 points (12-25—37) in his first 31 games with Victoriaville...Finished the season with just over a point-per-game average with 51 points (16-35—51) in 50 games after being slowed by a groin injury...Appeared in all 16 playoff contests and produced six points (2-4—6)... Played for the Czech Republic at the World Junior Championship in Saskatoon, tying for fourth in team scoring with seven points (1-6—7) in six games. 2008-09: Debuted in the QMJHL with 57 points (22-35—57) in 66 games for Victoriaville...Ranked fourth in the QMJHL rookie scoring race and took second place on his team...Represented Team Cherry in the CHL Top Prospects Game and scored a goal...Earned three points (1-2—3) in four postseason games. 2007-08: Took second place on his team with 28 points (12-16—28) in 40 games with HC Slavia Praha in the Czech junior league. 2006-07: Led his team with 61 points (24-37—61) in 43 contests in the Czech under-17 league.

Personal: Lives in Prague, Czech Republic...Has four brothers...Best friend in hockey is Adam Polasek...Began playing hockey at the age of three...Hockey nicknames are Nesty and Andy...Hockey idol as a youth was Eric Lindros...Chose his jersey number because he's always played with it...Greatest influence on his hockey career is his father for always helping him chase his dream...Proudest achievement is finishing school in the Czech Republic even though he was gone for four years playing hockey...Favorite charity is Big Brothers Big Sisters...Most exciting place he's visited is Prague...Most interesting fact about him is that he loves to read and listen to classical music... Also speaks Czech...Played soccer, squash and tennis growing up...Favorite foods are pasta and salmon...Favorite music artist is Tracy Chapman...Favorite movie is *The Intouchables*...Favorite TV show is *Friends*...Favorite website is blesk.cz...Favorite author is Dan Millman...Favorite vacation spot is Switzerland...Roots for Barcelona FC, the Spanish soccer club...Enjoys reading, playing squash and playing Call of Duty video games.

AHL CAREER HIGHS

Games Played: 25, 2011-12 Goals: 3, 2011-12

Assists: 1, 2011-12 Points: 4, 2011-12 PIM: 6, 2011-12

Goal Streak: 2, 10/22/11-10/23/11

Assist Streak: n/a

Point Streak: 2, 10/22/11-10/23/11

Goals, Game: 1, three times (MR: 4/13/12 GR vs. CHI)

Assists, Game: 1, 10/22/11 GR at OKC Points, Game: 2, 10/22/11 GR at OKC

PIM, Game: 2, three times (MR: 4/14/12 GR at HAM)

FIRSTS

AHL Game: 10/21/11 GR at OKC AHL Goal: 10/22/11 GR at OKC (David LeNeveu)
AHL Point: 10/22/11 GR at OKC (assist)

Regular Season Playoffs Season Team League **GP** G **PTS PIM** GP G Α PTS PIM 2004-05 Slavia U17 Cze-U17 3 0 2 2005-06 Slavia U17 Cze-U17 41 6 12 18 18 2006-07 Slavia U17 Cze-U17 43 24 37 61 75 5 2 2 4 6 2007-08 Slavia U17 Cze-U17 2 0 1 2 HC Slavia Praha 40 12 16 28 58 5 2 3 4 Cze-Jr. 2008-09 Victoriaville QMJHL 66 22 35 57 67 4 3 10 2009-10 Victoriaville **QMJHL** 50 16 35 51 40 16 4 10 2010-11 P.E.I. **QMJHL** 58 19 51 70 40 5 5 6 2 Toledo 51 7 22 29 20 2011-12 **ECHL Grand Rapids** 25 3 4 AHL 1 6 **GRIFFINS/AHL TOTALS** 4 25 3 1 0 0 6 0 0 0 **PRO TOTALS** 76 10 23 33 26 0 0 0 0



17 MAX NICASTRO

Defenseman

Height: 6'3" Weight: 225 Shoots: Right Born: 3/2/90 in Thousand Oaks, Calif.
Drafted: Detroit's 2nd choice, 91st overall, in 2008 NHL Entry Draft



First season as a Griffin...First year pro...Signed to a two-year entry-level contract by Detroit, 7/3/12...Assigned by Detroit, 9/14/12.

2011-12: Equaled his sophomore year totals with nine points (3-6—9) in 27 games as a junior...Recorded one power play and one game-winning goal...Tied a career high with a three-game point streak, recording three points (1-2—3) from 11/19/11-12/2/11...Had a career-best three points (1-2—3), 1/21/12 at Providence. **2010-11:** Skated in 38 games with the Terriers as a sophomore and chipped in a career-high five goals among his nine points (5-4—9)...Ranked fifth on the team with a career-high 59 penalty minutes... Tied for fifth on the team with three power play goals...Scored in back-to-back games, 3/4/11-3/5/11. **2009-10:** Attended Boston University and notched 15 points (3-12—15) in 37 games as a freshman...Named to the Hockey East All-Rookie Team and ranked second

in scoring among conference freshmen...Registered a three-game point streak, 11/8/09-11/14/09, which included his first collegiate point and goal...Produced four multi-point games. **2008-09:** Logged 57 games for the Steel and tallied 31 points (9-22—31)...Nearly half of his points came on the power play (4-11—15)...Tied for third on the team with a plus-four rating...Finished 10th among USHL defenseman in scoring and tied for fifth in goals... Selected for the USHL Prospects/All-Star Game. **2007-08:** Skated for the USHL's Chicago Steel and ranked second among defensemen with 20 points (6-14—20) in 58 games...Contributed nine points (5-4—9) on the power play... Registered three points (1-2—3) in seven playoff games...Won a gold medal with the United States at the World Junior A Challenge in British Columbia.

Personal: Lives in Thousand Oaks, Calif....Has two dogs, Roxy and Bella...Has one brother, who is a musician...Best friend in hockey is Mitch Callahan...Greatest hockey memory is being drafted by the Red Wings...Began playing hockey at the age of five as a roller hockey goalie...Hockey nickname is Nico...Hockey idol as a youth was Wayne Gretzky...Chose his jersey number because he likes the number seven...Plans to teach hockey in California after his playing career...First job was at a balloon shop... Favorite charity is House 9 Hockey, a foundation started by former Griffin Aaron Downey...Most exciting thing he's done is body surf next to a dolphin in the Pacific Ocean... Most interesting fact about him is that he started playing hockey as a goalie...Also knows some American Sign Language...Once met Isaiah Mustafa, the actor from Old Spice commercials...Favorite food is Mexican...Favorite music genre is rock...Favorite movite is *Dumb & Dumber*...Favorite TV show is *The Price Is Right*...Favorite website is YouTube...Favorite book is Holes by Louis Sachar...Favorite vacation spot is Santa Monica, Calif....Roots for the Los Angeles Dodgers...Enjoys bowling, movies and magic.

				Regul	ar Se	ason				Play	offs	
Season	Team	League	GP	G	Α	PTS	PIM	GP	G	Α	PTS	PIM
2006-07	Los Angeles	Minor-CA	48	17	19	36	44					
2007-08	Chicago	USHL	58	6	14	20	78	7	1	2	3	12
2008-09	Chicago	USHL	57	9	22	31	84					
2009-10	Boston	HE	37	3	12	15	26					
2010-11	Boston	HE	38	5	4	9	59					
2011-12	Boston	HE	27	3	6	9	32					

13 GUSTAV NYQUIST

Left Wing (GUHS-tav NIGH-kwihst)

Height: 5'11" Weight: 185 Shoots: Left Born: 9/1/89 in Halmstad, Sweden Drafted: Detroit's 3rd choice, 121st overall, in 2008 NHL Entry Draft



Third season as a Griffin...Second year pro...Signed to a two-year entry-level contract by Detroit, 3/25/11...Signed to an amateur tryout, 3/25/11...Assigned by Detroit, 10/2/11... Recalled by Detroit, 10/31/11...Assigned by Detroit, 11/2/11...Recalled by Detroit, 12/29/11...Assigned by Detroit, 1/8/12...Recalled by Detroit, 3/7/12...Recalled by Detroit, 3/11/12...Recalled by Detroit, 3/18/12...Recalled by Detroit, 3/18/12...Assigned by Detroit, 3/18/12...Assigned by Detroit, 9/14/12.

2011-12: Enjoyed the highest-scoring rookie season in franchise history with 58 points (22-36—58) in 56 games...Recorded five points (3-2—5) over the Griffins' first four games...Tied with Jamie Johnson and Tomas Tatar for the team scoring lead...Ranked among team leaders with 22 goals (2nd), 36 assists (3rd), a plus-seven rating (4th), seven power play goals (T1st), 13 power play assists (1st), a 0.145 shooting percentage (T2nd),

four shootout goals (1st) and a 0.571 shootout percentage (3rd)...Led the team with 17 multi-point games, including five three-point games...Finished the season fifth in AHL rookie scoring despite being limited to 56 games... Tallied a career-high three assists, 11/11/11 at Hamilton...Racked up six points (1-5—6) over a three-game span, 11/25/11-11/29/11...Represented Grand Rapids at the AHL All-Star Classic, becoming the first Griffins rookie forward to do so since Chris Bala (2002)...Notched his first career two-goal game, 2/4/12 vs. Hamilton...Surpassed Glen Metropolit for the franchise's all-time rookie scoring record in his last AHL game of the season, with three points (2-1-3), 3/17/12 vs. Hamilton...Became the fourth player in franchise history to be named to the AHL All-Rookie Team...Also skated in 18 games with Detroit, recording seven points (1-6-7)...Made his NHL debut, 11/1/11 vs. Minnesota, notched his first assist, 1/3/12 at Dallas, and scored his first goal, 3/26/12 vs. Columbus...Racked up points in six of seven games, 3/9/12-3/26/12... Appeared in four of Detroit's five postseason games against Nashville. 2010-11: Topped Maine in scoring for a third consecutive season with 51 points (18-33—51) in 36 games...Tied for fifth in the NCAA with 33 assists...Earned his second straight Hobey Baker Award nomination...Named an NCAA Second-Team All-American and a Hockey East First-Team All-Star...Led the Black Bears with two shorthanded goals...Recorded his first collegiate hat trick, 2/4/11 at New Hampshire...Tallied points in each of his first 10 games, putting up 15 points (4-11—15) in that span...Registered at least two points in each of his team's last eight games, collecting 15 points (5-10—15)...Joined the Griffins on a tryout following his college season and recorded an assist in his debut, 3/25/11 at Texas...Beat Texas' Richard Bachman the following night for his first professional goal... Appeared in eight contests with Grand Rapids and contributed four points (1-3—4). 2009-10: Led the NCAA in scoring as a sophomore at Maine with 61 points (19-42—61) in 39 games...Nominated for the Hobey Baker Award, finishing second to Wisconsin's Blake Geoffrion...Named an NCAA First-Team All-American and a Hockey East First-Team All-Star, and finished second in voting for Hockey East Player of the Year...Set a career high for points when he notched five (1-4-5) in a 2/19/10 contest against Massachusetts-Lowell, part of a five-game span that saw him amass 14 points (3-11—14)...Registered points in 32 of 39 games. 2008-09: Skated in 38 contests and led Maine in scoring with 32 points (13-19—32)...Earned a spot on the Hockey East All-Rookie Team...Named Hockey East Rookie of the Month for December...Finished second in Hockey East rookie scoring and 13th in overall conference scoring.

Personal: Lives in Malmo, Sweden...Studied business finance at the University of Maine...Has one sister and one brother, Oscar, who plays hockey for the AJHL's Wilkes-Barre/Scranton Knights...Best friend in hockey is Ryan Hegarty...Greatest hockey memory is playing his first NHL game with the Red Wings...Began playing hockey at the age of four...Hockey nicknames are Gus, Goose and Nike...Hockey idol as a youth was Peter Forsberg...Greatest influences on his hockey career are his parents for putting in a lot of time for his hockey when he was younger... Plans to go into business after his playing career...Favorite charities are children's hospitals...If he could trade occupations for one day, he would be a golfer...Also speaks Swedish...Played golf, soccer and tennis growing up... Once met Dirks Bentley...Favorite food is steak...Favorite movies are The Shawshank Redemption, The Godfather and Forrest Gump...Favorite TV shows are Entourage and Suits...Favorite vacation spot is France...Roots for AC Milan, the Italian soccer club...Enjoys watching golf and tennis.

AHL CAREER HIGHS

Games Played: 56, 2011-12

Goals: 22, 2011-12 Assists: 36, 2011-12 Points: 58, 2011-12

PIM: 18, 2011-12

Goal Streak: 3, twice (MR: 12/3/11-12/10/11)

Assist Streak: 3, twice (MR: 1/11/12-1/15/12)

Point Streak: 8, 2/4/12-2/24/12

Goals, Game: 2, three times (MR: 3/17/12 GR vs. HAM)

Assists, Game: 3, 11/11/11 GR at HAM

Points, Game: 3, five times (MR: 3/17/12 GR vs. HAM)

PIM, Game: 4, 1/17/12 GR at CHA

FIRSTS

AHL Game: 3/25/11 GR at TEX

AHL Point: 3/25/11 GR at TEX (assist)

AHL Goal: 3/26/11 GR at TEX (Richard Bachman)

NHL Goal: 3/26/12 DET vs. CBJ (Steve Mason)

				Regu	lar Se	ason				Playo	offs	
Season	Team	League	GP	Ğ	Α	PTS	PIM	GP	G	À	PTS	PIM
2005-06	Malmo	Swe-U18	14	9	3	12	10	6	1	3	4	0
2006-07	Malmo	Swe-Jr.	42	21	23	44	57	4	2	2	4	6
2007-08	Malmo	Swe-Jr.	24	11	20	31	20	7	5	5	10	6
2008-09	Maine	HE	38	13	19	32	28					
2009-10	Maine	HE	39	19	*42	*61	20					
2010-11	Maine	HE	36	18	*33	51	20					
	Grand Rapids	AHL	8	1	3	4	2					
2011-12	Grand Rapids	AHL	56	22	36	58	18					
	Detroit .	NHL	18	1	6	7	2	4	0	0	0	0
	NHL TOTALS		18	1	6	7	2	4	0	0	0	0
	GRIFFINS/AHL 1	OTALS	64	23	39	62	20	0	0	0	0	0
	PRO TOTALS		82	24	45	69	22	4	0	0	0	0
4 111												

* led league



Photo by Mark Newman

4 NATHAN PAETSCH

Defenseman (PAY-tch)

Height: 6'0" Weight: 195 Shoots: Left Born: 3/30/83 in LeRoy, Saskatchewan Drafted: Buffalo's 8th choice, 202nd overall, in 2003 NHL Entry Draft



Alternate captain...First season as a Griffin...10th year pro...Signed to a three-year entry-level contract by Buffalo, 10/17/03...Assigned to Rochester by Buffalo, 9/15/04... Assigned to Rochester by Buffalo, 9/24/05...Recalled from Rochester by Buffalo, 4/20/06... Resigned to Rochester by Buffalo, 1/7/06...Recalled from Rochester by Buffalo, 4/20/06... Re-signed to a one-year contract by Buffalo, 7/14/06...Re-signed to a three-year contract by Buffalo, 7/31/07...Traded to Columbus by Buffalo with Vancouver's 2nd round choice (Petr Straka) in the 2010 NHL Entry Draft for Raffi Torres, 3/3/10...Signed to a one-year contract by Florida, 7/7/10...Traded to Vancouver by Florida for Sean Zimmerman and subsequently loaned to Rochester, 10/7/10...Reassigned to Syracuse from Rochester by Vancouver, 11/1/10...Signed to a one-year contract by Wolfsburg Grizzly Adams (DEL), 6/22/11...Signed to a one-year contract, 7/9/12.

2011-12: Suited up in 52 games for EHC Wolfsburg Grizzly Adams of the DEL and recorded 25 points (7-18—25)... Finished ninth in team scoring and ranked second among his club's defensemen... Tied for 10th on the team with a plus-10 rating. 2010-11: Totaled 20 points (9-11—20) in 43 games with Rochester and Syracuse...Re-joined Rochester while under contract to Vancouver and played nine games with the Americans before being reassigned to Syracuse...Scored a goal in his first AHL game in over three and a half years (3/31/06), 10/9/10 at Toronto... Registered three points (1-2—3) in nine games with the Amerks and was briefly a teammate of current Griffin Triston Grant...Tallied his first goal with the Crunch, 11/19/10 vs. Albany, to kick off a stretch that saw him record six points (3-3—6) in six games...Recorded a season-high three points (2-1—3), 11/21/10 at Rochester...Racked up eight points (4-4-8) in a career-best four-game point streak, 12/31/10-1/7/11, including a pair of career-best twogoal games...Matched his season-best three points (2-1—3), 1/1/11 at Rochester...Finished second among Syracuse defensemen in scoring. 2009-10: Split the season between Buffalo and Columbus, totaling two points (1-1-2) in 21 games...Scored his only goal of the season while with the Sabres, 12/21/09 at Toronto...Played a season-high 15:35 and recorded in assist in his final game with Buffalo, 1/27/10 vs. New Jersey...Made his Blue Jackets debut, 3/6/10 at San Jose. 2008-09: Chipped in six points (2-4—6) in 23 games with the Sabres...Tallied an assist in his season debut, 10/23/08 at Minnesota...Recorded two assists in his first three games, 10/23/08-10/27/08...Had a goal and an assist, 1/27/09 at Edmonton...Recorded a career-high 21 penalty minutes, 1/31/09 at Phoenix...Posted four points (2-2—4) in a six-game span, 1/27/09-2/6/09. **2007-08:** Recorded nine points (2-7—9) in 59 games with Buffalo...Tied for ninth on the team with a plus-three rating...Picked up an assist and a plus-two rating in the first game of the season, 10/5/07 vs. NY Islanders...Played a season-high 19:04, 10/24/07 at Carolina...Recorded a multi-point game (1-1—2), 10/27/07 at Tampa Bay. 2006-07: Logged 24 points (2-22—24) in 63 games in his first full season in the NHL for the President's Trophy-winning Sabres...Finished 18th in the NHL in rookie scoring and fourth among rookie defensemen...Tallied a career-best four-game assist streak, 1/26/07-2/1/07, in a stretch that saw him register seven assists in a seven-game span, 1/26/07-2/7/07...Recorded his first NHL multi-point game (0-2—2), 2/6/07 at Atlanta, and had another two-assist game, 2/20/07 vs. Philadelphia...Scored his first NHL goal, 3/3/07 at Toronto, and registered another the following game, 3/7/07 vs. Colorado. 2005-06: Enjoyed a breakout season with Rochester, piling up 50 points (11-39—50) in 72 contests...Led his team's defensemen and tied for third overall in scoring...Tied for ninth in the AHL in points by a defenseman...Racked up six assists over a seven game stretch to start the season, 10/8/05-10/29/05...Had a career-high three assists, 11/11/05 vs. Manitoba...Had a career-high 10 shots on goal, 11/19/05 at Syracuse...Amassed a career-best five points (2-3—5), 11/27/05 vs. Toronto...Recorded 24 points (2-18—20) over a 24-game stretch, 10/8/05-12/10/05...Recorded three two-goal contests and 12 multi-point games overall...Finished second on the team with 202 shots...Represented the Amerks at the AHL All-Star Classic... Notched an assist in his NHL debut, 1/7/06 vs. New Jersey... Skated in one regular season and one postseason contest with Buffalo, picking up a team-high three shots in Game 7 of the Eastern Conference Finals, 6/1/06 at Carolina. 2004-05: Was the only Amerk to play in all 80 games...More than doubled his rookie year totals with 23 points (4-19—23) as a second-year pro...Finished second on the club with a plus-15 rating and second among defensemen in points...Collected a career-high 150 penalty minutes, placing fifth on the club...Picked up a season-high two points (1-1-2) on two occasions, 1/26/05 and 2/25/05 at Hamilton. 2003-04: Began his professional career with Rochester after re-entering the draft (originally selected by Washington in the second round, 58th overall, of the 2001 NHL Entry Draft)...Totaled 10 points (5-5—10) in 54 games as a first-year pro...Ranked second among team defensemen with five goals...Made his professional debut with the Americans, 10/18/03, at Syracuse and notched his first assist against the same club, 10/26/03...Scored his first professional goal with a shorthanded marker, 11/10/03 vs. Cincinnati...Recorded his first multi-point game with two points (1-1—2), 3/13/04 at Hamilton...Picked up two points (1-1—2) in 16 postseason contests. 2002-03: Posted 54 points (15-39—54) in 59 games in his final season with Moose Jaw...Finished his junior career as Moose Jaw's all-time leader in points by a defenseman with 212 (48-164—212) in four WHL seasons...Placed fifth on the team and ninth among league defensemen in scoring... Earned a second straight berth to the Eastern Conference All-Star Team and also captured a spot on the conference

Second All-Star Team at the end of the season...Tallied 13 points (3-10—13) in 13 postseason games, ranking third on the club....Earned a second straight silver medal with Canada at the World Junior Championship in Halifax, Nova Scotia. 2001-02: Placed third on Moose Jaw and tied for ninth among WHL defenseman with 52 points (16–60—52) points in 59 games...Ranked fifth among WHL blueliners with a career-high 16 goals...Represented his team at the WHL All-Star Game...Tallied four assists in 12 playoff games...Won a silver medal with Canada at the World Junior Championship in the Czech Republic, picking up one assist in seven games. 2000-01: Named Moose Jaw's Defenseman of the Year after finishing fourth on the team with 62 points (8-54—62) in 70 games...Ranked seventh among WHL defenseman in points and third in assists...Led the Warriors in assists...Played for Team Cherry in the CHL Top Prospects game...Ranked ninth on the team with 118 penalty minutes...Tallied three points (1-2—3) in four playoff games and earned the team's Playoff MVP award. 1999-00: Led all rookie defensemen and tied for 15th among all WHL blueliners with 44 points (9-35—44) in 68 games with Moose Jaw...Tied for sixth on the Warriors in scoring and ranked third in assists...Had one assist in four playoff games. 1998-99: Appeared in two regular season and one postseason game with WHL Moose Jaw...Totaled 75 points (20-55—75) and 120 penalty minutes in 74 contests with Tisdale in Saskatchewan's junior circuit.

Personal: Lives in Rochester, N.Y....Married to Jaclyn, a chiropractor...Has one son, Kellen, and two dogs, Norm and Cliff...Best friend in hockey is Chris Thorburn...Greatest hockey memory is playing his first NHL game...Began playing hockey at the age of three...Hockey nickname is Paetscher...Hockey idol as a youth was Wayne Gretzky... Chose his jersey number because of Bobby Orr...Greatest influence on his playing career is his father...Plans on continuing to run his companies after his playing career...Proudest achievement is having a son...Favorite charity is Opportunities Unlimited...Most exciting place he's visited is Davos, Switzerland...If he could trade occupations for one day, he would be a pilot...Played baseball, basketball and volleyball growing up...Once met Rascal Flatts... Favorite food is pizza...Favorite music artist is Garth Brooks...Favorite TV show is *Homeland*...Favorite website is ESPN...Favorite book is *Lone Survivor* by Marcus Luttrell...Favorite vacation spot is Florida...Roots for the Buffalo Bills...Enjoys watching football.

AHL CAREER HIGHS

Games Played: 80, 2004-05 Goals: 11, 2005-06 Assists: 39, 2005-06

Points: 50, 2005-06 PIM: 150, 2004-05 Goal Streak: n/a Assist Streak: 3, twice (MR: 12/31/10-1/2/11) Point Streak: 4, 12/31/10-1/7/11

Goals, Game: 2, six times (MR: 1/7/11 SYR at BNG)

Assists, Game: 3, twice (MR: 11/27/05 RCH vs. TOR)

Points, Game: 5, 11/27/05 RCH vs. TOR PIM, Game: 7, 10/7/05 RCH vs. TOR

FIRSTS

AHL Game: 10/18/03 RCH at SYR

AHL Point: 10/26/03 RCH at SYR (assist)

NHL Game: 1/7/06 BUF vs. NJD (assist)

NHL Point: 1/7/06 BUF vs. NJD (assist)

AHL Goal: 11/10/03 RCH vs. CIN (Ilya Bryzgalov) NHL Goal: 3/3/07 BUF at TOR (Jean-Sebastien Aubin)

				Regu	ılar Se	ason				Playe	offs	
Season	Team	League	GP	Ğ	Α	PTS	PIM	GP	G	Á	PTS	PIM
1998-99	Tisdale	SMHL	74	20	55	75	120					
	Moose Jaw	WHL	2	0	0	0	0	1	0	0	0	0
1999-00	Moose Jaw	WHL	68	9	35	44	49	4	0	1	1	0
2000-01	Moose Jaw	WHL	70	8	54	62	118	4	1	2	3	6
2001-02	Moose Jaw	WHL	59	16	36	52	86	12	0	4	4	16
2002-03	Moose Jaw	WHL	59	15	39	54	81	13	3	10	13	6
2003-04	Rochester	AHL	54	5	5	10	49	16	1	1	2	28
2004-05	Rochester	AHL	80	4	19	23	150	9	1	1	2	16
2005-06	Rochester	AHL	72	11	39	50	90					
	Buffalo	NHL	1	0	1	1	0	1	0	0	0	0
2006-07	Buffalo	NHL	63	2	22	24	50					
2007-08	Buffalo	NHL	59	2	7	9	27					
2008-09	Buffalo	NHL	23	2	4	6	25					
2009-10	Buffalo	NHL	11	1	1	2	6					
	Columbus	NHL	10	0	0	0	6					
2010-11	Rochester	AHL	9	1	2	3	2					
	Syracuse	AHL	34	8	9	17	12					
2011-12	EHC Wolfsburg	DEL	52	7	18	25	46	2	0	0	0	0
	NHL TOTALS		167	7	35	42	114	1	0	0	0	0
	AHL TOTALS		249	29	74	103	303	25	2	2	4	44
	PRO TOTALS		468	43	127	170	463	28	2	2	4	44

9 FRANCIS PARE

Right Wing (PAIR-ay)

Height: 5'10" Weight: 191 Shoots: Right Born: 6/30/87 in Lemoyne, Quebec



Fifth season as a Griffin...Fifth year pro...Ranks among the Griffins' all-time leaders with 295 games played (6th), 80 goals (2nd), 113 assists (6th), 193 points (5th), 11 gamewinning goals (77th), 14 first goals (T2nd), five unassisted goals (78th), 18 shootout attempts (78th) and 686 shots (5th)...Traded to Chicoutimi (QMJHL) by Shawinigan for Tommy Tremblay and two picks in the 2008 QMJHL Entry Draft...Signed to a one-year contract, 7/2/08...Signed to a two-year entry-level contract by Detroit, 4/6/09...Assigned by Detroit, 9/27/09...Assigned by Detroit, 9/30/10...Recalled by Detroit, 10/1/10... Assigned by Detroit, 4/11/11...Assigned by Detroit, 4/16/11...Re-signed to a two-year contract by Detroit, 7/27/11...Assigned by Detroit, 9/26/11...Recalled by Detroit, 4/16/11...Recalled by Detroit, 4/16/12...Assigned by Detroit, 9/14/12.

2011-12: Served as a "black ace" with Detroit during the 2012 Stanley Cup Playoffs... Ranked among team leaders with 75 games played (T5th), 16 goals (T6th), 36 assists (T3rd), 52 points (5th), four power play goals (4th) and 184 shots (2nd)...Ascended the franchise's all-time leaderboard in several categories, jumping into the top 10 with 295 games played (6th) and climbing from eighth to second in goals (80), from ninth to sixth in assists (113) and from eighth to fifth in points (193)...Notched a three-point game on 12/2/11 vs. Toronto...Enjoyed a six-game assist and point streak (2-6—8) from 12/21/11-1/7/12...Became the sixth player in franchise history to reach 100 assists, 3/20/12 at San Antonio...Became the Griffins' all-time leading AHL scorer with two assists on 3/30/12 vs. Charlotte...Racked up 15 points (4-11—15) in a career-best 10 straight games from 3/24/12-4/13/12, both surpassing the longest point streak of any Griffin on the season and tying for the seventh-longest streak in franchise history. The run was the longest since Darren Haydar's 10-game streak from 2/20/09-3/13/09 and it tied as the fifth-longest in the AHL on the season...Named the Griffins' Man of the Year for his community efforts. 2010-11: Served as a "black ace" with Detroit during round one of the 2011 Stanley Cup Playoffs...Set new career highs in games played (80), goals (24) and points (54) for the Griffins...Tied for third on the team in scoring and second in goals...Was the only Griffin to play in every game, becoming the 19th player in franchise history to accomplish that feat...Produced 21 points (3-18—21) on the power play, placing second on the team...Finished second on the team and 10th in the AHL with 225 shots...Notched his 100th point as a Griffin, 12/3/10 at Milwaukee...Posted a career-best four points (1-3—4), 2/9/11 at Chicago...Played in his 200th game as a Griffin, 2/26/11 at Lake Erie...Recorded his first professional hat trick, 3/5/11 vs. Rochester...Matched a career-best five-game point streak, collecting seven points (5-2—7) from 3/11/11-3/18/11...Converted on two of his eight shootout attempts...Scored four game-winning goals to tie for second on the team. 2009-10: Became the first player in franchise history to lead the Griffins in plus/minus in two different seasons, much less consecutive campaigns, by earning a plus-19 rating after posting a plus-23 rating in 2008-09...Ranked among the Griffins' leaders with 16 goals (T5th), 23 assists (T6th), 39 points (5th) and three game-winning goals (T3rd)...Named the AHL Player of the Week for the period ending 12/13/09 after recording three goals, six points and a plus-eight rating in four games...Scored on his first career penalty shot, added an assist and earned First Star honors in a 4-2 win over San Antonio, 12/9/09...Tied his career high with three points (1-2-3) and finished plus-four in a 7-2 triumph at Toronto, 12/13/09...Matched career highs for assists in a game by earning three helpers, 2/21/10 vs. Texas...Notched a point in four straight appearances (2-2-4), 4/2/10-4/10/10...Scored on one of his five shootout attempts. 2008-09: Appeared in 63 games for the Griffins during an outstanding rookie season, ranking among the AHL's individual leaders with 24 goals (T3rd rookies), 48 points (T14th rookies), a plus-23 rating (T12th overall, T1st rookies) and a 0.171 shooting percentage (T4th rookies)...Matched teammate Justin Abdelkader for the most goals ever scored by a Griffins rookie, breaking Kevyn Adams' 12-year-old record (22 in 1996-97)...Registered the third-highest point total for a rookie in franchise history...His 0.171 shooting percentage marked the highest ever for a first-year Griffin and tied for the seventh-best in team history for a single campaign...Ranked among team leaders in goals (T2nd), points (3rd), plus-minus (1st), game-winning goals (3, T3rd) and shooting percentage (1st)... Tallied two points (1-1—2) during his pro debut, 10/19/08 at Toronto...Notched eight points (3-5—8) during a fivegame point streak, 12/17/08-12/26/08, a stretch during which he had three straight two-point games. As a result, he was named the Reebok/AHL Player of the Week (12/21/08)...Earned his first two-goal game as part of a three-point night (2-1--3), 1/16/09 vs. Manitoba...Had nine points (6-3—9) through 11 appearances, 3/18/09-3/14/09...Had a pair of three-game goal streaks, 12/30/08-1/2/09 and 2/28/09-3/4/09...Did not score on either of his shootout attempts. 2007-08: Named the QMJHL's most valuable player and a First Team QMJHL All-Star...Named to the CHL's Second All-Star Team...Led Chicoutimi and set personal bests in all points categories, ranking among the league's leaders with 54 goals (1st), 48 assists (T12th) and 102 points (3rd) in 69 games...Also tied for first on the circuit with a plus-41 rating and seven shorthanded goals...Named the QMJHL's offensive player of the month for November after tallying 28 points (13-15—28) in just 11 games, factoring in on 65 percent (28/43) of Chicoutimi's goals for the month...Earned the honor for a second time in February by recording 23 points (16-7-23) in 12 games while becoming the first - and ultimately, the only - player in the league to reach 50 goals on the season...Honored as

the QMJHL's offensive player of the week (10/1/07-10/7/07) after notching seven points (3-4—7) in three contests and maintaining a plus-6 rating...Recorded eight points (5-3-8) in six playoff contests. 2006-07: Logged 68 games with QMJHL Shawinigan, leading the team with 44 assists and placing second with both 29 goals and 73 points. 2005-06: Tallied 74 points (26-48—74) through 55 games with Shawinigan to rank third on the club during his second QMJHL campaign. 2004-05: Earned 47 points (24-23—47) in 70 games with Shawinigan, finishing fourth on the team and eighth among QMJHL rookies in scoring.

Personal: Lives in Lemoyne, Quebec...Has one sister, Carolyn...Best friends in hockey are Jacob Lagace and Griffins equipment manager Brad Thompson...Greatest hockey memory is playing outside with his friends...Began playing hockey at the age of four...Hockey nicknames are Frankie and Junior...Hockey idol as a youth was Maurice Richard, who is the reason he chose his jersey number...Greatest influence on his hockey career is his father...Plans to be a firefighter after his playing career...First job was working at McDonalds...Greatest obstacle he's overcome is not being drafted...Proudest achievement is buying a house...Favorite charitable cause is sick children...Most exciting thing he's done is go skydiving...Most interesting fact about him is that he enjoys singing and wants to go on The Voice...If he could trade occupations for one day, he would trade with professional surfer Jack Johnson... Also speaks French...Played baseball growing up...Favorite foods are poutine and steak...Favorite music artists are Coldplay, Sam Roberts, The Killers, Jean Leloup and John Mayer...Favorite movie is Gladiator...Favorite TV shows are Mad Men and The Voice...Favorite website is Facebook...Favorite vacation spot is Quebec City...Roots for the Detroit Tigers...Enjoys singing, music and golf.

AHL CAREER HIGHS

Games Played: 80, 2010-11 Goals: 24, twice (MR: 2010-11) Assists: 36, 2011-12

Points: 54, 2010-11

PIM: 49, 2010-11 Goal Streak: 3, three times (MR: 3/13/11-3/18/11) PIM, Game: 17, 11/24/10 GR at TOR

Assist Streak: 6, 12/21/11-1/7/12 Point Streak: 10, 3/24/12-4/13/12 Goals, Game: 3, 3/5/11 GR vs. RCH

Assists, Game: 3, four times (MR: 4/4/12 GR vs. TEX)

Points, Game: 4, 2/9/11 GR at CHI

FIRSTS

AHL Goal: 10/19/08 GR at TOR (Justin Pogge) AHL Game: 10/19/08 GR at TOR AHL Point: 10/19/08 GR at TOR (goal)

			5 2 0 2 2 70 24 23 47 52 55 26 48 74 66 68 29 44 73 37 69 *54 48 102 54 63 24 24 48 14 77 16 23 39 20 80 24 30 54 49 75 16 36 52 18							Playo	offs	
Season	Team	League	GP	G	Α	PTS	PIM	GP	G	A	PTS	PIM
2003-04	Shawinigan	QMJHL	5	2	0	2	2					
2004-05	Shawinigan	QMJHL	70	24	23	47	52	4	0	3	3	4
2005-06	Shawinigan	QMJHL	55	26	48	74	66	5	1	3	4	4
2006-07	Shawinigan	QMJHL	68	29	44	73	37	4	1	1	2	8
2007-08	Chicoutimi	QMJHL	69	*54	48	102	54	6	5	3	8	4
2008-09	Grand Rapids	AHL	63	24	24	48	14	10	2	2	4	2
2009-10	Grand Rapids	AHL	77	16	23	39	20					
2010-11	Grand Rapids	AHL	80	24	30	54	49					
2011-12	Grand Rapids	AHL	75	16	36	52	18					
	GRIFFINS/AHL/F	PRO TOTALS	295	80	113	193	101	10	2	2	4	2

*led league




Photo by Mark Newman

21 TREVOR PARKES

Right Wing (PARKS)

Height: 6'2" Weight: 202 Shoots: Right Born: 5/13/91 in Fort Erie, Ontario



Second season as a Griffin...Second year pro...Signed to a three-year entry-level contract by Detroit, 9/23/10...Assigned by Detroit, 9/26/11...Reassigned to Toledo (ECHL) by Detroit, 11/28/11...Reassigned from Toledo by Detroit, 12/10/11...Assigned by Detroit, 9/14/12.

2011-12: Recorded eight points (2-6—8) in 44 games with the Griffins as a first-year pro...Made his professional debut on 10/8/11 at Rockford and recorded his first professional point the following game, 10/14/11 vs. Toronto...Nearly became the first Griffin to ever score his first goal on a penalty shot when he had an attempt on Oct. 16 at Rochester, which was the first attempt by a rookie since Darren Helm scored on 1/26/08 vs. Chicago...Played four games with ECHL Toledo, scoring four goals...Scored his first professional goal in his Walleye debut, 11/30/11 vs. Chicago...Notched a two-goal game

against the same club, 12/3/11...Re-joined the Griffins on 12/10/11 and scored his first AHL goal in his first game back, 12/14/11 vs. Rockford...Picked up three points (1-2—3) in four games, 12/14/11-12/21/11...Registered his first multi-point game (1-1—2), 2/12/12 vs. San Antonio. 2010-11: Skated in 60 contests with QMJHL Montreal and lethe team with 33 goals and 62 points...Tied for third on the team with a plus-26 rating...Scored a team-best 12 power play goals...Tied for 15th in the QMJHL in goals...Finished second on the team in postseason scoring with eight points (6-2—8) in 10 games...Represented the QMJHL for two games during the Canada-Russia Subway Super Series...Was a teammate of current Griffin Louis-Marc Aubry. 2009-10: Broke in as a QMJHL rookie with 47 points (27-20—47) in 66 games...Ranked second on Montreal in goals, tied for third in points, and had a team-best plus-19 rating...Added seven points (6-1—7) in seven playoff games to lead the team. 2008-09: Spent the season with the GOJHL Fort Erie Meteors, recording 43 points (23-20—43) in 52 contests.

Personal: Lives in Fort Erie, Ontario...Has a cat named Billy...Greatest hockey memories are his first professional game and winning the All-Ontario Championship...Began playing hockey at the age of four...Hockey nickname is Parksey...Hockey idol as a youth was Paul Kariya...Chose his jersey number because it's his mother's birthday... Greatest influence on his hockey career is his father...Plans to get involved in the business of hockey after his playing career...First job was cutting greens at a golf course...Greatest personal obstacle he's overcome is the death of his father...Proudest achievement is turning professional...Most interesting fact about him is that he was never drafted in major junior or to the NHL, instead earning contracts as a tryout...If he could trade occupations for one day, he would be an NFL player...Also speaks French...Played soccer, basketball, golf, lacrosse and volleyball growing up...Favorite food is grilled salmon...Favorite music artist is Brad Paisley...Favorite movie is Billy Madison... Favorite TV show is Entourage...Favorite website is NFL Fantasy Football...Favorite vacation spot is Mexico...Roots for the Buffalo Bills...Enjoys watching football.

AHL CAREER HIGHS Assist Streak: n/a

Games Played: 44, 2011-12 Goals: 2, 2011-12

Assists: 6, 2011-12 Points: 8, 2011-12 PIM: 23, 2011-12

Goal Streak: n/a

Point Streak: 2, 12/14/11-12/16/11

Goals, Game: 1, twice (MR: 2/12/12 GR vs. SA) Assists, Game: 1, six times (MR: 2/12/12 GR vs. SA)

Points, Game: 2, 2/12/12 GR vs. SA PIM, Game: 5, 1/15/12 GR at CHA

FIRSTS


AHL Game: 10/8/11 GR at RFD AHL Goal: 12/14/11 GR vs. RFD (Carter Hutton)
AHL Point: 10/14/11 GR vs. TOR (assist)

				Regu	lar Se	ason				Playo	offs	
Season	Team	League	GP	Ğ	Α	PTS	PIM	GP	G	À	PTS	PIM
2008-09	Fort Erie	GOJHL	52	23	20	43	34	5	0	1	1	2
2009-10	Montreal	QMJHL	66	27	20	47	34	7	6	1	7	4
2010-11	Montreal	QMJHL	60	33	29	62	32	10	6	2	8	12
2011-12	Grand Rapids	AHL	44	2	6	8	23					
	Toledo	ECHL	4	4	0	4	2					
	GRIFFINS/AHL 1	OTALS	44	2	6	8	23	0	0	0	0	0
	PRO TOTALS		48	6	6	12	25	0	0	0	0	0

1 JORDAN PEARCE

Goaltender

Height: 6'1" Weight: 195 Catches: Left Born: 10/10/86 in Anchorage, Alaska



Fifth season as a Griffin...Fourth year pro...Ranks among the Griffins' all-time goaltending leaders with 69 games played (9th), 3626:28 minutes (9th) and 1,666 saves (9th)...Signed to a two-year entry-level contract by Detroit, 4/10/09...Signed to an amateur tryout, 4/10/09...Assigned by Detroit, 9/25/09...Reassigned to Toledo (ECHL) by Detroit, 10/6/09... Reassigned from Toledo by Detroit, 1/2/10...Reassigned to Toledo by Detroit, 1/21/10... Assigned by Detroit, 10/28/10...Reassigned to Toledo by Detroit, 10/28/10...Reassigned from Toledo by Detroit, 12/22/10... Recasled by Detroit, 1/21/11... Assigned by Detroit, 1/24/11... Ressigned to Toledo by Detroit, 2/2/12... Reassigned from Toledo by Detroit, 2/2/12... Reassigned from Toledo by Detroit, 2/2/12... Reassigned from Toledo by Detroit, 2/27/12... Reassigned by Detroit, 2/27/12... Recalled by

3/5/12...Assigned by Detroit, 3/11/12...Recalled by Detroit, 3/16/12...Assigned by Detroit, 3/29/12...Assigned by Detroit, 9/14/12.

2011-12: Appeared in 19 games with Grand Rapids, posting a 3-8-1 record with a 3.68 goals against average, a 0.871 save percentage and one shutout...Registered a 29-save shutout in an 8-0 win on 11/11/11 at Hamilton... Suffered an ankle injury, 12/30/11 vs. Peoria, after making 27 saves on 29 shots...Made a season-high 32 saves in his next start, 2/4/12 vs. Hamilton...Saw action in two games with ECHL Toledo, going 1-1 with a 4.05 goals against average and a 0.879 save percentage...Recalled by Detroit on two occasions but did not appear in game action. 2010-11: Served as a "black ace" with Detroit during round one of the 2011 Stanley Cup Playoffs...Led all Griffins goalies with 44 games played...Led Grand Rapids in wins (20), saves (1,282) and save percentage (0.908)...Won his season debut with 37 saves in a 4-3 shootout win, 11/7/10 at Lake Erie...Won behind a season-high 42 saves, 1/13/11 at San Antonio...Set a career high with four straight victories, 2/27/11-3/8/11...Recorded his first AHL shutout with 36 saves, 3/8/11 at Peoria...Appeared in each of the Griffins' final 26 games as well as 33 of the last 34...Earned points in 15 of 18 decisions between 2/12/11-3/20/11 to fuel the Griffins' late-season playoff push...Became the Griffins' first rookie goaltender to start four games in five nights (2/16/11-2/20-11) and the first goaltender since Jimmy Howard to start three games in three nights (2/18/11-2/20/11) or four games in five nights...Began the season with ECHL Toledo but saw action in only eight games, posting a 3-4-1 record...Notched a 36-save shutout in his first game of the season, 10/15/10 at Wheeling...Steered aside 46 shots, 12/11/10 at Kalamazoo. 2009-10: Posted a 1-2-0 record with a 3.82 GAA in five games with Grand Rapids...Spent the majority of his rookie season with Toledo, earning a 15-18-0 record with two shutouts, a 3.63 GAA and a 0.891 save percentage in a team-high 37 games...Was perfect through five shootouts with the Walleye, tying for the ECHL lead in shootout winning percentage... Went 1-3 with a 3.88 GAA in four playoff games with Toledo. 2008-09: Made his AHL debut in the Griffins' final regular season game, stopping 33 of 38 shots in a 5-2 loss, 4/11/09 at Peoria...Appeared in 39 games with Notre Dame, leading the NCAA in wins (30) and shutouts (8) while ranking among the leaders with a 1.68 GAA (2nd), a 0.931 save percentage (T4th), 2,326:20 minutes played (6th) and a 0.808 winning percentage (2nd)...Placed among the CCHA's leaders in GAA (2nd), save percentage (2nd) and winning percentage (1st)...Set Notre Dame single-season records for wins, shutouts and save percentage (tied), helping him close out his college career with a school-record 59 victories and 12 shutouts (tied)...Chosen as the Fighting Irish's Most Valuable Player for the second straight campaign...Selected as a Hobey Baker Award candidate and CCHA Player of the Year finalist, in addition to earning All-CCHA honorable mention...Received CCHA Goaltender of the Week honors four times throughout the season (11/10/08, 12/15/08, 1/12/09, 3/2/09)...Named the CCHA Scholar-Athlete of the Year after being named to the Scholar-Athlete Team for the second year in a row, earning a 3.816 grade-point average while double-majoring in pre-med and anthropology...Registered a 20-game unbeaten streak (10/31/08-1/17/09), going 17-0-3 with three shutouts, a 1.36 GAA and a 0.944 save percentage...Posted a 4-0 mark with two shutouts, a 0.75 GAA and a 0.973 save percentage as Notre Dame followed up its CCHA regular season title with a playoff championship. 2007-08: Posted a 23-15-4 record with two shutouts, a 2.04 GAA and a 0.914 save percentage through 43 games to lead the Fighting Irish to the NCAA championship game, where they fell to Boston College, 4-1...Ranked among the NCAA's goaltending leaders in wins (T8th), GAA (8th) and minutes played (2,558:00, 2nd), while his games played (1st), wins (4th), GAA (3rd), minutes played (1st), save percentage (7th) and winning percentage (0.595, 4th) placed him among the CCHA's top netminders. 2006-07: Appeared in three games for the Fighting Irish, earning a 2-1-0 record with a 2.01 GAA and one shutout. 2005-06: Played nine games during his freshman year at Notre Dame, going 4-4-0 with a 3.25 GAA and one shutout. 2004-05: Logged 38 games for the Lincoln Stars, ranking among the USHL's goaltending leaders with 22 wins (5th), 2227:13 minutes played (6th), a 3.07 GAA (T12th), 988 saves (9th) and a 0.897 save percentage (15th)...Played for Team USHL in the USHL All-Star game.

Personal: Lives in Anchorage, Alaska...Married to Melissa...Has a dog named Ricco...Earned degrees in pre-med and anthropology at the University of Notre Dame...Has two siblings, Lauren and Chad, a Navy pilot...Best friend in hockey is Erik Condra...Greatest hockey memory is playing in the Frozen Four in 2008...Began playing hockey at the age of two...Hockey nickname is Pearceshow...Hockey idol as a youth was Grant Fuhr...Chose his jersey number because it was his number in college...Greatest influence on his hockey career is his father, who taught him to be a goalie in youth hockey...Plans to be a doctor after his playing career...First job was as a stable boy...Greatest personal obstacle he's overcome was moving away from his family to play hockey when he was 15...Proudest achievement is being an Academic All-American at Notre Dame...Favorite charity is the Boys & Girls Clubs of America... Most exciting thing he's done is drive the haul road featured on *Ice Road Truckers* to the top of Alaska...Most interesting fact about him is that he is a licensed private pilot...Played football growing up...Favorite foods are Alaskan fish and game meat...Favorite music artist is Brad Paisley...Favorite movies are Christopher Nolan's *Batman* trilogy...Favorite TV show is *Family Guy.*...Favorite website is Uncrate.com...Favorite vacation spot is Nushagak River, Alaska...Roots for the Dallas Cowboys...Enjoys flying, fishing and hunting.

AHL CAREER HIGHS

Games Played: 44, 2010-11

Wins: 20, 2010-11 Shutouts: 1, twice (MR: 2011-12) Consecutive Starts: 20, 2/16/11-3/26/11

Consecutive Games Played: 26, 2/16/11-4/10/11 Winning Streak: 4, 2/27/11-3/8/11 Losing Streak (Regulation): 4, 3/23/11-4/2/11

Winless Streak: 5, 3/23/11-4/2/11 Saves, Game: 42, 1/13/11 GR at SA Shots Faced, Game: 44, 1/13/11 GR at SA Goals Against, Game: 8, 11/27/10 GR at CHI

FIRSTS

AHL Game: 4/11/09 GR at PEO (2-5 L, 33 saves) AHL Shutout: 3/8/11 GR at PEO (3-0 W, 36 saves)

AHL Win: 1/8/10 GR at RCH (6-3 W, 32 saves)

				R	Regul	ar Sea	son			Play	offs		
Season	Team	League	GP	W	L	O/T	GAA	SO	GP	W	L	GAA	so
2004-05	Lincoln	USHL	38	22	10	4	3.07	0	2	0	1	6.06	0
2005-06	Notre Dame	CCHA	9	4	4	0	3.25	1					
2006-07	Notre Dame	CCHA	3	2	1	0	2.01	1					
2007-08	Notre Dame	CCHA	*43	23	15	4	2.04	2					
2008-09	Notre Dame	CCHA	*39	*30	6	3	1.68	*8					
	Grand Rapids	AHL	1	0	1	0	5.11	0					
2009-10	Toledo	ECHL	37	15	18	0	3.63	2	4	1	3	3.88	0
	Grand Rapids	AHL	5	1	2	0	3.82	0					
2010-11	Toledo	ECHL	8	3	4	1	4.13	1					
	Grand Rapids	AHL	44	20	15	5	2.89	1					
2011-12	Grand Rapids	AHL	19	3	8	1	3.68	1					
	Toledo	ECHL	2	1	1	0	4.05	0					
	GRIFFINS/AHL	TOTALS	69	24	26	6	3.81	2	0	0	0	0.00	0
	PRO TOTALS		116	43	49	7	3.41	5	5	1	3	3.88	0
*led leagu	e												

12 BRENT RAEDEKE

Center (REHD-eh-kee)

Height: 6'0" Weight: 195 Shoots: Left Born: 5/29/90 in Regina, Saskatchewan



Fourth season as a Griffin...Third year pro...Signed to a three-year entry-level contract by Detroit, 10/1/08...Assigned to Edmonton (WHL) by Detroit, 10/1/08...Reassigned from Edmonton (WHL) by Detroit, 3/31/09...Assigned to Edmonton (WHL) by Detroit, 9/14/09... Traded to Brandon by Edmonton (WHL) for Klarc Wilson, 12/30/09...Assigned by Detroit, 9/30/10...Recalled by Detroit, 4/11/11...Assigned by Detroit, 4/16/11...Assigned by Detroit, 10/1/11...Assigned by Detroit, 10/2/11...Assigned by Detroit, 9/14/12.

2011-12: Bested his AHL rookie season numbers in goals (11), assists (10), points (21) and penalty minutes (33) in 64 contests with the Griffins...Ranked among team leaders with 11 goals (T10th), one shorthanded goal (T2nd), two shorthanded points (T2nd) and a 0.102 shooting percentage (9th)...Recorded a career-high three points (2-1—3),

12/28/11 at Lake Erie, in a stretch that saw him record six points (3-3—6) in five contests, 12/16/11-12/30/11... Matched his career best with two late-season three-game point streaks, notching three points (2-1-3) in three games from 3/30/12-4/1/12 and recording three assists from 4/13/12-4/15/12. 2010-11: Served as a "black ace" with Detroit during round one of the 2011 Stanley Cup Playoffs...Notched 13 points (8-5—13) in 67 games during first full professional season with Grand Rapids...Scored his first two professional goals in his seventh game, 10/24/10 at Toronto...Recorded a second two-point game (1-1-2) and earned First Star honors, 3/13/11 at San Antonio... Registered a season-best two-game point streak, 2/4/11-2/5/11. 2009-10: Helped host Brandon reach the 2010 Memorial Cup Finals, where it lost to Windsor...Led the Wheat Kings to the WHL Eastern Conference finals and finished among the team's playoff leaders with five goals (4th), seven assists (T6th), 12 points (T4th) and a plus-4 rating (T3rd)...Began his final WHL season with Edmonton, finishing among the team's leaders with 16 goals (4th), 15 assists (7th), 31 points (5th), 60 penalty minutes (T6th) and a plus-4 rating (T1st) despite appearing in just 39 games...Was traded to Brandon mid-season, tallying 25 points (7-18—25) and 35 PIM in 33 contests...Set personal bests with a combined 23 goals, 56 points, 95 PIM and 72 games played (tied). 2008-09: Made his Griffins debut, 4/3/09 at Hamilton, and appeared in two games for Grand Rapids upon the conclusion of his WHL season...Logged 70 games with Edmonton and ranked among team leaders with 19 goals (T3rd), a career-high 36 assists (T2nd), 55 points (T3rd) and 80 PIM (4th)...Tied for the team lead with two points (1-1-2) in four playoff contests with the Oil Kings. 2007-08: Set a personal high by playing in 72 games for Edmonton during his rookie WHL campaign, ranking among the team's leaders with 15 goals (T4th), 16 assists (T6th) and 31 points (T5th).

Personal: Lives in Regina, Saskatchewan...Has one sister...Best friend in hockey is Jeff Lee...Greatest hockey memory is playing in the Memorial Cup final in 2010...Began playing hockey at the age of four...Hockey nicknames are Rex and Rads...Hockey idol as a youth was Doug Gilmour...Chose his jersey number because it's his mother's favorite number...Greatest influence on his hockey career is his father, his mentor and coach...Plans to stay involved in hockey after his playing career...First job was as a laborer at a lumberyard...Greatest personal obstacle he's overcome is going undrafted...Proudest achievement is signing with the Red Wings as a free agent in 2008...Most exciting thing he's done is attend a hockey camp in Sweden in 2009...If he could trade occupations for one day, he would be a country musician...Played football, lacrosse and baseball growing up...Once met Reba McIntyre...Favorite foods are steak and hummus...Favorite music artists are the Dave Matthews Band and the Goo Goo Dolls...Favorite movie is *The Shawshank Redemption*...Favorite TV shows are *Breaking Bad* and *Dexter*... Favorite website is tsn.ca...Favorite book is *The Shack* by William P. Young...Favorite vacation spot is Kelowna, Pirtish Columbia...Roots for the CFL's Saskatchewan Roughriders...Enjoys watching football, playing guitar and playing NHL and Call of Duty video games.

AHL CAREER HIGHS

Games Played: 67, 2010-11 Goals: 11, 2011-12 Assists: 10, 2011-12

Points: 21, 2011-12 PIM: 33, 2011-12

Goal Streak: 2, 12/21/11-12/28/11

Assist Streak: 3, 4/13/12-4/15/12

Point Streak: 3, three times (MR: 4/13/12-4/15/12) Goals, Game: 2, twice (MR: 12/28/11 GR at LE) Assists, Game: 1, 15 times (MR: 4/15/12 GR at HAM)

Points, Game: 3, 12/28/11 GR at LE PIM, Game: 7, 1/8/11 GR at RFD

FIRSTS

AHL Game: 4/3/09 GR at HAM
AHL Goal: 10/24/10 GR at TOR (Jussi Rynnas)
AHL Point: 10/24/10 GR at TOR (goal)

				Regul	lar Se	ason				Playo	offs	
Season	Team	League	GP	Ğ	Α	PTS	PIM	GP	G	A	PTS	PIM
2005-06	Regina	SAHA	41	7	7	14	36	2	0	0	0	0
2006-07	Regina	SAHA	40	16	20	36	74	1	1	0	1	0
2007-08	Edmonton	WHL	72	15	16	31	62					
2008-09	Edmonton	WHL	70	19	36	55	80	4	1	1	2	6
	Grand Rapids	AHL	2	0	0	0	0					
2009-10	Edmonton	WHL	39	16	15	31	60					
	Brandon	WHL	33	7	18	25	35	15	5	7	12	16
2010-11	Grand Rapids	AHL	67	8	5	13	17					
2011-12	Grand Rapids	AHL	64	11	10	21	33					
	GRIFFINS/AHL/F	RO TOTALS	133	19	15	34	50	0	0	0	0	0





Center (SHAY-han)

Height: 6'2" Weight: 212 Shoots: Left Born: 12/7/91 in St. Catharines, Ontario Drafted: Detroit's 1st choice, 21st overall, in 2010 NHL Entry Draft



Second season as a Griffin...First year pro...Signed to an amateur tryout, 3/20/12... Released from tryout, 4/5/12...Signed to a three-year entry-level contract by Detroit, 4/5/12...Assigned by Detroit, 9/14/12.

2011-12: Joined the Griffins on a tryout after concluding his junior year with Notre Dame, recording two points (1-1—2) in seven games...Made his professional debut, 3/22/12 at San Antonio...Tallied his first two AHL points, 3/31/12 vs. Oklahoma City... Made his NHL debut with the Red Wings in the team's final regular season contest, 4/7/12 vs. Chicago, recording four penalty minutes and three shots...Notched a career-best 25 points (9-16—25) in 37 games in his final season with the Fighting Irish...Finished as a runner-up to current Griffin Luke Glendening (Michigan) for the CCHA Best Defensive Forward award...Ranked among team leaders with nine goals (4th), 16 assists (3rd), five

power play goals (T3rd) and one shorthanded goal (2nd)...Opened the season with a pair of two-point games while recording 12 points (4-8—12) in his first 10 games overall, 10/14/11-11/15/11...Registered 21 points (7-14—21) in the team's first 20 games, 10/14/11-17/12...Notched a season-high three points (2-1—3), 1/7/12 at Minnesota. 2010-11: Notched 22 points (5-17—22) in 40 games with the Fighting Irish as a sophomore...Finished seventh on the team in scoring...Recorded assists in each of the team's first three games, 10/8/10-10/14/10...Racked up a collegiate career-high four points (1-3—4), 1/7/11 at Northern Michigan...Contributed four multi-point games overall...Tallied five points (2-3—5) in a five-game stretch, 3/13/11-3/27/11, to help Notre Dame earn a spot in the NCAA Frozen Four, where it lost in the semifinal round to eventual champion Minnesota-Duluth. 2009-10: Recorded 17 points (6-11—17) for Notre Dame as one of the youngest players in the NCAA, beginning his collegiate career at the age of 17... Tied for fourth on the team with three power play goals and ranked second with 96 shots...Tied for the team lead in scoring by freshman...Scored his first collegiate goal in his first game, 10/9/09 vs. Alabama-Huntsville...Racked up an early-season five-game point streak, with five points (1-4—5) from 11/14/09-11/27/09. 2008-09: Logged 40 games for St. Catharines in Canada's junior B ranks and recorded a team-high 73 points (27-46—73)...Honored with the Ontario Hockey Association Junior B Top Prospects Award following the season in a presentation at the Hockey Hall of Fame in Toronto.

Personal: Lives in St. Catharines, Ontario...Has two dogs, Rikar and Gilly...Has one sister, Karli, who rowed at the University of Texas...Related to Rocky DiPietro, a Hall of Fame CFL player...Best friend in hockey is Taylor Beck... Greatest hockey memory is making the Frozen Four with Notre Dame...Began playing hockey at the age of four... Hockey nickname is Riles...Hockey idols as a youth were Peter Forsberg and Steve Yzerman...Chose his jersey number in honor of Yzerman and Joe Sakic because they were two great leaders...Plans to coach or teach after his playing career...First job was teaching children to skate...Proudest achievement is playing his first game with the Red Wings...Favorite charitable causes are ones that help sick children...Most exciting thing he's done is go mountain climbing in Colorado...If he could trade occupations for one day, he would be a singer/songwriter... Played basketball, lacrosse and soccer growing up...Favorite foods are pizza and chicken wings...Favorite music artist is John Mayer...Favorite movie is *End of Watch*...Favorite TV show is *Wake Brothers*...Favorite websites are Facebook and Twitter...Roots for the University of Notre Dame...Enjoys watching football and basketball.

AHL CAREER HIGHS

Games Played: 7, 2011-12 Goals: 1, 2011-12

Assists: 1, 2011-12 Points: 2, 2011-12 PIM: n/a Goal Streak: n/a Assist Streak: n/a Point Streak: n/a

Goals, Game: 1, 3/31/12 GR vs. OKC Assists, Game: 1, 3/31/12 GR vs. OKC Points, Game: 2, 3/31/12 GR vs. OKC

PIM, Game: n/a

FIRSTS

AHL Game: 3/22/12 GR at SA NHL Game: 4/7/12 DET vs. CHI

AHL Point: 3/31/12 GR vs. OKC (assist)

AHL Goal: 3/31/12 GR vs. OKC (Yann Danis)

NHL Goal: n/a

				Regul	ar Se	ason				Playe	offs	
Season	Team	League	GP	Ğ	Α	PTS	PIM	GP	G	À	PTS	PIM
2007-08	St. Catharines	ON-Jr. B	45	22	39	61	39	16	5	10	15	14
2008-09	St. Catharines	ON-Jr. B	40	27	46	73	55	11	8	5	13	30
2009-10	Notre Dame	CCHA	37	6	11	17	22					
2010-11	Notre Dame	CCHA	40	5	17	22	28					
2011-12	Notre Dame	CCHA	37	9	16	25	24					
	Grand Rapids	AHL	7	1	1	2	0					
	Detroit	NHL	1	0	0	0	4					
	NHL TOTALS		1	0	0	0	4	0	0	0	0	0
	GRIFFINS/AHL 1	OTALS	7	1	1	2	0	0	0	0	0	0
	PRO TOTALS		8	1	1	2	4	0	0	0	0	0



7 BRENDAN SMITH

Defenseman

Height: 6'2" **Weight:** 204 **Shoots:** Left **Born:** 2/8/89 in Mimico, Ontario **Drafted:** Detroit's 1st choice, 27th overall, in 2007 NHL Entry Draft



Third season as a Griffin...Third year pro...Signed to a three-year entry-level contract by Detroit, 5/27/10...Assigned by Detroit, 10/3/10...Recalled by Detroit, 4/11/11...Assigned by Detroit, 10/1/11...Recalled by Detroit, 10/1/11...Assigned by Detroit, 10/12/11...Assigned by Detroit, 10/16/11...Recalled by Detroit, 11/3/11... Assigned by Detroit, 11/4/11...Recalled by Detroit, 11/13/11...Assigned by Detroit, 11/23/11...Recalled by Detroit, 3/25/12...Recalled by Detroit, 4/16/12...Assigned by Detroit, 9/14/12.

2011-12: Bested his AHL rookie point totals with 34 (10-24—34) in 57 games...Led the team's defensemen in scoring and ranked among team leaders with 24 assists (8th), 34 points (8th), 90 penalty minutes (4th), three power play goals (T5th), 10 power play assists (3rd), two shorthanded goals (1st), four shorthanded points (1st), four game-winning

goals (T1st) and three shootout goals (2nd)...Recorded his first point of the season and scored the shootoutwinning goal, 10/22/11 at Oklahoma City...Enjoyed a five-game point streak, 11/29/11-12/10/11, picking up seven points (3-4—7) in that stretch...Bested that streak and set a new career-high with a seven-game run, tallying nine points (3-6—9) from 1/20/12-2/4/12...Contributed points in 10 of 11 games overall, registering 12 points (4-8—12) from 1/20/12-2/15/12...Recorded eight multi-point games overall...Also logged 14 games in the NHL, picking up seven points (1-6—7)...Made his NHL debut, 11/17/11 at San Jose, and tallied his first NHL point in his second game, 11/19/11 at Los Angeles...Scored his first NHL goal, 3/2/12 vs. Minnesota...Recorded his first NHL multi-point game with a pair of assists, 3/19/12 vs. Washington, 2010-11: Served as a "black ace" with Detroit during the 2011 Stanley Cup Playoffs...Named to the 2010-11 AHL All-Rookie Team...Racked up 32 points (12-20—32) in 63 games for the Griffins, finishing second among the team's defensemen in scoring and notching the third-highest point total in franchise history for a first-year blueliner...Produced three different four-game point streaks, the most productive of which occurred from 10/24/10-11/5/10 when he had seven points (3-4—7)...Became the first rookie defenseman in franchise history to be selected to the AHL All-Star Game, though he did not participate due to injury...Led all Griffins defensemen in goals (12), power play goals (5) and game-winning goals (4)...Led all AHL rookie defensemen in goals and tied for second among AHL blueliners in game-winning goals. 2009-10: Named to the WCHA First All-Star Team, the NCAA West First All-American Team, and the NCAA Championship All-Tournament Team...Chosen as a top-10 finalist for the Hobey Baker Award...Named the WCHA Defensive Player of the Year... Helped lead the Wisconsin Badgers to the NCAA title game in Detroit as a junior, losing to Boston College...Had a career year, leading all NCAA defensemen and tying for second overall in the WCHA with 52 points (15-37—52) in 42 games...Placed among the team's leaders in goals (3rd), assists (2nd), points (T2nd), penalty minutes (76, 1st), power play goals (11, 2nd) and game-winning goals (four, T1st)...Set collegiate highs for games played, goals, assists, points and PIM...Was a three-time winner of the WCHA Defensive Player of the Week honor...Was the

first Wisconsin blueliner to record 50 points since the 1989-90 campaign. 2008-09: Ranked among the Badgers' leaders with nine goals (T6th), 14 assists (6th), 23 points (T7th), 75 PIM (2nd) and nine power play goals (2nd) in 31 contests...Led Wisconsin defensemen in goals and ranked second in points despite missing nine games with a broken wrist. 2007-08: Tied for second among Wisconsin freshmen with 12 points (2-10—12) in 22 games...Finished fourth among team defensemen in assists...Missed 18 contests due to injury. 2006-07: Helped St. Michael's reach the OPJHL semifinals, pacing Buzzers defensemen in all scoring categories and ranking among the team's leaders with six goals (5th), 14 assists (2nd) and 20 points (T2nd) in 16 postseason contests...Also led team blueliners in each point category during the regular season, with 36 points (12-24-39) through 39 games...Ranked among the team's overall leaders in goals (T8th), assists (T4th) and points (6th)...Placed fourth on the team with 90 PIM...Skated for the South East All-Star Team at the OPJHL All-Star Game...Named to the Ontario Hockey Association Top Prospect Team. 2005-06: Helped lead St. Michael's to



Photo by Mark Newman

an OPJHL championship, earning six points (1-5—6) and 44 PIM in 17 playoff outings...Logged 39 regular season contests with the Buzzers, totaling 26 points (5-21—26) and 55 PIM...Placed second among team defensemen in both assists and points.

Personal: Lives in Mimico, Ontario...Studied sociology at the University of Wisconson...Has two brothers, Reilly, who plays in the Dallas Stars organization, and Rory, who plays professional lacrosse in Colorado...Best friend in hockey is Cory Emmerton...Greatest hockey memories are scoring two goals during an outdoor game with Wisconsin and being drafted by the Red Wings...Began playing hockey at the age of four as a forward...Hockey nicknames are Smitty and Cowboy...Hockey idol as a youth was Bobby Orr...Chose his jersey number because it's lucky and it's his mother's favorite number...Greatest influence on his hockey career is his father...Plans to coach or teach after his playing career...Greatest personal obstacle he's overcome is getting cut from the Canadian World Junior Championship team twice...Favorite charitable cause is breast cancer...Most exciting thing he's done is climb a mountain or go bear hunting...Most interesting fact about him is that he competed in chess tournaments when he was younger...If he could trade occupations for one day, he would trade with professional golfer Rory McIlroy...Played lacrosse and basketball growing up...Once met Zach Efron...Favorite foods are pasta and chicken wings...Favorite music artist is Zach Brown...Favorite movie is Step Brothers...Favorite TV show is Sons of Anarchy... Favorite website is ESPN Fantasy Football...Favorite author is JK Rowling...Favorite vacation spot is Cape Breton, Nova Scotia...Roots for the Wisconsin Badgers and Green Bay Packers...Enjoys watching lacrosse and football and playing pool and cards.

AHL CAREER HIGHS

Games Played: 63, 2010-11 Goals: 12, 2010-11

Assists: 24, 2011-12 Points: 34, 2011-12 PIM: 124, 2010-11

Goal Streak: 3, 10/29/10-11/5/10

Assist Streak: 3, twice (MR: 1/20/12-1/25/12) Point Streak: 7, 1/20/12-2/4/12

Goals, Game: 1, 22 times (MR: 2/22/12 GR vs. HAM) Assists, Game: 2, 10 times (MR: 3/30/12 GR vs. CHA) Points, Game: 2, 16 times (MR: 3/30/12 GR vs. CHA)

PIM, Game: 26, 2/26/11 GR at LE

FIRSTS

			Regular Season GP G A PTS PIM 66 22 63 85 120 39 5 21 26 55 39 12 24 36 90 22 2 10 12 26 31 9 14 23 75 42 15 37 52 76 63 12 20 32 124 57 10 24 34 90 14 1 6 7 13 14 1 6 7 13 120 22 44 66 214						Playo	offs		
Season	Team	League	GP	Ğ	Α	PTS	PIM	GP	G	À	PTS	PIM
2004-05	Toronto	GTHL	66	22	63	85	120					
2005-06	St. Michael's	OPJHL	39	5	21	26	55	17	1	5	6	44
2006-07	St. Michael's	OPJHL	39	12	24	36	90	16	6	14	20	30
2007-08	Wisconsin	WCHA	22	2	10	12	26					
2008-09	Wisconsin	WCHA	31	9	14	23	75					
2009-10	Wisconsin	WCHA	42	15	37	52	76					
2010-11	Grand Rapids	AHL	63	12	20	32	124					
2011-12	Grand Rapids	AHL	57	10	24	34	90					
	Detroit	NHL	14	1	6	7	13					
	NHL TOTALS							0	0	0	0	0
	GRIFFINS/AHL 1	TOTALS					214	0	0	0	0	0
	PRO TOTALS		134	23	50	73	227	0	0	0	0	0

27 TOMAS TATAR

Left Wing (toh-MAHS tah-TAHR)

Height: 5'10" **Weight:** 186 **Shoots:** Left **Born:** 12/1/90 in Ilava, Slovakia **Drafted:** Detroit's 2nd choice, 60th overall, in 2009 NHL Entry Draft



Fourth season as a Griffin...Fifth year pro...Ranks among the Griffins' all-time leaders with 64 goals (9th), 83 assists (10th), 147 points (9th) and 10 game-winning goals (79th)... Assigned by Detroit, 9/24/09...Signed to a three-year entry-level contract by Detroit, 9/25/09...Reassigned to Slovakian National Junior Team by Detroit, 12/15/09...Reassigned from Slovakian National Junior Team by Detroit, 1/6/10...Reassigned to Slovakian National Team by Detroit, 1/12/10...Assigned by Detroit, 19/30/10...Recalled by Detroit, 10/3/10...Recalled by Detroit, 12/31/10...Assigned by Detroit, 1/15/11...Recalled by Detroit, 1/15/11...Recalled by Detroit, 1/15/11...Recalled by Detroit, 1/16/12...Reassigned by Detroit, 1/16/12...Reasligned by Detroit, 2/17/12...Recalled by Detroit, 2/16/12...Reassigned to Slovakian National Team by Detroit, 4/22/12...Assigned by Detroit, 9/14/12...Reassigned to SHK 37 Piestany (Slovakia) by Detroit, 9/20/12...Reassigned from

SHK 37 Piestany by Detroit, 10/8/12.

2011-12: Served as a "black ace" with Detroit during the 2012 Stanley Cup Playoffs...Tied with Jamie Johnson and Gustav Nyquist for the Griffins scoring lead with 58 points (24-34—58) in 76 games...One of three players to play in every game...Led the team in goals and shots (224) and ranked among team leaders with 34 assists (5th), three power play goals (5th), eight power play assists (5th), two game-winning goals (T5th) and a 0.107 shooting percentage (6th)...Tied for 23rd in the AHL in points and tied for 11th in shots...Notched four multi-point games over a six-game span, picking up nine points (2-7—9), 11/18/11-11/29/11...Tallied a season-high three points (1-2— 3), 11/27/11 vs. Oklahoma City, and matched that on 4/10/12 at Rochester (2-1—3)...Tallied seven points (2-5—7) during a five-game point streak, 12/9/11-12/16/11...Became the 15th player in Griffins history to hit 50 career goals, 1/6/12 at Abbotsford...Finished the season with on a career-best seven-game point streak, logging nine points (5-4—9) from 4/4/12-4/15/12...Placed third on the team with 15 multi-point games, including three two-goal games, which matched a career high...Joined Slovakia for the World Championship in Finland and Sweden, tying for sixth on the team with five points (2-3-5) in 10 games. 2010-11: Served as a "black ace" with Detroit during the 2011 Stanley Cup Playoffs...Scored a goal in his NHL debut on his first shot, 12/31/10 vs. NY Islanders...Appeared in nine games with the Red Wings...Ranked second on the Griffins in scoring with 57 points (24-33—57) in 70 games... Placed among team leaders with 24 goals (T2nd), 33 assists (2nd), a plus-14 rating (3rd), six power play goals (T3rd) and five game-winning goals (1st)...Set a franchise record for points in one game with seven (2-5-7), 11/27/10 at Chicago, becoming the first AHL player to score seven points in a game since Chicago's Jason Krog accomplished the feat on 11/4/06...Also set a franchise record that night with a plus-seven rating while tying marks for assists in a game (5), points in a period (4, 2nd), and assists in a period (3, 2nd). 2009-10: Played for Slovakia at the World Junior Championship in Saskatoon, Saskatchewan, ranking among the team's leaders with three goals (2nd), two assists (T4th), five points (T3rd) and a plus-two rating (1st) through six games...Also made his debut with Slovakia's World Championship squad in Germany at season's end, tying for second on the team with two goals and fifth with two points in six games...As the AHL's youngest player, he logged 58 games with Grand Rapids and registered 32 points (16-16--32) to lead the Griffins' rookies in scoring... Tied for fifth on the squad with 16 goals and third with three game-winning goals (T3rd)...Became the first Detroit draft pick to begin the season with the Griffins in the same year he was drafted...Earned an assist in his Griffins debut, 10/18/09 at San Antonio...Scored his first AHL goal, 10/29/09 vs. Houston...Had three multi-point games during a season-high five-game point streak (4-5—9). 11/20/09-11/28/09, which included a season-high four-game goal streak, 11/21/09-11/28/09...Netted the first twogoal game of his career, 4/2/10 at Abbotsford...Scored on one of two shootout attempts. 2008-09: Appeared in 48 games with Zvolen during his first season in Slovakia's ExtraLiga, recording 15 points (7-8—15) and 20 penalty minutes...Tallied eight points (5-3-8) and four PIM through 13 playoff contests...Led Slovakia to a fourth-place finish at the World Junior Championship, leading his team and tying for fourth overall in the tournament with 11 points (7-4—11) in seven outings...His seven goals during the tournament placed second only to Russia's Nikita Filatov. 2007-08: While playing for Dukla Trencin's junior squad, he racked up 76 points (41-35—76) in just 42 games while setting a personal best for goals. 2006-07: Set career highs with 44 assists and 77 points in 48 games for Dukla Trencin in Slovakia's under-18 circuit.

Personal: Hometown is Dubnica, Slovakia...Best friend in hockey is former Griffin and current Red Wing Jan Mursak...Greatest hockey memory is representing Slovakia at the 2009 World Junior Championship and helping them to a fourth-place finish...Hockey idols as a youth were Pavel Bure and Steve Yzerman...Began playing hockey at the age of six...Plans to be a businessman after his playing career...Greatest obstacle overcome in his career was a separated shoulder...Proudest professional achievement was scoring his first NHL goal in his first game with the Red Wings...Favorite charitable cause is any involving a children's hospital...Most interesting fact about him is that he has a large tiger tattoo on his arm...Also speaks Slovak...Played soccer and tennis growing up...Once met Kid Rock...Favorite food is steak...Favorite TV show is *How I Met Your Mother*...Favorite web site is Facebook... Enjoys watching tennis.

AHL CAREER HIGHS

Games Played: 76, 2011-12 Goals: 24, twice (MR: 2011-12)

Assists: 34, 2011-12 Points: 58, 2011-12

PIM: 45, twice (MR: 2011-12) Goal Streak: 4, 11/21/09-11/28/09

ANL CAREER HIGHS

Assist Streak: 3, twice (MR: 11/27/11-12/2/11)

Point Streak: 7, 4/4/12-4/15/12

Goals, Game: 2, eight times (MR: 4/10/12 GR at RCH)

Assists, Game: 5, 11/27/10 GR at CHI Points, Game: 7, 11/27/10 GR at CHI PIM, Game: 15, 11/24/10 GR at TOR

FIRSTS

AHL Game: 10/18/09 GR at SA AHL Point: 10/18/09 GR at SA (assist) AHL Goal: 10/29/09 GR vs. HOU (Wade Dubielewicz) NHL Game: 12/31/10 DET vs. NYI NHL Point: 12/31/10 DET vs. NYI (goal)

NHL Goal: 12/31/10 DET vs. NYI (Dwayne Roloson)

			Regular Season				Playoffs					
Season	Team	League	GP	Ğ	Α	PTS	PIM	GP	G	Á	PTS	PIM
2004-05	Dubnica	Svk-U18	1	0	0	0	0					
2005-06	Dubnica	Svk-U18	43	11	15	26	18					
2006-07	Dubnica	Svk-Jr.	6	3	0	3	2					
	Dukla Trencin	Svk-U18	48	33	44	77	42					
2007-08	Dukla Trencin	Svk-U18	4	9	4	13	0					
	Dukla Trencin	Svk-Jr.	42	41	35	76	32					
2008-09	HC 07 Detva	Slovak-2	1	1	1	2	2					
	HKm Zvolen	Slovakia	48	7	8	15	20	13	5	3	8	4
2009-10	Grand Rapids	AHL	58	16	16	32	12					
2010-11	Grand Rapids	AHL	70	24	33	57	45					
	Detroit	NHL	9	1	0	1	0					
2011-12	Grand Rapids	AHL	76	24	34	58	45					
	NHL TOTALS		9	1	0	1	0	0	0	0	0	0
	GRIFFINS/AHL T	OTALS	204	64	83	147	102	0	0	0	0	0
	PRO TOTALS		261	72	91	163	122	13	5	3	8	4



Griffins NKL Affiliate



DETROIT RED WINGS

600 Civic Center Drive Detroit, MI 48226 www.detroitredwings.com Phone: (313) 394-7000 Fax: (313) 567-0296

Media Hotline: (313) 396-7599 Press Box: (313) 396-7957



Owner/Governor

Owner/Secretary-Treasurer
President and CEO Ilitch Holdings/

Alternate Governor

Senior Vice President/Alternate Governor

Executive Vice President/General Manager Vice President/Assistant General Manager

Assistant General Manager/ Hockey Administration

Advisor to Hockey Operations

Special Assistant to the General Manager

Director of Player Development President Olympia Entertainment/

Alternate Governor

Vice President General Counsel/ Alternate Governor

Head Coach Associate Coach Assistant Coach

Assistant Coach – Video Goaltending Coach

Goaltending Development Coach

Director of Pro Scouting

Pro Scouts

Director of Amateur Scouting

Amateur Scouts

Amateur Scout – Michigan Director of European Scouting

European Scouts

Part-Time Scout
Executive Assistant
Head Athletic Therapist
Head Equipment Manager
Assistant Athletic Therapist
Assistant Equipment Managers
Team Masseurs

Senior Director of Communications

Media Relations Manager Public Relations Coordinator Community Relations Manager Radio Announcers, 97.1 FM The Ticket

TV Announcers, Fox Sports Detroit

Home Arena (Capacity)

Mike Ilitch Marian Ilitch

Christopher Ilitch Jim Devellano Ken Holland

Ryan Martin Chris Chelios Kris Draper Jiri Fischer

Jim Nill

Tom Wilson

Robert E. Carr Mike Babcock Tom Renney Bill Peters Keith McKittrick Jim Bedard Chris Osgood

Glenn Merkosky, Bruce Haralson, Kirk Maltby

Joe McDonnell

Mark Howe

Mark Leach, Jeff Finley, David Kolb, Mario Marois

Sam Lites

Hakan Andersson

Vladimir Havluj, Ari Vouri,

Nikolai Vakourov Marty Stein Kim Brodie Piet Van Zant Paul Boyer Russ Baumann

John Remejes, Dan Kerstetter Sergei Tchekmarev, Ainars Treiguts

John Hahn Todd Beam Richard Bowness Christy Hammond Ken Kal, Paul Woods

Ken Daniels, Mickey Redmond Joe Louis Arena (20,066)



Ken Holland Executive Vice President/ General Manager



Mike Babcock Head Coach

2012-13 DETROIT RED WINGS SCHEDULE

12 16 18 20 22 23 26	NASHVILLE Buffalo St. Louis Chicago VANCOUVER Columbus SAN JOSE	7:30 7:00 8:00 8:30 6:00 7:00 7:00	NHLN NBCSN, TSN2 NHLN		BOSTON PHOENIX @ Nashville LOS ANGELES NY ISLANDERS COLUMBUS @ Carolina @ Pittsburgh @ Ottawa	7:30 7:30 8:00 7:30 7:30 7:00 7:00 7:00 7:00	NBCSN, TSN2	17 19 21 22 25 27 28	Minnesota Chicago New Jersey ANAHEIM Los Angeles Anaheim San Jose	7:30 8:30 7:00 7:30 10:30 10:00 10:30	NBC NBCSN, TSN2 NHLN
27	@ Winnipeg	7:00	CBC		III A DV				RCH		
30	@ Vancouver	10:00	TSN	JAN 1	NUARY TORONTO	1:00	NBC, CBC,	3	CHICAGO	7:30	NBC, NBCSN
NO	VEMBER			'	TORONTO	1.00	RDS	6 8	EDMONTON @ Columbus	7:30 7:00	TSN
1	@ Calgary	9:30		4	NASHVILLE	7:30	NHLN	9	COLUMBUS	7:00	
3	@ Edmonton	3:30		6	@ Chicago	8:00	NBCSN, TSN2	13	@ Calgary	9:30	TSN
6	EDMONTON	7:30		9	@ San Jose	10:30		15	@ Edmonton	9:30	TSN
9	CALGARY	7:30		12		10:30		16	@ Vancouver	10:00	CBC
10	MINNESOTA	7:00		13	@ Anaheim	8:00		18	ANAHEIM	7:30	
13	DALLAS	7:30	NBCSN,	15	@ Phoenix	9:00		20	NY RANGERS	7:30	NBCSN
			TSN2	17	VANCOUVER	7:30		22	DALLAS	7:30	
15	NEW JERSEY	7:30		20	@ St. Louis	7:30	NBC, NBCSN,	24	@ Colorado	8:00	
17	@ Minnesota	8:00	NDCCN	22	CALGARY	7:30	TSN2	26	NASHVILLE	7:30	
19	PITTSBURGH	7:30	NBCSN, TSN2	22 30	MONTREAL	7:30	NBCSN, TSN,	28	@ Nashville	8:00	
21	ST. LOUIS	7:30	1311/2	30	WONTREAL	7.30	RDS	29	@ Dallas	8:00	NHLN
23	@ Florida	7:30					ND3	31	CHICAGO	7:30	NBC,
24	@ Tampa Bay	7:00		FEB	RUARY						NBCSN, TSN
27	PHOENIX	7:30		1	ST. LOUIS	7:30		AP	RIL		
29	LOS ANGELES	7:30	NHLN	2	@ Philadelphia		NHLN	2	@ Columbus	7:00	
	CELIDED			5	COLUMBUS	7:30		5	WINNIPEG	7:30	
	CEMBER SAN JOSE	7:00		7	@ Phoenix	9:00		7	ST. LOUIS	7:30	NBC,
1 4	COLORADO	7:30		8	@ Dallas	8:00					NBCSN, TSN2
7	WASHINGTON			10	@ St. Louis	7:30	NBC, NBCSN	9	MINNESOTA	7:30	
,	WASHINGTON	7.50		13	CHICAGO	7:30	NBCSN, TSN2 NHLN	11	@ Nashville	8:00	
				15	COLORADO	7:30	INITLIN	13	@ Colorado	3:00	

NBC will select games for exclusive national broadcast 15 days prior.

Games broadcast locally on WBBL 107.3 FM.

Griffins ECK. EAffiliate



TOLEDO WALLEYE

406 Washington Street Toledo, OH 43604 www.toledowalleye.com Phone: (419) 725-9255

Fax: (419) 725-4368



President/General Manager Joe Napoli Chief Financial Officer Assistant GM/ Director of Corporate Partnerships Neil Neukam Erik Ibsen Assistant GM/Ticket Sales & Operations Chief Marketing Officer Head Coach/Director of Hockey Operations Nick Vitucci Assistant Coach Athletic Trainer **Equipment Manager**

Head Scout/ Assistant Director of Player Personnel Associate Head Scout

Manager, Online Marketing & Ticket Sales Nathan Steinmetz Broadcasters:

Manager of Community Relations

Home Arena (Capacity) Flagship Radio Station

Pam Alspach

Kim McBroom

Dan Watson Brad Fredrick Dave Aleo

Ed Burkholder Mike Bukator

Matt Melzak, Ryan Schuiling Cheri Pastula

Huntington Center (7,431) Fox Sports Radio 1230 WCWA



Joe Napoli President/ General Manager



Nick Vitucci Head Coach! Director of Hockey Operations

7:00

7:05

8:15

2012-13 TOLEDO WALLEYE SCHEDULE

13 19 20 26	@ Kalamazoo @ Trenton @ Trenton	7:05					
NO	VEMBER						
1 2 3 7 9 10 11 16 17 21 23	@ Wheeling FORT WAYNE EVANSVILE FORT WAYNE @ Wheeling WHEELING SOUTH CAROLINA @ Fort Wayne WHEELING @ Cincinnati	10:35 a.m. 7:00 7:05 \$ 5:05 8:00 7:05 7:35 7:35 7:35 7:30 3:00					
DECEMBER							
1	CINCINNATI	7:05					

6.00

@ Evansville

@ Evansville

8 12 15 16 21 22 27 28 29 31	@ Kalamazoo WHEELING EVANSVILLE FLORIDA @ Greenville @ Greenville @ Fort Wayne CINCINNATI KALAMAZOO @ Fort Wayne	7:30 7:05 7:05 5:05 7:00 7:00 7:30 7:05 7:05 7:30
JAN 4 5 6 9 11 12 18 19 25 26 27 31	ORLANDO KALAMAZOO @ Florida @ Florida @ Florida @ Fort Wayne @ Evansville KALAMAZOO	7:30 7:05 5:05 7:30 7:30 7:00 8:00 8:15 7:05 7:05 5:05 7:35
FEE 1 2		7:05 7:05

15	@ Kalamazoo	7:30
16	KALAMAZOO	7:05
17	FORT WAYNE	5:05
22	WHEELING	7:05
23	FORT WAYNE	7:05
24	CINCINNATI	5:05
27	@ Fort Wayne	7:30
28	@ Evansville	8:15
	RCH	
2		7:05
3	TRENTON	5:05
8	@ Cincinnati	7:35
9	@ Kalamazoo	7:30
13	GREENVILLE	7:05
15	@ Wheeling	7:00
16	WHEELING	7:05
17	WHEELING	5:05
20	EVANSVILLE	7:05
22	@ Kalamazoo	7:30
23	READING	7:05
24	READING	5:05
27	@ Fort Wayne	7:30
29	@ Wheeling	7:00

@ Greenville

@ Evansville

13

@ South Carolina

Lord Stanley and the Griffins
Twenty-four Griffins players have had their names engraved on the Stanley Cup at some point during their careers, including 14 who earned the honor after playing for Grand Rapids. The names of Griffins alums were added to the Cup in four of the last five years and in six of the last eight seasons, with 2012 (Los Angeles) and 2007 (Anaheim) being the only exceptions during that span. In addition, assistant coach Jim Paek won a pair of Cups with the Pittsburgh Penguins in 1991 and 1992.

Player	Position	Stanley Cups	Griffins Season(s)
*Kevyn Adams	C	1 (2006 Carolina)	1996-97
*Dmitry Afanasenkov	LW	1 (2004 Tampa Bay)	2001-02
Chris Chelios	D	3 (1986 Montreal, 2002 and 2008 Detroit)	2008-09
Danton Cole	RW/C	1 (1995 New Jersey)	1996-00
Aaron Downey	RW	1 (2008 Detroit)	2008-09
*Mark Eaton	D	1 (2009 Pittsburgh)	2004-05
*Valtteri Filppula	C	1 (2008 Detroit)	2005-07
*Darren Helm	C	1 (2008 Detroit)	2007-09
*Jiri Hudler	F	1 (2008 Detroit)	2003-06
*Chris Kelly	C	1 (2011 Boston)	2001-02
*Tomas Kopecky	LW	2 (2008 Detroit, 2010 Chicago)	2002-06
*Niklas Kronwall	D	1 (2008 Detroit)	2003-06
*Brett Lebda	D	1 (2008 Detroit)	2003-06
Manny Legace	G	1 (2002 Detroit)	2005-06
Andreas Lilja	D	1 (2008 Detroit)	2009-10
Brad May	LW	1 (2007 Anaheim)	2009-10
*Darren McCarty	RW	4 (1997-98, 2002 and 2008 Detroit)	2007-09
Marty McSorley	D	2 (1987-88 Edmonton)	2000-01
*Derek Meech	D	1 (2008 Detroit)	2004-08
*Chris Osgood	G	3 (1997-98 and 2008 Detroit)	2005-06
Pokey Reddick	G	1 (1990 Edmonton)	1996-98
*Darren Rumble	D	1 (2004 Tampa Bay)	1998-00
Blake Sloan	RW	1 (1999 Dallas)	2003-05
Jason Williams	C	1 (2002 Detroit)	2002-03

^{*} Won a Stanley Cup after playing for the Griffins.



Getty Images

Griffins Kockey Mythology

January 23, 1995

West Michigan Hockey, Inc. principals Daniel G. DeVos and David L. Van Andel announce plans to bring a professional ice hockey team to the greater Grand Rapids aréa.

April 25, 1995

West Michigan Hockey, Inc. and the International Hockey League announce plans to bring an IHL expansion team to the greater Grand Rapids area in time for the 1996-97 hockey season. The team will play its home games in the new downtown arena that is under construction.

November 20, 1995

West Michigan Hockey, Inc. announces that the IHL's Grand Rapids entry will be called the Griffins, after a creature from Greek mythology that displayed the head and wings of an eagle and the body of a lion. The team's new logo, designed by Sean Michael Edwards Design, Inc. of New York, of a Griffin aggressively positioned upon the team wordmark, is also revealed, as are the team's colors of gold, silver, navy, red, and green.

January 26, 1996

Griffins name IHL veteran Bob McNamara as director of hockey operations/general manager.

July 24, 1996

Griffins sign first-ever player defenseman Todd Nelson, from Prince Albert, Saskatchewan.

July 26, 1996 Grand Rapids signs its first Americanborn player, defenseman Travis Richards, a Minnesota native who played on the 1994 U.S. Olympic Team.

August 19, 1996

Griffins announce that they have sold 7,000 season tickets, most by any team in IHL history.

October 5, 1996

Griffins open their inaugural campaign on the road at Market Square Arena versus the Indianapolis Ice, and emerge with a 1-0 win on 30 saves by Pokey Reddick and a first-period power-play goal by Michel Picard, the first goal in Griffins' history.

October 11, 1996

Griffins host their first-ever game at Van Andel Arena in Grand Rapids against the Orlando Solar Bears before a sold-out crowd of 10,834, but fall by a 3-1 score to the defending Eastern Conference playoff champions. Darin Smith scores the first Griffins goal in the new facility, converting in the second period against Allan Bester.

February 18, 1997

Grand Rapids hosts the 1997 IHL All-Star Game before a sold-out throng at Van Andel Arena. Pokey Reddick, Michel Picard and Jeff Nelson represent the Griffins on the Eastern Conference squad, but it's the Western Conference that claims a 6-4 victory.

June 24, 1997

Dan DeVos is unanimously selected as the IHL Executive of the Year.

June 27. 1997

Bob McNamara is honored by his peers as the inaugural IHL General Manager of the Year.

June 10, 1999

Griffins announce a two-year agreement to serve as the primary affiliate of the NHL's Ottawa Senators.

September 12, 1999

The NHL comes to Van Andel Arena for the first time, as the Griffins host the NHL Showcase Game. The St. Louis Blues shutout the expansion Atlanta Thrashers by a 4-0 count before a near-capacity crowd, and the game raises \$40,000 for charity.

April 15, 2000

Griffins claim their first Eastern Conference regular season championship and earn their 50th win thanks to a 5-2 victory at Cincinnati. Michel Picard ties a franchise mark with two shorthanded goals.

May 11, 2000

Charron Guy is awarded the Commissioner's Trophy as the IHL's 1999-2000 Coach of the Year.

May 23, 2000

Griffins win the Eastern Conference championship and earn their first trip to the Turner Cup finals with a 6-1 win over Cincinnati at Van Andel Arena. Grand Rapids wins the final four games of the series.

June 5, 2000

The Griffins' championship dreams come to an end in a 3-1 loss at Van Andel Arena in Game 6 of the Turner Cup Finals, which is witnessed by the secondlargest playoff crowd in Grand Rapids history (10,156). After 99 regular season and playoff games, the Griffins complete their magical season with a 61-29-9 record.

September 15, 2000

As a thank you to their fans, the Griffins host the Detroit Red Wings Red_& White Game at Van Andel Arena. The White team throttles the Red squad by a 6-1 margin, as NHL stars such as Steve Yzerman, Sergei Fedorov, Brendan Shanahan and Nicklas Lidstrom play the entire game. \$137,882 is raised for four charities.

October 18, 2000

In their first-ever caravan event, the Griffins hold an evening practice at The Edge ice rink in Holland. Approximately 500 fans attend.

October 24, 2000

Griffins and Ottawa Senators extend their affiliation agreement for a third season, through 2001-02.

December 16, 2000

Griffins wear special holiday jerseys, the first alternate Griffins-logo sweaters ever donned by the team, in a 4-3 loss to Kansas City.

February 5, 2001 Center Kip Miller is assigned to Grand Rapids by the Pittsburgh Penguins, thereafter joining Kelly and Kevin as the third Miller brother to don a Griffins uniform.

February 10, 2001

Griffins sign former NHL defenseman Marty McSorley. He makes his IHL debut that same night in a 3-1 home win over

April 6, 2001

Griffins claim the IHL's Huber Trophy as regular season champions with a 2-1 win at Utah.

May 3, 2001

the second-longest game in IHL history, Orlando's Hugo Boisvert scores at 11:12 of the third overtime to lift the Solar Bears to a 4-3 win in Game 1 of the Eastern Conference finals at Van Andel Arena. The game ends at 12:39 a.m., five hours and one minute after it began.

June 4, 2001

Griffins and five other IHL teams -Chicago, Houston, Manitoba, Milwaukee and Utah – are accepted into the American Hockey League as expansion franchises for the 2001-02 season.

September 26, 2001

In the 2001 NHL Showcase Game at Van Andel Arena, nine former Griffins take to the ice in NHL uniforms as the Ottawa Senators, led by goalie Mathieu Chouinard, defeat the Florida Panthers, 3-1.

October 5, 2001

Griffins make their AHL debut in a 3-0 loss to the Utah Grizzlies at Van Andel Arena.

October 30, 2001

DP Fox Sports & Entertainment, operator of the Griffins and Rampage, is presented with the 2001 Best in Community Service - Small Business award at the 13th Annual Better Business Bureau of

Western Michigan's "Best in Business" awards luncheon.

November 13, 2001

6,841 fans, including more than 2,500 high school and elementary students from 39 schools, watch the Griffins defeat Chicago 3-2 in the first nonholiday weekday matinee (noon) in AHL history.

November 14, 2001

Several hundred fans attend a public Griffins practice held in the evening at Ewigleben Ice Arena on the campus of Ferris State University in Big Rapids.

December 7, 2001

During a dramatic 5-4 come-from-behind win over Chicago, the Griffins wear specially designed patriotic jerseys to honor Pearl Harbor and the victims of September 11. The jerseys gross a record \$23,587 during a post-game auction for Big Brothers Big Sisters.

January 24, 2002

Griffins and Detroit Red Wings hold a joint press conference at The B.O.B. in downtown Grand Rapids to announce a five-year affiliation agreement (2002-03 to 2006-07). Red Wings general manager Ken Holland and assistant GM Jim Nill are present for the announcement, made before an overflow crowd of media and sponsors.

February 9, 2002

Defenseman Julien Vauclair becomes the first active Griffin to participate in the Winter Olympics when he suits up for Switzerland in 3-3 tie with France. Vauclair notches one shorthanded goal during the tournament and helps his country to a 2-1-1 record and an 11th place finish.

April 6, 2002
With a 3-2 victory at Chicago, the Griffins win the AHL's inaugural Bud Poile Trophy as 2001-02 West Division champions.

April 11, 2002
Griffins head coach Bruce Cassidy is named the winner of the Louis A. R. Pieri Memorial Award as the AHL's 2001-02 Coach of the Year.

April 17, 2002

Center Center Jason Spezza, the Ottawa Senators' first selection (second overall) in the 2001 NHL Entry Draft, makes his pro debut with the Griffins in their 2-1 loss in Game 3 of the Western Conference Quarterfinals at Chicago.

June 4, 2002

A throng of 2,500 fans turns out at Welsh Auditorium to see hockey's holy grail, the Stanley Cup, during a four-hour tour stop hosted by the Griffins and the City of Grand Rapids in conjunction with the National Hockey League.

June 25, 2002

Bruce Cassidy, the winningest coach in Griffins history, is named head coach of the NHL's Washington Capitals. He becomes the second-youngest head coach in the NHL and the second straight Griffins bench boss to advance to hockey's highest level.

September 5, 2002

Griffins introduce a subtle color change to their logo, new home, road and third jerseys, plus a dramatic billboard campaign in a media event on the floor of Van Andel Arena.

September 19, 2002

Led by Brett Hull's goal and shootout tally, the Red team downs the White squad 3-2 before a sellout crowd in the 2002 Red & White Game at Van Andel Arena. The event raises \$141,000 for the Griffins Youth Foundation and two other local charities.

October 29, 2002

Former Spartans Danton Cole and Bryan Adams return to East Lansing as the Griffins conduct an open evening practice for fans at Munn Ice Arena at Michigan State University.

December 2, 2002

Grand Rapids' team-record 16-game point streak (11-0-3-2) finally ends with a 5-3 loss at San Antonio, the Griffins' first regulation road loss of the season.

December 8-9, 2002

In a first-of-its-kind event, every Griffins player and coach takes turns skating with fans for one hour each, around the clock, as part of "The Great Skate." Held outdoors at Rosa Parks Circle in downtown Grand Rapids, the event raises \$12,000 for the Griffins Youth Foundation.

March 9, 2003

Thanks to losses by Rochester and Cincinnati, the idle Griffins claim the 2002-03 John Chick Trophy as champions of the Central Division. The title marks their second straight as AHL members and fourth consecutive overall, dating back to the 1999-00 IHL campaign.

April 2, 2003

With a 2-0 win at Utah, the Griffins earn the Western Conference regular season title, set an AHL record with their 26th road win, tie a league standard with their 57th road point, and equal a franchise mark with their ninth shutout overall.

May 2, 2003

Thanks to a 2-0 win at Chicago, Grand Rapids becomes the 11th team in AHL history to sweep the defending Calder Cup champions and advances to a conference final for the third time in four years.

May 19, 2003

Facing elimination and trailing Houston 3-1 in the second period, the Griffins rally for a dramatic 5-4 victory at the Compaq Center in the third double-overtime game in franchise history.

May 21, 2003

Griffins become just the third team in AHL history to win consecutive overtime games when facing elimination, taking a 2-1 win over the Aeros in Game 6 at Van Andel Arena.

May 22, 2003

In the first Game 7 in Griffins history, Houston defeats Grand Rapids by a 2-1 count to advance to the Calder Cup Finals. The Aeros eventually claim the championship in seven games over Hamilton.

June 6, 2003

DP Fox Sports and Entertainment is named one of West Michigan's 101 Best and Brightest Companies to Work For by the Michigan Business and Professional Association, in recognition of its human resource practices and standards of excellence.

September 18, 2003

Goals by Griffins forwards Hugo Boisvert and Nathan Robinson lead the Red Team to a 2-1 victory in the Detroit Red Wings 2003 Red & White Game. The capacity crowd of 10,834 at Van Andel Arena sees Red goalie Dominik Hasek stop all 15 shots he faces in a period and a half of work.

October 20, 2003

The Red Wings assign veteran NHL goaltender Curtis Joseph to Grand Rapids for conditioning during his rehabilitation from off-season ankle surgery.

October 24, 2003

Playing their first games for Grand Rapids, Jiri Hudler notches two goals and an assist, while Curtis Joseph makes 20 saves to lead the Griffins to a 4-1 win over Utah. The Van Andel Arena crowd of 8,031, bolstered by an estimated 2,800 fans who came primarily to see Cujo make his AHL debut, is the largest non-opening night October crowd for the Griffins since 1998.

December 9, 2003

In a day unprecedented in the Griffins' eight seasons, nine different players are involved in a total of 10 transactions. Decimated by injuries, the Detroit Red Wings recall Jiri Hudler, Curtis Joseph, Niklas Kronwall, Joey MacDonald (from ECHL Toledo, where he had been assigned earlier in the day) and Kevin Miller. Detroit assigns Nathan Robinson to Grand Rapids, while the Griffins sign Bujar Amidovski and Jeff Nelson and recall Paul Ballantyne from Toledo. By

day's end, four of Grand Rapids' top five scorers and eight members of the team overall find themselves in Detroit.

January 7, 2004 In their fourth-annual caravan event, the Griffins hold an evening practice for Lakeshore fans at the The Edge ice rink

February 8, 2004 Griffins host the AHL All-Star Skills Competition, the first event of the 2004 Pepsi AHL All-Star Classic. PlanetUSA posts an 18-9 victory over the Canadian All-Stars, but Grand Rapids' Nathan Robinson suffers a pulled groin in the Fastest Skater competition.

February 9, 2004

Despite the presence of Jiri Hudler and captain Travis Richards on their roster, PlanetUSA drops a 9-5 decision in the AHL All-Star Game at Van Andel Arena. The event concludes a star-studded weekend in Grand Rapids, which welcomed several of hockey's all-time greats to town, including Scotty Bowman, Willie O'Ree, Grant Fŭhr, Billy Smith, Joe Kocur and Adam Graves.

With the Tampa Bay Lightning's 2-1 win over the Calgary Flames in Game 7, Dmitry Afanasenkov and Darren Rumble become the first former Griffins players to win the Stanley Cup.

October 18, 2004

Griffins host their fifth annual caravan event, a public evening practice at the Georgetown Ice Center in Hudsonville, Mich.

April 12, 2005

Niklas Kronwall is named the winner of the Eddie Shore Award as the AHL's outstanding defenseman, becoming the first European-born player to earn the honor.

April 17, 2005

Griffins finish the season at 41-35-2-2 with a 3-2 defeat at Cincinnati, becoming the first team in the AHL's 69-year history to win more than 40 games and be excluded from the playoffs.

May 15, 2005

After scoring six points and helping Sweden to a fourth-place finish at the 2005 IIHF World Championship in Austria, Niklas Kronwall is named by the media to the tournament's all-star feam. Others selected to the impressive sextet include future Hall of Famer Jaromir Jagr, fourtime NHL All-Star Joe Thornton, and 2003-04 NHL goal-scoring leader Rick Nash.

October 19, 2005

Chris Osgood makes 22 saves in his Griffins debut, helping Grand Rapids take a 6-3 victory at San Antonio.

December 30, 2005

Assigned to the Griffins by the Red Wings for conditioning earlier in the day, Manny Legace makes 20 saves and earns an assist in Grand Rapids' 7-2 win over Hamilton.

February 26, 2006

Niklas Kronwall scores a goal at 13:24 of the second period of the gold medal game, helping team Sweden to a 3-2 victory over Finland in Turin, Italy. The defenseman becomes the first Griffins' alumnus to win an Olympic medal.

March 12, 2006

By scoring his 49th and 50th goals in a 7-3 win at Chicago, Donald MacLean becomes the 46th player in AHL history to reach the half-century mark and sets a team record with a seven-game goal streak.

March 23, 2006

Donald MacLean nets his league-high 53rd goal to capture the title of alltime leading single-season goal scorer in Grand Rapids pro hockey history.

March 31, 2006 Grand Rapids claims both the North Division and Western Conference regular season titles with a 5-4 overtime win at Manitoba, giving the team its record 11th straight win, its record-tying 53rd win of the season, and a best-ever mark of 12-1 for the month.

April 8, 2006

Grand Rapids sets a record with its 54th win and ties a club mark with its 113th point, thanks to a 6-0 win at Syracuse. Donald MacLean's five-point night is highlighted by his franchise-record fifth hat trick of the season, as his total of 56 goals ties for eighth in AHL history.

April 14, 2006

Donald MacLean is named the winner of the Les Cunningham Award as the AHL's Most Valuable Player, becoming the first Griffin to receive the honor. That night, the Griffins capture the Macgregor Kilpatrick Trophy as the AHL's regular season champions with a 4-2 win over San Antonio, increasing their franchiserecord totals to 115 points and 55 wins, the third-most in league history.

April 21, 2006

Jiri Hudler's laser from the point at 2:21 of triple overtime ends the second-longest game in Griffins history and gives Grand Rapids a 6-5 win over the Toronto Marlies in Game 1 of the North Division Semifinals at Van Andel Arena.

May 16, 2006

Griffins stage the biggest comeback in their playoff history to beat Manitoba 5-4 in Game 7 at Van Andel Arena, propelling Grand Rapids into Western Conference Finals. Facing a 4-1

deficit, the Griffins score four goals in the final 20:01, including Bryan Helmer's goal with 0.5 seconds left in the second frame, two third-period tallies by Valtteri Filppula, and Darryl Bootland's dramatic game-winner with 2:06 remaining. Jiri Hudler sets up each of the Griffins' five goals, setting a single-game franchise playoff record for assists and tying the mark for points.

May 24, 2006

The Griffins' record-setting 63-win season comes to an end with a 5-4 loss at Milwaukee, as Grand Rapids falls four games to none in the Western Conference Finals. Trailing 4-1 in the middle period, Darryl Bootland and Valtteri Filppula (two goals) score to tie the game before the second intermission, but the Admirals notch their AHL-record seventh shorthanded goal of the postseason just 21 seconds into the final period to claim the win. Each of the last three games in the series is decided by a single goal.

June 14, 2006

Defenseman Travis Richards, the last player remaining from the Griffins' 1996-97 inaugural squad, officially announces his retirement after seasons with the franchise, during a party held in his honor at GP Sports restaurant in downtown Grand Rapids.

June 19, 2006

Carolina Hurricanes center Kevyn Adams, who appeared in every game for the Griffins during their inaugural 1996-97 season, becomes the third former Griffin in the last two seasons to earn a place for his name on the Stanley Cup.

Nov. 24, 2006

Griffins retire Travis Richards' no. 24 jersey to the rafters before claiming a 6-4 victory over the Chicago Wolves. The first Griffin to receive the honor, Richards is honored during a second intermission ceremony alongside his family, and was presented with a vacation to Disney World.

April 14, 2007

Griffins and Detroit Red Wings announce an agreement in principle to extend their affiliation through the 2011-12 season.

May 1, 2007

Griffins lose their first-ever Game 7 played on the road, ending their season with a 4-1 loss at Manitoba.

February 8, 2008

In his first American Hockey League contest since 1993, Darren McCarty records an assist and earns third-star honors in his Griffins debut, as Grand Rapids scores three power play goals and a shorthanded tally to defeat the Lake Erie Monsters 4-1 in Cleveland.

February 15, 2008
Darren McCarty provides fans with one of the most memorable nights in Griffins history during his home debut by scoring a hat trick and earning the first fourpoint night of his 16-year career. After scoring 5:53 into the first period, 2:17 into the second and 2:45 into the third to ignite the throng of 10,062 into an ovation lasting nearly five minutes, he caps off his four-point evening with a helper on Grand Rapids' final goal during a 6-3 win over the Lake Erie Monsters.

June 4, 2008

Nine former Griffins - Valtteri Filppula, Darren Helm, Jiri Hudler, Tomas Kopecky, Niklas Kronwall, Brett Lebda, Darren McCarty, Derek Meech and Chris Osgood – hoist the Stanley Cup by virtue of Detroit's six-game triumph over Pittsburgh.

July 23, 2008

Curt Fraser is named the eighth head coach in Griffins history, bringing 18 years' experience as a head coach, assistant coach and player in the National Hockey League to his new role.

Oct. 14, 2008

Aaron Downey and Darren Helm join their former Red Wings teammates for a visit to the White House, where President George W. Bush honors the 2008 Stanley Cup Champions during a ceremony in the East Room.

Dec. 5, 2008

At 46 years of age, Chris Chelios makes his Griffins debut during a conditioning assignment and becomes the oldest player in the 73-year history of the AHL. Over nine thousand fans come out to witness Chelios earn an assist in the Griffins' 3-2 overtime loss to Toronto.

Prior to a 2-0 win over the Milwaukee Admirals, the Griffins welcome Grand Rapids resident Bernie Loomans as the 4 millionth fan in team history to pass through the turnstiles. As the lucky fan, Mr. Loomans is presented with a prize pack including a Griffins jersey with the numeral "4" and the nameplate "MILLION" on the back; four lower-bowl tickets to every Griffins home game during the ensuing four million seconds; a gas card to travel four million feet; four million Zimbabwean dollars; four million microliters of Pepsi; four million milligrams of Van Andel Arena popcorn; forty "100 Grand" candy bars; four days of recognition on the griffinshockey.com splash page; and a four-second standing ovation from Griffins fans during the on-ice ceremony.

Jan. 29, 2009

Aaron Downey becomes the 100th former member of the Griffins to skate in the National Hockey League when he takes a shift during the first period of the Detroit/Dallas game at Joe Louis Arena.

April 26, 2009

The Griffins win a playoff series for the first time ever as the lower seed, knocking off Hamilton 4-2 in the North Division Semifinals.

June 12, 2009

Thanks to Pittsburgh's 2-1 win over the Red Wings in Game 7 at Joe Louis Arena, Penguins defenseman Mark Eaton becomes the 13th former member of the Griffins to have his name engraved on the Stanley Cup.

Oct. 1, 2009

Kyle Quincey plays his first game as a member of the Colorado Ayalanche, which becomes the 30th and final NHL club for which a former Griffin has played since the team's inception in 1996.

Oct. 21, 2009

Nineteen-year NHL veteran Michael Nylander is assigned to the Griffins by the Washington Capitals for conditioning.

Feb. 3, 2010

2008 Stanley Cup champion Andreas Lilja makes his Griffins debut while on a conditioning stint from the Red Wings.

Feb. 17-18, 2010

Sergei Kolosov (Belarus) and Ole-Kristian Tollefsen (Norway) make their debuts at the 2010 Vancouver Games, becoming two of only four players in franchise history to participate in the Olympics as active Griffins.

March 4, 2010

Brad May, a veteran of 1,041 games in the NHL, plays his first-ever AHL contest, as a member of the Griffins at Peoria.

Feb. 28, 2010 Valtteri Filppula becomes the second Griffins alumnus to win an Olympic medal, thanks to Finland's 5-3 win over Slovakia in the Bronze Medal Game in Vancouver.

June 9, 2010

For the third straight year and the fifth time in the last six seasons, a former Griffins player secures a spot for his name on the Stanley Cup, as Chicago's Tomas Kopecky becomes the first alumnus to win the Cup twice.

June 23, 2010

Former Griffins and current Red Wings goaltender Jimmy Howard, previously named a runner-up for the NHL's Calder Memorial Trophy as outstanding rookie, is named to the NHL's All-Rookie Team. June 30, 2010

Bob Kaser, the Griffins' vice president of community relations and broadcasting, wins the AHL's James H. Ellery Memorial category, Award in the radio recognition of his outstanding coverage of the league.

Aug. 27, 2010

Curt Fraser signs a new two-year contract to remain the Griffins' head coach through the 2011-12 season.

Nov. 24, 2010

The Griffins set a franchise record for penalty minutes with 118 in a 3-1 loss at Toronto that featured 218 combined PIM and 16 fighting majors. The previous mark of 104 had been set 13 seasons earlier, on April 11, 1998 versus Quebec.

Nov. 27, 2010

In the AHL's highest scoring contest since March 29, 1996, the Griffins defeat the host Chicago Wolves by a 10-8 score, marking the highest scoring game in franchise history. Grand Rapids ties a team standard for goals scored in a game and sets a mark for goals in one period, scoring seven in the second Tomas Tatar sets franchise trame. records for most points in a game (7) and highest plus/minus (+7) while tying the mark for assists (5).

Jan. 29, 2011

Curt Fraser overtakes Danton Cole for most games coached in Griffins history when he steps behind the bench for regular season game No. 209, a 3-2 victory at Peoria.

Feb. 27, 2011

Pyett the becomes defenseman in Griffins history to record a hat trick, accomplishing the feat in a 5-2 win at Hamilton. He records all three goals within a span of 11:06 in the second period, becoming just the fifth player in team history to score three goals in one frame.

June 15, 2011

Boston Bruins center Chris Kelly becomes the 14th former Griffin to have his name engraved on the Stanley Cup, as the Bruins defeat the host Vancouver Canucks 4-0 in Game 7.

June 22, 2011

After serving 15 seasons as the only general manager in Griffins history, Bob McNamara announces that he will not return for the 2011-12 season.

Sept. 27, 2011

The Red Wings host their first Red & White intrasquad game in Grand Rapids since 2003. A crowd of 10,174 fills Van Andel Arena to watch former Griffins Valtteri Filppula and Jiri Hudler score a pair of goals each to lead Team Red to a 6-4 victory over Team White.

Oct. 18, 2011

Joey MacDonald paces the Griffins to a 3-0 victory over the Hamilton Bulldogs. MacDonald makes 31 saves to become the first goalie in franchise history to reach 100 wins while also breaking a tie with Jimmy Howard for most games played by a Grand Rapids goalie with his 187th career appearance.

Feb. 9, 2012

The Griffins announce that they will face the Toronto Marlies at Comerica Park in Dec. 2012, marking their first-ever outdoor game. Later set for Dec. 30, the game will be part of the Detroit Red Wings' "Hockeytown Winter Festival," a series of NHL alumni, junior, college, high school and youth contests that will lead up to the much-anticipated 2013 NHL Winter Classic between the Red Wings and Toronto Maple Leafs at Michigan Stadium on Jan. 1.

Feb. 18, 2012

The Griffins partner with the Van Andel Institute (VAI) for their first-ever "Purple against the Peoria Rivermen. Nearly everything at Van Andel Arena is in sync with the color associated with cancer survivors, headlined by four-yearold Clayton Kendall, a two-time cancer survivor from Grant, Mich., who drops the ceremonial first puck before the game. Other purple game elements include special purple jerseys, stick tape and skate laces worn by the Griffins; 10,000 purple t-shirts and 2,500 white and purple rally towels given away before the game; purple concession items; purple VAI logos embedded in the arena's ice surface; a "purpled out" Griffins web site, Facebook page and Twitter page; and purple game production elements, including songs, videos and graphics.

March 7, 2012

The Griffins and Red Wings announce a five-year extension of their affiliation agreement, ensuring that the relationship between Michigan's premier hockey teams will continue through at least the 2016-17 season. The new agreement benefits the Griffins in several ways, most notably by transferring all responsibility for player and hockey operations decisions to the Red Wings.

March 17, 2012

Gustav Nyquist tallies two goals and one assist in a 5-3 win over the Hamilton Bulldogs to give him sole possession of the franchise rookie scoring record. Nyquist would be recalled to Detroit for the rest of the season, finishing his record-setting season with 58 points (22-36—58) in just 56 games.

April 6, 2012

The American Hockey League names Chris Minard the Griffins first-ever winner of the Fred T. Hunt Memorial Award as the player who best exemplifies qualities ot sportsmanship, determination and dedication hockey. Minard missed the Griffins' first 36 games of the season while dealing with the continuing after-effects of a concussion suffered during the 2009-10 season. He returned to capture Reebok/ AHL Player of the Month honors for February and record three hat tricks during his shortened season.

June 18, 2012

The longest-tenured head coach in Griffins history becomes the third to earn a promotion to the NHL, as the Dallas Stars hire Curt Fraser as an assistant coach. Fraser ends his four-year run in Grand Rapids as the franchise's all-time leader in both regular season games coached (316) and wins (146).

June 19, 2012

East Grand Rapids native Luke Glendening becomes the first player from Greater Grand Rapids to sign with the Griffins, inking an AHL contract for the 2012-13 season.

June 25, 2012

The Red Wings announce that Jeff Blashill will become the ninth head coach in Griffins history and move to Grand Rapids after serving as the assistant coach for Detroit in 2011-12. Born in Detroit and raised in Sault Ste. Marie, Blashill brings a strong connection to the state of Michigan, having made stops at Ferris State and Western Michigan before joining the Red Wings organization.

2011-12 Season

Regular Season - 4th of 5 in North Division, 13th of 15 in Western Conference, 24th of 30 in AHL

Overall: 33-32-7-4, 77 points Home: 18-15-3-2, 41 points Road: 15-17-4-2, 36 points

<u>Playoffs – Did Not Qualify</u>

Head Coach – Curt Fraser Assistant Coach – Jim Paek Medical Therapist – John Bernal Equipment Manager – Brad Thompson



REGULAR SEASON

Player	GP	G	Α	PTS	+/-	PIM	PP	SH	GW	FG	ОТ	UG	SHT	PCT
Tatar, Tomas	76	24	34		4	45	<u>- PP</u>	<u>эп</u>	2	<u>ru</u> 5	0	1	224	10.7%
Nyquist, Gustav	56	22	36	58	7	18	7	0	1	4	0	2	152	14.5%
Johnson, Jamie	76	21	37	58	5	34	7	1	2	5	0	0	126	16.7%
Conner, Chris	57	16	37	53	4	22	3	2	1	4	0	2	132	12.1%
Pare, Francis	75	16	36	52	-5	18	4	0	1	2	0	0	184	8.7%
Andersson, Joakim	73	21	30	51	5	34	6	1	2	2	1	0	145	14.5%
Brunnstrom, Fabian	45	12	23	35	6	41	3	0	3	4	0	1	147	8.2%
Smith, Brendan	57	10	24	34	2	90	3	2	4	3	0	0	113	8.8%
Janik, Doug	67	10	23	33	19	74	2	1	3	1	1	1	121	8.3%
Minard, Chris	39	21	11	32	11	25	2	0	1	3	0	0	148	14.2%
Pyett, Logan	73	21	25	27	-1	54	1	0	0	0	0	0	163	1.2%
Coetzee, Willie	61	11	11	22	-6	25	1	0	0	3	0	1	137	8.0%
Raedeke, Brent	64	11	10	21	1	33	0	1	1	2	0	0	108	10.2%
Exelby, Garnet	75	7	14	21	8	177	0	0	1	0	0	0	105	6.7%
Ferraro, Landon	56	9	11	20	-6	47	0	0	4	0	1	0	87	10.3%
Lashoff, Brian	76	8	11	19	-9	41	3	0	1	1	1	2	107	7.5%
Aubry, Louis-Marc	62	5	11	16	-6	39	1	0	0	0	0	0	91	5.5%
Callahan, Mitch	48	6	3	9	-3	103	0	0	2	0	0	0	58	10.3%
Parkes, Trevor	44	2	6	8	0	23	0	0	0	0	0	0	66	3.0%
Ehrhardt, Travis	41	1	6	7	6	25	0	0	0	0	0	0	48	2.1%
Nestrasil, Andrej	25	3	1	4	-4	6	1	0	0	0	0	0	24	12.5%
Fournier, Gleason	13	1	3	4	0	14	1	0	0	0	0	0	4	25.0%
Piche, Sebastien	22	0	3	3	-7	18	0	0	0	0	0	0	19	0.0%
Amadio, Greg	29	0	3	3	-7	108	0	0	0	0	0	0	14	0.0%
Sheahan, Riley	7	1	1	2	-2	0	1	0	0	0	0	Õ	6	16.7%
Estoclet, Adam	12	1	1	2	0	4	0	0	0	0	0	0	15	6.7%
Rufenach, Bryan	13	0	2	2	-2	11	0	Õ	0	0	0	0	15	0.0%
Quine, Alan	3	0	1	1	1	0	0	0	0	0	0	0	0	0.0%
Oslund, Nick	5	0	1	i	0	2	0	0	0	0	0	Õ	10	0.0%
Mursak, Jan	6	0	1	1	-3	2	0	0	0	0	0	0	12	0.0%
Thomas, Mike	9	0	1	1	-2	15	0	0	0	0	0	0	4	0.0%
McCollum, Tom	28	0	1	1	0	0	0	0	0	0	0	Ō	0	0.0%
Almquist, Adam	3	0	0	0	-1	0	0	0	0	0	0	0	1	0.0%
Conklin, Ty	12	0	0	0	0	0	0	0	0	0	0	0	0	0.0%
Pearce, Jordan	19	0	0	0	0	0	0	0	0	0	0	0	0	0.0%
MacDonald, Joey	26	0	0	0	0	19	0	0	0	0	0	0	0	0.0%
Bench	76	4		4		16								
Griffins Totals	76	245	418	659		1183	49	8	29	39	4	10	2590	9.5%
Opponent Totals	76	249				1175	58	6	39	37	7		2334	10.7%

Goalie	GP	MIN	GAA	W	L	SOL	EN	SO	GA	SAVES	SPCT
Conklin, Ty	12	724:31	2.40	8	4	0	1	0	29	314	0.915
MacDonald, Joey	26	1412:04	2.63	11	11	3	2	3	62	654	0.913
McCollum, Tom	28	1580:12	3.49	11	16	0	4	0	92	753	0.891
Pearce, Jordan	19	879:35	3.68	3	8	1	1	1	54	364	0.871
Griffins Totals	76	4623:05	3.23	33	39	4	8	4	249	2085	0.893
Opponent Totals	76	4623:05	3.18	43	29	4	6	3	245	2345	0.905

2011-12 Season Scoring by Period

REGULAR SEASON

	-, 5-,				-	coming .	by i cilou				
1st PE	R	2nd I	PER	3rd P	ER	OVER	RTIME	SHOO	TOUT	TOTA	LS
GF	GA	GF	GA	GF	GA	GF	GA	GF	GA	GF	GA
76	73	81	95	80	70	4	7	4	4	245	249
					5	hots by	Period				
1st PE	R	2nd I	PER	3rd P	ER	OVER	RTIME	SHOO	TOUT	TOTA	LS
SF	SA	SF	SA	SF	SA	SF	SA	SF	SA	SF	SA
866	749	845	847	840	701	35	33	4	4	2590	2334
Powe	r Play:	49-3	16 (15.5%) T21s	t of 30 i	n AHL					
Penal ^a	ty Kill:	260-	318 (81.89	 T19t 	h of 30	in AHL					

2011-12 Results

	2011-12 3003403									
GAME	DATE	OPP/HOME ATT.	SCORE	RECORD	1	GAME	DATE	OPP/HOME ATT.	SCORE	RECORD
1	10/8	@ Rfd	2-3 L	0-1-0-0	ı	39	1/20	LE (8,462)	5-0 W	16-16-4-3
2	10/14	TOR (10,834)	3-2 W	1-1-0-0	ı	40	1/21	RCH (9,686)	3-4 SOL	16-16-4-4
3	10/16	@ Rch	2-7 L	1-2-0-0	ı	41	1/25	RCH (3,950)	4-1 W	17-16-4-4
4	10/18	@ Ham	3-0 W	2-2-0-0	ı	42	1/27	@ Peo	2-4 L	17-17-4-4
5	10/21	@ Okc	1-4 L	2-3-0-0	ı	43	1/28	@ Peo	5-3 W	18-17-4-4
6	10/22	@ Okc	3-2 SOW	3-3-0-0	ı	44	2/3	HAM (8,251)	2-5 L	18-18-4-4
7	10/23	@ Hou	1-3 L	3-4-0-0	ı	45	2/4	HAM (7,789)	5-2 W	19-18-4-4
8	10/28	ABB (5,486)	1-5 L	3-5-0-0	ı	46	2/10	HOU (6,454)	1-5 L	19-19-4-4
9	10/29	@ Mil	5-3 W	4-5-0-0	ı	47	2/11	HOU (5,937)	4-5 L	19-20-4-4
10	11/2	LE (2,639)	3-0 W	5-5-0-0	ı	48	2/12	SA (6,216)	7-4 W	20-20-4-4
11	11/5	CHA (6,539)	1-2 L	5-6-0-0	ı	49	2/15	@ Chi	3-4 OTL	20-20-5-4
12	11/9	RFD (5,888)	3-5 L	5-7-0-0	ı	50	2/18	PEO (9,235)	1-3 L	20-21-5-4
13	11/11	@ Ham	8-0 W	6-7-0-0	ı	51	2/22	HAM (5,836)	4-2 W	21-21-5-4
14	11/12	@ Rch	1-2 L	6-8-0-0	ı	52	2/24	LE (8,909)	6-1 W	22-21-5-4
15	11/18	SA (7,623)	4-5 OTL	6-8-1-0	ı	53	2/25	@ Tor	2-1 W	23-21-5-4
16	11/19	MIL (4,330)	1-3 L	6-9-1-0	ı	54	3/2	RCH (9,275)	4-3 W	24-21-5-4
17	11/23	HAM (3,825)	5-2 W	7-9-1-0	ı	55	3/3	OKC (8,649)	4-3 SOW	25-21-5-4
18	11/25	OKC (7,125)	4-5 L	7-10-1-0	ı	56	3/4	@ Ham	0-1 L	25-22-5-4
19	11/27	OKC (5,605)	4-5 L	7-11-1-0	ı	57	3/7	@ Tex	4-5 OTL	25-22-6-4
20	11/29	@ Tor	4-3 OTW	8-11-1-0	ı	58	3/10	@ Hou	1-5 L	25-23-6-4
21	12/2	TOR (7,412)	6-3 W	9-11-1-0	ı	59	3/11	@ Hou	5-2 W	26-23-6-4
22	12/3	CHI (7,783)	5-4 OTW	10-11-1-0	ı	60	3/13	@ Tex	5-2 W	27-23-6-4
23	12/9	@ Mil	3-4 SOL	10-11-1-1	ı	61	3/16	TOR (7,198)	0-2 L	27-24-6-4
24	12/10	@ Rfd	2-3 SOL	10-11-1-2	ı	62	3/17	HAM (6,452)	5-3 W	28-24-6-4
25	12/11	@ Chi	1-3 L	10-12-1-2	ı	63	3/20	@ Sa	5-4 SOW	29-24-6-4
26	12/14	RFD (5,586)	5-4 SOW	11-12-1-2	ı	64	3/22	@ Sa	2-4 L	29-25-6-4
27	12/16	@ Le	3-2 W	12-12-1-2	ı	65	3/24	@ Okc	2-5 L	29-26-6-4
28	12/17	@ Le	0-3 L	12-13-1-2	ı	66	3/25	@ Okc	4-1 W	30-26-6-4
29	12/21	ABB (10,549)	3-4 OTL	12-13-2-2	ı	67	3/30	CHA (6,489)	3-5 L	30-27-6-4
30	12/28	@ Le	5-6 OTL	12-13-3-2	ı	68	3/31	OKC (7,884)	6-2 W	31-27-6-4
31	12/30	PEO (8,165)	3-4 OTL	12-13-4-2	ı	69	4/1	@ Tor	2-4 L	31-28-6-4
32	12/31	MIL (10,091)	3-2 W	13-13-4-2	ı	70	4/4	TEX (8,457)	4-2 W	32-28-6-4
33	1/6	@ Abb	4-3 W	14-13-4-2	ı	71	4/6	TOR (8,261)	2-4 L	32-29-6-4
34	1/7	@ Abb	2-1 OTW	15-13-4-2	ı	72	4/7	@ Tor	2-3 OTL	32-29-7-4
35	1/11	HOU (3,754)	2-3 SOL	15-13-4-3	ı	73	4/10	@ Rch	5-4 OTW	33-29-7-4
36	1/13	TEX (8,791)	4-6 L	15-14-4-3	ı	74	4/13	CHI (10,217)	5-7 L	33-30-7-4
37	1/15	@ Cha	2-4 L	15-15-4-3	ı	75	4/14	@ Ham	2-5 L	33-31-7-4
38	1/17	@ Cha	5-6 L	15-16-4-3	I	76	4/15	@ Ham	2-3 L	33-32-7-4

OPENING NIGHT LINEUP

1	Pearce	G	18	Andersson	F
2	Exelby	D	19	Amadio	D
3	Pyett	D	21	Parkes	F
4	Ehrhardt	D	22	Aubry	F
8	Coetzee	F	25	Conner	F
9	Pare	F	27	Tatar	F
10	J. Johnson	F	29	Ferraro	F
12	Raedeke	F	31	MacDonald	G
13	Nyquist	F	32	Lashoff	D
15	Cállahan	F	33	Janik	D

					-
1	Pearce	G	12	Raedeke	F
2	Exelby	D	14	Minard	F
3	Pyett	D	17	Brunnstrom	F
4	Ehrhardt	D	18	Andersson	F
6	Almquist	D	19	Thomas	F
7	B. Smith	D	22	Aubry	F
8	Coetzee	F	27	Tatar	F
9	Pare	F	30	McCollum	G
10	J. Johnson	F	32	Lashoff	D
11	Nestrasil	F	33	Janik	D

2010-11 Season

Regular Season - 6th of 7 in North Division, 14th of 15 in Western Conference, 23rd of 30 in AHL

Overall: 36-34-2-8, 82 points Home: 18-16-1-5, 42 points Road: 18-18-1-3, 40 points

Playoffs - Did Not Qualify

General Manager – Bob McNamara Head Coach – Curt Fraser Assistant Coach – Jim Paek Medical Therapist – Brad Shaw Equipment Manager – Brad Thompson



REGULAR SEASON

REGULAR SEASON														
Player	GP	G	Α	PTS	+/-	PIM	PP	SH	GW	FG	OT	UG	SHT	PCT
Filppula, Ilari	76	20	44	64	0	24	8	1	1	1	0	3	133	15.0%
Tatar, Tomas	70	24	33	57	14	45	6	0	5	3	0	0	163	14.7%
Tardif, Jamie	77	27	27	54	-9	81	10	3	3	5	0	1	230	11.7%
Pare, Francis	80	24	30	54	-18	49	3	0	4	7	0	1	225	10.7%
Emmerton, Cory	65	12	26	38	-1	26	4	0	2	3	0	0	127	9.4%
Johnson, Jamie	78	12	26	38	-18	32	2	0	0	3	0	0	122	9.8%
Meech, Derek	74	10	27	37	17	81	4	1	0	3	0	1	168	6.0%
Minard, Chris	79	18	17	35	-5	45	6	0	4	1	0	0	211	8.5%
Mursak, Jan	54	13	22	35	17	35	3	2	2	1	0	3	129	10.1%
Smith, Brendan	63	12	20	32	7	124	5	1	4	2	0	0	114	10.5%
Pyett, Logan	74	9	13	22	-8	38	3	1	0	1	0	0	144	6.3%
Andersson, Joakim	79	7	15	22	0	30	1	0	1	2	0	1	107	6.5%
Janik, Doug	60	5	17	22	11	77	2	0	0	0	0	0	110	4.5%
Owens, Jordan	60	6	14	20	-12	101	1	1	1	1	1	1	95	6.3%
Ehrhardt, Travis	52	4	11	15	0	36	1	1	0	2	0	1	56	7.1%
Raedeke, Brent	67	8	5	13	-3	17	0	1	1	2	0	2	74	10.8%
Keefe, Adam	40	3	3	6	-6	97	0	1	0	2	0	0	32	9.4%
Amadio, Greg	74	2	4	6	-15	230	0	0	0	1	0	0	41	4.9%
Straub, Brandon	53	3	2	5	-2	147	0	0	1	1	0	0	20	15.0%
Kindl, Jakub	8	1	4	5	-5	6	1	0	1	0	0	0	18	5.6%
Coetzee, Willie	25	0	5	5	-7	8	0	0	0	0	0	0	42	0.0%
Nyquist, Gustav	8	1	3	4	1	2	0	0	0	0	0	0	14	7.1%
Lashoff, Brian	37	0	3	3	-5	25	0	0	0	0	0	0	27	0.0%
Rankin, Evan	10	1	1	2	-2	7	0	0	1	0	0	0	12	8.3%
Lepine, Jason	1	0	2	2	3	2	0	0	0	0	0	0	0	0.0%
Piche, Sebastien	11	0	2	2	-4	13	0	0	0	0	0	0	15	0.0%
Brown, David	2	0	1	1	0	0	0	0	0	0	0	0	0	0.0%
Hedden, Mike	3	0	1	1	0	2	0	0	0	0	0	0	2	0.0%
Kolosov, Sergei	56	0	1	1	-19	48	0	0	0	0	0	0	51	0.0%
Daavettila, Trent	1	0	0	0	0	0	0	0	0	0	0	0	1	0.0%
Landry, Jon	1	0	0	0	-1	0	0	0	0	0	0	0	0	0.0%
Rogers, Kyle	_ 1	0	0	0	0	0	0	0	0	0	0	0	2	0.0%
MacDonald, Joey	20	0	0	0	0	2	0	0	0	0	0	0	0	0.0%
McCollum, Tom	22	0	0	0	0	4	0	0	0	0	0	0	0	0.0%
Pearce, Jordan	44	0	0	0	0	0	0	0	0	0	0	0	0	0.0%
Bench	80	5		5		34								
Griffins Totals	80		379	601		1468	60	13	31	41	1	14	2490	9.1%
Opponent Totals	80	254				1417	72	8	36	39	2		2384	10.7%

Goalie	GP	MIN	GAA	W	L	SOL	EN	SO	GA	SAVES	SPCT
MacDonald, Joey	20	1164:14	2.78	10	9	1	3	1	54	457	0.894
Pearce, Jordan	44	2452:26	2.89	20	15	5	2	1	118	1164	0.908
McCollum, Tom	22	1152:19	3.33	6	12	2	0	1	64	465	0.879
Brown, David	2	80:00	3.75	0	0	0	0	0	5	44	0.898
Griffins Totals	80	4871:22	3.13	36	36	8	5	3	254	2130	0.893
Opponent Totals	80	4871:22	2.80	44	31	5	17	7	227	2263	0.909

2010-11 Season Scoring by Period

REGULAR SEASON

1st P	ER	2nd I	PER	3rd P	ER	OVER	RTIME	SHOO	TOUT	TOTAL	LS	
GF	GA	GF	GA	GF	GA	GF	GA	GF	GA	GF	GA	
66	75	76	81	79	88	1	2	5	8	227	254	
					,	· h - 4 - h.	. Davidad					

					9	Shots by	/ Period				
1st P	ER	2nd I	PER	3rd P	ER	OVE	RTIME	SHOO	TOUT	TOTA	LS
SF	SA	SF	SA	SF	SA	SF	SA	SF	SA	SF	SA
846	759	827	767	770	791	42	59	5	8	2490	2384
Powe	er Play:	60-3	44 (17.4%) 18th	of 30 i	n AHL					
_		240	202 /04 2/		(20 '	A 1 11					

Penalty Kill: 310-382 (81.2%) 21st of 30 in AHL

2010-11 Results

			2	U	Juest	uis
GAME	DATE	OPP/HOME ATT.	SCORE	RECORD	GAME	DATE
1	10/8	ABB (10,834)	2-3 SOL	0-0-0-1	41	1/13
2	10/10	@ Rfd	4-5 L	0-1-0-1	42	1/15
3	10/15	@ Mtb	1-0 W	1-1-0-1	43	1/16
4	10/16	@ Mtb	3-2 W	2-1-0-1	44	1/18
5	10/22	MIL (5,247)	2-3 L	2-2-0-1	45	1/21
6	10/23	@ Rch	4-1 W	3-2-0-1	46	1/22
7	10/24	@ Tor	6-3 W	4-2-0-1	47	1/26
8	10/29	OKC (4,571)	4-5 SOL	4-2-0-2	48	1/28
9	10/30	MTB (2,909)	4-2 W	5-2-0-2	49	1/29
10	11/5	MTB (6,397)	5-6 L	5-3-0-2	50	2/4
11	11/6	CHI (6,414)	4-2 W	6-3-0-2	51	2/5
12	11/7	@ Le	4-3 SOW	7-3-0-2	52	2/9
13	11/10	MIL (6,141)	0-1 SOL	7-3-0-3	53	2/12
14	11/13	@ Ham	1-2 L	7-4-0-3	54	2/13
15	11/14	@ Ham	2-1 W	8-4-0-3	55	2/16
16	11/17	@ Le	0-3 L	8-5-0-3	56	2/18
17	11/19	HOU (7,591)	0-5 L	8-6-0-3	57	2/19
18	11/20	LE (5,394)	1-3 L	8-7-0-3	58	2/20
19	11/24	@ Tor	1-3 L	8-8-0-3	59	2/25
20	11/26	RFD (7,018)	2-3 SOL	8-8-0-4	60	2/26
21	11/27	@ Chi	10-8 W	9-8-0-4	61	2/27
22	11/28	PEO (3,117)	2-3 L	9-9-0-4	62	3/4
23	12/3	@ Mil	5-2 W	10-9-0-4	63	3/5
24	12/4	SA (8,040)	3-6 L	10-10-0-4	64	3/8
25	12/5	SA (4,822)	2-3 OTL	10-10-1-4	65	3/11
26	12/8	MIL (3,445)	3-2 W	11-10-1-4	66	3/12
27	12/10	TEX (7,272)	3-4 L	11-11-1-4	67	3/13
28	12/11	@ Peo	2-3 L	11-12-1-4	68	3/16
29	12/12	TEX (3,373)	4-2 W	12-12-1-4	69	3/18
30	12/15	HOU (4,003)	5-2 W	13-12-1-4	70	3/19
31	12/17	PEO (5,931)	2-5 L	13-13-1-4	71	3/20
32	12/18	@ Peo	1-2 L	13-14-1-4	72	3/23
33	12/22	TOR (8,385)	4-3 W	14-14-1-4	73	3/25
34	12/26	LE (8,973)	5-3 W	15-14-1-4	74	3/26
35	12/27	@ Chi	3-6 L	15-15-1-4	75	4/1
36	12/31	TOR (10,834)	2-1 SOW	16-15-1-4	76	4/2
37	1/1	PEO (3,960)	0-2 L	16-16-1-4	77	4/6
38	1/5	HAM (6,809)	3-2 W	17-16-1-4	78	4/8
39	1/6	@ Mil	1-5 L	17-17-1-4	79	4/9
40	1/8	@ Rfd	0-6 L	17-18-1-4	80	4/10
					-	

GAME	DATE	OPP/HOME ATT.	SCORE	RECORD
41	1/13	@ Sa	5-2 W	18-18-1-4
42	1/15	@ Hou	1-2 L	18-19-1-4
43	1/16	@ Hou	3-2 SOW	19-19-1-4
44	1/18	@ Tex	4-3 OTW	20-19-1-4
45	1/21	CHI (10,261)	1-4 L	20-20-1-4
46	1/22	CHI (7,861)	3-5 L	20-21-1-4
47	1/26	@ Rch	2-3 SOL	20-21-1-5
48	1/28	RFD (8,851)	5-2 W	21-21-1-5
49	1/29	@ Peo	3-2 W	22-21-1-5
50	2/4	HAM (6,580)	1-2 L	22-22-1-5
51	2/5	MIL (10,423)	2-6 L	22-23-1-5
52	2/9	@ Chi	7-5 W	23-23-1-5
53	2/12	@ Le	1-2 SOL	23-23-1-6
54	2/13	@ Rch	1-3 L	23-24-1-6
55	2/16	HAM (7,429)	5-3 W	24-24-1-6
56	2/18	TEX (8,509)	2-3 SOL	24-24-1-7
57	2/19	@ Tor	3-4 SOL	24-24-1-8
58	2/20	PEO (6,400)	4-2 W	25-24-1-8
59	2/25	LE (8,398)	5-3 W	26-24-1-8
60	2/26	@ Le	2-3 L	26-25-1-8
61	2/27	@ Ham	5-2 W	27-25-1-8
62	3/4	RCH (9,055)	5-4 W	28-25-1-8
63	3/5	RCH (10,058)	5-2 W	29-25-1-8
64	3/8	@ Peo	3-0 W	30-25-1-8
65	3/11	@ Okc	5-6 OTL	30-25-2-8
66	3/12	@ Okc	5-2 W	31-25-2-8
67	3/13	@ Sa	5-4 SOW	32-25-2-8
68	3/16	OKC (7,125)	2-1 SOW	33-25-2-8
69	3/18	LE (8,530)	2-7 L	33-26-2-8
70	3/19	RCH (10,834)	3-1 W	34-26-2-8
71	3/20	RFD (8,113)	5-3 W	35-26-2-8
72	3/23	TOR (8,905)	1-5 L	35-27-2-8
73	3/25	@ Tex	3-5 L	35-28-2-8
74	3/26	@ Tex	1-5 L	35-29-2-8
75	4/1	@ Abb	2-4 L	35-30-2-8
76	4/2	@ Abb	0-1 L	35-31-2-8
77	4/6	@ Mil	2-1 W	36-31-2-8
78	4/8	ABB (10,834)	0-6 L	36-32-2-8
79	4/9	@ Rfd	2-4 L	36-33-2-8
80	4/10	@ Mil	1-4 L	36-34-2-8
	.,	O		555120

OPENING NIGHT LINEUP

3	Pyett	D	18	Andersson	F
7	B. Smith	D	19	Amadio	D
8	Emmerton	F	22	Owens	F
9	Pare	F	25	Tardif	F
10	J. Johnson	F	27	Tatar	F
12	. Raedeke	F	31	MacDonald	G
13	Mursak	F	32	Lashoff	D
14	Minard	F	33	Janik	D
15	I. Filppula	F	35	McCollum	G
17	Coetzee	F	44	Meech	D

1	Pearce	G	14	Minard	F
3	Pyett	D	15	I. Filppula	F
4	Ehrhardt	D	18	Andersson	F
6	Nyquist	F	19	Amadio	D
7	B. Smith	D	20	Straub	F
8	Emmerton	F	25	Tardif	F
9	Pare	F	27	Tatar	F
10	J. Johnson	F	28	Kolosov	D
11	Keefe	F	32	Lashoff	D
12	Raedeke	F	35	McCollum	G

2009-10 Season

Regular Season - 7th of 7 in North Division, 14th of 14 in Western Conference, 26th of 29 in AHL

Overall: 34-39-3-4, 75 points Home: 19-19-1-1, 40 points Road: 15-20-2-3, 35 points

Playoffs - Did Not Qualify

General Manager – Bob McNamara Head Coach – Curt Fraser Assistant Coach – Jim Paek Medical Therapist – Rob Snitzer Equipment Manager – Brad Thompson



REGULAR SEASON

Player	GP	G	Α	PTS	+/-	PIM	PP	SH	GW	FG	OT	UG	SHT	PCT
Williams, Jeremy	77	32	31	63	-15	55	14	1	2	7	0	2	210	15.2%
Rissmiller, Patrick	63	20	25	45	2	18	9	1	4	3	0	1	121	16.5%
Mursak, Jan	79	24	18	42	12	46	4	0	2	6	0	2	139	17.3%
Ritola, Mattias	73	19	23	42	-3	50	6	1	2	2	0	2	178	10.7%
Pare, Francis	77	16	23	39	19	20	3	1	3	3	0	2	150	10.7%
Emmerton, Cory	76	12	25	37	0	22	1	0	0	2	0	3	114	10.5%
Janik, Doug	66	6	31	37	4	84	0	0	1	0	1	0	116	5.2%
Tardif, Jamie	77	16	17	33	-9	90	6	1	2	2	0	2	162	9.9%
Newbury, Kris	52	11	22	33	-13	144	3	0	3	1	0	0	96	11.5%
Kindl, Jakub	73	3	30	33	-4	59	1	0	0	0	0	0	142	2.1%
Tatar, Tomas	58	16	16	32	8	12	3	0	3	2	0	1	98	16.3%
Pyett, Logan	80	9	21	30	7	41	2	2	0	0	0	1	125	7.2%
Vigilante, John	79	11	14	25	3	31	0	0	2	1	0	0	108	10.2%
Abdelkader, Justin	33	11	13	24	6	86	1	1	3	1	0	0	69	15.9%
Delmore, Andy	54	5	15	20	4	32	0	0	0	0	0	0	125	4.0%
McGrath, Evan	57	8	11	19	-18	25	1	0	2	1	0	0	84	9.5%
Nylander, Michael	24	2	16	18	-8	14	0	0	0	1	0	0	28	7.1%
May, Brad	17	5	5	10	-1	40	1	0	0	1	0	1	34	14.7%
Lemieux, Francis	21	2	8	10	-4	20	0	0	0	0	0	0	35	5.7%
Kolosov, Sergei	66	2	6	8	-7	29	0	0	0	0	0	0	57	3.5%
Armstrong, Riley	17	3	2	5	0	14	0	0	0	1	0	0	31	9.7%
Axelsson, Dick	17	2	3	5	1	6	1	0	0	0	0	1	21	9.5%
Owens, Jordan	17	1	4	5	-1	22	0	0	0	0	0	0	28	3.6%
Ehrhardt, Travis	42	0	5	5	-9	38	0	0	0	0	0	0	37	0.0%
Walsh, Mike	18	2	0	2	-4	5	0	0	0	0	0	0	12	16.7%
Lashoff, Brian	6	0	2	2	5	2	0	0	0	0	0	0	3	0.0%
Crosty, Paul	58	0	2	2	-11	170	0	0	0	0	0	0	37	0.0%
Daavettila, Trent	2	1	0	1	-1	0	0	0	0	0	0	0	3	33.3%
Tollefsen, Ole-Kristian	16	1	0	1	-1	44	0	0	1	0	0	0	15	6.7%
Wong, Brandon	3	0	1	1	0	0	0	0	0	0	0	0	4	0.0%
Galvin, Tom	4	0	1	1	-4	2	0	0	0	0	0	0	4	0.0%
Stokes, Ryan	7	0	1	1	-1	11	0	0	0	0	0	0	7	0.0%
McCollum, Tom	32	0	1	1	0	4	0	0	0	0	0	0	0	0.0%
Coetzee, Willie	2	0	0	0	0	0	0	0	0	0	0	0	4	0.0%
Ferraro, Landon	2	0	0	0	0	0	0	0	0	0	0	0	2	0.0%
Kroll, Johann	2	0	0	0	0	2	0	0	0	0	0	0	0	0.0%
Lilja, Andreas	4	0	0	0	-2	6	0	0	0	0	0	0	1	0.0%
Pearce, Jordan	5	0	0	0	0	0	0	0	0	0	0	0	0	0.0%
Rohlfs, David	5	0	0	0	-4	2	0	0	0	0	0	0	5	0.0%
Piche, Sebastien	9	0	0	0	-1	4	0	0	0	0	0	0	14	0.0%
Larsson, Daniel	53	0	0	0	0	14	0	0	0	0	0	0	0	0.0%
Bench	80	4		4		8								
Griffins Totals	80	244	392	632		1272	56	8	30	34	1	18	2423	10.1%
Opponent Totals	80	265				1229	68	4	42	46	3		2379	11.1%

Goalie	GP	MIN	GAA	W	L	SOL	EN	SO	GA	SAVES	SPCT
Larsson, Daniel	53	2839:47	2.85	23	24	2	5	1	135	1260	0.903
McCollum, Tom	32	1741:24	3.48	10	16	2	4	0	101	749	0.881
Pearce, Jordan	5	235:43	3.82	1	2	0	1	0	15	105	0.875
Griffins Totals	80	4847:50	3.28	34	42	4	10	1	265	2114	0.889
Opponent Totals	80	4847:50	3.02	46	30	4	13	5	244	2179	0.899

2009-10 Season Scoring by Period

REGULAR SEASON

1st Pl	ER	2nd	PER	3rd F	ER	OVER	RTIME	SHOO	TOUT	TOTA	LS
GF	GA	GF	GA	GF	GA	GF	GA	GF	GA	GF	GA
67	85	77	102	95	71	1	3	4	4	244	265
					5	hots by	Period				
1st PI	ER	2nd	2nd PER		3rd PER		RTIME	SHOO	TOUT	TOTA	LS
SF	SA	SF	SA	SF	SA	SF	SA	SF	SA	SF	SA
804	777	826	838	764	736	25	24	4	4	2423	2379
Powe	Power Play: 56-328 (17.1%)		28 (17.1%)	17th	of 29 in	AHL					
Penal	ty Kill:	274-3	342 (80.1%)) 26th	of 29 in	AHL					

2009-10 Results

			20)U 🤊 - 8 U	nes!	uus			
GAME	DATE	OPP/HOME ATT.	SCORE	RECORD	GAME	DATE	OPP/HOME ATT.	SCORE	RECORD
1	10/3	@ Peo	3-1 W	1-0-0-0	41	1/15	PEO (9,969)	2-3 L	20-20-0-1
2	10/10	@ Tor	2-3 L	1-1-0-0	42	1/16	HAM (6,859)	3-1 W	21-20-0-1
3	10/15	@ Tex	0-2 L	1-2-0-0	43	1/17	RFD (4,164)	3-4 L	21-21-0-1
4	10/17	@ Sa	4-7 L	1-3-0-0	44	1/22	TOR (9,819)	1-4 L	21-22-0-1
5	10/18	@ Sa	2-7 L	1-4-0-0	45	1/23	@ Rfd	2-5 L	21-23-0-1
6	10/23	ABB (10,834)	5-3 W	2-4-0-0	46	1/24	@ Chi	1-5 L	21-24-0-1
7	10/24	TOR (5,377)	4-3 SOW	3-4-0-0	47	1/29	CHI (8,772)	0-3 L	21-25-0-1
8	10/25	ABB (6,000)	6-1 W	4-4-0-0	48	1/30	RFD (7,121)	2-3 L	21-26-0-1
9	10/29	HOU (2,177)	2-0 W	5-4-0-0	49	2/3	@ Rfd	3-5 L	21-27-0-1
10	10/30	HOU (4,473)	3-1 W	6-4-0-0	50	2/5	TOR (6,771)	6-3 W	22-27-0-1
11	11/6	CHI (7,353)	5-4 W	7-4-0-0	51	2/6	HOU (7,034)	2-3 L	22-28-0-1
12	11/8	@ Le	8-6 W	8-4-0-0	52	2/9	@ Tex	2-1 W	23-28-0-1
13	11/11	LE (7,421)	2-1 SOW	9-4-0-0	53	2/12	@ Hou	7-2 W	24-28-0-1
14	11/13	MIL (6,934)	3-2 OTW	10-4-0-0	54	2/13	@ Hou	0-1 OTL	24-28-1-1
15	11/14	RCH (6,462)	1-3 L	10-5-0-0	55	2/15	@ Rfd	1-2 OTL	24-28-2-1
16	11/20	TEX (7,087)	4-1 W	11-5-0-0	56	2/19	HAM (8,493)	3-4 L	24-29-2-1
17	11/21	@ Tor	6-3 W	12-5-0-0	57	2/20	PEO (9,946)	3-5 L	24-30-2-1
18	11/25	@ Chi	2-3 L	12-6-0-0	58	2/21	TEX (5,687)	5-4 W	25-30-2-1
19	11/27	RFD (8,985)	3-4 L	12-7-0-0	59	2/24	SA (3,935)	2-3 L	25-31-2-1
20	11/28	@ Peo	2-1 W	13-7-0-0	60	2/26	@ Rch	3-5 L	25-32-2-1
21	12/1	@ Le	2-6 L	13-8-0-0	61	2/27	@ Le	3-5 L	25-33-2-1
22	12/4	RFD (6,645)	1-2 L	13-9-0-0	62	2/28	@ Le	5-6 SOL	25-33-2-2
23	12/5	PEO (6,583)	4-1 W	14-9-0-0	63	3/4	@ Peo	3-4 L	25-34-2-2
24	12/9	SA (3,412)	4-2 W	15-9-0-0	64	3/5	MTB (9,561)	4-1 W	26-34-2-2
25	12/11	LE (5,856)	4-3 SOW	16-9-0-0	65	3/6	MTB (10,834)	1-2 OTL	26-34-3-2
26	12/12	MIL (5,639)	1-3 L	16-10-0-0	66	3/12	@ Ham	3-2 W	27-34-3-2
27	12/13	@ Tor	7-2 W	17-10-0-0	67	3/13	@ Ham	3-4 SOL	27-34-3-3
28	12/15	@ Peo	3-4 SOL	17-10-0-1	68	3/14	@ Rch	3-2 W	28-34-3-3
29	12/18	@ Sa	2-4 L	17-11-0-1	69	3/19	@ Mtb	4-3 W	29-34-3-3
30	12/19	@ Tex	4-2 W	18-11-0-1	70	3/21	@ Mtb	0-4 L	29-35-3-3
31	12/20	@ Hou	3-5 L	18-12-0-1	71	3/25	@ Mil	3-2 W	30-35-3-3
32	12/26	CHI (6,698)	4-7 L	18-13-0-1	72	3/26	MIL (10,444)	6-3 W	31-35-3-3
33	12/27	PEO (8,519)	1-5 L	18-14-0-1	73	3/27	TEX (10,503)	4-5 SOL	31-35-3-4
34	12/28	@ Mil	2-5 L	18-15-0-1	74	3/31	RCH (3,801)	0-3 L	31-36-3-4
35	12/31	HAM (7,865)	3-7 L	18-16-0-1	75	4/2	@ Abb	3-4 L	31-37-3-4
36	1/2	@ Rfd	5-4 SOW	19-16-0-1	76	4/3	@ Abb	1-2 L	31-38-3-4
37	1/3	LE (2,880)	2-7 L	19-17-0-1	77	4/7	RCH (5,275)	6-3 W	32-38-3-4
38	1/6	SA (3,605)	2-3 L	19-18-0-1	78	4/9	LE (10,834)	6-1 W	33-38-3-4
39	1/8	@ Rch	6-3 W	20-18-0-1	79	4/10	@ Chi	4-6 L	33-39-3-4
40	1/9	@ Ham	2-5 L	20-19-0-1	80	4/11	@ Mil	2-1 W	34-39-3-4

OPENING NIGHT LINEUP

3	Pyett	D	18	Ritola	F
4	Ehrhardt	D	20	Jeremy Willian	ms F
5	Kindl	D	21	Lemieux	F
8	Emmerton	F	22	Delmore	D
9	McGrath	F	23	Crosty	F
10	Vigilante	F	25	Tardif	F
11	Newbury	F	28	Kolosov	D
12	Axelsson	F	33	Janik	D
13	Mursak	F	35	McCollum	G
17	Pare	F	36	Pearce	G

Pyett	D	18	Ritola	F
Ehrhardt	D	20	Jeremy Williams	F
Kindl	D	21	Wong	F
Owens	F	22	Ferraro	F
Emmerton	F			D
Coetzee	F	25	Tardif	F
Vigilante	F	28	Kolosov	D
R. Armstrong	F	31	Larsson	G
Mursak	F	32	Lashoff	D
Pare	F	35	McCollum	G
	Ehrhardt Kindl Owens Emmerton Coetzee Vigilante R. Armstrong Mursak	Ehrhardt D Kindl D Owens F Emmerton F Coetzee F Vigilante F R. Armstrong F Mursak F	Ehrhardt D 20 Kindl D 21 Owens F 22 Emmerton F 23 Coetzee F 25 Vigilante F 28 R. Armstrong F 31 Mursak F 32	Ehrhardt D 20 Jeremy Williams Kindl D 21 Wong Owens F 22 Ferraro Emmerton F 23 Crosty Coetzee F 25 Tardif Vigilante F 28 Kolosov R. Armstrong F 31 Larsson Mursak F 32 Lashoff

2008-09 Season

Regular Season - 3rd of 7 in North Division, 4th of 15 in Western Conference, 8th of 29 in AHL

Overall: 43-25-6-6, 98 points Home: 25-8-3-4, 57 points Road: 18-17-3-2, 41 points

Playoffs - Lost in North Division Finals

North Division Semifinals – Defeated #2 Hamilton, 4-2 North Division Finals – Lost to #1 Manitoba, 0-4

General Manager – Bob McNamara Head Coach – Curt Fraser Assistant Coach – Jim Paek Medical Therapist – Rob Snitzer Equipment Manager – Brad Thompson



REGULAR SEASON

REGULAR SEASON														
<u>Player</u>	GP	G	Α.	PTS	+/-	PIM	PP	SH	GW	FG	OT	UG	SHT	PCT
Haydar, Darren	79	31	49	80	-22	26	16	1	5	9	0	1	197	15.7%
Abdelkader, Justin	76	24	28	52	-2	102	10	1	2	4	1	0	195	12.3%
Pare, Francis	63	24	24	48	23	14	3	0	3	2	0	2	140	17.1%
McGrath, Evan	68	17	30	47	12	24	5	1	3	2	0	1	112	15.2%
Leino, Ville	57	15	31	46	2	18	6	1	4	2	0	0	125	12.0%
Stafford, Garrett	70	11	34	45	3	50	7	0	0	3	0	1	130	8.5%
Ritola, Mattias	66	15	27	42	-13	32	5	1	3	2	0	2	165	9.1%
Helm, Darren	55	13	24	37	-10	24	4	3	3	3	0	4	156	8.3%
Emmerton, Cory	69	10	25	35	-9	18	2	0	2	0	0	0	152	6.6%
Kindl, Jakub	78	6	27	33	-14	76	3	0	2	4	0	0	116	5.2%
Oulahen, Ryan	73	19	12	31	7	31	3	1	1	4	0	1	137	13.9%
Lemieux, Francis	58	13	16	29	12	48	2	0	3	1	0	0	109	11.9%
Gagnon, Aaron	61	8	11	19	6	28	0	2	2	1	0	0	87	9.2%
Tardif, Jamie	55	9	9	18	-1	43	0	0	0	2	0	1	124	7.3%
Wilson, Landon	15	8	7	15	2	37	7	0	0	3	0	0	41	19.5%
Ericsson, Jonathan	40	2	13	15	12	48	2	0	0	0	0	0	78	2.6%
Galvin, Tom	71	2	13	15	2	40	0	0	0	1	0	0	50	4.0%
Pyett, Logan	61	3	11	14	-1	12	0	0	1	1	0	0	71	4.2%
McCarty, Darren	19	5	6	11	0	21	0	0	1	2	0	1	29	17.2%
Kolosov, Sergei	70	4	7	11	-4	36	1	0	0	1	0	0	55	7.3%
Mursak, Jan	51	2	7	9	0	25	0	0	0	0	0	0	77	2.6%
Downey, Aaron	65	2	7	9	-8	126	0	0	0	1	0	0	46	4.3%
Jozsa, Jason	50	1	6	7	9	30	0	0	1	0	1	0	39	2.6%
Lashoff, Brian	6	1	4	5	1	0	1	0	0	0	0	0	10	10.0%
Walsh, Mike	15	3	1	4	-1	10	0	0	1	0	0	0	11	27.3%
Atherton, P.J.	16	1	2	3	-1	12	0	0	0	0	0	0	16	6.3%
Andersson, Joakim	1	0	1	1	0	2	0	0	0	0	0	0	2	0.0%
Chelios, Chris	2	0	1	1	0	2	0	0	0	0	0	0	4	0.0%
Peterson, Brett	18	0	1	1	0	4	0	0	0	0	0	0	20	0.0%
Pearce, Jordan	1	0	0	0	0	0	0	0	0	0	0	0	0	0.0%
Torquato, Zack	1	0	0	0	0	0	0	0	0	0	0	0	0	0.0%
Raedeke, Brent	2	0	0	0	-1	0	0	0	0	0	0	0	3	0.0%
Charleston, Dan	3	0	0	0	0	4	0	0	0	0	0	0	3	0.0%
Gelech, Randall	5	0	0	0	-1	2	0	0	0	0	0	0	6	0.0%
Larsson, Daniel	40	0	0	0	0	0	0	0	0	0	0	0	0	0.0%
Howard, Jimmy	45	0	0	0	0	6	0	0	0	0	0	0	0	0.0%
Bench	80	6		6		12								
Griffins Totals	80	255	434	683		963	77	11	37	48	2	14	2512	10.2%
Opponent Totals	80	226				1031	51	12	31	32	6		2438	9.3%

Goalie	GP	MIN	GAA	W	L	SOL	EN	SO	GA	SAVES	SPCT
Howard, Jimmy	45	2644:25	2.54	21	18	4	1	4	112	1215	0.916
Larsson, Daniel	40	2152:20	2.76	22	12	2	3	5	99	964	0.907
Pearce, Jordan	1	58:44	5.11	0	1	0	0	0	5	33	0.868
Griffins Totals	80	4877:20	2.78	43	31	6	4	9	226	2212	0.907
Opponent Totals	80	4877:20	3.14	37	37	6	8	1	255	2257	0.898

2008-09 Season Scoring by Period

REGULAR SEASON

1st PER 2nd PER		PER	3rd PER		OVERTIME		SHOOTOUT		TOTAL	.s	
GF	GA	GF	GA	GF	GΑ	GF	GA	GF	GA	GF	GA
75	62	93	78	79	74	2	6	6	6	255	226
					S	hots by	/ Period				
1st PE	R	2nd F	PER	3rd P	ER	OVE	RTIME	SHOO	TOUT	TOTAL	.S
SF	SA	SF	SA	SF	SA	SF	SA	SF	SA	SF	SA
816	774	855	884	797	731	38	43	6	6	2512	2438
Powe	r Play:	77-39	1 (19.7%)	4th o	f 29 in <i>l</i>	١HL					
Penal	tv Kill:	306-3	57 (85.7%)	3rd o	f 29 in A	AHL					

PLAYOFFS

Player	GP	G	Α	PTS	+/-	PIM	PP	SH	GW	FG	ОТ	UG	SHT	PCT
Leino, Ville	10	3	10	13	+/-	10	2	0	0	0	0	0	24	12.5%
	10	4	7	11	5	4	2	0	1	0	0	0	27	14.8%
Haydar, Darren Abdelkader, Justin	10	6	2	8	2	23	1	0	2	0	0	1	42	14.8%
Lashoff, Brian	8	1	4	5	0	23	1	0	0	0	0	0	8	12.5%
	-	1			-		1	-	-	-	-	-	_	
Jozsa, Jason	10	0	5	5	3	7	0	0	0	0	0	0	8	0.0%
Stafford, Garrett	10	0	5	5	-1	4	0	0	0	0	0	0	14	0.0%
McCarty, Darren	10	3	1	4	-6	8	ı	0	0	1	0	0	17	17.6%
Pare, Francis	10	2	2	4	1	2	0	0	0	1	0	0	14	14.3%
Kindl, Jakub	10	2	1	3	-2	2	0	1	1	1	0	0	29	6.9%
Andersson, Joakim	10	1	2	3	-4	4	0	0	0	0	0	0	15	6.7%
Gagnon, Aaron	10	1	2	3	2	2	0	0	0	1	0	0	12	8.3%
Galvin, Tom	10	1	2	3	-3	8	1	0	0	1	0	0	6	16.7%
Tardif, Jamie	10	2	0	2	2	8	0	0	0	0	0	0	23	8.7%
Ritola, Mattias	8	0	2	2	-3	0	0	0	0	0	0	0	9	0.0%
Emmerton, Cory	9	1	0	1	2	2	0	0	0	0	0	0	11	9.1%
Peterson, Brett	1	0	1	1	1	0	0	0	0	0	0	0	1	0.0%
Mursak, Jan	6	0	1	1	2	0	0	0	0	0	0	0	11	0.0%
Lemieux, Francis	7	0	1	1	-2	8	0	0	0	0	0	0	8	0.0%
Downey, Aaron	10	0	1	1	0	44	0	0	0	0	0	0	4	0.0%
Pyett, Logan	1	0	0	0	0	0	0	0	0	0	0	0	1	0.0%
Howard, Jimmy	10	0	0	0	0	0	0	0	0	0	0	0	0	0.0%
Kolosov, Sergei	10	0	0	0	4	9	0	0	0	0	0	0	5	0.0%
Bench	10	0		0		0								
Griffins Totals	10	27	49	76		147	8	1	4	5	0	1	289	9.3%
Opponent Totals	10	25	37	62		150	7	2	6	5	1	3	241	10.4%

PLAYOFFS

Goalie	GP	MIN	GAA	W	L	EN	SO	GA	SAVES	SPCT
Howard, Jimmy	10	598:26	2.41	4	6	1	0	24	216	0.900
Griffins Totals	10	602:42	2.49	4	6	1	0	25	216	0.896
Opponent Totals	10	602:42	2.69	6	4	2	0	27	262	0.907

PLAYOFFS

	Scoring by Period										
1st F	PER	2nd F	PER	3rd	PER	OVER	RTIME	TOTA	ALS		
GF	GA	GF	GA	GF	GA	GF	GA	GF	GA		
9	9	6	6	12	9	0	1	27	25		

Shots by Period 1st PER 2nd PER 3rd PER **OVERTIME TOTALS** SA SF SF SA SF SA SA SA 89 78 92 97 107 65 289 241

Power Play: Penalty Kill: 8-45 (17.8%) T6th of 16 in AHL 36-43 (83.7%) 7th of 16 in AHL

2012-13 Season ()

2008-09 Results

					0000	,,,,,,,,,,,,,,,,,,,,,,,,,,,,,,,,,,,,,,,			
GAME	DATE	OPP/HOME ATT.	SCORE	RECORD	GAME	DATE	OPP/HOME ATT.	SCORE	RECORD
1	10/11	@ Le	3-4 OTL	0-0-1-0	41	1/16	MTB (8,589)	4-6 L	24-9-5-3
2	10/18	@ Le	4-3 SOW	1-0 1-0	42	1/17	@ Rfd	3-2 W	25-9-5-3
3	10/19	@ Tor	7-3 W	2-0-1-0	43	1/19	@ Rfd	1-2 OTL	25-9-6-3
4	10/25	HAM (10,834)	6-4 W	3-0-1-0	44	1/21	TOR (5,884)	3-2 OTW	26-9-6-3
5	10/26	NOR (3,270)	6-3 W	4-0-1-0	45	1/23	QC (7,694)	2-1 SOW	27-9-6-3
6	10/29	SYR (2,854)	1-2 SOL	4-0-1-1	46	1/24	QC (9,370)	1-0 SOW	28-9-6-3
7	10/31	@ Mil	2-3 OTL	4-0-2-1	47	1/30	RCH (7,745)	2-3 SOL	28-9-6-4
8	11/1	MIL (5,144)	4-5 L	4-1-2-1	48	1/31	RCH (8,306)	8-4 W	29-9-6-4
9	11/7	LE (6,794)	5-1 W	5-1-2-1	49	2/4	@ Qc	3-2 W	30-9-6-4
10	11/8	@ Peo	3-5 L	5-2-2-1	50	2/6	CHI (7,718)	6-3 W	31-9-6-4
11	11/11	HOU (7,352)	1-0 W	6-2-2-1	51	2/7	LE (6,096)	1-4 L	31-10-6-4
12	11/14	HFD (7,179)	3-2 W	7-2-2-1	52	2/8	@ Tor	5-10 L	31-11-6-4
13	11/15	@ Qc	3-1 W	8-2-2-1	53	2/10	@ Mil	3-4 L	31-12-6-4
14	11/16	@ Mil	4-5 L	8-3-2-1	54	2/13	@ Syr	1-2 SOL	31-12-6-5
15	11/18	@ Mil	2-3 L	8-4-2-1	55	2/14	@ Tor	4-5 L	31-13-6-5
16	11/21	WBS (7,430)	2-3 SOL	8-4-2-2	56	2/18	@ Rch		32-13-6-5
17	11/22	@ Chi	3-6 L	8-5-2-2	57	2/20	MTB (10,834)	5-1 W	33-13-6-5
18	11/23	@ low	5-4 OTW		58	2/21	LE (9,970)	2-4 L	33-14-6-5
19	11/26	MCH (3,129)	2-3 SOL	9-5-2-3	59	2/22	SA (5,517)	5-4 W	34-14-6-5
20	11/28	CHI (7,361)	3-2 W	10-5-2-3	60	2/27	@ Syr	5-6 L	34-15-6-5
21	11/29	RCH (5,392)	3-1 W	11-5-2-3	61	2/28	@ Le	2-3 SOL	34-15-6-6
22	11/30	@ Chi	1-0 W	12-5-2-3	62	3/1	@ Tor	5-4 W	35-15-6-6
23	12/5	TOR (9,117)	2-3 OTL	12-5-3-3	63	3/4	RFD (7,178)	3-1 W	36-15-6-6
24	12/6	HAM (9,628)	2-5 L	12-6-3-3	64	3/5	@ Hou	1-2 L	36-16-6-6
25	12/12	@ Mtb	6-5 W	13-6-3-3	65	3/7	@ Sa	5-1 W	37-16-6-6
26	12/13	@ Mtb	2-4 L	13-7-3-3	66	3/13	PEO (8,759)	4-1 W	38-16-6-6
27	12/17	SYR (2,914)	5-1 W	14-7-3-3	67	3/14	PEO (9,177)	1-3 L	38-17-6-6
28	12/19	MIL (6,658)	6-3 W	15-7-3-3	68	3/15	MIL (10,834)	1-2 L	38-18-6-6
29	12/20	MIL (5,982)	2-0 W	16-7-3-3	69	3/20	TOR (10,834)	2-1 SOW	
30	12/21	@ Rch	6-0 W	17-7-3-3	70	3/21	TOR (10,834)	3-2 W	40-18-6-6
31	12/26	PEO (6,497)	3-4 OTL	17-7-4-3	71	3/22	@ Le	3-2 W	41-18-6-6
32	12/27	LE (5,881)	2-0 W	18-7-4-3	72	3/25	@ Wbs	3-5 L	41-19-6-6
33	12/30	@ Peo	3-1 W	19-7-4-3	73	3/27	@ Nor	2-1 W	42-19-6-6
34	12/31	IOW (8,084)	6-0 W	20-7-4-3	74	3/28	@ Phi	4-7 L	42-20-6-6
35	1/2	@ Hfd	1-3 L	20-8-4-3	75	3/29	@ Phi	1-4 L	42-21-6-6
36	1/3	@ Mch	2-1 W	21-8-4-3	76	4/3	@ Ham	3-6 L	42-22-6-6
37	1/7	RFD (6,101)	6-5 SOW		77	4/4	@ Ham	2-4 L	42-23-6-6
38	1/9	PHI (7,331)	3-4 OTL	22-8-5-3	78	4/5	@ Rch	3-0 W	43-23-6-6
39 40	1/10	PHI (6,740)	4-0 W	23-8-5-3	79	4/10	HAM (10,834)	2-3 L	43-24-6-6
40	1/14	@ Ham	3-1 W	24-8-5-3	80	4/11	@ Peo	2-5 L	43-25-6-6

North Division Semifinals - #3 Grand Rapids defeated #2 Hamilton, 4-2

NOLLI	DIVISION Semin	<u>illiais - #3 Graffu Napius uere</u>	ateu #Z nammton, 4-Z	
P1	4/17	@ Ham	4-3 W	1-0
P2	4/18	@ Ham	3-1 W	2-0
P3	4/20	HAM (3,468)	4-5 L	2-1
P4	4/22	HAM (3,990)	3-4 OTL	2-2
P5	4/24	HAM (5,110)	4-1 W	3-2
P6	4/26	@ Ham	4 -1 \ N /	4-2

North Division Finals - #3 Grand Rapids lost to #1 Manitoba, 0-4

P7	5/1	@ Mtb	1-2 L	0-1
P8	5/2	@ Mtb	1-2 L	0-2
P9	5/4	MTB (2,541)	1-3 L	0-3
P10	5/6	MTB (2.019)	2-3 L	0-4

OPENING NIGHT LINEUP

2	Atherton	D	16	Oulahen	F
3	Pyett	D	18	Ritola	F
4	Ericsson	D	19	Abdelkader	F
5	Kindl	D	20	Haydar	F
7	Stafford	D	23	Tardif	F
8	Emmerton	F	26	L. Wilson	F
9	McGrath	F	28	Kolosov	D
11	Leino	F	30	Reichmuth	G
13	Mursak	F	31	Larsson	G
15	Helm	F	44	Downey	F

5	Kindl	D	20	Haydar	F
6	Brett Peterson	D	21	Lemieux	F
7	Stafford	D	23	Tardif	F
8	Emmerton	F	25	McCarty	F
10	Jozsa	D	26	Andersson	F
11	Leino	F	27	A. Gagnon	F
12	Galvin	D	28	Kolosov	D
13	Mursak	F	31	Larsson	G
17	Pare	F	33	Howard	G
19	Abdelkader	F	44	Downey	F

2007-08 Season

Regular Season - 5th of 7 in North Division, 13th of 15 in Western Conference,

25th of 29 in AHL

REGULAR SEASON

Turple, Dan

Rudkowsky, Cody

Opponent Totals

Griffins Totals

Overall: 31-41-2-6, 70 points 18-18-1-3, 40 points Home: Road: 13-23-1-3, 30 points

Playoffs - Did Not Qualify

General Manager - Bob McNamara Head Coach - Mike Stothers Assistant Coach - Jim Paek Medical Therapist - Rob Snitzer Equipment Manager - Brad Thompson



Player	GP	G	Α	PTS	+/-	PIM	PP	SH	GW	FG	ОТ	UG	SHT	PCT
								_	_		_			
Corazzini, Carl	80		36	60	-19	14	12	1	5	6	1	2	274	8.8%
Cullen, Mark	59		31	47	-10	61	8	2	1	2	0	2	158	10.1%
Stafford, Garrett	69		33	44	-4	36	7	1	0	2	0	0	141	7.8%
Hartigan, Mark	48		19	42	-6	76	8	1	4	6	0	2	160	14.4%
McGrath, Evan	78		17	35	-7	26	6	0	2	0	1	2	153	11.8%
Tardif, Jamie	80		17	34	-6	90	4	0	1	2	0	2	246	6.9%
Ericsson, Jonathan	69		24	34	.4	83	6	0	0	5	0	2	124	8.1%
Helm, Darren	67		15	31	-13	30	2	2	3	3	0	3	181	8.8%
Oulahen, Ryan	75		16	30	-11	47	4	1	3	1	0	2	165	8.5%
Ritola, Mattias	72		15	22	10	62	0	0	2	1	0	1	117	6.0%
Quincey, Kyle	66		15	20	-6	149	2	0	1	0	0	1	144	3.5%
Kindl, Jakub	75	3	14	17	-34	82	2	0	0	0	0	1	80	3.8%
Galvin, Tom	75		16	17	10	46	0	1	0	0	0	0	49	2.0%
Engelhardt, Brett	42		8	16	-9	33	3	0	2	1	0	1	101	7.9%
Gelech, Randall	70		8	15	-9	37	1	0	1	2	0	0	109	6.4%
Insana, Jon	65	0	13	13	-6	39	0	0	0	0	0	0	57	0.0%
Lemieux, Francis	26	6	5	11	0	28	0	0	1	2	0	1	45	13.3%
McCarty, Darren	13	5	5	10	-1	21	1	0	1	0	0	0	29	17.2%
Redenbach, Tyler	28	3	7	10	-4	10	1	0	0	0	0	0	48	6.3%
Ryno, Johan	12	3	4	7	3	8	1	0	0	0	0	0	20	15.0%
Jozsa, Jason	23	1	5	6	-8	12	1	0	0	0	0	0	34	2.9%
O'Leary, Mark	16	3	1	4	-3	29	0	0	0	0	0	0	21	14.3%
Meech, Derek	6	1	1	2	-7	0	1	0	0	0	0	0	11	9.1%
Ference, Brad	32		1	2	-5	78	0	0	0	0	0	1	32	3.1%
Kinley, Cleve	10	0	2	2	-2	2	0	0	0	0	0	0	9	0.0%
Foitik, Josef	13		2	2	-4	12	Ö	0	Ō	0	0	Ö	20	0.0%
Howard, Jimmy	54		2	2	0	28	Õ	Õ	Õ	0	0	Õ	0	0.0%
Walsh, Mike	9		0	1	-5	2	Ö	0	Ō	0	0	Ö	7	14.3%
Torquato, Zack	11	1	Õ	i	Õ	8	Õ	Õ	Õ	Õ	0	Õ	11	9.1%
Keefe, Adam	32		0	i	-5	124	0	0	0	0	0	0	17	5.9%
Karlander, Kory	2		1	i	1	2	Õ	Õ	Õ	Õ	Õ	Õ	4	0.0%
Hay, Darrell	4		1	i	-3	2	0	0	0	0	0	0	4	0.0%
Emmerton, Cory	7		i	i	0	0	ő	0	Õ	ő	ő	ő	11	0.0%
Turple, Dan	1		0	Ó	0	0	0	0	0	0	0	0	0	0.0%
Moyer, Russ	2		0	ő	-2	0	Ö	0	Ö	0	0	0	0	0.0%
Mueller, Chris	2		0	0	2	0	0	0	0	0	0	0	3	0.0%
Novotney, Landon	2		0	0	0	0	0	0	0	0	0	0	2	0.0%
	2		0	0	0	0	0	0	0	0	0	0	0	0.0%
Rudkowsky, Cody	5		0	0	-1	4	0	0	0	0	0	0	8	0.0%
Grigorenko, Igor	14		0	0	-3	14	0	0	0	0	0	0	7	0.0%
Clark, Neil														
Berkhoel, Adam	31	0	0	0	0	2	0	0	0	0	0	0	0	0.0%
Bench	80	4	225	4		16	70		27	22	2	22	2000	0.40/
Griffins Totals	80		335	545		1313	70	9	27	33	2	23	2606	8.1%
Opponent Totals	80	245	409	654		1370	74	10	43	47	2	13	2338	10.5%
REGULAR SEASON Goalie	GP	MIN		GAA	w		SOI		N	so	_	٨	CAVEC	CDCT
	<u> </u>			GAA 2.83		<u>L</u> 			<u> 4</u>		<u>G</u> 14		SAVES	SPCT
Howard, Jimmy		3097:1						2		2			1421	0.907
Berkhoel, Adam	31	1697:0		2.93	10	14	4		3	1	8	პ 1	657	0.888

0

0

31

49

0

1

43

27

0 0

0

6 7

0

0

0

3

1

2

245

210

0.857

0.818

0.895

0.919

6

9

2093

2396

20:00

14:17

4860:18

4860:18

1

2

80

80

3.00

8.40

3.02

2.59

2007-08 Season

REGULAR SEASON

REGU	ILAR SEA	SON			Sc	orina h	y Period				
1st P	ER	2nd	PER	3rd P	ER		RTIME	SHOO	TOUT	TOT	ALS
GF	GA	GF	GA	GF	GA	GF	GA	GF	GA	GF	GA
68	80	71	73	65	84	2	2	4	6	210	245

1st Pi	ER .	2nd I	PER	3rd P			y Period RTIME	SHOO	TOUT	тот	ALS
SF	SA	SF	SA	SF	SA	SF	SA	SF	SA	SF	SA
886	739	885	837	796	726	35	30	4	6	2606	2338
Powe	er Play:	70-42	7 (16.4%)	18th	of 29 in	AHL					
Pena	ltv Kill:	350-4	24 (82.5%)	18th	of 29 in	AHI					

			20	007-08	Res	ults			
GAME	DATE	OPP/HOME ATT.		RECORD	GAME	DATE	OPP/HOME ATT.	SCORE	RECORD
1	10/6	@ Le	3-2 W	1-0-0-0	41	1/12	PEO (8,912)	1-2 SOL	15-19-2-5
2	10/11	@ Mtb	4-2 W	2-0-0-0	42	1/16	RCH (4,936)	4-3 SOW	16-19-2-5
3	10/13	@ Mtb	4-3 OTW	3-0-0-0	43	1/18	RCH (8,451)	3-1 W	17-19-2-5
4	10/20	RFD (10,834)	1-5 L	3-1-0-0	44	1/20	@ Chi	5-2 W	18-19-2-5
5	10/21	QC (3,406)	2-3 L	3-2-0-0	45	1/25	@ Mil	0-4 L	18-20-2-5
6	10/24	@ Ham	5-3 W	4-2-0-0	46	1/26	CHI (9,802)	3-5 L	18-21-2-5
7	10/27	@ Peo	5-3 W	5-2-0-0	47	1/31	@ Peo	1-4 L	18-22-2-5
8	10/28	PEO (3,232)	1-7 L	5-3-0-0	48	2/1	@ low	0-3 L	18-23-2-5
9	11/1	RCH (4,595)	1-3 L	5-4-0-0	49	2/2	@ low	3-2 W	19-23-2-5
10	11/2	@ Rch	3-5 L	5-5-0-0	50	2/8	@ Le	4-1 W	20-23-2-5
11	11/9	@ Rfd	5-6 SOL	5-5-0-1	51	2/9	@ Le	2-3 L	20-24-2-5
12	11/10	TOR (7,110)	4-5 L	5-6-0-1	52	2/10	@ Rch	0-1 L	20-25-2-5
13	11/13	QC (7,525)	1-3 L	5-7-0-1	53	2/15	LE (10,062)	6-3 W	21-25-2-5
14	11/15	@ Mtb	1-2 L	5-8-0-1	54	2/16	MIL (10,834)	4-6 L	21-26-2-5
15	11/16	@ Mtb	2-4 L	5-9-0-1	55	2/19	SA (5,962)	5-4 W	22-26-2-5
16	11/21	HAM (3,299)	3-6 L	5-10-0-1	56	2/22	MTB (8,117)	1-4 L	22-27-2-5
17	11/23	IOW (4,877)	2-3 SOL	5-10-0-2	57	2/23	MTB (10,834)	1-0 W	23-27-2-5
18	11/24	IOW (4,634)	4-1 W	6-10-0-2	58	2/24	@ Qc	1-6 L	23-28-2-5
19	11/25	@ Rfd	1-3 L	6-11-0-2	59	2/27	@ Ham	3-5 L	23-29-2-5
20	11/28	@ Tor	6-1 W	7-11-0-2	60	2/29	@ Peo	4-2 W	24-29-2-5
21	11/30	@ Sa	1-4 L	7-12-0-2	61	3/2	LE (7,846)	6-4 W	25-29-2-5
22	12/1	@ Hou	3-4 OTL	7-12-1-2	62	3/5	TOR (6,526)	5-3 W	26-29-2-5
23	12/2	@ Mil	1-0 W	8-12-1-2	63	3/6	@ Mil	2-4 L	26-30-2-5
24	12/5	LE (2,911)	3-2 W	9-12-1-2	64	3/8	@ Le	3-5 L	26-31-2-5
25	12/7	SYR (6,376)	2-0 W	10-12-1-2	65	3/12	TOR (6,373)	7-1 W	27-31-2-5
26	12/8	SYR (9,262)	1-2 L	10-13-1-2	66	3/15	LE (9,523)	1-2 L	27-32-2-5
27	12/12	HAM (4,212)	2-1 SOW	11-13-1-2	67	3/16	@ Tor	2-3 L	27-33-2-5
28	12/14	HAM (4,734)	4-3 SOW	12-13-1-2	68	3/19	TOR (6,357)	1-2 L	27-34-2-5
29	12/15	MIL (5,510)	1-2 L	12-14-1-2	69	3/21	@ Rch	2-4 L	27-35-2-5
30	12/18	@ Mil	3-4 L	12-15-1-2	70	3/22	@ Syr	2-5 L	27-36-2-5
31	12/21	RFD (3,270)	2-1 SOW	13-15-1-2	71	3/26	LE (3,605)	6-1 W	28-36-2-5
32	12/22	CHI (6,396)	3-4 OTL	13-15-2-2	72	3/28	MIL (8,771)	2-3 SOL	28-36-2-6
33	12/26	@ Le	1-2 SOL	13-15-2-3	73	3/29	RCH (10,834)	2-5 L	28-37-2-6
34	12/27	@ Tor	0-2 L	13-16-2-3	74	3/30	@ Chi	4-6 L	28-38-2-6
35	12/29	MIL (4,910)	4-2 W	14-16-2-3	75	4/2	@ Tor	0-2 L	28-39-2-6
36	12/31	HAM (7,701)	0-1 L	14-17-2-3	76	4/4	HOU (10,834)	1-4 L	28-40-2-6
37	1/4	@ Ham	1-4 L	14-18-2-3	77	4/5	@ Rch	3-2 W	29-40-2-6
38	1/5	@ Syr	2-1 W	15-18-2-3	78	4/6	@ Ham	1-3 L	29-41-2-6
39	1/9	@ Qc	4-5 SOL	15-18-2-4	79	4/11	MTB (7,234)	6-3 W	30-41-2-6
40	1/11	PEO (5,735)	4-6 L	15-19-2-4	80	4/12	MTB (9,563)	3-2 OTW	31-41-2-6

OPENING NIGHT LINEUP

2	Ference	D	13	Ryno	F
3	Hartigan	F	14	Corazzini	F
4	Ericsson	D	16	Oulahen	F
5	Kindl	D	17	Cullen	F
6	Ritola	F	19	Grigorenko	F
7	Stafford	D	21	Engelhardt	F
8	Kinley	D	25	Tardif	F
9	McGrath	F	31	Berkhoel	G
11	Gelech	F	33	Howard	G
12	Galvin	D			

2006-07 Season

Regular Season - 4th of 6 in North Division, 8th of 13 in Western Conference,

17th of 27 in AHL

Overall: 37-32-6-5, 85 points Home: 22-13-2-3, 49 points Road: 15-19-4-2, 36 points

Playoffs - Lost in North Division Semifinals

North Division Semifinals - Lost to #1 Manitoba, 3-4

General Manager – Bob McNamara Head Coach – Greg Ireland Assistant Coach – Jim Paek Medical Therapist – Rob Snitzer Equipment Manager – Brad Thompson



Miller, Kip Hiller, Kip Hiller	Player	GP	G	Α	PTS	+/-	PIM	PP	SH	GW	FG	ОТ	UG	SHT	PCT
Hussey, Matt 75 15 29 44 1 36 4 1 1 3 0 2 25 67% Langfeld, Josh 38 13 19 32 -1 44 6 1 1 2 0 1 1 38 9.4% Bootland, Darryl 68 18 13 31 6 222 3 0 6 3 0 0 128 14.1% Campbell, Jeff 61 10 21 31 3 2 2 1 1 1 3 0 0 103 9.7% Meech, Derek 67 6 23 29 0 40 0 3 0 1 0 1 0 0 96 6.3% Meech, Derek 67 6 23 29 0 40 0 3 0 1 0 0 0 0 96 6.3% Meech, Derek 67 6 23 29 0 40 0 3 0 1 0 0 0 0 96 6.3% Meech, Derek 67 5 24 29 5 102 5 0 0 0 0 0 0 78 6.4% Cuincey, Kyle 65 4 18 22 -7 126 1 0 1 2 0 1 121 3.3% Syrvet, Danny 57 4 16 20 -5 16 1 0 1 2 0 0 1 12 0 0 72 5.6% Keller, Ryan 38 9 8 17 -4 26 2 0 0 1 2 0 0 72 5.6% Keller, Ryan Brooks, Brendan 51 9 8 17 -7 44 1 1 1 1 0 0 8 8 10.2% McGrath, Evan Kolanos, Krys 17 6 6 12 4 8 2 0 0 1 0 0 0 1 0 0 88 10.2% McGrath, Dan 80 1 10 11 13 97 0 0 0 0 0 0 0 6 13.3% Barney, Scott 40 4 8 12 -1 26 1 0 0 1 0 0 73 5.5% Smith, Dan 80 1 10 11 13 97 0 0 0 0 0 0 0 0 0 73 5.5% Smith, Dan 80 1 10 11 13 97 0 0 0 0 0 0 0 0 0 0 0 0 0 0 0 0 0 0	Miller, Kip	78	25	47	72	-5	48	10	0	3	2	1	2	149	16.8%
Bangfeld, Josh Bootland, Darryl 68															
Bootland, Darryl						-						-			
Campbell, Jeff															
Himelfarb, Eric 69 15 15 30 -5 60 1 5 1 3 0 1 155 9.7% Meech, Derek 67 6 23 29 0 40 0 3 0 1 0 0 96 6.3% Ericsson, Jonathan 67 5 24 29 5 102 5 0 0 0 0 0 0 78 6.4% Oulahen, Ryan 79 11 16 27 4 42 0 3 1 1 2 0 3 120 9.2% Cyntey, Lyle 65 4 18 22 -7 126 1 0 1 2 0 1 121 3.3% Syvret, Danny 57 4 16 20 -5 16 1 0 2 0 0 0 72 5.6% Keller, Ryan 38 9 8 17 -4 26 2 0 1 2 0 0 75 12.0% Brooks, Brendan 51 9 8 17 -7 44 1 1 1 1 0 0 8 81 10.2% Constant From 1 1 1 1 1 0 0 8 81 10.2% Constant From 1 1 1 1 1 1 0 0 1 1 1 1 1 1 1 1 1 1 1															
Meech, Derek 67 6 23 29 0 40 0 3 0 1 0 96 6.3% Ericsson, Jonathan 67 5 24 29 5 102 5 0 0 0 0 78 6.4% Oulahen, Ryan 79 11 16 27 4 42 0 3 1 2 0 31 20 32 20 9.2% Quincey, Kyle 65 4 18 22 -7 126 1 0 1 2 0 1 2 0 17 5.6% Keller, Ryan 38 9 8 17 -4 26 2 0 0 7 12.9% Brooks, Brendan 51 9 8 17 -7 44 1 1 1 0 0 0 0 0 7 12.9% McGrath, Evan 59 6 8															
Ericsson, Jonathan 67 5 24 29 5 102 5 0 0 0 0 0 78 6.4% Oulahen, Ryan 79 11 16 27 4 42 0 3 1 2 0 3 120 9.2% Quincey, Kyle 65 4 18 22 -7 126 1 0 1 2 0 1 121 3.3% Syvret, Danny 57 4 16 20 -5 16 1 0 2 0 0 0 72 5.6% Keller, Ryan 38 9 8 17 -4 26 2 0 1 2 0 0 0 75 12.0% Brooks, Brendan 51 9 8 17 -7 44 1 1 1 1 0 0 88 10.2% Grant, Jamie 27 9 6 15 5 18 2 1 2 2 0 0 70 70 12.9% McGrath, Evan 59 6 8 14 -1 41 0 0 1 1 0 0 1 60 10.0% Kolanos, Krys 17 6 6 12 4 8 2 0 0 4 0 0 45 13.3% Barney, Scott 40 4 8 12 -1 26 1 0 0 1 0 0 1 0 0 73 5.5% Smith, Dan 80 1 10 11 13 97 0 0 0 0 1 0 0 73 5.5% Smith, Dan 80 1 10 11 13 97 0 0 0 0 0 0 0 0 63 16.6% Avases, Scott 10 2 5 7 -2 6 0 0 0 0 0 0 0 0 0 37 0.0% Insana, Jon 44 3 3 6 12 22 0 0 0 0 0 0 0 0 37 0.0% Insana, Jon 44 3 3 6 12 22 0 0 0 1 1 3 7 1 0 0 2 7 11.1% Norton, Brad 43 1 4 5 0 102 0 0 0 0 0 0 0 1 3 0 0 3 7 0.0% Kefe, Adam 16 0 3 3 3 3 97 0 0 0 0 0 0 0 1 2 0 0 1 10.0% Kefe, Adam 16 0 3 3 3 3 97 0 0 0 0 0 0 0 1 0 0 1 0 0 0 6 6 3.3% Raduske, Brock 20 2 0 2 -3 12 0 0 0 0 0 0 0 0 0 1 0 0 0 0 6 6 3.3% Naumenko, Nick 6 0 3 3 3 -2 8 0 0 0 0 0 0 0 0 0 0 0 0 0 0 0 0 0 0															
Oulahen, Ryan Quincey, Kyle G5															
Quincey, Kýle 65 4 18 22 -7 126 1 0 1 2 0 1 121 3.3% Syvret, Danny 57 4 16 20 -5 16 1 0 2 0 0 72 5.6% Keller, Ryan 38 9 8 17 -7 44 1 1 1 0 0 75 12.0% Brooks, Brendan 51 9 8 17 -7 44 1 1 1 0 0 88 10.2% Tardif, Jamie 27 9 6 15 5 18 2 1 2 0 0 70 12.9% McGrath, Evan 17 6 6 12 4 8 2 0 0 0 0 4 0 4 1 1 13 1 0 0 0 0 0 0 0	Ericsson, Jonathan						102								
Syret, Danny 57 4 16 20 -5 16 1 0 2 0 0 72 5.6% Keller, Ryan 38 9 8 17 -4 26 2 0 1 2 0 0 75 12.0% Brooks, Brendan 51 9 8 17 -7 44 1 1 1 0 0 88 10.2% Tardif, Jamie 27 9 6 15 5 18 2 1 2 2 0 0 70 12.9% McGrath, Evan 59 6 8 14 -1 41 0 0 1 0 0 4 0 45 13.3% Barney, Scott 40 4 8 12 -1 26 1 0 0 0 0 0 63 1.6% Yoce, Tony 25 4 6 10	Oulahen, Ryan	79	11	16	27	4	42	0	3	1	2	0	3	120	9.2%
Keller, Ryan Seller, Ryan Selle	Quincey, Kyle			18			126	1	0	1			1		3.3%
Brooks, Érendan 51 9 8 17 -7 44 1 1 1 0 0 88 10.2% Tardif, Jamie 27 9 6 15 5 18 2 1 2 2 0 0 70 12.9% McGrath, Evan 59 6 8 14 -1 41 0 0 0 0 4 0 4 0 0 4 0 4 0 4 1 0 0 1 60 10.0% Kolanos, Krys 17 6 6 12 4 8 2 0 0 4 0 4 13.3% Smith, Dan 80 1 10 11 13 97 0 0 0 0 44 9.1% Simon, Ben 21 4 5 9 1 28 1 3 1 1 0 1	Syvret, Danny	57	4	16	20	-5	16	1	0	2	0	0	0	72	5.6%
Tardif, Jamie 27 9 6 15 5 18 2 1 2 2 0 0 70 12.9% McGrath, Evan 59 6 8 14 -1 41 0 0 1 0 1 0 0 1 60 10.0% Kolanos, Krys 17 6 6 12 4 8 2 0 0 4 0 0 45 13.3% Barney, Scott 40 4 8 12 -1 26 1 0 0 1 0 0 73 5.5% Smith, Dan 80 1 10 11 13 97 0 0 0 0 0 0 0 63 1.6% Voce, Tony 25 4 6 10 1 37 1 0 0 2 0 0 44 9.1% Simon, Ben 21 4 5 9 1 28 1 3 1 1 0 1 37 10.8% Parse, Scott 10 2 5 7 -2 6 0 0 0 0 0 0 0 26 7.7% Galvin, Tom 41 0 7 7 7 32 0 0 0 0 0 0 0 26 7.7% Galvin, Tom 41 0 7 7 7 32 0 0 0 0 0 0 0 37 0.0% Insana, Jon 44 3 3 6 12 22 0 0 0 0 1 0 1 29 10.3% Johansson, Jonas 12 3 2 5 1 10 2 0 1 1 0 0 27 11.1% Norton, Brad 43 1 4 5 0 102 0 0 0 0 0 0 0 16 6.3% Filppula, Valtteri 3 2 2 4 2 2 0 0 0 0 0 0 0 16 633.3% Naumenko, Nick 6 0 3 3 -2 8 0 0 0 0 0 0 0 13 0.0% Keefe, Adam 16 0 3 3 3 -2 8 0 0 0 0 0 0 0 13 0.0% Keefe, Adam 16 0 3 3 3 -2 8 0 0 0 0 0 0 0 13 0.0% Radunske, Brock 20 2 0 2 -3 12 0 0 0 1 0 0 0 0 1 100.0% Keefe, Jimmy 49 0 1 1 1 0 6 0 0 0 0 0 0 0 0 0 1 100.0% Kinley, Cleve 1 0 0 0 0 0 0 0 0 0 0 0 0 0 0 0 0 0 0	Keller, Ryan	38	9	8	17	-4	26	2	0	1	2	0	0	75	12.0%
Tardif, Jamie 27 9 6 15 5 18 2 1 2 2 0 0 70 12.9% McGrath, Evan 59 6 8 14 -1 41 0 0 1 0 0 1 60 10.0% Kolanos, Krys 17 6 6 12 4 8 2 0 0 4 0 0 45 13.3% Barney, Scott 40 4 8 12 -1 26 1 0 0 1 0 0 73 5.5% Smith, Dan 80 1 10 11 13 97 0 0 0 0 0 0 0 63 1.6% Voce, Tony 25 4 6 10 1 37 1 0 0 2 0 0 44 9.1% Simon, Ben 21 4 5 9 1 28 1 3 1 1 0 1 37 10.8% Parse, Scott 10 2 5 7 -2 6 0 0 0 0 0 0 0 2 6 7.7% Galvin, Tom 41 0 7 7 7 32 0 0 0 0 0 0 0 26 7.7% Galvin, Tom 41 0 7 7 7 32 0 0 0 0 1 0 1 29 10.3% Johansson, Jonas 12 3 2 5 1 10 2 0 1 1 0 0 27 11.1% Norton, Brad 43 1 4 5 0 102 0 0 0 0 0 0 0 16 6.3% Filppula, Valtteri 3 2 2 4 2 2 0 0 0 0 0 0 0 0 6 33.3% Naumenko, Nick 6 0 3 3 -2 8 0 0 0 0 0 0 0 0 16 6.3% Naumenko, Nick 6 0 3 3 3 -2 8 0 0 0 0 0 0 0 0 13 0.0% Keefe, Adam 16 0 3 3 3 3 97 0 0 0 0 0 0 0 13 0.0% Keefe, Adam 16 0 3 3 3 3 97 0 0 0 0 0 0 0 1 10 0 26 7.7% Beckett, Jason 4 1 0 0 1 1 2 0 0 0 0 0 0 0 0 0 0 0 0 0 0	Brooks, Brendan	51	9	8	17	-7	44	1	1	1	1	0	0	88	10.2%
Kolanos, Krys 17 6 6 12 4 8 2 0 0 4 0 45 13.3% Barney, Scott 40 4 8 12 -1 26 1 0 0 1 0 73 5.5% Smith, Dan 80 1 10 1 37 1 0 0 0 0 0 44 9.1% Simon, Ben 21 4 5 9 1 28 1 3 1 1 0 1 37 10.0 2 0 0 44 9.1% Simon, Ben 21 4 5 9 1 28 1 3 1 1 0 1 10.8% Parse, Scott 10 2 5 7 -2 6 0 0 0 0 0 0 0 0 0 0 0 0 0 0<		27	9	6	15	5	18	2	1	2	2	0	0	70	12.9%
Kolanos, Krys 17 6 6 12 4 8 2 0 0 4 0 45 13.3% Barney, Scott 40 4 8 12 -1 26 1 0 0 1 0 73 5.5% Smith, Dan 80 1 10 1 37 1 0 0 0 0 0 44 9.1% Simon, Ben 21 4 5 9 1 28 1 3 1 1 0 1 37 10.0 2 0 0 44 9.1% Simon, Ben 21 4 5 9 1 28 1 3 1 1 0 1 10.8% Parse, Scott 10 2 5 7 -2 6 0 0 0 0 0 0 0 0 0 0 0 0 0 0<		59	6	8	14	-1	41	0	0	1	0	0	1	60	10.0%
Barney, Scott 40 4 8 12 -1 26 1 0 0 1 0 0 73 5.5% Smith, Dan 80 1 10 11 13 97 0 0 0 0 0 0 0 63 1.6% Voce, Tony 25 4 6 10 1 37 1 0 0 2 0 0 44 9.1% Simon, Ben 21 4 5 9 1 28 1 3 1 1 0 0 1 37 10.8% Parse, Scott 10 2 5 7 -2 6 0 0 0 0 0 0 0 0 26 7.7% Galvin, Tom 41 0 7 7 7 7 32 0 0 0 0 0 0 0 37 0.0% Insana, Jon 44 3 3 6 12 22 0 0 0 0 0 0 0 37 0.0% Insana, Jon 44 3 3 6 12 22 0 0 0 1 0 1 29 10.3% Johansson, Jonas 12 3 2 5 1 10 2 0 1 1 1 0 0 27 11.1% Norton, Brad 43 1 4 5 0 102 0 0 0 1 0 1 29 10.3% Filppula, Valitteri 3 2 2 4 4 2 2 0 0 0 0 0 0 0 0 6 33.3% Naumenko, Nick 6 0 3 3 3 -2 8 0 0 0 0 0 0 0 16 6.3% Radunske, Brock 20 2 0 2 -3 12 0 0 0 0 0 0 0 13 0.0% Radunske, Brock 20 2 0 2 -3 12 0 0 0 0 0 0 0 1 1 0 0 26 7.7% Beckett, Jason 4 1 0 1 1 2 0 0 0 0 0 0 0 0 1 100.0% Howard, Jimmy 49 0 1 1 0 6 0 0 0 0 0 0 0 0 0 0 0 0 0.0% Jackson, Jim 1 0 0 0 0 0 0 0 0 0 0 0 0 0 0 0 0 0 0															
Smith, Dan 80 1 10 11 13 97 0 0 0 0 63 1.6% Voce, Tony 25 4 6 10 1 37 1 0 0 2 0 0 44 9.1% Simon, Ben 21 4 5 9 1 28 1 3 1 0 1 37 10.8% Parse, Scott 10 2 5 7 -2 6 0 0 0 0 26 7.7% Galvin, Tom 41 0 7 7 7 32 0 0 0 0 37 0.0% Insana, Jon 44 3 3 6 12 22 0 0 0 0 0 0 0 0 0 0 0 0 0 0 0 0 0 0 1 1 0 0						-1			0	0	1				
Voce, Tony 25 4 6 10 1 37 1 0 0 2 0 0 44 9.1% Simon, Ben 21 4 5 9 1 28 1 3 1 1 0 1 37 10.8% Parse, Scott 10 2 5 7 -2 6 0 0 0 0 26 7.7% Galvin, Tom 41 0 7 7 7 32 0 0 0 0 3 7.0% Insana, Jon 44 3 3 6 12 22 0 0 1 0 1 29 10.3% Johansson, Jonas 12 3 2 5 1 10 2 0 1 0 0 27 11.1% Norton, Brad 43 1 4 5 0 102 0 0 0 0 <td></td> <td>80</td> <td>1</td> <td></td> <td></td> <td></td> <td></td> <td></td> <td></td> <td>0</td> <td>0</td> <td></td> <td>0</td> <td></td> <td></td>		80	1							0	0		0		
Simon, Ben 21 4 5 9 1 28 1 3 1 1 0 1 37 10.8% Parse, Scott 10 2 5 7 -2 6 0 0 0 0 26 7.7% Galvin, Tom 41 0 7 7 32 0 0 0 0 37 0.0% Insana, Jon 44 3 3 6 12 22 0 0 0 0 0 10.3% Johansson, Jonas 12 3 2 5 1 10 2 0 1 1 29 10.3% Johansson, Jonas 12 3 2 2 1 1 0 0 0 0 0 0 10.3% Johansson, Jonas 1 4 5 0 1002 0 0 0 0 0 0 0 0 <										-					
Parse, Scott 10 2 5 7 -2 6 0 0 0 0 0 0 26 7.7% Galvin, Tom 41 0 7 7 7 32 0 0 0 0 0 0 0 37 0.0% Insana, Jon 44 3 3 6 12 22 0 0 0 1 0 1 29 10.3% Johansson, Jonas 12 3 2 5 1 10 2 0 1 1 0 0 27 11.1% Norton, Brad 43 1 4 5 0 102 0 0 0 0 0 0 0 16 6.3% Filppula, Valtteri 3 2 2 4 2 2 0 0 0 0 0 0 0 0 6 33.3% Naumenko, Nick 6 0 3 3 -2 8 0 0 0 0 0 0 0 13 0.0% Keefe, Adam 16 0 3 3 3 -2 8 0 0 0 0 0 0 13 0.0% Keefe, Adam 16 0 3 3 3 97 0 0 0 0 0 0 1 3 0.0% Radunske, Brock 20 2 0 2 -3 12 0 0 0 1 0 0 0 26 7.7% Beckett, Jason 4 1 0 1 1 2 0 0 0 0 0 0 0 1 100.0% Howard, Jimmy 49 0 1 1 0 0 6 0 0 0 0 0 0 0 0 1 100.0% Jackson, Jim 1 0 0 0 0 0 0 0 0 0 0 0 0 0 0 0 0 0 0															
Galvin, Tom															
Insana, Jon Johansson, Jonas Jonas Johansson, Jonas										-	-				
Johansson, Jonas 12 3 2 5 1 10 2 0 1 1 0 0 27 11.1%															
Norton, Brad															
Filppula, Valtteri Naumenko, Nick 6 0 3 3 -2 8 0 0 0 0 0 0 13 0.0% Keefe, Adam 16 0 3 3 3 97 0 0 0 0 0 0 19 0.0% Radunske, Brock 20 2 0 2 -3 12 0 0 0 1 0 0 26 7.7% Beckett, Jason 4 1 0 1 1 2 0 0 0 1 0 0 0 100.0% Howard, Jimmy 49 0 1 1 0 0 6 0 0 0 0 0 0 0 0 1 100.0% Cyr, Ryan 1 0 0 0 0 0 0 0 0 0 0 0 0 0 0 0 0 0 0									-		-	-	-		
Naumenko, Nick 6 0 3 3 3 -2 8 0 0 0 0 0 0 13 0.0% Keefe, Adam 16 0 3 3 3 97 0 0 0 0 0 0 19 0.0% Radunske, Brock 20 2 0 2 -3 12 0 0 0 1 0 0 26 7.7% Beckett, Jason 4 1 0 1 1 2 0 0 0 0 0 0 0 1100.0% Howard, Jimmy 49 0 1 1 0 6 0 0 0 0 0 0 0 0 1100.0% Cyr, Ryan 1 0 0 0 0 0 0 0 0 0 0 0 0 0 0 0 0 0 0						-		-	-	-	-	-	-		
Keefe, Adam 16 0 3 3 97 0 0 0 0 0 19 0.0% Radunske, Brock 20 2 0 2 -3 12 0 0 0 0 26 7.7% Beckett, Jason 4 1 0 1 1 2 0 <					-			-	-	-			-		
Radunske, Brock 20 2 0 2 -3 12 0 0 1 0 0 26 7.7% Beckett, Jason 4 1 0 1 1 2 0 0 0 0 0 1 100.0% Howard, Jimmy 49 0 1 1 0 6 0															
Beckett, Jason 4 1 0 1 1 2 0 0 0 0 0 1 100.0% Howard, Jimmy 49 0 1 1 0 6 0 <									-	-	-				
Howard, Jimmy 49 0 1 1 0 6 0 0 0 0 0 0 0 0 0 0.0% Cyr, Ryan 1 0 0 0 0 0 0 0 0 0 0 0 0 0 0 0 0 0 0										-					
Cyr, Ryan 1 0										-	-			-	
Jackson, Jim 1 0 0 <															
Kinley, Cleve 1 0 0 0 0 2 0 0 0 0 0 0 1 0.0% Plante, Philippe 1 0 0 0 0 0 2 0 0 0 0 0 0 0 0 0 0.0% Vicari, Dominic 1 0 0 0 0 0 0 0 0 0 0 0 0 0 0 0 0 0 0			-	-		-	-	-	-	-	-	-			
Plante, Philippe 1 0 0 0 2 0			-	-						-	-		-	-	
Vicari, Dominic 1 0	Dianta Dhilinna														
Watt, Mike 1 0															
Burke, Gerry 2 0 <t< td=""><td></td><td></td><td></td><td></td><td></td><td></td><td></td><td></td><td></td><td></td><td></td><td></td><td></td><td></td><td></td></t<>															
Goulet, Stephane 2 0 0 0 2 0						-	-	-		-					
MacDonald, Joey 2 0															
Walsh, Mike 5 0 0 -1 0 <t< td=""><td></td><td></td><td>-</td><td>-</td><td></td><td>-</td><td></td><td></td><td>-</td><td>-</td><td></td><td></td><td></td><td></td><td></td></t<>			-	-		-			-	-					
Liv, Stefan 35 0 0 0 0 6 0				-				-	-	-		-			
Bench 80 8 8 36 Griffins Totals 80 226 359 585 1454 55 24 29 44 1 15 2406 9.4%			-	-	-	-	-	-	-		-				
Griffins Totals 80 226 359 585 1454 55 24 29 44 1 15 2406 9.4%				0		0		0	0	0	0	0	0	0	0.0%
Opponent Totals 80 244 395 639 1352 85 11 38 35 6 20 2411 10.1%												-			
	Opponent Totals	80	244	395	639		1352	85	11	38	35	6	20	2411	10.1%

	2006-07 Season															
REGUL	AR SEASOI	N														
<u>Goalie</u>		GP		MIN		GAA	W	L	SOL			SO	G/		SAVES	SPCT
Cyr, Ry		1		36:48		1.63	0	0	0			0		1	13	0.929
	rd, Jimmy	49		776:13		2.70	21	21	3			6	12!		1286	0.911
	onald, Joey	2		22:54		2.93	1	1	0			0		5	53	0.898
Liv, Ste		34 1		393:08 23:04		3.01 0.40	15 0	15 1	2			2	9!) 1	812	0.895 0.429
	Dominic s Totals	80		23.04 3 85:0 4		3.00	37	38	5			8	24		2167	0.429
	nent Totals	80		885:04		2.78	43	29	8			2	220		2180	0.906
				,05.0	•	2.70			·			_			2.00	0.500
REGUL	.AR SEASOI	N				Sco	ring by	Perio	Ч							
1st PEI	R	2nd PER		31	d PE		OVERT		u	SHO	OT	OUT			TOTA	11 S
GF	GA G			GF	u	GA	GF	GA		GF		GA			GF	GA
70	61 7			68		86	1	6		8		5			226	244
70	01 /	5 00		00			ots by			O		J			220	244
1st PEI	D	2	nd Pi	ED.		3110	3rd P			OVE	DTI	ME			TOTA	ıc
SF		SF	.iiu i i	SA			SF								SF	
эг 768	SA 769	3r 844		82!	-		747	SA 765		SF 39		SA 47				SA 2411
Power		55-441 (1				h of 2				39		4/			2406	2411
Penalt		420-505				2th of 2										
	•	505		,												
PLAYO			CD	_		DTC	. 1	DIA	DD	CLI 4	-14/	F.C	0.	110	CLIT	DCT
Player			GP 7	<u>G</u> 4	A 3	<u>PTS</u> 7	+/-	PIM 4	<u>PP</u>	<u>SH (</u>	<u>3W</u> 2	FG 1	<u>0T</u>	UG	<u>SHT</u> 36	
Ellis, N			7	3	2	5	3	6	0	0	1	1	1	1	17	
Voce, Miller,			7	0	5	5	-3	12	0	0	0	0	0	0	3	
	n, Brad		7	1	2	3	5	24	0	0	0	0	0	0	4	
	, Matt		6	1	1	2	2	2	0	0	0	0	0	ő	15	
Kindl,			7	0	2	2	1	0	0	0	0	0	0	0	10	
Mursa			7	0	2	2	3	2	Õ	0	0	0	Õ	0	7	
	en, Ryan		7	0	2	2	4	4	0	0	0	0	0	0	12	
Insana			5	1	0	1	-2	4	0	0	0	0	0	0	5	20.0%
Bootla	ind, Darryl		6	1	0	1	-1	32	0	0	0	0	0	0	14	
	farb, Eric		7	1	0	1	-7	12	0	0	0	0	0	0	21	
Parse,			7	1	0	1	0	8	0	0	0	0	0	0	6	
	ı, Derek		7	0	1	1	1	4	0	0	0	0	0	0	15	
Smith,			7	0	1	1	-1	8	0	0	0	0	0	0	7	
	rton, Cory		2	0	0	0	-1	0	0	0	0	0	0	0	0	
	ey, Kyle , Jamie		2	0	0	0	-1	0	0	0	0	0	0	0	3	
	pell, Jeff		5	0	0	0	0	2	0	0	0	0	0	0	5	
	n, Jonathai	n	7	Ö	Ö	ő	-1	8	Õ	Õ	0	Ö	Õ	Ö	5	
	rd, Jimmy		7	0	0	0	0	4	0	0	0	0	0	0	0	
	ith, Evan		7	0	0	0	2	0	0	0	0	0	0	0	5	0.0%
Simon,	, Ben		7	0	0	0	-2	9	0	0	0	0	0	0	15	0.0%
Bench			7	0		0		2								
-	s Totals		7	13	21	34		147	1	1	3	1	2	1	209	
Oppor	nent Totals		7	16	26	42		97	5	2	4	6	0	2	193	8.3%
PLAYO	EEC															
Goalie		GP		MI	N	GAA		W	L	EN		SO	GA		AVES	SPCT
	rd, Jimmy	7		434:0		1.93		3	4	2		0	14		177	0.927
	s Totals	7		436:5		2.20		3	4	2		Ö	16		177	0.917
	ent Totals	7		436:5		1.78		4	3	1		1	13		196	0.938
• • •		-						-	_	-		-				
PLAYO	FFS					C.c.	daa bu	Dovio	4							
1st P	ED	2nd	DED			3rd PE	ring by	reno		VERT	ME				TOTAL	c
GF	GA	GF	GA				GA				GA				GF	GA GA
4	5 5	2	GA 3		,	5 5	8 8		,	3F 2	0 0				13	16
-	,	_	3					Dorica		_	U				.5	10
1st PEI	R	2nd	PFR			3rd PE	ots by	reno0		VERT	ME				TOTAL	ς
SF	SA	SF	SA			SF SF	SA			SF	SA				SF	SA
62	5A 59	57	62			3F 82	66			8	5A 6			-	209	193
	r Play:	1-29 (3.4				6th of		HL		U	U			- 2	.00	133
	ty Kill:	43-48 (89				nd of 1										
	•	,-,	,													

2012-13 Season ()

2006-07 Results

GAME	DATE	OPP/HOME ATT.	SCORE	RECORD	GAME	DATE	OPP/HOME ATT.	SCORE	RECORD
1	10/6	@ Sa	4-5 OTL	0-0-1-0	l 41	1/12	OMA (6,894)	0-4 L	19-16-4-2
2	10/7	@ Hou	3-1 W	1-0-1-0	42	1/13	WBS (10,834)	4-3 SOW	20-16-4-2
3	10/13	@ Tor	4-2 W	2-0-1-0	43	1/19	@ Ham	1-2 L	20-17-4-2
4	10/14	OMA (10,834)	3-4 L	2-1-1-0	44	1/20	@ Ham	1-5 L	20-18-4-2
5	10/20	HOU (3,056)	2-1 W	3-1-1-0	45	1/24	@ Rch	4-5 L	20-19-4-2
6	10/21	HOU (3,116)	3-4 SOL	3-1-1-1	46	1/26	@ Rch	1-5 L	20-20-4-2
7	10/25	RCH (3,591)	3-4 L	3-2-1-1	47	1/27	TOR (10,834)	6-3 W	21-20-4-2
8	10/27	TOR (3,074)	0-4 L	3-3-1-1	48	2/7	SYR (4,182)	4-3 W	22-20-4-2
9	10/28	PHI (3,412)	6-2 W	4-3-1-1	49	2/9	@ low	4-0 W	23-20-4-2
10	11/3	MTB (3,296)	4-0 W	5-3-1-1	50	2/10	@ low	5-3 W	24-20-4-2
11	11/4	MTB (7,022)	5-4 SOW	6-3-1-1	51	2/16	SA (7,012)	5-2 W	25-20-4-2
12	11/7	@ Mtb	1-2 L	6-4-1-1	52	2/17	SA (10,319)	4-2 W	26-20-4-2
13	11/8	@ Mtb	1-2 L	6-5-1-1	53	2/18	@ Peo	3-7 L	26-21-4-2
14	11/10	MIL (3,543)	2-3 OTL	6-5-2-1	54	2/21	SYR (7,034)	4-3 SOW	27-21-4-2
15	11/11	ALB (5,149)	2-3 L	6-6-2-1	55	2/23	@ Peo	4-3 SOW	28-21-4-2
16	11/14	MIL (8,243)	1-8 L	6-7-2-1	56	2/24	HAM (10,834)	1-0 SOW	29-21-4-2
17	11/17	PEO (3,717)	1-3 L	6-8-2-1	57	2/25	HAM (6,638)	2-3 L	29-22-4-2
18	11/18	@ Chi	3-5 L	6-9-2-1	58	2/28	@ Rch	2-3 OTL	29-22-5-2
19	11/24	CHI (6,531)	6-4 W	7-9-2-1	59	3/3	@ Syr	3-5 L	29-23-5-2
20	11/25	@ Sa	5-3 W	8-9-2-1	60	3/4	@ Rch	3-1 W	30-23-5-2
21	11/26	@ Hou	1-6 L	8-10-2-1	61	3/6	PEO (7,489)	5-3 W	31-23-5-2
22	11/29	HAM (3,153)	2-3 SOL	8-10-2-2	62	3/9	@ Oma	1-0 W	32-23-5-2
23	12/1	RCH (7,051)	4-2 W	9-10-2-2	63	3/10	@ Oma	2-6 L	32-24-5-2
24	12/2	RCH (9,164)	4-1 W	10-10-2-2	64	3/14	IOW (7,546)	4-1 W	33-24-5-2
25	12/8	TOR (5,345)	2-3 L	10-11-2-2	65	3/16	MTB (10,834)	2-3 SOL	33-24-5-3
26	12/9	@ Tor	2-1 W	11-11-2-2	66	3/17	MTB (10,500)	2-3 L	33-25-5-3
27	12/13	@ Mil	2-1 SOW	12-11-2-2	67	3/18	@ Mil	2-3 OTL	33-25-6-3
28	12/15	MIL (5,643)	3-6 L	12-12-2-2	68	3/23	@ Mtb	2-3 SOL	33-25-6-4
29	12/16	@ Peo	2-4 L	12-13-2-2	69	3/24	@ Mtb	3-4 SOL	33-25-6-5
30	12/17	@ Mil	5-8 L	12-14-2-2	70	3/25	@ Tor	3-5 L	33-26-6-5
31	12/20	IOW (4,521)	3-4 OTL	12-14-3-2	71	3/28	MIL (8,449)	3-2 SOW	34-26-6-5
32	12/22	@ Peo	3-2 W	13-14-3-2	72	3/30	@ Ham	1-4 L	34-27-6-5
33	12/26	PEO (4,650)	3-4 L	13-15-3-2	73	3/31	CHI (10,834)	2-1 OTW	35-27-6-5
34	12/29	@ Mil	1-2 OTL	13-15-4-2	74	4/4	@ Syr	1-3 L	35-28-6-5
35	12/30	HAM (6,011)	2-0 W	14-15-4-2	75	4/6	TOŘ (10,834)	4-0 W	36-28-6-5
36	12/31	RCH (8,422)	3-0 W	15-15-4-2	76	4/7	@ Chi	3-5 L	36-29-6-5
37	1/5	@ Wbs	6-5 W	16-15-4-2	77	4/11	@ Ham	4-3 SOW	37-29-6-5
38	1/6	@ Alb	4-3 W	17-15-4-2	78	4/13	@ Ham	1-3 L	37-30-6-5
39	1/8	@ Phi	3-2 W	18-15-4-2	79	4/14	HAM (10,834)	2-4 L	37-31-6-5
40	1/10	PEO (4,212)	3-0 W	19-15-4-2	80	4/15	@ Tor	1-5 L	37-32-6-5

North Division Semifinals - #4 Grand Rapids lost to #1 Manitoba, 3-4

P1	4/19	@ Mtb	0-1 L	0-1
P2	4/21	@ Mtb	4-1 W	1-1
P3	4/23	MTB (2,754)	2-1 OTW	2-1
P4	4/25	MTB (3,153)	1-4 L	2-2
P5	4/27	MTB (3,598)	4-3 OTW	3-2
P6	4/29	@ Mtb	1-2 L	3-3
P7	5/1	@ Mtb	1-4 L	3-4

OPENING NIGHT LINEUP

1	Liv	G	19	Himelfarb	F
2	Beckett	D	21	Langfeld	F
3	Syvret	D	22	Quincey	D
4	Dan Smith	D	23	Ellis	F
8	Naumenko	D	25	Barney	F
9	Kip Miller	F	26	Brooks	F
11	Kolanos	F	27	Bootland	F
14	Matt Hussey	F	28	Meech	D
16	Oulahen	F	33	Howard	G
17	McGrath	F			

		_			_
1	Liv	G	16	Oulahen	F
4	Dan Smith	D	17	McGrath	F
5	Norton	D	18	Insana	D
6	Ericsson	D	19	Himelfarb	F
8	B. Simon	F	20	Tardif	F
9	Kip Miller	F	23	Ellis	F
10	Kindl	D	27	Bootland	F
11	Mursak	F	28	Meech	D
13	Voce	F	29	Parse	F
14	Matt Hussey	F	33	Howard	G
		•			G

2005-06 Season

Regular Season – 1st of 7 in North Division, 1st of 14 in Western Conference,

1st of 27 in AHL

Overall: 55-20-1-4, 115 points Home: 30-6-1-3, 64 points Road: 25-14-0-1, 51 points

Playoffs - Lost in Western Conference Finals

North Division Semifinals – Defeated #4 Toronto, 4-1 North Division Finals – Defeated #3 Manitoba, 4-3 Western Conference Finals – Lost to #1 Milwaukee, 0-4

General Manager – Bob McNamara Head Coach – Greg Ireland Assistant Coach – Jim Paek Medical Therapist – Rob Snitzer Equipment Manager – Brad Thompson



REGULAR SEASON														
Player	GP	G	Α	PTS	+/-	PIM	PP	SH	GW	FG	ОТ	UG	SHT	PCT
Hudler, Jiri	76	36	60	96	5	56	11	1	7	5	2	2	242	14.9%
MacLean, Donald	76	56	32	88	18	63	21	0	9	6	2	5	271	20.7%
Manlow, Eric	80	25	48	73	5	44	15	1	2	4	0	0	190	13.2%
Kopecky, Tomas	77	32	40	72	24	123	8	0	3	3	0	2	243	13.2%
Filppula, Valtteri	74	20	50	70	23	30	5	1	4	1	0	0	132	15.2%
McDonell, Kent	77	21	37	58	-11	171	15	1	5	2	0	1	242	8.7%
Bootland, Darryl	77	27	29	56	18	390	11	1	4	6	0	2	150	18.0%
Helmer, Bryan	80	12	44	56	25	138	9	0	3	2	2	0	216	5.6%
DiCasmirro, Nate	72	16	36	52	27	97	3	1	3	4	0	2	100	16.0%
Ellis, Matt	74	20	28	48	18	61	3	3	2	1	0	3	202	9.9%
Wilson, Clay	60	10	27	37	17	40	5	3	3	2	0	1	113	8.8%
Quincey, Kyle	70	7	26	33	15	107	2	0	0	1	0	0	128	5.5%
Himelfarb, Eric	62	10	18	28	-6	60	5	0	3	0	0	0	83	12.0%
Meech, Derek	79	4	16	20	3	85	1	0	0	1	0	0	100	4.0%
Oulahen, Ryan	75	9	10	19	0	20	0	0	0	0	0	0	82	11.0%
Lebda, Brett	25	4	14	18	13	42	2	0	0	0	0	0	55	7.3%
Martens, Nick	67	4	12	16	8	54	3	0	0	1	0	0	53	7.5%
Richards, Travis	13	0	4	4	8	10	0	0	0	0	0	0	6	0.0%
Nelson, Jeff	2	1	2	3	3	6	0	0	1	0	0	0	2	50.0%
Insana, Jon	8	1	2	3	1	6	0	0	0	0	0	0	6	16.7%
Hackert, Michael	16	0	3	3	1	14	0	0	0	0	0	0	20	0.0%
Howard, Jimmy	38	0	3	3	0	17	0	0	0	0	0	0	0	0.0%
Amadio, Greg	64	0	3	3	10	140	0	0	0	0	0	0	26	0.0%
Virtue, Terry	12	1	1	2	2	33	1	0	0	0	0	0	13	7.7%
Keller, Ryan	10	1	0	1	-2	14	0	0	0	0	0	0	21	4.8%
Legace, Manny	1	0	1	1	0	0	0	0	0	0	0	0	0	0.0%
Kindl, Jakub	3	0	1	1	-1	2	0	0	0	0	0	0	2	0.0%
Jackson, Todd	5	0	1	1	1	2	0	0	0	0	0	0	5	0.0%
Bonello, Brad	8	0	1	1	0	12	0	0	0	0	0	0	6	0.0%
MacDonald, Joey	32	0	1	1	0	14	0	0	0	0	0	0	0	0.0%
Koopmans, Logan	1	0	0	0	0	0	0	0	0	0	0	0	0	0.0%
Kronwall, Niklas	1	0	0	0	-1	0	0	0	0	0	0	0	1	0.0%
Cameron, Scott	3	0	0	0	-1	2	0	0	0	0	0	0	4	0.0%
Jorde, Ryan	3	0	0	0	-1	2	0	0	0	0	0	0	3	0.0%
Osgood, Chris	3	0	0	0	0	2	0	0	0	0	0	0	0	0.0%
Angel, Brett	4	0	0	0	1	5	0	0	0	0	0	0	0	0.0%
Adams, John	5	0	0	0	0	0	0	0	0	0	0	0	2	0.0%
MacIntyre, Drew	13	0	0	0	0	0	0	0	0	0	0	0	0	0.0%
Bench	80	6		6		28			6		_			
Griffins Totals	80	323	550	873		1888	120	12	55	39	6	18	2725	11.9%
Opponent Totals	80	247	413	660		1933	95	11	25	41	1	10	2358	10.5%

	2005-06 Season														
REGULAR SEASO						147								C A \ / E C	CDCT
Goalie Legace, Manny	G	<u> </u>	MIN 60:00		GAA 2.00	<u>W</u> 1	<u>L</u>	<u>SOL</u> 0		<u>v</u> O	SO	<u>GA</u>		SAVES 20	SPCT 0.909
Howard, Jimmy	3		2141:28		2.58	27	6	2		2	2	92		927	0.910
MacIntyre, Drew			680:3		2.91	8	4	0		2	0	33		287	0.897
MacDonald, Joe			1745:10		3.13	17	9	2		5	2	91		789	0.897
Osgood, Chris		3 1	179:44 39:40		3.34 7.54	2	1 1	0		1)	0	10		75 13	0.882 0.722
Koopmans, Loga Griffins Totals	8		4872:3°		3.04	55	21	4			4	247		2111	0.722
Opponent Total			4872:3		3.98	25	49	6		3	1	323		2402	0.881
REGULAR SEASO	ON				Scor	ring by	Perio	d							
1st PER	2nd PER		3	rd Pl	ER	OVER	ΠME		SHO	ООТ	TUC			TOTA	LS
	GF G/		GF		GA	GF	GA_		GF		GA_			GF	GA
92 84	105 87		11	4	71 Sha	6 ots by	1 Period		6		4			323	247
1st PER		2nd	PER		3110	3rd P		•	OVI	ERTI	ME			TOTA	LS
SF SA	SF		SA			SF	SA		SF		SA			SF	SA
877 775	91		82			875	729		63		30			2725	2358
Power Play:	120-550				t of 27 i										
Penalty Kill:	467-562	(83.	170)	12	th of 27	' IN AF	1L								
PLAYOFFS		CD.	_		DTC	. 1	DIM	DD.	cu d	C14/		ОТ		CUT	DCT
<u>Player</u> Hudler, Jiri		GP 16	<u>G</u>	<u>A</u>	PTS 22	+/- -1	20	<u>PP</u>	SH (<u>GW</u> 2	FG	<u> </u>	<u>UG</u>	SHT 60	10.0%
Filppula, Valtter	i	16	7	9	16	-4	4	2	0	1	0	Ó	0	27	25.9%
Bootland, Darry		16	5	7	12	1	50	1	Ō	2	0	Ō	0	36	13.9%
McDonell, Kent		16	5	4	9	2	20	2	0	0	2	0	0	54	9.3%
Helmer, Bryan MacLean, Donal	٨	16 14	1 6	8	9	-1	24 8	1	0	0	0	0	0	37 33	2.7% 18.2%
Virtue, Terry	u	16	0	8	8	-1	42	0	0	0	ó	0	0	16	0.0%
Kopecky, Tomas		16	3	4	7	0	25	2	Ö	1	0	Ö	ő	57	5.3%
DiCasmirro, Nate		16	3	3	6	1	20	0	0	0	1	0	0	31	9.7%
Manlow, Eric		16	3	3	6	1	12	0	0	1	1	1	0	33	9.1%
Ellis, Matt Lebda, Brett		16 11	4 1	1	5 5	-2 -9	20 8	0	0	1	2	1	0	43 22	9.3% 4.5%
Wilson, Clay		16	Ó	3	3	3	8	ő	ő	0	ő	ő	ő	19	0.0%
Meech, Derek		16	0	2	2	4	4	0	0	0	0	0	0	24	0.0%
Martens, Nick		7	0	1	1	1	2	0	0	0	0	0	0	0	0.0%
Quincey, Kyle		16 3	0	1	1	-7 -1	27 0	0	0	0	0	0	0	17 0	0.0% 0.0%
Amadio, Greg MacIntyre, Drew	,	5	0	0	0	-1	0	0	0	0	0	0	0	0	0.0%
Howard, Jimmy		13	Õ	Ŏ	Ö	Ö	4	Ŏ	Õ	0	Õ	Ö	Ö	Ö	0.0%
Keller, Ryan		13	0	0	0	1	0	0	0	0	0	0	0	9	0.0%
Himelfarb, Eric		16 16	0	0	0	-2 -2	12	0	0	0	0	0	0	16 10	0.0%
Oulahen, Ryan Bench		16	0	U	0	-2	0	U	U	U	U	U	U	10	0.0%
Griffins Totals		16	44	76	120		312	14	0	8	7	3	1	544	8.1%
Opponent Total	s	16	52	90	142		281	19	4	8	9	0	3	502	10.4%
PLAYOFFS	_	_	_										_		
Goalie	G		M		GAA		W	L	EN		SO	GA	S	AVES	SPCT
MacIntyre, Drew		5	259:4		1.62		3	1	1		0	7		110	0.940
Howard, Jimmy Griffins Totals	1		762:3 1029:		3.46 3.0 3		5 8	7 8	0		0	44 52		340 450	0.885 0.896
Opponent Totals			1029:		2.57		8	8	i		1	44		500	0.919
PLAYOFFS															
						ring by	Perio	d							
1st PER		PER			3rd PE				VERT					TOTAL	
GF GA 17 21	GF 10	G 1	A 7		GF (GA 14		(GF 3	GA 0				GF 44	GA 52
1/ 21	10		1				Dor!		2	U				44	52
1st PER	2nd	PER			Sho 3rd PE	ots by R	reriod		VERT	IME				TOTAL	S
SF SA	SF		A			SA			SF	SA				SF	SA
166 182	163	15	4		63 1	141			52	25				44	502
Power Play:	14-104				4th of										
Penalty Kill:	99-118	(83.	J%)	I	6th of	Ib In	AHL								

2005-06 Results

GAME	DATE	OPP/HOME ATT.	SCORE	RECORD	GAME	DATE	OPP/HOME ATT.	SCORE	RECORD
1	10/8	MIL (10,834)	6-3 W	1-0-0-0	41	1/13	CHI (5.579)	5-4 SOW	27-11-1-2
2	10/12	@ Cle	5-2 W	2-0-0-0	42	1/14	CHI (5,579) MIL (6,666)	3-2 OTW	28-11-1-2
2	10/14	@ Ham	3-1 W	3-0-0-0	43	1/18	IOW (3,709)	6-3 W	29-11-1-2
4	10/15	HOU (3,867)	2-3 L	3-1-0-0	44	1/20	TOR (4,707)	3-5 L	29-12-1-2
5	10/19	@ Sa ` ´	6-3 W	4-1-0-0	45	1/21	TOR (10,834)	6-5 W	30-12-1-2
6 7	10/21	@ Hou	3-7 L	4-2-0-0	46	1/25	SA (4,043)	3-2 W	31-12-1-2
	10/22	OMA (5,206)	3-1 W	5-2-0-0	47	1/27	@ Oma	3-2 W	32-12-1-2
8	10/28	IOW (3,913)	6-2 W	6-2-0-0	48	1/28	@ Peo	4-2 W	33-12-1-2
9	10/29	HOU (4,009)	5-6 SOL	6-2-0-1	49	1/29	@ low	3-4 SOL	33-12-1-3
10	11/4	SYR (4,021)	5-2 W	7-2-0-1	50	2/3	@ Mil	5-4 OTW	34-12-1-3
11	11/5	SYR (10,834)	3-2 W	8-2-0-1	51	2/4	SYR (10,834)	7-1 W	35-12-1-3
12	11/6	@ Ham	3-1 W	9-2-0-1	52	2/10	PHI (5,011)	4-0 W	36-12-1-3
13	11/12	@ Ham	2-5 L	9-3-0-1	53	2/11	PEO (6,165)	4-2 W	37-12-1-3
14	11/15	MTB (6,683)	5-4 SOW	10-3-0-1	54	2/14	MTB (3,590)	3-5 L	37-13-1-3
15	11/18	CLE (4,544)	6-3 W	11-3-0-1	55	2/16	@ Cle	9-2 W	38-13-1-3
16	11/19	@ Cle	5-3 W	12-3-0-1	56	2/17	HAM (5,325)	2-3 L	38-14-1-3
17	11/20	@ Tor	3-1 W	13-3-0-1	57	2/18	MTB (10,834)	2-3 SOL	38-14-1-4
18	11/22	@ Mtb	4-2 W	14-3-0-1	58	2/22	@ Rch	4-0 W	39-14-1-4
19	11/23	@ Mtb	3-2 SOW	15-3-0-1	59	2/24	@ Phi	2-4 L	39-15-1-4
20	11/26	HAM (5,398)	5-6 SOL	15-3-0-2	60	2/25	@ Syr	5-4 SOW	40-15-1-4
21	11/29	@ low	2-3 L	15-4-0-2	61	2/26	@ Her	4-3 W	41-15-1-4
22	12/1	@ Oma	4-3 SOW	16-4-0-2	62	3/1	CLE (3,745)	5-1 W	42-15-1-4
23	12/2	@ Peo	4-7 L	16-5-0-2	63	3/3	@ Chi	2-5 L	42-16-1-4
24	12/3	MIL (10,834)	5-4 OTW	17-5-0-2	64	3/5	RCH (5,785)	6-1 W	43-16-1-4
25	12/7	HAM (3,568)	4-3 W	18-5-0-2	65	3/8	PEO (3,671)	5-4 OTW	44-16-1-4
26	12/9	@ Mil	2-5 L	18-6-0-2	66	3/12	@ Chi	7-3 W	45-16-1-4
27	12/10	CLE (5,059)	2-4 L	18-7-0-2	67	3/14	@ Mil	5-3 W	46-16-1-4
28	12/14	@ Tor	0-5 L	18-8-0-2	68	3/15	MTB (4,051)	3-2 SOW	47-16-1-4
29	12/16	@ Rch	1-4 L	18-9-0-2	69	3/17	CLE (8,740)	3-2 W	48-16-1-4
30	12/17	@ Tor	3-6 L	18-10-0-2	70	3/18	TOR (10,834)	4-3 OTW	49-16-1-4
31	12/18	@ Syr	4-3 W	19-10-0-2	71	3/23	@ Cle	4-1 W	50-16-1-4
32	12/21	@ Mil	5-0 W	20-10-0-2	72	3/25	RCH (10,834)	4-1 W	51-16-1-4
33	12/22	HER (4,056)	6-4 W	21-10-0-2	73	3/26	RCH (7,466)	3-2 W	52-16-1-4
34 35	12/23	CLE (4,420)	4-1 W	22-10-0-2	74	3/31	@ Mtb	5-4 OTW	53-16-1-4
	12/28	OMA (4,650)	5-4 W	23-10-0-2	75 76	4/1	@ Mtb	2-4 L	53-17-1-4
36 37	12/30 12/31	HAM (5,916)	7-2 W 3-4 OTL	24-10-0-2 24-10-1-2	77	4/5 4/8	@ Cle	5-6 L 6-0 W	53-18-1-4
38	1/4	CHI (10,004) @ Ham	1-4 L	24-10-1-2	77 78	4/6	@ Syr @ Rch	4-6 L	54-18-1-4 54-19-1-4
39	1/4	@ Hou	6-5 W	25-11-1-2	76 79	4/14		4-0 L 4-2 W	55-19-1-4
40	1/0	@ Sa	5-2 W	26-11-1-2	80	4/14	SA (10,834) MIL (10,834)	4-2 VV 3-5 L	55-19-1-4 55-20-1-4
40	1//	₩ 3a	3-2 VV	20-11-1-2	00	4/10	WIIL (10,034)	3-3 L	33-20-1-4
		<u> Semifinals - #1 Gra</u>			<u> 4 Toronto</u>), 4-1			
P1	4/2		TOR (3,1	506)			6-5 3OTW		1-0
P2	4/2		TOR (4,	267)			3-6 L		1-1
P3	4/2		@ Tor				4-1 W		2-1
P4	4/2		@ Tor				3-2 W		3-1
P5	4/2		@ Tor				2-1 2OTW		4-1
	Division I	inals - #1 Grand I	Rapids det	eated #3 Ma	nitoba, 4	-3	1 2 1		0.1
P6	5/5		MTB (3,				1-3 L		0-1
P7	5/6		MTB (4,	064)			3-2 W		1-1
P8	5/9		@ Mtb				5-4 OTW		2-1
P9	5/1		@ Mtb				1-5 L		2-2
P10	5/1		@ Mtb	707)			3-2 W 1-3 L		3-2 3-3
P11 P12	5/1		MTB (2,				1-3 L 5-4 W		3-3 4-3
	5/1 n Finals		MTB (2,		0.4		J-4 VV		4-3
		<u>- #1 Grand Rapids</u>			U-4		0-4 L		0-1
P13	5/1		MIL (2,6	147)					
P14 P15	5/2		MIL (5,0 @ Mil	4/)			1-2 L 2-3 L		0-2 0-3
P15	5/2 5/2		@ Mil				2-3 L 4-5 L		0-3
710	5/2	14	₩ IVIII				4-3 L		0-4

OPENING NIGHT LINEUP

1	MacIntyre	G	20	Helmer	D
2	Amadió	D	22	Quincey	D
7	Manlow	F	23	Ellis	F
9	Kopecky	F	26	Hudler	F
10	MacLean	F	27	Bootland	F
12	McDonell	F	28	Meech	D
13	Lebda	D	35	Koopmans	G
	DiCasmirro	F	42	Hackert	F
15	V. Filppula	F	44	Insana	D
19	Himelfarb	F			

•			1/1	L LIIILO	
1	MacIntyre	G	15	V. Filppula	F
2	Amadió	D	16		F
3	C. Wilson	D	19	Himelfarb	F
4	Virtue	D	20	Helmer	D
7	Manlow	F	22	Quincey	D
9	Kopecky	F	23	Ellis	F
10	MacLean	F	26	Hudler	F
12	McDonell	F	27	Bootland	F
13	Lebda	D	28	Meech	D
14	DiCasmirro	F	33	Howard	G

2004-05 Season

Regular Season - 5th of 7 in West Division, 9th of 14 in Western Conference, 17th of 28 in AHL

PIM PP SH GW FG OT UG

Overall: 41-35-2-2, 86 points Home: 19-18-2-1, 41 points Road: 22-17-0-1, 45 points

Playoffs - Did Not Qualify

REGULAR SEASON

Player

General Manager - Bob McNamara

Head Coaches – Danton Cole, Greg Ireland (promoted 2/10/05) Assistant Coaches – Greg Ireland, Chris Cichocki (hired 2/18/05)

G

PTS

+/-

GP

80 200 334

80 200 348

Medical Therapist – Rob Snitzer Equipment Manager – Brad Thompson



SHT

8.2%

8.3%

PCT

Kronwall, Niklas 8.7% Miller, Kip -3 13.1% Himelfarb, Eric -6 12.6% 13.2% Manlow, Eric -4 Ellis, Matt 7.8% Bootland, Darryl 52 22 9.0% 10.8% Ó Hudler, Jiri Sloan, Blake -3 8.0% Robinson, Todd 10.0% Helmer, Bryan Robinson, Nathan 3.9% -5 9.1% Vandermeer, Peter Δ 4.9% Kopecky, Tomas Barnes, Ryan Meech, Derek 9.2% 14 8.2% 5.9% -2 2.0% Lebda, Brett -1 ŏ Õ -2 Groulx, Danny Panzer, Jeff 14.3% Hartlieb, Ernie -4 7.9% 6.7% Ö Kelly, Brent Eaton, Mark 6.0% 36 3.8% 3.3% 3 2 30 Richards, Travis Karlander, Kory -4 MacDonald, Joey 0.0% ŏ ŏ ŏ Jackson, Todd -4 Õ 0.0% Amadio, Grea 0.0% ō ŏ ŏ ŏ 12.5% Hutchins, Jeff 0.0% Bouchard, Robin 0.0% Insana, Jon Ballantyne, Paul 0.0% Ayers, Mike 0.0% Légault, Jay -1 0.0% Õ ŏ ŏ Edwardson, Derek 0.0% Lundbohm, Bryan -2 0.0% Parillo, Nick Õ ğ Õ Ō Õ 0.0% MacIntyre, Drew 0.0%

REGULAR SEASON											
Goalie	GP	MIN	GAA	W	L	SOL	EN	SO	GA	SAVES	SPCT
MacDonald, Joey	66	3754:40	2.29	34	29	2	4	5	143	1785	0.926
MacIntyre, Drew	24	1048:33	2.69	7	8	0	2	1	47	431	0.902
Ayers, Mike	1	19:57	6.02	0	0	0	0	0	2	6	0.750
Griffins Totals	80	4856:37	2.47	41	37	2	6	6	200	2222	0.917
Opponent Totals	80	4856:37	2.47	39	34	7	6	9	200	2245	0.918

1721 55 10 41 32

1615 63 6 39 48 2 10

REGULAR SEASON

Opponent Totals

Bench Griffins Totals

KEGU	ILAK SEA	SON			Scoring by Period									
1st	PER	21	nd PER	3	3rd PER		OVERTIME		SHOOTOUT	TOTA	ALS			
GF	GA	GF	GA	GF	GA	GF	GA	GF	GA	GF	GA	_		
63	64	73	73	51	59	6	2	7	2	200	200			

					Shots by	/ Period				
1st	st PER 2nd PER			3rd	d PER Ž		OVER	RTIME	•	TOTALS
SF	SA	SF	SA	SF	SA		SF	SA	SF	SA
818	778	798	848	785	754		44	42	2445	2422
Pow	er Play:	55-393 (14.0%)	23rd o	f 28 in <i>A</i>	λHL				
Pena	lty Kill:	367-430	(85.3%)	12th o	f 28 in A	١HL				

2004-05 Results

GAME	DATE	OPP/HOME ATT.	SCORE	RECORD	GAME	DATE	OPP/HOME ATT.	SCORE	RECORD
1	10/15	CLE (10,834)	3-2 SOW	1-0-0-0	41	1/26	@ Edm	0-3 L	21-18-1-1
2	10/16	@ Chi	5-1 W	2-0-0-0	42	1/27	@ Edm	1-3 L	21-19-1-1
3	10/22	@ Sa	3-1 W	3-0-0-0	43	1/29	MIL (8,056)	2-3 L	21-20-1-1
4	10/24	@ Sa	4-3 OTW	4-0-0-0	44	1/31	@ Mtb	0-2 L	21-21-1-1
5	10/26	RCH (3,810)	4-0 W	5-0-0-0	45	2/1	@ Mtb	5-1 W	22-21-1-1
6	10/29	CHI (5,320)	1-2 L	5-1-0-0	46	2/4	@ Phi	4-1 W	23-21-1-1
7	10/30	SA (4,226)	3-4 L	5-2-0-0	47	2/5	@ Rch	2-4 L	23-22-1-1
8	11/5	HOU (5,127)	3-4 OTL	5-2-1-0	48	2/9	HOU (4,050)	3-1 W	24-22-1-1
9	11/6	HOU (4,735)	0-1 L	5-3-1-0	49	2/11	UTA (6,629)	2-5 L	24-23-1-1
10	11/12	HOU (5,077)	1-0 W	6-3-1-0	50	2/18	MIL (7,074)	3-2 SOW	25-23-1-1
11	11/13	SA (8,084)	3-2 W	7-3-1-0	51	2/19	@ Cin	0-3 L	25-24-1-1
12	11/16	CIN (5,515)	2-1 W	8-3-1-0	52	2/20	PHI (5,178)	1-6 L	25-25-1-1
13	11/18	CHI (4,640)	2-6 L	8-4-1-0	53	2/25	MIL (5,850)	4-2 W	26-25-1-1
14	11/19	@ Cle	3-2 W	9-4-1-0	54	2/26	SA (10,061)	2-1 OTW	27-25-1-1
15	11/20	CLE (5,561)	5-0 W	10-4-1-0	55	2/27	@ Cin	3-2 W	28-25-1-1
16	11/24	@ Cin	4-3 SOW	11-4-1-0	56	3/2	STJ (4,056)	2-3 OTL	28-25-2-1
17	11/26	CHI (7,291)	1-3 L	11-5-1-0	57	3/5	@ Chi	3-2 OTW	29-25-2-1
18	11/27	@ Chi	3-2 OTW	12-5-1-0	58	3/6	@ Mil	0-1 L	29-26-2-1
19	11/28	CIN (3,650)	2-1 SOW	13-5-1-0	59	3/7	@ Hou	1-3 L	29-27-2-1
20	12/3	@ Mil	1-0 W	14-5-1-0	60	3/9	MTB (4,591)	2-4 L	29-28-2-1
21	12/4	UTA (7,638)	2-1 W	15-5-1-0	61	3/11	MTB (6,502)	3-2 OTW	30-28-2-1
22	12/7	@ Stj	2-3 L	15-6-1-0	62	3/12	HAM (8,065)	4-1 W	31-28-2-1
23	12/8	@ Stj	5-4 W	16-6-1-0	63	3/18	EDM (8,511)	0-2 L	31-29-2-1
24	12/10	@ Cin	3-2 W	17-6-1-0	64	3/19	@ Chi	4-3 W	32-29-2-1
25	12/11	CHI (7,550)	2-3 L	17-7-1-0	65	3/20	EDM (6,683)	4-1 W	33-29-2-1
26	12/15	@ Uta	4-2 W	18-7-1-0	66	3/23	@ Mil	4-3 OTW	34-29-2-1
27	12/17	@ Uta	1-3 L	18-8-1-0	67	3/25	@ Hou	3-2 SOW	35-29-2-1
28	12/18	CLE (6,511)	0-2 L	18-9-1-0	68	3/26	@ Sa	2-1 W	36-29-2-1
29	12/22	@ Cle	2-3 SOL	18-9-1-1	69	3/27	@ Hou	2-3 L	36-30-2-1
30	12/23	@ Chi	1-3 L	18-10-1-1	70	3/29	CLE (5,486)	5-0 W	37-30-2-1
31	12/26	CIN (5,020)	1-2 L	18-11-1-1	71	4/1	UTA (9,578)	1-2 SOL	37-30-2-2
32	12/28	CIN (6,094)	4-5 L	18-12-1-1	72	4/2	UTA (9,119)	4-3 SOW	38-30-2-2
33	12/31	HAM (9,420)	0-5 L	18-13-1-1	73	4/3	@ Ham	1-4 L	38-31-2-2
34	1/7	@ Ham	2-5 L	18-14-1-1	74	4/7	@ Sa	7-4 W	39-31-2-2
35	1/8	@ Cle	0-2 L	18-15-1-1	75	4/8	@ Uta	4-2 W	40-31-2-2
36	1/9	@ Cle	4-0 W	19-15-1-1	76	4/9	@ Uta	3-4 L	40-32-2-2
37	1/14	STJ (6,035)	2-3 L	19-16-1-1	77	4/12	@ Mil	1-4 L	40-33-2-2
38	1/15	MIL (8,500)	2-3 L	19-17-1-1	78	4/15	CIN (9,125)	4-3 W	41-33-2-2
39	1/21	CHI (6,610)	6-3 W	20-17-1-1	79	4/16	SA (10,537)	2-6 L	41-34-2-2
40	1/23	@ Hou	4-3 SOW	21-17-1-1	80	4/17	@ Cin	2-3 L	41-35-2-2

OPENING NIGHT LINEUP

1	MacIntyre	G	19	Himelfarb	F
4	Groulx	D	20	Helmer	D
5	Kronwall	D	22	Ballantyne	D
7	Manlow	F	23	Ellis	F
8	N. Robinson	F	24	Richards	D
9	Kopecky	F	26	Hudler	F
11	Sloan	F	28	Meech	D
13	Lebda	D	31	MacDonald	G
17	T. Jackson	F	33	Karlander	F
18	Vandermeer	F			

1 2 3	MacIntyre Amadio Insana	G D D	19 20 21	Himelfarb Helmer B. Kelly	F D F
7	Manlow	F	23	Ellis	F
9	Kopecky	F	25	Barnes	F
11	Sloan	F	26	Hudler	F
13	Lebda	D	27	Bootland	F
14	Kip Miller	F	28	Meech	D
16	Panzer	F	34	Ayers	G
18	Vandermeer	F	44	Eaton	D

2003-04 Season

Regular Season – 2nd of 7 in West Division, 2nd of 14 in Western Conference, 5th of 28 in AHL

Overall: 44-28-8-0, 96 points

Home: 24-10-6-0, 54 points Road: 20-18-2-0, 42 points

Playoffs - Lost in West Division Semifinals

West Division Semifinals - Lost to #3 Chicago, 0-4

General Manager – Bob McNamara Head Coach – Danton Cole Assistant Coaches – Greg Ireland, Derek King Medical Therapist – Rob Snitzer Equipment Manager – Brad Thompson



Player	GP	G	Α	PTS	+/-	PIM	PP	SH	GW	GT	FG	ОТ	UG	SHT	PCT
Picard, Michel	75	17	37	54	2	35	8	0	1	1	5	0	0	185	9.2%
Robinson, Nathan	69	24	26	50	8	41	11	2	6	0	2	0	1	160	15.0%
Hudler, Jiri	57	17	32	49	16	46	4	0	4	0	4	1	1	135	12.6%
Miller, Kevin	74	27	21	48	0	22	11	2	10	0	4	3	0	163	16.6%
Nelson, Jeff	64	14	30	44	13	43	4	0	4	0	3	0	1	124	11.3%
King, Derek	77	9	21	30	-1	19	5	0	1	1	5	0	0	136	6.6%
Boisvert, Hugo	80	9	16	25	-8	48	3	2	1	2	1	1	2	100	9.0%
Richards, Travis	76	2	22	24	1	48	1	0	0	0	1	0	0	95	2.1%
Karlander, Kory	67	10	13	23	5	83	2	1	4	1	1	1	1	97	10.3%
Groulx, Danny	79	8	13	21	20	93	2	0	1	0	5	0	0	120	6.7%
Myrvold, Anders	71	0	21	21	3	94	0	0	0	0	0	0	0	101	0.0%
Barnes, Ryan	69	6	13	19	6	175	0	0	1	0	3	0	0	69	8.7%
Ellis, Matt	64	5	10	15	-4	23	0	0	2	0	2	0	2	139	3.6%
Bootland, Darryl	54	12	2	14	-8	175	2	0	2	0	2	0	0	97	12.4%
Mowers, Mark	16	8	6	14	5	4	3	1	3	0	2	0	1	36	22.2%
Kronwall, Niklas	25	2	11	13	6	20	1	0	0	0	1	0	0	45	4.4%
Kopecky, Tomas	48	6	6	12	-3	28	2	0	2	0	1	0	0	78	7.7%
Van Drunen, Dave	80	2	7	9	4	104	0	0	0	0	1	0	0	86	2.3%
Schneekloth, Aaron	56	1	7	8	5	14	0	0	0	0	1	0	0	35	2.9%
Bonni, Ryan	54	1	6	7	4	98	0	0	0	0	0	0	0	38	2.6%
Sloan, Blake	7	4	2	6	4	4	0	0	2	0	2	0	0	32	12.5%
Himelfarb, Eric	7	2	3	5	6	2	0	0	0	0	0	0	1	12	16.7%
Brisson, David	33	3	1	4	-3	2	0	0	0	0	0	0	0	24	12.5%
Henkel, Jim	15	2	1	3	3	4	0	0	0	0	0	0	0	5	40.0%
Skarperud, Tim	18	2	1	3	1	10	0	0	0	0	0	0	1	12	16.7%
MacDonald, Joey	39	0	3	3	0	4	0	0	0	0	0	0	0	0	0.0%
Ballantyne, Paul	9	1	1	2	-1	6	0	0	0	0	0	0	0	9	11.1%
Lamothe, Marc	43	0	2	2	0	2	0	0	0	0	0	0	0	0	0.0%
Baxter, Jim	2	1	0	1	1	0	1	0	0	0	0	0	0	4	25.0%
Bilotto, Nic	4	0	1	1	0	0	0	0	0	0	0	0	0	6	0.0%
Lebda, Brett	6	0	1	1	-1	0	0	0	0	0	0	0	0	10	0.0%
Joseph, Curtis	1	0	0	0	0	0	0	0	0	0	0	0	0	0	0.0%
Rennette, Tyler	2	0	0	0	-2	0	0	0	0	0	0	0	0	0	0.0%
Rivers, Jamie	2	0	0	0	-1	4	0	0	0	0	0	0	0	9	0.0%
Bench	80					38									
Griffins Totals	80	195	336	531		1279	60	8	44	5	46	6	11	2162	9.0%
Opponent Totals	80	166	294	460		1253	50	10	28	3	34	0	5	2334	7.1%

2003-04 Season

REGULAR SEASON

Goalie	GP	MIN	GAA	W	L	Т	EN	SO	GA	SAVES	SPCT
Joseph, Curtis	1	60:00	1.00	1	0	0	0	0	1	20	0.952
MacDonald, Joey	39	2248:49	1.97	22	12	3	2	6	74	1087	0.936
Lamothe, Marc	43	2534:33	2.06	21	16	5	2	4	87	1061	0.924
Griffins Totals	80	4855:49	2.05	44	28	8	4	10	166	2168	0.929
Opponent Totals	80	4855:49	2.41	28	44	8	8	9	195	1967	0.910

REGULAR SEASON

1st	PER	2nd	PER	3rd	PER	R OVERTIME TOTALS						
GF	GA	GF	GA	GF	GA	GF	GA	GF	GA			
66	55	65	68	58	43	6	0	195	166			

					Shots by	Period					
1st	PER	2nd	PER	3rd	PER ´		OVER	TIME	TO	ATC	LS
SF	SA	SF	SA	SF	SA		SF	SA	SF		SA
682	788	776	802	664	720		40	24	2162		2334
Powe	er Play:	60-362 (1	6.6%)	T5th of 28	in AHL						
Pena	ltv Kill	334-384 (87 0%)	9th of 28 in	n AHI						

PLAYOFFS

Player	GP	G	Α	PTS	+/-	PIM	PP	SH	GW	FG	ОТ	UG	SHT	PCT
Hudler, Jiri	4	1	5	6	-1	2	1	0	0	0	0	0	11	9.1%
Miller, Kevin	4	3	0	3	-4	5	1	0	0	0	0	0	10	30.0%
Himelfarb, Eric	4	0	3	3	-5	0	0	0	0	0	0	0	4	0.0%
King, Derek	4	0	2	2	-1	0	0	0	0	0	0	0	7	0.0%
Nelson, Jeff	4	1	0	1	-3	4	0	0	0	1	0	0	7	14.3%
Richards, Travis	4	1	0	1	-6	2	1	0	0	0	0	0	13	7.7%
Bootland, Darryl	4	0	1	1	0	2	0	0	0	0	0	0	12	0.0%
Myrvold, Anders	4	0	1	1	-5	2	0	0	0	0	0	0	9	0.0%
Bilotto, Nic	1	0	0	0	0	0	0	0	0	0	0	0	0	0.0%
Kopecky, Tomas	1	0	0	0	-3	2	0	0	0	0	0	0	1	0.0%
MacDonald, Joey	1	0	0	0	0	2	0	0	0	0	0	0	0	0.0%
Groulx, Danny	3	0	0	0	1	0	0	0	0	0	0	0	5	0.0%
Robinson, Nathan	3	0	0	0	-3	2	0	0	0	0	0	0	4	0.0%
Barnes, Ryan	4	0	0	0	-3	7	0	0	0	0	0	0	2	0.0%
Boisvert, Hugo	4	0	0	0	-3	8	0	0	0	0	0	0	3	0.0%
Bonni, Ryan	4	0	0	0	-4	8	0	0	0	0	0	0	7	0.0%
Ellis, Matt	4	0	0	0	-2	2	0	0	0	0	0	0	9	0.0%
Karlander, Kory	4	0	0	0	-2	0	0	0	0	0	0	0	1	0.0%
Lamothe, Marc	4	0	0	0	0	4	0	0	0	0	0	0	0	0.0%
Lebda, Brett	4	0	0	0	-3	2	0	0	0	0	0	0	9	0.0%
Picard, Michel	4	0	0	0	-5	2	0	0	0	0	0	0	4	0.0%
Van Drunen, Dave	4	0	0	0	-4	8	0	0	0	0	0	0	5	0.0%
Bench	4					0								
Griffins Totals	4	6	12	18		64	3	0	0	1	0	0	123	4.9%
Opponent Totals	4	17	33	50		74	3	1	4	3	1	0	133	12.8%

PLAYOFFS

1 11 (1011)										
Goalie	GP	MIN	GAA	W	L	EN	SO	GA	SAVES	SPCT
Lamothe, Marc	4	199:56	3.60	0	3	1	0	12	97	0.890
MacDonald, Joey	1	39:46	6.04	0	1	0	0	4	19	0.826
Griffins Totals	4	240:58	4.23	0	4	1	0	17	116	0.872
Opponent Totals	4	240.58	1 49	4	0	0	1	6	117	0 951

PLAYOFFS

ILAI	0113			Sc	oring by	Period				
1st	PER	2nd	PER	3rd	PER	Period OVE	RTIME	TOTALS		
GF	GA	GF	GA	GF	GA	GF	GA	GF	GA	
2	7	0	5	4	4	0	1	6	17	

1st PER		2nd P	Sr 3rd P	nots by F ER		RTIME	тот	TOTALS		
SF 32	SA 51	SF 41	SA 46	SF 50	SA 35	SF	SA 1	SF 123	SA 133	
	er Play:	3-20 (15.0%)		of 20 in AHI		0	'	123	133	
Pena	lty Kill:	19-22 (86.4%	6) 8th c	of 20 in AHI	_					

2003-04 Results

GAME	DATE	OPP/HOME ATT.	SCORE	RECORD	GAME	DATE	OPP/HOME ATT.	SCORE	RECORD
1	10/11	@ Chi	3-2 OTW	1-0-0-0	41	1/14	MTB (3,883)	3-3 T	23-12-6-0
2	10/17	@ Cle	0-2 L	1-1-0-0	42	1/16	CHI (5,613)	4-3 OTW	24-12-6-0
3	10/18	HOU (10,834)	4-2 W	2-1-0-0	43	1/17	STJ (9,069)	2-1 OTW	25-12-6-0
4	10/19	@ Ham	4-3 OTW	3-1-0-0	44	1/21	RCH (4,259)	2-2 T	25-12-7-0
5	10/24	UTA (8,031)	4-1 W	4-1-0-0	45	1/23	SA (6,288)	5-0 W	26-12-7-0
6	10/25	@ Cin	1-4 L	4-2-0-0	46	1/24	CLE (7,773)	4-2 W	27-12-7-0
7	10/26	@ Ham	3-1 W	5-2-0-0	47	1/25	@ Mil	1-1 T	27-12-8-0
8	10/29	TOR (4,023)	3-3 T	5-2-1-0	48	1/30	@ Uta	0-1 L	27-13-8-0
9	10/31	@ Cin	3-2 W	6-2-1-0	49	1/31	@ Uta	5-2 W	28-13-8-0
10	11/1	@ Chi	3-4 L	6-3-1-0	50	2/4	CIN (4,239)	1-0 W	29-13-8-0
11	11/5	CIN (3,808)	1-4 L	6-4-1-0	51	2/6	CHI (6,752)	3-2 W	30-13-8-0
12	11/8	HAM (8,010)	2-2 T	6-4-2-0	52	2/7	@ Cin	1-3 L	30-14-8-0
13	11/11	HOU (6,376)	6-2 W	7-4-2-0	53	2/13	MTB (7,519)	4-0 W	31-14-8-0
14	11/13	SA (3,887)	2-2 T	7-4-3-0	54	2/14	HOU (7,076)	3-0 W	32-14-8-0
15	11/14	@ Mil	4-1 W	8-4-3-0	55	2/16	@ Hou	3-1 W	33-14-8-0
16	11/15	SA (7.069)	0-2 L	8-5-3-0	56	2/18	@ Hou	1-4 L	33-15-8-0
17	11/19	HOU (3,926)	1-3 L	8-6-3-0	57	2/20	HAM (7,102)	2-1 OTW	34-15-8-0
18	11/21	@ Sti	3-1 W	9-6-3-0	58	2/21	MIL (9,027)	2-1 W	35-15-8-0
19	11/22	@ Sti	3-3 T	9-6-4-0	59	2/26	UTA (4,314)	2-0 W	36-15-8-0
20	11/23	@ Tor	3-1 W	10-6-4-0	60	2/27	CHI (7,077)	4-2 W	37-15-8-0
21	11/26	@ Chi	3-0 W	11-6-4-0	61	2/29	PHI (7,527)	3-5 L	37-16-8-0
22	11/28	CHI (7,590)	3-2 W	12-6-4-0	62	3/4	@ Sa	2-3 L	37-17-8-0
23	11/30	@ Cin	2-0 W	13-6-4-0	63	3/5	@ Hou	3-1 W	38-17-8-0
24	12/5	MIL (5,158)	2-1 W	14-6-4-0	64	3/6	@ Sa	2-1 W	39-17-8-0
25	12/6	STJ (9,038)	3-1 W	15-6-4-0	65	3/8	@ Hou	1-4 L	39-18-8-0
26	12/10	@ Cle	3-4 L	15-7-4-0	66	3/12	MIL (8,101)	1-2 L	39-19-8-0
27	12/12	HOU (5,517)	1-2 L	15-8-4-0	67	3/13	CIN (10,834)	1-0 W	40-19-8-0
28	12/13	@ Mil	2-1 W	16-8-4-0	68	3/17	TOR (4,596)	0-6 L	40-20-8-0
29	12/17	SA (4,221)	4-1 W	17-8-4-0	69	3/19	@ Rch	1-2 L	40-21-8-0
30	12/19	@ Mtb	0-3 L	17-9-4-0	70	3/21	@ Phi	3-2 W	41-21-8-0
31	12/21	@ Mtb	4-3 W	18-9-4-0	71	3/24	CIN (6,077)	1-2 L	41-22-8-0
32	12/26	CIN (8,304)	3-0 W	19-9-4-0	72	3/26	@ Uta	0-4 L	41-23-8-0
33	12/27	@ Cin	4-1 W	20-9-4-0	73	3/27	@ Uta	3-4 L	41-24-8-0
34	12/31	UTA (9,079)	0-1 L	20-10-4-0	74	3/31	MIL (6,086)	6-3 W	42-24-8-0
35	1/2	@ Chi	1-4 L	20-11-4-0	75	4/2	CHI (8,024)	0-3 L	42-25-8-0
36	1/3	@ Mil	0-7 L	20-12-4-0	76	4/3	@ Chi	1-2 L	42-26-8-0
37	1/9	UTA (6,044)	2-2 T	20-12-5-0	77	4/4	@ Tor	6-0 W	43-26-8-0
38	1/10	CLE (8,024)	4-3 OTW	21-12-5-0	78	4/9	SA (8,919)	3-2 W	44-26-8-0
39	1/11	@ Sa	6-2 W	22-12-5-0	79	4/10	@ Hou	1-3 L	44-27-8-0
40	1/13	@ Sa	2-1 W	23-12-5-0	80	4/11	@ Sa	3-4 L	44-28-8-0
TO	1113	O Ju	_	23 12 3 0	1 00	17 1 1	O Ju	JTL	17 20 0-0

West Division Semifinals - #2 Grand Rapids lost to #3 Chicago, 0-4

P1	4/16	CHI (4,576)	3-4 OTL	0-1
P2	4/18	CHI (4,210)	0-1 L	0-2
P3	4/21	@ Chi	1-4 L	0-3
P4	4/23	@ Chi	2-8 L	0-4

OPENING NIGHT LINEUP

4	Groulx	D	20	Rivers	D
5	Kronwall	D	21	Brisson	F
7	Picard	F	23	Ellis	F
8	N. Robinson	F	24	Richards	D
9	King	F	25	Barnes	F
10	Mowers	F	27	Bootland	F
12	Boisvert	F	31	MacDonald	G
14	Kev. Miller	F	35	Lamothe	G
17	Van Drunen	D	44	Myrvold	D
18	Kopecky	F			

	JE/ 13 O 1 1		** **		•
2	Lebda	D	23	Ellis	F
4	Groulx	D	24	Richards	D
7	Picard	F	25	Barnes	F
9	King	F	26	Hudler	F
11	Bonni	D	27	Bootland	F
12	Boisvert	F	31	MacDonald	G
14	Kev. Miller	F	33	Karlander	F
16	J. Nelson	F	35	Lamothe	G
17	Van Drunen	D	42	Himelfarb	F
18	Kopecky	F	44	Myrvold	D

2002-03 Season

Regular Season – 1st of 5 in Central Division, 1st of 14 in Western Conference,

2nd of 28 in AHL

Overall: 48-22-8-2, 106 points Home: 22-13-5-0, 49 points Road: 26-9-3-2, 57 points

Playoffs - Lost in Western Finals

Western Quarterfinals – Defeated #8 Wilkes-Barre/Scranton, 3-1 Western Semifinals – Defeated #4 Chicago, 4-0 Western Finals – Lost to #2 Houston, 3-4

General Manager – Bob McNamara Head Coach – Danton Cole Assistant Coaches – Todd Nelson, Derek King

Medical Therapist – Rob Snitzer Equipment Manager – Brad Thompson



Player	GP	G	Α	PTS	+/-	PIM	PP	SH	GW	GT	FG	ОТ	UG	SHT	PCT
Picard, Michel	78	32	52	84	8	34	11	2	6	0	8	1	0	231	13.9%
Mowers, Mark	78	34	47	81	26	47	9	2	9	0	11	0	1	204	16.7%
Roest, Stacy	70	24	48	72	18	28	7	3	5	0	2	1	1	186	12.9%
Williams, Jason	45	23	22	45	5	18	9	1	5	0	2	0	0	183	12.6%
King, Derek	59	13	28	41	14	20	3	0	0	0	1	0	1	120	10.8%
Kopecky, Tomas	70	17	21	38	18	32	3	0	2	0	3	0	2	124	13.7%
Boisvert, Hugo	78	18	13	31	2	68	5	2	1	0	3	0	2	103	17.5%
Collins, Rob	73	11	20	31	12	16	4	0	2	2	2	2	0	120	9.2%
Skarperud, Tim	68	12	17	29	10	23	4	0	1	0	4	0	1	131	9.2%
Richards, Travis	73	6	21	27	31	52	2	1	4	1	1	1	0	101	5.9%
Adams, Bryan	74	8	17	25	7	37	1	1	2	0	2	0	1	121	6.6%
Plante, Philippe	57	11	13	24	23	36	3	1	2	1	3	0	1	70	15.7%
Robinson, Nathan	53	3	14	17	3	24	0	0	2	0	1	0	0	63	4.8%
Van Drunen, Dave	80	3	10	13	31	106	0	0	2	0	1	1	0	61	4.9%
Boileau, Patrick	23	2	11	13	2	39	0	0	1	0	0	0	1	50	4.0%
Brookbank, Sheldon	69	2	11	13	11	136	1	0	1	0	1	0	0	83	2.4%
Avery, Sean	15	6	6	12	2	82	2	0	1	0	2	0	0	55	10.9%
Campbell, Ed	80	0	12	12	12	140	0	0	0	0	0	0	0	67	0.0%
Barnes, Ryan	73	5	6	11	12	151	1	0	1	0	0	0	0	64	7.8%
Groulx, Danny	71	3	7	10	7	52	0	0	0	0	1	0	0	91	3.3%
Bootland, Darryl	16	1	4	5	3	41	0	0	0	0	0	0	0	20	5.0%
Knox, Ryan	9	2	1	3	0	4	1	0	1	0	0	0	0	12	16.7%
Greenough, Nick	18	2	1	3	0	51	0	0	0	0	0	0	0	7	28.6%
Parillo, Nick	1	1	0	1	2	0	0	0	0	0	0	0	1	3	33.3%
Luciuk, Andrew	2	1	0	1	1	4	1	0	0	0	0	0	0	3	33.3%
McCarthy, Jeremiah	11	0	1	1	-2	2	0	0	0	0	0	0	0	6	0.0%
MacDonald, Joey	25	0	1	1	0	2	0	0	0	0	0	0	0	0	0.0%
Lamothe, Marc	60	0	1	1	0	6	0	0	0	0	0	0	0	0	0.0%
Dolyny, Rustyn	1	0	0	0	-1	2	0	0	0	0	0	0	0	1	0.0%
Alban, Chad	2	0	0	0	0	0	0	0	0	0	0	0	0	0	0.0%
Eldred, Matt	2	0	0	0	1	0	0	0	0	0	0	0	0	0	0.0%
Schneekloth, Aaron	2	0	0	0	-1	0	0	0	0	0	0	0	0	1	0.0%
Whitecotton, Dustin	2	0	0	0	0	2	0	0	0	0	0	0	0	4	0.0%
Ballantyne, Paul	7	0	0	0	-1	8	0	0	0	0	0	0	0	2	0.0%
Bench	80					24									
Griffins Totals	80	240	405	645		1287	67	13	48	4	48	6	12	2287	10.5%
Opponent Totals	80	177	297	474		1465	59	11	24	4	32	2	10	2208	8.0%





2002-03 Season

REGULAR SEASON

Goalie	GP	MIN	GAA	W	L	Т	EN	SO	GA	SAVES	SPCT
Lamothe, Marc	60	3438:09	2.13	33	18	8	1	6	122	1469	0.923
MacDonald, Joey	25	1336:40	2.20	14	6	0	2	3	49	537	0.916
Alban, Chad	2	77:05	2.34	1	0	0	0	0	3	25	0.893
Griffins Totals	80	4862:16	2.18	48	24	8	3	9	177	2031	0.920
Opponent Totals	80	4862:16	2.96	24	48	8	2	3	240	2047	0.895

REGULAR SEASON

KEG	OLAN SEA	3014		Scoring by	/ Period						
1st PER		2nd	PER	3rd P		OVER	TIME	TOT	TOTALS		
GF	GA	GF	GA	GF	GA	GF	GA	GF	GA		
69	54	90	71	75	50	6	2	240	177		

		50		Shots by	Period	ŭ	_			
1st PE	R	2nd PER		3rd Pl	ER	OVER	RTIME	TOTALS		
SF	SA	SF	SA	SF	SA	SF	SA	SF	SA	
725	681	802	738	725	757	35	32	2287	2208	
Powe	r Plav:	67-446 (15.0%)	22	2nd of 28 in Al	-IL					

Penalty Kill: 303-362 (83.7%) 15th of 28 in AHL

PLAYOFFS

Player	GP	G	Α	PTS	+/-	PIM	PP	SH	GW	FG	ОТ	UG	SHT	PCT
Roest, Stacy	15	10	6	16	6	8	3	1	5	2	2	1	40	25.0%
King, Derek	15	4	10	14	6	6	0	0	0	1	0	1	34	11.8%
Collins, Rob	15	3	8	11	4	10	3	0	1	1	0	0	39	7.7%
Williams, Jason	15	1	7	8	-6	16	0	0	0	0	0	0	46	2.2%
Mowers, Mark	15	3	4	7	-1	4	1	0	1	2	1	2	26	11.5%
Boisvert, Hugo	15	5	1	6	-1	10	0	1	1	2	0	0	19	26.3%
Bootland, Darryl	15	3	2	5	-1	46	1	0	1	1	0	1	21	14.3%
Picard, Michel	15	3	1	4	0	8	1	0	0	0	0	0	23	13.0%
Brookbank, Sheldon	15	1	3	4	0	28	1	0	0	0	0	0	16	6.3%
Richards, Travis	15	0	4	4	3	6	0	0	0	0	0	0	26	0.0%
Robinson, Nathan	8	0	3	3	5	0	0	0	0	0	0	0	6	0.0%
Adams, Bryan	13	2	0	2	-5	4	0	0	1	0	0	0	25	8.0%
Barnes, Ryan	15	1	1	2	-3	17	0	0	0	0	0	0	12	8.3%
Plante, Philippe	15	0	2	2	-3	10	0	0	0	0	0	0	23	0.0%
Skarperud, Tim	6	0	1	1	-2	0	0	0	0	0	0	0	1	0.0%
Groulx, Danny	7	0	1	1	1	7	0	0	0	0	0	0	2	0.0%
McCarthy, Jeremiah	12	0	1	1	-1	6	0	0	0	0	0	0	2	0.0%
Campbell, Ed	15	0	1	1	-1	22	0	0	0	0	0	0	7	0.0%
Van Drunen, Dave	15	0	1	1	1	12	0	0	0	0	0	0	17	0.0%
MacDonald, Joey	1	0	0	0	0	0	0	0	0	0	0	0	0	0.0%
Kopecky, Tomas	14	0	0	0	-4	6	0	0	0	0	0	0	7	0.0%
Lamothe, Marc	15	0	0	0	0	2	0	0	0	0	0	0	0	0.0%
Bench	15					6								
Griffins Totals	15	36	57	93		234	10	2	10	9	3	5	392	9.2%
Opponent Totals	15	30	50	80		245	4	1	5	6	1	2	447	6.7%

PLAYOFFS

Goalie	GP	MIN	GAA	W	L	EN	SO	GA	SAVES	SPCT
Lamothe, Marc	15	944:54	1.84	10	5	0	1	29	414	0.935
MacDonald, Joey	1	7:33	7.95	0	0	0	0	1	3	0.750
Griffins Totals	15	954:15	1.89	10	5	0	1	30	417	0.933
Opponent Totals	15	954:15	2.26	5	10	4	0	36	356	0.908

PLAYOFFS

				S	coring b	y Period			
1st	PER	2n	d PER	3rd	PER	OVE	RTIME	TO [*]	TALS
GF	GA	GF	GA	GF	GA	GF	GA	GF	GA
10	9	8	8	15	12	3	1	36	30
					Shots by	Period			
1st	PER	2nd	I PER	3rd	PER ´	OVE	RTIME	TO	TALS
SF	SA	SF	SA	SF	SA	SF	SA	SF	SA
111	129	121	154	139	137	21	27	392	447

Power Play: Penalty Kill: 10-67 (14.9%) 11th of 20 in AHL 59-63 (93.7%) 3rd of 20 in AHL

2002-03 Results

GAME	DATE	OPP/HOME ATT.	SCORE	RECORD	GAME	DATE	OPP/HOME ATT.	SCORE	RECORD
1 2 3 4 5 6 7 8 9 10 111 12 13 14 15 16 17 18 19 20 21 22 23 24 25 26 27 28 29 30 31 31 31 32 33 33 34 35 36 37 38 38 38 38 38 38 38 38 38 38 38 38 38	10/12 10/18 10/19 10/24 10/25 10/26 11/1 11/2 11/15 11/15 11/17 11/20 11/15 11/17 11/20 11/16 11/17 11/20 11/23 11/27 11/28 11/27 11/28 11/27 12/2 12/14 12/14 12/17 12/26 12/21 12/26 12/21 12/28 12/30 12/31 1/30	CLE (10,834) HOU (5,232) CHI (5,655) @ Ham HOU (4,771) @ Rch @ Syr CHI (5,448) MIL (7,290) @ Hou @ Uta MTB (7,344) HOU (6,184) MIL (10,048) @ Cin CIN (4,313) SA (5,512) CLE (7,113) @ Her @ Bng @ Chi @ Sa @ Hou UTA (5,463) UTA (9,310) HAM (6,338) @ Mtb SA (5,350) @ Cle CIN (6,131) @ Cin MIL (8,434) UTA (5,107) UTA (8,134)	4-6 L 2-4 L 3-3 T 3-1 W 6-2 W 4-3 W 3-3 T 2-2 T W 4-0 W 3-0 W 4-3 OTW 2-2 T 3-2 W 4-2 W 3-1 W 1-2 OTL 3-5 L 2-3 L 3-2 W 4-2 W 3-1 W 1-2 OTL 3-5 L 2-3 L 3-2 W 4-3 W 4-3 W 4-3 W 4-3 W 4-4 W 3-1 W 1-6 U 3-6 U 3-7 W 4-8 W 3-1 W 3-2 W 3-1 W 3-2 W 3-3 W 3-1 W 3-1 W 3-2 W 3-1 W 3-2 W 3-1 W 3-2 W 3-1 W 3-2 W 3-3 W 3-2 W 3-1 W 3-1 W 3-2 W 3-3 W 3-2 W 3-1 W 3-2 W 3-1 W 3-2 W 3-1 W 3-2 W 3-1 W 3-2 W 3-1 W 3-2 W 3-1 W 3-2 W 3-2 W 3-1 W 3-2	0-1-0-0 0-2-0-0 0-2-1-0 1-2-1-0 1-3-1-0 2-3-1-0 4-3-1-0 4-3-1-0 4-3-2-0 4-3-3-0 5-3-3-0 6-3-3-0 9-3-3-0 9-3-3-0 11-3-4-0 11-3-4-0 11-3-4-0 12-3-4-1 12-3-4-2 12-5-4-2 12-6-4-2 13-7-4-2 14-7-4-2 15-7-4-2 19-8-4-2 20-9-4-2 21-9-4-2	41 42 43 44 45 46 47 48 49 50 51 52 53 54 55 56 61 62 63 64 65 66 67 68 69 70 71 72 73 74 75 76	1/11 1/15 1/17 1/18 1/19 1/22 1/25 1/28 1/29 1/31 2/5 2/7 2/7 2/8 2/9 2/12 2/14 2/16 2/17 2/21 2/23 2/26 2/28 3/1 3/2 3/3 3/15 3/16 3/20 3/23 3/23 3/23 3/23 3/23 3/23 3/23	SYR (10,076) BNG (5,022) CIN (7,771) SA (9,542) @ Nor @ Phi HOU (4,526) SA (4,628) @ Mil @ Uta NOR (8,383) CHI (10,834) @ Cle PHI (5,002) CIN (7,305) @ Rch @ Syr CLE (10,096) UTA (9,328) @ Hou @ Chi @ Sa RCH (9,603) RCH (6,020) SA (5,053) @ Sa @ Uta @ Hou @ Sa @ Uta @ Hou @ Sa @ Chi @ Sa @ Uta @ Hou @ Hou @ Sa @ Uta @ Hou @ Sa @ Uta @ Hou @ Hou @ Hou @ Hou @ Sa @ Uta @ Hou @ Hou @ Sa @ Uta @ Hou @ Hou @ Sa @ Uta	5-1 W 2-2 T 3-0 W 4-2 W 4-2 W 3-2 W 1-2 L 4-3 W 3-2 W 1-2 L 4-3 W 3-2 W 2-4 L 3-3 S-5 L 4-3 OTW 3-4 W 3-1 W 3-2 W 3-1 W 3-2 W 3-2 W 3-2 W 3-2 W 3-2 W 3-2 W 3-3 S-5 L 4-3 OTW 3-4 W 3-3 S-5 L 3-3 OTW 3-4 W 3-3 W 3-4 L 3-1 W 3-3 L 3-3 OTW 3-1 W 3-3 C W 3-3	23-11-5-2 23-11-6-2 24-11-6-2 25-11-7-2 25-11-7-2 27-12-7-2 28-12-7-2 29-13-7-2 29-13-7-2 29-13-8-2 29-14-8-2 30-14-8-2 31-14-8-2 31-14-8-2 34-14-8-2 34-15-8-2 34-15-8-2 37-15-8-2 39-15-8-2 39-17-8-2 40-17-8-2 40-17-8-2 41-18-8-2 42-18-8-2 42-19-8-2 44-19-8-2 45-20-8-2
37 38 39	1/4 1/5 1/8	@ Mil @ Cin @ Mil	3-3 T 4-1 W 1-2 L	21-9-5-2 22-9-5-2 22-10-5-2	77 78 79	3/30 4/2 4/4	HER (10,478) @ Uta @ Uta	2-0 W 2-0 W 2-3 L	47-20-8-2 48-20-8-2 48-21-8-2
40	1/10	SYR (6,036)	2-3 L	22-11-5-2	80	4/5	@ Hou	3-6 L	48-22-8-2
P1 P2 P3 P4	4/ 4/ 4/	18 19 21	WBS (4, WBS (5, @ Wbs @ Wbs	236) 529)		Scranton	3-1 W 2-1 W 2-6 L 3-2 W		1-0 2-0 2-1 3-1
P5 P6 P7 P8	4/: 4/: 5/:	29 1	CHI (4,5 CHI (4,7 @ Chi @ Chi	95) 88)	o, 4-0		4-3 OTW 3-1 W 2-1 W 2-0 W		1-0 2-0 3-0 4-0
P9 P10 P11 P12 P13 P14 P15	5/ 5/ 5/ 5/ 5/	12 14 16 17 19	HOU (3, HOU (3, @ Hou @ Hou @ Hou HOU (3, HOU (4,	,853) ,720) ,817)			2-3 OTL 3-1 W 1-2 L 1-2 L 5-4 2OTW 2-1 OTW 1-2 L		0-1 1-1 1-2 1-3 2-3 3-3 3-4

OPENING NIGHT LINEUP

4	E. Campbell Picard	D	23	Collins	F
4 7	Picard '	F	24	Richards	D
9	King	F	25	Barnes	F
10	Mowers	F	27	Van Drunen	D
11	B. Adams	F	31	MacDonald	F
12	Boisvert	F	33	Dolyny	F
18	Greenough	F		Lamothe	G
19	Skarperud	F	59	Groulx	D
20	Boileau	D	82	Kopecky	F
22	Ballantyne	D		, ,	

	SEASON	FIN/	4LE	: LINEUP	
4	E. Campbell	D	25	Barnes	F
4 5 7	Plante '	D	27	Van Drunen	D
7	Picard	F	31	MacDonald	G
9	King	F	32	McCarthy	D
10	Mowers	F	35	Lamothe	G
12	Boisvert	F	57	Bootland	F
14	Roest	F	59	Groulx	D
17	S. Brookbank	D	73	Jason Williams	F
23	Collins	F	77	N. Robinson	F
24	Richards	D	82	Kopecky	F

2001-02 Season

Regular Season - 1st of 5 in West Division, 2nd of 13 in Western Conference, 4th of 27 in AHL

Overall: 42-27-11-0, 95 points Home: 24-12-4-0, 52 points Road: 18-15-7-0, 43 points

Playoffs - Lost in Western Quarterfinals

Western Quarterfinals – Lost to #7 Chicago, 2-3

General Manager – Bob McNamara Assistant Coach – Gene Reilly Equipment Manager – Brad Thompson **Head Coach** – Bruce Cassidy **Medical Therapist** – Rob Snitzer



Player	GP	G	Α	PTS	+/-	PIM	PP	SH	GW	GT	FG	OT	UG	SHT	PCT
Miller, Kip	41	21	35	56	13	27	5	3	5	0	2	0	4	97	21.6%
Hymovitz, David	80	15	33	48	16	22	4	1	4	1	3	0	1	215	7.0%
Langfeld, Josh	68	21	16	37	1	29	8	1	3	0	6	1	1	159	13.2%
Bala, Chris	70	21	16	37	11	9	2	2	2	0	5	0	4	152	13.8%
Schastlivy, Petr	31	22	13	35	14	10	6	0	5	0	3	1	0	129	17.1%
Martins, Steve	51	10	21	31	4	66	4	2	0	0	2	0	0	77	13.0%
Boisvert, Hugo	74	11	18	29	18	48	1	0	2	1	3	0	0	100	11.0%
Kwiatkowski, Joel	65	8	21	29	21	94	1	0	4	0	2	0	0	139	5.8%
Richards, Travis	72	6	23	29	15	36	2	0	0	0	2	0	0	119	5.0%
Giroux, Alexandre	70	11	16	27	5	74	2	0	4	1	4	0	0	100	11.0%
Ulmer, Jeff	73	9	17	26	3	65	0	2	3	0	3	0	1	142	6.3%
Murphy, Joe	57	8	14	22	5	24	4	0	1	0	0	0	0	103	7.8%
Vauclair, Julien	71	5	14	19	1	18	2	0	0	0	0	0	1	99	5.1%
Doig, Jason	57	1	17	18	13	103	0	0	0	0	0	0	0	82	1.2%
Gruden, John	57	3	14	17	24	48	1	0	1	0	0	0	0	93	3.2%
Black, James	29	6	10	16	-12	10	1	0	1	0	2	0	0	76	7.9%
Dahlman, Toni	50	6	8	14	4	25	0	0	0	0	2	0	1	80	7.5%
Szysky, Chris	42	4	6	10	3	80	2	0	1	0	0	0	0	49	8.2%
Knox, Ryan	18	3	5	8	-1	10	1	0	0	0	0	0	0	30	10.0%
Skarperud, Tim	10	6	1	7	-4	0	2	1	1	0	2	0	1	31	19.4%
Brookbank, Wade	73	1	6	7	2	337	0	0	0	0	0	0	0	44	2.3%
Kelly, Chris	31	3	3	6	0	20	0	1	1	0	0	0	0	45	6.7%
Gove, David	17	2	4	6	2	8	2	0	0	0	0	0	0	21	9.5%
Chaulk, Colin	13	3	1	4	-2	15	0	0	0	2	0	0	0	26	11.5%
Van Drunen, Dave	48	2	2	4	4	56	0	0	0	0	1	0	1	38	5.3%
Richardson, Bryan	12	1	3	4	-2	4	1	0	0	0	0	0	0	25	4.0%
Ciernik, Ivan	2	2	1	3	1	0	1	0	0	0	0	0	0	5	40.0%
Hull, Jody	3	2	1	3	1	2	1	0	1	0	1	0	0	4	50.0%
Afanasenkov, Dmitry	18	1	2	3	2	2	0	0	1	0	0	0	0	34	2.9%
Collins, Rob	5	0	2	2	-2	0	0	0	0	0	0	0	0	8	0.0%
Nelson, Todd	7	0	2	2	0	8	0	0	0	0	0	0	0	7	0.0%
Chouinard, Mathieu	25	0	2	2	0	0	0	0	0	0	0	0	0	1	0.0%
Prusek, Martin	33	0	2	2	0	0	0	0	0	0	0	0	0	0	0.0%
Matzka, Scott	4	1	0	1	1	2	0	0	1	0	0	0	0	6	16.7%
Mason, Wes	6	1	0	1	0	4	1	0	1	0	1	0	0	10	10.0%
Whitecotton, Dustin	8	1	0	1	5	8	0	0	0	0	0	0	1	19	5.3%
Brookbank, Sheldon	6	0	1	1	-3	24	0	0	0	0	0	0	0	6	0.0%
Shockey, Jonathan	6	0	1	1	0	7	0	0	0	0	0	0	0	7	0.0%
Demidov, Ilja	7	0	1	1	-2	8	0	0	0	0	0	0	0	8	0.0%
Plante, Philippe	1	0	0	0	-1	0	0	0	0	0	0	0	0	2	0.0%
Bayrack, Mike	2	0	0	0	0	0	0	0	0	0	0	0	0	0	0.0%
Ruid, J.C.	3	0	0	0	-2	2	0	0	0	0	0	0	0	5	0.0%
Lajeunesse, Simon	26	0	0	0	0	0	0	0	0	0	0	0	0	0	0.0%
Bench	80					30									
Griffins Totals	80	217	352	569		1335	54	13	42	5	44	2	16	2393	9.1%
Opponent Totals	80	178	293	471		1367	51	4	27	5	35	0	10	2027	8.8%

2001-02 Season

REGULAR SEASON

Goalie	GP	MIN	GAA	W	L	Т	EN	SO	GA	SAVES	SPCT
Prusek, Martin	33	1903:22	1.83	18	8	5	4	4	58	772	0.930
Lajeunesse, Simon	26	1533:38	2.11	13	7	5	0	3	54	588	0.916
Chouinard, Mathieu	25	1403:51	2.48	11	12	1	4	2	58	489	0.894
Griffins Totals	80	4858:01	2.20	42	27	11	8	9	178	1849	0.912
Opponent Totals	80	4858:01	2.68	27	42	11	10	10	217	2176	0.909

-	_		-			
ĸн	(-1	JLA	к١	SF #	181	м

REGU	JLAR SEASO	N		S	oring by P	eriod					
1st P	ER	2nd F	ER	3rd P			RTIME	TOTA	TOTALS		
GF	GA	GF	GA	GF	GA	GF	GA	GF	GA		
59	56	81	55	75	67	2	0	217	178		
					hote by Do	riod					

1st	PER	2n	d PER	3rd F		OVE	RTIME	TO	TALS
SF	SA	SF	SA	SF	SA	SF	SA	SF	SA
766	646	847	695	754	668	26	18	2393	2027

Power Play: Penalty Kill: 54-350 (15.4%) 22nd of 27 in AHL 279-330 (84.5%) 9th of 27 in AHL

PLAYOFFS

PLATOFFS		_													
Player	GP	G	A_	PTS	+/-	PIM	PP	SH	GW	GT	FG	OT	UG	SHT	PCT
Boisvert, Hugo	5	1	3	4	-1	4	0	0	1	0	1	0	0	6	16.7%
Skarperud, Tim	5	2	1	3	0	0	2	0	0	0	0	0	0	17	11.8%
Hymovitz, David	5	1	2	3	2	0	1	0	0	0	0	0	0	10	10.0%
Kwiatkowski, Joel	5	1	2	3	1	12	1	0	1	0	0	0	0	10	10.0%
Langfeld, Josh	5	2	0	2	-2	0	0	0	0	0	0	0	1	8	25.0%
Kelly, Chris	5	1	1	2	0	5	0	0	0	0	0	0	0	8	12.5%
Spezza, Jason	3	1	0	1	1	2	0	0	0	0	0	0	0	3	33.3%
Gruden, John	5	1	0	1	-2	2	0	0	0	0	0	0	0	9	11.1%
Murphy, Joe	5	1	0	1	-1	0	1	0	0	0	0	0	1	6	16.7%
Chaulk, Colin	2	0	1	1	0	2	0	0	0	0	0	0	0	2	0.0%
Brookbank, Wade	3	0	1	1	1	14	0	0	0	0	0	0	0	1	0.0%
Bala, Chris	4	0	1	1	-3	0	0	0	0	0	0	0	0	6	0.0%
Vauclair, Julien	4	0	1	1	-1	4	0	0	0	0	0	0	0	8	0.0%
Richards, Travis	5	0	1	1	-1	2	0	0	0	0	0	0	0	11	0.0%
Szysky, Chris	5	0	1	1	1	14	0	0	0	0	0	0	0	7	0.0%
Ulmer, Jeff	5	0	1	1	-3	11	0	0	0	0	0	0	0	13	0.0%
Knox, Ryan	1	0	0	0	0	2	0	0	0	0	0	0	0	1	0.0%
Whitecotton, Dustin	1	0	0	0	0	0	0	0	0	0	0	0	0	0	0.0%
Lajeunesse, Simon	2	0	0	0	0	0	0	0	0	0	0	0	0	0	0.0%
Martins, Steve	3	0	0	0	-1	0	0	0	0	0	0	0	0	1	0.0%
Dahlman, Toni	4	0	0	0	-1	0	0	0	0	0	0	0	0	6	0.0%
Doig, Jason	5	0	0	0	-4	18	0	0	0	0	0	0	0	7	0.0%
Prusek, Martin	5	0	0	0	0	2	0	0	0	0	0	0	0	0	0.0%
Van Drunen, Dave	5	0	0	0	2	14	0	0	0	0	0	0	0	6	0.0%
Bench	5					0									
Griffins Totals	5	11	16	27		108	5	0	2	0	1	0	2	146	7.5%
Opponent Totals	5	12	17	29		162	4	0	3	0	4	0	2	101	11.9%

PLAYOFFS

Goalie	GP	MIN	GAA	W	L	EN	SO	GA	SAVES	SPCT
Prusek, Martin	5	277:39	2.16	2	3	1	0	10	86	0.896
Lajeunesse, Simon	2	21:16	2.82	0	0	0	0	1	3	0.750
Griffins Totals	5	300:00	2.40	2	3	1	1	12	89	0.881
Opponents Totals	5	300:00	2.20	3	2	1	0	11	135	0.925

PLAYOFFS

				S	coring b	y Period					
1st	PER	2nd I	PER	3rd	PER	٥٧	ERTI	ME	TO	TALS	
GF			GF	GA	GF	:	GA	GF	GA		
1	6	3	2	7	4	C)	0	11	12	
				9	Shots by	Period					
1st	PER	2nd I	PER		Brd PER OVERTIME TOTALS						
SF	SA	SF	SA	SF	SA	SF		SA	SF	SA	
45	39	45	28	56	34	C)	0	146	101	
Powe	Power Play: 5-20 (25.0%)			T2nd of 20 i							
Panal	Penalty Kill: 13-17 (76.5%)			17th of 20 ir	- ΛΙΙΙ						

2012-13 Season ()

2001-02 Results

GAME	DATE	OPP/HOME ATT.	SCORE	RECORD	GAME	DATE	OPP/HOME ATT.	SCORE	RECORD
1	10/5	UTA (10,834)	0-3 L	0-1-0-0	41	1/12	HOU (9,634)	5-2 W	24-14-3-0
2	10/12	@ Ham	4-1 W	1-1-0-0	42	1/16	MTB (4,811)	0-4 L	24-15-3-0
3	10/13	HER (5,836)	2-0 W	2-1-0-0	43	1/18	CIN (9,020)	3-2 W	25-15-3-0
4	10/16	@ Cle	5-3 W	3-1-0-0	44	1/19	@ Mil	2-2 T	25-15-4-0
5	10/19	CHI (5,130)	1-4 L	3-2-0-0	45	1/20	@ Chi	1-0 W	26-15-4-0
6	10/24	CIN (4,735)	10-5 W	4-2-0-0	46	1/23	@ Her	2-1 W	27-15-4-0
7	10/26	CLE (6,102)	4-1 W	5-2-0-0	47	1/25	@ Nor	7-1 W	28-15-4-0
8	10/31	@ Mil	6-3 W	6-2-0-0	48	1/29	MIL (5,233)	4-0 W	29-15-4-0
9	11/2	UTA (5,189)	1-3 L	6-3-0-0	49	1/31	@ Hou	3-3 T	29-15-5-0
10	11/3	MTB (6,210)	7-1 W	7-3-0-0	50	2/2	@ Hou	3-1 W	30-15-5-0
11	11/6	@ Uta	3-5 L	7-4-0-0	51	2/3	@ Chi	1-2 L	30-16-5-0
12	11/9	@ Cin	3-2 W	8-4-0-0	52	2/6	UTA (5,022)	2-3 L	30-17-5-0
13	11/13	CHI (6,841)	3-2 W	9-4-0-0	53	2/8	UTA (8,573)	1-3 L	30-18-5-0
14	11/16	MIL (5,834)	0-1 L	9-5-0-0	54	2/9	HAM (10,247)	1-0 W	31-18-5-0
15	11/17	MIL (6,848)	4-0 W	10-5-0-0	55	2/10	@ Chi	2-5 L	31-19-5-0
16	11/18	@ Rch	5-1 W	11-5-0-0	56	2/15	HAM (8,117)	2-0 W	32-19-5-0
17	11/21	@ Wbs	3-0 W	12-5-0-0	57	2/16	UTA (9,331)	2-1 W	33-19-5-0
18	11/23	CHI (8,353)	2-1 W	13-5-0-0	58	2/20	HOU (5,029)	0-2 L	33-20-5-0
19	11/24	@ Cin	3-4 L	13-6-0-0	59	2/22	HOU (7,570)	3-3 T	33-20-6-0
20	11/28	CHI (4,861)	1-3 L	13-7-0-0	60	2/23	@ Mil	1-1 T	33-20-7-0
21	11/30	HOU (5,427)	3-1 W	14-7-0-0	61	2/24	UTA (7,201)	9-1 W	34-20-7-0
22	12/1	HOU (5,713)	6-4 W	15-7-0-0	62	2/27	@ Mtb	2-1 W	35-20-7-0
23	12/5	NOR (4,882)	6-2 W	16-7-0-0	63	3/1	RCH (7,117)	0-1 L	35-21-7-0
24	12/7	CHI (8,536)	5-4 W	17-7-0-0	64	3/2	MIL (8,170)	1-0 W	36-21-7-0
25	12/8	@ Cle	5-7 L	17-8-0-0	65	3/6	@ Hou	0-0 T	36-21-8-0
26	12/9	@ Ham	2-7 L	17-9-0-0	66	3/7	@ Hou	1-2 L	36-22-8-0
27	12/12	@ Uta	2-1 OTW	18-9-0-0	67	3/9	@ Mil	3-3 T	36-22-9-0
28	12/14	@ Uta	2-4 L	18-10-0-0	68	3/13	MTB (5,589)	2-1 W	37-22-9-0
29	12/15	CIN (6,822)	2-2 T	18-10-1-0	69	3/15	@ Mtb	0-5 L	37-23-9-0
30	12/19	@ Mtb	3-2 W	19-10-1-0	70	3/16	@ Uta	1-1 T	37-23-10-0
31	12/21	CHI (6,123)	6-3 W	20-10-1-0	71	3/20	MIL (6,407)	1-1 T	37-23-11-0
32	12/22	CLE (5,714)	1-3 L	20-11-1-0	72	3/22	@ Mil	4-3 OTW	38-23-11-0
33	12/28	@ Cin	0-3 L	20-12-1-0	73	3/23	WBS (9,523)	3-2 W	39-23-11-0
34	12/29	HOU (7,776)	3-3 T	20-12-2-0	74	3/27	@ Rch	0-3 L	39-24-11-0
35	12/31	MIL (8,056)	4-2 W	21-12-2-0	75	3/29	@ Mil	1-3 L	39-25-11-0
36	1/2	@ Chi	3-4 L	21-13-2-0	76	3/30	RCH (10,834)	0-3 L	39-26-11-0
37	1/4	@ Hou	1-3 L	21-14-2-0	77	4/3	@ Uta	1-3 L	39-27-11-0
38	1/6	@ Hou	2-2 T	21-14-3-0	78	4/5	@ Uta	2-1 W	40-27-11-0
39	1/10	@ Chi	7-3 W	22-14-3-0	79	4/6	@ Chi	3-2 W	41-27-11-0
40	1/11	MTB (8,617)	3-1 W	23-14-3-0	80	4/7	@ Mtb	5-2 W	42-27-11-0

Western Quarterfinals - #2 Grand Rapids lost to #7 Chicago, 2-3

P1	4/13	CHI (5,023)	4-1 W	1-0
P2	4/15	CHI (4,418)	1-5 L	1-1
P3	4/17	@ Chi	1-2 L	1-2
P4	4/19	@ Chi	3-0 W	2-2
P5	4/21	CHI (5.165)	2-4 L	2-3

OPENING NIGHT LINEUP

3	Vauclair	D		C. Kelly	F
4	Gruden	D		Murphy	F
5	W. Brookbank	D	24	Richards	D
9	Kip Miller	F	25	Prusek	G
11	Boisvert	F	26	Bala	F
12	Black	F	29	Doig	D
16	Hymovitz	F	44	Kwiatkowski	D
17	Szysky	F	49	Chouinard	G
19	Schastlivy	F	61	Dahlman	F
20	Ulmer	F			

	DEADON	LIII		E LINEO	
3	Vauclair	D	23	Murphy	F
4	Gruden	D	24	Richards	D
7	Skarperud	F	25	Prusek	G
11	Boisvert	F	26	Bala	F
15	Martins	F	27	Van Drunen	D
16	Hymovitz	F	29	Doig	D
17	Szysky	F	30	Lajeunesse	G
20	Ulmer	F	44	Kwiatkowski	D
21	Langfeld	F	61	Dahlman	F
22	C. Kelly	F	79	Spezza	F

2000-01 Season

Regular Season - 1st of 6 in Eastern Conference, 1st of 11 in IHL

Overall: 53-22-7, 113 points Home: 31-7-3, 65 points Road: 22-15-4, 48 points

Playoffs - Lost in Eastern Finals

Eastern Semifinals - Defeated #4 Cleveland, 4-0

Eastern Finals - Lost to #2 Orlando, 2-4

General Manager – Bob McNamara Assistant Coach – Danton Cole Equipment Manager – Rob Flahiff **Head Coach** – Bruce Cassidy **Medical Therapist** – Rob Snitzer



Player	GP	G	Α	PTS	+/-	PIM	PP	SH	GW	FG	SHT	PCT
King, Derek	76	32	51	83	38	19	10	3	3	4	237	13.5%
Butsayev, Viacheslav	75	33	35	68	38	65	5	3	5	5	238	13.9%
Ciernik, Ivan	66	27	38	65	41	53	5	2	6	3	170	15.9%
Roberts, Dave	72	27	36	63	29	47	7	0	5	5	192	14.1%
White, Todd	64	22	32	54	16	20	6	1	5	3	150	14.7%
Patterson, Ed	70	19	23	42	11	90	5	2	3	4	139	13.7%
Neil, Chris	78	15	21	36	17	354	3	1	2	4	91	16.5%
Miller, Kip	34	16	19	35	14	12	4	2	2	5	82	19.5%
Richards, Travis	75	5	30	35	38	42	2	1	2	2	105	4.8%
Oliver, David	51	14	17	31	5	35	2	0	4	1	110	12.7%
Szysky, Chris	70	15	13	28	6	108	1	1	3	2	86	17.4%
Gorovikov, Konstantin	68	7	19	26	2	48	1	0	1	2	119	5.9%
Schastlivy, Petr	43	10	14	24	-5	10	2	1	1	2	135	7.4%
Kwiatkowski, Joel	77	4	17	21	27	58	0	0	2	0	123	3.3%
Gagnon, Sean	70	4	16	20	17	226	0	1	0	1	109	3.7%
Crowley, Mike	22	4	12	16	9	10	2	1	1	1	56	7.1%
Bouchard, Joel	19	3	9	12	7	8	0	0	1	1	42	7.1%
Aldridge, Keith	36	3	8	11	10	99	0	0	1	0	74	4.1%
Berens, Sean	37	3	8	11	11	26	0	0	0	0	49	6.1%
Gruden, John	34	2	6	8	3	18	0	1	0	0	58	3.4%
Van Drunen, Dave	36	2	5	7	25	24	0	0	0	0	43	4.7%
Demidov, Ilja	54	1	4	5	3	65	0	0	0	0	39	2.6%
Millar, Craig	12	1	2	3	-2	2	0	0	0	0	18	5.6%
Fountain, Mike	52	0	3	3	0	4	0	0	0	0	0	0.0%
MacLean, Cail	16	2	0	2	-3	0	0	0	1	1	18	11.1%
Wood, Derek	6	1	1	2	-1	2	0	0	0	0	4	25.0%
Stewart, Bobby	7	0	2	2	0	0	0	0	0	0	3	0.0%
Harrold, Josh	14	0	2	2	0	4	0	0	0	0	21	0.0%
McSorley, Marty	14	Ö	2	2	6	36	0	Ö	Ö	0	9	0.0%
Hall, Mike	7	1	0	1	-2	0	0	0	0	1	10	10.0%
Emmons, John	9	1	Ö	1	-3	4	0	0	0	0	11	9.1%
Maurice, Mike	6	0	1	1	2	0	0	0	0	0	4	0.0%
DaCosta, Jeff	1	Ö	0	0	-1	2	0	Ö	Ö	0	0	0.0%
Daigle, Sylvain	1	0	0	0	0	0	0	0	0	0	0	0.0%
Pavlikovsky, Rastislav	1	0	Ő	0	0	0	0	0	Õ	0	Ő	0.0%
Brule, Eric	2	0	0	0	0	0	0	0	0	0	4	0.0%
Hnidy, Shane	2	0	Õ	0	-1	2	0	0	0	0	6	0.0%
Rivers, Jamie	2	0	0	0	3	2	0	0	0	0	3	0.0%
Tremblay, J.F.	2	0	0	0	1	0	0	0	0	0	0	0.0%
Alban, Chad	3	0	0	0	0	2	0	0	0	0	0	0.0%
Lambert, Judd	3	0	0	0	0	0	0	0	0	0	0	0.0%
Plante, Philippe	3	0	0	0	2	0	0	0	0	0	6	0.0%
Grimes, Kevin	5	0	0	0	1	4	0	0	0	0	1	0.0%
Hocking, Justin	6	0	0	0	-2	12	0	0	0	0	5	0.0%
Blanchard, Sean	10	0	0	0	-2 4	7	0	0	0	0	9	0.0%
	28	0	0	0	0	2	0	0	0	0	0	0.0%
Chouinard, Mathieu			U	-	U		U	U	-	U	U	0.0%
Bench	82	5	440	5		18	FF	20	5	47	2570	40.00/
Griffins Totals	82	279	446	725		1540	55	20	53	47	2579	10.8%
Opponent Totals	82	196	320	516		1484	53	8	25	34	2267	8.6%

2000-01 Season

REGULAR SEASON

Goalie	GP	MIN	GAA	W	L	OTP	EN	SO	GA	SAVES	SPCT
Alban, Chad	3	180:00	1.33	2	1	0	0	1	4	81	0.953
Fountain, Mike	52	3004:39	2.08	34	10	6	1	6	104	1269	0.924
Chouinard, Mathieu	28	1566:43	2.64	17	7	1	1	1	69	637	0.902
Lambert, Judd	3	148:02	3.65	0	3	0	0	0	9	55	0.859
Daigle, Sylvain	1	60:00	5.00	0	1	0	0	0	5	29	0.853
Griffins Totals	82	4978:17	2.36	53	22	7	2	8	196	2071	0.914
Opponent Totals	82	4978:17	3.36	25	48	5	11	1	279	2305	0.894

REGULAR SEASON

1st PER		2nd	2nd PER		3rd PER		OVERTIME		SHOOTOUT		TOTALS	
GF	GA	GF	GA	GF	GA	GF	GA	GF	GA	GF	GA	
80	55	90	82	102	52	2	4	5	3	279	196	

Shots by Period												
1st PER 2nd PER		PER	3rd	PER	OVE	RTIME	TOT	ALS				
SF	SA	SF	SA	SF	SA	SF	SA	SF	SA			
880	695	879	805	785	734	35	30	2579	2264			
Power Play: 55-300 (18 3%)		2nd of	11 in IHI									

Power Play: 55-300 (18.3%) 2nd of 11 in IHL Penalty Kill: 299-352 (84.9%) 4th of 11 in IHL

PLAYOFFS

Player	GP	G	Α	PTS	+/-	PIM	PP	SH	GW	FG	SHT	PCT
Miller, Kip	10	5	8	13	0	2	1	0	0	3	25	20.0%
Ciernik, Ivan	10	5	6	11	6	26	0	0	1	1	30	16.7%
King, Derek	10	5	5	10	2	4	3	1	1	1	32	15.6%
Oliver, David	10	6	2	8	3	8	0	0	1	0	22	27.3%
Schastlivy, Petr	7	4	4	8	3	0	1	0	0	0	26	15.4%
White, Todd	10	4	4	8	4	10	0	0	3	0	18	22.2%
Butsayev, Viacheslav	10	1	5	6	2	18	0	0	0	0	31	3.2%
Gagnon, Sean	10	2	3	5	7	30	0	1	0	0	10	20.0%
Gruden, John	10	1	4	5	8	8	0	0	0	0	9	11.1%
Patterson, Ed	10	1	4	5	4	17	0	0	0	0	7	14.3%
Richards, Travis	10	0	5	5	-2	8	0	0	0	0	24	0.0%
Neil, Chris	10	2	2	4	2	22	1	0	0	0	9	22.2%
Roberts, Dave	10	1	2	3	2	8	0	0	0	0	17	5.9%
Szysky, Chris	7	0	2	2	2	13	0	0	0	0	9	0.0%
Fountain, Mike	8	0	2	2	0	0	0	0	0	0	0	0.0%
Aldridge, Keith	10	0	2	2	7	8	0	0	0	0	18	0.0%
Kwiatkowski, Joel	10	1	0	1	0	4	0	0	0	1	18	5.6%
Demidov, Ilja	2	0	1	1	4	21	0	0	0	0	0	0.0%
Van Drunen, Dave	10	0	1	1	7	22	0	0	0	0	7	0.0%
Chouinard, Mathieu	3	0	0	0	0	0	0	0	0	0	0	0.0%
Berens, Sean	4	0	0	0	0	0	0	0	0	0	4	0.0%
Bench	10					0						
Griffins Totals	10	38	62	100		229	6	2	6	6	316	12.0%
Opponent Totals	10	26	37	63		198	7	4	4	4	292	8.9%

PLAYOFFS

Goalie	GP	MIN	GAA	W	L	EN	SO	GA	SAVES	SPCT
Chouinard, Mathieu	3	134:46	1.78	1	1	1	0	4	58	0.935
Fountain, Mike	8	521:45	2.41	5	3	0	1	21	208	0.908
Griffins Totals	10	658:18	2.37	6	4	1	1	26	266	0.911
Opponent Totals	10	658:18	3.46	4	6	2	1	38	278	0.880

PLAYOFFS

1st P	ER	2nd P	ER	3rd F	coring by F PER	erioa OVE	RTIME	TOTAL	TOTALS		
GF	GA	GF	GA	GF	GA	GF	GA	GF	GA		
12	8	15	6	11	10	0	2	38	26		
		9	Shots by Pe	eriod							

1st PER		2nd	2nd PER		3rd PER		OVERTIME			TOTALS		
SF	SA	SF	SA	SF	SA		SF	SA		SF	SA	
109	86	104	78	78	104		25	24		316	292	

 Power Play:
 6-49 (12.2%)
 5th of 8 in IHL

 Penalty Kill:
 51-58 (87.9%)
 3rd of 8 in IHL

2012-13 Season (7)

2000-01 Results

GAME	DATE	OPP/HOME ATT.	SCORE	RECORD	GAME	DATE	OPP/HOME ATT.	SCORE	RECORI
1	10/6	CLE (10,834)	4-3 SOW	1-0-0	42	1/20	@ Mil	2-3 SOP	31-7-4
2	10/11	@ Cle	5-4 W	2-0-0	43	1/23	KC (6,114)	4-3 SOW	32-7-4
3	10/13	@ Det	5-4 W	3-0-0	44	1/26	UTA (9,098)	4-1 W	33-7-4
4	10/14	@ Chi	3-1 W	4-0-0	45	1/27	ORL (10,834)	2-3 L	33-8-4
5	10/20	MTB (6,168)	1-3 L	4-1-0	46	2/1	@ Orl	3-2 SOW	34-8-4
5 6	10/21	ORL (7,614)	1-0 W	5-1-0	47	2/2	@ Orl	1-2 L	34-9-4
7	10/25	@ Mil	1-2 OTP	5-1-1	48	2/4	@ Cle	1-4 L	34-10-4
8	10/27	MIL (6,540)	3-2 W	6-1-1	49	2/6	@ Cin	0-3 L	34-11-4
9	10/28	@ Det	6-2 W	7-1-1	50	2/9	@ Cin	2-4 L	34-12-4
10	11/3	CIN (7,012)	5-1 W	8-1-1	51	2/10	UTA (10,226)	3-1 W	35-12-4
11	11/4	CIN (7,924)	6-3 W	9-1-1	52	2/11	HOU (8,134)	5-2 W	36-12-4
12	11/10	CLE (7,341)	4-2 W	10-1-1	53	2/14	ORL (6,357)	3-4 SOP	36-12-5
13	11/11	UTA (8,111)	4-2 W	11-1-1	54	2/16	@ Kc	7-5 W	37-12-5
14	11/17	MTB (8,034)	1-2 SOP	11-1-2	55	2/17	@ Kc	2-1 W	38-12-5
15	11/18	@ Uta	2-3 L	11-2-2	56	2/18	DET (8,102)	1-2 L	38-13-5
16	11/19	@ Mtb	1-3 L	11-3-2	57	2/21	CIN (6,605)	5-0 W	39-13-5
17	11/22	@ Orl	1-2 OTP	11-3-3	58	2/23	MIL (9,428)	3-5 L	39-14-5
18	11/24	CLE (8,018)	3-1 W	12-3-3	59	2/24	HOU (10,634)	5-2 W	40-14-5
19	11/25	CIN (7,822)	3-0 W	13-3-3	60	2/27	HOU (6,123)	5-2 W	41-14-5
20	11/23	@ Mil	3-0 W	14-3-3	61	3/1	@ Hou	2-3 L	41-15-5
21	12/1	@ Mtb	1-3 L	14-3-3	62	3/3	@ Cle	3-5 L	41-16-5
22	12/1	@ Mtb	3-2 W	15-4-3	63	3/4	@ Mil	6-5 W	42-16-5
23	12/2		5-4 OTW	16-4-3	64	3/4		2-3 L	42-10-3
25 24	12/7	CIN (6,244)	4-0 W	17-4-3	65	3/9	MTB (6,444)		43-17-5
24 25	12/0	@ Mil	4-0 W 5-2 W			3/10	CHI (9,012)	9-3 W 3-4 L	
25 26		@ Chi		18-4-3	66 67	3/10	CHI (10,834)	3-4 L 4-1 W	43-18-5
20 27	12/13	MIL (6,192)	4-2 W	19-4-3			DET (6,101)		44-18-5
2 <i>1</i> 28	12/15 12/16	@ Cle	5-4 OTW	20-4-3 20-5-3	68	3/15 3/17	ORL (6,793)	4-1 W	45-18-5
		KC (9,269)	3-4 L		69 70		@ Cle	2-4 L	45-19-5
29	12/20	@ Uta	1-2 L	20-6-3		3/18	@ Hou	7-3 W	46-19-5
30	12/22	KC (8,464)	5-3 W	21-6-3	71	3/23	@ Orl	1-4 L	46-20-5
31	12/26	CHI (8,270)	6-3 W	22-6-3	72	3/25	@ Det	4-2 W	47-20-5
32	12/27	@ Chi	6-2 W	23-6-3	73	3/28	UTA (6,991)	2-1 SOW	48-20-5
33	12/28	@ Mil	4-1 W	24-6-3	74	3/29	ORL (7,832)	2-3 OTP	48-20-6
34	12/30	MIL (7,807)	2-1 W	25-6-3	75	3/31	@ Cin	5-2 W	49-20-6
35	12/31	CHI (8,116)	4-1 W	26-6-3	76	4/1	@ Cle	8-0 W	50-20-6
36	1/5	@ Det	5-3 W	27-6-3	77	4/4	@ Uta	3-4 OTP	50-20-7
37	1/10	CIN (6,173)	4-3 W	28-6-3	78	4/6	@ Uta	2-1 W	51-20-7
38	1/12	DET (10,834)	1-0 W	29-6-3	79	4/7	DET (10,834)	6-0 W	52-20-7
39	1/13	@ Chi	2-4 L	29-7-3	80	4/13	@ Det	2-4 L	52-21-7
40	1/17	MTB (6,122)	1-0 SOW	30-7-3	81	4/14	@ Kc	4-2 W	53-21-7
41	1/19	MIL (9,505)	3-1 W	31-7-3	l 82	4/15	@ Kc	4-5 L	53-22-7
		<u>finals - #1 Gran</u>			#4 Cleve	land, 4			
P1	4/2		CLE (7,1				5-1 W		1-0
P2	4/2		CLE (7,4	31)			7-4 W		2-0
P3	4/2		@ Cle				2-1 W		3-0
P4	4/2		@ Cle				3-0 W		4-(
		s - #1 Grand Raj			ndo, 2-4		2.4.2011		
P5	5/3		ORL (5,0	112)			3-4 3OTL		0-1
P6	5/!		@ Orl				4-2 W		1-1
P7	5/0		@ Orl	126)			3-5 L		1-2
P8	5/9		ORL (5,4				3-4 OTL		1-3
P9	5/		ORL (5,0	192)			8-3 W		2-3
P10	5/	12	@ Orl				0-2 L		2-4

OPENING NIGHT LINEUP

7	King	F	23	Patterson	F
8	Neil	F	24	Richards	D
9	Roberts	F	28	Butsayev	F
11	Szysky	F	32	Cierník	F
12	White	F	35	Dimaline	G
17	Emmons	F	42	J. Bouchard	D
18	Gorovikov	F	44	Kwiatkowski	D
19	Schastlivy	F	49	Chouinard	G
20	Crowley	D	77	Demidov	D
22	Harrold	D			

_					
4	Gruden	D	26	Oliver	F
5	Aldridge	D	27	Van Drunen	D
6	S. Gagnon	D		Butsayev	F
7	King	F	30	Fountain	G
8	Neil	F	32	Ciernik	F
9	Roberts	F	37		F
12	White	F	44	Kwiatkowski	D
19	Schastlivy	F	49	Chouinard	G
23	Patterson	F	77	Demidov	D
24	Richards	D			

1999-00 Season

Regular Season - 1st of 7 in Eastern Conference, 2nd of 13 in IHL

Overall: 51-22-9, 111 points Home: 26-12-3, 55 points Road: 25-10-6, 56 points

Playoffs - Lost in Turner Cup Finals

Eastern Semifinals - Defeated #4 Cleveland, 4-2 Eastern Finals - Defeated #3 Cincinnati, 4-1 Turner Cup Finals - Lost to #1 Chicago, 2-4

General Manager – Bob McNamara Head Coach – Guy Charron

Assistant Coaches - Curtis Hunt, Danton Cole, Kelly Miller

Medical Therapist – Rob Snitzer Equipment Manager – Tim Paris



REGULAR SEASON

Player	GP	G	Α	PTS	+/-	PIM	PP	SH	GW	FG	SHT	PCT
Picard, Michel	65	33	35	68	29	50	3	2	4	8	163	20.2%
Butsayev, Viacheslav	68	28	35	63	21	85	4	2	4	2	207	13.5%
Miller, Kevin	63	20	34	54	15	51	7	0	3	3	175	11.4%
King, Derek	52	19	30	49	20	25	7	0	4	2	164	11.6%
Sarault, Yves	62	17	26	43	9	77	1	1	4	4	192	8.9%
Patterson, Ed	74	20	21	41	19	141	6	1	3	4	142	14.1%
Schastlivy, Petr	46	16	12	28	-2	10	3	0	6	3	142	11.3%
Richards, Travis	71	5	23	28	29	47	2	0	0	1	97	5.2%
Emmons, John	64	10	16	26	10	78	1	1	2	2	102	9.8%
Rachunek, Karel	62	6	20	26	18	64	2	0	2	1	92	6.5%
Ciernik, Ivan	66	13	12	25	5	64	4	0	1	3	129	10.1%
Gorovikov, Konstantin	57	9	14	23	15	30	1	1	4	1	78	11.5%
Gruden, John	50	5	17	22	4	24	2	0	1	1	90	5.6%
Neil, Chris	51	9	10	19	9	301	2	0	1	2	55	16.4%
Nelson, Todd	73	2	15	17	36	47	0	0	0	0	78	2.6%
Plante, Philippe	63	3	11	14	17	24	0	0	1	1	88	3.4%
Rumble, Darren	29	3	10	13	3	20	2	0	0	0	37	8.1%
Shafranov, Konstantin	24	3	8	11	0	15	2	1	1	0	32	9.4%
Karlander, Kory	22	5	5	10	3	31	0	1	0	1	29	17.2%
Szysky, Chris	32	5	4	9	10	44	1	0	0	1	55	9.1%
Petrovicky, Robert	7	5	3	8	-4	4	2	1	0	1	24	20.8%
Miller, Kelly	26	4	4	8	11	8	0	0	0	1	45	8.9%
McBain, Jason	16	1	6	7	5	23	0	0	0	0	37	2.7%
Baseggio, Dave	15	0	7	7	7	6	0	0	0	0	15	0.0%
Van Drunen, Dave	36	0	6	6	6	76	0	0	0	0	37	0.0%
Pavlikovsky, Rastislav	15	0	5	5	-3	24	0	0	0	0	22	0.0%
Maurice, Mike	6	1	2	3	2	5	0	0	0	1	7	14.3%
Kenny, Shane	24	1	1	2	-4	38	0	0	0	0	25	4.0%
Goldmann, Erich	26	1	1	2	-1	15	0	0	0	0	20	5.0%
Kochan, Dieter	2	0	1	1	0	0	0	0	0	0	0	0.0%
Wallace, Buddy	4	0	1	1	3	4	0	0	0	0	4	0.0%
Sryubko, Andrei	28	0	1	1	-2	109	0	0	0	0	22	0.0%
Fountain, Mike	36	0	1	1	0	4	0	0	0	0	0	0.0%
Hurme, Jani	52	0	1	1	0	30	0	0	0	0	0	0.0%
Beaubien, Frederick	1	0	0	0	0	0	0	0	0	0	0	0.0%
Pinfold, Dennis	1	0	0	0	-1	7	0	0	0	0	0	0.0%
Cole, Danton	2	0	0	0	1	0	0	0	0	0	2	0.0%
Metcalfe, Jason	2	0	0	0	1	9	0	0	0	0	1	0.0%
Shevalier, Jeff	2	0	0	0	0	0	0	0	0	0	5	0.0%
Norris, Warren	3	0	0	0	-1	0	0	0	0	0	0	0.0%
Grimes, Kevin	4	0	0	0	-1	13	0	0	0	0	0	0.0%
Bench	82	10		10		22			10			
Griffins Totals	82	254	398	652		1625	52	11	51	43	2413	10.5%
Opponent Totals	82	200	336	536		1607	61	6	31	39	2256	8.9%

Goalie	GP	MIN	GAA	W	L	SOP	EN	SO	GA	SAVES	SPCT
Kochan, Dieter	2	93:27	0.64	1	0	1	0	0	1	32	0.970
Hurme, Jani	52	2948:21	2.18	29	15	4	2	4	107	1240	0.921
Fountain, Mike	36	1850:43	2.50	21	7	4	3	3	77	780	0.910
Beaubien, Frederick	1	14:45	4.07	0	0	0	0	0	1	4	0.800
Griffins Totals	82	4920:00	2.44	51	22	9	5	7	200	2056	0.911
Opponent Totals	82	4920:00	3.10	31	41	10	11	3	254	2169	0.899

1999-00 Season

				//	V O		11					
REGULAR SEASON	l			Cearin	a hu Da	امما						
1st PER	2nd PE	R	3	rd PER	g by Pe		SHOOT	OUT			TOTAL	.S
GF GA	GF	GA	G	F GA			GF (GA		(3F	GA
74 72	77	70	9	3 49)		10	9		25	54	200
			_		by Per			_				
1st PER	2nd PE			rd PER	_		TOTALS	5				
SF SA	SF	SA	S				SF	SA				
842 776		776	74			2	413 22	247				
Power Play:	52-363 (14			13 in IH								
Penalty Kill:	314-375 (8	3./%)	11th c	of 13 in I	HL							
PLAYOFFS												
Player	GP	G	Α	PTS	+/-	PIM	PP	SH	GW	FG	SHT	PCT
Miller, Kevin	17	11	7	18	1	30	5	0	1	1	46	23.9%
Picard, Michel	17	8	10	18	-4	4	2	0	2	0	60	13.3%
Butsayev, Viache	slav 17	4	12	16	4	24	2	0	0	1	44	9.1%
Schastlivy, Petr	17	8	7	15	9	6	1	0	2	3	58	13.8%
King, Derek	17	7	8	15	-4	8	4	0	0	0	75	9.3%
Sarault, Yves	17	7	4	11	8	32	0	1	2	1	54	13.0%
Richards, Travis	17 15	1	7	8 7	2	18 12	1 0	0	0	0	29 30	3.4% 6.7%
McBain, Jason Ciernik, Ivan	6	0	5 6	6	2 8	2	0	0	0	0	11	0.0%
Baseggio, Dave	15	0	6	6	1	6	0	0	0	0	28	0.0%
Szysky, Chris	15	2	3	5	3	45	ő	ő	ĭ	ŏ	17	11.8%
Gruden, John	12	ī	4	5	Ő	8	Ŏ	Ŏ	Ó	ŏ	14	7.1%
Emmons, John	16	1	4	5	1	28	0	0	1	0	18	5.6%
Rachunek, Karel	9 5	0	5	5	5	6	0	0	0	0	13	0.0%
Patterson, Ed	5	4	0	4	2	2	2	0	1	0	12	33.3%
Plante, Philippe	14	2	0	2	9	4	0	0	0	0	15	13.3%
Maurice, Mike	3	0	2	2	1	0	0	0	0	0	2	0.0%
Neil, Chris	8 17	0	2	2	-1 0	24 4	0	0	0	0	8	0.0%
Hurme, Jani Nelson, Todd	17	0	2	2	7	10	0	0	0	0	13	0.0% 0.0%
Gorovikov, Konst		1	ő	1	3	4	0	0	0	Ö	11	9.1%
Miller, Kelly	7	Ó	1	i	-1	2	0	Ö	0	0	10	0.0%
Fountain, Mike	i	ŏ	ò	ò	ò	ō	ŏ	Ŏ	ŏ	ŏ	0	0.0%
Van Drunen, Dav		Ŏ	Ŏ	Ŏ	-1	ž	Ŏ	Ŏ	Ŏ	Ŏ	1	0.0%
Sryubko, Andrei	2	0	0	0	1	9	0	0	0	0	2	0.0%
Bench	17					8						
Griffins Totals	17	59	97	156		298	17	1	10	.7	571	10.3%
Opponent Totals	17	41	69	110		300	11	4	7	10	498	8.2%
PLAYOFFS												
Goalie	GP	I	ΛIN	GAA	W	L	EN	SO	G/	A SA	AVES	SPCT
Hurme, Jani	17	1028		2.16	10	7	0	1	37		447	0.924
Fountain, Mike	1		00:0	12.00	0	0	0	0			10	0.714
Griffins Totals	17	1052		2.34	10	7	0	1	4		457	0.918
Opponent Totals	17	1052	::3/	3.36	7	10	1	2	59	9	512	0.897
PLAYOFFS				Scoring	g by Pe	riod						
1st PER	2nd PE	R	3	rd PER			OVERTI				TOTAL	.S
GF GA	GF	GA	G				GF (GA			3F	GA
16 15	19	15	2				1	2		į	59	41
4-4 DED	2		-		by Per		O) (EDT)				TOT * :	_
1st PER	2nd PE	:K		rd PER			OVERTI	IVIE			TOTAL	.5

		ШСЦТ	LINEUP
OPEN	IIVG I	чист	LINEUP

SF

204 175 17-96 (17.7%) 79-90 (87.8%)

SA

SF SA 200 177 Power Play: Penalty Kill:

4	Rumble	D	19	Schastlivy	F
5	Kenny	D	20	Wallace	F
6	Grimes	D	23	Patterson	F
7	Picard	F	24	Richards	D
9	Goldmann	D	25	Shafranov	F
14	Kev. Miller	F	26	Pavlikovsky	F
15	Sarault	F	29	Rachunek	D
16	Cole	F	30	Fountain	G
17	Emmons	F	35	Beaubien	G

SEASON FINALE LINEUP

SA

19

SF 571

SA

498

SEASON	HIN	IALE	: LINEC	אנ
Plante	D	19	Schastlivy	F
McBain	D	22	Gruden	D
Picard	F	24	Richards	D
Neil	F	25	Maurice	F
Szysky	F	28	Butsayev	F
King	F	29	Rachunek	D
Kev. Miller	F	30	Fountain	G
Sarault	F	35	Hurme	G
Emmons	F	44	T. Nelson	D
	Plante McBain Picard Neil Szysky King Kev. Miller Sarault	Plante D McBain D Picard F Neil F Szysky F King F Kev. Miller F Sarault F	Plante D 19 McBain D 22 Picard F 24 Neil F 25 Szysky F 28 King F 29 Kev. Miller F 30 Sarault F 35	McBain D 22 Gruden Picard F 24 Richards Neil F 25 Maurice Szysky F 28 Butsayev King F 29 Rachunek Kev. Miller F 30 Fountain Sarault F 35 Hurme

SF SA 159 127 3rd of 10 in IHL 4th of 10 in IHL

1999-00 Results

GAME	DATE	OPP/HOME ATT.	SCORE	RECORD	GAME	DATE	OPP/HOME ATT.	SCORE	RECORD
1	10/1	@ Det	4-1 W	1-0-0	42	1/21	ORL (10,834)	3-6 L	27-12-3
2	10/2	@ Cle	1-6 L	1-1-0	43	1/22	CLE (10,834)	5-4 W	28-12-3
3	10/8	MIL (10,834)	2-1 SOW	2-1-0	44	1/28	@ Kc	1-4 L	28-13-3
4	10/9	@ Mil	1-2 SOP	2-1-1	45	1/29	@ Kc	2-3 SOP	28-13-4
5	10/13	CLE (6,782)	2-6 L	2-2-1	46	2/1	@ Cin	1-0 W	29-13-4
6	10/15	@ Lb	4-5 L	2-3-1	47	2/4	@ Uta	3-4 L	29-14-4
7	10/16	@ Lb	5-3 W	3-3-1	48	2/5	@ Hou	1-2 SOP	29-14-5
8	10/22	DET (8,011)	1-4 L	3-4-1	49	2/6	@ Hou	1-3 L	29-15-5
9	10/23	CIN (7,826)	2-1 W	4-4-1	50	2/9	ORL (7,358)	2-3 L	29-16-5
10	10/28	MTB (6,885)	4-1 W	5-4-1	51	2/11	HOU (9,280)	6-3 W	30-16-5
11	10/29	MTB (7,548)	2-1 W	6-4-1	52	2/12	HOU (10,595)	2-3 SOP	30-16-6
12	10/30	@ Cin	4-3 W	7-4-1	53	2/15	@ Mil	4-3 W	31-16-6
13	11/5	LB (10,015)	1-2 L	7-5-1	54	2/16	UTA (7,534)	3-1 W	32-16-6
14	11/6	KC (9,193)	4-5 L	7-6-1	55	2/18	@ Mic	0-1 L	32-17-6
15	11/11	KC (7,051)	4-1 W	8-6-1	56	2/20	DET (8,734)	2-1 SOW	33-17-6
16	11/12	MIL (8,422)	5-0 W	9-6-1	57	2/25	MIC (10,834)	0-2 L	33-18-6
17	11/13	@ Mil	6-3 W	10-6-1	58	2/26	@ Mic	5-2 W	34-18-6
18	11/18	MIC (7,315)	7-4 W	11-6-1	59	2/27	CIN (8,010)	6-1 W	35-18-6
19	11/19	@ Mic	2-1 W	12-6-1	60	3/2	KC (7,682)	4-5 L	35-19-6
20	11/20	ORL (10,834)	6-2 W	13-6-1	61	3/3	@ Cle	3-0 W	36-19-6
21	11/23	ORL (7,322)	2-5 L	13-7-1	62	3/4	@ Cle	3-4 SOP	36-19-7
22	11/24	@ Det	3-2 W	14-7-1	63	3/9	CHI (7,596)	1-2 SOP	36-19-8
23	11/27	@ Orl	5-3 W	15-7-1	64	3/10	@ Mic	4-3 SOW	37-19-8
24	11/28	@ Orl	2-3 SOP	15-7-2	65	3/11	CIN (10,834)	5-4 SOW	38-19-8
25	12/3	CLE (8,565)	1-2 L	15-8-2	66	3/16	MIC (7,675)	6-1 W	39-19-8
26	12/4	MIL (10,220)	1-5 L	15-9-2	67	3/17	@ Cin	0-2 L	39-20-8
27	12/8	CLE (7,522)	1-0 W	16-9-2	68	3/18	DET (10,834)	3-4 SOP	39-20-9
28	12/10	@ Mil	1-4 L	16-10-2	69	3/23	DET (7,847)	3-2 SOW	40-20-9
29	12/11	@ Mtb	4-1 W	17-10-2	70	3/24	MIL (9,894)	5-3 W	41-20-9
30	12/12	@ Mtb	2-1 W	18-10-2	71	3/25	@ Mic	3-2 SOW	42-20-9
31	12/18	MIL (10,178)	2-1 W	19-10-2	72	3/29	@ Orl	4-1 W	43-20-9
32	12/22	@ Chi	5-3 W	20-10-2	73	3/30	@ Orl	2-4 L	43-21-9
33	12/23	@ Det	4-1 W	21-10-2	74	3/31	@ Hou	1-0 W	44-21-9
34	12/26	@ Orl	3-5 L	21-11-2	75	4/2	@ Hou	4-3 SOW	45-21-9
35	12/28	@ Orl	3-4 SOP	21-11-3	76	4/5	@ Mic	3-2 SOW	46-21-9
36	12/29	MIC (10,025)	2-1 W	22-11-3	77	4/7	@ Cin	5-2 W	47-21-9
37	1/2	@ Mtb	4-3 SOW	23-11-3	78	4/8	CIN (10,114)	4-3 SOW	48-21-9
38	1/7	@ Chi	3-1 W	24-11-3	79	4/12	MIC (7,427)	5-2 W	49-21-9
39	1/13	CIN (7,506)	4-0 W	25-11-3	80	4/14	CIN (8,710)	2-3 L	49-22-9
40	1/15	ORL (10,834)	4-1 W	26-11-3	81	4/15	@ Cin	5-2 W	50-22-9
41	1/20	MIC (7,725)	5-0 W	27-11-3	82	4/16	DET (8,323)	4-2 W	51-22-9
Factor	n Samif	inals - #1 Grand	Panide de	ofested #/	l Clavala	nd /1-2			
P1	4/2		CLE (7,1		Cieveia	iu, 4-2	1-2 OTL		0-1
P2	4/2		CLE (7,1				2-0 W		1-1
P3	4/3		@ Cle	02)			4-3 OTW		2-1
P4	5/2		@ Cle				4-1 W		3-1
P5	5/4	_	CLE (6,0	16)			0-2 L		3-1
P6	5/	•	@ Cle	10)			5-2 W		4-2
		- #1 Grand Rapi		od #2 Cin	cinnati 1	1	3 Z VV		7 2
P7	5/		CIN (5,7		umau, 4	-1	1-2 L		0-1
P8	5/		CIN (5,7				4-3 W		1-1
P9	5/		@ Cin	43)			10-1 W		2-1
P10	5/2		@ Cin				4-1 W		3-1
				3E)			6-1 W		4-1
P11	5/2		CIN (5,8		icana 2	4	O-1 VV		4-1
P12		<u>nals - #1 Grand I</u>		it to #1 Ch	iicago, 2-	4	3-4 OTL		0-1
P12	5/2		@ Chi				0-4 L		
P13 P14	5/2		@ Chi	10)			–		0-2
P14 P15	5/3 6/		CHI (7,0 CHI (10,				5-3 W 3-5 L		1-2 1-3
P15	6/3		@ Chi	12/)			3-5 L 6-4 W		2-3
P16				156)					2-3
P1/	6/!	J	CHI (10,	130)			1-3 L		2-4

1998-99 Season

Regular Season - 4th of 4 in Northeast Division, 7th of 8 in Eastern Conference, 15th of 16 in IHL

Overall: 34-40-8, 76 points Home: 19-18-4, 42 points Road: 15-22-4, 34 points

Playoffs - Did Not Qualify

General Manager – Bob McNamara **Assistant Coach** – Curtis Hunt Head Coach - Guy Charron Medical Therapist - Rob Snitzer Equipment Manager - Tim Paris

1.1.												
REGULAR SEASON		_	_									
Player	GP	G	Α	PTS	+/-	PIM	PP	SH	GW	FG	SHT	PCT
Metropolit, Glen	77	28	53	81	12	92	12	1	6	5	250	11.2%
Petrovicky, Robert	49	26	32	58	15	87	4	2	4	4	166	15.7%
Hlushko, Todd	82	24	26	50	-4	78	7	2	1	2	221	10.9%
Vasilyev, Andrei	59	21	27	48	-16	24	2	2	3	3	128	16.4%
Fredérick, Joe	45	23	18	41	-1	98	7	0	2	3	117	19.7%
Brimanis, Aris	66	16	21	37	1	70	6	2	3	1	210	7.6%
Richards, Travis	82	9	23	32	-3	84	4	0	0	2	134	6.7%
Spiridonov, Maxim	41	11	17	28	0	12	3	0	0	1	74	14.9%
Karlander, Kory	44	9	19	28	-3	58	0	4	1	1	72	12.5%
Rumble, Darren	53	6	22	28	3	44	2	2	0	0	115	5.2%
Cole, Danton	72	14	11	25	-3	50	3	2	0	2	130	10.8%
Bicanek, Radim	46	8	17	25	-4	48	4	0	0	0	98	8.2%
Bednar, Jared	74	3	18	21	-11	220	1	0	0	1	94	3.2%
MacLean, Donald	28	6	13	19	-3	8	2	0	0	1	58	10.3%
Royer, Gaetan	52	12	6	18	-12	177	1	2	1	1	86	14.0%
Bjórk, Anders	35	8	6	14	-5	17	2	2	1	4	44	18.2%
Peterson, Brent	17	7	5	12	3	14	2	0	1	1	41	17.1%
Elick, Mickey	17	3	6	9	-2	8	0	0	1	0	48	6.3%
Coles, Bruce	15	1	7	8	-1	10	0	0	0	0	22	4.5%
Ashe, Tom	76	1	7	8	9	84	0	0	0	0	62	1.6%
Nedomansky, Vashi	12	3	4	7	-3	6	1	0	0	0	33	9.1%
Shannon, Darrin	10	1	5	6	3	12	0	0	0	0	16	6.3%
Hussey, Marc	13	0	6	6	3	14	0	0	0	0	15	0.0%
Kruppke, Gord	42	0	5	5	-11	93	0	0	0	0	41	0.0%
Picard, Michel	6	2	2	4	1	2	0	0	0	1	26	7.7%
Ramsay, Bruce	47	1	3	4	-3	165	0	0	0	0	18	5.6%
Lojkin, Alexei	10	1	2	3	-6	4	0	0	0	0	26	3.8%
Buckberger, Ashley	11	1	2	3	-1	0	0	0	1	0	8	12.5%
Szysky, Chris	6	1	1	2	-5	10	0	0	1	0	18	5.6%
Leroux, Francois	13	1	1	2	-5	22	1	0	0	0	9	11.1%
Fiebelkorn, Jed	5	0	2	2	-1	5	0	0	0	0	.3	0.0%
Kaminsky, Yan	.7	0	2	2	-1	0	0	0	0	0	17	0.0%
Kuparinen, Mikko	19	0	2	2	-2	35	0	0	0	0	11	0.0%
Little, Neil	50	0	2	2	0	_6	0	0	0	0	0	0.0%
Ruchty, Matt	13	1	0	1	-5	59	0	0	0	0	11	9.1%
Huffman, Kerry	4	0	1	1	2	6	0	0	0	0	10	0.0%
Nolan, Tom	6	0	1	1	-3	2	0	0	0	0	4	0.0%
Weaver, Jason	10	0	1	1	2	28	0	0	0	0	14	0.0%
Gordon, lan	41	0	1	1	0	0	0	0	0	0	0	0.0%
Kordic, Dan	3	0	0	0	1	0	0	0	0	0	5	0.0%
Sasseville, Francois	3	0	0	0	0	2	0	0	0	0	4	0.0%
Curtin, Luke	4	0	0	0	-2	2	0	0	0	0	6	0.0%
LaFleur, Brian	4	0	0	0	-1	2	0	0	0	0	3	0.0%
Norris, Warren	4	0	0	0	-1	0	0	0	0	0	3	0.0%
Tallaire, Sean	4	0	0	0	-2	0	0	0	0	0	3	0.0%
Smith, Adam	5	0	0	0	-8	12	0	0	0	0	3	0.0%
DeSantis, Mark	7	0	0	0	1	9	0	0	0	0	3	0.0%
Tucker, Travis	10	0	0	0	-4	31	0	0	0	0	4	0.0%
Bench	82	8	200	8		32		24	8		2406	40.30/
Griffins Totals	82	256	396	652		1842	64	21	34	33	2484	10.3%
Opponent Totals	82	281	471	752		1740	79	13	48	48	2402	11.7%

REGULAR SEASON Goalie GP MIN GAA W L SOL ΕN SO GΑ **SAVES SPCT** 3 Little, Neil 50 2739:56 3.15 18 21 5 3 144 1218 0.894 3.43 903 Gordon, Ian 41 2149:17 16 19 3 3 2 123 0.880 34 48 **Griffins Totals** 82 4920:00 3.43 40 8 6 5 281 2121 0.883 82 3.12 26 8 9 2 256 0.900 4920:00 2236 Opponent Totals

1998-99 Season

REGULAR SEASON

1st	PER	2nd	PER	S 3rd	coring by PER	/ Period	SHO	отоит	тот	ALS
GF	GA	GF	GA	GF	GA		GF	GA	GF	GA
80	93	81	86	87	94		8	8	256	281
					Shots by	Period				
1st	PER	2nd	PER		PER		TOTA	ALS		
SF	SA	SF	SA	SF	SA		SF	SA		
SF 839	SA 810	SF 857	SA 809	SF 788	SA 775	2		SA 2394		
839 Pow e			809 14.6%)		6 in IHL	2				

1998-99 Results

1776-77 Jesuas									
GAME	DATE	OPP/HOME ATT.	SCORE	RECORD	GAME	DATE	OPP/HOME ATT.	SCORE	RECORD
1	10/9	KC (10,834)	2-0 W	1-0-0	42	1/24	@ Mic	6-4 W	16-19-7
2	10/10	@ Chi	2-3 L	1-1-0	43	1/27	@ Cle	1-5 L	16-20-7
3	10/16	IND (9,052)	5-6 SOL	1-1-1	44	1/29	DET (10,834)	1-3 L	16-21-7
4	10/17	@ Mic	5-2 W	2-1-1	45	1/30	@ Det	1-7 L	16-22-7
5	10/23	LB (9,112)	4-5 L	2-2-1	46	2/4	@ Orl	1-3 L	16-23-7
6	10/24	HOÙ (9,515)	2-5 L	2-3-1	47	2/6	@ Orl	3-5 L	16-24-7
7	10/27	UTA (8,794)	4-0 W	3-3-1	48	2/10	KC (9,685)	3-5 L	16-25-7
8	10/29	@ Orl	0-4 L	3-4-1	49	2/12	MIL (10,834)	5-3 W	17-25-7
9	10/30	@ Hou	3-4 SOL	3-4-2	50	2/13	@ Mil	3-5 L	17-26-7
10	11/7	MIL (10,604)	5-0 W	4-4-2	51	2/14	IND (8,869)	5-2 W	18-26-7
11	11/10	IND (9,034)	5-3 W	5-4-2	52	2/17	@ Ftw	4-6 L	18-27-7
12	11/12	ORL (8,812)	2-3 L	5-5-2	53	2/18	ORL (9,545)	3-2 W	19-27-7
13	11/13	@ Mil	2-4 L	5-6-2	54	2/20	FTW (10,834)	3-1 W	20-27-7
14	11/14	MIC (10,614)	2-4 L	5-7-2	55	2/21	MIC (9,512)	4-2 W	21-27-7
15	11/17	@ Ind	1-4 L	5-8-2	56	2/23	ORL (9,498)	6-2 W	22-27-7
16	11/20	DET (10,834)	3-5 L	5-9-2	57	2/24	MTB (9,004)	2-3 SOL	22-27-8
17	11/21	ORL (10,619)	1-3 L	5-10-2	58	2/27	CHI (10,834)	3-2 SOW	23-27-8
18	11/24	@ Lb	3-5 L	5-11-2	59	2/28	MIC (9,703)	2-3 L	23-28-8
19	11/25	@ Lvg	5-4 W	6-11-2	60	3/3	@ Ftw	4-2 W 1-3 L	24-28-8
20 21	11/27 11/28	@ Lvg	5-4 W 4-3 SOW	7-11-2 8-11-2	61 62	3/4 3/6	CLE (9,457)	3-5 L	24-29-8 24-30-8
22	12/4	@ Ftw FTW (10,336)	4-3 SOW	9-11-2	63	3/10	LB (10,834) ORL (9,762)	3-5 L 3-2 W	25-30-8
23	12/4	DET (10,834)	2-3 L	9-11-2	64	3/10	@ Mic	3-2 W	26-30-8
24	12/5	@ Mil	1-4 L	9-13-2	65	3/12	@ Ind	2-1 SOW	27-30-8
25	12/10	LVG (9,310)	3-6 L	9-14-2	66	3/19	DET (10,418)	1-3 L	27-31-8
26	12/11	@ Kc	4-5 SOL	9-14-3	67	3/20	@ Mic	3-6 L	27-32-8
27	12/12	@ Kc	4-2 W	10-14-3	68	3/23	@ Mtb	2-5 L	27-33-8
28	12/18	CLE (10,644)	1-2 SOL	10-14-4	69	3/25	ORL (10,021)	0-5 L	27-34-8
29	12/19	@ Cin	3-4 SOL	10-14-5	70	3/26	FTW (10,214)	4-2 W	28-34-8
30	12/22	CIN (9,017)	3-4 SOL	10-14-6	71	3/28	@ Mil	4-2 W	29-34-8
31	12/23	@ Det	2-3 SOL	10-14-7	72	3/30	@ Ind	5-4 W	30-34-8
32	12/26	@ Mic	4-0 W	11-14-7	73	3/31	@ Kc	2-4 L	30-35-8
33	12/29	MTB (10,113)	3-4 L	11-15-7	74	4/2	CHI (9,681)	7-6 SOW	31-35-8
34	12/31	MIL (10,834)	3-5 L	11-16-7	75	4/3	DET (10,210)	5-1 W	32-35-8
35	1/5	@ Kc	3-4 L	11-17-7	76	4/7	@ Chi	2-4 L	32-36-8
36	1/8	@ Ftw	3-5 L	11-18-7	77	4/8	@ Orl	5-7 L	32-37-8
37	1/9	MIC (10,834)	3-2 SOW	12-18-7	78	4/10	@ Orl	1-5 L	32-38-8
38	1/15	@ Det	5-4 SOW	13-18-7	79	4/14	@ Chi	4-7 L	32-39-8
39	1/16	@ Ind	4-2 W	14-18-7	80	4/16	CIN (10,127)	2-3 L	32-40-8
40	1/22	IND (10,834)	6-1 W	15-18-7	81	4/17	CLE (10,042)	7-2 W	33-40-8
41	1/23	@ Mil	3-4 L	15-19-7	82	4/18	@ Det	1-0 SOW	34-40-8

OPENING NIGHT LINEUP

2	Rumble	D	19	Metropolit	F
	Tucker	D		Petrovicky	F
		_			
7	Hlushko	F	21	Bednar	D
8	Spiridonov	F	24	Richards	D
10	Royer	F	27	Ashe	D
11	Ruchty	F	28	Huffman	D
15	Coles	F	29	Ramsay	F
16	Cole	F	31	Little	G
18	Biork	F	35	Gordon	G

5	Kuparinen	D	23	Vasilyev	F
7	Hlushko	F	24	Richards	D
9	MacLean	F	25	Elick	D
10	Norris	F	27	Ashe	D
11	Brent Peterson	F	29	Ramsay	F
17	Szysky	F	31	Little	G
18	Karlander	F	33	Frederick	F
19	Metropolit	F	35	Gordon	G
21	Bednar	D	44	Marc Hussey	D

1997-98 Season

Regular Season – 3rd of 4 in Northeast Division, 5th of 9 in Eastern Conference, 11th of 18 in IHL

Overall: 38-31-13, 89 points Home: 19-17-5, 43 points Road: 19-14-8, 46 points

Playoffs - Lost in Eastern Quarterfinals

Eastern Quarterfinals - Lost to #4 Cincinnati, 0-3

General Manager - Bob McNamara

Head Coaches - Dave Allison, Bob McNamara (assumed duties 3/3/98)

Assistant Coach – Curtis Hunt Medical Therapist – Rob Snitzer Equipment Manager – Tim Paris

REGULAR SEASON

Player	GP	G	Α	PTS	+/-	PIM	PP	SH	GW	FG	SHT	PCT
Picard, Michel	58	28	41	69	5	42	6	1	3	9	206	13.6%
Greig, Mark	69	26	36	62	9	103	9	2	0	5	244	10.7%
Metropolit, Glen	79	20	35	55	19	90	5	1	2	4	186	10.8%
Patterson, Ed	81	12	31	43	-3	226	5	2	4	1	148	8.1%
Richards, Travis	81	12	20	32	10	70	6	0	2	3	155	7.7%
Tallaire, Sean	73	13	17	30	-7	65	3	0	5	1	147	8.8%
Bullock, Greg	35	9	19	28	5	58	5	1	1	3	62	14.5%
Nelson, Todd	75	6	21	27	15	36	5	0	2	0	99	6.1%
Huffman, Kerry	73	4	23	27	4	60	2	0	0	0	150	2.7%
Cole, Danton	81	13	13	26	-5	36	4	0	2	3	145	9.0%
Lindberg, Chris	18	8	14	22	7	25	1	0	0	1	47	17.0%
Ruchty, Matt	64	8	14	22	14	259	2	0	4	0	72	11.1%
Sullivan, Brian	54	12	7	19	0	49	3	0	2	1	79	15.2%
Hnidy, Shane	77	6	12	18	2	210	0	0	1	2	93	6.5%
Boivin, Claude	31	12	5	17	10	69	4	0	0	2	68	17.6%
Ashe, Tom	53	5	8	13	6	38	3	0	1	1	63	7.9%
Clancy, Greg	49	9	3	12	-6	26	0	0	1	1	60	15.0%
Ramsay, Bruce	62	5	6	11	6	310	1	0	1	0	33	15.2%
Weaver, Jason	44	4	5	9	-2	56	1	0	0	0	53	7.5%
Trboyevich, Dean	66	2	5	7	0	94	0	0	0	2	44	4.5%
Simon, Darcy	13	1	3	4	7	56	0	0	0	0	17	5.9%
Nedomansky, Vashi	7	3	0	3	-2	4	1	0	1	0	25	12.0%
Cornforth, Mark	8	1	2	3	0	20	0	0	0	0	9	11.1%
Reddick, Pokey	10	0	2	2	0	0	0	0	0	0	0	0.0%
Batyrshin, Ruslan	22	0	2	2	-6	54	0	0	0	0	9	0.0%
Linden, Jamie	2	0	1	1	0	5	0	0	0	0	1	0.0%
Feasby, Scott	4	0	1	1	1	0	0	0	0	0	0	0.0%
Lavigne, Eric	4	0	1	1	0	13	0	0	0	0	6	0.0%
Gordon, Ian	49	0	1	1	0	4	0	0	0	0	0	0.0%
Manning, Blair	2	0	0	0	0	0	0	0	0	0	0	0.0%
McSween, Don	2	0	0	0	-1	4	0	0	0	0	1	0.0%
Reid, Shawn	2	0	0	0	-1	2	0	0	0	0	1	0.0%
Tucker, Travis	2	0	0	0	-2	7	0	0	0	0	4	0.0%
Drevitch, Scott	3	0	0	0	-4	0	0	0	0	0	9	0.0%
Vilneff, Mark	5	0	0	0	1	0	0	0	0	0	0	0.0%
Johnson, Cory	8	0	0	0	-4	4	0	0	0	0	7	0.0%
Lalime, Patrick	31	0	0	0	0	2	0	0	0	0	1	0.0%
Bench	82	6		6		36			6			
Griffins Totals	82	225	348	573		2133	66	7	38	39	2244	10.0%
Opponent Totals	82	242	390	632		2044	96	5	44	42	2498	9.7%

1997-98 Season

REGULAR SEASON

Goalie	GP	MIN	GAA	W	L	SOL	EN	SO	GA	SAVES	SPCT
Lalime, Patrick	31	1749:17	2.61	10	10	9	4	2	76	853	0.918
Gordon, Ian	49	2573:21	2.68	23	16	4	1	1	115	1127	0.907
Reddick, Pokey	10	575:14	3.44	5	5	0	0	0	33	276	0.893
Griffins Totals	82	4920:00	2.95	38	31	13	5	2	242	2256	0.903
Opponent Totals	82	4920:00	2.74	44	32	6	5	7	225	2025	0.902

REGULAR SEASON

KEGU	LAK SEASON			S	corina b	y Period			
1st	PER	2nd	PER		PER		TUOTO	TOT	ALS
GF	GA	GF	GA	GF	GA	GF	GA	GF	GA
68	77	79	78	72	74	6	13	225	242
					Shots by	Period			
1st	PER	2nd	PER	3rd	PER ´	TOT	ALS		
SF	SA	SF	SA	SF	SA	SF	SA		
736	824	779	856	729	805	2244	2485		
Powe	er Play:	66-403	(16.7%)	12th of 1	8 in IHL				
	lty Kill:	389-485	(80.2%)	16th of 1					

PLAYOFFS

Player	GP	G	Α	PTS	+/-	PIM	PP	SH	GW	FG	SHT	PCT
Greig, Mark	3	0	4	4	0	4	0	0	0	0	11	0.0%
Patterson, Ed	3	2	1	3	-2	8	2	0	0	1	6	33.3%
Ruchty, Matt	3	1	2	3	0	20	1	0	0	0	7	14.3%
Cole, Danton	3	1	1	2	-2	0	0	0	0	0	12	8.3%
Metropolit, Glen	3	1	1	2	-1	0	1	0	0	0	12	8.3%
Richards, Travis	3	1	1	2	-2	4	0	0	0	0	4	25.0%
Hnidy, Shane	3	0	2	2	2	23	0	0	0	0	9	0.0%
Ashe, Tom	3	1	0	1	-2	6	0	0	0	0	5	20.0%
Weaver, Jason	2	0	1	1	0	0	0	0	0	0	2	0.0%
Bullock, Greg	3	0	1	1	0	4	0	0	0	0	5	0.0%
Lalime, Patrick	1	0	0	0	0	0	0	0	0	0	0	0.0%
Linden, Jamie	1	0	0	0	0	0	0	0	0	0	0	0.0%
Gordon, lan	2	0	0	0	0	0	0	0	0	0	0	0.0%
Boivin, Claude	3	0	0	0	-2	8	0	0	0	0	2	0.0%
Cornforth, Mark	3	0	0	0	-1	17	0	0	0	0	2	0.0%
Huffman, Kerry	3	0	0	0	-1	2	0	0	0	0	9	0.0%
Nedomansky, Vashi	3	0	0	0	-1	0	0	0	0	0	8	0.0%
Nelson, Todd	3	0	0	0	0	2	0	0	0	0	7	0.0%
Spiridonov, Maxim	3	0	0	0	0	0	0	0	0	0	2	0.0%
Bench	3					0						
Griffins Totals	3	7	14	21		98	4	0	0	1	103	6.8%
Opponent Totals	3	13	24	37		93	8	1	3	2	99	13.1%

PLAYOFFS

Goalie	GP	MIN	GAA	W	L	EN	SO	GA	SAVES	SPCT
Lalime, Patrick	1	77:15	3.11	0	1	0	0	4	33	0.892
Gordon, Ian	2	118:48	3.54	0	2	2	0	7	53	0.883
Griffins Totals	3	197:15	3.95	0	3	2	0	13	86	0.869
Opponent Totals	3	197:15	2.13	3	0	0	0	7	96	0.932

PLAYOFFS

ILAI	0113			S	coring by	Period			
1st	PER	2nd	PER	3rd	PER	OV	ERTIME	TO	ΓALS
GF	GA	GF	GA	GF	GA	GF	GA	GF	GA
2	3	3	4	2	5	0	1	7	13
				9	Shots by	Period			
1st	PER	2nd	PER	3rd	PER ´	OV	ERTIME	TO	ΓALS
SF	SA	SF	SA	SF	SA	SF	SA	SF	SA
38	32	35	32	25	26	5	9	103	99
Pow	er Play:	4-23 (17.	4%)	6th of 16	in IHL				
Pena	lty Kill:	16-24 (66	5.7%)	16th of 1	6 in IHL				

2012-13 Season ()

1997-98 Results

GAME	DATE	OPP/HOME ATT.	SCORE	RECORD	GAME	DATE	OPP/HOME ATT.	SCORE	RECORD
1	10/3	MICH (10,834)	5-3 W	1-0-0	42	1/14	@ Lvq	0-2 L	22-17-3
2	10/4	@ Mich	4-5 L	1-1-0	43	1/16	@ Utah	0-3 L	22-18-3
3	10/10	CLE (10,834)	2-3 L	1-2-0	44	1/17	@ Lb	1-6 L	22-19-3
4	10/11	@ Kc	2-1 W	2-2-0	45	1/20	QUE (10,451)	4-2 W	23-19-3
5	10/17	@ Que	1-5 L	2-3-0	46	1/23	IND (10,834)	2-3 L	23-20-3
6	10/18	@ Que	5-2 W	3-3-0	47	1/24	FTW (10,834)	3-2 W	24-20-3
7	10/24	CHI (10,834)	1-2 L	3-4-0	48	1/27	MICH (10,655)	5-3 W	25-20-3
8	10/25	@ Mich	3-2 SOW	4-4-0	49	1/30	CHI (10,834)	7-1 W	26-20-3
9	10/29	@ Chi	4-2 W	5-4-0	50	1/31	@ Mich	1-2 L	26-21-3
10	10/30	IND (10,657)	3-4 L	5-5-0	51	2/1	@ Mil	2-5 L	26-22-3
11	11/1	CIN (10,834)	3-2 SOW	6-5-0	52	2/6	@ Orl	3-7 L	26-23-3
12	11/7	SAN (10,834)	4-3 W	7-5-0	53	2/7	@ Orl	3-4 SOL	26-23-4
13	11/8	SAN (10,834)	4-1 W	8-5-0	54	2/13	@ Mich	7-5 W	27-23-4
14	11/11	@ Orl	4-3 W	9-5-0	55	2/14	FTW (10,834)	6-5 SOW	28-23-4
15	11/13	MIL (10,624)	4-2 W	10-5-0	56	2/15	@ Ftw	3-4 SOL	28-23-5
16	11/14	MTB (10,834)	3-2 W	11-5-0	57	2/17	ORL (10,561)	0-2 L	28-24-5
17	11/18	MTB (9,806)	6-2 W	12-5-0	58	2/20	ORL (10,834)	2-3 SOL	28-24-6
18	11/21	@ Mtb	4-5 L	12-6-0	59	2/24	MICH (10,834)	2-1 W	29-24-6
19	11/23	@ Mtb	4-2 W	13-6-0	60	2/26	IND (10,560)	3-2 W	30-24-6
20	11/25	HOU (10,388)	0-3 L	13-7-0	61	2/27	CIN (10,834)	3-5 L	30-25-6
21	11/27	@ Ftw	3-1 W	14-7-0	62	2/28	@ Ind	5-6 SOL	30-25-7
22	11/28	DET (10,834)	4-2 W	15-7-0	63	3/3	MTB (10,129)	3-4 SOL	30-25-8
23	11/29	@ Det	4-1 W	16-7-0	64	3/6	@ Hou	3-4 SOL	30-25-9
24	12/4	@ Det	1-4 L	16-8-0	65	3/7	@ San	5-4 SOW	31-25-9
25	12/5	ORL (10,834)	3-5 L	16-9-0	66	3/10	IND (10,565)	2-3 L	31-26-9
26	12/6	ORL (10,834)	4-1 W	17-9-0	67	3/12	MICH (10,644)	1-2 SOL	31-26-10
27	12/12	@ Cle	5-2 W	18-9-0	68	3/13	@ Cin	4-3 W	32-26-10
28	12/14	@ Que	0-1 SOL	18-9-1	69	3/14	FTW (10,834)	1-2 L	32-27-10
29	12/16	@ Que	3-2 SOW	19-9-1	70	3/17	CLE (10,206)	2-1 W	33-27-10
30	12/18	@ Cle	2-5 L	19-10-1	71	3/20	CLE (10,834)	2-1 W	34-27-10
31	12/20	LVG (10,834)	2-4 L	19-11-1	72	3/21	CHI (10,834)	2-3 SOL	34-27-11
32	12/22	FTW (10,834)	2-3 SOL	19-11-2	73	3/22	@ Cin	1-8 L	34-28-11
33	12/26	@ Mich	4-3 W	20-11-2	74	3/25	@ Mil	2-3 SOL	34-28-12
34	12/29	FTW (10,834)	0-1 L	20-12-2	75	3/27	KC (10,834)	1-6 L	34-29-12
35	12/31	DET (10,834)	2-3 L	20-13-2	76	3/28	CIN (10,834)	5-3 W	35-29-12
36	1/2	@ Cle	3-2 W	21-13-2	77	4/1	@ Ind	3-2 SOW	36-29-12
37	1/3	@ Cin	2-0 W	22-13-2	78	4/3	@ Kc	2-4 L	36-30-12
38	1/5	@ Det	0-2 L	22-14-2	79	4/4	@ Kc	2-1 W	37-30-12
39	1/6	QUE (10,316)	1-4 L	22-15-2	80	4/8	@ Cle	3-0 W	38-30-12
40	1/9	DET (10,834)	2-4 L	22-16-2	81	4/10	@ Ind	2-3 SOL	38-30-13
41	1/10	@ Mich	3-4 SOL	22-16-3	82	4/11	QUE (10,834)	1-4 L	38-31-13

Eastern Quarterfinals - #5 Grand Rapids lost to #4 Cincinnati, 0-3

P1	4/17	@ Cin	2-4 L	0-1
P2	4/18	@ Cin	2-5 L	0-2
P3	4/22	CIN (8,751)	3-4 OTL	0-3

OPENING NIGHT LINEUP

4	D. Simon	D	20	Reddick	G
5	McSween	D	21	Hnidy	D
7	Picard	F	23	Patterson	F
9	Tallaire	F	24	Richards	D
11	Ruchty	F	25	Weaver	F
12	Sullivan	F	32	Trboyevich	D
16	Cole	F	34	Clancy	F
17	Greig	F	35	Gordon	G
19	Metropolit	F	44	T. Nelson	D

SEASON FINALE LINEUP

	JEAJON	1 114/	ALL LINEO	
9	Spiridonov	F	23 Patterson	F
10	Nedomansky	F	24 Richards	D
11	Ruchty	F	26 Bullock	F
12	Cornforth	D	27 Ashe	D
16	Cole	F	28 Huffman	D
	Greig	F	32 Linden	F
19	Metropolit	F	35 Gordon	G
20	Boivin	F	40 Lalime	G
21	Hnidy	D	44 T. Nelson	D

1996-97 Season

Regular Season – 5th of 5 in Northeast Division, 6th of 9 in Eastern Conference, 10th of 19 in IHL

Overall: 40-30-12, 92 points Home: 21-13-7, 49 points Road: 19-17-5, 43 points

<u>Playoffs – Lost in Eastern Quarterfinals</u> Eastern Quarterfinals – Lost to #3 Orlando, 2-3

General Manager – Bob McNamara Assistant Coach – Curtis Hunt Equipment Manager – Tim Paris Head Coach – Dave Allison Medical Therapist – Rob Snitzer

REGULAR SEASON

Player	GP	G	Α	PTS	+/-	PIM	PP	SH	GW	FG	SHT	PCT
Picard, Michel	82	46	55	101	14	58	12	1	12	8	246	18.7%
Nelson, Jeff	82	34	55	89	8	85	13	0	3	9	208	16.3%
Demitra, Pavol	42	20	30	50	6	24	2	0	1	4	170	11.8%
Adams, Kevyn	82	22	25	47	2	47	4	3	3	4	207	10.6%
Ruchty, Matt	63	14	20	34	8	364	5	0	1	4	85	16.5%
McCann, Sean	76	8	26	34	-2	46	4	0	0	3	147	5.4%
Hankinson, Ben	68	16	13	29	-4	219	5	0	4	3	189	8.5%
Remackel, Chad	70	9	18	27	1	36	3	0	1	3	96	9.4%
McSween, Don	75	7	20	27	17	66	0	0	1	1	93	7.5%
Cole, Danton	35	8	18	26	8	24	1	0	2	2	79	10.1%
Richards, Travis	77	10	13	23	2	83	5	1	0	0	157	6.4%
Nelson, Todd	81	3	18	21	2	32	0	0	1	1	121	2.5%
Jasecko, Stanislav	62	3	15	18	13	48	0	0	0	1	103	2.9%
Linden, Jamie	48	8	8	16	1	138	0	1	0	1	55	14.5%
Simon, Darcy	71	4	12	16	6	327	0	0	0	1	67	6.0%
Dobbin, Brian	29	4	5	9	-5	39	0	0	1	1	34	11.8%
Armstrong, Bill	35	1	8	9	-15	39	0	0	0	0	47	2.1%
Ramsay, Bruce	66	3	5	8	-6	306	0	0	1	0	29	10.3%
Corpse, Keli	19	3	4	7	0	2	0	2	1	1	22	13.6%
Gervais, Victor	14	2	4	6	1	16	0	0	0	0	15	13.3%
Vasilevski, Alex	10	1	5	6	-1	43	0	0	1	0	12	8.3%
Hachborn, Len	19	2	2	4	-6	6	2	0	0	0	32	6.3%
Traverse, Patrick	10	2	1	3	-1	10	0	0	0	0	29	6.9%
Allison, Scott	12	2	1	3	3	41	0	0	0	0	19	10.5%
Smith, Darin	14	2	1	3	0	23	0	0	0	0	15	13.3%
Johnson, Cory	12	1	2	3	-1	4	0	1	0	0	15	6.7%
Manning, Blair	8	1	1	2	3	_4	0	0	0	0	9	11.1%
Trboyevich, Dean	30	1	1	2	-1	73	0	0	0	0	34	2.9%
Cipruss, Aigars	1	0	1	1	1	0	0	0	0	0	1	0.0%
Maurice, Mike	2	0	1	1	1	0	0	0	0	0	2	0.0%
Yule, Steve	3	0	1	1	-1	9	0	0	0	0	3	0.0%
Hurd, Kelly	4	0	1	1	-2	4	0	0	0	0	1	0.0%
Reddick, Pokey	61	0	1	1	0	19	0	0	0	0	0	0.0%
Blouin, Jean	1	0	0	0	-1	0	0	0	0	0	1	0.0%
Rybovic, Lubomir	1	0	0	0	0	0	0	0	0	0	1	0.0%
Solari, Kelvin	1	0	0	0	-1	2	0	0	0	0	0	0.0%
Fair, Quinn	2	0	0	0	0	0	0	0	0	0	0	0.0%
Muller, Mike	2	0	0	0	-3	4	0	0	0	0	2	0.0%
Frappier, Shawn	3	0	0	0	0	0	0	0	0	0	1	0.0%
Gordon, Ian	5	0	0	0	0	0	0	0	0	0	0	0.0%
Mazzoli, Pat	5	0	0	0	0	0	0	0	0	0	0	0.0%
Lacher, Blaine	11	0	0	0	0	18	0	0	0	0	0	0.0%
Moss, Tyler	15	0	0	0	0	2	0	0	0	0	0	0.0%
Bench Griffing Totals	82	7	204	7		60	FC	0	7	47	2247	40.40/
Griffins Totals	82	244	391	635		2321	56	9	40	47	2347	10.4%
Opponent Totals	82	246	391	637		2398	65	9	42	34	2452	10.0%

REGULAR SEASON

Goalie	GP	MIN	GAA	W	L	SOL	EN	SO	GA	SAVES	SPCT
Reddick, Pokey	61	3244:50	2.48	30	14	10	4	6	134	1436	0.915
Moss, Tyler	15	715:05	2.94	5	6	1	3	0	35	328	0.904
Gordon, lan	5	257:06	3.50	2	2	0	0	0	15	125	0.893
Mazzoli, Pat	5	168:39	3.56	2	0	0	0	0	10	88	0.898
Lacher, Blaine	11	510:41	3.76	1	8	1	1	0	32	229	0.877
Griffins Totals	82	4920:00	3.00	40	30	12	8	5	246	2206	0.900
Opponent Totals	82	4920:00	2.98	42	33	7	5	5	244	2110	0.899

1996-97 Season

REGULAR SEASON

Scoring by Period											
1st	PER	2nd	PER	3rd	PER	SH	DOTOUT	TO	TALS		
GF	GA	GF	GA	GF	GA	GI	GA	GF	GA		
88	65	75	91	74	78	7	12	244	246		
					Shots by	Period					
1st	PER	2nd	PER		PER		TALS				
SF	SA	SF	SA	SF	SA	SF	SA				
784	831	786	888	777	721	2347	2440				
Powe	er Play:	56-379	(14.8%)	17th of 1	9 in IHL						
Pena	lty Kill:	311-376	(82.7%)	10th of 1	9 in IHL						

PLAYOFFS

Player	GP	G	Α	PTS	+/-	PIM	PP	SH	GW	FG	SHT	PCT
Cole, Danton	5	3	1	4	0	2	0	0	1	2	12	25.0%
Hankinson, Ben	5	2	2	4	1	4	1	0	0	0	16	12.5%
Richards, Travis	5	1	3	4	1	2	1	0	0	1	13	7.7%
Nelson, Jeff	5	0	4	4	0	4	0	0	0	0	11	0.0%
Simon, Darcy	5	1	2	3	4	35	0	0	0	0	6	16.7%
Picard, Michel	5	2	0	2	-2	10	0	0	0	0	15	13.3%
Adams, Kevyn	5	1	1	2	-1	4	0	0	0	0	14	7.1%
Linden, Jamie	5	1	1	2	0	4	0	0	0	0	6	16.7%
Nelson, Todd	5	1	0	1	-3	0	1	0	1	0	12	8.3%
Manning, Blair	1	0	1	1	1	0	0	0	0	0	3	0.0%
Traverse, Patrick	2	0	1	1	0	2	0	0	0	0	5	0.0%
McSween, Don	3	0	1	1	-1	8	0	0	0	0	4	0.0%
Reddick, Pokey	5	0	1	1	0	0	0	0	0	0	0	0.0%
Ruchty, Matt	5	0	1	1	1	23	0	0	0	0	6	0.0%
Trboyevich, Dean	5	0	1	1	1	14	0	0	0	0	1	0.0%
Vasilevski, Alex	5	0	1	1	0	19	0	0	0	0	9	0.0%
Gordon, lan	1	0	0	0	0	0	0	0	0	0	0	0.0%
Remackel, Chad	1	0	0	0	0	0	0	0	0	0	3	0.0%
Allison, Scott	4	0	0	0	-1	21	0	0	0	0	7	0.0%
Ramsay, Bruce	4	0	0	0	0	2	0	0	0	0	1	0.0%
McCann, Sean	5	0	0	0	-1	2	0	0	0	0	13	0.0%
Bench	5					0						
Griffins Totals	5	12	21	33		156	3	0	2	3	157	7.6%
Opponent Totals	5	14	26	40		148	5	0	3	2	155	9.0%

PLAYOFFS

Goalie	GP	MIN	GAA	W	L	EN	SO	GA	SAVES	SPCT
Gordon, Ian	1	0:32	0.00	0	0	0	0	0	0	0.000
Reddick, Pokey	5	335:51	2.32	2	3	1	0	13	141	0.916
Griffins Totals	5	339:25	2.47	2	3	1	0	14	141	0.910
Opponent Totals	5	339:25	2.12	3	2	0	0	12	145	0.924

PLAYOFFS

				Sc	oring by	/ Period			
1st	PER	2nd	PER	3rd I	PER	OVER	RTIME	TO	ΓALS
GF	GA	GF	GA	GF	GA	GF	GA	GF	GA
5	4	4	4	2	6	1	0	12	14

	Shots by Period											
1st	PER	2nd F	2nd PER		3rd PER		RTIME	TO	TALS			
SF	SA	SF	SA	SF	SA	SF	SA	SF	SA			
52	60	47	39	46	42	12	14	157	155			
Power Play: 3-28 (10.7%)		16th of 1	6 in IHL									
Pena	lty Kill:	23-28 (82	.1%)	6th of 16	in IHL							

1996-97 Results

GAME	DATE	OPP/HOME ATT.	SCORE	RECORD	GAME	DATE	OPP/HOME ATT.	SCORE	RECORD
1	10/5	@ Ind	1-0 W	1-0-0	42	1/10	UTAH (10.834)	1-0 W	21-16-5
2	10/8	@ Det	6-7 SOL	1-0-1	43	1/11	PHX (10,834)	2-3 SOL	21-16-6
3	10/11	ORL (10,834)	1-3 L	1-1-1	44	1/12	@ Det	3-5 L	21-17-6
4	10/12	CIN (10,834)	3-4 L	1-2-1	45	1/14	@ Chi	7-1 W	22-17-6
5	10/17	@ Hou	2-1 W	2-2-1	46	1/17	@ Mich	3-2 SOW	23-17-6
6	10/19	@ Orl	2-5 L	2-3-1	47	1/18	@ Cin	3-2 SOW	24-17-6
7	10/22	@ San	2-5 L	2-4-1	48	1/22	FTW (10,640)	4-5 L	24-18-6
8	10/24	MICH (10,834)	2-0 W	3-4-1	49	1/24	LB (10,834)	6-1 W	25-18-6
9	10/26	@ Mich	4-2 W	4-4-1	50	1/25	@ Cin	0-3 L	25-19-6
10	10/30	CIN (10,118)	5-4 SOW	5-4-1	51	1/31	CIN (10,834)	5-2 W	26-19-6
11	11/1	CHI (10,834)	4-3 W	6-4-1	52	2/1	CIN (10,834)	2-3 L	26-20-6
12	11/2	SAN (10,834)	0-6 L	6-5-1	53	2/2	@ Cle	2-5 L	26-21-6
13	11/5	@ Que	3-2 SOW	7-5-1	54	2/6	@ Ftw	1-4 L	26-22-6
14	11/7	FTW (10,834)	2-3 L	7-6-1	55	2/8	@ Mich	3-4 SOL	26-22-7
15	11/9	CLE (10,834)	2-3 L	7-7-1	56	2/11	ORL (10,834)	5-1 W	27-22-7
16	11/12	MICH (10,834)	3-4 SOL	7-7-2	57	2/14	DET (10,834)	1-3 L	27-23-7
17	11/15	CLE (10,834)	2-0 W	8-7-2	58	2/21	@ Ftw	4-2 W	28-23-7
18	11/19	@ Que	3-4 L	8-8-2	59	2/22	QUE (10,834)	3-2 W	29-23-7
19	11/22	@ Orl	2-5 L	8-9-2	60	2/23	QUE (10,834)	4-5 L	29-24-7
20	11/23	@ Orl	1-4 L	8-10-2	61	2/27	IND (10,834)	5-2 W	30-24-7
21	11/25	MICH (10,834)	4-1 W	9-10-2	62	3/1	ORL (10,834)	4-3 W	31-24-7
22	11/29	FTW (10,834)	4-3 SOW	10-10-2	63	3/2	QUE (10,834)	3-2 W	32-24-7
23	11/30	@ Ind	2-1 W	11-10-2	64	3/4	@ Utah	1-2 L	32-25-7
24	12/1	@ Cin	3-2 W	12-10-2	65	3/5	@ Phx	3-2 W	33-25-7
25	12/6	MICH (10,834)	5-1 W	13-10-2	66	3/7	@ Cin	3-2 SOW	34-25-7
26	12/7	@ Ftw	4-5 SOL	13-10-3	67	3/8	@ Cin	2-3 SOL	34-25-8
27	12/11	@ Cle	2-5 L	13-11-3	68	3/9	@ Orl	4-6 L	34-26-8
28	12/13	LVG (10,834)	7-4 W	14-11-3	69	3/11	@ Orl	0-4 L	34-27-8
29	12/14	MTB (10,834)	3-2 W	15-11-3	70	3/14	KC (10,834)	2-3 SOL	34-27-9
30	12/17	@ Mil	4-6 L	15-12-3	71	3/15	KC (10,834)	6-3 W	35-27-9
31	12/20	CLE (10,834)	1-2 SOL	15-12-4	72	3/21	@ Que	4-2 W	36-27-9
32	12/21	@ Ind	3-1 W	16-12-4	73	3/23	@ Que	3-1 W	37-27-9
33	12/22	@ Chi	1-3 L	16-13-4	74	3/28	IND (10,834)	0-1 SOL	37-27-10
34	12/26	DET (10,834)	7-0 W	17-13-4	75	3/29	@ Det	2-1 SOW	38-27-10
35	12/27	@ Ftw	8-3 W	18-13-4	76	3/30	@ Det	0-5 L	38-28-10
36	12/30	QUE (10,834)	3-6 L	18-14-4	77	4/1	IND (10,834)	2-3 SOL	38-28-11
37	12/31	CIN (10,834)	4-8 L	18-15-4	78	4/4	CLE (10,834)	3-1 W	39-28-11
38	1/3	IND (10,834)	2-6 L	18-16-4	79	4/5	@ Mich	2-4 L	39-29-11
39	1/4	@ Ind	3-2 W	19-16-4	80	4/11	@ Cle	3-4 SOL	39-29-12
40	1/5	@ Chi	4-3 W	20-16-4	81	4/12	CLE (10,834)	3-5 L	39-30-12
41	1/7	DET (10,834)	2-3 SOL	20-16-5	l 82	4/13	MICH (10,834)	4-2 W	40-30-12

Eastern Quarterfinals - #6 Grand Rapids lost to #3 Orlando, 2-3

P1	4/17	@ Orl	3-1 W	1-0
P2	4/21	@ Orl	5-4 2OTW	2-0
P3	4/23	ORL (10,137)	1-4 L	2-1
P4	4/26	ORL (10,834)	1-2 L	2-2
P5	4/28	@ Orl	2-3 L	2-3

OPENING NIGHT LINEUP

4	D. Simon	D	16	Gervais	F
5	McSween	D	19	K. Adams	F
7	Picard	F	20	Reddick	G
8	Jasecko	D	21	Hurd	F
9	J. Nelson	F	23	Rybovic	F
10	McCann	D	24	Richards	D
13	Dobbin	F	27	B. Armstro	ng F
14	Darin Smith	F	31	Lacher	Ğ
15	Hachborn	E	11	T Molcon	D

SEASON FINALE LINEUP

- 7					
4	D. Simon	D	20	Reddick	G
5	McSween	D	21	Ramsay	F
7	Picard	F	22	Hankinson	F
9	J. Nelson	F	23	Linden	F
10	McCann	D	24	Richards	D
11	Ruchty	F	26	Vasilevski	F
12	Allison	F	27	Trboyevich	D
16	Cole	F	35	Gordon	G
19	K. Adams	F	44	T. Nelson	D

		arr		R	anula	r Seaso	on				Playo	ffc		
Player Pos	ition	Seasons	GP	G	A	PTS	+/-	PIM	GP	G	A	PTS	⊥/-	PIM
Abdelkader, Justin	C	2008-10	109	35	41	76	4	188	10	6	2	8	2	23
Adams, Bryan	LW	2002-03	74	8	17	25	7	37	13	2	0	2	-5	4
Adams, John	D	2005-06	5	0	0	0	0	0						
Adams, Kevyn	C	1996-97	82	22	25	47	2	47	5	1	1	2	-1	4
Afanasenkov, Dmitry	LW	2001-02	18	1	2	3	2	2						
Alban, Chad Aldridge, Keith	G D	2000-01;02-03 2000-01	5 36	0	0	0 11	10	2 99	10	0	2	2	7	8
Allison, Scott	LW	1996-97	12	2	1	3	3	41	4	0	0	0	-1	21
Almquist, Adam	D	2011-12	3	0	0	0	-1	0	•					
Amadio, Greg	D	2004-06;10-12	202	2	12	14	-12	574	3	0	0	0	-1	0
Andersson, Joakim	C	2008-09;10-12	153	28	46	74	5	66	10	1	2	3	-4	4
Angel, Brett	D	2005-06	4	0	0	0	1	5						
Armstrong, Bill Armstrong, Riley	LW RW	1996-97 2009-10	35 17	1	8 2	9 5	-15 0	39 14						
Ashe, Tom	D	1997-99	129	6	15	21	15	122	3	1	0	1	-2	6
Atherton, P.J.	D	2008-09	16	1	2	3	-1	12						
Aubry, Louis-Marc	C	2011-12	62	5	11	16	-6	39						
Avery, Sean	C	2002-03	15	6	6	12	2	82						
Axelsson, Dick	LW	2009-10	17	2	3	5	1	6						
Ayers, Mike Bala, Chris	G LW	2004-05 2001-02	1 70	0 21	0 16	0 37	11	0 9	4	0	1	1	-3	0
Ballantyne, Paul	D	2002-05	39	1	2	37	-2	24	4	U	- '		-5	U
Barnes, Ryan	LW	2002-05	211	18	27	45	19	493	19	1	1	2	-6	24
Barney, Scott	RW	2006-07	40	4	8	12	-1	26						
Baseggio, Dave	D	1999-00	15	0	7	7	7	-6	15	0	6	6	1	6
Batyrshin, Ruslan	D	1997-98	22	0	2	2	-6	54						
Baxter, Jim Bayrack, Mike	LW	2003-04 2001-02	2	1	0	1	1	0						
Beaubien, Frederick	G	1999-00	1	0	0	0	0	0						
Beckett, Jason	D	2006-07	4	1	0	1	1	2						
Bednar, Jared	D	1998-99	74	3	18	21	-11	220						
Berens, Sean	C	2000-01	37	3	8	11	11	26	4	0	0	0	0	0
Berkhoel, Adam	G	2007-08	31	0	0	0	0	2						
Bicanek, Radim Bilotto, Nic	D D	1998-99 2003-04	46 4	8	17 1	25 1	-4 0	48 0	1	0	0	0	0	0
Bjork, Anders	C	1998-99	35	8	6	14	-5	17	- '	U	U	U	U	U
Black, James	RW	2001-02	29	6	10	16	-12	10						
Blanchard, Sean	D	2000-01	10	0	0	0	4	7						
Blouin, Jean	RW	1996-97	1	0	0	0	-1	0						
Boileau, Patrick	D	2002-03	23	2	11	13	2	39	24	_	4	10	_	22
Boisvert, Hugo Boivin, Claude	LW	2001-04 1997-98	232 31	38 12	47 5	85 17	12	164 69	24 3	6	4	10	-5 -2	22
Bonello, Brad	C	2005-06	8	0	1	1	0	12	,	0	0	0		0
Bonni, Ryan	D	2003-04	54	1	6	7	4	98	4	0	0	0	-4	8
Bootland, Darryl	RW	2002-07	293	72	68	140	24	1164	41	9	10	19	-1	130
Bouchard, Joel	D	2000-01	19	3	9	12	7	8						
Bouchard, Robin	RW D	2004-05 1998-99	4 66	0 16	1 21	1 37	0	6 70						
Brimanis, Aris Brisson, David	RW	2003-04	33	3	1	4	-3	2						
Brookbank, Sheldon	D	2001-03	75	2	12	14	8	160	15	1	3	4	0	28
Brookbank, Wade	D	2001-02	73	1	6	7	2	337	3	0	1	1	1	14
Brooks, Brendan	RW	2006-07	51	9	8	17	-7	44						
Brown, David	G	2010-11	2	0	1	1	0	0						
Brule, Eric Brunnstrom, Fabian	LW	2000-01 2011-12	2 45	0 12	0 23	0 35	6	0 41						
Buckberger, Ashley	RW	1998-99	11	1	2	3	-1	0						
Bullock, Greg	C	1997-98	35	9	19	28	5	58	3	0	1	1	0	4
Burke, Gerry	D	2006-07	2	0	0	0	0	0						
Butsayev, Slava	C	1999-01	143	61	70	131	59	150	27	5	17	22	6	42
Callahan, Mitch	RW	2011-12	48	6	3	9	-3	103						
Cameron, Scott Campbell, Ed	LW	2005-06 2002-03	3 80	0	0 12	0 12	-1 12	140	15	0	1	1	-1	22
Campbell, Jeff	LW	2006-07	61	10	21	31	3	140 2	5	0	0	0	-1	22
Charleston, Dan	F	2008-09	3	0	0	0	0	4			Ü		J	-
Chaulk, Colin	Ċ	2001-02	13	3	1	4	-2	15	2	0	1	1	0	2
Chelios, Chris	D	2008-09	2	0	1	1	0	2	_					
Chouinard, Mathieu	G	2000-02	53	0	2	2	0	2	3	0	0	0	0	0
Ciernik, Ivan Cipruss, Aigars	LW	1999-02 1996-97	134 1	42 0	51 1	93 1	47 1	117 0	16	5	12	17	14	28
cipiuss, Algais	C	1990-97	'	U	'	'	'	U						

		<i>*</i> • • •		D	aula	r Seas	on				Dlave	et.		
Dlavor	Docition	Conconc	GD	G	-			DIM	CD.	G	Playo A		. /	DIM
<u>Player</u> Clancy, Greg	Position C	Seasons 1997-98	GP 49	9	A	PTS 12	+/- -6	<u>PIM</u> 26	GP	u	_A_	PTS	+/-	PIM
Clark, Neil	LW	2007-08	14	0	0	0	-3	14						
Coetzee, Willie	RW	2009-12	88	11	16	27	-13	33						
Cole, Danton	RW/C	1996-00	190	35	42	77	1	110	8	4	2	6	-2	2
Coles, Bruce	LW	1998-99	15	1	7	8	-1	10						
Collins, Rob	C/RW	2001-03	78	11	22	33	10	16	15	3	8	11	4	10
Conklin, Ty Conner, Chris	G RW	2011-12 2011-12	12 57	0 16	0 37	0 53	0	0 22						
Corazzini, Carl	RW	2007-08	80	24	36	60	-19	14						
Cornforth, Mark		1997-98	8	1	2	3	0	20	3	0	0	0	-1	17
Corpse, Keli	C	1996-97	19	3	4	7	0	2						
Crosty, Paul	D/F	2009-10	58	0	2	2	-11	170						
Crowley, Mike	D	2000-01	22	4	12	16	9	10						
Curtin Luko	C LW	2007-08 1998-99	59 4	16 0	31	47 0	-10 -2	61 2						
Curtin, Luke Cyr, Ryan	G	2006-07	1	0	0	0	-2	0						
Daavettila, Trent		2009-11	3	1	0	1	-1	0						
DaCosta, Jeff	D	2000-01	1	0	0	0	-1	2						
Dahlman, Toni	RW	2001-02	50	6	8	14	4	25	4	0	0	0	-1	0
Daigle, Sylvain	G	2000-01	_1	0	0	0	0	0						
Delmore, Andy	D	2009-10	54	5	15	20	4	32	_	_				24
Demidov, Ilja	D LW	2000-02 1996-97	61 42	1 20	5 30	6 50	1	73 24	2	0	1	1	4	21
Demitra, Pavol DeSantis, Mark	D	1998-99	7	0	0	0	1	9						
DiCasmirro, Nate		2005-06	72	16	36	52	27	97	16	3	3	6	1	20
Dobbin, Brian	RW	1996-97	29	4	5	9	-5	39						
Doig, Jason	D	2001-02	57	1	17	18	13	103	5	0	0	0	-4	18
Dolyny, Rustyn	RW	2002-03	_1	0	0	0	-1	2						
Downey, Aaron	RW	2008-09	65	2	7	9	-8	126	10	0	1	1	0	44
Drevitch, Scott Eaton, Mark	D D	1997-98 2004-05	3 29	0	0	0 6	-4 2	0 21						
Edwardson, Dere		2004-05	3	0	0	0	0	0						
Ehrhardt, Travis	D	2009-12	135	5	22	27	-3	99						
Eldred, Matt	D	2002-03	2	0	0	0	1	0						
Elick, Mickey	D	1998-99	17	3	6	9	-2	8						
Ellis, Matt	C/LW	2003-07	282	69	84	153	24	187	27	8	4	12	-4	26
Emmerton, Cory		2006-11	217	34	77	111	-10	66	11	1	0	1	2	2
Emmons, John Engelhardt, Bret	t RW	1999-01 2007-08	73 42	11	16 8	27 16	7 -9	82 33	16	1	4	5	1	28
Ericsson, Jonatha		2006-09	176	17	61	78	21	233	7	0	0	0	-1	8
Estoclet, Adam	LW	2011-12	12	1	1	2	0	4	•				•	
Exelby, Garnet	D	2011-12	75	7	14	21	8	177						
Fair, Quinn	D	1996-97	2	0	0	0	0	0						
Feasby, Scott	D	1997-98	4	0	1	1	1	0						
Ference, Brad	D C	2007-08	32 58	1 9	1	2 20	-5 -6	78 47						
Ferraro, Landon Fiebelkorn, Jed	RW	2009-10;11-12 1998-99	5	0	2	20	-0 -1	5						
Filppula, Ilari	C	2010-11	76	20	44	64	0	24						
Filppula, Valtteri	i C	2005-07	77	22	52	74	25	32	16	7	9	16	-4	4
Fojtik, Josef	LW	2007-08	13	0	2	2	-4	12						
Fountain, Mike	G	1999-01	88	0	4	4	0	8	9	0	2	2	0	0
Fournier, Gleaso		2011-12	13	1	3	4	0	14						
Frappier, Shawn Frederick, Joe	D RW	1996-97 1998-99	3 45	0 23	0 18	0 41	-1	0 98						
Gagnon, Aaron	C	2008-09	61	8	11	19	6	28	10	1	2	3	2	2
Gagnon, Sean	D	2000-01	70	4	16	20	17	226	10	2	3	5	7	30
Galvin, Tom	D	2006-10	191	3	37	40	15	120	10	1	2	3	-3	8
Gelech, Randall	RW	2007-09	75	7	8	15	-10	39						
Gervais, Victor	C	1996-97	14	2	4	6	1	16						
Giroux, Alexandi		2001-02	70	11	16	27	5	74						
Goldmann, Erich Gordon, Ian	n D G	1999-00 1996-99	26 95	1	1	2	-1 0	15 4	3	0	0	0	0	0
Gorovikov, Kons		1999-01	125	16	33	49	17	78	8	1	0	1	3	4
Goulet, Stephan		2006-07	2	0	0	0	0	2	Ü		U		J	7
Gove, David	C	2001-02	17	2	4	6	2	8						
Greenough, Nick	c RW	2002-03	18	2	1	3	0	51						
Greig, Mark	RW	1997-98	69	26	36	62	9	103	3	0	4	4	0	4
Grigorenko, Igor		2007-08	5	0	0	0	-1	4						
Grimes, Kevin	D	1999-01	9	0	0	0	0	17						

		<i>*</i>		R	edula	ır Seas	on				Playe	offe		
Player	Position	Seasons	GP	G	egula A	PTS	+/-	PIM	GP	G	Playo A	PTS	⊥/-	PIM
Groulx, Danny	D	2002-05	203	12	31	43	25	235	10	0	1	1	2	7
Gruden, John	D	1999-02	141	10	37	47	31	90	27	3	8	11	6	18
Hachborn, Len	C	1996-97	19	2	2	4	-6	6						
Hackert, Michael	LW	2005-06	16	0	3	3	1	14						
Hall, Mike	C	2000-01	7	1	0	1	-2	0	_					
Hankinson, Ben	RW	1996-97	68	16	13	29	-4	219	5	2	2	4	1	4
Harrold, Josh	D C	2000-01	14 48	0 23	2 19	2 42	-6	4 76						
Hartigan, Mark Hartlieb, Ernie	LW	2007-08 2004-05	44	3	6	9	-0 -4	23						
Hay, Darrell	D	2007-08	4	0	1	1	-3	2						
Haydar, Darren	RW	2008-09	79	31	49	80	-22	26	10	4	7	11	5	4
Hedden, Mike	LW	2010-11	3	0	1	1	0	2						
Helm, Darren	C	2007-09	122	29	39	68	-23	54						
Helmer, Bryan	D	2004-06	160	19	62	81	36	202	16	1	8	9	2	24
Henkel, Jim	C	2003-04	15	2	1	3	3	4	27		_			
Himelfarb, Eric	C	2003-07	214	46	60	106	-11	181	27	1	3	4	-14	24
Hlushko, Todd	LW D	1998-99	82 79	24 6	26 12	50 18	-4 1	78 212	3	0	2	2	2	22
Hnidy, Shane Hocking, Justin	D	1997-98;00-01 2000-01	6	0	0	0	-2	12	3	U	2	2	2	23
Howard, Jimmy	G	2005-09	186	0	6	6	0	57	30	0	0	0	0	8
Hudler, Jiri	F	2003-06	185	65	114	179	22	112	20	7	21	28	-2	22
Huffman, Kerry	D	1997-99	77	4	24	28	6	66	3	0	0	0	-1	2
Hull, Jody	RW	2001-02	3	2	1	3	1	2						
Hurd, Kelly	RW	1996-97	4	0	1	1	-2	4						
Hurme, Jani	G	1999-00	52	0	1	1	0	30	17	0	2	2	0	4
Hussey, Marc	D	1998-99	13	0	6	6	3	14	_	4		2	_	_
Hussey, Matt	LW	2006-07	75 12	15 1	29 0	44 1	1	36	6	1	1	2	2	2
Hutchins, Jeff Hymovitz, David	LW	2004-05 2001-02	80	15	33	48	16	45 22	5	1	2	3	2	0
Insana, Jon	D	2004-08	125	4	19	23	0	69	5	1	0	1	-2	4
Jackson, Jim	Ď	2006-07	1	Ö	0	0	Ö	0		•	•	•	_	-
Jackson, Todd	RW	2004-06	35	0	3	3	-3	12						
Janik, Doug	D	2009-12	193	21	71	92	34	235						
Jasecko, Stanislav		1996-97	62	3	15	18	13	48						
Johansson, Jonas	RW	2006-07	12	3	2	5	1	10						
Johnson, Cory	LW	1996-98	20	1	2	3	-5	8						
Johnson, Jamie	C D	2010-12 2005-06	154	33	63	96 0	-13 -1	66 2						
Jorde, Ryan Joseph, Curtis	G	2003-04	1	0	0	0	0	0						
Jozsa, Jason	D	2007-09	73	2	11	13	1	42	10	0	5	5	3	7
Kaminsky, Yan	LW	1998-99	7	0	2	2	-1	0		-	-	-	_	-
Karlander, Kory	LW/C	1998-00;03-05;07-08		25	40	65	2	208	4	0	0	0	-2	0
Keefe, Adam	RW	2006-08;10-11	88	4	6	10	-8	318						
Keller, Ryan	RW	2005-07	48	10	8	18	-6	40	13	0	0	0	1	0
Kelly, Brent	C	2004-05	22	3	4	7	0	4				_	_	
Kelly, Chris	C	2001-02	31	3 1	3	6	0	20	5	1	1	2	0	5
Kenny, Shane Kindl, Jakub	D D	1999-00 2005-11	24 237	13	76	2 89	-4 -58	38 225	17	2	3	5	-1	2
King, Derek	LW	1999-01;02-04	264	73	130	203	71	83	46	16	25	41	3	18
Kinley, Cleve	D	2006-08	11	0	2	2	-2	4				- '		
Knox, Ryan	D	2001-03	27	5	6	11	-1	14	1	0	0	0	0	2
Kochan, Dieter	G	1999-00	2	0	1	1	0	0						
Kolanos, Krys	C	2006-07	17	6	6	12	4	8						
Kolosov, Sergei	D	2008-11	192	6	14	20	-30	113	10	0	0	0	4	9
Koopmans, Logar		2005-06 2002-06	1	0	0	120	0	0	21	2	4	7	7	22
Kopecky, Tomas Kordic, Dan	LW/RW D	1998-99	243	63 0	75 0	138 0	40	218	31	3	4	7	-7	33
Kroll, Johann	D	2009-10	2	0	0	0	0	2						
Kronwall, Niklas	D	2003-06	102	15	51	66	11	73						
Kruppke, Gord	D	1998-99	42	0	5	5	-11	93						
Kuparinen, Mikko		1998-99	19	0	2	2	-2	35						
Kwiatkowski, Joe	l D	2000-02	142	12	38	50	48	152	15	2	2	4	1	16
Lacher, Blaine	G	1996-97	11	0	0	0	0	18						
LaFleur, Brian	D	1998-99	4	0	0	0	-1	2	_	_	^	_	_	_
Lajeunesse, Simor		2001-02	26	0	0	0	0	0	2	0	0	0	0	0
Lalime, Patrick Lambert, Judd	G G	1997-98 2000-01	31	0	0	0	0	2	1	0	0	0	0	0
Lamothe, Marc	G	2002-04	103	0	3	3	0	8	19	0	0	0	0	6
Landry, Jon	D	2010-11	1	0	0	0	-1	0		•	Ū	3	- 5	5
****	-			-	-			-						

		# · · · · · ·		D.	ماريم	u Cooc					Playo	££.		
Diavor I	Position	Seasons	GP	G	_	r Seas PTS	on +/-	PIM	GP	G	Piayo A	PTS	+/-	PIM
Player I Langfeld, Josh	RW	2001-02;06-07	106	34	A 35	69	+/-	73	<u>ur</u> 5	2		<u> </u>	+/- -2	0
Larsson, Daniel	G	2008-10	93	0	0	0	0	14	,	_				U
Lashoff, Brian	D	2008-12	125	9	20	29	-8	68	8	1	4	5	0	2
Lavigne, Eric	D	1997-98	4	0	1	1	0	13						
Lebda, Brett	D	2003-06	111	6	25	31	11	76	15	1	4	5	-12	10
Legace, Manny	G RW	2005-06 2004-05	1	0	1	1	-1	0						
Legault, Jay Leino, Ville	LW	2004-05	57	15	31	46	-1	18	10	3	10	13	0	10
Lemieux, Francis	LW/RW	2007-10	105	21	29	50	8	96	7	0	1	1	-2	8
Lepine, Jason	D	2010-11	1	0	2	2	3	2						
Leroux, Francois	LW	1998-99	13	1	1	2	-5	22						
Lilja, Andreas	D	2009-10	4	0	0	0	-2	6						
Lindberg, Chris	LW	1997-98	18	8	14	22	7	25	_			_	_	
Linden, Jamie Little, Neil	RW G	1996-98 1998-99	50 50	8	9	17 2	1	143 6	6	- 1	- 1	2	0	4
Liv, Stefan	G	2006-07	35	0	0	0	0	6						
Lojkin, Alexei	LW	1998-99	10	1	2	3	-6	4						
Luciuk, Andrew	C	2002-03	2	1	0	1	1	4						
Lundbohm, Bryan	C	2004-05	3	0	0	0	-2	0						
MacDonald, Joey	G	2002-07;10-12	210	0	8	8	0	49	2	0	0	0	0	2
MacIntyre, Drew	G	2004-06	37	0	0	0	0	0	5	0	0	0	0	0
MacLean, Cail MacLean, Donald	RW LW/C	2000-01 1998-99;05-06	16 104	2 62	0 45	2 107	-3 15	0 71	14	6	2	8	-1	8
Manlow, Eric	LVV/C	2004-06	141	46	68	114	1	68	16	3	3	6	1	12
Manning, Blair	č	1996-98	10	1	1	2	3	4	1	Õ	1	1	1	0
Martens, Nick	D	2005-06	67	4	12	16	8	54	7	0	1	1	1	2
Martins, Steve	C	2001-02	51	10	21	31	4	66	3	0	0	0	-1	0
Mason, Wes	LW	2001-02	6	1	0	1	0	4						
Matzka, Scott	C	2001-02	4	1	0	1 5	1	2 5	3	^	2	2	1	^
Maurice, Mike May, Brad	LW	1996-97;99-01 2009-10	14 17	5	5	10	-1	40	5	0	2	2		0
Mazzoli, Pat	G	1996-97	5	0	0	0	0	0						
McBain, Jason	D	1999-00	16	1	6	7	5	23	15	2	5	7	2	12
McCann, Sean	D	1996-97	76	8	26	34	-2	46	5	0	0	0	-1	2
McCarthy, Jeremia		2002-03	11	0	1	1	-2	2	12	0	1	1	-1	6
McCarty, Darren	RW	2007-09	32	10	11	21	-1	42	10	3	1	4	-6	8
McCollum, Tom McDonell, Kent	G RW	2009-12 2005-06	82 77	0 21	2 37	2 58	-11	8 171	16	5	4	9	2	20
McGrath, Evan	C	2006-10	262	49	66	115	-14	116	7	0	0	0	2	0
McSorley, Marty	D	2000-01	14	0	2	2	6	36	,	Ū		·		Ü
McSween, Don	D	1996-98	77	7	20	27	16	70	3	0	1	1	-1	8
Meech, Derek	D	2004-08;10-11	304	27	75	102	11	246	23	0	3	3	5	8
Metcalfe, Jason	D	1999-00	2	0	0	0	1	9	_			_		
Metropolit, Glen	C	1997-99	156	48	88	136	31	182	3	1	1	2	-1	0
Millar, Craig Miller, Kelly	D LW	2000-01 1999-00	12 26	1	2	3 8	-2 11	2	7	0	1	1	-1	2
Miller, Kevin	C/RW	1999-00;03-04	137	47	55	102	15	73	21	14	7	21	-3	35
Miller, Kip	C	2000-02;04-05;06-07	203	75	133	208	19	104	17	5	13	18	-3	14
Minard, Chris	LW	2010-12	118	39	28	67	6	70						
Moss, Tyler	G	1996-97	15	0	0	0	0	2						
Mowers, Mark	C/RW	2002-04	94	42	53	95	31	51	15	3	4	7	-1	4
Moyer, Russ Mueller, Chris	D F	2007-08 2007-08	2	0	0	0	-2 2	0						
Muller, Mike	D	1996-97	2	0	0	0	-3	4						
Murphy, Joe	RW	2001-02	57	8	14	22	5	24	5	1	0	1	-1	0
Mursak, Jan	RW/LW	2006-07;08-12	190	39	48	87	26	108	13	0	3	3	5	2
Myrvold, Anders	D	2003-04	71	0	21	21	3	94	4	0	1	1	-5	2
Naumenko, Nick	D	2006-07	6	0	3	3	-2	8						
Nedomansky, Vasl		1997-99	19	6	4	10	-5	10	3	0	0	0	-1	0
Neil, Chris Nelson, Jeff	RW C	1999-01 1996-97:03-04:05-06	129 148	24 49	31 87	55 136	26 24	655 134	18 9	2	4	6 5	-3	46 8
Nelson, Todd	D	1996-98;99-00;01-02		11	56	67	53	123	25	1	2	3	4	12
Nestrasil, Andrej	RW	2011-12	25	3	1	4	-4	6			-		- 7	12
Newbury, Kris	C	2009-10	52	11	22	33	-13	144						
Nolan, Tom	C	1998-99	6	0	1	1	-3	2						
Norris, Warren	C	1998-00	7	0	0	0	-2	102	-	4	_	,	-	2.4
Norton, Brad Novotney, Landor	D LW	2006-07 2007-08	43	1	4	5 0	0	102	7	1	2	3	5	24
Novotney, Landor	LVV	2007-00		U	U	U	0	U						

Player			3		R	داريم	r Soas	on				Playe	offe		
Nylander, Michael C 2009-10 24 2 16 18 8 14 Nylander, Michael Nylander, Ny	Player Po	sition	Seasons	GP		_			PIM	GP		-		+/-	ΡΙΜ
Nyquist, Gustav MV 2010-12 64 23 39 62 8 20										- 01			113	T/-	1 IIVI
O'Leary, Mark UN UN 2000-01 16 3 1 4 -3 29 Sey Color 3 0 0 0 2 8 3 8 Osgood, Chris G 2005-06 3 0 0 0 0 2															
OSBOOGL Chris Children Chil															
Oslund, Nick RW 2011-12 5	Oliver, David		2000-01							10	6	2	8	3	8
Oulahen, Ryam LW 2009-11 77 71 82 25 123 22 2 2 6 70 71 71 82 25 13 123 22 4 1 2 20 4 1 1 2 2 4 1 2 2 4 1 2 2 4 1 2 2 4 1 2 2 4 1 2 2 4 1 2 2 4 1 2 2 4 1 2 2 4 1 2 2 4 1 0 2 2 4 1 0 1 1 0 2 2 4 1 0 1 0 1 0 2 2 2 4 1 0 0 1 0 0 0 0 0 0 0 0 0 0 0 0															
Devens, Jordan LW 2009-11 77										22	0	_	,	_	_
Panzer, Jeff C 2004-05 20 6 3 9 4 11 9 9 101 10 2 2 4 1 2 2 2 4 1 2 2 2 3 1 2 2 2 4 1 2 2 2 3 4 3 3 3 3 3 3 3 3										23	0	2	2	2	6
Pare, Francis RW 2008-12 295 80 113 193 19 101 10 22 2 4 1 2 2 2 2 2 4 1 2 2 2 2 2 4 1 2 2 2 2 2 4 1 2 2 2 2 2 4 1 2 2 2 2 2 4 2 2 2 2															
Parillo, Nick										10	2	2	4	1	2
Parkes, Trevor RW 2011-12											_	_	•	•	_
Patterson, Ed		RW			2	6	8	0	23						
Pavilikovsky, Rastislay LW 1999-01	Parse, Scott		2006-07								1				
Peares, Jordan Ferst Front Fro										18	7	5	12	4	27
Peterson, Brent															
Peterson, Brett															
Petrovicky, Robert C 1998.00 56 31 35 66 31 91										1	٥	1	1	1	٥
Picard, Michel LW 1996-00;02-04 364 158 222 380 59 221 41 13 11 24 -11 24 24 Piche, Sebastien D 2009-12 42 0 5 5 -12 35 Pinfold, Dennis D 1999-00 1 0 0 0 -1 7 Plante, Philippe D 1999-03;06-07 125 14 24 38 41 62 29 2 2 4 6 14 Prusek, Martin G 2001-02 33 0 2 2 0 0 5 0 0 0 0 0 0 2 Pyett, Logan D 2008-12 288 23 70 93 3 145 1 0 0 0 0 0 0 0 0 0							-				U		'		U
Piche, Sebastien										41	13	11	24	-11	24
Pinfold, Dennis D															
Prusek, Markin G 2001-02 33 0 2 2 0 0 5 0 0 0 0 0 0 0		D	1999-00	1	0	0	0	-1	7						
Pyett, Logan D 2008-12 288 23 70 93 -3 145 1 0 0 0 0 0 0 0 0 0	Plante, Philippe	D	1999-03;06-07	125	14	24	38	41	62	29	2	2	4	6	14
Quincey, Kyle D 2005-08 201 16 59 75 2 382 18 0 1 1 -8 27 Quine, Alan C 2011-12 3 0 1 1 1 0 0 2 2 26 18 64 9 0 5 5 6 Rachunek, Karel D 1999-00 62 6 20 26 18 64 9 0 5 5 6 Radeke, Brent C 2008-099(10-12 133 19 15 34 -3 781 4 0 0 0 0 2 Ramskin, Evan RW 2010-11 10 1 1 2 -2 7 1 80 9 5 0 1 1 0 0 0 2 8 1 1 0 0 0 0 0 0 0 0 0															
Quine, Álan C 2011-12 3 0 1 1 1 0 Rachunek, Aracle D 1999-00 62 6 20 26 18 64 9 0 5 5 6 Radunske, Brock LW 2006-07 20 2 0 2 -3 12 Ramsay, Bruce LW 1996-99 175 9 14 23 -3 781 4 0 0 0 0 2 Reddick, Pokey G 1996-98 71 0 3 3 0 19 5 0 1 1 0 0 -1 2 0 0 -1 2 0															
Radunske, Karel D 1999-00 62 6 20 26 18 64 9 0 5 5 5 6										18	0	1	1	-8	2/
Radeleke, Brock LW 2006-07 20										0	٥	_	-	-	c
Raedeke, Frent										9	U	5	5	5	0
Ramsay, Bruce															
Rankin, Evan RW 2010-11 10 1 1 2 2 -2 7 Reddick, Pokey G 1996-98 71 0 3 3 0 19 5 0 1 1 0 0 Reddenbach, Tyler C 2007-08 28 3 7 10 -4 10										4	0	0	0	0	2
Redenbach, Tyler C															
Reid, Shawn D 1997-98 2 0 0 0 -1 2 Remackel, Chad LW 1996-97 70 9 18 27 1 36 1 0 0 0 0 0 Rennetter, Tyler C 2003-04 2 0 0 0 -2 0 Richards, Travis D 1996-06 655 56 182 238 131 502 59 4 21 25 -5 42 Richardson, Bryan C 2001-02 12 1 3 4 -2 4 Rissmiller, Patrick C 2009-10 63 20 25 45 2 18 Ristola, Mattias LW 2007-10 211 41 65 106 -6 144 8 0 2 2 2 -3 0 Rivers, Jamie D 2000-01;03-04 4 0 0 0 2 6 Roberts, Dave LW 2000-01 T 2 27 36 63 29 47 10 1 2 3 3 2 8 Robinson, Nathan LW/C 2002-05 T 2 35 56 91 6 75 11 0 3 3 2 2 Robinson, Todd C 2004-05 40 7 19 26 5 6 Roest, Stacy C 2002-03 T 0 24 48 72 18 28 15 10 6 16 6 8 Rogers, Kyle RW 2010-11 1 0 0 0 0 0 0 Rohffs, David RW 2009-10 Rohffs, David RW 2009-10 Rohffs, David RW 2009-10 Rohffs, David RW 1996-99 140 23 34 57 17 682 8 1 3 4 1 43 Rudkowsky, Cody G 2007-08 2 0 0 0 0 -2 2 Rumble, Darren D 1998-00 Rayno, Johan LW 2007-08 12 3 4 7 3 8 Rayno, Johan LW 1996-97 1 0 0 0 0 0 Ryno, Johan LW 1999-00 S 2 4 3 8 11 0 0 0 0 0 Ryno, Johan LW 1999-00 S 2 5chastliw, Petr LW 1999-00 2 4 3 8 11 0 15 S 4 11 8 32 Sasseville, Francois C 1998-99 10 1 5 6 3 12 Schastliw, Petr LW 1999-00 2 4 3 8 11 0 15 Shahanon, Darrin LW 1998-99 10 1 5 6 3 12 Shahann, Darrin LW 1998-99 10 1 5 6 3 12 Shahann, Riley C 2011-12 T 1 1 2 2 4 -2 0 Shevalier, Jeff LW 1999-00 2 4 3 8 11 0 15 Shahanon, Darrin LW 1998-99 10 1 5 6 3 12 Sheahan, Riley C 2011-12 T 1 1 2 2 4 -2 0 Shevalier, Jeff LW 2001-02 6 0 1 1 0 0 0 0 0 Shevalier, Jeff LW 2001-02 Rumble, Darren D 1998-98 Ray 1 1 2 2 4 -2 0 Shevalier, Jeff LW 2001-02 Rumble, Darren D 1998-99 Ray 20 0 0 0 0 0 0 0 Rumble, Darren D 2002-04 Rumble, Darren D 2002-04 Rumble, Darren D 2002-04 Rumble, Darren D 2002-04 Rumble, Darren Rumble	Reddick, Pokey	G	1996-98	71	0	3	3	0	19	5	0	1	1	0	0
Remackel, Chad LW 1996-97 70 9 18 27 1 36 1 0 0 0 0 Rennette, Tyler C 2003-04 2 0 0 0 2 0 0 0 2 0 0 0 2 0 0 0 2 2 1 2 0 0 0 2 0 0 0 2 2 4 2 1 2 4 2 2 4 2 1 3 4 -2 4 2 0<															
Rennette, Tyler C 2003-04 2 0 0 0 -2 0 0 Richards, Travis D 1996-06 655 56 182 238 131 502 59 4 21 25 -5 42 Richardson, Bryan C 2001-02 12 1 3 4 -2 4 Rissmiller, Patrick C 2009-10 63 20 25 45 2 18 Rismiller, Patrick C 2009-10 211 41 655 106 -6 144 8 0 2 2 2 -3 0 Rivers, Jamie D 2000-01;03-04 4 0 0 0 2 6 Roberts, Dave LW 2000-01 72 27 36 63 29 47 10 1 2 3 2 8 Robinson, Nathan LW/C 2002-05 172 35 56 91 6 75 11 0 3 3 2 2 2 Robinson, Todd C 2004-05 40 7 19 26 5 6 Rosets, Stacy C 2002-03 70 24 48 72 18 28 15 10 6 16 6 8 Rogers, Kyle RW 2010-11 1 1 0 0 0 0 0 0 0 Rosets, Stacy C 2002-03 70 24 48 72 18 28 15 10 6 16 6 8 Rogers, Kyle RW 2010-11 1 1 0 0 0 0 0 0 0 Rosets, Gastan RW 1998-99 152 12 6 18 -12 177 Ruchty, Matt LW 1996-99 140 23 34 57 17 682 8 1 3 4 1 43 Rudkowsky, Cody G 2007-08 2 0 0 0 0 0 0 Roufled, Bryan D 2011-12 13 0 2 2 2 -2 11 Ruid, J.C. LW 2001-02 3 0 0 0 -2 2 Rumble, Darren D 1998-00 82 9 32 41 6 64 Rybovic, Lubomir LW 1996-97 1 0 0 0 0 0 0 Rypo, Johan LW 2007-08 12 3 4 7 3 8 Sasswille, Francois C 1998-99 3 0 0 0 0 0 2 Schastlivy, Petr LW 1999-02 120 48 39 87 7 30 24 12 11 23 12 6 Schneekloth, Aaron D 2002-04 58 1 7 8 4 14 Shafranov, Konstantin RW 1998-99 10 1 5 6 3 12 Schastlity, Petr LW 1998-99 10 1 5 6 3 12 Schastnith, RW 1998-99 10 1 5 6 3 12 Schastnith, RW 1998-99 10 1 5 6 3 12 Schastnith, RW 1998-99 10 1 5 6 3 12 Schastnith, RW 1998-99 10 1 5 6 3 12 Schastnith, RW 1998-99 10 1 5 6 3 12 Schastnith, RW 1998-99 10 1 5 6 3 12 Schastnith, RW 1998-99 10 1 5 6 3 12 Schastnith, RW 1998-99 10 1 5 6 3 12 Schastnith, RW 1998-99 10 1 5 6 3 12 Schastnith, RW 1998-99 10 1 5 6 3 12 Schastnith, RW 1998-99 10 1 5 6 3 12 Schastnith, RW 1998-99 10 1 5 6 3 12 Schastnith, RW 2001-02 6 0 1 1 0 7 Schastnith, RW 2001-02 6 0 1 1 0 7 Schastnith, RW 2001-02 6 0 1 1 0 7 Schastnith, RW 2001-02 6 0 1 1 0 7 Schastnith, RW 2001-02 6 0 1 1 0 7 Schastnith, RW 2001-02 6 0 1 1 0 7 Schastnith, RW 2001-02 6 0 1 1 0 7 Schastnith, RW 2001-02 6 0 1 1 0 7 Schastnith, RW 2001-02 6 0 1 1 0 7 Schastnith, RW 2001-04 96 20 19 3 7 3 3 11 2 2															
Richards, Travis D 1996-06 655 56 182 238 131 502 59 4 21 25 -5 42 Richardson, Bryan C 2001-02 12 1 3 4 -2 4										1	0	0	0	0	0
Richardson, Bryan C 2001-02 12 1 3 4 -2 4 Rissmiller, Patrick C 2009-10 63 20 25 45 2 18 Ritola, Mattias LW 2007-10 211 41 65 106 -6 144 8 0 2 2 2 -3 0 Rivers, Jamie D 2000-01;03-04 4 0 0 0 0 2 6 Roberts, Dave LW 2000-01 72 27 36 63 29 47 10 1 2 3 2 8 Robinson, Nathan LW/C 2002-05 172 35 56 91 6 75 11 0 3 3 2 2 Robinson, Todd C 2004-05 40 7 19 26 5 6 Roest, Stacy C 2002-03 70 24 48 72 18 28 15 10 6 16 6 8 Rogers, Kyle RW 2010-11 1 0 0 0 0 0 0 0 Rohlfs, David RW 2009-10 5 0 0 0 -4 2 Royer, Gaetan RW 1998-99 152 12 6 18 -12 177 Ruchty, Matt LW 1996-99 140 23 34 57 17 682 8 1 3 4 1 43 Rudkowsky, Cody G 2007-08 2 0 0 0 0 0 0 Rufenach, Bryan D 2011-12 13 0 2 2 2 -2 11 Ruid, J.C. LW 2001-02 3 0 0 0 -2 2 Rumble, Darren D 1998-00 82 9 32 41 6 64 Rybovic, Lubomir LW 1996-97 1 0 0 0 0 0 0 Ryno, Johan LW 2007-08 12 3 4 7 3 8 Sarault, Yves LW 1999-00 62 17 26 43 9 77 17 7 4 11 8 32 Sasseville, Francois C 1998-99 3 0 0 0 0 0 2 Schastlivy, Petr LW 1999-02 120 48 39 87 7 30 24 12 11 23 12 6 Schneekloth, Aaron D 2002-04 58 1 7 8 4 14 Shahan, Riley C 2011-12 7 1 1 2 -2 0 Sheahan, Riley C 2011-12 7 1 1 2 -2 0 Sheckey, Jonathan D 2001-02 6 0 1 1 0 7 Simon, Ben LW 2006-07 21 4 5 9 1 28 7 0 0 0 -2 9 Simon, Darcy D 1996-98 84 5 15 20 13 383 5 1 2 3 4 35 Skarperud, Tim RW 2001-04 96 20 19 39 7 33 11 2 2 4 -2 0										50	1	21	25	-5	//2
Rissmiller, Patrick C 2009-10 63 20 25 45 2 18 Ristola, Mattias LW 2007-10 211 41 65 106 -6 144 8 0 2 2 -3 0 Rivers, Jamie D 2000-01;03-04 4 0 0 0 0 2 6 Roberts, Dave LW 2000-01 72 27 36 63 29 47 10 1 2 3 2 8 Robinson, Nathan LW/C 2002-05 172 35 56 91 6 75 11 0 3 3 2 2 Robinson, Todd C 2004-05 40 7 19 26 5 6 Roest, Stacy C 2002-03 70 24 48 72 18 28 15 10 6 16 6 8 Rogers, Kyle RW 2010-11 1 0 0 0 0 0 0 Rohlfs, David RW 2009-10 5 0 0 0 -4 2 Royer, Gaetan RW 1998-99 52 12 6 18 -12 177 Ruchty, Matt LW 1996-99 140 23 34 57 17 682 8 1 3 4 1 43 Rudkowsky, Cody G 2007-08 2 0 0 0 0 0 0 Rufenach, Bryan D 2011-12 13 0 2 2 -2 11 Rudl, J.C. LW 2001-02 3 0 0 0 -2 2 Rumble, Darren D 1998-00 82 9 32 41 6 64 Rybovic, Lubomir LW 1996-97 1 0 0 0 0 0 0 Ryno, Johan LW 2007-08 12 3 4 7 3 8 Sarault, Yves LW 1999-00 62 17 26 43 9 77 17 7 4 11 8 32 Sasseville, Francois C 1998-99 10 1 5 6 3 12 Schastlivy, Petr LW 1999-00 24 3 8 11 0 15 Shannon, Darrin LW 1998-99 10 1 5 6 3 12 Sheahan, Riley C 2011-12 7 1 1 2 -2 0 Shockey, Jonathan D 2001-02 6 0 1 1 1 0 7 Simon, Ben LW 2001-07 21 4 5 9 1 28 7 0 0 0 -2 9 9 Simon, Darcy D 1996-98 84 5 15 20 13 383 5 1 2 3 4 35 Skarperud, Tim RW 2001-04 96 20 19 39 7 33 11 2 2 4 -2 0										33	4	۷ ۱	23	-5	42
Ritola, Mattias LW 2007-10 211 41 65 106 -6 144 8 0 2 2 -3 0 Rivers, Jamie D 2000-01;03-04 4 0 0 0 0 2 6 8 Roberts, Dave LW 2000-01 72 27 36 63 29 47 10 1 2 3 3 2 8 Robinson, Nathan LW/C 2002-05 172 35 56 91 6 75 11 0 3 3 2 2 8 Robinson, Todd C 2004-05 40 7 19 26 5 6 8 Roest, Stacy C 2002-03 70 24 48 72 18 28 15 10 6 16 6 8 Roest, Stacy C 2002-03 70 24 48 72 18 28 15 10 6 16 6 8 Roest, Stacy Rogers, Kyle RW 2010-11 1 0 0 0 0 0 0 0 Rohlfs, David RW 2009-10 5 0 0 0 -4 2 Royer, Gaetan RW 1998-99 52 12 6 18 -12 177 Ruchty, Matt LW 1996-99 140 23 34 57 17 682 8 1 3 4 1 43 Rudkowsky, Cody G 2007-08 2 0 0 0 0 0 0 Rufenach, Bryan D 2011-12 13 0 2 2 2 -2 11 Ruid, J.C. LW 2001-02 3 0 0 0 0 -2 2 Rumble, Darren D 1998-00 82 9 32 41 6 64 Rybovic, Lubomir LW 1996-97 1 0 0 0 0 0 0 Ryno, Johan LW 2007-08 12 3 4 7 3 8 Sarault, Yves LW 1999-00 62 17 26 43 9 77 17 7 4 11 8 32 Sasseville, Francois C 1998-99 3 0 0 0 0 0 2 Schastlivy, Petr LW 1999-00 2 120 48 39 87 7 30 24 12 11 23 12 6 Schneekloth, Aaron D 2002-04 58 1 7 8 4 14 Shannon, Darrin LW 1998-99 10 1 5 6 3 12 Sheahan, Riley C 2011-12 7 1 1 2 2 -2 0 Shockey, Jonathan D 2001-02 6 0 1 1 1 0 7 Simon, Ben LW 2006-07 21 4 5 9 1 28 7 0 0 0 0 -2 9 9 1 20 0 0 0 0 0 0 0 0 0 0 0 0 0 0 0 0 0							-								
Rivers, Jamie D 2000-01;03-04 4 0 0 0 0 2 6 Roberts, Dave LW 2000-01 72 27 36 63 29 47 10 1 2 3 2 8 Robinson, Nathan LW/C 2002-05 172 35 56 91 6 75 11 0 3 3 2 2 Robinson, Todd C 2004-05 40 7 19 26 5 6 Roest, Stacy C 2002-03 70 24 48 72 18 28 15 10 6 16 6 8 Rogers, Kyle RW 2010-11 1 0 0 0 0 0 0 Rohlfs, David RW 2009-10 5 0 0 0 -4 2 Royer, Gaetan RW 1998-99 52 12 6 18 -12 177 Ruchty, Matt LW 1996-99 140 23 34 57 17 682 8 1 3 4 1 43 Rudkowsky, Cody G 2007-08 2 0 0 0 0 0 0 Rufenach, Bryan D 2011-12 13 0 2 2 2 -2 11 Ruid, J.C. LW 2010-02 3 0 0 0 -2 2 Rumble, Darren D 1998-09 82 9 32 41 6 6 64 Rybovic, Lubomir LW 1996-97 1 0 0 0 0 0 0 0 Ryno, Johan LW 2007-08 12 3 4 7 3 8 Sarault, Yves LW 1999-00 62 17 26 43 9 77 17 7 4 11 8 32 Sasseville, Francois C 1998-99 3 0 0 0 0 0 2 Schastlivy, Petr LW 1999-00 58 1 7 8 4 14 Shannon, D 2002-04 58 1 7 8 4 14 Shannon, Darrin LW 1998-99 10 1 5 6 3 12 Sheahan, Riley C 2011-12 7 1 1 2 -2 0 Shockey, Jonathan D 2001-02 6 0 1 1 0 7 Simon, Ben LW 2001-02 6 0 1 1 0 7 Simon, Ben LW 2001-04 96 20 19 39 7 33 11 2 2 4 -2 0										8	0	2	2	-3	0
Robinson, Nathan LW/C 2002-05 172 35 56 91 6 75 11 0 3 3 2 2 Robinson, Todd C 2004-05 40 7 19 26 5 6 Roest, Stacy C 2002-03 70 24 48 72 18 28 15 10 6 16 6 8 Rogers, Kyle RW 2010-11 1 0 <td>Rivers, Jamie</td> <td>D</td> <td>2000-01;03-04</td> <td>4</td> <td>0</td> <td>0</td> <td>0</td> <td>2</td> <td>6</td> <td></td> <td></td> <td></td> <td></td> <td></td> <td></td>	Rivers, Jamie	D	2000-01;03-04	4	0	0	0	2	6						
Robinson, Todd C 2004-05															
Roest, Stacy C 2002-03 70 24 48 72 18 28 15 10 6 16 6 8 Rogers, Kyle RW 2010-11 1 0 0 0 0 0 0 0 0										11	0	3	3	2	2
Rogers, Kyle RW 2010-11										4.5	10	_	10	_	_
Rohlfs, David RW 2009-10 5 0 0 0 -4 2 2 2 2 2 6 18 -12 177 Ruchty, Matt LW 1996-99 140 23 34 57 17 682 8 1 3 4 1 43 43 Rudkowsky, Cody G 2007-08 2 0 0 0 0 0 0 0 0 0										15	10	ь	16	Ь	8
Royer, Gaetan RW 1998-99 152 12 6 18 -12 177 Ruchty, Matt LW 1996-99 140 23 34 57 17 682 8 1 3 4 1 43 Rudkowsky, Cody G 2007-08 2 0 0 0 0 0 0 Rufenach, Bryan D 2011-12 13 0 2 2 2 -2 11 Ruid, J.C. LW 2001-02 3 0 0 0 -2 2 Rumble, Darren D 1998-00 82 9 32 41 6 64 Rybovic, Lubomir LW 1996-97 1 0 0 0 0 0 Ryno, Johan LW 2007-08 12 3 4 7 3 8 Sarault, Yves LW 1999-00 62 17 26 43 9 77 17 7 4 11 8 32 Sasseville, Francois C 1998-99 3 0 0 0 0 2 Schastlivy, Petr LW 1999-02 120 48 39 87 7 30 24 12 11 23 12 6 Schneekloth, Aaron D 2002-04 58 1 7 8 4 14 Shafranov, Konstantin RW 1999-00 2 4 3 8 11 0 15 Shannon, Darrin LW 1998-99 10 1 5 6 3 12 Sheahan, Riley C 2011-12 7 1 1 2 -2 0 Shockey, Jonathan D 2001-02 6 0 1 1 0 7 Simon, Ben LW 2006-07 21 4 5 9 1 28 7 0 0 0 -2 9 Simon, Barcy D 1996-98 84 5 15 20 13 383 5 1 2 3 4 35 Skarperud, Tim RW 2001-04 96 20 19 39 7 33 11 2 2 4 -2 0															
Ruichty, Matt LW 1996-99 140 23 34 57 17 682 8 1 3 4 1 43 Rudkowsky, Cody G 2007-08 2 0 0 0 0 0 0 0 Rufenach, Bryan D 2011-12 13 0 2 2 2 -2 11 Ruid, J.C. LW 2001-02 3 0 0 0 0 -2 2 Rumble, Darren D 1998-00 82 9 32 41 6 6 64 Rybovic, Lubomir LW 1996-97 1 0 0 0 0 0 0 Ryno, Johan LW 2007-08 12 3 4 7 3 8 Sarault, Yves LW 1999-00 62 17 26 43 9 77 17 7 4 11 8 32 Sasseville, Francois C 1998-99 3 0 0 0 0 2 Schastlivy, Petr LW 1999-02 120 48 39 87 7 30 24 12 11 23 12 6 Schneekloth, Aaron D 2002-04 58 1 7 8 4 14 Shafranov, Konstantin RW 1999-00 24 3 8 11 0 15 Shannon, Darrin LW 1998-99 10 1 5 6 3 12 Sheahan, Riley C 2011-12 7 1 1 2 -2 0 Shockey, Jonathan D 2001-02 6 0 1 1 1 0 7 Simon, Ben LW 2001-04 96 20 19 39 7 33 11 2 2 4 -2 0															
Rudkowsky, Cody G 2007-08 2 0 0 0 0 0 0 0 0 0 0 0 0 0 0 0 0 0 0										8	1	3	4	1	43
Ruid, J.C. LW 2001-02 3 0 0 0 -2 2 Rumble, Darren D 1998-00 82 9 32 41 6 64 Rybovic, Lubomir LW 1996-97 1 0 0 0 0 0 0 0 Ryno, Johan LW 2007-08 12 3 4 7 3 8 Sarault, Yves LW 1999-00 62 17 26 43 9 77 17 7 4 11 8 32 Sasseville, Francois C 1998-99 3 0 0 0 0 0 2 Schastlivy, Petr LW 1999-02 120 48 39 87 7 30 24 12 11 23 12 6 Schneekloth, Aaron D 2002-04 58 1 7 8 4 14 Shafranov, Konstantin RW 1999-00 24 3 8 11 0 15 Shannon, Darrin LW 1998-99 10 1 5 6 3 12 Sheahan, Riley C 2011-12 7 1 1 2 -2 0 Shevalier, Jeff LW 1999-00 2 0 0 0 0 0 Shockey, Jonathan D 2001-02 6 0 1 1 0 7 Simon, Ben LW 2006-07 21 4 5 9 1 28 7 0 0 0 -2 9 Simon, Darry D 1996-98 84 5 15 20 13 383 5 1 2 3 4 35 Skarperud, Tim RW 2001-04 96 20 19 39 7 33 11 2 2 4 -2 0		G	2007-08	2	0		0		0						
Rumble, Darren D 1998-00 82 9 32 41 6 64 Rybovic, Lubomir LW 1996-97 1 0 0 0 0 0 Rybovic, Lubomir LW 1996-97 1 0 2 0 0 0 0 0 0 2 0 <td< td=""><td></td><td></td><td></td><td></td><td></td><td></td><td></td><td></td><td></td><td></td><td></td><td></td><td></td><td></td><td></td></td<>															
Rybovic, Lubomir LW 1996-97 1 0 0 0 0 0 0 Ryno, Johan LW 2007-08 12 3 4 7 3 8 8 7 7 3 8 8 9 77 17 7 4 11 8 32 Sasseville, Francois C 1998-99 3 0 0 0 0 2 Schastlivy, Petr LW 1999-00 120 48 39 87 7 30 24 12 11 23 12 6 Schneekloth, Aaron D 2002-04 58 1 7 8 4 14 Shafranov, Konstantin RW 1999-00 24 3 8 11 0 15 Shannon, Darrin LW 1998-99 10 1 5 6 3 12 Sheahan, Riley C 2011-12 7 1 1 2 -2 0 Shevaller, Jeff LW 1999-00 2 0 0 0 0 0 0 Shockey, Jonathan D 2001-02 6 0 1 1 0 7 Simon, Ben LW 2001-07 21 4 5 9 1 28 7 0 0 0 -2 9 Simon, Darcy D 1996-98 84 5 15 20 13 383 5 1 2 3 4 35 Skarperud, Tim RW 2001-04 96 20 19 39 7 33 11 2 2 4 -2 0															
Rýno, Johan LW 2007-08 12 3 4 7 3 8 Sarault, Yves LW 1999-00 62 17 26 43 9 77 17 7 4 11 8 32 Sasseville, Francois C 1998-99 3 0 0 0 0 2 Schastlivy, Petr LW 1999-02 120 48 39 87 7 30 24 12 11 23 12 6 Schastlivy, Petr LW 1999-02 120 48 39 87 7 30 24 12 11 23 12 6 Schneekloth, Aaron D 2002-04 58 1 7 8 4 14 Shafranov, Konstantin RW 1999-00 24 3 8 11 0 15 Sheannon, Darrin LW 1998-99 10 1 5 6 3 <td></td>															
Sarault, Yves LW 1999-00 62 17 26 43 9 77 17 7 4 11 8 32 Sasseville, Francois C 1998-99 3 0 0 0 0 2 2 -															
Sasseville, Francois C 1998-99 3 0 0 0 0 2 C Secondary Park Secondary Park </td <td></td> <td></td> <td></td> <td></td> <td></td> <td></td> <td></td> <td></td> <td></td> <td>17</td> <td>7</td> <td>1</td> <td>11</td> <td>Ω</td> <td>32</td>										17	7	1	11	Ω	32
Schastlivy, Petr LW 1999-02 120 48 39 87 7 30 24 12 11 23 12 6 Schneekloth, Aaron D 2002-04 58 1 7 8 4 14 14 14 14 14 12 12 12 14 15 18 14 14 14 14 14 14 14 14 14 14 14 14 15 14										17		-	- ' '	0	32
Schneekloth, Aaron D 2002-04 58 1 7 8 4 14 Shafranov, Konstantin RW 1999-00 24 3 8 11 0 15 Shannon, Darrin LW 1998-99 10 1 5 6 3 12 Sheahan, Riley C 2011-12 7 1 1 2 -2 0 Shevalier, Jeff LW 1999-00 2 0 0 0 0 Shockey, Jonathan D 2001-02 6 0 1 1 0 7 Simon, Ben LW 2006-07 21 4 5 9 1 28 7 0 0 -2 9 Simon, Darcy D 1996-98 84 5 15 20 13 383 5 1 2 3 4 35 Skarperud, Tim RW 2001-04 96 20 19 39 7 33 11 2 2 4 -2 0	Schastlivy, Petr									24	12	11	23	12	6
Shafranov, Konstantin RW 1999-00 24 3 8 11 0 15 Shannon, Darrin LW 1998-99 10 1 5 6 3 12 Sheahan, Riley C 2011-12 7 1 1 2 -2 0 Shevalier, Jeff LW 1999-00 2 0 0 0 0 Shockey, Jonathan D 2001-02 6 0 1 1 0 7 Simon, Ben LW 2006-07 21 4 5 9 1 28 7 0 0 -2 9 Simon, Darcy D 1996-98 84 5 15 20 13 383 5 1 2 3 4 35 Skarperud, Tim RW 2001-04 96 20 19 39 7 33 11 2 2 4 -2 0	Schneekloth, Aaron														
Sheahan, Riley C 2011-12 7 1 1 2 -2 0 Shevalier, Jeff LW 1999-00 2 0 0 0 0 0 Shockey, Jonathan D 2001-02 6 0 1 1 0 7 Simon, Ben LW 2006-07 21 4 5 9 1 28 7 0 0 0 -2 9 Simon, Darcy D 1996-98 84 5 15 20 13 383 5 1 2 3 4 35 Skarperud, Tim RW 2001-04 96 20 19 39 7 33 11 2 2 4 -2 0	Shafranov, Konstan				3	8		0							
Shevalier, Jeff LW 1999-00 2 0 0 0 0 0 5 0 2 9 1 28 7 0 0 0 -2 9 Simon, Darcy D 1996-98 84 5 15 20 13 383 5 1 2 3 4 35 Skarperud, Tim RW 2001-04 96 20 19 39 7 33 11 2 2 4 -2 0															
Shockey, Jonathan D 2001-02 6 0 1 1 0 7 Simon, Ben LW 2006-07 21 4 5 9 1 28 7 0 0 -2 9 Simon, Darcy D 1996-98 84 5 15 20 13 383 5 1 2 3 4 35 Skarperud, Tim RW 2001-04 96 20 19 39 7 33 11 2 2 4 -2 0															
Simon, Ben LW 2006-07 21 4 5 9 1 28 7 0 0 -2 9 Simon, Darcy D 1996-98 84 5 15 20 13 383 5 1 2 3 4 35 Skarperud, Tim RW 2001-04 96 20 19 39 7 33 11 2 2 4 -2 0															
Simon, Darcy D 1996-98 84 5 15 20 13 383 5 1 2 3 4 35 Skarperud, Tim RW 2001-04 96 20 19 39 7 33 11 2 2 4 -2 0										7	0	٨	0	2	۵
Skarperud, Ťim RW 2001-04 96 20 19 39 7 33 11 2 2 4 -2 0															
												_		_	-

				R	egula	r Seas	on				Playo	ffs		
Player Pos	ition	Seasons	GP	G	Ã	PTS	+/-	PIM	GP	G	Á	PTS	+/-	PIM
Smith, Adam	D	1998-99	5	0	0	0	-8	12						
Smith, Brendan	D	2010-12	120	22	44	66	9	214						
Smith, Dan	D	2006-07	80	1	10	11	13	97	7	0	1	1	-1	8
Smith, Darin	LW	1996-97	14	2	1	3	0	23						
Solari, Kelvin	LW	1996-97	1	0	0	0	-1	2						
Spezza, Jason	C	2001-02	0	0	0	0	0	0	3	1	0	1	1	2
Spiridonov, Maxim	RW	1997-99	41	11	17	28	0	12	3	0	0	0	0	0
Sryubko, Andrei	D	1999-00	28	0	1	1	-2	109	2	0	0	0	1	9
Stafford, Garrett	D	2007-09	139	22	67	89	-1	86	10	0	5	5	-1	4
Stewart, Bobby	C	2000-01	7	0	2	2	0	0						
Stokes, Ryan	D	2009-10	7	0	1	1	-1	11						
Straub, Brandon	RW	2010-11	53	3	2	5	-2	147						
Sullivan, Brian	RW	1997-98	54	12	7	19	0	49						
Syvret, Danny	D	2006-07	57	4	16	20	-5	16						
Szysky, Chris	RW	1998-02	150	25	24	49	14	242	27	2	6	8	6	72
Tallaire, Sean	RW	1997-99	77	13	17	30	-9	65						
Tardif, Jamie	RW	2006-11	316	78	76	154	-20	322	12	2	0	2	2	8
Tatar, Tomas	LW	2009-12	204	64	83	147	26	102						
Thomas, Mike	LW	2011-12	9	0	1	1	-2	15						
Tollefsen, Ole-Kristian	n D	2009-10	16	1	0	1	-1	44						
Torquato, Zack	C	2007-09	12	1	0	1	0	8						
Traverse, Patrick	D	1996-97	10	2	1	3	-1	10	2	0	1	1	0	2
Trboyevich, Dean	D	1996-98	96	3	6	9	-1	167	5	0	1	1	1	14
Tremblay, J.F.	D	2000-01	2	0	0	0	1	0						
Tucker, Travis	D	1997-99	12	0	0	0	-6	38						
Turple, Dan	G	2007-08	1	0	0	0	0	0						
Ulmer, Jeff	RW	2001-02	73	9	17	26	3	65	5	0	1	1	-3	11
Van Drunen, Dave	D	1999-04	280	9	30	39	70	366	35	0	2	2	5	58
Vandermeer, Peter	LW	2004-05	73	4	13	17	4	310						
Vasilevski, Alex	RW	1996-97	10	1	5	6	-1	43	5	0	1	1	0	19
Vasilyev, Andrei	LW	1998-99	59	21	27	48	-16	24						
Vauclair, Julien	D	2001-02	71	5	14	19	1	18	4	0	1	1	-1	4
Vicari, Dominic	G	2006-07	1	0	0	0	0	0						
Vigilante, John	F	2009-10	79	11	14	25	3	31						
Vilneff, Mark	D	1997-98	5	0	0	0	1	0						
Virtue, Terry	D	2005-06	12	1	1	2	2	33	16	0	8	8	-1	42
Voce, Tony	LW	2006-07	25	4	6	10	1	37	7	3	2	5	3	6
Wallace, Buddy	C	1999-00	4	0	1	1	3	4						
Walsh, Mike LV	N/RW	2006-10	47	6	1	7	-11	17						
Watt, Mike	LW	2006-07	1	0	0	0	0	0						
Weaver, Jason	LW	1997-99	54	4	6	10	0	84	2	0	1	1	0	0
White, Todd	C	2000-01	64	22	32	54	16	20	10	4	4	8	4	10
Whitecotton, Dustin	C	2001-03	10	1	0	1	5	10	1	0	0	0	0	0
Williams, Jason	C	2002-03	45	23	22	45	5	18	15	1	7	8	-6	16
Williams, Jeremy	RW	2009-10	77	32	31	63	-15	55						
Wilson, Clay	D	2005-06	60	10	27	37	17	40	16	0	3	3	3	8
Wilson, Landon	LW	2008-09	15	8	7	15	2	37						
Wong, Brandon	F	2009-10	3	0	1	1	0	0						
Wood, Derek	C	2000-01	6	1	1	2	-1	2						
Yule, Steve	D	1996-97	3	0	1	1	-1	9						

Griffins All-Time Goaltender Roster Regular Season

			T T	egular 5	eason							
Goalie	Seasons	GP	MIN	GAA	W	L	T/SOL	EN	SO	GA	SAVES	SPC
Alban, Chad	2000-01;0	2-03 5	257:05	1.63	3	1	0	0	1	7	106	0.938
Ayers, Mike	2004-05	1	19:57	6.02	0	0	0	0	0	2	6	0.75
Beaubien, Frederick		1	14:45	4.07	0	0	0	0	0	1	4	0.80
Berkhoel, Adam	2007-08	31	1697:07	2.93	10	14	4	3	1	83	657	0.88
Brown, David	2010-11	2	80:00	3.75	0	0	0	0	0	5	44	0.89
Chouinard, Mathie		53	2970:34	2.57	28	19	2	5	3	127	1126	0.89
Conklin, Ty	2011-12	12	724:31	2.40	8	4	0	1	0	29	314	0.91
Cyr, Ryan	2006-07	1	36:48	1.63	0	0	0	0	0	1	13	0.92
Daigle, Sylvain	2000-01 1999-01	1 88	60:00	5.00	0 55	1 17	0 10	0	0 9	5 181	29 2049	0.85
Fountain, Mike Gordon, Ian	1999-01	95	4855:22 4979:44	2.24 3.05	55 41	37	7	4	3	253	2155	0.91
Howard, Jimmy	2005-09	186	10659:17	2.67	90	73	11	11	14	475	4849	0.69
Hurme, Jani	1999-00	52	2948:21	2.07	29	15	4	2	4	107	1240	0.91
Joseph, Curtis	2003-04	1	60:00	1.00	1	0	0	0	0	107	20	0.92
1 '		2	93:27	0.64	1	0	1	0	0	1	32	0.93
Kochan, Dieter	1999-00	1	39:46	7.54	0	1	0	0	0	5	13	0.97
Koopmans, Logan	2005-06 1996-97	11			1	8	1	1	0	32	229	0.72
Lacher, Blaine			510:41	3.76								
Lajeunesse, Simon	2001-02	26	1533:38	2.11	13	7	5	0	3	54	588	0.91
Lalime, Patrick	1997-98	31	1749:17	2.61	10	10	9	4	2	76	853	0.91
Lambert, Judd	2000-01	3	148:02	3.65	0	3	0	0	0	9	55	0.85
Lamothe, Marc	2002-04	103	5972:42	2.10	54	34	13	3	10	209	2530	0.92
Larsson, Daniel	2008-10	93	4992:07	2.81	45	36	4	8	6	234	2224	0.90
Legace, Manny	2005-06	1	60:00	2.00	1	0	0	0	0	2	20	0.90
Little, Neil	1998-99	50	2739:56	3.15	18	21	5	3	3	144	1218	0.89
Liv, Stefan	2006-07	34	1893:08	3.01	15	15	2	3	2	95	812	0.89
MacDonald, Joey	2002-07;10		11784:31	2.44	109	77	11	19	20	479	5362	0.91
MacIntyre, Drew	2004-06	37	1729:10	2.78	15	12	0	4	1	80	718	0.90
Mazzoli, Pat	1996-97	5	168:39	3.56	2	0	0	0	0	10	88	0.89
McCollum, Tom	2009-12	82	4473:55	3.45	27	44	4	8	1	257	1967	0.88
Moss, Tyler	1996-97	15	715:05	2.94	5	6	1	3	0	35	328	0.90
Osgood, Chris	2005-06	3	179:44	3.34	2	1	0	1	0	10	75	0.88
Pearce, Jordan	2008-12	69	3626:28	3.18	24	26	6	4	2	192	1666	0.89
Prusek, Martin	2001-02	33	1903:22	1.83	18	8	5	4	4	58	772	0.93
Reddick, Pokey	1996-98	71	3820:04	2.62	35	19	10	4	6	167	1712	0.91
Rudkowsky, Cody	2007-08	2	14:17	8.40	0	1	0	0	0	2	9	0.81
Turple, Dan	2007-08	1	20:00	3.00	0	0	0	0	0	1	6	0.85
Vicari, Dominic	2006-07	1	23:04	10.40	0	1	0	0	0	4	3	0.42
•												
				Playo								
Goalie		easons	GP	MIN	GAA	W	L	EN	SO	GA	SAVES	SPC
Chouinard, Mathie		2000-02	3	134:46	1.78	1	1	1	0	4	58	0.93
Fountain, Mike		999-01	9	541:45	2.77	5	3	0	1	25	218	0.89
Gordon, Ian	1	996-99	3	119:20	3.52	0	2	2	0	7	53	0.88
	_							_	_			

30 1795:13

17 1028:02

19 1144:50

1

2

5 259:41

5

21:16

77:15

47:19

277:39

2.74

2.16

2.82

3.11

2.15

6.34

1.62

2.16

2.32

12 17 3

10

0

0 1 0

10 8

0 1

3 1

2 3

3

0

0

82

37

1

4

41

5

7

10

0

0

733 0.899

447

3 0.750

33 0.892

511

22 0.815

110

86 0.896

0.924

0.926

0.940

0.916

2005-09

1999-00

2001-02

1997-98

2002-04

2002-06

2004-06

2001-02

1996-98

Howard, Jimmy

Lalime, Patrick

Lamothe, Marc

MacDonald, Joey

MacIntyre, Drew

Prusek, Martin

Reddick, Pokey

Lajeunesse, Simon

Hurme, Jani

^{335:51} * In 2000-01, the IHL adopted overtime. Overtime losses and shootout losses were combined in a three-column standings format.

^{**} In 2004-05, the AHL adopted the shootout, eliminating ties.

Griffins Coaching Kistory

		Regular Season							Playoffs					
Season	Head Coach	Assistant Coaches	GP	W	L	T	OTL	SOL	PTS	PCT	GP	W	<u>L</u>	PCT
1996-97	Dave Allison	Curtis Hunt	82	40	30			12	92	0.561	5	2	3	0.400
1997-98	Dave Allison	Curtis Hunt	62	30	25			7	67	0.540				
	Bob McNamara	Curtis Hunt, Jeff Pyle	20	8	6			6	22	0.550	3	0	3	0.000
1998-99	Guy Charron	Curtis Hunt	82	34	40			8	76	0.463				
1999-00	Guy Charron	Curtis Hunt, Danton Cole Kelly Miller	, 82	51	22			9	111	0.677	17	10	7	0.588
2000-01*	Bruce Cassidy	Danton Cole	82	53	22		4	3	113	0.689	10	6	4	0.600
2001-02	Bruce Cassidy	Gene Reilly	80	42	27	11	0		95	0.594	5	2	3	0.400
2002-03	Danton Cole	Todd Nelson, Derek King	80	48	22	8	2		106	0.663	15	10	5	0.667
2003-04	Danton Cole	Greg Ireland, Derek King	80	44	28	8	0		96	0.600	4	0	4	0.000
2004-05*	* Danton Cole	Greg Ireland	48	24	22		1	1	50	0.521				
	Greg Ireland	Chris Cichocki	32	17	13		1	1	36	0.563				
2005-06	Greg Ireland	Jim Paek	80	55	20		1	4	115	0.719	16	8	8	0.500
2006-07	Greg Ireland	Jim Paek	80	37	32		6	5	85	0.531	7	3	4	0.429
2007-08	Mike Stothers	Jim Paek	80	31	41		2	6	70	0.438				
2008-09	Curt Fraser	Jim Paek	80	43	25		6	6	98	0.613	10	4	6	0.400
2009-10	Curt Fraser	Jim Paek	80	34	39		3	4	75	0.469				
2010-11	Curt Fraser	Jim Paek	80	36	34		2	8	82	0.512				
2011-12	Curt Fraser	Jim Paek	76	33	32		7	4	77	0.507				
TOTALS			1286	660	480	27	35	84		0.570	92	45	47	0.489

^{*} In 2000-01, the IHL adopted overtime. Overtime losses and shootout losses were combined in a three-column standings format.

Griffins Kead Coaching Records

		Regular Season							Playoffs				
Head Coach	Tenure	GP	W	L		OTL	SOL	PTS	PCT	GP	W	L	PCT
Dave Allison	6/27/96-3/3/98	144	70	55			19	159	0.552	5	2	3	0.400
Bob McNamara	3/3/98-7/8/98	20	8	6			6	22	0.550	3	0	3	0.000
Guy Charron	7/8/98-6/29/00	164	85	62			17	187	0.570	17	10	7	0.588
Bruce Cassidy	7/17/00-6/25/02	162	95	49	11	4	3	208	0.642	15	8	7	0.533
Danton Cole	6/26/02-2/10/05	208	116	72	16	3	1	252	0.606	19	10	9	0.526
Greg Ireland	2/10/05-6/15/07	192	109	65		8	10	236	0.615	23	11	12	0.478
Mike Stothers	7/18/07-6/18/08	80	31	41		2	6	70	0.438				
Curt Fraser	7/23/08-6/18/12	316	146	130		18	22	332	0.525	10	4	6	0.400
Jeff Blashill	6/25/12-present												

^{**} In 2004-05, the AHL adopted the shootout, eliminating ties.

Griffins All-Time Jersey Numbers

- 1 Conklin, Pearce, Turple, Rudkowsky, Liv, MacIntyre, Alban, Kochan
- Exelby, Atherton, Ference, Beckett, Amadio, Lebda, Rumble, Feasby, Frappier
- 3 Pyett, Hartigan, Syvret, C. Wilson, Insana, Vauclair, Plante, Pinfold, Brimanis, Vilneff
- 4 Ehrhardt, Ericsson, Dan Smith, Virtue, J. Adams, Groulx, E. Campbell, Gruden, J. Bouchard, Metcalfe, Rumble, Kruppke, LaFleur, DeSantis, Batyrshin, D. Simon
- 5 Sheahan, Hedden, Kindl, Norton, Kronwall, Angel, Jorde, Plante, W. Brookbank, Aldridge, Grimes, Tremblay, Brule, DaCosta, Kwiatkowski, McBain, Kenny, Kuparinen, Drevitch, Reid, McSween
- Almquist, Nyquist, Lepine, Landry, Rankin, Tollefsen, Kroll, Brett Peterson, Redenbach, Ritola, Ericsson, Martens, Knox, Shockey, S. Gagnon, Sryubko, Grimes, Tucker, LaFleur
- 7 B. Smith, Owens, Delmore, Stokes, Lemieux, Piche, Stafford, Goulet, Manlow, Picard, Skarperud, Shockey, Whitecotton, Bayrack, King, Hlushko
- Coetzee, Emmerton, Kinley, Hay, B. Simon, Naumenko, J. Nelson, Bonello, N. Robinson, Collins, Whitecotton, Hull, Richardson, Neil, Spiridonov, Jasecko
- Pare, Coetzee, McGrath, Kip Miller, Kopecky, King, Roberts, Goldmann, D. MacLean, Spiridonov, Tallaire, J. Nelson
- J. Johnson, Vigilante, Jozsa, Mueller, Walsh, Kindl, Radunske, MacLean, T. Robinson, Mowers, Giroux, Berens, Stewart, Kelly Miller, Karlander, Norris, Royer, Nedomansky, C. Johnson, McCann
- 11 Nestrasil, Thomas, Keefe, Rogers, Newbury, Leino, Gelech, Mursak, Kolanos, Sloan, Bonni, B. Adams, Boisvert, Millar, Hall, Szysky, Brent Peterson, Nedomansky, Ruchty, Maurice
- 12 Raedeke, R. Armstrong, McGrath, Rohlfs, Axelsson, Galvin, McDonell, Edwardson, Boisvert, Black, White, King, Kaminsky, Cornforth, Sullivan, Allison
- Nyquist, Mursak, Ryno, Voce, Lebda, Dobbin
- 14 Minard, Walsh, Raedeke, Gelech, Corazzini, Matt Hussey, DiCasmirro, Kip Miller, Lundbohm, Kevin Miller, Roest, Skarperud, Lojkin, Sasseville, Coles, Tallaire, C. Johnson, Darin Smith
- 15 Callahan, I. Filppula, Rissmiller, Helm, Emmerton, V. Filppula, Schneekloth, Knox, Luciuk, Martins, Sarault, Nolan, Coles, Manning, Corpse, Hachborn
- Piche, Oulahen, Panzer, J. Nelson, Hymovitz, 16 Cole, Solari, Cipruss, Gervais
- 17 Brunnstrom, Coetzee, Pare, Cullen, McGrath, T. Jackson, B. Kelly, R. Bouchard, Van Drunen, S. Brookbank, Szysky, Emmons, Shannon, Greig, Remackel
- Andersson, Ritola, Insana, Cameron, Vandermeer, Kopecky, Greenough, Chaulk, T. Nelson, Matzka, Plante, Gorovikov, Karlander, Bjork, Lindberg, Fair, Yule
- 19 Thomas, Amadio, Jeremy Williams, Abdelkader, Novotney, Grigorenko, Himelfarb, Skarperud, Schastlivy, Metropolit,
- 20 Fournier, Straub, Daavettila, Jeremy Williams, Haydar, Tardif, Plante, Burke, Helmer, Rivers, Boileau, Ulmer, Crowley, Shevalier, Wallace, Petrovicky, Boivin, Reddick

- Parkes, Daavettila, Wong, Lemieux, Engelhardt, Kinley, Langfeld, B. Kelly, Edwardson, Brisson, Whitecotton, Hocking, Ciernik, Bednar, Hnidy, Ramsay, Hurd
- Aubry, Owens, Ferraro, Delmore, Walsh, Chelios, Quincey, Legault, Ballantyne, Baxter, C. Kelly, Harrold, Gruden, Bicanek, Manning, Hankinson
- 23 Rufenach, Estoclet, Crosty, Tardif, Torquato, Karlander, Ellis, Collins, Murphy, Patterson, Vasilyev, Linden, Rybovic
- *24 Richards
- 25 Conner, Tardif, McCarty, Johansson, Barney, Barnes, Prusek, Blanchard, Maurice, Rivers, Oliver, Shafranov, Elick, Buckberger, Curtin, Fiebelkorn, Kordic, Weaver, Traverse, Muller, Blouin, Remackel
- Oslund, Meech, Lilja, Stokes, Andersson, 26 L. Wilson, Ritola, Keefe, Brooks, Hudler, Bala, Oliver, Pavlikovsky, Baseggio, Bullock, Vasilevski
- Tatar, Galvin, A. Gagnon, Keefe, Bootland, Van Drunen, Norris, Ashe, Trboyevich, B. Armstrong
- 28 Quine, Kolosov, Meech, T. Nelson, Butsayev, Leroux, A. Smith, Huffman
- 29 Ferraro, May, Galvin, Fojtik, Ryno, Parse, Walsh, J. Jackson, Keller, Hartlieb, Doig, Wood, Plante, Rachunek, Ramsay
- 30 McCollum, Vicari, Osgood, Joseph, Lajeunesse, Fountain
- MacDonald, Larsson, Berkhoel, Cyr, 31 Lambert, Little, Moss, Lacher
- Lashoff, Walsh, Watt, Hutchins, Bilotto, 32 Rennette, McCarthy, Eldred, Afanasenkov, Bayrack, Ciernik, Linden, Trboyevich
- 33 Janik, Howard, Karlander, Plante, Dolyny, Richardson, Gove, McSorley, C. MacLean, Frederick, Lavigne, Tucker
- Conklin, Brown, O'Leary, Moyer, Clark, J. Campbell, Bonello, Ayers, Parillo, N. Robinson, Clancy
- 35 McCollum, Koopmans, Legace, Lamothe, Daigle, Alban, Hurme, Beaubien, Gordon, Mazzoli 36
- Pearce 37 Torquato, Kip Miller, Baseggio
- 38 Demitra
- 39 Mursak
- 40 Lalime
- 42 Hackert, Himelfarb, Avery, J. Bouchard 43
- Rufenach, Meech, Downey, Insana, Eaton, 44 Myrvold, Kwiatkowski, T. Nelson, Marc
- 46 Charleston
- 49 Chouinard, Picard
- 57 **Bootland** 59 Groulx
- 61
- Dahlman 73
- Jason Williams N. Robinson, Demidov 77
- 79 Spezza, Ruid, S. Brookbank, Mason, Matzka
- 82 Kopecky
- Nylander

^{*} Retired Nov. 24, 2006

Griffins Team Records - Regular Season

ATTENDANCE

Largest Home Attendance, Season: Smallest Home Attendance, Season: Largest Home Attendance Average: Smallest Home Attendance Average: Largest Home Attendance, Game: Smallest Home Attendance, Game:

Most Points, Season: Fewest Points, Season: Most Home Points, Season: Fewest Home Points, Season: Most Road Points, Season: Fewest Road Points, Season:

WINS/LOSSES/TIES

Most Wins, Season: Fewest Wins, Season: Most Home Wins, Season: Fewest Home Wins, Season: Most Road Wins, Season: Fewest Road Wins, Season: Fewest Regulation Losses, Season: Most Regulation Losses, Season: Fewest Home Regulation Losses, Season: Most Home Regulation Losses, Season: Fewest Road Regulation Losses, Season: Most Road Regulation Losses, Season: Most Ties, Season: Fewest Ties, Season: Most Home Ties, Season: Fewest Home Ties, Season: Most Road Ties, Season: Fewest Road Ties, Season:

Highest Winning Percentage, Season:

Lowest Winning Percentage, Season:

Lowest Home Winning Percentage, Season: Highest Road Winning Percentage, Season: Lowest Road Winning Percentage, Season: OVERTIME (Since 2000-01) & SHOOTOUT (1996-01 and 2004-12) Most Games Decided in Overtime, Season: Fewest Games Decided in Overtime, Season: Most Home Games Decided in Overtime, Season:

Fewest Home Games Decided in Overtime, Season:

Most Road Games Decided in Overtime, Season:

Fewest Road Games Decided in Overtime, Season:

Highest Home Winning Percentage, Season:

Most Overtime Wins, Season: Fewest Overtime Wins, Season: Most Home Overtime Wins, Season: Fewest Home Overtime Wins, Season: Most Road Overtime Wins, Season: Fewest Road Overtime Wins, Season: Most Overtime Losses, Season: Fewest Overtime Losses, Season: Most Home Overtime Losses, Season: Fewest Home Overtime Losses, Season: Most Road Overtime Losses, Season: Fewest Road Overtime Losses, Season: Most Games Decided in Shootout, Season: Fewest Games Decided in Shootout, Season: Most Home Games Decided in Shootout, Season: Fewest Home Games Decided in Shootout, Season: Most Road Games Decided in Shootout, Season: Fewest Road Games Decided in Shootout, Season: Most Shootout Wins, Season:

Fewest Shootout Wins, Season:

443,284, 1996-97 261,907, 2005-06 10,811, 1996-97 6,548, 2005-06 10.834, 136 times (MR: 10/14/11 vs. Toronto) 2,177, 10/29/09 vs. Houston 115, 2005-06 (55-20-1-4) 70, 2007-08 (31-41-2-6) 65, 2000-01 (31-7-3) 40, 2009-10 (19-19-1-1), 2007-08 (18-18-1-3)

55, 2005-06 31, 2007-08 31, 2000-01

57, 2002-03 (26-9-3-2)

30, 2007-08 (13-23-1-3)

18, 2011-12, 2010-11, 2007-08

26, 2002-03 13, 2007-08 20, 2005-06 41, 2007-08 6, 2005-06 19, 2009-10 9, 2002-03 23, 2007-08 11, 2001-02 8, 2003-04, 2002-03 6, 2003-04

4, 2001-02 7, 2001-02 2, 2003-04 0.719 (55-20-1-4), 2005-06 0.438 (31-41-2-6), 2007-08

0.800 (30-6-1-3), 2005-06 0.500 (19-19-1-1), 2009-10 and (18-18-1-3), 2007-08

0.713 (26-9-3-2), 2002-03 0.375 (13-23-1-3), 2007-08

11, 2011-12 2, 2001-02 5, 2005-06 0, 2001-02 7, 2011-12

2, 2010-11, 2009-10, 2007-08, 2005-06,

2003-04, 2001-02

6, 2005-06, 2004-05, 2003-04, 2002-03

1, 2010-11, 2009-10, 2006-07

4, 2005-06, 2003-04 0, 2010-11, 2001-02 4, 2004-05, 2002-03 0. 2009-10. 2006-07 7, 2011-12

0, 2003-04, 2001-02

3, 2011-12, 2008-09 0, 2003-04, 2002-03, 2001-02

4, 2011,12 2006-07

0, 2005-06, 2004-05, 2003-04, 2001-02 19, 1999-00, 1997-98, 1996-97

8, 2011-12, 2009-10, 2000-01 9, 1996-97

4, 2011-12, 2009-10 12, 1997-98 2, 2000-01 10. 1999-00

4, 2011-12, 2009-10, 2007-08

Most Home Shootout Wins, Season: Fewest Home Shootout Wins, Season: Most Road Shootout Wins, Season: Fewest Road Shootout Wins, Season: Most Shootout Losses, Season: Fewest Shootout Losses, Season: Most Home Shootout Losses, Season: Fewest Home Shootout Losses, Season: Most Road Shootout Losses, Season: Fewest Road Shootout Losses, Season: Most Games Tied After Regulation, Season: Fewest Games Tied After Regulation, Season: Most Home Games Tied After Regulation, Season: Fewest Home Games Tied After Regulation, Season: Most Road Games Tied After Regulation, Season: Fewest Road Games Tied After Regulation, Season:

STREAKS

Consecutive Wins, Start of Season: Consecutive Losses, Start of Season: Consecutive Non-Wins, Start of Season: Longest Winning Streak:

Longest Home Winning Streak: Longest Road Winning Streak: Longest Unbeaten Streak:

Longest Home Unbeaten Streak: Longest Road Unbeaten Streak: Longest Point Streak:

Longest Home Point Streak: Longest Road Point Streak:

Longest Losing Streak (Regulation Only): Longest Home Losing Streak (Regulation Only):

Longest Road Losing Streak (Regulation Only): Longest Losing Streak (Regulation, OT or SO): Longest Home Losing Streak (Regulation, OT or SO):

Longest Road Losing Streak (Regulation, OT or SO): Longest Winless Streak: Longest Home Winless Streak: Longest Road Winless Streak:

Consecutive Games Decided in Regulation: Consecutive Home Games Decided in Regulation:

Consecutive Road Games Decided in Regulation: Consecutive Games Tied After Regulation:

Consecutive Home Games Tied After Regulation: Consecutive Road Games Tied After Regulation:

Consecutive Games Ending in a Tie: Consecutive Home Games Ending in a Tie: Consecutive Road Games Ending in a Tie:

Consecutive Games Scoring Goal: Consecutive Games Allowing Goal:

ONE-GOAL DECISIONS

Most One-Goal Decisions, Season: Most One-Goal Wins, Season:

Most One-Goal Losses, Season (inc. OT/SO):

SHUTOUTS

Most Shutouts Involved In, Season: Fewest Shutouts Involved In, Season: Most Shutouts, Season: Fewest Shutouts, Season: Most Home Shutouts, Season: Fewest Home Shutouts, Season: Most Road Shutouts, Season: Fewest Road Shutouts, Season: Most Games Shut-Out, Season: Fewest Games Shut-Out, Season: Most Home Games Shut-Out, Season:

Fewest Home Games Shut-Out, Season:

Most Road Games Shut-Out, Season: Fewest Road Games Shut-Out, Season: Consecutive Games Shutting-Out Opponent:

Consecutive Home Games Shutting-Out Opponent: Consecutive Road Games Shutting-Out Opponent:

5, 2006-07, 1999-00

2, 2011-12, 2010-11, 1997-98, 1996-97

5, 1999-00, 1996-97

0, 2007-08 13, 1997-98

2, 2004-05 7, 1996-97

1, 2009-10, 2004-05

8, 1997-98

1, 2005-06, 2004-05, 2000-01

20, 2008-09, 2006-07

12, 2009-10

12, 2008-09 4, 2001-02

12, 1997-98

4, 2003-04

5. 2004-05 2. 2002-03 3, 2002-03 (0-2-1-0)

11, 3/5/06-3/31/06

10, 1/23/04-2/27/04; 12/22/00-1/26/01

7, 10/16/04-12/3/04

14, 10/25/02-11/27/02 (11-0-3-0) 16, 1/9/04-2/27/04 (13-0-3-0) 8, 1/6/02-2/2/02 (5-0-3-0)

16, 10/25/02-11/30/02 (11-0-3-2) 16, 1/9/04-2/27/04 (13-0-3-0)

12, 4/5/02-11/30/02 (9-0-1-2) 7, twice (MR: 1/17/10-2/3/10)

7, three times (MR: 12/12/09-1/15/10)

7. 3/6/08-4/2/08

10, 10/28/07-11/23/07 (0-8-0-2) 8, 10/20/07-11/23/07 (0-7-0-1) 9, 1/5/98-2/7/98 (0-7-2)

10, 10/28/07-11/23/07 (0-8-0-2) 8, 10/20/07-11/23/07 (0-7-0-1)

9, 1/5/98-2/7/98 (0-7-2) 31, 4/6/01-12/9/01

24, 10/13/99-2/11/00 23, 3/1/09-12/13/09 5, 1/19/09-1/30/09

1/9/04-1/21/04 4, 2/15/98-3/7/98

2, three times (MR: 11/2/02-11/7/02)

n/a n/a

87, 4/4/08-10/10/09 76. 1/11/97-1/2/98

43, 2004-05, 1997-98

25, 2004-05

24, 1997-98

19, 2003-04

5, 2005-06 10, 2003-04 1, 2009-10

7, 2003-04 0, 1997-98

4, 2002-03 0, 2009-10 10, 2001-02

1, 2008-09, 2005-06, 2000-01

6, 2001-02

0, 2005-06, 2000-01 5, 2007-08, 2004-05, 2003-04

0, 2008-09, 2006-07

2, six times (MR: 12/20/08-12/21/08)

3, 12/30/06-1/10/07 2, 11/26/03-11/30/03

2, 11/17/10-11/19/10, 1/14/98-1/16/98

2, 11/10/10-11/19/10

2, 1/14/98-1/16/98

Consecutive Games Shut-Out By Opponent: Consecutive Home Games Shut-Out By Opponent: Consecutive Road Games Shut-Out By Opponent: Longest Shutout Streak: Longest Home Shutout Streak:

Longest Home Shutout Streak: Longest Road Shutout Streak:

GOALS

Most Goals For, Season: Fewest Goals For, Season: Most Goals Against, Season: Fewest Goals Against, Season: Most Goals For, Game:

Most Goals For, Home Game: Most Goals For, Road Game: Most Goals For, Loss: Most Goals Against, Game: Most Goals Against, Home Game:

Most Goals Against, Road Game: Most Goals Against, Win: Most Goals For, Period: Most Goals For, Home Period: Most Goals For, Road Period: Most Goals Against, Period: Most Goals Against, Road Period: Most Goals Against, Road Period:

Largest Margin of Victory, Game:

Largest Margin of Victory, Home Game: Largest Margin of Victory, Road Game:

Largest Margin of Defeat, Game:

Largest Margin of Defeat, Home Game: Largest Margin of Defeat, Road Game:

Most Goals, Both Teams, Game: Most Goals, Both Teams, Home Game: Most Goals, Both Teams, Road Game: Fastest Two Goals For:

Fastest Two Goals Against:

Fastest Goal For, Start of Game: Fastest Goal Against, Start of Game: Fastest Goal For, Start of Period: Fastest Goal Against, Start of Period:

POWER PLAY/SHORTHANDED GOALS

Highest Power Play Percentage, Season: Lowest Power Play Percentage, Season: Highest Penalty Killing Percentage, Season: Lowest Penalty Killing Percentage, Season: Most Power Play Goals For, Season: Fewest Power Play Goals For, Season: Most Power Play Goals Against, Season: Fewest Power Play Goals Against, Season: Most Power Play Goals For, Game:

Most Power Play Goals Against, Game: Most Power Play Goals For, Period: Most Power Play Goals Against, Period: Most Power Play Opportunities, Game:

Most Power Play Opportunities Against, Game: Most Shorthanded Goals For, Season: Fewest Shorthanded Goals For, Season: Most Shorthanded Goals Against, Season: Fewest Shorthanded Goals Against, Season: Most Shorthanded Goals For, Game: 184:07, 3/1/02-3/7/02 204:39, 12/26/06-1/12/07 204:54, 11/23/03-12/10/03 323, 2005-06 195, 2003-04 281, 1998-99 166, 2003-04 10, 11/27/10 at Chicago (10-8), 10/24/01 vs. Cincinnati (10-5) 10, 10/24/01 vs. Cincinnati (10-5) 10, 11/27/10 at Chicago (10-8) 6, 10/8/96 at Detroit (6-7 SOL) 10, 2/8/09 at Toronto (5-10) 8, 11/14/06 vs. Milwaukee (1-8), 12/31/96 vs. Cincinnati (4-8) 10, 2/8/09 at Toronto (5-10) 8, 11/27/10 at Chicago (10-8) 7, 11/27/10 at Chicago (2nd) 5, eight times (MR: 3/26/10 vs. Milwaukee, 3rd) 7, 11/27/10 at Chicago (2nd) 6, three times (MR: 12/31/09 vs. Hamilton, 2nd) 6, 12/31/09 vs. Hamilton (2nd) 6, 10/17/09 at San Antonio (1st), 4/5/06 at Cleveland (2nd) 8, 11/11/11 at Hamilton (8-0); 2/24/02 vs. Utah (9-1); 4/1/01 at Cleveland (8-0) 8, 2/24/02 vs. Utah (9-1) 8, 11/11/11 at Hamilton (8-0); 4/1/01 at Cleveland (8-0) 7, 11/14/06 vs. Milwaukee [1-8], 1/3/04 at Milwaukee (0-7); 3/22/98 at Cincinnati (1-8) 7, 11/14/06 vs. Milwaukee [1-8] 7, 1/3/04 at Milwaukee (0-7); 3/22/98 at Cincinnati (1-8) 18, 11/27/10 at Chicago (10-8) 15, 10/24/01 vs. Cincinnati (10-5) 18, 11/27/10 at Chicago (10-8) :07, 10/19/96 at Orlando (3rd), Darrin Smith, Ben Hankinson :07, 12/8/07 vs. Syracuse (1st), Andrew Murray, Jeffrey Szwez :08, 12/30/08 at Peoria, Jamie Tardif :09, 4/3/09 at Hamilton, Brock Trotter :08, 12/30/08 at Peoria (1st), Jamie Tardif :09, 4/3/09 at Hamilton (1st), Brock Trotter 21.8, 2005-06 12.5, 2006-07 87.0, 2003-04 80.1, 2009-10 120, 2005-06 49, 2011-12 96, 1997-98 50, 2003-04 5, 2/16/06 at Cleveland (5-8); 2/4/06 vs. Syracuse (5-9); 1/6/06 at Houston (5-10) 6, 12/2/05 at Peoria (6-9) 5, 1/6/06 at Houston (3rd, 5-6)

4, 4/5/06 at Cleveland (2nd, 4-7)

15, 3/25/07 at Toronto (3-15) 24, 2006-07

7, 1997-98

13, 1998-99

4, 2009-10, 2001-02

(2-13); 10/15/05 vs. Houston (1-13)

13, 4/9/06 at Rochester (3-13); 12/2/05 at Peoria

3, 2/16/07 vs. San Antonio, 10/17/98 at Michigan

Most Shorthanded Goals Against, Game:

Consecutive Games Scoring Power Play Goal: Consecutive Games Not Scoring Power Play Goal: Consecutive Games Allowing Power Play Goal: Consecutive Games Not Allowing Power Play Goal: Consecutive Opponent Power Plays Killed:

SHOTS

Most Shots For, Game: Fewest Shots For, Game: Most Shots For, Home Game: Fewest Shots For, Home Game: Most Shots For, Road Game: Fewest Shots For, Road Game: Most Shots Against, Game: Fewest Shots Against, Game: Most Shots Against, Home Game: Fewest Shots Against, Home Game: Most Shots Against, Road Game: Fewest Shots Against, Road Game: Most Shots For, Period: Fewest Shots For, Period: Most Shots For, Home Period: Fewest Shots For, Home Period: Most Shots For, Road Period: Fewest Shots For, Road Period: Most Shots Against, Period: Fewest Shots Against, Period: Most Shots Against, Home Period: Fewest Shots Against, Home Period: Most Shots Against, Road Period: Fewest Shots Against, Road Period:

ASSISTS

Most Assists, Season:

TOTAL POINTS (GOALS & ASSISTS) Most Points, Season:

PENALTIES

Most Penalties, Season:
Fewest Penalties, Season:
Most Minor Penalties, Season:
Fewest Minor Penalties, Season:
Most Major Penalties, Season:
Fewest Major Penalties, Season:
Most Misconducts, Season:
Fewest Misconducts, Season:
Fewest Game Misconducts, Season:
Fewest Game Misconducts, Season:

PENALTY MINUTES

Most Penalty Minutes, Season:
Fewest Penalty Minutes, Season:
Most Penalty Minutes, Game:
Most Penalty Minutes, Home Game:
Most Penalty Minutes, Road Game:
Most Opponent Penalty Minutes, Game:
Most Opponent Penalty Minutes, Home Game:
Most Opponent Penalty Minutes, Road Game:

2, 4/9/11 at Rockford (inc. 1 EN), 3/28/09 at Philadelphia, 10/27/06 vs. Toronto (inc. 1 EN), 1/4/06 at Hamilton (inc. 1 EN) 13, 2/24/06-3/23/06 11, 1/17/01-2/9/01 12, 2/4/05-3/5/05 11, 12/27/08-1/17/09 45, 11/15/03-12/10/03 58. 4/16/05 vs. San Antonio 10, 3/23/03 vs. Houston 58, 4/16/05 vs. San Antonio 10, 3/23/03 vs. Houston 51, 11/11/11 at Hamilton 14, 3/13/03 at Houston 53, 3/13/03 at Houston 12, twice (MR: 10/13/01 vs. Hershey) 49, 11/5/04 vs. Houston 12, 10/13/01 vs. Hershey 53, 3/13/03 at Houston 12, 3/31/00 at Houston 24, 3/19/11 vs. Rochester (1st) 0, 3/23/03 vs. Houston (3rd) 24, 3/19/11 vs. Rochester (1st)

23, twice (MR, 3/31/06 at Manitoba, 3rd) 1, 3/29/00 at Orlando (3rd)

25, 10/16/04 at Chicago (3rd) 0, 3/3/98 vs. Manitoba (3rd)

0, 3/23/03 vs. Houston (3rd)

22, three times (MR: 12/5/10 vs. San Antonio, 2nd)

0, 3/3/98 vs. Manitoba (3rd) 25, 10/16/04 at Chicago (3rd)

1, three times (MR: 11/16/08 at Milwaukee, 3rd)

550, 2005-06

873, 2005-06

761, 1997-98 434, 2008-09 656, 2005-06 369, 2011-12 117, 1996-97 21, 2008-09 44, 1996-97 3, 2006-07 14, 2000-01 0, 2008-09

2,321, 1996-97 963, 2008-09

112, 11/24/10 at Toronto 104, 4/11/98 vs. Quebec 112, 11/24/10 at Toronto

113, 10/22/96 at San Antonio 102, 2/10/01 vs. Utah

113, 10/22/96 at San Antonio

All-Time Penalty Shots

For Player	Goalie (Team)	Date	Period	Time	Resul
Michel Picard	Jordan Willis (MIC)	10/3/97	2	3:26	N
Michel Picard	David Littman (ORL)	12/5/97	2	1:41	Υ
Toni Dahlman	Wade Flaherty (UT)	2/24/02	1	2:02	Υ
Bryan Adams	Tyler Moss (MTB)	12/17/02	2	19:12	Υ
Mark Mowers	Seamus Kotyk (CLE)	2/9/03	2	2:48	N
Stacy Roest	Wade Flaherty (SAN)	3/8/03	3	8:36	N
Aaron Schneekloth	Dimitri Patzold (CLE)	12/10/03	2	6:30	N
Nathan Robinson	Brian Finley (MIL)	1/3/04	1	17:44	N
Kevin Miller	Tyler Moss (TOR)	3/17/04	2	4:49	N
Kip Miller	Chris Beckford-Tseu (PEO)	3/6/07	1	10:07	N
Eric Himelfarb*	Drew MacIntyre (MTB)	4/23/07	4	11:07	N
Darren Helm	Ondrej Pavelec (CHI)	1/26/08	2	13:53	Υ
Carl Corazzini	Adam Dennis (RCH)	3/21/08	3	18:55	N
Darren Helm	Jason Bacashihua (LEM)	10/11/08	1	8:00	N
Ryan Oulahen	Marek Schwarz (PEO)	11/8/08	2	9:03	Υ
Mattias Ritola	Al Montoya (SA)	10/18/09	3	18:43	N
Francis Pare	Josh Tordjman (SA)	12/9/09	2	10:18	Υ
lari Filppula	Atte Engren (MIL)	4/10/11	1	13:28	N
Trevor Parkes	Drew MacIntyre (RCH)	10/16/11	2	14:34	N
Chris Conner	Jeremy Smith (MIL)	11/19/11	2	5:25	N
Tomas Tatar	Jeremy Smith (MIL)	11/19/11	3	8:48	N
Francis Pare	Tyler Beskorowany (TEX)	3/13/12	3	12:50	N
Doug Janik	David Leggio (RCH)	4/10/12	4	1:46	Υ
Against					
Player (Team)	Goalie	Date	Period	Time	Resu
Brad Tapper (CHI)	Martin Prusek	10/19/01	3	1:10	N
ason Williams (CIN)	Martin Prusek	11/9/01	3	19:40	N
(yle Wanvig (HOU)	Simon Lajeunesse	12/29/01	3	8:26	N
limmy Roy (MTB)	Joey MacDonald	12/21/03	3	11:45	N
Brendan Yarema (CHI)*	Marc Lamothe	4/18/04	2	14:02	N
Tomas Phihal (CLE)	Joey MacDonald	11/20/04	1	11:30	N
Raymond Giroux (HOU)	Joey MacDonald	3/25/05	2	16:16	Υ
Brendan Brooks (PEO)	Joey MacDonald	12/2/05	3	16:31	N
Greg Mauldin (SYR)	Joey MacDonald	12/18/05	2	1:53	N
Lucas Lawson (HAM)	Joey MacDonald	1/4/06	1	19:26	Υ
Daniel Paille (RCH)	Jimmy Howard	3/25/06	3	8:40	N
Daniel Paille (RCH)	Logan Koopmans	4/9/06	2	5:01	N
Iohn Pohl (TOR)*	Drew MacIntyre	4/28/06	3	8:56	N
Trent Whitfield (PEO)	Jimmy Howard	2/18/07	3	10:30	N
Brett Engelhardt (TOR)	Stefan Liv	3/25/07	3	4:08	Υ
Tyler Doig (TOR)	Adam Berkhoel	3/5/08	2	19:18	N
.D. Corbin (LEM)	Jimmy Howard	3/8/08	2	11:44	N
Cyle Cumiskey (LEM)	Daniel Larsson	10/11/08	1	4:30	N
Kenndal McArdle (RCH)	Jimmy Howard	11/29/08	1	3:07	N
	Daniel Larsson	12/30/08	2	12:24	N
Chris Conner (PEO)			2	19:25	N
`	Daniel Larsson	12/26/09	2		
Brett Sterling (CHI)	Daniel Larsson Daniel Larsson	12/26/09 1/29/10	3	11:31	N
Brett Sterling (CHI) Brett Sterling (CHI)				11:31 17:25	N Y
Brett Sterling (CHI) Brett Sterling (CHI) Akim Aliu (RFD)	Daniel Larsson	1/29/10	3		
Brett Sterling (CHI) Brett Sterling (CHI) Akim Aliu (RFD) Spencer Machacek (CHI)	Daniel Larsson Tom McCollum	1/29/10 1/30/10	3 3	17:25	Υ
Brett Sterling (CHI) Brett Sterling (CHI) Akim Aliu (RFD) Spencer Machacek (CHI) Brandon Rogers (LE)	Daniel Larsson Tom McCollum Tom McCollum	1/29/10 1/30/10 4/10/10	3 3 2	17:25 8:16	Y N
Brett Sterling (CHI) Brett Sterling (CHI) Akim Aliu (RFD) Spencer Machacek (CHI) Brandon Rogers (LE) Kyle Beach (RFD)	Daniel Larsson Tom McCollum Tom McCollum Jordan Pearce	1/29/10 1/30/10 4/10/10 11/7/10	3 3 2 4	17:25 8:16 0:52	Y N N
Brett Sterling (CHI) Brett Sterling (CHI) Akim Aliu (RFD) Spencer Machacek (CHI) Brandon Rogers (LE) Kyle Beach (RFD) Travis Morin (TEX)	Daniel Larsson Tom McCollum Tom McCollum Jordan Pearce Jordan Pearce	1/29/10 1/30/10 4/10/10 11/7/10 11/26/10	3 3 2 4 1	17:25 8:16 0:52 2:22	Y N N
Brett Sterling (CHI) Brett Sterling (CHI) Akim Aliu (RFD) Spencer Machacek (CHI) Brandon Rogers (LE) Kyle Beach (RFD) Travis Morin (TEX) Christian Hanson (TOR)	Daniel Larsson Tom McCollum Tom McCollum Jordan Pearce Jordan Pearce Joey MacDonald	1/29/10 1/30/10 4/10/10 11/7/10 11/26/10 12/10/10	3 3 2 4 1	17:25 8:16 0:52 2:22 5:14	Y N N N
Brett Sterling (CHI) Brett Sterling (CHI) Akim Aliu (RFD) Spencer Machacek (CHI) Syencer Machacek (CHI) Kyle Beach (RFD) Travis Morin (TEX) Christian Hanson (TOR) Aaron Palushaj (HAM)	Daniel Larsson Tom McCollum Tom McCollum Jordan Pearce Jordan Pearce Joey MacDonald Joey MacDonald	1/29/10 1/30/10 4/10/10 11/7/10 11/26/10 12/10/10 12/22/10	3 3 2 4 1 1	17:25 8:16 0:52 2:22 5:14 17:38	Y N N N N
Brett Sterling (CHI) Brett Sterling (CHI) Akim Aliu (RFD) Brencer Machacek (CHI) Brandon Rogers (LE) Kyle Beach (RFD) Fravis Morin (TEX) Christian Hanson (TOR) Aaron Palushaj (HAM) Aaron Voros (TOR)	Daniel Larsson Tom McCollum Tom McCollum Jordan Pearce Jordan Pearce Joey MacDonald Joey MacDonald Jordan Pearce Jordan Pearce	1/29/10 1/30/10 4/10/10 11/7/10 11/26/10 12/10/10 12/22/10 2/4/11 3/23/11	3 3 2 4 1 1 1 3	17:25 8:16 0:52 2:22 5:14 17:38 15:28 8:50	Y N N N N N
Brett Sterling (CHI) Brett Sterling (CHI) Akim Aliu (RFD) Brandon Rogers (LE) Kyle Beach (RFD) Travis Morin (TEX) Christian Hanson (TOR) Aaron Palushaj (HAM) Ryan Flynn (MIL)	Daniel Larsson Tom McCollum Tom McCollum Jordan Pearce Jordan Pearce Joey MacDonald Jordan Pearce Jordan Pearce Jordan Pearce Jordan Pearce Jordan Pearce	1/29/10 1/30/10 4/10/10 11/7/10 11/26/10 12/10/10 12/22/10 2/4/11 3/23/11 4/10/11	3 3 2 4 1 1 1 3 1 3	17:25 8:16 0:52 2:22 5:14 17:38 15:28 8:50 4:10	Y N N N N N N
Brett Sterling (CHI) Brett Sterling (CHI) Akim Aliu (RFD) Brandon Rogers (LE) Kyle Beach (RFD) Travis Morin (TEX) Christian Hanson (TOR) Aaron Palushaj (HAM) Aaron Voros (TOR) Ryan Flynn (MIL) Justin Mercier (LE)	Daniel Larsson Tom McCollum Tom McCollum Jordan Pearce Jordan Pearce Joey MacDonald Joey MacDonald Jordan Pearce Jordan Pearce Jordan Pearce Jordan Pearce Joey MacDonald	1/29/10 1/30/10 4/10/10 11/7/10 11/26/10 12/10/10 12/22/10 2/4/11 3/23/11 4/10/11 11/2/11	3 3 2 4 1 1 1 3 1 3 3	17:25 8:16 0:52 2:22 5:14 17:38 15:28 8:50 4:10 18:11	Y N N N N N Y
Chris Conner (PEO) Brett Sterling (CHI) Brett Sterling (CHI) Akim Aliu (RFD) Spencer Machacek (CHI) Brandon Rogers (LE) Kyle Beach (RFD) Travis Morin (TEX) Christian Hanson (TOR) Aaron Palushaj (HAM) Aaron Voros (TOR) Ryan Flynn (MIL) Justin Mercier (LE) Mark Olver (LE) Greg Rallo (SA)	Daniel Larsson Tom McCollum Tom McCollum Jordan Pearce Jordan Pearce Joey MacDonald Jordan Pearce Jordan Pearce Jordan Pearce Jordan Pearce Jordan Pearce	1/29/10 1/30/10 4/10/10 11/7/10 11/26/10 12/10/10 12/22/10 2/4/11 3/23/11 4/10/11	3 3 2 4 1 1 1 3 1 3	17:25 8:16 0:52 2:22 5:14 17:38 15:28 8:50 4:10	Y N N N N N Y

^{*} Playoff game

Griffins Individual Records Regular Season

SEASON RECORDS

GOALS

Most Goals, Season:

Most Power Play Goals, Season: Most Shorthanded Goals, Season:

Most Game-Winning Goals, Season:

Most First Goals, Season:

Most Goals by a Center, Season:

Most Goals by a Right Wing, Season:

Most Goals by a Left Wing, Season:

Most Goals by a Defenseman, Season:

Goals per Game Avg.:

Most Hat Tricks:

Most Assists, Season:

Most Assists by a Center, Season: Most Assists by a Right Wing, Season:

Most Assists by a Left Wing, Season:

Most Assists by a Defenseman, Season: Assists per Game Avg.

POINTS

Most Points, Season:

Most Points by a Center, Season:

Most Points by a Right Wing, Season: Most Points by a Left Wing, Season:

Most Points by a Defenseman, Season:

Points per Game Avg.

PENALTY MINUTES

Most Penalty Minutes, Season:

Most Penalty Minutes by a Center, Season:

Most Penalty Minutes by a Right Wing, Season:

Most Penalty Minutes by a Left Wing, Season: Most Penalty Minutes by a Defenseman, Season:

SHOTS ON GOAL

Most Shots on Goal, Season:

Shots per game avg.

STREAKS

Consecutive Games Played:

Consecutive Games with a Goal:

Consecutive Games with an Assist:

Consecutive Games with a Point:

GOALS

Most Goals, Game:

Most Goals by a Defenseman, Game:

Most Power Play Goals, Game: Most Shorthanded Goals, Game:

ASSISTS

Most Assists, Game:

POINTS

Most Points, Game:

PLUS-MINUS

Highest Plus-Minus, Game:

PENALTY MINUTES

Most Penalty Minutes, Game:

56, Donald MacLean, 2005-06

21, Donald MacLean, 2005-06

5, Matt Ellis and Eric Himelfarb, 2006-07

12, Michel Picard, 1996-97

11, Mark Mowers, 2002-03

34, Jeff Nelson, 1996-97 34, Mark Mowers, 2002-03

56, Donald MacLean, 2005-06

16, Aris Brimanis, 1998-99

0.74, Donald MacLean, 2005-06

(56 goals in 76 games) 5, Donald MacLean, 2005-06

60, Jiri Hudler, 2005-06

55, Jeff Nelson, 1996-97

49, Darren Haydar, 2008-09

60, Jiri Hudler, 2005-06

44, Bryan Helmer, 2005-06

0.85, Kip Miller, 2001-02 (35 assists in 41 games)

101, Michel Picard, 1996-97

81, Glen Metropolit, 1998-99 81, Mark Mowers, 2002-03

101, Michel Picard, 1996-97

56, Bryan Helmer, 2005-06

1.37, Kip Miller, 2001-02 (56 points in 41 games)

390, Darryl Bootland, 2005-06

144, Kris Newbury, 2009-10

390, Darryl Bootland, 2005-06

364, Matt Ruchty, 1996-97 337, Wade Brookbank, 2001-02

274, Carl Corazzini, 2007-08 4.07, Jason Williams, 2002-03 (183 shots in 45 games)

161, Dave Van Drunen, 4/7/02-4/11/04

8, Donald MacLean, 2/25/06-3/14/06

8, Valtteri Filppula, 3/26/06-10/13/06

19, Donald MacLean, 1/6/06-2/18/06

GAME RECORDS

3, 46 times (MR: Joakim Andersson, 4/4/11 vs. Texas)

3, Logan Pyett, 2/27/11 at Hamilton 3, Joe Murphy, 10/16/01 at Cleveland

2, Chris Conner, 10/18/11 at Hamilton; Matt Ellis, 3/12/05 vs. Hamilton; Michel Picard, 4/15/00 at Cincinnati; Ed Patterson, 12/12/97 at Cleveland

5, Tomas Tatar, 11/27/10 at Chicago; Jiri Hudler, 2/16/06 at Cleveland; Chris Bala, 1/10/02 at Chicago

7, Tomas Tatar, 11/27/10 at Chicago (2-5—7)

+7, Tomas Tatar, 11/27/10 at Chicago

34, Kyle Quincey, 3/26/08 vs. Lake Erie

PERIOD RECORDS

GOALS

Most Goals, Period:

Most Power Play Goals, Period:

Most Shorthanded Goals, Period:

ASSISTS

Most Assists, Period:

POINTS

Most Points, Period:

PENALTY MINUTES

Most Penalty Minutes, Period:

3, Logan Pyett, 2/27/11 at Hamilton (2nd); Jeremy Williams, 4/10/10 at Chicago (3rd); Jamie Tardif, 3/3/07 at Syracuse (2nd); Tomas Kopecky, 2/16/06 at Cleveland (2nd); Petr Schastlivy, 11/17/01 vs. Milwaukee (2nd)

Namadkee (2nd) 2, Jeremy Williams, 3/5/10 vs. Manitoba (1st); Jamie Tardif, 10/25/09 vs. Abbotsford [3rd]; Landon Wilson, 11/1/08 vs. Milwaukee (2nd); Jonathan Ericsson, 11/24/06 vs. Chicago (2nd); Tomas Kopecky, 2/16/06 at Cleveland (2nd); Kent McDonell, 2/4/06 vs. Syracuse (1st); Jiri Hudler, 1/6/06 at Houston (3rd); Eric Himelfarb, 1/21/05 vs. Chicago (1st); Eric Manlow, 11/19/04 at Cleveland (1st); Petr Schastlivy, 12/7/01 vs. Chicago (1st); Joe Murphy, 10/16/01 at Cleveland (3rd); Derek King, 12/26/99 at Orlando (2nd); Travis Richards, 4/8/99 at Orlando (2nd)

2, Ed Patterson, 12/12/97 at Cleveland (2nd)

3, Tomas Tatar, 11/27/10 at Chicago (2nd);
Darren Haydar, 2/20/09 vs. Manitoba (2nd);
Evan McGrath, 1/31/09 vs. Rochester (3rd);
Jiri Hudler, 2/16/06 at Cleveland (3rd);
Tomas Kopecky, 11/18/05 vs. Cleveland (3rd);
Kip Miller, 11/17/01 vs. Milwaukee (2nd) and
10/16/01 at Cleveland (3rd); Derek King,
4/7/01 vs. Detroit (3rd); Slava Butsayev, 4/16/00 vs.
Detroit (3rd); Glen Metropolit, 4/2/99 vs. Chicago (3rd)

4, Tomas Tatar, 11/27/10 at Chicago (2nd, 1-3—4); Jiri Hudler, 1/6/06 at Houston (3rd, 2-2—4)

29, Kris Newbury, 12/12/09 vs. Milwaukee (2nd); Kyle Quincey, 3/26/08 vs. Lake Erie (2nd); Darryl Bootland, 4/9/06 at Rochester (1st) and 1/23/04 vs. San Antonio (3rd)

All-Time Overtime Goals - For

				<i>○</i> 7			
Danton Cole	4/21/97 at Orlando*	5-4	39:25	Blake Sloan	3/11/05 vs. Manitoba	3-2	0:30
Chris Szysky	4/30/00 at Cleveland*	4-3	13:02	Tomas Kopecky	3/23/05 at Milwaukee	4-3	1:59
Joel Kwiatkowski	12/7/00 vs. Cincinnati	5-4	3:10	Jiri Hudler	12/3/05 vs. Milwaukee	5-4	4:40
Todd White	12/15/00 at Cleveland	5-4	4:59	Donald MacLean	1/14/06 vs. Milwaukee	3-2	0:35
Petr Schastlivy	12/12/01 at Utah	2-1	0:22	Bryan Helmer	2/3/06 at Milwaukee	5-4	1:24
Josh Langfeld	3/22/02 at Milwaukee	4-3	2:39	Jiri Hudler	3/8/06 vs. Peoria	5-4	4:32
Travis Richards	10/25/02 at Rochester	2-1	3:08	Donald MacLean	3/18/06 vs. Toronto	4-3	2:59
Rob Collins	11/17/02 at Cincinnati	4-3	2:00	Bryan Helmer	3/31/06 at Manitoba	5-4	3:37
Dave Van Drunen	11/22/02 vs. San Antonio	3-2	4:34	Jiri Hudler	4/21/06 vs. Toronto*	6-5	42:21
Rob Collins	12/27/02 at Cincinnati	3-2	2:53	Matt Ellis	4/28/06 at Toronto*	2-1	20:11
Michel Picard	3/8/03 at San Antonio	4-3	1:07	Eric Manlow	5/9/06 at Manitoba*	5-4	6:38
Stacy Roest	3/20/03 vs. Manitoba	4-3	4:34	Kip Miller	3/31/07 vs. Chicago	2-1	4:06
Stacy Roest	4/28/03 vs. Chicago*	4-3	16:59	Matt Ellis	4/23/07 vs. Manitoba*	2-1	12:39
Stacy Roest	5/19/03 at Houston*	5-4	26:35	Tony Voce	4/27/07 vs. Manitoba*	4-3	4:20
Mark Mowers	5/21/03 vs. Houston*	2-1	5:12	Carl Corazzini	10/13/07 at Manitoba	4-3	1:51
Kevin Miller	10/11/03 at Chicago	3-2	1:02	Evan McGrath	4/12/08 vs. Manitoba	3-2	2:18
Kevin Miller	10/19/03 at Hamilton	4-3	4:16	Jason Jozsa	11/23/08 at lowa	5-4	1:20
Jiri Hudler	1/10/04 vs. Cleveland	4-3	2:27	Justin Abdelkader	1/21/09 vs. Toronto	3-2	3:03
Hugo Boisvert	1/16/04 vs. Chicago	4-3	2:44	Doug Janik	11/13/09 vs. Milwaukee	3-2	1:21
Kevin Miller	1/17/04 vs. St. John's	2-1	2:40	Jordan Owens	1/18/11 at Texas	4-3	3:11
Kory Karlander	2/20/04 vs. Hamilton	2-1	2:40	Landon Ferraro	11/29/11 at Toronto	4-3	4:11
Jiri Hudler	10/24/04 at San Antonio	4-3	0:28	Joakim Andersson	12/3/11 vs. Chicago	5-4	3:17
Eric Manlow	11/27/04 at Chicago	3-2	1:30	Brian Lashoff	1/7/12 at Abbotsford	2-1	3:59
Kip Miller	2/26/05 vs. San Antonio	2-1	1:33	Doug Janik	4/10/12 at Rochester	5-4	1:46
Darryl Bootland	3/5/05 at Chicago	3-2	0:24	_			
-	_						

All-Time Overtime Goals - Against

				<i>2</i> ₩
Don Biggs	4/22/98 vs. Cincinnati*	3-4	17:15	Jon Awe
Sean Berens	4/26/00 vs. Cleveland*	1-2	2:01	Brett Sterling
Steve Maltais	5/26/00 at Chicago*	3-4	17:34	Brian Willsie
Bubba Berenzw	veig 10/25/00 at Milwaukee	1-2	3:22	Robert Dietrich
Curtis Murphy	11/22/00 at Orlando	1-2	2:17	Jeremy Williams
Dean Sylvester	3/29/01 vs. Orlando	2-3	2:01	Justin Fletcher
Brad Lauer	4/4/01 at Utah	3-4	1:00	David Laliberte
Hugo Boisvert	5/3/01 vs. Orlando*	3-4	51:12	Andrew Archer
Brian Pothier	5/9/01 vs. Orlando*	3-4	7:06	Ryan White
Jeff Ulmer	11/28/02 at Binghamton	1-2	3:25	Jean-Michel Daous
J.P. Vigier	11/30/02 at Chicago	1-2	0:35	Brian Connelly
Tony Tuzzolino	5/12/03 vs. Houston*	2-3	5:29	Mario Bliznak
Derek MacKenz	zie 4/16/04 vs. Chicago*	3-4	0:58	Mathieu Beaudoin
Pierre-Marc Bou	chard 11/5/04 vs. Houston	3-4	2:44	Anthony Aiello
Carlo Colaiacov	o 3/2/05 vs. St. John's	2-3	2:29	Colby Robak
Ramzi Abid	12/31/05 vs. Chicago	3-4	4:44	Clay Wilson
Daniel Winnik	10/6/06 at San Antonio	4-5	3:18	Tyson Barrie
Cal O'Reilly	11/10/06 vs. Milwaukee	2-3	0:52	Danny Syvret
Joel Lundqvist	12/20/06 vs. Iowa	3-4	2:42	Bill Sweatt
Pat Leahy	12/29/06 at Milwaukee	1-2	3:00	Michael Forney
Mark Mancari	2/28/07 at Rochester	2-3	1:42	Philippe Dupuis
Cal O'Reilly	3/18/07 at Milwaukee	2-3	4:24	

e gours - u	yuusi		
Jon Awe	12/1/07 at Houston	3-4	1:30
Brett Sterling	12/22/07 vs. Chicago	3-4	4:39
Brian Willsie	10/11/08 at Lake Erie	3-4	1:18
Robert Dietrich	10/31/08 at Milwaukee	2-3	2:59
Jeremy Williams	12/5/08 vs. Toronto	2-3	1:43
Justin Fletcher	12/26/08 vs. Peoria	3-4	2:51
David Laliberte	1/9/09 vs. Philadelphia	3-4	2:22
Andrew Archer	1/19/09 at Rockford	1-2	1:44
Ryan White	4/22/09 vs. Hamilton*	3-4	2:42
Jean-Michel Daoust	2/13/10 at Houston	0-1	0:55
Brian Connelly	2/15/10 at Rockford	1-2	1:39
Mario Bliznak	3/6/10 vs. Manitoba	1-2	3:55
Mathieu Beaudoin	12/5/10 vs. San Antonio	2-3	2:35
Anthony Aiello	3/11/11 at Oklahoma City	5-6	0:36
Colby Robak	11/18/11 vs. San Antonio	4-5	0:30
Clay Wilson	12/21/11 vs. Abbotsford	3-4	0:52
Tyson Barrie	12/28/11 at Lake Erie	5-6	0:35
Danny Syvret	12/30/11 vs. Peoria	3-4	4:49
Bill Sweatt	2/15/12 at Chicago	3-4	0:18
Michael Forney	3/7/12 at Texas	4-5	2:03
Philippe Dupuis	4/7/12 at Toronto	2-3	0:45

^{*} Playoff game

Griffins All-Time Goaltending Records

STARTS/GAMES/MINUTES PLAYED

Most Starts, Season: Most Games Played, Season: Most Minutes Played, Season: Consecutive Starts, Season: Consecutive Games Played, Season:

WINS/LOSSES/TIES

Most Wins, Season:

Most Home Wins, Season:

Most Road Wins, Season: Most Regulation Losses, Season: Most Home Regulation Losses, Season:

Most Road Regulation Losses, Season: Most Overtime Wins, Season: Most Home Overtime Wins, Season:

Most Road Overtime Wins, Season: Most Overtime Losses, Season: Most Home Overtime Losses, Season: Most Road Overtime Losses, Season:

Most Shootout Wins, Season:

Most Home Shootout Wins, Season:

Most Road Shootout Wins, Season: Most Shootout Losses, Season: Most Home Shootout Losses, Season: Most Road Shootout Losses, Season: Most Ties, Season: Most Home Ties, Season: Most Road Ties, Season:

STREAKS

Longest Winning Streak: Longest Home Winning Streak:

(Single Season)

Longest Road Winning Streak: Longest Unbeaten Streak: Longest Home Unbeaten Streak: Longest Road Unbeaten Streak: Longest Point Streak: Longest Home Point Streaks:

(Single Season)

Longest Road Point Streak: Longest Losing Streak (Regulation Only): Longest Home Losing Streak (Regulation Only): Longest Road Losing Streak (Regulation Only):

Longest Losing Streak (Regulation, OT or SO): Longest Home Losing Streak (Regulation, OT or SO):

Longest Road Losing Streak (Regulation, OT or SO):

(Single Season) Longest Winless Streak: Longest Home Winless Streak:

Longest Road Winless Streak:

(Single Season)

64, Joey MacDonald, 2004-05 66, Joey MacDonald, 2004-05 3,754:40, Joey MacDonald, 2004-05 24, Joey MacDonald, 2/25/05-4/9/05 31, Joey MacDonald, 2/4/05-4/9/05

34, Joey MacDonald, 2004-05; Mike Fountain, 2000-01 19, Marc Lamothe, 2002-03; Mike Fountain, 2000-01 18, Joey MacDonald, 2004-05 28, Joey MacDonald, 2004-05 15, Joey MacDonald, 2004-05 17, Jimmy Howard, 2007-08 6, Joey MacDonald, 2004-05 2, Jimmy Howard, 2005-06; Joey MacDonald, 2004-05 and 2003-04; Marc Lamothe, 2003-04 and 2002-03 4, Joey MacDonald, 2004-05 5, Jimmy Howard, 2006-07 2, Jimmy Howard, 2008-09 and 2006-07 3, Jimmy Howard, 2006-07; Mike Fountain, 2000-01 6, Joey MacDonald, 2004-05; Jani Hurme, 1999-00 Jimmy Howard, 2007-08; Mike Fountain, 1999-00; Ian Gordon, 1998-99 5, Jani Hurme, 1999-00 10, Pokey Reddick, 1996-97 7, Pokey Reddick, 1996-97 6, Patrick Lalime, 1997-98 8, Marc Lamothe, 2002-03 5, Marc Lamothe, 2003-04 and 2002-03 4, Simon Lajeunesse, 2001-02

12, Jimmy Howard, 2/25/06-3/31/06 (Overall) 9, Daniel Larsson, 3/21/09-12/9/09; Jimmy Howard, 3/1/06-4/14/06; Mathieu Chouinard, 10/6/00-2/11/01 9, Jimmy Howard, 3/1/06-4/14/06; Mathieu Chouinard, 10/6/00-2/11/01 9, Joey MacDonald, 10/20/02-2/28/03 13, Marc Lamothe, 10/19/02-11/27/02 (9-0-4-0) 10, Marc Lamothe, 10/19/02-12/7/02 (7-0-3-0) 9, Joey MacDonald, 10/20/02-2/28/03 (9-0-0-0) 15, Marc Lamothe, 10/19/02-11/30/02 (9-0-4-2) (Overall) 13, Daniel Larsson, 10/26/08-2/20/09 (11-1-1); Mike Fountain, 2/20/00-12/13/00 (12-0-1) 13, Daniel Larsson, 10/26/08-2/20/09 (11-1-1, inc. OTL and SOL) 10, Jimmy Howard, 11/20/05-3/31/06 (9-0-0-1) 8, Tom McCollum, 12/18/09-2/26/10 7, Joey MacDonald, 11/26/04-1/15/05 5, Tom McCollum, 12/18/09-2/26/10; Jimmy Howard,

11, Tom McCollum, 12/18/09-3/13/10 (0-9-2) 7, Adam Berkhoel, 10/21/07-1/12/08 (0-5-0-2); Joey MacDonald, 11/26/04-1/15/05 (0-7-0) (Overall) 11, Tom McCollum, 12/18/09-10/10/10 (0-9-2) 10, Tom McCollum, 12/18/09-4/10/10 (0-8-2)

3/8/08-4/6/08; Ian Gordon, 1/5/98-2/6/98

11, Tom McCollum, 12/18/09-3/13/10 (0-9-2) 7, Adam Berkhoel, 10/21/07-1/12/08 (0-5-0-2); Joey MacDonald, 11/26/04-1/15/05 (0-7-0) (Overall) 11, Tom McCollum, 12/18/09-10/10/10/0-9-2)

10, Tom McCollum, 12/18/09-4/10/10 (0-8-2)

GOALS AGAINST

Most Goals Against, Season: Most Goals Against, Game:

Most Goals Against, Period: Lowest Goals Against Average, Season:

Most Saves, Season: Most Saves, Game: Most Saves, Home Game: Most Saves, Road Game:

Most Saves, Period:

Most Saves, Home Period: Most Saves, Road Period:

Highest Save Percentage, Season:

146, Jimmy Howard, 2007-08 8, Jordan Pearce, 11/27/10 at Chicago; Jimmy Howard, 12/17/06 at Milwaukee; Patrick Lalime, 3/22/98 at Cincinnati 6, Drew MacIntyre, 4/5/06 at Cleveland (2nd) 1.83, Martin Prusek, 2001-02

1,785, Joey MacDonald, 2004-05 52, Marc Lamothe, 3/13/03 at Houston 45, Drew MacIntyre, 11/5/04 vs. Houston 52, Marc Lamothe, 3/13/03 at Houston 24, Joey MacDonald, 10/16/04 at Chicago (3rd); Marc Lamothe, 3/13/03 at Houston (3rd) 21, Tom McCollum, 12/5/10 vs. San Antonio (2nd) 24, Joey MacDonald, 10/16/04 at Chicago (3rd); Marc Lamothe, 3/13/03 at Houston (3rd) 0.936, Joey MacDonald, 2003-04

All-Time Kat Tricks - For

Michel Picard Pavol Demitra Pavol Demitra Kevyn Adams Greg Bullock Glen Metropolit Petr Schastlivy Kevin Miller Kevin Miller Michel Picard Yves Sarault (4 goals) Todd White Slava Butsayev Derek King (4 goals) Joe Murphy Kip Miller Petr Schastlivy Chris Bala Tim Skarperud Jason Williams Nathan Robinson Kevin Miller Jiri Hudler Kip Miller Jiri Hudler

12/17/96 at Milwaukee (4-6 L) 1/14/97 at Chicago (7-1 W) 3/9/97 at Orlando (4-6 L) 3/15/97 vs. Kansas City (6-3 W) 2/13/98 at Michigan (7-5 W) 10/27/98 vs. Utah (4-0 W) 12/22/99 at Chicago (5-3 W) 2/11/00 vs. Houston (6-3 W) 3/24/00 vs. Milwaukee (5-3 W) 5/2/00 at Cleveland (4-1 W)* 5/19/00 at Cincinnati (10-1 W)* 2/11/01 vs. Houston (5-2 W) 4/1/01 at Cleveland (8-0 W) 4/21/01 vs. Cleveland (7-4 W)* 10/16/01 at Cleveland (5-3 W) 10/24/01 vs. Cincinnati (10-5 W) 11/17/01 vs. Milwaukee (4-0 W) 1/25/02 at Norfolk (7-1 W) 3/22/02 at Milwaukee (4-3 OTW) 1/31/03 at Milwaukee (4-3 W) 12/17/03 vs. San Antonio (4-1 W) 4/16/04 vs. Chicago (3-4 OTL)* 10/24/04 at San Antonio (4-3 OTW) 4/7/05 at San Antonio (7-4 W) 10/19/05 at San Antonio (6-3 W) 11/22/05 at Manitoba (4-2 W)

Donald MacLean Donald MacLean Donald MacLean Kent McDonell Tomas Kopecky Darryl Bootland Donald MacLean Matt Ellis Jamie Tardif Matt Ellis Mark Hartigan Darren McCarty Justin Abdelkader Francis Lemieux Francis Lemieux Darren Haydar Jamie Tardif Jeremy Williams Chris Minard Logan Pyett Francis Pare Chris Minard Chris Minard Chris Minard

12/22/05 vs. Hershey (6-4 W) 1/14/06 vs. Milwaukee (3-2 OTW) 1/18/06 vs. lowa (6-3 W) 2/4/06 vs. Syracuse (7-1 W) 2/16/06 at Cleveland (9-2 W) 3/8/06 vs. Peoria (5-4 OTW) 4/8/06 at Syracuse (6-0 W) 2/16/07 vs. San Antonio (5-2 W) 3/3/07 at Syracuse (3-5 L) 4/21/07 at Manitoba (4-1 W)* 11/9/07 at Rockford (5-6 SOL) 2/15/08 vs. Lake Erie (6-3 W) 10/26/08 vs. Norfolk (6-3 W) 12/19/08 vs. Milwaukee (6-3 W) 1/31/09 vs. Rochester (8-4 W) 2/27/09 at Syracuse (5-6 L) 10/25/09 vs. Abbotsford (6-1 W) 4/10/10 at Chicago (4-6 L) 1/28/11 vs. Rockford (5-2 W) 2/27/11 at Hamilton (5-2 W) 3/5/11 vs. Rochester (5-2 W) 2/12/12 vs. San Antonio (7-4 W) 2/24/12 vs. Lake Erie (6-1 W) 3/31/12 vs. Oklahoma City (6-2 W) 4/4/12 vs. Texas (4-2 W)

All-Time Kat Tricks - Against

Len Barrie Len Barrie Scott Thomas Dave Chyzowski John LeBlanc **Brett Harkins** Marty Flichel Todd White Gilbert Dionne Sean Berens Stan Drulia Mark Mowers Eric Boguniecki (4 goals) Scott Pearson Rob Kenny Dave Chyzowski J.P. Vigier Jonathan Cheechoo Jon Sim Steve Maltais

Greg Classen

Donald MacLean

10/22/96 at San Antonio (2-5 L) 11/2/96 vs. San Antonio (0-6 L) 12/31/96 vs. Cincinnati (4-8 L) 1/3/97 vs. Indianapolis (2-6 L) 1/22/97 vs. Fort Wayne (4-5 L) 12/18/97 at Cleveland (2-5 L) 2/13/98 at Michigan (7-5 W) 2/28/98 at Indianapolis (5-6 SOL) 3/22/98 at Cincinnati (1-8 L) 12/10/98 vs. Las Vegas (3-6 L) 1/15/99 at Detroit (5-4 SOW) 1/23/99 at Milwaukee (3-4 L) 2/17/99 at Fort Wayne (4-6 L) 4/2/99 vs. Chicago (7-6 SOW) 4/10/99 at Orlando (1-5 L) 1/28/00 at Kansas City (1-4 L) 5/6/01 at Orlando (3-5 L)* 12/8/01 at Cleveland (5-7 L) 12/14/01 at Utah (2-4 L) 4/15/02 vs. Chicago (1-5 L)*

11/2/02 vs. Milwaukee (3-3 T)

Wyatt Smith Derek MacKenzie Brad Leeb Joffrey Lupul **Brad Winchester** Mathias Tiarngvist Ryan Ramsay Jason Jaffray Jason Krog Andre Deveaux Rob Sirianni Jonathan Matsumoto David Desharnais **Brock Trotter** David Desharnais Krys Kolanos Mark Mancari Hugh Jessiman

Joakim Andersson

12/28/02 vs. Milwaukee (1-6 L) 4/23/04 at Chicago (2-8 L)* 12/8/04 at St. John's (5-4 W) 12/28/04 vs. Cincinnati (4-5 L) Roman Voloshenko (4 goals) 10/21/05 at Houston (3-7 L) 11/26/05 vs. Hamilton (5-6 SOL) 1/18/06 vs. Iowa (6-3 W) 2/23/07 at Peoria (4-3 SOW) 5/1/07 at Manitoba (1-4 L)* 1/16/09 vs. Manitoba (4-6 L) Tim Stapleton (4 goals) 2/8/09 at Toronto (5-10 L) 2/8/09 at Toronto (5-10 L) 3/28/09 at Philadelphia (4-7 L) 3/28/09 at Philadelphia (4-7 L) 4/3/09 at Hamilton (3-6 L) 1/9/10 at Hamilton (2-5 L) 2/19/10 vs. Hamilton (3-4 L) 10/28/11 vs. Abbotsford (1-5 L) 12/3/11 vs. Chicago (5-4 OTW) 12/28/11 at Lake Erie (5-6 OTL)

* Playoff game

SHUTOUTS

Most Shutouts, Season:

Most Home Shutouts, Season: Most Road Shutouts, Season: Longest Shutout Streak: Longest Shutout Streak, Home: Longest Shutout Streak, Road: Consecutive Games with a Shutout:

Consecutive Home Games with a Shutout: Consecutive Road Games with a Shutout:

6, Jimmy Howard, 2006-07; Joey MacDonald, 2003-04; Marc Lamothe, 2002-03; Mike Fountain, 2000-01; Pokey Reddick, 1996-97

5, Joey MacDonald, 2003-04; Pokey Reddick, 1996-97

3, Mike Fountain, 1999-00

153:58, Marc Lamothe, 11/7/02-11/16/02 242:18, Joey MacDonald, 1/16/04-2/20/04 204:54, Marc Lamothe, 11/23/03-12/10/03

2, Daniel Larsson, 12/21/08-12/27/08; Jimmy Howard, 12/31/06-2/9/07; Joey MacDonald, 2/13/04-2/14/04; Marc Lamothe, 11/12/02-11/15/02; Martin Prusek, 11/17/01-11/21/01; Jani Hurme, 1/13/00-1/20/00

4/2/03 at Utah (2-0 W)

3, Joey MacDonald, 1/23/04-2/14/04

2, Marc Lamothe, 11/26/03-11/30/03

All-Time Shutouts - For

Joey MacDonald (34)

	Pokey Reddick (30 saves)	10/5/96 at Indianapolis (1-0 W)
	Pokey Reddick (20)	10/24/96 vs. Michigan (2-0 W)
	Pokey Reddick (32)	11/15/96 vs. Cleveland (2-0 W)
	Pokey Reddick (28)	12/26/96 vs. Detroit (7-0 W)
	Pokey Reddick (30)	1/10/97 vs. Utah (1-0 W)
	Pokey Reddick (26)	3/28/97 vs. Indianapolis (0-1 SOL)
	Patrick Lalime (29)	12/14/97 at Quebec (0-1 SOL)
	lan Gordon (26)	1/3/98 at Cincinnati (2-0 W)
	Patrick Lalime (33)	4/8/98 at Cleveland (3-0 W)
	Ian Gordon (33)	10/9/98 vs. Kansas City (2-0 W)
	Neil Little (38)	10/27/98 vs. Utah (4-0 W)
	Ian Gordon (29)	11/7/98 vs. Milwaukee (5-0 W)
	Neil Little (41)	12/26/98 at Michigan (4-0 W)
	Neil Little (22)	4/18/99 at Detroit (1-0 SOW)
	Jani Hurme (25)	11/12/99 vs. Milwaukee (5-0 W)
	Jani Hurme (27)	12/8/99 vs. Cleveland (1-0 W)
	Jani Hurme (36)	1/13/00 vs. Cincinnati (4-0 W)
	Jani Hurme (27)	1/20/00 vs. Michigan (5-0 W)
	Mike Fountain (39)	2/1/00 at Cincinnati (1-0 W)
	Mike Fountain (34)	3/3/00 at Cleveland (3-0 W)
	Mike Fountain (12)	3/31/00 at Houston (1-0 W)
	Jani Hurme (19)	4/27/00 vs. Cleveland (2-0 W)*
	Chad Alban (20)	10/21/00 vs. Orlando (1-0 W)
	Mike Fountain (26)	11/25/00 vs. Cincinnati (3-0 W)
	Mike Fountain (39)	12/8/00 at Milwaukee (4-0 W)
	Mathieu Chouinard (18)	1/12/01 vs. Detroit (1-0 W)
	Mike Fountain (36)	1/17/01 vs. Manitoba (1-0 SOW)
	Mike Fountain (17)	2/21/01 vs. Cincinnati (5-0 W)
	Mike Fountain (25)	4/1/01 at Cleveland (8-0 W)
	Mike Fountain (18) Mike Fountain (32)	4/7/01 vs. Detroit (6-0 W) 4/25/01 at Cleveland (3-0 W)*
	Mathieu Chouinard (12)	10/13/01 vs. Hershey (2-0 W)
	Martin Prusek (27)	11/17/01 vs. Milwaukee (4-0 W)
	Martin Prusek (27)	11/21/01 at Wilkes-Barre/Scranton (3-0 W
	Simon Lajeunesse (23)	1/20/02 at Chicago (1-0 W)
	Simon Lajeunesse (15)	1/29/02 vs. Milwaukee (4-0 W)
	Mathieu Chouinard (24)	2/9/02 vs. Hamilton (1-0 W)
	Martin Prusek (13)	2/15/02 vs. Hamilton (1-0 W)
	Simon Lajeunesse (26)	3/2/02 vs. Milwaukee (1-0 W)
	Martin Prusek (30)	3/6/02 at Houston (0-0 T)
	Martin Prusek (17)/	4/19/02 at Chicago (3-0 W)*
	Simon Lajeunesse (0)	g. (2 - 11)
	Marc Lamothe (15)	11/12/02 vs. Manitoba (4-0 W)
	Marc Lamothe (34)	11/15/02 vs. Houston (3-0 W)
	Marc Lamothe (30)	12/21/02 at Cleveland (1-0 W)
	Joey MacDonald (33)	1/17/03 vs. Cincinnati (3-0 W)
	Marc Lamothe (32)	1/28/03 vs. Houston (7-0 W)
	Joey MacDonald (28)	2/23/03 at Houston (6-0 W)
	Marc Lamothe (26)	3/15/03 at San Antonio (2-0 W)
\	Marc Lamothe (32)	3/30/03 vs. Hershey (2-0 W)

Marc Lamothe (26) 5/2/03 at Chicago (2-0 W)* Marc Lamothe (17) 11/26/03 at Chicago (3-0 W) Marc Lamothe (35) 11/30/03 at Cincinnati (2-0 W) Marc Lamothe (29) 12/26/03 vs. Cincinnati (3-0 W) Joey MacDonald (26) 1/23/04 vs. San Antonio (5-0 W) Marc Lamothe (30) 2/4/04 vs. Cincinnati (1-0 W) 2/13/04 vs. Manitoba (4-0 W) Joey MacDonald (22) Joey MacDonald (35) 2/14/04 vs. Houston (3-0 W) Joev MacDonald (33) 2/26/04 vs. Utah (2-0 W) Joey MacDonald (26) 3/13/04 vs. Cincinnati (1-0 W) Joey MacDonald (39) 4/4/04 at Toronto (6-0 W) Joey MacDonald (20) 10/26/04 vs. Rochester (4-0 W) Joey MacDonald (23) 11/12/04 vs. Houston (1-0 W) Joey MacDonald (33) 11/20/04 vs. Cleveland (5-0 W) Joey MacDonald (32) 12/3/04 at Milwaukee (1-0 W) Drew MacIntyre (26) 1/9/05 at Cleveland (4-0 W) Joey MacDonald (22) 3/29/05 vs. Cleveland (5-0 W) Jimmy Howard (23) 12/21/05 at Milwaukee (5-0 W) Joev MacDonald (23) 2/10/06 vs. Philadelphia (4-0 W) 2/22/06 at Rochester (4-0 W) Joey MacDonald (33) Jimmy Howard (31) 4/8/06 at Syracuse (6-0 W) 11/3/06 vs. Manitoba (4-0 W) Jimmy Howard (23) Stefan Liv (24) 12/30/06 vs. Hamilton (2-0 W) Jimmy Howard (32) 12/31/06 vs. Rochester (3-0 W) Stefan Liv (28) 1/10/07 vs. Peoria (3-0 W) Jimmy Howard (28) 2/9/07 at Iowa (4-0 W) Jimmy Howard (25) 2/24/07 vs. Hamilton (1-0 SOW) Jimmy Howard (26) 3/9/07 at Omaha (1-0 W) Jimmy Howard (29) 4/6/07 vs. Toronto (4-0 W) Jimmy Howard (22) 12/2/07 at Milwaukee (1-0 W) Jimmy Howard (26) 12/7/07 vs. Syracuse (2-0 W) Adam Berkhoel (18) 2/23/08 vs. Manitoba (1-0 W) Daniel Larsson (16) 11/11/08 vs. Houston (1-0 W) Daniel Larsson (29) 11/30/08 at Chicago (1-0 W) 12/20/08 vs. Milwaukee (2-0 W) Jimmy Howard (28) Daniel Larsson (38) 12/21/08 at Rochester (6-0 W) Daniel Larsson (23) 12/27/08 vs. Lake Erie (2-0 W) Jimmy Howard (24) 12/31/08 vs. lowa (6-0 W) Daniel Larsson (27) 1/10/09 vs. Philadelphia (4-0 W) Jimmy Howard (43) 1/24/09 vs. Quad City (1-0 SOW) Jimmy Howard (21) 4/5/09 at Rochester (3-0 W) Daniel Larsson (34) 10/29/09 vs. Houston (2-0 W) 10/15/10 at Manitoba (1-0 W) Joey MacDonald (25) Tom McCollum (23) 11/10/10 vs. Milwaukee (0-1 SOL) Jordan Pearce (36) 3/8/11 at Peoria (3-0 W) Joey MacDonald (31) 10/18/11 at Hamilton (3-0 W) Joey MacDonald (27) 11/2/11 vs. Lake Erie (3-0 W) Jordan Pearce (29) 11/11/11 at Hamilton (8-0 W) Joev MacDonald (21) 1/20/12 vs. Lake Erie (5-0 W)

All-Time Shutouts - Against

Bruce Racine (28 saves)	11/2/96 vs. San Antonio (0-6 L)	Tyler Moss (23)	3/1
Todd MacDonald (24)	1/25/97 at Cincinnati (0-3 L)	Dan Ellis (18)	3/2
Allan Bester (23)	3/11/97 at Orlando (0-4 L)	Frederic Cassivi (29)	4/2
Jimmy Waite (24)	3/28/97 vs. Indianapolis (0-1 SOL)	Kari Lehtonen (37)	4/1
Jeff Reese (1)/Rich Parent (19)	3/30/97 at Detroit (0-5 L)	Josh Harding (40)	11.
Ryan Bach (22)	11/25/97 vs. Houston (0-3 L)	Nolan Schaefer (28)	12
Tom Draper (22)	12/14/97 at Quebec (0-1 SOL)	Yann Danis (29)	12
Kevin Weekes (36)	12/29/97 vs. Fort Wayne (0-1 L)	Nolan Schaefer (33)	1/8
Jeff Reese (23)	1/5/98 at Detroit (0-2 L)	Tyler Moss (32)	1/2
Konstantin Simchuk (21)	1/14/98 at Las Vegas (0-2 L)	Alex Auld (18)	1/3
Philippe DeRouville (27)	1/16/98 at Utah (0-3 L)	Frederic Cassivi (39)	2/1
Allan Bester (23)	2/17/98 vs. Orlando (0-2 L)	Brian Finley (38)	3/6
David Littman (23)	10/29/98 at Orlando (0-4 L)	Tyler Moss (36)	3/1
Tyler Moss (30)	3/25/99 vs. Orlando (0-5 L)	Jean-Sebastien Aubin (20)	12
Andrei Trefilov (19)	4/18/99 at Detroit (1-0 SOW)	Pekka Rinne (36)	5/1
Mike O'Neill (34)	2/18/00 at Michigan (0-1 L)	Justin Pogge (49)	10
Marty Turco (34)	2/25/00 vs. Michigan (0-2 L)	Curtis McElhinney (39)	1/1
Jean-Marc Pelletier (26)	3/17/00 at Cincinnati (0-2 L)	Dov Grumet-Morris (36)	2/2
Ian Gordon (38)	5/4/00 vs. Cleveland (0-2 L)*	Drew MacIntyre (23)	4/1
Andrei Trefilov (32)	5/28/00 at Chicago (0-4 L)*	Justin Pogge (31)	12
Johan Hedberg (33)	1/17/01 vs. Manitoba (1-0 SOW)	Jaroslav Halak (22)	12
Jean-Marc Pelletier (30)	2/6/01 at Cincinnati (0-3 L)	Pekka Rinne (15)	1/2
Norm Maracle (16)	5/12/01 at Orlando (0-2 L)*	Tobias Stephan (32)	2/1
Wade Flaherty (32)	10/5/01 vs. Utah (0-3 L)	Adam Dennis (33)	2/1
Jan Lasak (32)	11/16/01 vs. Milwaukee (0-1 L)	Justin Pogge (24)	4/2
Ilja Bryzgalov (31)	12/28/01 at Cincinnati (0-3 L)	Matt Keetley (35)	1/2
Martin Brochu (37)	1/16/02 vs. Manitoba (0-4 L)	Matt Climie (25)	10
Jamie McLennan (26)	2/20/02 vs. Houston (0-2 L)	Peter Mannino (32)	1/2
Tom Askey (21)	3/1/02 vs. Rochester (0-1 L)	Barry Brust (22)	2/1
Jamie McLennan (27)	3/6/02 at Houston (0-0 T)	Cory Schneider (38)	3/2
Alfie Michaud (31)	3/15/02 at Manitoba (0-5 L)	Tyler Plante (37)	3/3
Tom Askey (26)	3/27/02 at Rochester (0-3 L)	Mark Dekanich (35)	11.
Tom Askey (36)	3/30/02 vs. Rochester (0-3 L)	Jason Bacashihua (29)	11.
Eric Fichaud (20)	12/13/02 vs. Hamilton (0-4 L)	Anton Khudobin (28)	11.
Seamus Kotyk (37)	2/9/03 at Cleveland (0-1 L)	Jake Allen (30)	1/1
Norm Maracle (20)	3/16/03 at Chicago (0-1 L)	Alec Richards (22)	1/8
Dimitri Patzold (19)	10/17/03 at Cleveland (0-2 L)	Leland Irving (22)	4/2
Travis Scott (22)	11/15/03 vs. San Antonio (0-2 L)	Leland Irving (27)	4/8
Tyler Moss (27)	12/19/03 at Manitoba (0-3 L)	Cedrick Desjardins (37)	12
Jason Bacashihua (37)	12/31/03 vs. Utah (0-1 L)	Nathan Lawson (25)	3/4
Brian Finley (32)	1/3/04 at Milwaukee (0-7 L)	Ben Scrivens (31)	3/1
Mike Smith (24)	1/30/04 at Utah (0-1 L)	, ,	

/17/04 vs. Toronto (0-6 L) 26/04 at Utah (0-4 L) /2/04 vs. Chicago (0-3 L) /18/04 vs. Chicago (0-1 L)* 1/6/04 vs. Houston (0-1 L) 2/18/04 vs. Cleveland (0-2 L) 2/31/04 vs. Hamilton (0-5 L) /8/05 at Cleveland (0-2 L) 26/05 at Edmonton (0-3 L) /31/05 at Manitoba (0-2 L) /19/05 at Cincinnati (0-3 L) 6/05 at Milwaukee (0-1 L) /18/05 vs. Edmonton (0-2 L) 2/14/05 at Toronto (0-5 L) /18/06 vs. Milwaukee (0-4 L)* 0/27/06 vs. Toronto (0-4 L) 12/07 vs. Omaha (0-4 L) 24/07 vs. Hamilton (1-0 SOW) /19/07 at Manitoba (0-1 L)* 2/27/07 at Toronto (0-2 L) 2/31/07 vs. Hamilton (0-1 L) 25/08 at Milwaukee (0-4 L) /1/08 at Iowa (0-3 L) 10/08 at Rochester (0-1 L) /2/08 at Toronto (0-2 L) 24/09 vs. Quad City (1-0 SOW) 0/15/09 at Texas (0-2 L) 29/10 vs. Chicago (0-3 L) /13/10 at Houston (0-1 OTL) /21/10 at Manitoba (0-4 L) /31/10 vs. Rochester (0-3 L) 1/10/10 vs. Milwaukee (0-1 SOL) 1/17/10 at Lake Erie (0-3 L) 1/19/10 vs. Houston (0-5 L) /1/11 vs. Peoria (0-2 L) /8/11 at Rockford (0-6 L) /2/11 at Abbotford (0-1 L) /8/11 vs. Abbotsford (0-6 L) 2/17/11 at Lake Erie (0-3 L) 4/12 at Hamilton (0-1 L) /16/12 vs. Toronto (0-2 L)

^{*} Playoff game

GRIFFINS ALL-TIME TOP TEN

	Games Played			Goals			Assists	
1.	Travis Richards	655	1.	Michel Picard	158	1.	Michel Picard	222
2.	Michel Picard	364	2.	Francis Pare	80	2.	Travis Richards	182
3.	Jamie Tardif	316	3.	Jamie Tardif	78	3.	Kip Miller	133
4.	Derek Meech	304	4.	Kip Miller	75	4.	Derek King	130
5.	Ryan Oulahen	302	5.	Derek King	73	5.	Jiri Hudler	114
6.	Francis Pare	295	6.	Darryl Bootland	72	6.	Francis Pare	113
7.	Darryl Bootland	293	7.	Matt Ellis	69	7.	Glen Metropolit	88
8.	Logan Pyett	288	8.	Jiri Hudler	65	8.	Jeff Nelson	87
9.	Matt Ellis	282	9.	Tomas Tatar	64	9.	Matt Ellis	84
10.	Dave Van Drunen	280	10.	Tomas Kopecky	63	10.	Tomas Tatar	83

GRIFFINS SINGLE-SEASON TOP TEN

	Games Pla	ayed			Goals				Assists			
1.	Todd Hlushko	*82	1998-99	1.	Donald MacLean	*56	2005-06	1.	Jiri Hudler	60	2005-06	
	Travis Richards	*82	1998-99	2.	Michel Picard	46	1996-97	2.	Jeff Nelson	55	1996-97	
	Kevyn Adams	*82	1996-97	3.	Jiri Hudler	36	2005-06		Michel Picard	55	1996-97	
	Jeff Nelson	*82	1996-97	4.	Mark Mowers	34	2002-03	4.	Glen Metropolit	53	1998-99	
	Michel Picard	*82	1996-97		Jeff Nelson	34	1996-97	5.	Michel Picard	52	2002-03	
6.	Danton Cole	81	1997-98	6.	Slava Butsayev	33	2000-01	6.	Derek King	51	2000-01	
	Ed Patterson	81	1997-98		Michel Picard	33	1999-00	7.	Valtteri Filppula	50	2005-06	
	Travis Richards	81	1997-98	8.	Jeremy Williams	32	2009-10	8.	Darren Haydar	49	2008-09	
	Todd Nelson	81	1996-97		Tomas Kopecky	32	2005-06	9.	Eric Manlow	48	2005-06	
10.	14 players tied	80			Michel Picard	32	2002-03		Stacy Roest	48	2002-03	
					Derek Kina	32	2000-01					

GRIFFINS YEAR-BY-YEAR LEADERS

	Games Played				ASSISTS	
2011-12	J. Johnson/Lashoff/Tatar	*76	Tomas Tatar	24	Conner/J. Johnson	37
2010-11	Francis Pare	80	Jamie Tardif	27	Ilari Filppula	44
2009-10	Logan Pyett	*80	Jeremy Williams	32	Janik/Jeremy Williams	31
2008-09	Darren Haydar	79	Darren Haydar	31	Darren Haydar	49
2007-08	Corazzini/Tardif	80	Carl Corazzini	24	Carl Corazzini	36
2006-07	Dan Smith	*80	Matt Ellis	26	Kip Miller	47
2005-06	Helmer/Manlow	*80	Donald MacLean	*56	Jiri Hudler	60
2004-05	Helmer/Lebda	80	Eric Manlow	21	Niklas Kronwall	40
2003-04	Boisvert/Van Drunen	*80	Kevin Miller	27	Michel Picard	37
2002-03	Campbell/Van Drunen	*80	Mark Mowers	34	Michel Picard	52
2001-02	David Hymovitz	*80	Petr Schastlivy	22	Kip Miller	35
2000-01	Chris Neil	78	Slava Butsayev	33	Derek King	51
1999-00	Ed Patterson	74	Michel Picard	33	Butsayev/Picard	35
1998-99	Hlushko/Richards	*82	Glen Metropolit	28	Glen Metropolit	53
1997-98	Cole/Patterson/Richards	81	Michel Picard	28	Michel Picard	41
1996-97	K. Adams/J. Nelson/ Picard	*82	Michel Picard	46	J. Nelson/Picard	55

^{*} Led League

GRIFFINS ALL-TIME TOP TEN

	Points			Plus/Minus			Penalty Minutes			
1.	Michel Picard	380	1.	Travis Richards	+131	1.	Darryl Bootland	1164		
2.	Travis Richards	238	2.	Derek King	+71	2.	Bruce Ramsay	781		
3.	Kip Miller	208	3.	Dave Van Drunen	+70	3.	Matt Ruchty	682		
4.	Derek King	203	4.	Slava Butsayev	+59	4.	Chris Neil	655		
5.	Francis Pare	193		Michel Picard	+59	5.	Greg Amadio	574		
6.	Jiri Hudler	179	6.	Todd Nelson	+53	6.	Travis Richards	502		
7.	Jamie Tardif	154	7.	Joel Kwiatkowski	+48	7.	Ryan Barnes	493		
8.	Matt Ellis	153	8.	Ivan Ciernik	+47	8.	Ed Patterson	457		
9.	Tomas Tatar	147	9.	Philippe Plante	+41	9.	Darcy Simon	383		
10.	Darryl Bootland	140	10.	Tomas Kopecky	+40	10.	Kyle Quincey	382		

GRIFFINS SINGLE-SEASON TOP TEN

	Points				Plus/M	inus			Penalty N	/linutes	
1.	Michel Picard	101	1996-97	1.	Ivan Ciernik	*+41	2000-01	1.	Darryl Bootland	390	2005-06
2.	Jiri Hudler	96	2005-06	2.	Slava Butsayev	+38	2000-01	2.	Matt Ruchty	364	1996-97
3.	Jeff Nelson	89	1996-97		Derek King	+38	2000-01	3.	Chris Neil	354	2000-01
4.	Donald MacLean	88	2005-06		Travis Richards	+38	2000-01	4.	Wade Brookbank	337	2001-02
5.	Michel Picard	84	2002-03	5.	Todd Nelson	*+36	1999-00	5.	Darryl Bootland	336	2004-05
6.	Derek King	*83	2000-01	6.	Travis Richards	+31	2002-03	6.	Darcy Simon	327	1996-97
7.	Mark Mowers	81	2002-03		Dave Van Drunen	+31	2002-03	7.	Peter Vandermeer	310	2004-05
	Glen Metropolit	81	1998-99	8.	Dave Roberts	+29	2000-01		Bruce Ramsay	310	1997-98
9.	Darren Haydar	80	2008-09		Michel Picard	+29	1999-00	9.	Bruce Ramsay	306	1996-97
10	Eric Manlow	73	2005-06		Travis Richards	+29	1999-00	10.	Chris Neil	301	1999-00

GRIFFINS YEAR-BY-YEAR LEADERS

	Points		Plus/Minus		Penalty Minutes	
2011-12	J. Johnson/Nyquist/Tatar	58	Doug Janik	+19	Garnet Exelby	177
2010-11	Ilari Filppula	64	Meech/Mursak	+17	Greg Amadio	230
2009-10	Jeremy Williams	63	Francis Pare	+19	Paul Crosty	170
2008-09	Darren Haydar	80	Francis Pare	+23	Aaron Downey	126
2007-08	Carl Corazzini	60	Galvin/Ritola	+10	Kyle Quincey	149
2006-07	Kip Miller	72	Dan Smith	+13	Darryl Bootland	222
2005-06	Jiri Hudler	96	Nate DiCasmirro	+27	Darryl Bootland	390
2004-05	Niklas Kronwall	53	Bryan Helmer	+11	Darryl Bootland	336
2003-04	Michel Picard	54	Danny Groulx	+20	Barnes/Bootland	175
2002-03	Michel Picard	84	Richards/Van Drune	n +31	Ryan Barnes	151
2001-02	Kip Miller	56	John Gruden	+24	Wade Brookbank	337
2000-01	Derek King	*83	Ivan Ciernik	*+41	Chris Neil	354
1999-00	Michel Picard	68	Todd Nelson	*+36	Chris Neil	301
1998-99	Glen Metropolit	81	Robert Petrovicky	+15	Jared Bednar	220
1997-98	Michel Picard	69	Glen Metropolit	+19	Bruce Ramsay	310
1996-97	Michel Picard	101	Don McSween	+17	Matt Ruchty	364

^{*} Led League

GRIFFINS ALL-TIME TOP TEN

	Power Play Goa	ls	Shorthanded Go		als		Game-Winning Goals		
1.	Michel Picard	40	1.	Matt Ellis	12	1.	Michel Picard	26	
2.	Kip Miller	26	2.	Eric Himelfarb	7	2.	Darryl Bootland	18	
3.	Derek King	25	3.	Kory Karlander	6	3.	Jiri Hudler	13	
	Eric Manlow	25		Michel Picard	6		Kevin Miller	13	
5.	Travis Richards	24	5.	Slava Butsayev	5	5.	Mark Mowers	12	
6.	Donald MacLean	23		Darren Helm	5		Petr Schastlivy	12	
7.	Jamie Tardif	22		Kip Miller	5	7.	Kip Miller	11	
8.	Jiri Hudler	19		Ryan Oulahen	5		Francis Pare	11	
9.	Kevin Miller	18		Ed Patterson	5	9.	Matt Ellis	10	
10.	Darryl Bootland	17		Jamie Tardif	5		Ed Patterson	10	
	Glen Metropolit	17					Nathan Robinson	10	
	Jeff Nelson	17					Tomas Tatar	10	

GRIFFINS SINGLE-SEASON TOP TEN

	Power Play Goals				Shorthan	oals	Game-Winning Goals				
1.	Donald MacLean	21	2005-06	1.	Matt Ellis	*5	2006-07	1.	Michel Picard	*12	1996-97
2.	Darren Haydar	16	2008-09		Eric Himelfarb	*5	2006-07	2	Kevin Miller	10	2003-04
3.	Eric Manlow	15	2005-06	3.	Matt Ellis	4	2004-05	3	Donald MacLean	*9	2005-06
	Kent McDonell	15	2005-06		Kory Karlander	*4	1998-99		Mark Mowers	9	2002-03
5.	Jeremy Williams	14	2009-10	5.	12 players tied	3		5	Jiri Hudler	7	2005-06
6.	Jeff Nelson	13	1996-97					6	Darryl Bootland	6	2006-07
7.	Carl Corazzini	12	2007-08						Darryl Bootland	6	2004-05
	Glen Metropolit	12	1998-99						Nathan Robinson	6	2003-04
	Michel Picard	12	1996-97						Michel Picard	6	2002-03
10.	Darryl Bootland	11	2005-06						Ivan Ciernik	6	2000-01
	Jiri Hudler	11	2005-06						Petr Schastlivy	6	1999-00
	Kevin Miller	11	2003-04						Glen Metropolit	6	1998-99
	Nathan Robinson	11	2003-04								
	Michel Picard	11	2002-03								

GRIFFINS YEAR-BY-YEAR LEADERS

	Power Play Goal	ls	Shorthanded Goa	als	Game-Winning Goals	
2011-12	J. Johnson/Nyquist	: 7	Conner/B. Smith	2	Ferraro/B. Smith	4
2010-11	Jamie Tardif	10	Jamie Tardif	3	Tomas Tatar	5
2009-10	Jeremy Williams	14	Logan Pyett	2	Patrick Rissmiller	4
2008-09	Darren Haydar	16	Darren Helm	3	Darren Haydar	5
2007-08	Carl Corazzini	12	Cullen/Helm	2	Carl Corazzini	5
2006-07	Ellis/Kip Miller	10	Ellis/Himelfarb	*5	Darryl Bootland	6
2005-06	Donald MacLean	21	Ellis/Wilson	3	Donald MacLean	*9
2004-05	Eric Manlow	10	Matt Ellis	4	Darryl Bootland	6
2003-04	Kevin Miller/N. Ro	binson 11	Boisvert/Kevin Miller	2	Kevin Miller	10
2002-03	Michel Picard	11	Stacy Roest	3	Mark Mowers	9
2001-02	Josh Langfeld	8	Kip Miller	3	Kip Miller/Schastlivy	5
2000-01	Derek King	10	Butsayev/King	3	Ivan Ciernik	6
1999-00	King/Kevin Miller	7	Butsayev/Picard	2	Petr Schastlivy	6
1998-99	Glen Metropolit	12	Kory Karlander	*4	Glen Metropolit	6
1997-98	Mark Greig	9	Greig/Patterson	2	Sean Tallaire	5
1996-97	Jeff Nelson	13	Kevyn Adams	3	Michel Picard	*12

137 * Led League

GRIFFINS ALL-TIME TOP TEN

	First Goals			Overtime G	oals		Unassisted Goals	
1.	Michel Picard	39	1.	Jiri Hudler	4	1.	Robert Petrovicky	10
2.	Darryl Bootland	14	2.	Kevin Miller	3		Michel Picard	10
	Matt Ellis	14	3.	Rob Collins	2	3.	Darren Helm	7
	Francis Pare	14		Bryan Helmer	2		Kip Miller	7
5.	Mark Mowers	13		Doug Janik	2	5.	Matt Ellis	6
	Jamie Tardif	13		Donald MacLean	2		Ryan Oulahen	6
7.	Derek King	12		Kip Miller	2		Jamie Tardif	6
	Jeff Nelson	12	8.	22 players tied	1	8.	Donald MacLean	5
	Travis Richards	12					Jan Mursak	5
10.	Kip Miller	11					Francis Pare	5
							Mattias Ritola	5

GRIFFINS SINGLE-SEASON TOP TEN

	First Goa	ls			Overtim	e G	ioals	Unassisted Goals			
1.	Mark Mowers	11	2002-03	1.	Kevin Miller	3	2003-04	1.	Donald MacLean	5	2005-06
2.	Darren Haydar	9	2008-09	2.	Bryan Helmer	2	2005-06		Robert Petrovicky	5	1999-00
	Michel Picard	9	1997-98		Jiri Hudler	2	2005-06		Robert Petrovicky	5	1998-99
	Jeff Nelson	9	1996-97		Donald MacLean	2	2005-06	4.	Darren Helm	4	2008-09
5.	Michel Picard	8	2002-03		Rob Collins	2	2002-03		Chris Bala	4	2001-02
	Michel Picard	8	1999-00	6.	28 players tied	1			Kip Miller	4	2001-02
	Michel Picard	8	1996-97						Michel Picard	4	1997-98
8.	Francis Pare	7	2010-11					8.	12 players tied	3	
	Jeremy Williams	7	2009-10								
	Matt Ellis	7	2006-07								

GRIFFINS YEAR-BY-YEAR LEADERS

	First Goals		Overtime Goals		Unassisted Goals	
2011-12	J. Johnson/Tatar	5	Four players tied	1	Conner/Nyquist/Lashoff	2
2010-11	Francis Pare	7	Jordan Owens	1	I. Filppula/Mursak	3
2009-10	Jeremy Williams	7	Doug Janik	1	Cory Emmerton	3
2008-09	Darren Haydar	9	Abdelkader/Jozsa	1	Darren Helm	4
2007-08	Corazzini/Hartigan	6	Corazzini/McGrath	1	Darren Helm	3
2006-07	Matt Ellis	7	Kip Miller	1	Ryan Oulahen	3
2005-06	Bootland/MacLean	6	Helmer/Hudler/MacLean	2	Donald MacLean	5
2004-05	Matt Ellis	4	Six players tied	1	Himelfarb/Sloan	2
2003-04	Groulx/King/Picard	5	Kevin Miller	3	Boisvert/Ellis	2
2002-03	Mark Mowers	11	Rob Collins	2	Boisvert/Kopecky	2
2001-02	Josh Langfeld	6	Langfeld/Schastlivy	1	Bala/Kip Miller	4
2000-01	Butsayev/Kip Miller/ Roberts	5	Kwiatkowski/White	1	Five players tied	2
1999-00	Michel Picard	8	n/a		Robert Petrovicky	5
1998-99	Glen Metropolit	5	n/a		Robert Petrovicky	5
1997-98	Michel Picard	9	n/a		Michel Picard	4
1996-97	Jeff Nelson	9	n/a		K. Adams/Demitra/Picard	3



GRIFFINS ALL-TIME TOP TEN

Shootout Goal	ls	Shootout Atte	mpts	Shootout Percentage (Min. 4 SOA)
 Travis Richards 	15	 Travis Richards 	42	1. Dave Roberts 1.000
2. Evan McGrath	12	2. Michel Picard	38	Todd Robinson 1.000
3. Tomas Kopecky	11	3. Evan McGrath	26	3. John Emmons 0.857
4. Glen Metropolit	9	Glen Metropolit	26	4. Joe Frederick 0.833
Michel Picard	9	5. Danton Cole	22	5. Josh Langfeld 0.600
6. Kip Miller	8	Tomas Kopecky	22	6. Valtteri Filppula 0.583
Jeff Nelson	8	7. Jiri Hudler	21	7. Pavol Demitra 0.571
8. Slava Butsayev	7	8. Slava Butsayev	18	Kip Miller 0.571
Valtteri Filppula	7	Derek King	18	Gustav Nyquist 0.571
Jiri Hudler	7	Francis Pare	18	10. Tomas Kopecky 0.500
				Jeff Nelson 0.500
				Jeremy Williams 0.500

GRIFFINS SINGLE-SEASON TOP TEN

Shootout Goals					Shootout Attempts				Shootout Percentage (Min. 3 SOA)			
	1.	Kip Miller	8	2006-07	1.	Travis Richards	16	1997-98	1.	Todd Robinson	1.000	2004-05
		Jeff Nelson	8	1996-97		Jeff Nelson	16	1996-97		Dave Roberts	1.000	2000-01
	3.	Valtteri Filppula	7	2005-06	3.	Glen Metropolit	15	1998-99	3.	John Emmons	0.833	1999-00
	4.	Tomas Kopecky	6	2005-06	4.	Jiri Hudler	14	2005-06		Joe Frederick	0.833	1998-99
		Slava Butsayev	6	1999-00		Tomas Kopecky	14	2005-06	5.	Louis-Marc Aubry	0.667	2011-12
		Glen Metropolit	6	1998-99		Slava Butsayev	14	1999-00		Kip Miller	0.667	2006-07
		Travis Richards	6	1996-97	7.	Derek King	13	1999-00		Tony Voce	0.667	2006-07
	8.	Seven players tied	5			Michel Picard	13	1999-00	8.	Tomas Kopecky	0.625	2004-05
						Andrei Vasilyev	13	1998-99	9.	Josh Langfeld	0.600	2006-07
						Mark Greig	13	1997-98	10.	Valtteri Filppula	0.583	2005-06
						Michel Picard	13	1996-97				
						Travis Richards	13	1996-97				

GRIFFINS YEAR-BY-YEAR LEADERS

	Shootout Goals	out Goals		mpts	Shootout Percentage (Min. 3 SOA)		
2011-12	Gustav Nyquist	4	Gustav Nyquist	7	Louis-Marc Aubry	0.667	
2010-11	Ilari Filppula	5	Ilari Filppula	11	Ilari Filppula	0.455	
2009-10	Jeremy Williams	4	Jeremy Williams	8	Jeremy Williams	0.500	
2008-09	Ville Leino	4	Ville Leino	10	Ville Leino	0.400	
2007-08	Carl Corazzini	4	Carl Corazzini	11	Evan McGrath	0.500	
2006-07	Kip Miller	8	Kip Miller	12	Kip Miller/Voce	0.667	
2005-06	Valtteri Filppula	7	Hudler/Kopecky	14	Valtteri Filppula	0.583	
2004-05	Tomas Kopecky	5	Eric Himelfarb	9	Todd Robinson	1.000	
2003-04	n/a		n/a		n/a		
2002-03	n/a		n/a		n/a		
2001-02	n/a		n/a		n/a		
2000-01	Dave Roberts	4	Derek King	5	Dave Roberts	1.000	
1999-00	Slava Butsayev	6	Slava Butsayev	14	John Emmons	0.833	
1998-99	Glen Metropolit	6	Glen Metropolit	15	Joe Frederick	0.833	
1997-98	Travis Richards	5	Travis Richards	16	Michel Picard	0.364	
1996-97	Jeff Nelson	8	Jeff Nelson	16	Pavol Demitra	0.571	

139 * Led League

GRIFFINS ALL-TIME TOP TEN

Shots		Shooting Percentage (Min. 135 Shots)
1. Michel Picard	1057	1. Donald MacLean 0.188
2. Travis Richards	995	2. Kip Miller 0.176
3. Jamie Tardif	832	3. Mark Mowers 0.175
4. Matt Ellis	828	4. Chris Neil 0.164
5. Francis Pare	699	5. Robert Petrovicky 0.163
6. Derek King	657	6. Valtteri Filppula 0.159
7. Darryl Bootland	550	7. Darren Haydar 0.157
8. Tomas Kopecky	532	8. Jeremy Williams 0.152
9. Ryan Oulahen	504	9. Michel Picard 0.149
10. Logan Pyett	503	10. Jeff Nelson 0.147
		Todd White 0.147

GRIFFINS SINGLE-SEASON TOP TEN

Shots	i		Shooting Percentage (Min. 100 Shots)
1. Carl Corazzini	*274	2007-08	1. Donald MacLean 0.207 2005-06
2. Donald MacLean	271	2005-06	2. Michel Picard 0.202 1999-00
3. Matt Ellis	256	2006-07	3. Joe Frederick 0.197 1998-99
4. Glen Metropolit	250	1998-99	4. Michel Picard 0.187 1996-97
5. Jamie Tardif	246	2007-08	5. Darryl Bootland 0.180 2005-06
Michel Picard	246	1996-97	6. Hugo Boisvert 0.175 2002-03
7. Mark Greig	244	1997-98	7. Jan Mursak 0.173 2009-10
8. Tomas Kopecky	243	2005-06	8. Francis Pare 0.171 2008-09
9. Jiri Hudler	242	2005-06	Petr Schastlivy 0.171 2001-02
Kent McDonell	242	2005-06	10. Kip Miller 0.168 2006-07

GRIFFINS YEAR-BY-YEAR LEADERS

	Shots		Shooting Percentage	2
			(Min. 100 Shots)	
2011-12	Tomas Tatar	224	Jamie Johnson	0.167
2010-11	Jamie Tardif	230	Ilari Filppula	0.150
2009-10	Jeremy Williams	210	Jan Mursak	0.173
2008-09	Darren Haydar	197	Francis Pare	0.171
2007-08	Carl Corazzini	*274	Mark Hartigan	0.144
2006-07	Matt Ellis	256	Kip Miller	0.168
2005-06	Donald MacLean	271	Donald MacLean	0.207
2004-05	Matt Ellis	231	Eric Manlow	0.132
2003-04	Michel Picard	185	Kevin Miller	0.166
2002-03	Michel Picard	231	Hugo Boisvert	0.175
2001-02	David Hymovitz	215	Petr Schastlivy	0.171
2000-01	Slava Butsayev	238	Ivan Ciernik	0.159
1999-00	Slava Butsayev	207	Michel Picard	0.202
1998-99	Glen Metropolit	250	Joe Frederick	0.197
1997-98	Mark Greig	244	Michel Picard	0.136
1996-97	Michel Picard	246	Michel Picard	0.187

^{*} Led League



GRIFFINS ALL-TIME TOP TEN

	Goalie Games Pla	yed	Minutes		Goals Against Avera (Min. 20 GP)	ge
1.	Joey MacDonald	210	 Joey MacDonald 	11784:31	1. Martin Prusek	1.83
2.	Jimmy Howard	186	2. Jimmy Howard	10659:17	2. Marc Lamothe	2.10
3.	Marc Lamothe	103	3. Marc Lamothe	5972:42	3. Simon Lajeunesse	2.11
4.	lan Gordon	95	4. Daniel Larsson	4992:07	4. Jani Hurme	2.18
5.	Daniel Larsson	93	5. Ian Gordon	4979:44	5. Mike Fountain	2.24
6.	Mike Fountain	88	6. Mike Fountain	4855:22	6. Joey MacDonald	2.44
7.	Tom McCollum	82	7. Tom McCollum	4473:55	7. Mathieu Chouinard	2.57
8.	Pokey Reddick	71	8. Pokey Reddick	3820:04	8. Patrick Lalime	2.61
9.	Jordan Pearce	69	9. Jordan Pearce	3626:28	9. Pokey Reddick	2.62
10.	Mathieu Chouinard	53	10. Mathieu Chouinar	d 2970:34	10. Jimmy Howard	2.67

GRIFFINS SINGLE-SEASON TOP TEN

	Goalie Games Played				Mir		Goals Against Average (Min. 15 GP)				
1.	Joey MacDonald	*66	2004-05	1.	Joey MacDonald	*3754:40	2004-05	1.	Martin Prusek	*1.83	2001-02
2.	Pokey Reddick	61	1996-97	2.	Marc Lamothe*	3438:09	2002-03	2.	Joey MacDonald	1.97	2003-04
3.	Marc Lamothe	*60	2002-03	3.	Pokey Reddick	3244:50	1996-97	3.	Marc Lamothe	2.06	2003-04
4.	Jimmy Howard	54	2007-08	4.	Jimmy Howard	3097:11	2007-08	4.	Mike Fountain	2.08	2000-01
5.	Daniel Larsson	53	2009-10	5.	Mike Fountain	*3004:39	2000-01	5.	Simon Lajeunesse	2.11	2001-02
6.	Mike Fountain	*52	2000-01	6.	Jani Hurme	2948:21	1999-00	6.	Marc Lamothe	2.13	2002-03
	Jani Hurme	52	1999-00	7.	Daniel Larsson	2839:47	2009-10	7.	Jani Hurme	2.18	1999-00
8.	Neil Little	50	1998-99	8.	Jimmy Howard	2776:13	2006-07	8.	Joey MacDonald	2.20	2002-03
9.	Jimmy Howard	49	2006-07	9.	Neil Little	2739:56	1998-99	9.	Joey MacDonald	2.29	2004-05
	lan Gordon 49 1997-98		10.	Jimmy Howard	2644:25	2008-09	10.	Mathieu Chouinard	2.48	2001-02	
									Pokey Reddick	2.48	1996-97

GRIFFINS YEAR-BY-YEAR LEADERS

	Goalie Games Pla	ayed	Minut	es	Goals Against Average (Min. 15 GP)		
2011-12	Tom McCollum	28	Tom McCollum	1580:12	Joey MacDonald	2.63	
2010-11	Jordan Pearce	44	Jordan Pearce	2452:26	Joey MacDonald	2.78	
2009-10	Daniel Larsson	53	Daniel Larsson	2839:47	Daniel Larsson	2.85	
2008-09	Jimmy Howard	45	Jimmy Howard	2644:25	Jimmy Howard	2.54	
2007-08	Jimmy Howard	54	Jimmy Howard	3097:11	Jimmy Howard	2.83	
2006-07	Jimmy Howard	49	Jimmy Howard	2776:13	Jimmy Howard	2.70	
2005-06	Jimmy Howard	38	Jimmy Howard	2141:28	Jimmy Howard	2.58	
2004-05	Joey MacDonald	*66	Joey MacDonald	*3754:40	Joey MacDonald	2.29	
2003-04	Marc Lamothe	43	Marc Lamothe	2534:33	Joey MacDonald	1.97	
2002-03	Marc Lamothe	*60	Marc Lamothe	*3438:09	Marc Lamothe	2.13	
2001-02	Martin Prusek	33	Martin Prusek	1903:22	Martin Prusek	*1.83	
2000-01	Mike Fountain	*52	Mike Fountain	*3004:39	Mike Fountain	2.08	
1999-00	Jani Hurme	52	Jani Hurme	2948:21	Jani Hurme	2.18	
1998-99	Neil Little	50	Neil Little	2739:56	Neil Little	3.15	
1997-98	lan Gordon	49	lan Gordon	2573:21	Patrick Lalime	2.61	
1996-97	Pokey Reddick	61	Pokey Reddick	3244:50	Pokey Reddick	2.48	

* Led League



GRIFFINS ALL-TIME TOP TEN

Wins			Shutouts			Saves	
1. Joey MacDonald	109	1.	Joey MacDonald	20	1.	Joey MacDonald	5362
2. Jimmy Howard	90	2.	Jimmy Howard	14	2.	Jimmy Howard	4849
3. Mike Fountain	55	3.	Marc Lamothe	10	3.	Marc Lamothe	2530
4. Marc Lamothe	54	4.	Mike Fountain	9	4.	Daniel Larsson	2224
5. Daniel Larsson	45	5.	Daniel Larsson	6	5.	lan Gordon	2155
6. Ian Gordon	41		Pokey Reddick	6	6.	Mike Fountain	2049
7. Pokey Reddick	35	7.	Jani Hurme	4	7.	Tom McCollum	1967
8. Jani Hurme	29		Martin Prusek	4	8.	Pokey Reddick	1712
9. Mathieu Chouinard	28	9.	Mathieu Chouinard	3	9.	Jordan Pearce	1666
10. Tom McCollum	27		lan Gordon	3	10	. Jani Hurme	1240
			Simon Lajeunesse	3			
			Neil Little	3			

GRIFFINS SINGLE-SEASON TOP TEN

	Wins				Shutouts		Saves					
1.	Joey MacDonald	34	2004-05	1.	Jimmy Howard	6	2006-07		1.	Joey MacDonald	1785	2004-05
	Mike Fountain	*34	2000-01		Joey MacDonald	6	2003-04		2.	Marc Lamothe	1469	2002-03
3.	Marc Lamothe	*33	2002-03		Marc Lamothe	6	2002-03		3.	Pokey Reddick	1436	1996-97
4.	Pokey Reddick	30	1996-97		Mike Fountain	6	2000-01		4.	Jimmy Howard	1421	2007-08
5.	Jani Hurme	29	1999-00		Pokey Reddick	6	1996-97		5.	Jimmy Howard	1286	2006-07
6.	Jimmy Howard	27	2005-06	6.	Daniel Larsson	5	2008-09		6.	Mike Fountain	1269	2000-01
7.	Daniel Larsson	23	2009-10		Joey MacDonald	5	2004-05		7.	Daniel Larsson	1260	2009-10
	lan Gordon	23	1997-98	8.	Jimmy Howard	4	2008-09		8.	Jani Hurme	1240	1999-00
9.	Daniel Larsson	22	2008-09		Marc Lamothe	4	2003-04	!	9.	Neil Little	1218	1998-99
	Joey MacDonald	22	2003-04		Martin Prusek	4	2001-02	1	0.	Jimmy Howard	1215	2008-09
					Jani Hurme	4	1999-00					

GRIFFINS YEAR-BY-YEAR LEADERS

	Wins		Shutouts		Saves	
2011-12	MacDonald/McCollum	11	Joey MacDonald	3	Tom McCollum	753
2010-11	Jordan Pearce	20	Three players tied	1	Jordan Pearce	1164
2009-10	Daniel Larsson	23	Daniel Larsson	1	Daniel Larsson	1260
2008-09	Daniel Larsson	22	Daniel Larsson	5	Jimmy Howard	1215
2007-08	Jimmy Howard	21	Jimmy Howard	2	Jimmy Howard	1421
2006-07	Jimmy Howard	21	Jimmy Howard	6	Jimmy Howard	1286
2005-06	Jimmy Howard	27	Howard/MacDonald	2	Jimmy Howard	927
2004-05	Joey MacDonald	34	Joey MacDonald	5	Joey MacDonald	1785
2003-04	Joey MacDonald	22	Joey MacDonald	6	Joey MacDonald	1087
2002-03	Marc Lamothe	*33	Marc Lamothe	6	Marc Lamothe	1469
2001-02	Martin Prusek	18	Martin Prusek	4	Martin Prusek	772
2000-01	Mike Fountain	*34	Mike Fountain	6	Mike Fountain	1269
1999-00	Jani Hurme	29	Jani Hurme	4	Jani Hurme	1240
1998-99	Neil Little	18	Neil Little	3	Neil Little	1218
1997-98	lan Gordon	23	Patrick Lalime	2	Ian Gordon	1127
1996-97	Pokey Reddick	30	Pokey Reddick	6	Pokey Reddick	1436

* Led League

GRIFFINS ALL-TIME TOP TEN

Save Percentage (Min. 20 GP)				Shootout Wins			Shootout Percentage (Min. 10 SOA)		
1.	Martin Prusek	0.930	1.	Jimmy Howard	16	1.	Drew MacIntyre	0.846	
2.	Marc Lamothe	0.924	2.	Ian Gordon	11	2.	Tyler Moss	0.800	
3.	Jani Hurme	0.921		Joey MacDonald	11	3.	lan Gordon	0.765	
4.	Mike Fountain	0.919	4.	Mike Fountain	7	4.	Mathieu Chouinard	0.727	
5.	Patrick Lalime	0.918	5.	Jani Hurme	6	5.	Jani Hurme	0.724	
	Joey MacDonald	0.918		Pokey Reddick	6	6.	Joey MacDonald	0.712	
7.	Simon Lajeunesse	0.916	7.	Daniel Larsson	4	7.	Jimmy Howard	0.696	
8.	Jimmy Howard	0.911		Jordan Pearce	4		Stefan Liv	0.696	
	Pokey Reddick	0.911	9.	Neil Little	3	9.	Daniel Larsson	0.676	
10.	Daniel Larsson	0.905		Stefan Liv	3	10). Mike Fountain	0.673	
				Tom McCollum	3				

GRIFFINS SINGLE-SEASON TOP TEN

Save Percentage (Min. 15 GP)				Shootout Wins				Shootout Percentage (Min. 7 SOA)			
1.	Joey MacDonald	0.936	2003-04	1.	Joey MacDonald	6	2004-05	1.	Drew MacIntyre	0.875	2005-06
2.	Martin Prusek	*0.930	2001-02		Jani Hurme	6	1999-00	2.	Tom McCollum	0.857	2011-12
3.	Joey MacDonald	0.926	2004-05	3.	Ian Gordon	5	1998-99	3.	Tyler Moss	0.800	1996-97
4.	Marc Lamothe	0.924	2003-04		Ian Gordon	5	1997-98	4.	Ian Gordon	0.795	1998-99
	Mike Fountain	0.924	2000-01		Pokey Reddick	5	1996-97	5.	Joey MacDonald	0.778	2004-05
6.	Marc Lamothe	0.923	2002-03	6.	Jordan Pearce	4	2010-11	6.	Jimmy Howard	0.750	2005-06
7.	Jani Hurme	0.921	1999-00		Jimmy Howard	4	2008-09	7.	Mathieu Chouinard	0.727	2000-01
8.	Patrick Lalime	0.918	1997-98		Jimmy Howard	4	2007-08	8.	Jani Hurme	0.724	1999-00
9.	Jimmy Howard	0.916	2008-09		Jimmy Howard	4	2006-07	9.	Jimmy Howard	0.714	2008-09
	Joey MacDonald	0.916	2002-03		Jimmy Howard	4	2005-06		Ian Gordon	0.714	1997-98
	Simon Lajeunesse	0.916	2001-02		Mike Fountain	4	1999-00				

GRIFFINS YEAR-BY-YEAR LEADERS

	Save Percenta (Min. 15 GP)	ge	Shootout Win	S	Shootout Percen (Min. 7 SOA)	tage
2011-12	Joey MacDonald	0.913	Joey MacDonald	2	Tom McCollum	0.857
2010-11	Jordan Pearce	0.908	Jordan Pearce	4	Jordan Pearce	0.660
2009-10	Daniel Larsson	0.903	Larsson/McCollum	2	Daniel Larsson	0.684
2008-09	Jimmy Howard	0.916	Jimmy Howard	4	Jimmy Howard	0.714
2007-08	Jimmy Howard	0.907	Jimmy Howard	4	Jimmy Howard	0.613
2006-07	Jimmy Howard	0.911	Jimmy Howard	4	Stefan Liv	0.696
2005-06	Jimmy Howard	0.910	Jimmy Howard	4	Drew MacIntyre	0.875
2004-05	Joey MacDonald	0.926	Joey MacDonald	6	Joey MacDonald	0.778
2003-04	Joey MacDonald	0.936	n/a		n/a	
2002-03	Marc Lamothe	0.923	n/a		n/a	
2001-02	Martin Prusek	*0.930	n/a		n/a	
2000-01	Mike Fountain	0.924	Mike Fountain	3	Mathieu Chouinard	0.727
1999-00	Jani Hurme	0.921	Jani Hurme	6	Jani Hurme	0.724
1998-99	Neil Little	0.894	Ian Gordon	5	Ian Gordon	0.795
1997-98	Patrick Lalime	0.918	Ian Gordon	5	lan Gordon	0.714
1996-97	Pokey Reddick	0.915	Pokey Reddick	5	Tyler Moss	0.800

^{*} Led League

Griffins All-Time Award Winners

AHL	Regu	lar S	eason	Cham	oions -
		1211	and a second set	The second	

Macgregor Kilpatrick Trophy 2005-06 **Grand Rapids Griffins**

AHL Western Conference Regular Season Champions -N.R. (Bud) Poile Trophy

2005-06

Grand Rapids Griffins

AHL North Division Champions – Sam Pollock Trophy

2005-06 **Grand Rapids Griffins**

AHL Central Division Champions - John Chick Trophy

2002-03 **Grand Rapids Griffins**

AHL West Division Champions - N.R. (Bud) Poile Trophy 2001-02 **Grand Rapids Griffins**

AHL Ticket Sales Department of the Year Grand Rapids Griffins

AHL Team Business Services Award for Community Service - Western Conference

Grand Rapids Griffins

AHL Team Business Services Award for Fan Experience – Western Conference **Grand Rapids Griffins**

AHL Team Business Services Award for Overall Ticket Sales – Western Conference **Grand Rapids Griffins**

AHL Coach of the Year - Louis A.R. Pieri Memorial Award

2001-02 **Bruce Cassidy**

AHL Regular Season MVP - Les Cunningham Award

Donald MacLean

AHL Outstanding Defenseman - Eddie Shore Award 2004-05 Niklas Kronwall

AHL Outstanding Goaltender -

Aldege "Baz" Bastien Memorial Award 2002-03 Marc Lamothe

2001-02 Martin Prusek AHL Outstanding Team Goaltending -

Harry "Hap" Holmes Memorial Award

Marc Lamothe, Joey MacDonald 2001-02 Martin Prusek.

Simon Laieunesse. Mathieu Chouinard

AHL Top Goal Scorer – Willie Marshall Award

Donald MacLean (co-winner)

AHL Fred T. Hunt Memorial Award (player who best exemplifies the qualities of sportsmanship, determination and dedication to hockey)

2011-12 Chris Minard

AHL Outstanding Media Coverage -James H. Ellery Memorial Award

2009-10 Bob Kaser - Radio 2007-08 Tim Doty (Fox 17) - TV

2002-03 Joe Conklin (Grand Rapids Press) -

Newspaper 2001-02 WOOD TV-8 - TV

AHL Outstanding PR & Marketing Executive -Ken McKenzie Award

2006-07 Randy Cleves

AHL All-Star Team

2008-09 RW Darren Haydar (2nd Team) 2005-06 LW Donald MacLean (1st Team) D Bryan Helmer (2nd Team) LW Jiri Hudler (2nd Team) 2004-05 D Niklas Kronwall (1st Team) 2002-03 G Marc Lamothe (1st Team) RW Mark Mowers (2nd Team) LW Michel Picard (2nd Team)

2001-02 D John Gruden (1st Team)

G Martin Prusek (1st Team)

AHL All-Rookie Team

2011-12 LW Gustav Nyquist D Brendan Smith 2010-11 2008-09 C Justin Abdelkader 2005-06 G Jimmy Howard

AHL All-Star Classic Participants

2012 LW Gustav Nyquist 2011 C Ilari Filppula# D Brendan Smith+ 2010 C Patrick Rissmiller D Jakub Kindl* 2009 G Daniel Larsson 2008 D Jonathan Ericsson G Jimmy Howard 2007 D Derek Meech C Kip Miller (captain) 2006 C Valtteri Filppula LW Jiri Hudler C Donald MacLean# 2005 D Niklas Kronwall* G Joey MacDonald LW Jiri Hudler 2004 D Niklas Kronwall+ D Travis Richards (captain)* C Nathan Robinson

2003 G Marc Lamothe RW Mark Mowers

2002 Bruce Cassidy (head coach) Gene Reilly (assistant coach)

LW Chris Bala# D John Gruden C Kip Miller@ G Martin Prusek+

LW Petr Schastlivy+

AHL Player of the Month

Feb. 2012 Chris Minard

AHL Player of the Week Dec. 13, 2009 Francis Pare

Jan. 25, 2009 Jimmy Howard Francis Pare Dec. 21, 2008 Feb. 19, 2007 Matt Ellis March 20, 2006 Jimmy Howard Dec. 26, 2005 Clav Wilson Nov. 21, 2005 Valtteri Filppula Oct. 17, 2005 Jiri Hudler Feb. 16, 2004 Joey MacDonald Dec. 22, 2003 Nathan Robinson Nov. 18, 2002 Marc Lamothe Jan. 14, 2002 Kip Miller Nov. 19, 2001 Petr Schastlivy

AHL Goaltender of the Month

Dec. 2007 Jimmy Howard March 2006 Jimmy Howard Jan. 2002 Simon Lajeunesse

AHL Rookie of the Month

Oct. 2008 Justin Abdelkader Feb. 2003 Tomas Kopecky

AHL Milestone of the Month

March 2006 Donald MacLean

AHL Man of the Year (Griffins Nominee)

2011-12 Francis Pare 2010-11 Greg Amadio 2009-10 John Vigilante 2008-09 Jimmy Howard 2007-08 Jimmy Howard 2006-07 Derek Meech 2005-06 Bryan Helmer 2004-05 Joey MacDonald 2003-04 Travis Richards 2002-03 Marc Lamothe 2001-02 Jason Doig

*Starter #Replacement @Selected to start, did not play +Selected to team, did not play

Griffins All-Time Award Winners

IHL Eastern Conference Playoff Champions -Frank Gallagher Trophy

1999-00 **Grand Rapids Griffins**

IHL Regular Season Champions - Fred A. Huber Trophy

2000-01 **Grand Rapids Griffins**

IHL Eastern Division/Conference Champions

2000-01 **Grand Rapids Griffins** 1999-00 **Grand Rapids Griffins**

IHL Executive of the Year - Andy Mulligan Trophy Dan DeVos

IHL General Manager of the Year 1996-97 **Bob McNamara**

IHL Coach of the Year - Commissioner's Trophy 1999-00

Guy Charron IHL Regular Season Scoring Champion -

Leo P. Lamoureux Trophy

Derek King (co-winner)

IHL Eastern Conference PR Staff of the Year

2000-01 Randy Cleves, Justin Copertino

IHI All-Star Team

1999-00

2000

2000-01 LW Derek King (1st Team)

G Mike Fountain (2nd Team)

D Travis Richards (2nd Team)

LW Ivan Ciernik (Honorable Mention) D Joel Kwiatkowski (Hon. Men.)

C Todd White (Hon. Men.)

G Jani Hurme (2nd Team)

LW Derek King (Hon. Men.) C Kevin Miller (Hon. Men.)

D Todd Nelson (Hon. Men.) LW Michel Picard (Hon. Men.)

LW Petr Schastlivy (Hon. Men.) C Glen Metropolit (Hon. Men.)

1998-99 1997-98 LW Michel Picard (Hon. Men.)

1996-97 LW Michel Picard (1st Team) C Jeff Nelson (Hon. Men.)

G Pokey Reddick (Hon. Men.)

IHL All-Star Game Participants

2001 Bruce Cassidy (co-coach)

G Mike Fountain* D Joel Kwiatkowski#

D Travis Richards@ C Todd White*

D John Gruden*

G Jani Hurme#

C Kevin Miller* LW Petr Schastlivy

1999 C Robert Petrovicky

RW Maxim Spiridonov

1998 G Ian Gordon# D Kerry Huffman

LW Michel Picard#

1997 C Jeff Nelson

LW Michel Picard*

G Pokey Reddick*

IHL Player of the Month

Apr. 2001 Derek King

Apr. 2000 Slava Butsayev Jan. 2000 Michel Picard Nov. 1998 Robert Petrovicky

Nov. 1997 Michel Picard

Michel Picard Dec. 1996

IHL Player of the Week

Apr. 2, 2001 Derek King Mar. 19, 2001 Slava Butsayev Feb. 19, 2001 Kip Miller Jan. 2, 2001 Slava Butsayev

Dec. 11, 2000 Chris Neil

Todd Hlushko Apr. 5, 1999

Nov. 30, 1998 Maxim Spiridonov Dec. 30, 1996 Michel Picard

IHL Goaltender of the Month

Apr. 2001 Mike Fountain

IHL Goaltender of the Week

Apr. 9, 2001 Mike Fountain Jan. 2, 2001 Mike Fountain Nov. 13, 2000 Mike Fountain Feb. 21, 2000 Jani Hurme Dec. 27, 1999 Mike Fountain Dec. 13, 1999 Jani Hurme Nov. 22, 1999 Jani Hurme Nov. 1, 1999 Jani Hurme Oct. 11, 1999 Mike Fountain Oct. 12, 1998 Ian Gordon Nov. 3, 1997 Ian Gordon

Jan. 20, 1997 Pokey Reddick Pokey Reddick Oct. 28, 1996 Pokey Reddick

Oct. 7, 1996 IHL Defenseman of the Month

Mar. 2001 Travis Richards

IHL Defenseman of the Week

Dec. 11, 2000 Dave Van Drunen

Oct. 9, 2000 Joel Bouchard

IHL Rookie of the Month

Nov. 1999 Petr Schastlivy

IHL Rookie of the Week

Jan. 29, 2001 Mathieu Chouinard Jan. 17, 2001 Mathieu Chouinard Petr Schastlivy Apr. 3, 2000 Petr Schastlivy

Dec. 27, 1999 Nov. 22, 1999 Petr Schastlivy

IHL Plus/Minus Player of the Year 2000-01 Ivan Ciernik 1999-00 Todd Nelson

IHL Plus/Minus Player of the Month

Apr. 2001 Derek Kina

Dec. 2000 Ivan Ciernik Mar. 2000 Todd Nelson

Feb. 2000 Karel Rachunek/Travis Richards

Nov. 1999 Darren Rumble

IHL Plus/Minus Player of the Week

Apr. 2, 2001 Slava Butsayev

Mar. 12, 2001 Slava Butsayev/Travis Richards Feb. 19, 2001 Kip Miller

Jan. 2, 2001 Derek King Dec. 11, 2000 Sean Berens Oct. 16, 2000 Todd White Apr. 17, 2000 Slava Butsayev Apr. 10, 2000 Derek King

Mar. 13, 2000 Todd Nelson Feb. 14, 2000 Karel Rachunek

Nov. 15, 1999 Philippe Plante Nov. 1, 1999 Karel Rachunek

*Starter #Replacement

@Selected to start, did not play +Selected to team, did not play

2012-1	3 See	ason	ST CO	
Cuilling in				

		Gr	uffi	ns (in t	he	A	K.	<u>e</u>						
			REGL							PI	LAYO	FFS			
Goalie NHL S	Seasons (Span)	GP	MIN	GAA	W	L	O/T	SO	GP	MIN	GAA	W	L	SO	Teams
Berkhoel, Adam	1 (2005-06)	9	473	3.81	2	4	1	0							Atl.
Chouinard, Mathieu	1 (2003-04)	1	3	0.00	0	0	0	0							L.A.
Conklin, Ty	10 (2001-12)	215	11527	2.69	96	67	23	17	2	25	2.38	0	1	0	Edm., Cbj., Buf., Pit., St.L., Det.
Fountain, Mike	4 (1996-01)	11	483	3.48	2	6	0	1							Van., Car., Ott.
Howard, Jimmy	6 (2005-12)	192	11172	2.41	110	54	19	11	28	1689	2.63	13	15	1	Det.
Hurme, Jani	4 (1999-03)	76	4041	2.61	29	25	11	6							Ott., Fla.
Joseph, Curtis	19 (1989-09)	943	54055	2.79	454		96	51	133	8106	2.42	63	66	16	St.L., Edm., Det., Phx., Cgy., Tor.
Kochan, Dieter	4 (1999-03)	21	849	3.96	1	11	1	0	-	202	2.54	4		^	T.B., Min.
Lacher, Blaine	2 (1994-96)	47	2636	2.80	22	16	4	4	5	283	2.54	1	4	0	Bos.
Lajeunesse, Simon	1 (2001-02)	1 444	24 25241	0.00 2.58	200	174	0 48	0 35	41	2549	1 77	21	20	5	Ott.
Lalime, Patrick	12 (1996-11)					174			41	2343	1.77	21	20	3	Pit., Ott., St.L., Chi., Buf.
Lamothe, Marc Legace, Manny	2 (1999-04) 11 (1998-10)	4 365	241 20140	3.24 2.41	187	99	41	0 23	11	638	2.54	4	6	0	Chi., Det.
•									""	030	2.34	4	0	U	L.A., Det. (1 Stanley Cup), St.L., Car.
Little, Neil	2 (2001-04)	2	93	3.87	0	2	0	0							Phi.
MacDonald, Joey	6 (2006-12)	101	5584	3.04	31	48	13	2							Bos., NYI., Tor., Det.
MacIntyre, Drew	2 (2007-12)	4	105	2.29	0	1	0	0							Van., Buf.
McCollum, Tom	1 (2010-11)	1 30	15 1496	3.25	0	0 16	1	0							Det.
Moss, Tyler	4 (1997-03) 17 (1993-11)	744	42564	2.49	401	216	95	50	129	7651	2.09	74	49	15	Cgy., Car., Van.
Osgood, Chris									123						NYI, St.L., Det. (3 Stanley Cups)
Prusek, Martin	4 (2001-06)	57	2898	2.36	31	12	4	3	1	40	1.50	0	0	0	Ott., Cbj.
Reddick, Pokey	6 (1986-94)	132	7162	3.71	46	58	16	0	4	168	3.57	0	2	0	Wpg., Edm. (1 Stanley Cup), Fla.
Rudkowsky, Cody	1 (2002-03)	1	30	0.00	1	0	0	0							St.L.
			EGULA							LAYO					_
	Seasons (Span)	GP_	G	A		PIM		GP	<u>G</u>	A		PIM			Teams
Abdelkader, Justin	6 (2007-12)	209	18	29		160		37	3	2	5	60			Det.
Adams, Bryan	2 (1999-01)	11 540	0 59	1	126	217		67	2	2	4	39			Atl.
Adams, Kevyn	10 (1997-08)	540	29	77	136	317		07	2	2	4	39			Tor., Cbj., Fla., Car. (1 Stanley Cup), Phx., Chi.
Afanasenkov, Dmitry	5 (2000-07)	227	27	27	54	52		28	1	3	4	8			T.B. (1 Stanley Cup), Phi.
Aldridge, Keith	1 (1999-00)	4	0	0	0	0									Dal.
Andersson, Joakim	1 (2011-12)	5	0	0	0	0									Det.
Armstrong, Bill	1 (1990-91)	1	0	1	1	0									Phi.
Avery, Sean	10 (2001-12)	180	90	157	247			28	5	10	15	69			Det., L.A., Dal., NYR
Bala, Chris	1 (2001-02)	6	0	1	1	0									Ott.
Barnes, Ryan	1 (2003-04)	2	0	0	0	0									Det.
Barney, Scott	3 (2002-06)	27	5	6	11	4									L.A., Atl.
Batyrshin, Ruslan	1 (1995-96)	2	0	0	0	6		7	0	0	0	0			L.A.
Bicanek, Radim	7 (1994-02)	122	1	11	12	62 84		7 13	0	0	0	8			Ott., Chi., Cbj.
Black, James	11 (1989-01)	352	58	57	115			13			3	4			Hfd., Min., Dal., Buf., Chi., Wsh.
Boileau, Patrick	5 (1996-04)	48	5	11	16	26									Wsh., Det., Pit.
Boivin, Claude	4 (1991-95)	132	12	19	31	364									Phi., Ott.
Bonni, Ryan	1 (1999-00)	3	0	0	0	0									Van.
Bootland, Darryl	3 (2003-08)	32 364	1 22	53	3	85 264									Det., NYI
Bouchard, Joel	11 (1994-06)	304	22	33	75	204									Cgy., Nsh., Dal., Phx., N.J., Pit., NYR, NYI
Brimanis, Aris	7 (1993-04)	113	2	12	14	57									Phi., NYI, Ana., St.L.
Brookbank, Sheldon	6 (2006-12)	277	4	32	36	400		17	0	0	0	32			Nsh., N.J., Ana.
Brookbank, Wade	5 (2003-09)	127	6	3	9	345			·		·	-			Nsh., Van., Bos., Car.
Brunnstrom, Fabian	3 (2008-12)	104	19	22	41	22									Dal., Det.
Butsayev, Slava	6 (1992-00)	132	17	26		133									Phi., S.J., Ana., Fla.,
Chelios, Chris	26 (1983-10)	1651	185	763	948	2891		266	31	113	144	423			Ott., T.B. Mtl. (1 Stanley Cup), Chi., Det. (2 Stanley Cups), Atl.
Ciernik, Ivan Cole, Danton	5 (1997-04) 7 (1989-96)	89 318	12 58	14 60		32 125		2	0	1	1	6			Ott., Wsh. Wpg., T.B., N.J. (1
		8													Stanley Cup), NYI, Chi.
Collins, Rob	1 (2005-06)		1	1	2	0		0	-	0	4	0			NYI Dal Bit Dat
Conner, Chris Corazzini, Carl	6 (2006-12)	147 19	17 2	26 1	43	30		9	1	0	1	0			Dal., Pit., Det.
	2 (2003-07) 1 (1995-96)	6	0	0	0	4									Bos., Chi. Bos.
Cornforth, Mark Crowley, Mike	3 (1997-01)	67	5	15	20	44									Ana.
Cullen, Mark	3 (2005-12)	38	7	10	17	2									Chi., Phi., Fla.
Dahlman, Toni	2 (2001-03)	22	1	10	2	0									Ott.
Delmore, Andy	7 (1998-06)	283	43	58	101	105		20	6	2	8	16			Phi., Nsh., Buf., Cbj.
Demitra, Pavol	16 (1993-10)	847	304	464		284		94	23	36		34			Ott., St.L., L.A., Min.,

2012-13 Season 7

Griff	lins	in	the	N.K.	Ĺ
ym	MUS	uv	Nec	0100	•

		F	REGUL	AR SE	ASON	V		PLA	YOFF	S		
Player	NHL Seasons (Span)	GP	G	Α	PTS P		GP	G	Α		PIM	Teams
Dobbin, Brian	5 (1986-92)	63	7	8	15	61	2	0	0	0	17	Phi., Bos.
Doig, Jason	7 (1995-04)	158	6	18		285	6	0	1	1	6	Wpg., Phx., NYR,
5.	, ,											Wsh.
Downey, Aaron	9 (1999-09)	243	8	10	18 4	494	5	0	0	0	8	Bos., Chi., Dal.,
												St.L., Mtl., Det.
												(1 Stanley Cup)
Eaton, Mark	12 (1999-12)	627	24	61	85 2	238	60	4	6	10	24	Phi., Nsh., Pit. (1
	s (2005 12)											Stanley Cup), NYI
Ellis, Matt	6 (2006-12)	261	16	25	41	81	4	1	0	1	0	Det., L.A., Buf.
Emmons, John	3 (1999-02)	85	2	4	6	64	-		^		•	Ott., T.B., Bos.
Emmerton, Cory	2 (2010-12)	73	7	4	11	14	5	1	0	1	2	Det.
Ericsson, Jonathan	5 (2007-12)	232 408	10 7	34		197	50 4	5	8	13	43	Det.
Exelby, Garnet	7 (2002-10)	250	4	43 30		584 565	4	U	U	U	O	Atl., Tor.
Ference, Brad Filppula, Valtteri	6 (1999-07) 7 (2005-12)	442	91	143	234		91	17	34	51	26	Fla., Phx., Cgy. Det. (1 Stanley Cup
Gagnon, Aaron	3 (2009-12)	28	0	2	234	0	31	17	34	31	20	Dal., Wpg.
Gagnon, Sean	3 (1997-01)	12	0	1	1	34						Phx., Ott.
Giroux, Alexandre	6 (2005-12)	48	6	6	12	26						NYR, Wsh., Edm.,
an out, inchanara	0 (2003 12)											Cbj.
Goldmann, Erich	1 (1999-00)	1	0	0	0	0						Ott.
Gove, David	2 (2005-07)	2	0	1	1	0						Car.
Greig, Mark	9 (1990-03)	125	13	27	40	90	5	0	1	1	0	Hfd., Tor., Cgy.,
	,,											Phi.
Gruden, John	6 (1993-04)	92	1	8	9	46	3	0	1	1	0	Bos., Ott., Wsh.
Hachborn, Len	3 (1983-86)	102	20	39	59	29	7	0	3	3	7	Phi., L.A.
Hankinson, Ben	3 (1992-95)	43	3	3	6	45	2	1	0	1	4	N.J., T.B.
Hartigan, Mark	6 (2001-08)	102	19	11	30	58	5	0	1	1	4	Atl., Cbj., Ana., Det.
Haydar, Darren	4 (2002-10)	23	1	7	8	2						Nsh., Atl., Col.
Helm, Darren	5 (2007-12)	248	32	51	83	52	65	10	6	16	18	Det. (1 Stanley Cup)
Helmer, Bryan	7 (1998-09)	146	8	18		135	6	0	0	0	0	St.L., Van., Phx., Wsh.
Hlushko, Todd	6 (1993-99)	79	8	13	21	84	3	0	0	0	2	Phi., Cgy., Pit.
Hnidy, Shane	10 (2000-11)	550	16	55	71 6	633	40	4	2	6	34	Ott., Nsh., Atl.,
						_						Ana., Min., Bos.
Hocking, Justin	1 (1993-94)	1	0	0	0	0						L.A.
Hudler, Jiri	7 (2003-12)	409	87	127	214		66	12	21	33	34	Det. (1 Stanley Cup)
Huffman, Kerry	10 (1986-96)	401	37	108	145		11	0	0	0	2	Que., Ott., Phi.
Hull, Jody	16 (1988-04)	831	124	137	261 1	156	69	4	5	9	14	Hfd., NYR, Fla.,
H M-44	2 (2002 07)	21	_	_		_						T.B., Phi., Ott.
Hussey, Matt	3 (2003-07)	21	2	16	4	2	_	- 1	0	1	2	Pit., Det.
Janik, Doug	9 (2002-12)	190	3	16	19 ′	154	6	1	0	1	2	Buf., T.B., Dal.,
Johansson, Jonas	1 (2005-06)	1	0	0	0	2						Mtl., Det. Wsh.
Kaminsky, Yan	2 (1993-95)	26	3	2	5	4	2	0	0	0	4	Wpg., NYI
Keller, Ryan	1 (2009-10)	6	0	0	0	0		U	·	U		Ott.
Kelly, Chris	8 (2003-10)	569	97	123	220 2		68	10	19	29	18	Ott., Bos (1
iteny, emis	0 (2003 12)	303	3,	123	220 2	250	00	10	.,	23	10	Stanley Cup)
Kindl, Jakub	3 (2009-12)	106	3	14	17	61						Det.
King, Derek	14 (1986-00)	830	261	351	612		47	4	17	21	24	NYI, Hfd., Tor., St.L
Kolanos, Krys	6 (2001-12)	149	20	22	42	94	2	0	0	0	6	Phx., Edm., Min., Cgy
Kopecky, Tomas	7 (2005-12)	418	47	80	127 2		37	5	3	8	25	Det. (1 Stanley
,,	. (=====)											Cup), Chi. (1
												Stanley Cup), Fla.
Kordic, Dan	6 (1991-99)	197	4	8	12 5	584	12	1	0	1	22	Phi.
Kronwall, Niklas	8 (2003-12)	467	49	168	217 2	298	79	4	36	40	73	Det. (1 Stanley Cup)
Kruppke, Gord	3 (1990-94)	23	0	0	0	32						Det.
Kwiatkowski, Joel	7 (2000-08)	282	16	29	45 2	245	6	0	0	0	2	Ott., Wsh., Fla.,
												Pit., Atl.
Langfeld, Josh	6 (2001-08)	143	9	23	32	60	1	0	0	0	0	Ott., S.J., Bos.,
												Det., Nsh.
Lavigne, Eric	1 (1994-95)	1	0	0	0	0						L.A.
Lebda, Brett	7 (2005-12)	397	20	56	76 2	229	62	0	10	10	40	Det. (1 Stanley
												Cup), Tor., Cbj.
Leino, Ville	4 (2008-12)	220	38	60	98	54	37	10	18	28	6	Det., Phi., Buf.
Leroux, Francois	10 (1988-98)	249	3	20		577	33	1	3	4	34	Edm., Ott., Pit., Col
Lilja, Andreas	11 (2000-12)	576	16	71	87 5	563	66	1	2	3	58	L.A., Fla., Det. (1
												Stanley Cup),
	2 (4001 21)	44.5			,,		_	_			_	Ana., Phi.
Lindberg, Chris	3 (1991-94)	116	17	25	42	47	2	0	1	1	2	Cgy., Que.
Linden, Jamie	1 (1994-95)	4	0	0	0	17	_	_	_			Fla.
MacLean, Donald	6 (1997-07)	41	8	5	13	6	3	0	0	0	0	L.A., Tor., Cbj.,
Mandau E 1	4 (2000 04)	27	_		_							Det., Phx.
Manlow, Eric	4 (2000-04)	37	2	4	6	8		^			^	Bos., NYI
Martins, Steve	10 (1995-06)	267	21	25	46 ′	142	5	0	1	1	0	Hfd., Car., T.B.,
May Brad	19 (1001 10)	10/11	127	161	200 2	2/19	00	Λ	0	12	112	NYI, St.L., Ott.
May, Brad	18 (1991-10)	1041	127	161	288 22	∠4 6	88	4	9	13	112	Buf., Phx., Van., Col., Ana. (1 Stanley Cup),
												Tor., Det.

2012-13 Season

Griffins in the NK.L

		y	m	100	uı	unc						
		F	REGUL	AR SE	ASC	N		PL/	AYOF	FS		
Player NH	HL Seasons (Span)	GP	G	Α	PTS	PIM	GP	G	Α	PTS	PIM	Teams
McBain, Jason	2 (1995-97)	9	0	0	0	0						Hfd.
McCarty, Darren	15 (1993-09)	758	127	161		1477	174	23	26	49	228	Cgy., Det. (4
•												Stanley Cups)
McDonell, Kent	2 (2002-04)	32	1	2	3							Cbj.
McSorley, Marty	17 (1983-00)	961	108	251	359	3381	115	10	19	29	374	Pit., L.A., NYR, S.J.,
												Edm. (2 Stanley
	= (100= 00)		_									Cups), Bos.
McSween, Don	5 (1987-96)	47	3	10	13	55		_				Buf., Ana.
Meech, Derek	5 (2006-12)	128	4	12	16	43	2	0	0	0	0	Det. (1 Stanley
Matropolit Class	0 (1000 10)	407	F7	102	150	1/10	20	- 1	4	-	12	Cup), Wpg.
Metropolit, Glen	8 (1999-10)	407	57	102	159	148	30	1	4	5	12	T.B., Wsh., Atl.,
Millar Craig	5 (1996-01)	114	8	14	22	73						St.L., Bos., Phi., Mtl.
Millar, Craig Miller, Kelly	15 (1984-99)	1057	181	282	463		119	20	34	54	65	Edm., Nsh., T.B. NYR, Wsh.
Miller, Kevin	13 (1988-04)	620	150	185		429	61	7	10	17	49	NYR, Wsh., St.L.,
willer, Kevill	15 (1500-04)	020	150	105	333	723	01	,	10	17	73	S.J., Pit., Chi., NYI,
												Ott., Det.
Miller, Kip	12 (1990-04)	449	74	165	239	105	25	6	11	17	23	Que., Min., S.J., Chi.,
	, ,											Ana., Pit., NYI, Wsh.
Minard, Chris	3 (2007-10)	40	2	4	6	14						Pit., Edm.
Mowers, Mark	7 (1998-08)	278	18	44	62	70	3	0	0	0	0	Nsh., Det., Bos., Ana
Mueller, Chris	2 (2010-12)	19	0	3	3	2						Nsh.
Mursak, Jan	2 (2010-12)	44	2	2	4	4						Det.
Myrvold, Anders	4 (1995-04)	33	0	5	5	12						Col., Bos., NYI, Det.
Neil, Chris	10 (2001-12)	731	90	110		1861	81	9	6		153	Ott.
Nelson, Jeff	3 (1994-99)	52	3	8	11	20	3	0	0	0	4	Wsh., Nsh.
Nelson, Todd	2 (1991-94)	3	1	0	1	2	4	0	0	0	0	Pit., Wsh.
Newbury, Kris	6 (2006-12)	66	4	4		123						Tor., Det., NYR
Norton, Brad	5 (2001-07)	124	3	8	11	287						Fla., L.A., Wsh.,
Nicharden Michael	45 (4002 00)	020	200	470	670	460	47	12	22	24	4.4	Ott., Det.
Nylander, Michael	15 (1992-09)	920	209	470	679	468	47	12	22	34	14	Hfd., Cgy., T.B., Chi.,
Numical Custon	1 /2011 12\	10	1	-	7	2	1	0	^	0	۸	Bos., NYR, Wsh.
Nyquist, Gustav Oliver, David	1 (2011-12)	18 233	1 49	6 49	7 98	2 84	4 10	0	0	0	0	Det. Edm., NYR, Phx.,
Oliver, David	9 (1994-06)	233	49	49	30	04	10	U	U	U	2	
Parse, Scott	3 (2009-12)	73	14	16	30	36	6	0	0	0	0	Ott., Dal. L.A.
Patterson, Ed	3 (1993-97)	68	3	3	6	56	0	0	U	0	U	Pit.
Peterson, Brent	3 (1996-99)	56	9	1	10	6						T.B.
Petrovicky, Robert	8 (1992-01)	208	27	38	65	118	2	0	0	0	0	Hfd., Dal., St.L.,
, ,	- (T.B., NYI
Picard, Michel	9 (1990-01)	166	28	42	70	103	5	0	0	0	2	Hfd., S.J., Ott., St.L.,
												Edm., Phi.
Quincey, Kyle	7 (2005-12)	257	18	77		250	24	0	2	2		L.A., Col., Det.
Rachunek, Karel	7 (1999-08)	371	22	118	140		26	1	7	8	16	Ott., NYR, N.J.
Richards, Travis	2 (1994-96)	3	0	0	0	2		_		_		Dal.
Rissmiller, Pat	6 (2003-11)	192	18	28	46	60	30	3	4	7	10	S.J., NYR., Atl., Fla.
Ritola, Mattias	4 (2007-12)	43	4	5	9	17	2	0	0	0	0	Det., T.B.
Rivers, Jamie	11 (1995-07)	454	17	49	66	385	15	1	1	2	8	NYI, Ott., Bos., Fla.,
Daharta Dava	E (1002.00\	125	20	22	F2	OF.	9	0	۸	0	16	Det., Phx., St.L.
Roberts, Dave Robinson, Nathan	5 (1993-98) 2 (2003-06)	125 7	20	33	53 0	85 2	9	U	0	U	10	St.L., Edm., Van.
Roest, Stacy	5 (1998-03)	244	28	48	76	54	3	0	0	0	0	Det., Bos. Min., Det.
Royer, Gaetan	1 (2001-02)	3	0	0	0	2	J	U	U	U	U	T.B.
Rumble, Darren	8 (1990-04)	193	10	26	36							Ott., Phi., St.L., T.B.
Rumbic, Burren	0 (1330 04)	133		20	30	210						(1 Stanley Cup)
Sarault, Yves	8 (1994-02)	106	10	10	20	51	5	0	0	0	2	Mtl., Cgy., Col.,
January 1105	0 (133 1 02)					٥.	,	ŭ	·	·	-	Ott., Atl., Nsh.
Schastlivy, Petr	5 (1999-04)	129	18	22	40	30	1	0	0	0	0	Ott., Ana.
Shafranov, Konstan		5	2	1	3	0						St.L.
Shannon, Darrin	10 (1988-98)	506	87	163	250	344	45	7	10	17	38	Buf., Wpg., Phx.
Sheahan, Riley	1 (2011-12)	1	0	0	0	0						Det.
Shevalier, Jeff	3 (1994-00)	32	5	9	14	8						L.A., T.B.
Simon, Ben	4 (2001-06)	81	3	1	4	47						Atl., Cbj.
Sloan, Blake	6 (1998-04)	290	11	32	43	162	35	0	2	2	20	Cbj., Cgy., Dal. (1
												Stanley Cup)
Smith, Brendan	1 (2011-12)	14	1	6	7	13						Det.
Smith, Dan	3 (1998-06)	22	0	0	0	16						Col., Edm.
Spezza, Jason	9 (2002-12)	606	226	390		386	53	17	34	51	26	Ott.
Stafford, Garrett	3 (2007-11)	7	0	2	2	0						Det., Dal., Phx.
Sullivan, Brian	1 (1992-93)	2	0	1	1	0	40	^	•		•	N.J.
Syvret, Danny	5 (2005-11)	59	3	4	7	30	10	0	0	0	0	Edm., Phi., Ana.
Tatar, Tomas	1 (2010-11)	9	1	0	1	0						Det.
Tollefsen, Ole-Kristi Traverse, Patrick		163	4	8 51		296	6	٥	۸	0	2	Cbj., Phi.
rraverse, Patrick	7 (1995-06)	279	14	51	co	113	6	0	0	0	2	Ott., Ana., Bos., Mtl., Dal.
												IVIU., Dai.

Griffins in the NK.L

REGULAR SEASON PLAYOFFS												
Player	NHL Seasons (Span)	GP	G	Α	PTS	PIM	GP	G	Α	PTS	PIM	Teams
Ulmer, Jeff	1 (2000-01)	21	3	0	3	8						NYR
Vandermeer, Pete	er 1 (2007-08)	2	0	0	0	0						Phx.
Van Drunen, Dav	e 1 (1999-00)	1	0	0	0	0						Ott.
Vasilevski, Alex	2 (1995-97)	4	0	0	0	2						St.L.
Vasilyev, Andrei	4 (1994-99)	16	2	5	7	6						NYI, Phx.
Vauclair, Julien	1 (2003-04)	1	0	0	0	2						Ott.
Virtue, Terry	2 (1998-00)	5	0	0	0	0						Bos., NYR
Watt, Mike	5 (1997-03)	157	15	26	41	41						Edm., NYI, Nsh., Car.
White, Todd	13 (1997-11)	653	141	240	381	228	43	8	3	11	16	Chi., Phi., Ott., Min., Atl., NYR
Williams, Jason	11 (2000-12)	455	94	133	227	157	27	1	2	3	12	Chi., Atl., Cbj., Det. (1 Stanley Cup), Dal., Pit.
Williams, Jeremy	5 (2005-11)	32	9	2	11	6						Tor., NYR
Wilson, Clay	5 (2007-12)	36	4	4	8	12						Cbj., Atl., Fla., Cgy
Wilson, Landon	10 (1995-09)	375	53	66	119	352	13	1	1	2	20	Col., Bos., Phx.,
												Pit., Dal.
Coach												
Allison, Dave	1 (1983-84)	3	0	0	0	12						Mtl.
Cassidy, Bruce	6 (1983-90)	36	4	13	17	10	1	0	0	0	0	Chi.
Charron, Guy	12 (1969-81)	734	221	309	530	146						Mtl., Det., K.C., Wsh.
Cole, Danton	7 (1989-96)	318	58	60	118	125	1	0	0	0	0	Wpg., T.B., N.J. (1 Stanley Cup), NYI, Chi.
Fraser, Curt	12 (1978-90)	704	193	240	433	1306	65	15	18	33	198	Van., Chi., Min.
Paek, Jim	5 (1990-95)	217	5	29	34	155	27	1	4	5	8	Pit. (2 Stanley Cups), L.A., Ott.
Stothers, Mike	4 (1984-88)	30	0	2	2	65	5	0	0	0	11	Phi., Tor.

Bold = Registered at least one NHL game after playing for the Griffins

Fast Facts

- * A Griffins alumnus has had his name engraved on the Stanley Cup in four of the past five seasons (2008-2011) and six times in the last eight seasons.
- * 15 former Griffins were on the playoff roster of the 2008 Stanley Cup champion Detroit Red Wings, nine of whom had their names engraved on the Cup: Niklas Kronwall, Jiri Hudler, Valtteri Filppula, Brett Lebda, Darren Helm, Tomas Kopecky, Darren McCarty, Derek Meech and Chris Osgood.
- * 125 Griffins players have gone on to play in the NHL, including 18 goalies and 107 skaters.
- * 43 Griffins alumni logged ice time with 16 different NHL teams during the 2011-12 regular season, combining to play 1,586 games while accumulating 199 goals, 339 assists, 538 points, 48 wins and seven shutouts.
- * 62 players have made their NHL debuts after first playing for the Griffins, including 40 who made their debut during the same season they played in Grand Rapids.
- * All 30 NHL teams have had a former Griffin play for them at some point.

American Kockey League



One Monarch Place Suite 2400 Springfield, MA 01144 www.theahl.com

Phone: (413) 781-2030 Fax: (413) 733-4767

President and CEO
Executive Vice President, Marketing and Business Development
Vice President, Hockey Operations
Vice President, Communications
Vice President, Licensing and Corporate Sales
Vice President, Team Business Services
Director, Finance and Administration
Director, Hockey Administration/AHL Central Registry
Manager, Team Business Services
Manager, Team Business Analytics
Coordinator, Marketing Services

Coordinator, Digital Media and Communications Executive Assistant, Hockey Operations David Andrews Chris Nikolis Michael Murray Jason Chaimovitch Sean Lavoine Todd Frederickson Drew Griffin Melissa Caruso Nathan Costa Maria Lauring Joe Banach Kristen Krasinskas Samantha Wood Kelly Flanagan

2012-13 ALIGNMENT

WESTERN CONFERENCE

Midwest Division Grand Rapids Griffins (DET) Chicago Wolves (VAN)

Milwaukee Admirals (NSH)
Peoria Rivermen (STL)
Rockford IceHogs (CHI)

Atlantic Division

Manchester Monarchs (LA) Portland Pirates (PHX) Providence Bruins (BOS) St. John's IceCaps (WPG) Worcester Sharks (SJ)

North Division

Abbotsford Heat (CGY)
Hamilton Bulldogs (MTL)
Lake Erie Monsters (COL)
Rochester Americans (BUF)
Toronto Marlies (TOR)

EASTERN CONFERENCE

East Division

Hershey Bears (WSH)
Norfolk Admirals (ANA)
Syracuse Crunch (TB)
Wilkes-Barre/
Scranton Penguins (PIT)

South Division

Charlotte Checkers (CAR) Houston Aeros (MIN) Oklahoma City Barons (EDM) San Antonio Rampage (FLA) Texas Stars (DAL)

Northeast Division

Adirondack Phantoms (PHI) Albany Devils (NJ) Bridgeport Sound Tigers (NYI) Connecticut Whale (NYR) Springfield Falcons (CBJ)

2012-13 PLAYOFF FORMAT

Eight teams in each conference will qualify for the 2013 Calder Cup Playoffs: the three division winners will be seeded first through third in order of points, and the next five teams in order of points will be seeded fourth through eighth.

The conference quarterfinals will be best-of-five series; the conference semifinals, conference finals and Calder Cup Finals will be best-of-seven series. Teams will be re-ordered after the first round so that the highest-remaining seed plays the lowest-remaining seed.



Abbotslord Keat

33800 King Road Abbotsford, British Columbia V2S 8H8 www.abbotsfordheat.com

> Phone: (604) 743-4328 Fax: (604) 743-5062

General Manager: President: Assistant General Manager/ Player Personnel:

Head Coach: Assistant Coaches: Goaltending Coach: Director of Player Development:

Athletic Trainer:

Equipment Manager: Communications/Broadcaster: Jay Feaster Ryan Walter

John Weisbrod Troy G. Ward Cail MacLean, Luke Strand Jordan Sigalet Ron Sutter Chris Linder Peter Bureaux

Rvan Pinder

Home Arena: Abbotsford Entertainment & Sports Centre

7.046 Capacity: Entered AHL: 2009-10 Calder Cups: None Seasons in Playoffs: 2 of 3 Conference: Western Division: North Time Zone: Pacific

Affiliation: Calgary Flames Team Colors: Red, Gray, Black

2011-12 Home Attendance: 134,715 (3,545 avg. - 29th in AHL)

2011-12 Regular Season Record: 42-26-3-5, 92 pts. (2nd in West Division/4th in Western Conference/6th in AHL) 2012 Playoff Record: 4-4 (defeated Milwaukee 3-0 in Western Conference Quarterfinals; lost to Toronto 1-4 in Western Conference Semifinals)

2012-13 VS. HEAT

12/21 2/2	ABBOTSFORD ABBOTSFORD	7:00 7:00
4/5	@ Abbotsford	10:00
4/6	@ Abbotsford	10:00

ALL-TIME SERIES VS. HEAT

			но	me				KC	oaa				lota	ais		
Season	W	L	Т	OTL	SOL	W	L	Т	OTL	SOL	W	L	Т	OTL	SOL	
2009-10	2	0		0	0	0	2		0	0	2	2		0	0	
2010-11	0	1		0	1	0	2		0	0	0	3		0	1	
2011-12	0	1		1	0	2	0		0	0	2	1		1	0	
TOTALS	2	2		1	1	2	4		0	0	4	6		1	1	



Adirandack Thantams

1 Civic Center Plaza Glens Falls, NY 12801 www.phantomshockey.com

Phone: (518) 480-3355 Fax: (518) 480-3357

President/Governor: President: General Manager: Assistant GMs:

Head Coach: Assistant Coaches:

Director of Player Development: Don Luce Director of Hockey Operations: Athletic Trainer:

Equipment Manager:

Media Relations/Broadcaster:

Riley Cote, Kjell Samuelsson Chris Pryor Greg Lowden

Jim Brooks

Rob Brooks

Paul Holmgren

Barry Hanrahan, John Paddock

Terry Murray

Damion Parmelee **Bob Rotruck**

Home Arena: Glens Falls Civic Center

Capacity: 4.816 Entered AHL:

1996-97 (as Philadelphia Phantoms) Calder Cups: Two (1998, 2005)

Seasons in Playoffs: 10 of 16 Conference: Eastern Division: Northeast

Time Zone: Eastern Affiliation:

Philadelphia Flyers Team Colors: Orange, Black

2011-12 Home Attendance: 175,982 (4,631 avg. - 22nd in AHL)

2011-12 Regular Season Record: 37-35-2-2, 78 pts. (3rd in Northeast Division/10th in Eastern Conference/ 23rd in AHL)

2012 Playoff Record: Did not qualify

2012-13 VS. PHANTOMS ALL-TIME SERIES VS. PHANTOMS*

			Ho	me				Ro	oad				Tota	als	
Season	W	L	Т	OTL	SOL	W	L	Т	OTL	SOL	W	L	Т	OTL	SOL
2002-03	1	0	0	0		1	0	0	0		2	0	0	0	
2003-04	0	1	0	0		1	0	0	0		1	1	0	0	
2004-05	0	1		0	0	1	0		0	0	1	1		0	0
2005-06	1	0		0	0	0	1		0	0	1	1		0	0
2006-07	1	0		0	0	1	0		0	0	2	0		0	0
2008-09	1	0		1	0	0	2		0	0	1	2		1	0
TOTALS	4	2	0	1	0	4	3	0	0	0	8	5	0	1	0



Albany Devils

51 South Pearl Street Albany, NY 12207 www.thealbanydevils.com

Phone: (518) 433-8457 Fax: (518) 487-2222

Chairman/Managing Partner: CEO/Governor: General Manager: Executive Director: Head Coach: Assistant Coach: Athletic Trainer: Equipment Manager: Public Relations: Broadcaster:

Jeff Vanderbeek
Lou Lamoriello
Chris Lamoriello
Chris Ciceri
Rick Kowalsky
Tommy Albelin
Kevin Morley
Steve Bratspis
Kevin Zalaznik, Josh Heller
Josh Heller

Home Arena: Capacity: Entered AHL: Calder Cups: Seasons in Playoffs: Conference: Division: Time Zone: Affiliation: Team Colors:

Times Union Center 6,691 (lower bowl) 2006-07 (as Lowell Devils) None 1 of 6 Eastern Northeast Eastern New Jersey Devils Red, Black

2011-12 Home Attendance: 130,529 (3,435 avg. – 30th in AHL)

2011-12 Regular Season Record: 31-34-6-5, 73 pts. (5th in Northeast Division/14th in Eastern Conference/28th in AHL)

2012 Playoff Record: Did not qualify

2012-13 VS. DEVILS

No games scheduled



Binghamton Senators

1 Stuart Street, 3rd Floor Binghamton, NY 13901 www.binghamtonsenators.com

> Phone: (607) 722-7367 Fax: (607) 722-7424

President:
Executive VP of Operations:
Head Coach:
Assistant Coach:
Athletic Therapist:
Equipment Manager:
Media Relations:
Broadcaster:

Tim Smith
Tom Mitchell
Luke Richardson
Steve Stirling
Glen Kinney
Tom Severance
Kate Krenzer
Grady Whittenburg

Home Arena: Capacity:

Broome County Veterans Memorial Arena

Memorial Arena 4,679 .HL: 2002-03

Entered AHL: 2002-03
Calder Cups: One (2011)
Seasons in Playoffs: 4 of 10
Conference: Eastern
Division: East
Time Zone: Eastern

Affiliation: Ottawa Senators
Team Colors: Red, Black, Antique Gold

2011-12 Home Attendance: 135,950 (3,578 avg. - 28th in AHL)

2011-12 Regular Season Record: 29-40-5-2, 65 pts. (5th in East Division/15th in Eastern Conference/30th in AHL)

2012 Playoff Record: Did not qualify

2012-13 VS. SENATORS ALL-TIME SERIES VS. SENATORS

			Но	me				Roa	ıd			1	Γota	ıls	
Season	W	L	Т	OTL	SOL	W	L	Т	OTL	SOL	W	L	Т	OTL	SOL
2002-03	0	0	1	0	_	0	0	0	1	_	0	0	1	1	_
TOTALS	0	0	1	0	0	0	0	0	1	0	0	0	1	1	0



Bridgeport Sound Tigers

600 Main Street Bridgeport, CT 06604 www.soundtigers.com

Phone: (203) 334-4625 Fax: (203) 335-1719

Owner: President: General Manager: Head Coach: Assistant Coaches:

Charles Wang Howard Saffan Garth Snow Scott Pellerin Eric Boguniecki, Doug Holewa

Medical Trainer: Matt Rain Equipment Manager: Leni DiCostanzo Communications: Jamie Palatini Phil Giubileo Broadcaster:

Home Arena: Webster Bank Arena Capacity: 8,412 2001-02 Entered AHL:

Calder Cups: None Seasons in Playoffs: 7 of 11 Conference: Eastern Division: Northeast Time Zone: Eastern Affiliation: New York Islanders Team Colors: Orange, Blue

2011-12 Home Attendance: 185,236 (4,875 avg. - 20th in AHL)

2011-12 Regular Season Record: 41-26-3-6, 91 pts. (1st in Northeast Division/3rd in Eastern Conference/7th in AHL) 2012 Playoff Record: 0-3 (lost to Connecticut 0-3 in Eastern Conference Quarterfinals)

2012-13 VS. SOUND TIGERS

No games scheduled



Charlatte Checkers

210 E. Trade Street, Suite E480 Charlotte, NC 28202 www.gocheckers.com

> Phone: (704) 342-4423 Fax: (704) 377-4595

Owner/CEO/Governor: Chief Operating Officer: Senior VP of Hockey Business Operations: Head Coach/General Manager:

Assistant Coach: Athletic Trainer: Equipment Manager: Media Relations:

Broadcaster:

Jason Shaya 2011-12 Home Attendance: 257,189 (6,768 avg. – 8th in AHL)

2011-12 Regular Season Record: 38-29-3-6, 85 pts. (3rd in Midwest Division/9th in Western Conference/

Michael A. Kahn

Derek Wilkinson

Geordie Kinnear

Mike Lappan, Paul Branecky

Brian Maddox

Tera Black

leff Daniels

Steve Latin

15th in AHL) 2012 Playoff Record: Did not qualify Home Arena: Time Warner Cable Arena

Capacity: 6,800 (lower level) Entered AHL: 2010-11 Calder Cups: None

Seasons in Playoffs: 1 of 2 Conference: Western Division: South Time Zone: Eastern

Affiliation: Carolina Hurricanes Team Colors: Red, Black, Silver

2012-13 VS. CHECKERS

10/26	CHARLOTTE	7:00
1/16	@ Charlotte	7:00
1/17	@ Charlotte	7:00
2/17	CHARLOTTE	4:00

ALL-TIME SERIES VS. CHECKERS

		H	lom	e				Ro	oad			Т	ota	ls	
Season	W	L	Т	OTL	SOL	W	L	Т	OTL	SOL	W	L	Т	OTL	SOL
2011-12	0	2		0	0	0	2		0	0	0	4		0	0
TOTALS	0	2		0	0	0	2		0	0	0	4		0	0



Chicago Wolves

2301 Ravine Way Glenview, IL 60025 www.chicagowolves.com

Phone: (847) 724-4625 Fax: (847) 724-1652

Chairman/Governor: President: General Manager: Senior Advisor/Director of Hockey Operations: Assistant General Manager: Head Coach: Assistant Coaches:

Goaltending Coach: Athletic Trainer: Equipment Manager: Media Relations: Broadcasters: Don Levin Mike Gordon Wendell Young

Gene Ubriaco Bill Bentley Scott Arniel Mike Foligno, Nolan Baumgartner Stan Dubicki Kevin Kacer Craig Kogut Lindsey Willhite, Jus

Lindsey Willhite, Justin Skelnik Jason Shaver, Bill Gardner Home Arena:
Capacity:
Began Play:
Entered AHL:
Calder Cups:
Seasons in Playoffs:
Conference:
Division:
Time Zone:
Affiliation:
Team Colors:

Allstate Arena 16,692 1994-95 (IHL) 2001-02 Two (2002, 2008) 8 of 11 Western Midwest Central

Vancouver Canucks Burgundy, Gold, Black

Totals

2011-12 Home Attendance: 300,550 (7,909 avg. – 2nd in AHL)

2011-12 Regular Season Record: 42-27-4-3, 91 pts. (1st in Midwest Division/3rd in Western Conference/8th in AHL) 2012 Playoff Record: 2-3 (lost to San Antonio 2-3 in Western Conference Quarterfinals)

2012-13 VS. WOLVES

10/28 @ Chicago 5:00 11/23 CHICAGO 7:00 12/7 @ Chicago CHICAGO 8:30 12/22 7:00 1/5 @ Chicago 8:00 3/13 CHICAGO 7:00 4/10 CHICAGO 7:00 4/21 @ Chicago 5:00

ALL-TIME SERIES VS. WOLVES Home Road

Season	W	L	T	OTL	SOL	W	L	T	OTL	SOL	W	L	T	OTL	SOL
1996-97	1	0			0	2	1			0	3	1			0
1997-98	1	1			1	1	0			0	2	1			1
1998-99	2	0			0	0	3			0	2	3			0
1999-00	0	0			1	2	0			0	2	0			1
2000-01	3	1		0	0	3	1		0	0	6	2		0	0
2001-02	4	2	0	0		3	3	0	0		7	5	0	0	
2002-03	1	1	2	0		2	1	0	1		3	2	2	1	
2003-04	4	1	0	0		2	3	0	0		6	4	0	0	
2004-05	1	4		0	0	4	1		0	0	5	5		0	0
2005-06	1	0		1	0	1	1		0	0	2	1		1	0
2006-07	2	0		0	0	0	2		0	0	2	2		0	0
2007-08	0	1		1	0	1	1		0	0	1	2		1	0
2008-09	2	0		0	0	1	1		0	0	3	1		0	0
2009-10	1	2		0	0	0	3		0	0	1	5		0	0
2010-11	1	2		0	0	2	1		0	0	3	3		0	0
2011-12	1	1_		0	0	0	1_		1	0	1	2		1	0_
TOTALS	25	16	2	2	2	24	23	0	2	0	49	39	2	4	2
AHL TOTALS	S 18	14	2	2	0	16	18	0	2	0	34	32	2	4	0

Playoffs	Hor	ne	Roa	ad	Totals	
Year	W	L	W	L	W L	
2000	1	2	1	2	2 4	
2002	1	2	1	1	2 3	
2003	2	0	2	0	4 0	
2004	0	2	0	2	0 4	
TOTALS	4	6	4	5	8 11	
AHL TOTALS	3	4	3	3	6 7	



Connecticut Whale

One Civic Center Plaza Hartford, CT 06103 www.ctwhale.com

Phone: (860) 249-6333 Fax: (860) 249-4226

President & GM, NY Rangers: Senior VP/GM, AEG Management CT: General Manager:

Head Coach: Assistant Coaches: Athletic Trainer:

Equipment Manager: Media Relations/Broadcaster: Glen Sather

2011-12 Home Attendance: 173,788 (4,573 avg. - 23rd in AHL)

2011-12 Regular Season Record: 36-26-7-7, 86 pts. (2nd in

Chuck Steedman Jim Schoenfeld Ken Gernander Jeff Beukeboom, Pat Boller

Damien Hess Russell Holdredae Bob Crawford

Home Arena: XL Center Veterans Memorial Coliseum

15.635 Capacity: Entered AHL: 1997-98 (as Hartford

Wolf Pack) Calder Cups: One (2000) Seasons in Playoffs: 14 of 15 Conference: Factorn Division: Northeast

Time 7one Eastern Affiliation: **New York Rangers** Team Colors: Green, White, Royal Blue, Powder Blue

Northeast Division/6th in Eastern Conference/13th in AHL) 2012 Playoff Record: 5-4 (defeated Bridgeport 3-0 in Eastern Conference Quarterfinals; lost to Norfolk 2-4 in Eastern Conference Semifinals)

2012-13 VS. WHALE

No games scheduled

ALL-TIME SERIES VS. WHALE*

			Но	me				Ro	ad				Tot	als	
Season	W	L	Т	OTL	SOL	W	L	Т	OTL	SOL	W	L	Т	OTL	SOL
2008-09	1	0		0	0	0	1		0	0	1	1		0	0
TOTALS	1	0		0	0	0	1		0	0	1	1		0	0
									*	Hartfor	d Wolf	Pack	(19	97-Nov	. 2010)



Kamilton Bulldogs

101 York Boulevard Hamilton, Ontario L8R 3L4 www.hamiltonbulldogs.com

Phone: (905) 529-8500 Fax: (905) 777-2360

Owner/Chairman: President/Governor: General Manager: Head Coach: Assistant Coaches: Athletic Therapist: Equipment Manager: Media Relations: Broadcaster:

Michael Andlauer Stephen Ostaszewicz Marc Bergevin Svlvain Lefebvre

Ron Wilson, Donald Dufresne Luc Leblanc John Forget

Derek Wills, Jed Bick Derek Wills

Copps Coliseum Home Arena: Capacity: 8,819 (lower bowl) Entered AHL: 1996-97 Calder Cups: One (2007) Seasons in Playoffs: 12 of 16 Conference: Western Division: North Time Zone: Fastern Affiliations: Montreal Canadiens

Red, Blue

2011-12 Home Attendance: 184,232 (4,848 avg. - 21st in AHL)

2011-12 Regular Season Record: 34-35-2-5, 75 pts. (5th in North Division/14th in Western Conference/26th in AHL) 2012 Playoff Record: Did not qualify

2012-13 VS. **BULLDOGS**

HAMILTON 10/13 7:00 2/1 @ Hamilton 7:30 HAMILTON 3/8 7:00 3/10 @ Hamilton 5:00

ALL-TIME SERIES VS. BULLDOGS

			Ho	me				Ro	ad				Tota	als	
Season	W	L	Т	OTL	SOL	W	L	Τ	OTL	SOL	W	L	Т	OTL	SOL
2001-02	2	0	0	0		1	1	0	0		3	1	0	0	
2002-03	0	1	0	0		1	0	0	0		1	1	0	0	
2003-04	1	0	1	0		2	0	0	0		3	0	1	0	
2004-05	1	1		0	0	0	2		0	0	1	3		0	0
2005-06	2	1		0	1	2	2		0	0	4	3		0	1
2006-07	2	2		0	1	1	4		0	0	3	6		0	1
2007-08	2	2		0	0	1	3		0	0	3	5		0	0
2008-09	1	2		0	0	1	2		0	0	2	4		0	0
2009-10	1	2		0	0	1	1		0	1	2	3		0	1
2010-11	2	1		0	0	2	1		0	0	4	2		0	0
2011-12	4	1		0	0	2	3		0	0	6	4		0	0
TOTALS	18 1	13	1	0	2	14	19	0	0	1	32	32	1	0	3

Team Colors:

Playoffs	Home	Road	Totals
Year	W L	W L	W L
2009	1 2	3 0	4 2
TOTALS	1 2	3 0	4 2



Kershey Bears

550 West Hersheypark Drive Hershey, PA 17033 www.hersheybears.com

Phone: (717) 534-3380 Fax: (717) 534-3383

Cheif Executive Officer: President/COO:

President/General Manager: Head Coach: Assistant Coach:

Trainer:

Equipment Manager: Media Relations/Broadcaster: Ted Kleisner Bill Simpson Doug Yingst Mark French Troy Mann Dan Stuck Justin Kullman

Scott Stuccio

2011-12 Home Attendance: 375,146 (9,872 avg. - 1st in AHL)

Division/5th in Eastern Conference/9th in AHL)

2011-12 Regular Season Record: 38-26-4-8, 88 pts. (3rd in East

Home Arena: Capacity: Entered AHL: Calder Cups:

Conference:

Seasons in Playoffs:

Giant Center 10,500 1938-39 11 (1947, 1958, 1959,

1969, 1974, 1980, 1988, 1997, 2006, 2009, 2010) 63 of 74 Eastern

Division: East
Time Zone: Eastern
Affiliation: Washington Capitals
Team Colors: Chocolate Brown, Gray

2012 Playoff Record: 2-3 (lost to Wilkes-Barre/Scranton 2-3 in Eastern Conference Quarterfinals) 2012-13 VS. BEARS ALL-TIME SERIES

No games scheduled

ALL-TIME SERIES VS. BEARS

			Ho	me				Ro	ad				Tota	ls	
Season	W	L	Т	OTL	SOL	W	L	Т	OTL	SOL	W	L	Т	OTL	SOL
2001-02	1	0	0	0		1	0	0	0		2	0	0	0	
2002-03	1	0	0	0		1	0	0	0		2	0	0	0	
2005-06	1	0		0	0	1	0		0	0	2	0		0	0
TOTALS	3	0	0	0	0	3	0	0	0	0	6	0	0	0	0



Kouston Aeros

5300 Memorial Drive, Suite 770 Houston, TX 77007 www.aeros.com

> Phone: (713) 974-7825 Fax: (713) 361-7900

General Manager: Head Coach: Assistant Coaches: Athletic Trainer: Equipment Manager: Public Relations: Broadcaster: Jim Mill John Torchetti Sebastien Laplante, Mike Van Ryn Jody Green Mike Lefczik Josh Fisher Joe O'Donnell Home Arena:
Capacity:
Began Play:
Entered AHL:
Calder Cups:
Seasons in Playoffs:
Conference:
Division:

Time Zone:

Affiliation:

Team Colors:

Toyota Center 8,939 (lower bowl) 1994-95 (IHL) 2001-02 One (2003) 9 of 11 Western South Central Minnesota Wild Green. Red. Gold

2011-12 Home Attendance: 278,299 (7,324 avg. – 5th in AHL) 2011-12 Regular Season Record: 35-25-5-11, 86 pts. (4th in West Division/8th in Western Conference/14th in AHL)

2012 Playoff Record: 1-3 (lost to Oklahoma City 1-3 in Western Conference Quarterfinals)

2012-13 VS. AEROS

11/4 @ Houston 1/25 HOUSTON 7:00 1/26 HOUSTON 7:00 2/6 HOUSTON 7:00 3/29 @ Houston 8:05 4/2 @ Houston 8:05

ALL-TIME SERIES VS AFROS

			Hoi	me				Ro	ad			To	otals	5	
Season	W	L	Т	OTL	SOL	W	L	Т	OTL	SOL	W	L	Т	OTL	SOL
1996-97	0	0			0	1	0			0	1	0			0
1997-98	0	1			0	0	0			1	0	1			1
1998-99	0	1			0	0	0			1	0	1			1
1999-00	1	0			1	2	1			1	3	1			2
2000-01	3	0		0	0	1	1		0	0	4	1		0	0
2001-02	3	1	2	0		1	2	3	0		4	3	5	0	
2002-03	3	2	0	0		2	2	1	0		5	4	1	0	
2003-04	3	2	0	0		2	3	0	0		5	5	0	0	
2004-05	2	1		1	0	2	2		0	0	4	3		1	0
2005-06	0	1		0	1	1	1		0	0	1	2		0	1
2006-07	1	0		0	1	1	1		0	0	2	1		0	1
2007-08	0	1		0	0	0	0		1	0	0	1		1	0
2008-09	1	0		0	0	0	1		0	0	1	1		0	0
2009-10	2	1		0	0	1	1		1	0	3	2		1	0
2010-11	1	1		0	0	1	1		0	0	2	2		0	0
2011-12	0	2		0	1	1_	2		0	0	1_	4		0	1
TOTALS	20	14	2	1	4	16	18	4	2	3	36	32	6	3	7
AHL TOTALS	16	12	2	1	3	12	16	4	2	0	28	28	6	3	3
Playoffs Year			W	me L			Ro W	L				Tota W	als L		
2003			2	2			1	2				3	4		
TOTALS			2	2			1	2				3	4		



Lake Erie Mansters

One Center Ice Cleveland, OH 44115 www.lakeeriemonsters.com

Phone: (216) 420-0000 Fax: (216) 420-2298

Home Arena:

Majority Owner: Dan Gilbert Presidents: Leo Komoroski, Kerry Bubolz

Senior VP/COO: Mike Ostrowski

Director of AHL Operations/ Assistant Coach:

Head Coach: Assistant Coach: Athletic Trainer:

Equipment Manager: Communications: Broadcaster:

David Oliver

Dean Chynoweth Jock Callander **Brent Woodside** Dusty Halstead Saraĥ Jamieson, Brian Gleason

Capacity: Entered AHL: Calder Cups: Seasons in Playoffs: Conference: Division:

Time Zone: Affiliation: Team Colors: Quicken Loans Arena

20,093 (10,025 lower bowl) 2007-08 None 1 of 5 Western

Eastern Colorado Avalanche Red. Blue, Yellow, Black

North

2011-12 Home Attendance: 298,096 (7,845 avg. - 3rd in AHL)

Doug Plagens

2011-12 Regular Season Record: 37-29-3-7, 84 pts. (3rd in North Division/10th in Western Conference/16th in AHL) 2012 Playoff Record: Did not qualify

2012-13 VS. MONSTERS ALL-TIME SERIES VS. MONSTERS

11/16	@ Lake Erie	7:30		Home							Ro	ad			1	Γota	ıls	
2/15	LAKE ERIE	7:00	Season	W	L	Т	OTL	SOL	W	L	Т	OTL	SOL	W	L	Т	OTL	SOL
3/9	LAKE ERIE	7:00	2007-08	4	1		0	0	2	2		0	1	6	3		0	1
3/22	LAKE ERIE	7:00	2008-09	2	2		0	0	2	0		1	1	4	2		1	1
3/23	@ Lake Erie	7:30	2009-10	3	1		0	0	1	2		0	1	4	3		0	1
4/20	@ Lake Erie	7:30	2010-11	2	2		0	0	1	2		0	1	3	4		0	1
			2011-12	3	0		0	0	1	1		11	0	4	1_		1	0
			TOTALS	14	6	0	0	0	7	7	0	2	4	21	13	0	2	4



Manchester Monarchs

555 Elm Street Manchester, NH 03101 www.manchestermonarchs.com

> Phone: (603) 626-7825 Fax: (603) 626-7022

> > Team Colors:

General Manager: President/Governor: Director of Hockey Operations: Head Coach:

Assistant Coach: Athletic Trainer: Equipment Manager: Public Affairs/Relations:

Broadcaster:

Ron Hextall Darren Abbott Hubie McDonough Mark Morris Freddy Mever Mike Muir Mike Holden Kim Mueller. Greg Rosa

Home Arena: Verizon Wireless Arena Capacity: 9.852 Entered AHL: 2001-02

Calder Cups: None 10 of 11 Seasons in Playoffs: Conference: Eastern Division: Atlantic Time Zone: Eastern Affiliation:

Los Angeles Kings Purple, Gold, Silver, Black

2011-12 Home Attendance: 216,622 (5,701 avg. - 12th in AHL)

Ken Cail

2011-12 Regular Season Record: 39-32-2-3, 83 pts. (2nd in Atlantic Division/8th in Eastern Conference/18th in AHL) 2012 Playoff Record: 1-3 (lost to Norfolk 1-3 in Eastern Conference Quarterfinals)

2012-13 VS. MONARCHS ALL-TIME SERIES VS. MONARCHS

			Hon	ne				R	oad				Tota	ls	
Season	W	L	Т	OTL	SOL	W	L	Т	OTL	SOL	W	L	Т	OTL	SOL
2008-09	0	0		0	1	1	0		0	0	1	0		0	1
TOTALS	0	0		0	1	1	0		0	0	1	0		0	1



Milmaukee Admirals

1001 North Fourth Street Milwaukee, WI 53203 www.milwaukeeadmirals.com

> Phone: (414) 227-0550 Fax: (414) 227-0568

Governor President General Manager: Head Coach: Assistant Coach: Athletic Trainer: Equipment Manager: Communications: Broadcaster:

Harris Turer Jon Greenberg Paul Fenton Dean Evason Stan Drulia Doug Agnew Dave Randolph Charlie Larson Aaron Sims

Capacity: Began Play: Entered AHL: Calder Cups: Seasons in Playoffs: Conference: Division: Time Zone: Affiliation:

Team Colors:

Home Arena:

BMO Harris Bradley Center 17,845 1977-78 (IHL) 2001-02 One (2004) 10 of 11 Western Midwest Central Nashville Predators Gray, Ice Blue

2011-12 Home Attendance: 236,579 (6,226 avg. – 10th in AHL) 2011-12 Regular Season Record: 40-29-2-5, 87 pts. (2nd in Midwest Division/5th in Western Conference/10th in AHL)

2012 Playoff Record: 0-3 (lost to Abbotsford 0-3 in Western Conference Quarterfinals)

2012-13 VS. ADMIRALS

10/12	MILWAUKEE	7:00
11/7	MILWAUKEE	11 a.m
11/25	MILWAUKEE	4:00
1/6	@ Milwaukee	4:00
3/1	@ Milwaukee	8:00
3/3	@ Milwaukee	4:00
3/16	@ Milwaukee	8:00
4/12	MILWAUKEE	7:00

ALL-TIME SERIES VS. ADMIRALS

			Ho	me				Ro	ad			1	ota	ls	
Season	W	L	Т	OTL	SOL	W	L	Т	OTL	SOL	W	L	Т	OTL	SOL
1996-97	0	0			0	0	1			0	0	1			0
1997-98	1	0			0	0	1			1	1	1			1
1998-99	2	1			0	1	4			0	3	5			0
1999-00	4	1			0	2	1			1	6	2			1
2000-01	4	1		0	0	4	0		1	1	8	1		1	1
2001-02	4	1	1	0		2	1	3	0		6	2	4	0	
2002-03	1	1	1	0		1	1	1	0		2	2	2	0	
2003-04	3	1	0	0		2	1	1	0		5	2	1	0	
2004-05	2	2		0	0	2	2		0	0	4	4		0	0
2005-06	3	1		0	0	3	1		0	0	6	2		0	0
2006-07	1	2		1	0	1	1		2	0	2	3		3	0
2007-08	1	2		0	1	1	3		0	0	2	5		0	1
2008-09	2	2		0	0	0	3		1	0	2	5		1	0
2009-10	2	1		0	0	2	1		0	0	4	2		0	0
2010-11	1	2		0	1	2	2		0	0	3	4		0	1
2011-12	1	1		0	0	1	0		0	1	2	1		0	1_
TOTALS	32	19	2	1	2	24	23	5	4	4	56	42	7	5	6
ΔΗΙ ΤΟΤΔΙ	521	16	2	1	2	17	16	5	3	1	38	32	7	4	3

Playoffs	Home	Road	Totals
Year	W L	W L	W L
2006	0 2	0 2	0 4
TOTALS	0 2	0 2	0 4



Norfolk Admirals

201 East Brambleton Avenue Norfolk, VA 23510 www.norfolkadmirals.com

> Phone: (757) 640-1212 Fax: (757) 622-0552

President: Executive VP/Governor: General Manager: Assistant General Manager: Bob Ferguson Head Coach: Associate Coach: Assistant Coach: Athletic Trainer: Equipment Manager: Communications: Broadcasters:

Ken Young Joe Gregory Bob Murray Trent Yawney Mike Haviland Marty Wilford Joe Huff Joe Guilmet Keith Phillips Pete Michaud

Home Arena: Capacity: Entered AHL: Calder Cups: Seasons in Playoffs: Conference: Division: Time Zone: Affiliation: Team Colors:

Norfolk Scope 8,700 2000-01 One (2012) 9 of 12 Eastern Fast Fastern Anaheim Ducks

Blue, Red, Gold

2011-12 Home Attendance: 194,521 (5,119 avg. – 19th in AHL)
2011-12 Regular Season Record: 55-18-1-2, 113 pts. (1st in East
Division/1st in Eastern Conference/1st in AHL)
2012 Playoff Record: 15-3 (defeated Manchester 3-1 in Eastern Conference Quarterfinals; defeated
Connecticut 4-2 in Eastern Conference Semifinals; defeated St. John's 4-0 in Eastern Conference Finals; defeated Toronto 4-0 in Calder Cup Finals)

2012-13 VS. **ADMIRALS**

No games scheduled

ALL-TIME SERIES VS. ADMIRALS

	Home							Ro	oad		Totals				
Season	W	L	Т	OTL	SOL	W	L	Т	OTL	SOL	W	L	Т	OTL	SOL
2001-02	1	0	0	0		1	0	0	0		2	0	0	0	
2002-03	0	1	0	0		0	0	1	0		0	1	1	0	
2008-09	1	0		0	0	1	0		0	0	2	0		0	0
TOTALS	2	1	n	0	Λ.	2	n	1	Λ	0	1	1	1	0	



Owner/President: General Manager: Head Coach: Assistant Coaches:

Athletic Trainer: Equipment Manager: Public Relations: Broadcaster:

Bob Funk Jr. Bill Scott Todd Nelson Gerry Fleming, Rocky Thompson Brandon Dionne Matt Mitchell Josh Evans Jim Byers

Oklahoma City Barons

501 North Walker Avenue, Suite 140 Oklahoma City, OK 73102 www.okcbarons.com

> Phone: (405) 232-4625 Fax: (405) 232-4622

Home Arena: Capacity: Entered AHL: Calder Cups: Seasons in Playoffs: Conference: Division:

Time Zone: Affiliation: Team Colors: Cox Convention Center 7,500

2010-11 None 2 of 2 Western West Central

Edmonton Oilers Navy Blue, Tan, Red

2011-12 Home Attendance: 140,008 (3,684 avg. - 26th in AHL)

2011-12 Regular Season Record: 45-22-4-5, 99 pts. (1st in West Division/1st in Western Conference/2nd in AHL) 2012 Playoff Record: 8-6 (defeated Houston 3-1 in Western Conference Quarterfinals: defeated San Antonio 4-1 in Western Conference Semifinals; lost to Toronto 1-4 in Western Conference Finals)

2012-13 VS. BARONS

OKLAHOMA CITY 7:00 1/23 **OKLAHOMA CITY** 7:00 2/8 @ Oklahoma City 8:00 2/9 8:00 @ Oklahoma City

ALL-TIME SERIES VS. BARONS

		н	ome	9			Ro	ad		Tota	ıls				
Season	W	L	Т	OTL	SOL	W	L	Т	OTL	SOL	W	L	Т	OTL	SOL
2010-11	1	0		0	1	1	0		1	0	2	0		1	1
2011-12	2	2		0	0	2	2		0	0	4	4		0	0_
TOTALS	3	2		0	1	3	2		1	0	6	4		1	1



Tearia Rivermen

201 SW Jefferson Avenue Peoria, IL 61602 www.rivermen.net

Phone: (309) 676-1040 Fax: (309) 676-2488

Chief Operating Officer: Jason Penning GM of Hockey Operations: Kevin McDonald Head Coach: Dave Allison Assistant Coach: Scott Allen Athletic Trainer: Dustin Flynn Equipment Manager: Steve Castelletti Communications/ Broadcaster: Brendan Burke

2011-12 Home Attendance: 205,726 (5,414 avg. – 16th in AHL) 2011-12 Regular Season Record: 39-33-2-2, 82 pts. (4th in Midwest Division/11th in Western Conference/19th in AHL)

2012 Playoff Record: Did not qualify

Home Arena:

Capacity: Began Play: Entered AHL: Calder Cups: Seasons in Playoffs: Conference: Division: Time Zone:

Affiliation: Team Colors: Peoria Civic Center -Carver Arena 9.919 1982-83 (IHL) 2005-06 None

3 of 7 Western Midwest Central St. Louis Blues Navy, Royal Blue, Gold

2012-13 VS. RIVERMEN

11/10	@ Peoria	8:05
11/24	@ Peoria	8:35
12/5	PEORIA	7:00
12/14	PEORIA	7:00
1/12	PEORIA	7:00
3/2	@ Peoria	8:05
3/17	@ Peoria	4:05
3/19	@ Peoria	8:05
4/13	PEORIA	7:00
4/19	PEORIA	7:00

ALL-TIME SERIES VS. RIVERMEN

			Hon	ne				Ro	ad			Т	otal	S	
Season	W	L	Т	OTL	SOL	W	L	Τ	OTL	SOL	W	L	Т	OTL	SOL
2005-06	2	0		0	0	1	1		0	0	3	1		0	0
2006-07	2	2		0	0	2	2		0	0	4	4		0	0
2007-08	0	2		0	1	2	1		0	0	2	3		0	1
2008-09	1	1		1	0	1	2		0	0	2	3		1	0
2009-10	1	3		0	0	2	1		0	1	3	4		0	1
2010-11	1	3		0	0	2	2		0	0	3	5		0	0
2011-12	0	1		1	0	1	1		0	0	1	2		1	0_
TOTALS	7	12	0	2	1	11	10	0	0	1	18	22	0	2	2



Partland Tirates

94 Free Street Portland, ME 04101 www.portlandpirates.com

Phone: (207) 828-4665 Fax: (207) 773-3278

Chairman: Managing Owner/CEO: General Manager: Head Coach: Assistant Coach: Goaltending Coach: Athletic Trainer: Equipment Manager: Communications:

Broadcaster:

Lyman Bullard Jr. **Brian Petrovek** Brad Treliving Ray Edwards John Slaney Mike Minard Mike Booi John Krouse Chris Knoblock **Jeff Mannix**

Home Arena: Cumberland County Civic Center Capacity: 6,733 Entered AHL: 1993-94 Calder Cups: One (1994) Seasons in Playoffs: 14 of 19 Conference: Eastern Division: Atlantic Time Zone: Eastern Affiliation: **Phoenix Coyotes**

Red, Silver, Black

2011-12 Home Attendance: 195,997 (5,158 avg. - 18th in AHL)

2011-12 Regular Season Record: 36-31-4-5, 81 pts. (3rd in Atlantic Division/9th in Eastern Conference/20th in AHL)

Team Colors:

2012 Playoff Record: Did not qualify

2012-13 VS. PIRATES

No games scheduled



Pranidence Bruins

1 LaSalle Square Providence, RI 02903 www.providencebruins.com

> Phone: (401) 273-5000 Fax: (401) 273-5004

Owner/Chairman: Chief Executive Officer: President: General Manager: Assistant General Manager: Don Sweeney Head Coach: Assistant Coach: Athletic Trainer: Equipment Manager:

Matt Poore Peter Chiarelli Bruce Cassidy Kevin Dean Mark Grotzinger Jason Berger Kevin Boryczki,

H. Larue Renfroe

Jeff Fear

Public Relations: Caroline Greene Broadcasters: Nick Gagalis

Dunkin' Donuts Center Providence Home Arena:

Capacity: 11,075 Entered AHL: 1992-93 Calder Cups: One (1999) 15 of 20 Seasons in Playoffs: Conference: Fastern Division: Atlantic Time Zone: Eastern Affiliation: **Boston Bruins** Team Colors: Black, Gold

2011-12 Home Attendance: 297,037 (7,817 avg. - 4th in AHL)

2011-12 Regular Season Record: 35-34-3-4, 77 pts. (4th in Atlantic Division/12th in Eastern Conference/25th in AHL)

2012 Playoff Record: Did not qualify

2012-13 VS. BRUINS



Rachester Americans

1 War Memorial Square Rochester, NY 14614 www.amerks.com

Phone: (585) 454-5335 Fax: (585) 454-3954

Conference:

Owner: President: General Manager: Head Coach: Assistant Coach: Development Coach: Goaltending Coach: Athletic Trainer:

Equipment Manager:

Public Relations:

Broadcaster:

Terrance M. Pegula Theodore N. Black Darcy Regier Ron Rolston Chadd Cassidy Chris Taylor Bob Janosz Rob Frost Ben Laing

Rob Crean, Warren Kosel Don Stevens

Home Arena: Blue Cross Arena at the Rochester War Memorial

Capacity: 10.662 Entered AHL: 1956-57 Calder Cups:

Six (1965, 1966, 1968, 1983, 1987, 1996) Seasons in Playoffs: 42 of 56 Western North

Division: Time Zone: Eastern Affiliation: **Buffalo Sabres** Team Colors: Red. Blue

2011-12 Home Attendance: 212,605 (5,595 avg. - 13th in AHL) 2011-12 Regular Season Record: 36-26-10-4, 86 pts. (2nd in North Division/7th in Western Conference/12th in AHL)

2012 Playoff Record: 0-3 (lost to Toronto 0-3 in Western Conference Quarterfinals)

2012-13 VS. **AMERICANS**

10/19 @ Rochester 7:05 12/19 ROCHESTER 7:00

ALL-TIME SERIES VS. AMERICANS

Home						Road					Totals				
Season	W	L	Т	OTL	SOL	W	L	Т	OTL	SOL	W	L	T	OTL	SOL
2001-02	0	2	0	0		1	1	0	0		1	3	0	0	
2002-03	2	0	0	0		2	0	0	0		4	0	0	0	
2003-04	0	0	1	0		0	1	0	0		0	1	1	0	
2004-05	1	0		0	0	0	1		0	0	1	1		0	0
2005-06	3	0		0	0	1	2		0	0	4	2		0	0
2006-07	3	1		0	0	1	2		1	0	4	3		1	0
2007-08	2	2		0	0	1	3		0	0	3	5		0	0
2008-09	2	0		0	1	3	0		0	0	5	0		0	1
2009-10	1	2		0	0	2	1		0	0	3	3		0	0
2010-11	3	0		0	0	1	1		0	1	4	1		0	1
2011-12	2	0		0	11	1	2		0	0	3	2		0	1_
TOTALS	19	7	1	0	2	13	14	0	1	1	32	21	1	1	3



Rockford Icehogs

300 Elm Street Rockford, IL 61101 www.icehogs.com

Phone: (815) 986-6465 Fax: (815) 963-0974

Home Arena:

Entered AHL:

Calder Cups:

Conference:

Seasons in Playoffs:

Capacity:

Governor: Head Coach: Assistant Coaches: Goaltending Coach: Athletic Trainer: Equipment Manager: Communications: Broadcaster:

Mark Rernard Ted Dent Steve Poapst, Ben Simon Andrew Allen D.J. Jones Russ Holden Mike Peck, Nate Haeni

Division: Mike Peck Time Zone: Affiliation: Team Colors: **BMO Harris Bank Center**

5.767 2007-08 None 3 of 5 Western Midwest Central

Chicago Blackhawks Red, Black, Blue

2011-12 Home Attendance: 161,286 (4,244 avg. - 25th in AHL) 2011-12 Regular Season Record: 35-32-2-7, 79 pts. (5th in Midwest Division/12th in Western Conference/21st in AHL)

2012 Playoff Record: Did not qualify

2012	IJ VJ. ICLI	100
10/27	ROCKFORD	7:00
11/9	ROCKFORD	7:00
12/9	ROCKFORD	4:00
12/31	ROCKFORD	6:00
1/9	@ Rockford	8:05
1/11	@ Rockford	8:05
1/19	@ Rockford	8:05
2/22	@ Rockford	8:05

2012-13 VS. ICEHOGS ALL-TIME SERIES VS. ICEHOGS

			Hon	ne				R	oad			1	ota	ls	
Season	W	L	Т	OTL	SOL	W	L	Т	OTL	SOL	W	L	Т	OTL	SOL
2007-08	1	1		0	0	0	1		0	1	1	2		0	1
2008-09	2	0		0	0	1	0		1	0	3	0		1	0
2009-10	0	4		0	0	1	2		1	0	1	6		1	0
2010-11	2	0		0	1	0	3		0	0	2	3		0	1
2011-12	1	1		0	0	0	1		0	1	1	2		0	1_
TOTALS	6	6	0	0	1	2	7	0	2	2	8	13	0	2	3



San Antonio Rampage

One AT&T Center San Antonio, TX 78219 www.sarampage.com

Phone: (210) 444-5554 Fax: (210) 444-5699

Chairman: President/Governor: General Manager: Head Coach: Assistant Coach: Athletic Trainer: Equipment Manager: Media Relations:

Broadcaster:

Peter Holt Rick Pych Michael Santos Chuck Weber Jason Cipolla Chris Walker Steve Passineau

Dan Weiss, Alex DiFilippo, Kristian Limas Dan Weiss Home Arena: Capacity: Entered AHL: Calder Cups: Seasons in Playoffs: Conference: Division: Time Zone:

Affiliation:

Team Colors:

6,374 (lower bowl) 2002-03 None 3 of 10 Western South Central Florida Panthers Black, Grey, Silver

MassMutual Center

6.789

1994-95

AT&T Center

2011-12 Home Attendance: 271,083 (7,134 avg. – 7th in AHL)

2011-12 Regular Season Record: 41-30-3-2, 87 pts. (3rd in West Division/6th in Western Conference/11th in AHL)
2012 Playoff Record: 4-6 (defeated Chicago 3-2 in Western Conference Quarterfinals; lost to Oklahoma City 1-4 in Western Conference Semifinals)

2012-13 VS. RAMPAGE

	@ San Antonio	8:30
2/23	SAN ANTONIO	7:00
2/24	SAN ANTONIO	4:00
3/28	@ San Antonio	8:00

ALL-TIME SERIES VS. RAMPAGE

Home						Road					Totals				
Season	W	L	Т	OTL	SOL	W	L	Т	OTL	SOL	W	L	Т	OTL	SOL
2002-03	3	2	0	0		3	2	0	0		6	4	0	0	
2003-04	3	1	1	0		3	2	0	0		6	3	1	0	
2004-05	2	2		0	0	4	0		0	0	6	2		0	0
2005-06	2	0		0	0	2	0		0	0	4	0		0	0
2006-07	2	0		0	0	1	0		1	0	3	0		1	0
2007-08	1	0		0	0	0	1		0	0	1	1		0	0
2008-09	1	0		0	0	1	0		0	0	2	0		0	0
2009-10	1	2		0	0	0	3		0	0	1	5		0	0
2010-11	0	1		1	0	2	0		0	0	2	1		1	0
2011-12	1	0		1	0	1	1		0	0	2	1		1	0_
TOTALS	16	8	1	2	0	17	9	0	1	0	33	17	1	3	0



Springfield Falcons

45 Falcons Way Springfield, MA 01103 www.falconsahl.com

Phone: (413) 739-3344 Fax: (413) 739-3389

Majority Owner: President/ General Manager: Head Coach: Assistant Coaches: Athletic Trainer: Equipment Manager: Media Relations: Broadcaster: Charlie Pompea

Bruce Landon Brad Larsen

Nolan Pratt, Jared Bednar Tom Bourdon Ralph Calvanese

Eric Levine Mike Kelly Home Arena: Capacity: Entered AHL: Calder Cups: Seasons in Playoffs: Conference:

Calder Cups: None
Seasons in Playoffs: 6 of 18
Conference: Eastern
Division: Northeast
Time Zone: Eastern

Affiliation: Columbus Blue Jackets Team Colors: Blue, Black, Red, Grey

2011-12 Home Attendance: 139,050 (3,659 avg. – 27th in AHL)

2011-12 Regular Season Record: 36-34-3-3, 78 pts. (4th in Northeast Division/11th in Eastern Conference/22nd in AHL) 2012 Playoff Record: Did not qualify

2012-13 VS. FALCONS



St. John's IceCaps

100 New Gower St. Suite 800, Cabot Place St. John's, Newfoundland A1C 6K3 www.stjohnsicecaps.com

> Phone: (709) 576-2277 Fax: (709) 576-6456

President/CEO: COO/Governor: General Manager: Head Coach: Assistant Coach: Athletic Therapist:

Equipment Manager: Communications: Broadcaster:

Danny Williams Glenn Stanford Craig Heisinger Keith McCambridge Mark Morrison Alain Chabbert Ian Cox Donnie Power, Chris Doyle

Brian Rogers

Home Arena: Capacity: Entered AHL: Calder Cups: Seasons in Playoffs: Conference: Division: Time Zone: Affiliation: Team Colors:

Mile One Centre 6.247 2011-12 None 1 of 1 Factorn Atlantic Newfoundland Winnipeg Jets Navy, Light Blue, Silver

2011-12 Home Attendance: 239,299 (6,297 avg. – 9th in AHL) 2011-12 Regular Season Record: 43-25-5-3, 94 pts. (1st in Atlantic Division/2nd in Eastern Conference/5th in AHL)

2012 Playoff Record: 7-8 (defeated Syracuse 3-1 in Eastern Conference Quarterfinals: defeated Wilkes-Barre/ Scranton 4-3 in Eastern Conference Semifinals; lost to Norfolk 0-4 in Eastern Conference Finals)

2012-13 VS. ICECAPS

No games scheduled



Syracuse Crunch

800 South State Street Syracuse, NY 13202 www.syracusecrunch.com

Phone: (315) 473-4444 Fax: (315) 473-4449

President/CEO/Governor: Senior VP of Business Operations: Vance Lederman Chief Operation Officer: General Manager: Head Coach: Assistant Coach: Athletic Trainer: Equipment Manager: Public Relations: Broadcaster:

Howard Dolgon Jim Sarosy Julien BriseBois Jon Cooper Rob Zettler **Brad Chavis** J.W. Aiken Maggie Walters Dan D'Uva

Home Arena: Onondaga County War Memorial at Oncenter

Capacity: 6,159 Entered AHL: 1994-95 Calder Cups: None 10 of 18 Seasons in Playoffs: Conference: Fastern Division: East Time Zone: Eastern

Tampa Bay Lightning Affiliation: Team Colors: Crunch Blue, Gray,

Black

2011-12 Home Attendance: 199,354 (5,246 avg. - 17th in AHL)

2011-12 Regular Season Record: 37-29-5-5, 84 pts. (4th in East Division/7th in Eastern Conference/17th in AHL) 2012 Playoff Record: 1-3 (lost to St. John's 1-3 in Eastern Conference Quarterfinals)

2012-13 VS. CRUNCH ALL-TIME SERIES VS. CRUNCH

			Ho	me				R	oad			1	Γota	ls	
Season	W	L	Т	OTL	SOL	W	L	Т	OTL	SOL	W	L	Т	OTL	SOL
2002-03	1	1	0	0		2	0	0	0		3	1	0	0	
2005-06	3	0		0	0	3	0		0	0	6	0		0	0
2006-07	2	0		0	0	0	2		0	0	2	2		0	0
2007-08	1	1		0	0	1	1		0	0	2	2		0	0
2008-09	1	0		0	1	0	1		0	11	1	1		0	2_
TOTALS	8	2	0	0	1	6	4	0	0	1	14	6	0	0	2



Texas Stars

2100 Avenue of the Stars Cedar Park, TX 78613 www.texasstarshockey.com

Phone: (512) 467-8277 Fax: (512) 600-5020

Owners:

President: General Manager: Head Coach: Assistant Coach: Athletic Trainer: Equipment Manager: Media Relations/Broadcaster: Thomas Hicks Jr., Mack Hicks, Alex Hicks Rick McLaughlin Scott White Willie Desjardins Doug Lidster D.J. Amadio Brian Garcia Owen Newkirk Home Arena: Cedar Park Center Capacity: 6,863 Entered AHL: 2009-10

Entered AHL: 2009-10
Calder Cups: None
Seasons in Playoffs: 2 of 3
Conference: Western
Division: South
Time Zone: Central
Affiliation: Dallas Stars
Team Colors: Green, Light Green, Gold

2011-12 Home Attendance: 207,855 (5,470 avg. – 15th in AHL)

2011-12 Regular Season Record: 31-40-3-2, 67 pts. (5th in West Division/15th in Western Conference/29th in AHL) 2012 Playoff Record: Did not qualify

2012-13 VS. STARS

11/3	@ Texas	8:00
11/30	TEXAS	7:00
12/1	TEXAS	7:00
3/30	@ Texas	8:00

ALL-TIME SERIES VS. STARS

			Ho	me				R	oad				Tota	ıls	
Season	W	L	Т	OTL	SOL	W	L	Т	OTL	SOL	W	L	Т	OTL	SOL
2009-10	2	0		0	1	2	1		0	0	4	1		0	1
2010-11	1	1		0	1	1	2		0	0	2	3		0	1
2011-12	1	1		0	0	1	0		1	0	2	1		1	0
TOTALS	4	2		0	2	4	3		1	0	8	5		1	2



Toronto Marlies

100 Princes' Boulevard Toronto, Ontario M6K 3C3 www.marlies.ca

Phone: (416) 263-3900 Fax: (416) 263-3901

Governor/General Manager: Head Coach: Assistant Coaches: Athletic Therapist: Equipment Manager: Communications:

Broadcaster:

Dave Nonis Dallas Eakins Derek King, Gord Dineen Paul Ayotte Henning Aagaard-Svendsen Brad Lynn, lan Meagher Jon Abbott Home Arena: Capacity: Entered AHL: Calder Cups: Seasons in Playoffs: Conference: Division: Time Zone: Ricoh Coliseum 7,851 2005-06 None 4 of 7 Western North Eastern

2011-12 Home Attendance: 208,223 (5,480 avg. – 14th in AHL) 2011-12 Regular Season Record: 44-24-5-3, 96 pts. (1st in North Division/2nd in Western Conference/3rd in AHL)

Affiliation: Toronto Maple Leafs
Team Colors: Dark Blue, Light Blue

2012 Playoff Record: 11-6 (defeated Rochester 3-0 in Western Conference Quarterfinals; defeated Abbotsford 4-1 Western Conference Semifinals; defeated Oklahoma City 4-1 in Western Conference Finals; lost to Norfolk 0-4 in Calder Cup Finals)

2012-13 VS. MARLIES ALL-TIME SERIES VS. MARLIES

10/21 12/16	@ Toronto @ Toronto	3:00 3:00
12/28	TORONTO	7:00
12/30	TORONTO	7:00

			Hon	ne				Ro	ad			T	otal	s	
Season	W	L	Т	OTL	SOL	W	L	Т	OTL	SOL	W	L	Т	OTL	SOL
2005-06	2	1		0	0	1	2		0	0	3	3		0	0
2006-07	2	2		0	0	2	2		0	0	4	4		0	0
2007-08	2	2		0	0	1	3		0	0	3	5		0	0
2008-09	3	0		1	0	2	2		0	0	5	2		1	0
2009-10	2	1		0	0	2	1		0	0	4	2		0	0
2010-11	2	1		0	0	1	1		0	1	3	2		0	1
2011-12	2	2		0	0	2	1		1	0	4	3		1	0
TOTALS	15	9	0	1	0	11	12	0	1	1	26	21	0	2	1

Playoffs	Home	Road	Totals
Year	W L	W L	W L
2006	1 1	3 0	4 1
TOTALS	1 1	3 0	4 1



Wilkes-Barre/Scranton Penguins

40 Coal Street Wilkes-Barre, PA 18702 www.wbspenguins.com

Phone: (570) 208-7367 Fax: (570) 208-5432

Owner:

CEO/Governor:
General Manager:
Assistant General Manager:
Head Coach:
Assistant Coach:
Athletic Trainer:
Equipment Manager:
Communications:

Conference Semifinals)

Mario Lemieux and The Lemieux Group Jeff Barrett Ray Shero Jason Botterill John Hynes Alain Nasreddine Patrick Steidle Teddy Richards Mike O'Brien Tom Grace

Home Arena:

Capacity:
Entered AHL:
Calder Cups:
Seasons in Playoffs:
Conference:

Time Zone: Affiliation: Team Colors:

Division:

Mohegan Sun Arena

at Casey Plaza 8,050 1999-00 None

11 of 13 Eastern East Eastern

Pittsburgh Penguins Black, Las Vegas Gold, Red

2011-12 Home Attendance: 229,053 (6,028 avg. - 11th in AHL)

2011-12 Regular Season Record: 44-25-2-5, 95 pts. (2nd in East Division/4th in Eastern Conference/4th in AHL) 2012 Playoff Record: 6-6 (defeated Hershey 3-2 in Eastern Conference Quarterfinals; lost to St. John's 3-4 in Eastern

2012-13 VS. PENGUINS

Broadcaster:

No games scheduled

ALL-TIME SERIES VS. PENGUINS

Home						Road					Totals					
Season	W	L	Т	OTL	SOL	W	L	Т	OTL	SOL	W	L	Т	OTL	SOL	
2001-02	1	0	0	0		1	0	0	0		2	0	0	0		
2006-07	1	0		0	0	1	0		0	0	2	0		0	0	
2008-09	0	0		0	1	0	1		0	0	0	1		0	1_	
TOTALS	2	0	0	0	1	2	1	0	0	0	4	1	0	0	1	

Playoffs	Home	Road	Totals
Year	W L	W L	W L
2003	2 0	1 1	3 1
TOTALS	2 0	1 1	3 1



Wancesten Shanks

50 Foster Street Worcester, MA 01608 www.sharksahl.com

Phone: (508) 929-0500 Fax: (508) 929-0510

Chief Executive Officer: President: General Manager: Head Coach: Assistant Coach: Athletic Trainer: Equipment Manager: Public Relations/Broadcaster: Michael T. Lehr Michael A. Mudd Wayne Thomas Roy Sommer David Cunniff Matt White Chris Davidson-Adams Eric Lindquist Home Arena: Capacity: Entered AHL: Calder Cups: Seasons in Playoffs: Conference: Division: Time Zone: Affiliation: Team Colors: DCU Center 5,400 2006-07 None 3 of 6 Eastern Atlantic Eastern San Jose Sharks Teal, Black, Gray, Burnt Orange

2011-12 Home Attendance: 167,292 (4,402 avg. – 24th in AHL) 2011-12 Regular Season Record: 31-33-4-8, 74 pts. (5th in Atlantic Division/13th in Eastern Conference/27th in AHL) 2012 Playoff Record: Did not qualify

2012-13 VS. SHARKS

2012-13 Season

Griffins All-Time Records Versus Opponents

REGULAR SEASON				-											
			IOM			101		OAI					TOT.		
Abbasses us Hars	<u>w</u>	<u>L</u>	T_	OTL	SOL	W	<u>L</u>	T		SOL	W		<u>T</u>	OTL	
Abbotsford Heat	2	2	0	1	1	2	4	0	0	0	8		0	1	1
Adirondack Phantoms**	4		-		0	4		-	0				-		0
Albany Devils	0	0		0	0	0	0		0	0	Ç			0	0
Albany River Rats	0	1		0	0	1	0		0	0	1			0	0
Binghamton Senators	0	0	1	0	0	0	0	0	1	0	C		1	1	0
Bridgeport Sound Tigers	0	0		0	0	0	0		0	0	C			0	0
Charlotte Checkers	0	2		0	0	0	2		0	0	C			0	0
Chicago Wolves*	25	16	2	2	2	24	23	0	2	0	49		2	4	2
Cincinnati Cyclones (IHL)	15	6		0	1	10	5		0	2	25			0	3
Cincinnati Mighty Ducks	11	4	2	0	0	11	6	0	0	0	22		2	0	0
Cleveland Barons	12	4	0	0	0	9	6	0	0	1	21		0	0	1
Cleveland Lumberjacks (IHL)	10	6		0	2	7	8		0	2	17			0	4
Connecticut Whale***	1	0		0	0	0	1		0	0	1	1		0	0
Detroit Vipers (IHL)	9	9		0	2	11	6		0	2	20) 15		0	4
Edmonton Road Runners	1	1		0	0	0	2		0	0	1	3		0	0
Fort Wayne Komets (IHL)	6	4			1	5	3			2	11	7			3
Hamilton Bulldogs	18	13	1	0	2	14	19	0	0	1	32	32	1	0	3
Hershey Bears	3	0	0	0	0	3	0	0	0	0	6	0	0	0	0
Houston Aeros*	20	14	2	1	4	16	18	4	2	3	36	32	6	3	7
Indianapolis Ice (IHL)	5	4			3	8	1			2	13				5
Iowa Chops	1	0		0	0	1	0		0	0	2			0	0
Iowa Stars	4	0		1	1	3	2		0	1	7			1	2
Kansas City Blades (IHL)	5	5		ò	i	6	5		Õ	2	11			Ó	3
Lake Erie Monsters	14	6		0	Ó	7	7		2	4	21			2	4
Las Vegas Thunder (IHL)	1	2			0	2	1			0	3				0
Long Beach Ice Dogs (IHL)	1	3			0	1	3			0	2				0
Manchester Monarchs	ó	0		0	1	1	0		0	0	1			0	1
	23	10	1	1	5	21	14	0	0	2	44		1	1	7
Manitoba Moose*	14	3			2	14	5			2	28				4
Michigan K-Wings (IHL)		19	2	1	2	24	23	5	4	4	56			5	6
Milwaukee Admirals*	32												7		
Norfolk Admirals	2	1	0	0	0	2	0	1	0	0	4		1	0	0
Oklahoma City Barons	3	2		0		3	2		1	0	6			1	1
Omaha Ak-Sar-Ben Knights	2	2		0	0	3	1		0	0	5			0	0
Orlando Solar Bears (IHL)	10	10		1	2	4	15		1	3	14			2	5
Peoria Rivermen	7	12		2	1	11	10		0	1	18			2	2
Phoenix Roadrunners (IHL)	0	0			1	1	0			0	1	-			1
Portland Pirates	0	0		0	0	0	0		0	0	0			0	0
Providence Bruins	0	0		0	0	0	0		0	0	C			0	0
Quad City Flames	2	2		0	0	2	1		0	1	4			0	1
Quebec Rafales (IHL)	3	4			0	5	2			1	8				1
Rochester Americans	19	7	1	0	2	13	14	0	1	1	32		1	1	3
Rockford IceHogs	6	6		0	1	2	7		2	2	8			2	3
San Antonio Dragons (IHL)	2	1			0	1	1			0	3				0
San Antonio Rampage	16	8	1	2	0	17	9	0	1	0	33		1	3	0
Springfield Falcons	0	0		0	0	0	0		0	0	0	0		0	0
St. John's IceCaps	0	0		0	0	0	0		0	0	0	0 (0	0
St. John's Maple Leafs	2	1	0	1	0	2	1	1	0	0	4		1	1	0
Syracuse Crunch	8	2	0	0	1	6	4	0	0	1	14	6	0	0	2
Texas Stars	4	2		0	2	4	3		1	0	8	5		1	2
Toronto Marlies	15	9		1	0	11	12		1	1	26	21		2	1
Toronto Roadrunners	0	1	1	0		2	0	0	0		- 2		1	0	
Utah Grizzlies*	15	9	1	0	1	9	15	1	1	0	24		2	1	1
Wilkes-Barre/Scranton Penguins		ő	Ó	ŏ	1	ž	1	Ó	Ó	ŏ	-4		ō	Ó	1
Worcester Sharks	0	0		Õ	Ö	0	Ö		Ö	Ö	C			0	Ö
TOTALS	355	215	15	15	43	305	265	12	20	41	660		27	35	84
· - · · · - -											500				• .

PLAYOFFS	НОІ	VΙΕ	RC	DAD	TOTALS
	W	L	W	L	W L
Chicago Wolves*	4	6	4	5	8 11
Cincinnati Cyclones (IHL)	2	2	2	2	4 4
Cleveland Lúmberjacks (IHL) Hamilton Bulldogs	3	2	5	0	8 2
Hamilton Bulldogs	1	2	3	0	4 2
Houston Aeros	2	2	1	2	3 4
Manitoba Moose	4	5	3	6	7 11
Milwaukee Admirals	0	2	0	2	0 4
Orlando Solar Bears (IHL)	1	4	3	3	4 7
Toronto Marlies	1	1	3	0	4 1
Wilkes-Barre/Scranton Penguins	2	0	1	1	3 1
TOTALS	20	26	25	21	45 47

Current AHL teams in bold
**Includes records vs. Philadelphia Phantoms (2002-09)

^{*}Includes IHL records (1996-01)
***Includes records vs. Hartford Wolf Pack (2008-09)

Griffins Media Information

CREDENTIALS: Members of the media must email requests for single-game credentials to the Griffins public relations office no later than 24 hours prior to game time. The names of individuals covering the game must be specified. Freelancers must provide proof of assignment. Credentials will be left at the media (service) entrance on the southeast side of Van Andel Arena. Pre-game information and notes (via flash drive), between-period statistics, out-of-town scores and final statistics will be made available. Media displaying game credentials will also have access to the Griffins media room, the press box and both home and visiting team dressing rooms.

Credentials will not be issued to family members, non-working media, or anyone not associated with accredited media organizations. Requests for credentials received on game day will not be granted. Season credentials will be granted only to print, television and radio media members who cover the Griffins on a regular basis.

Individuals possessing official National Hockey League or American Hockey League credentials will be granted full access to the arena. Call or email the public relations office to reserve parking and press box seating.

PARKING: Limited reserved parking is available to media in Area 4 (behind the arena, across Oakes Street). To request parking, contact the public relations office by 5 p.m. ET the day before the game.

MEDIA ENTRANCE: The media will call table is located at the southeast service entrance of Van Andel Arena (off Ionia Street). Media, scouts and broadcasters must use this entrance on game nights and should be prepared to present photo identification if requested. Credentials are available from two hours prior to game time until 20 minutes before faceoff. After that time, credentials may be picked up at the public will call windows in the main (Fulton St.) lobby of the arena.

PRESS BOX: The press box at Van Andel Arena is located on the fourth floor above the upper-level suites on the east side of the building. It can be accessed by taking the elevator at the media entrance to level 3, then turning left and walking up the flight of stairs. The press box can seat a maximum of 36 people for Griffins home games, and all seating is assigned. Please call ahead to reserve seating. Media personnel requiring telephone access for filing purposes should notify the Griffins public relations office. Complimentary wireless Internet access is also available.

MEDIA ROOM: The media room at Van Andel Arena is a source of pre-game information and is located on the locker room (west) side of the building on the first floor. A limited number of telephones are available for media use in the media room and the press box.

MEDIA MEAL: Complimentary arena concession vouchers are available to all credentialed media and scouts. They may be obtained from the attendant at the media entrance from two hours prior to game time until 20 minutes before faceoff. After that time, please see the Griffins PR staff in the press box.

PHOTOGRAPHERS: Photographers wishing to cover Griffins home games should follow the aforementioned procedure for media, submitting their emailed request no later than 24 hours prior to game time. Photographers may shoot only from areas designated by the public relations office, and on a space-available basis. Freelance photographers must provide proof of assignment. Fans and others without photo credentials may not use cameras that extend over 80 mm, detachable lenses over 80 mm, or flash.

DRESSING ROOMS: Per AHL policy, players and coaches will be made available for interviews within the locker rooms after a 10-minute cooling-off period. The training room and weight room are off-limits to media personnel at all times.

INTERVIEWS: Requests for all Griffins player and coach interviews, pre-game or otherwise, should be made to the Griffins public relations office. Requests for interviews such as live shots on a game night should be made that day during the Griffins' morning skate (usually held at 10 a.m. ET at Van Andel Arena). Please do not enter the Griffins locker room unless accompanied by a Griffins public relations staff member.

PRACTICES: Griffins practices are held at either Van Andel Arena or at Griff's IceHouse at Belknap Park (30 Coldbrook Road NE) and are open to the media. Consult the public relations office for exact dates and times.

PUBLIC RELATIONS/BROADCASTING PERSONNEL:

TODEIC REEL THOUS DROTTE CAST	III I ENSONNELL		
	Office	Cell	E-Mail
Randy Cleves, Sr. Dir. Public Rel.	(616) 774-4585 ext. 3046	(616) 550-3665	rcleves@griffinshockey.com
Kyle Kujawa, Public Rel. Mgr.	(616) 774-4585 ext. 3026	(248) 953-4561	kkujawa@griffinshockey.com
Bob Kaser, VP Broadcasting	(616) 774-4585 ext. 3027		bkaser@griffinshockey.com
PUBLIC RELATIONS FAX: PRESS BOX PHONE:	(616) 336-5464 (616) 742-6410		
	(0.0) / 12 0.10		

Grillins Primary Media Directory

NEWSPAPERS

Grand Rapids Press (PM)/MLive.com - 169 Monroe NW, Suite 100, Grand Rapids, MI 49503; Main: (616) 459-1400; Sports Department: (616) 222-5477; Fax: (616) 222-5224; Sports Coordinator: Peter Wallner; Reporters: Cory Olsen, Steve Kaminski; mlive.com/grand-rapids

Holland Sentinel (AM) - 54 W. Eighth Street, Holland, MI 49423; Main: (800) 968-3497; Fax: (616) 393-6710; Sports Editor: Alan Babbitt; hollandsentinel.com

Advance Newspapers (Weekly) - P.O. Box 9, Jenison, MI 49429; Main: (616) 669-2700; Sports Department: (616) 669-8605; Fax: (616) 669-4848; Sports Editor: Larry Hirt; mlive.com/advancenewspapers

TELEVISION STATIONS

WWMT Ch. 3 (CBS) - 590 W. Maple St., Kalamazoo, MI 49008; (269) 388-4717; Fax: (269) 388-8322; Sports Director: Ed Kengerski; Reporter: Andy Pepper; wwmt.com

WOOD Ch. 8 (NBC) - 120 College Ave. SE. Grand Rapids. MI 49508: (616) 235-4317: Fax: (616) 456-5755: Sports Director: Jack Doles; Reporters: Larry Figurski, Casey Jones; woodtv.com

WZZM Ch. 13 (ABC) - 645 Three Mile Rd., Grand Rapids, MI 49544; (616) 559-1432; Fax: (616) 784-8367; Sports Director: Tom Clyde; Reporters: Dan Harland, Brent Ashcroft; wzzm13.com

WXMI Ch. 17 (FOX) - 3117 Plaza Dr. NE, Grand Rapids, MI 49525; (616) 447-5127; Fax: (616) 364-6018; Sports Reporters: Steve Amorose, Tara Hernandez; fox17online.com

RADIO STATIONS

WOOD 106.9 FM & 1300 AM (flagship)/ESPN 96.1/WTKG 1230 AM - 77 Monroe Center NW, Suite 1000, Grand Rapids, MI 49503; (616) 459-1919; Fax: (616) 742-0160; Contacts: Sean Baligian and Drew McCarthy (ESPN), Steve Kelly and Gary Allen (WOOD), John "The Hoss" Perry (WTKG)

WBBL 107.3 FM (All Sports)/WJRW 1340 AM/WLAV 96.9 - 60 Monroe Center NW, Grand Rapids, MI 49503; (616) 456-5461; Fax: (616) 451-3299; Contacts: Bret Bakita, Ray Bentley and Bill Simonson (WBBL), Dave Jaconette and Michelle McKormick (WJRW), Tony Gates (WLAV)

WGRD 97.9 FM/WTRV 100.5 FM - 50 Monroe NW, Suite 500, Grand Rapids, MI 49503; (616) 451-4800; Fax: (616) 451-4899; Contacts: Eric Zane (WGRD), Andy Rent (WTRV)

Griffins On The Air

LARRY FIGURSKI COLOR COMMENTATOR

One of Grand Rapids' most popular television personalities, Larry Figurski settles in for his 13th season providing radio color commentary for the majority of the Griffins' 38 home games on WOOD 106.9 FM & 1300 AM. He and Griffins play-by-play broadcaster **Bob Kaser** received Michigan AP's award for Best Live Sports/Class II Radio in 2006, 2005

and 2002.



Figurski, a sports and news anchor for WOOD TV8 since 2000, became a household name in West Michigan during his time at WZZM-TV 13. He is a seven-time winner of the Michigan AP Best Sportscast award, and a two-time recipient of the Michigan AP Best Sports Feature honor.

Prior to moving to Grand Rapids, the Detroit native and Central Michigan University grad also plied his trade in the Michigan television markets of Alpena, Cadillac/Traverse City, along with Springfield, Mo.

Larry and his wife, Lisa, have two daughters, Raychel and Samantha.



Griffins Community Programs

The Grand Rapids Griffins take great pride in our relationship with the West Michigan community. In addition to having developed many unique and successful programs, we make nearly 300 player, coach and mascot appearances each season.

As our efforts have evolved, the Griffins have focused on developing a variety of programs to raise money for charity. These endeavors have enabled us to generate more than \$3.1 million for various schools, organizations and non-profits during the past 10 seasons and earned our franchise the AHL's 2008-09 Western Conference community service award.

The Griffins will continue striving to enhance our community by touching thousands of lives through our dynamic programs, which include:



I. GREAT SKATE WINTERFEST - JAN. 12-13, 2013

The Great Skate debuted in 2002 as a 24-hour ice skating marathon held at the outdoor Rosa Parks Circle Ice Rink in downtown Grand Rapids, with every Griffins player and coach skating for at least one hour around the clock with fans. In 2009, the event



expanded into a two-day, 34-hour Winterfest, with skating, winter sports demonstrations, games and activities as part of a celebration

of winter in our city. The 2013 Winterfest will begin at noon on Saturday, Jan. 12 and conclude with The Great Skate, which will run from 10 p.m. on Jan. 12 until 10 p.m. on Sunday, Jan. 13. Proceeds will once again benefit the Griffins Youth Foundation. For more information, visit griffinshockey.com/greatskate.

II. GROWING WITH THE GRIFFINS

In conjunction with partners such as Helen DeVos Children's Hospital, Belle Tire and Dean Foods, Growing With The Griffins supports Grand Rapids-area youth hockey programs and the Griffins Youth Foundation. As part of this initiative, Griffins players make several visits to youth hockey practices to hand out t-shirts and help teach fundamentals of hockey. Most importantly, they emphasize the five core values of Cornerstone University's Champions of Character program: Respect, Responsibility, Integrity, Servant Leadership



and Sportsmanship. The players touch the lives of youngsters in eight area youth hockey associations (East Grand Rapids Amateur Hockey, Grand Rapids Amateur Hockey, Grand Valley Amateur Hockey, Hockey Association of West Kent, Holland Amateur Hockey, Kentwood Amateur Hockey, Michigan Nationals, and Rockford Amateur Hockey) as well as those who participate in various Youth Foundation programs. Sponsors provide opportunities for these youth hockey teams to play at Van Andel Arena on Saturday afternoons and attend Griffins games on those nights.



III. PUT A LID ON IT

The Griffins, in recognition of the importance of wearing helmets during bicycling and other outdoor activities, eagerly take that message to the streets and kids of West Michigan. Helen DeVos Children's Hospital is the presenting sponsor of Put A Lid On It, whose ultimate goal is to help prevent brain and neurological injuries among pre-K through middle school children. In



Grand Cycling Classic



Put A Lid On It

from the Michigan Brain Injury Association. Each year, posters promoting the program and helmet safety are distributed to and displayed in hundreds of West Michigan schools, libraries, bike and skate shops and other public and retail establishments. Other aspects of the program include a ticket reward program for kids who wear their helmets, and fonations of helmets to Safe Kids Greater Grand Rapids and the kids race

recognition of its success, the program earned the 2007 Prevention Award

donations of helmets to Safe Kids Greater Grand Rapids and the kids race participants at the annual Grand Cycling Classic in downtown Grand Rapids. Kids who want to make a pledge to always wear their helmet and receive a voucher for two free Griffins tickets during the 2012-13 season can visit griffinshockey.com/putalidonit.

IV. CHARITABLE GOALS

Local companies team with Griffins players to help raise money for various charities. Every time the player scores a goal or records a point, the company makes a donation toward a mutually agreed upon



makes a donation toward a mutually agreed upon charity. This year's partnerships and recipients were still to be announced at press time.

V. YOUTH FOUNDATION GOLF TOURNAMENT - AUG. 26, 2013

The 18th annual Griffins Youth Foundation Golf Classic was held on Monday, Aug.



27, 2012 at Egypt Valley Country Club. The event raises more than \$70,000 each year for the Griffins Youth Foundation and the 350 underprivileged and underserved kids it supports. In addition to Griffins players, coaches and alumni, several other celebrities from the hockey world have attended this premier event, including NHL players Darren McCarty, Mike Knuble and Chris Summers. Detroit Red Wings GM



Knuble and Chris Summers, Detroit Red Wings GM Ken Holland, assistant GM Jim Nill and broadcaster Ken Kal, and Jack O'Callahan and Ken Morrow, members of the 1980 "Miracle on Ice" U.S. Olympic Team.

VI. GRIFFINS / SLED WINGS GAME - FEB. 12, 2013

In one of the most unique events anywhere involving a professional sports team, the



Griffins each season play a friendly but spirited game of sled hockey with and against the Grand Rapids Sled Wings, a talented team of physically challenged children and young adults sponsored by the Griffins Youth Foundation in partnership with Mary Free Bed Rehabilitation Hospital. This season's eighth-annual game will again benefit both the Griffins Youth Foundation and the Sled Wings.





VII. TIP-A-GRIFFIN - NOV. 13, 2012

A fan favorite returns for the 2012-13 season, as Griffins players and coaches will visit all four Uccello's locations in West Michigan to serve food and wait tables, with tips and proceeds benefiting the Griffins Youth Foundation. In its six previous editions, Tip-A-Griffin has raised nearly \$60,000 for various local charities.



VIII. REDS, WHITES & BREWS - FEB. 19, 2013

Last season, the Griffins hosted their inaugural Reds, Whites and Brews wine and beer tasting benefit for Easter Seals Michigan at the Goei Center. Griffins players served craft beer and wine samples to over 150 guests, who also enjoyed live music and hors d'oeuvres.

IX. PUPS AND PUCKS FALL WALK-A-THON - OCT. 15, 2012

The Griffins will hold their fifth annual Pups and Pucks Fall Walk-a-Thon



at their fifth affindal Pups and Pucks Fall Walk-a-Inon at Mackenzie's Animal Sanctuary in Lake Odessa, as Griffins players, coaches and front office staff walk rescued dogs for pledges. Presented by Beene Garter LLP, the event invites all animal lovers to attend — with or without a dog to walk — and enjoy a host of activities that include live music, a RRO disper, have risk



activities that include live music, a BBQ dinner, hay rides and a K-9 costume contest. The event raises approximately \$15,000 annually for Mackenzie's, the Midwest's largest no-kill sanctuary.

X. GRIFF'S READING GOALS

Twice each season, the Griffins reward young readers through the Griff's Reading Goals program. In cooperation with the Kent Intermediate School District and the Ottawa Area Intermediate School District, special bookmarks are distributed to Pre-K through eighth grade students, offering rewards for every hour that they read. Local businesses offer prizes for the first and second hours of reading, while kids who total three hours of reading receive two free tickets to a select Griffins game.





XI. GRIFFINS GIVE BACK

The Griffins Give Back program debuted for the team's home game on Oct. 25, 2009, when more than 3,200 unemployed workers and their families enjoyed free tickets to the Griffins' 6-1 win over Abbotsford. To date, the program has distributed nearly 11,000 tickets.

XII. STICK WITH SCHOOL

Players and staff make several visits to local schools each season as part of the "Stick with School" program. They relate their life stories and how they came to be professional athletes, while preaching the importance of working hard in school. The players sign a stick and ask that it be displayed in a prominent area so that students are reminded to "Stick with School."





XIII. YOUTH HOCKEY CAMP

The Griffins Youth Hockey Camp, held each summer at Griff's IceHouse at Belknap Park, features current and former Griffins players teaming up to share their experiences, both on and off the ice, with children 6-16 years of age. Bob Kaser operates the camp, Griffins assistant



coach Jim Paek directs the hockey instruction, and local products Luke Glendening of the Griffins, Justin Abdelkader of the Detroit Red Wings and NHL veteran Mike Knuble make appearances.

XIV. BETTER HALVES

Introduced in Dec. 2003, players' wives and girlfriends team up to assist the Griffins in their community endeavors. Last season, the Better Halves sold bracelets to help raise money for the families who lost loved ones in the tragic Russian plane crash on Sept. 7, 2011 that claimed the lives of the Lokomotiv Yaroslavl hockey team, including former Griffins players Pavol Demitra, Karel Rachunek and Stefan Liv.



XV. SUMMER READING REWARDS



Each year since 2008, 20,000 children throughout seven West Michigan counties have turned their summer reading enjoyment into wintertime fun, thanks to partnerships between the Grand Rapids Griffins and more than 50 branches of the Grand Rapids Public Library, the Kent District Library and the Lakeland Library Cooperative. The Griffins reward kids who complete their local library's summer reading program with two free tickets to a regular season game.

To get involved with any of the Griffins' community endeavors, please call (616) 774-4585 ext. 3027.

Griffins Youth Foundation

Our kids learn about teamwork, commitment, generosity, academic achievement, goal-setting, perseverance and good health...Not to mention hockey.

OUR MISSION

Established in 1995, the Griffins Youth Foundation promotes academic excellence, community involvement and healthy lifestyles among the youth of West Michigan, enhancing their lives through hockey and ice-related sports.



Bed Rehabilitation Hospital and Special Olympics, we offer a variety of programming to children throughout our community – many of whom are underprivileged, at-risk, underserved or have special needs – at our "home ice," Griff's IceHouse at Belknap Park.

For nearly two decades, we've worked to eliminate the high financial and logistical barriers that prevent children from playing hockey and related sports. The benefits gained by our kids and our community have been immeasurable: children involved in our programs are more likely to stay in school and out of trouble, and less likely to use drugs or get pregnant.

Through something as simple as hockey, we all benefit.



OUR KIDS

Nearly 325 kids play in our 1-2-3, 46er, middle/high school and girls hockey programs, and we support another 25 members of the Grand Rapids Sled Wings sled hockey team. With our fall 2012 expansion of the program to include grades 10, 11 and 12, kids now have the opportunity to play from first grade through the conclusion of high school.



Anyone interested in playing in the foundation's programs is invited to submit a wait list application. Online and PDF versions of the application are available at griffinskids.org from April through August each year.

Our ranks of current and past players are filled with success stories, none larger than Tyler Anderson and Susie Kluting. A longtime member of the Sled Wings, Anderson also played three seasons (2009-12) for the U.S. National Developmental Sled Hockey Team and has his sights set on one day representing our country in the Paralympic Games. Kluting, meanwhile, is in her second season as a

member of the U.S. Women's Sled Hockey Team.

OUR PROGRAMS

All programs are non-checking. Our season runs November through March.

Olympic Division (1-2-3)

Co-ed hockey instruction and games for first, second and third grade children.

Adams Division (46er)

Co-ed hockey instruction and games for fourth, fifth and sixth grade children.

Middle/High School Hockey

Co-ed hockey instruction and games for students in grades 7-12.

Girls Hockey

Hockey instruction and games for girls in grades 6-10, featuring an all-female coaching staff.

Sled Hockey

Co-ed hockey instruction and games for physically challenged youth. Sled hockey rules are virtually identical to traditional hockey, except participants are on bladed sleds.

The Grand Rapids Sled Wings, a team of physically challenged children and young adults, are sponsored by the foundation in partnership with Mary Free Bed Rehabilitation Hospital. Since becoming the first junior-level sled hockey team in Michigan upon their founding in 2001, the Sled Wings have gained a national reputation through wins in various prestigious tournaments – including the 2012 national championship – and their continuing development of high-caliber players.

Open-Skating Programs

In addition to hockey programming, we offer various ice skating opportunities, including holiday lunch skates and Special Olympics speed skating.

Rosa Parks Circle

We also provide all the skates for Rosa Parks Circle Ice Rink, the downtown outdoor facility that draws over 20,000 visitors per year.

OUR EVENTS

Griffins Youth Foundation Golf Classic (Aug. 26, 2013) - The foundation's primary fundraiser has become one of the largest charitable events in West Michigan, bringing in \$75,000 annually. Held each August at the prestigious Egypt Valley Country Club in Ada, the tournament features Griffins players and coaches along with celebrities from around the hockey world. Past participants have included NHL veteran Mike Knuble and members of both the Detroit Red Wings and the 1980 "Miracle on Ice" U.S. Olympic Team.

Great Skate Winterfest (Jan. 12-13, 2013) - What do Griffins players, sled dogs, figure skaters, snowboarders, ice sculptors, zoo animals, horse-drawn carriages, winter sport athletes, museums, libraries, and local celebrities have in common? They're all part of the annual Great Skate Winterfest at Rosa Parks Circle in downtown Grand Rapids. This celebration of winter in our city begins with a host of winter-inspired events, sports demonstrations and family activities, then concludes with a 24-hour skating marathon. Every Griffins player and coach skates for at least one hour around the clock, joined by hundreds of



fans. Donations and proceeds from the event have tripled in recent years, as it has grown into Grand Rapids' premier winter festival.

Griffins/ Sled Wings Game (Feb. 12, 2013) - In one of the more remarkable events you'll find involving a professional sports team, the entire roster of Griffins plays a friendly but spirited game of sled hockey with the Grand Rapids Sled Wings each year at Griff's IceHouse.

For more information, please visit griffinskids.org.

OUR FOCUS

Hockey is just the start of what our kids learn. From College Night at local universities for our high schoolers, to educational programs, to community service projects and presentations on nutrition and exercise, their lessons extend well beyond the ice. We offer an education area with a library and computers for our kids and their siblings to use on game days, and Griffins players make frequent visits to foundation practices to discuss topics such as maintaining good health and the importance of staying in school.

Through the generosity of Dan and Pam DeVos, we award a pair of \$5,000 college scholarships each year to past program participants. The winners are selected on a wide range of criteria that includes community service, academic achievement and financial need.

OUR NEED

All programs are provided at no cost to our participants, with equipment, staffing and ice time paid for by the foundation. With those costs exceeding \$500 per child per year, our annual expenses total \$200,000. We couldn't operate our programs without the significant, generous support of individuals and businesses across West Michigan. Big things can be accomplished with a little puck.

HOW YOU CAN HELP

Sponsor - The foundation's programs and events provide local businesses numerous opportunities to invest in the future of our children. Underwrite a team in one of our programs or become a sponsor for one of our fantastic events by calling (616) 774-4585 ext. 3027.

Donate - The generosity of the Grand Rapids Griffins Booster Club and individuals across West Michigan provides vital resources for the foundation. Make your convenient tax-deductible contribution today by visiting griffinskids.org and clicking the "Donate Now" link. Donations of new and gently used hockey equipment, particularly sticks and skates, are also welcome.

Volunteer - Volunteer opportunities exist for those looking to assist the foundation, particularly in the areas of equipment maintenance and event-day operations. Offer your services by calling (616) 970-5437.

OUR PEOPLE

Board of Directors

Pam DeVos, Chair/Co-Founder, President and Designer - PAMELLA ROLAND Bob Kaser, President, VP of Community Relations and Broadcasting - Grand Rapids Griffins Scott Gorsline, Vice President, Chief Operating Officer - DP Fox Sports & Entertainment Tom Hiller, Treasurer, Partner - BDO

Randy Cleves, Senior Director of Public Relations - Grand Rapids Griffins

Ken Coleman, Associate - Warner Norcross & Judd

Terri DeBoer, Meteorologist - WOOD TV8

Dr. Greg Golladay, M.D. - Orthopaedic Associates of Michigan

Scott Jacobs, General Manager - Dean Foods

Dr. Eric Nelson, Director of School Quality - National Heritage Academies

Executive Director

Lynn Rabaut, Former Grand Rapids city commissioner

Grand Rapids Griffins Youth Foundation
130 W. Fulton, Suite 111 • Grand Rapids, MI 49503 • griffinskids.org
Phone: (616) 970-5437 • Email: director@griffinskids.org

The Grand Rapids Griffins Youth Foundationis a 501(c)3 non-profit organization (EIN 38-3238277)

Van Andel Arena

Located in the heart of Michigan's second-largest city, Van Andel Arena ranked as the second highest-grossing midsize arena worldwide during the 2000-2009 decade, according to *Billboard* magazine.



Completed in 1996, the \$75 million facility seats 10,834 spectators for ice hockey and has a maximum event capacity of more than 12,000, including 44 private suites. Van Andel Arena annually ranks among the top worldwide arenas in attendance, thanks to regular stops by performers such as Lady Gaga, Katy Perry, Kenny Chesney, Keith Urban and Kid Rock.

The rink surface is the standard North American hockey size (200' x 85'), although the dasher boards can be moved to expand the surface to international dimensions (200'

x 100'). Thus, the Griffins' home is one of only a handful of arenas on the continent that can switch between the two ice sizes.

The arena's newer amenities include a state-of-the-art LED ribbon that encircles the arena on the façade of the upper deck, as well as the Amway "Section A" expansion of the arena's northwest concourse.

The Griffins' official team store, "The Zone," is located on the building's west side and carries an extensive selection of official team souvenirs and merchandise, including a number of items not available anywhere else. The store also serves as the primary ticket outlet for the Griffins.

Van Andel Arena is connected via skywalk to the Amway Grand Plaza Hotel, the JW Marriott, the Marriott Courtyard Hotel and other downtown Grand Rapids buildings. It also houses the Griffins' administrative and staff offices on its east side. In addition to serving as the Griffins' home, Van Andel Arena has demonstrated its versatility and excellence by hosting a variety of other sporting events, including:

- 2011, 2003, 2002 and 2000 Detroit Red Wings Red & White Games
- 2004 Pepsi AHL All-Star Classic
- 2001 Ottawa Senators vs. Florida Panthers preseason game
- 1999 Atlanta Thrashers vs. St. Louis Blues preseason game
- ArenaBowl XV in 2001
- NBA exhibition games
- NCAA Hockey West Regional
- Big 10 Womén's Basketball Tournament
- Title fights featuring Floyd Mayweather Jr.

GRIFE	INS YEAR		AR HOI	ME ATTE		CE
_		gular <u>S</u> eason	_	_	Playoffs	
Season	Games	Total	Avg.	Games	Total	Avg.
1996-97	41	443,284	10,811	2	20,971	10,485
1997-98	41	438,924	10,705	1	8,751	8,751
1998-99	41	410,498	10,012	DNQ		
1999-00	41	361,592	8,819	9	64,744	7,194
2000-01	41	328,919	8,022	5	30,105	6,021
2001-02	40	281,867	7,046	3	14,606	4,868
2002-03	40	288,628	7,215	8	34,868	4,358
2003-04	40	269,094	6,727	2	8,786	4,393
2004-05	40	266,399	6,659	DNQ		
2005-06	40	261,907	6,548	8	28,519	3,565
2006-07	40	274,657	6,866	3	9,505	3,168
2007-08	40	275,905	6,898	DNQ		
2008-09	40	297,905	7,448	5	17,128	3,426
2009-10	40	280,627	7,016	DNQ		
2010-11	40	289,646	7,241	DNQ		
2011-12	38	275,632	7,253	DNQ		
TOTALS	643	5,045,484	7,847	46	237,983	5,174